Report of the Comptroller and Auditor General of India on Economic Sector

for the year ended March 2017

Government of Karnataka Report No. 8 of the year 2017

TABLE OF CONTENTS

	Paragraph Number	Page Number
Preface		iii
Chapter 1 - Introduction		
About this report	1.1	1
Auditee profile	1.2	1
Authority for audit	1.3	2
Planning and conduct of audit	1.4	3
Significant audit observations	1.5	3
Performance Audit on Role of Karnataka Industrial Areas Development Board in facilitating industrial development	1.5.1	3
Thematic Audit on Implementation of Environmental Laws and Rules by Karnataka State Pollution Control Board	1.5.2	4
Compliance Audit	1.5.3	5
Lack of responsiveness of the Government to Audit	1.6	6
Response of Departments to the Draft Paragraphs	1.6.1	6
Follow-up on Audit Reports	1.6.2	6
Paragraphs to be discussed by the Public Accounts Committee	1.6.3	6
Chapter 2 – Performance Audi	t	
COMMERCE AND INDUSTRIES DEPARTMENT		
Role of Karnataka Industrial Areas Development Board in facilitating industrial development	2.1	9
Chapter 3 – Compliance Audit		
COMMERCE AND INDUSTRIES DEPARTMENT		
Parking of funds	3.1	37
FOOD, CIVIL SUPPLIES AND CONSUMER AFFAIRS D	EPARTMEN	Т
Financial burden due to non-observance of statutory provisions	3.2	38
FOREST, ECOLOGY AND ENVIRONMENT DEPARTM	ENT	
Thematic Audit on Implementation of Environmental Laws and Rules by Karnataka State Pollution Control Board	3.3	40

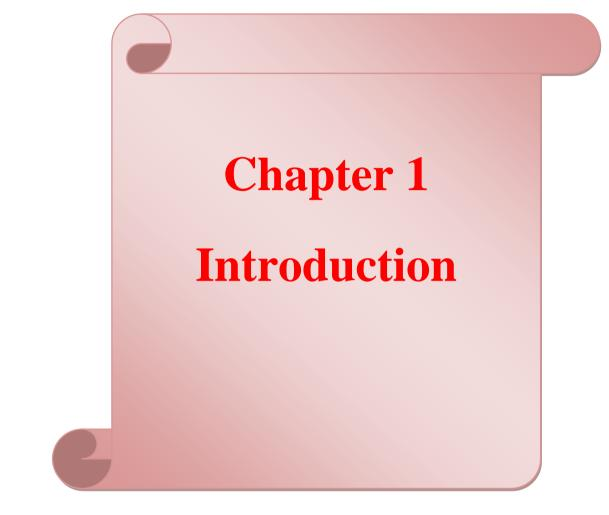
PUBLIC WORKS, PORTS AND INLAND WATER TRANSPORT DEPARTMENT					
Injudicious utilisation of funds	3.5	67			
Short-collection of registration/renewal fee from contractors	3.6	69			
Excess payment due to incorrect measurements and non- recovery of extra cost	3.7	71			
Extra benefit to contractor	3.8	73			
DEPARTMENT OF TOURISM					
Improper planning leading to stoppage of work	3.9	76			
WATER RESOURCES DEPARTMENT (MINOR IRRIGA	TION)				
Duplication of project leading to wasteful expenditure	3.10	78			
Extra cost due to non-availment of Excise Duty exemption	3.11	80			
Irregularities in rehabilitation of minor irrigation tank	3.12	82			
Irregularities in entrustment of works	3.13	83			

LIST OF APPENDICES

Appendix No.	Details	Page No.
1.1	Details of Departmental Notes pending as of September 2017	89
1.2	Number of paragraphs/reviews yet to be discussed by PAC as of September 2017	90
2.1	Industrial areas formed during 2011-12 to 2016-17 without Techno-Feasibility Reports	91
2.2	Details of Industrial Areas approved after issue of EIA Notification and status of approval of Environmental Clearance (after September 2006)	92
2.3	Details of reduction in tentative rates of allotment, the components excluded and extent of allotments made at differential rates	95
3.1	Details of works entrusted to contractors	96

PREFACE

- 1. This Report for the year ended March 2017 has been prepared for submission to the Governor of Karnataka under Article 151 (2) of the Constitution of India for being laid in the State Legislature.
- 2. The Report contains findings of Performance Audit on the "Role of Karnataka Industrial Areas Development Board in facilitating industrial development" and significant results of the Compliance Audit of the Departments of the Government of Karnataka under the Economic Services, including Departments of Commerce and Industries, Food, Civil Supplies and Consumer Affairs, Forest, Ecology and Environment, Public Works, Ports and Inland Water Transport, Tourism and Water Resources (Minor Irrigation). Observations related to Department of Agriculture and allied activities, Food Security Public Distribution System/Civil Supplies, Rural Development and Panchayat Raj are excluded and covered in the Report on the General and Social Services.
- 3. The instances mentioned in this Report are among those, which came to notice in the course of audit for the year 2016-17 as well as those, which came to notice in earlier years, but could not be reported in previous Audit Reports.
- 4. The audit has been conducted in conformity with the Auditing Standards issued by the Comptroller and Auditor General of India.



Chapter 1

Introduction

1.1 About this Report

This Report of the Comptroller and Auditor General of India (C&AG) relates to matters arising from the Performance Audit of selected programmes and activities and Compliance Audit of Government Departments and Autonomous Bodies under Economic Sector.

Compliance Audit refers to examination of the transactions of the audited entities to ascertain whether the provisions of the Constitution of India, applicable laws, rules, regulations and various orders and instructions issued by competent authorities are being complied with.

The primary purpose of the Report is to bring to the notice of the State Legislature, important results of audit. Auditing Standards require that the materiality level for reporting should be commensurate with the nature, volume and magnitude of transactions. The findings of audit are expected to enable the Executive to take corrective actions as also to frame policies and directives that will lead to improved financial management of the organisations, thus, contributing to better governance.

This chapter, in addition to explaining the planning and extent of audit, provides a synopsis of the significant deficiencies and achievements in implementation of selected schemes, significant audit observations made during the Compliance Audit and follow-up on previous Audit Reports. Chapter-2 of this Report contains findings arising out of Performance Audit of Role of Karnataka Industrial Areas Development Board in facilitating industrial development. Chapter-3 contains observations on Compliance Audit in the Government Departments and Autonomous Bodies.

1.2 Auditee Profile

The Accountant General (Economic & Revenue Sector Audit), Karnataka, Bengaluru, conducts audit of 12 Departments and 25 Autonomous Bodies under the Economic Sector in the State. The Departments are headed by Additional Chief Secretaries/Principal Secretaries/Secretaries, who are assisted by Directors/Commissioners and subordinate officers under them. The summary of fiscal transactions of the Government of Karnataka during the year 2015-16 and 2016-17 is given in **Table 1.1** below:

							(₹ in crore)
R	eceipts		Disbursements				
	2015-16	2016-17		2015-16	2016-17		
Section A: Revenue	Section A: Revenue			Total	Non-Plan	Plan	Total
Revenue receipts	1,18,817.31	1,33,213.79	Revenue expenditure	1,17,028.58	83,958.99	47,961.76	1,31,920.75
Tax revenue	75,550.18	82,956.13	General services	30,799.28	31,152.93	111.63	31,264.56
Non-tax revenue	5,355.04	5,794.53	Social services	46,307.08	24,653.32	29,895.92	54,549.24
Share of Union taxes/duties	23,983.34	28,759.94	Economic services	33,846.17	23,840.45	16,580.92	40,421.37
Grants-in-aid & contributions from GoI	13,928.75	15,703.19	Grants-in-aid & contributions	6,076.05	4,312.29	1,373.29	5,685.58
Section B: Capital and others							
			Capital outlay	20,713.03	466.08	27,684.35	28,150.43
Miscellaneous	352.30	26.96	General services	991.41	33.42	1,026.97	1,060.39
Capital receipts	552.50	20.90	Social services	5,313.91	213.80	6,683.04	6,896.84
			Economic services	14,407.71	218.86	19,974.34	20,193.20
Recoveries of loans & advances	59.68	99.84	Loans & advances disbursed	656.41	5.31	1,929.07	1,934.38
Public Debt receipts	21,072.33	31,155.92	Repayment of Public Debt	4,110.20	7,420.24	-	7,420.24
Contingency Fund	-	-	Contingency Fund	-	-	-	-
Public Accounts receipts	1,60,518.76	1,79,318.45	Public Accounts disbursements	1,55,094.83	-	-	1,67,153.81
Opening cash balance	23,900.90	27,118.23	Closing cash balance	27,118.23	-	-	34,353.58
TOTAL	3,24,721.28	3,70,933.19	TOTAL	3,24,721.28			3,70,933.19

Table 1.1: Summary of fiscal transactions

(Source: Finance Accounts 2016-17)

1.3 Authority for Audit

The authority for audit by the C&AG is derived from Articles 149 and 151 of the Constitution of India and the Comptroller and Auditor General's (Duties, Powers and Conditions of Service) Act, 1971. C&AG conducts audit of expenditure of the Departments of the Government of Karnataka under Section 13^1 of the C&AG's (DPC) Act. C&AG is the sole auditor in respect of four Autonomous Bodies, which are audited under sections $19(2)^2$, $19(3)^3$ and $20(1)^4$ of the C&AG's (DPC) Act. In addition, C&AG also conducts audit of 101 other Autonomous Bodies, under Section 14^5 of C&AG's (DPC) Act, which are substantially funded by the Government. Principles and methodologies for various audits are prescribed in the Auditing Standards and the Regulations on Audit and Accounts, 2007 issued by the C&AG.

¹ Audit of (i) all transactions from the Consolidated Fund of the State, (ii) all transactions relating to the Contingency Fund and Public Accounts and (iii) all trading, manufacturing, profit and loss accounts, balance sheets and other subsidiary accounts.

² Audit of the accounts of Corporations (not being Companies) established by or under law made by the Parliament in accordance with the provisions of the respective legislations.

³ Audit of accounts of Corporations established by law made by the State Legislature on the request of the Governor.

⁴ Audit of accounts of any body or authority on the request of the Governor, on such terms and conditions as may be agreed upon between the C&AG and the Government.

⁵ Audit of all receipts and expenditure of a body/authority substantially financed by grants or loans from the Consolidated Fund of the State and with the previous approval of the Governor of the State and audit of all receipts and expenditure of any body or authority where the grants or loans to such body or authority from the Consolidated fund of the State in a financial year is not less than ₹ one crore.

Under the directions of the C&AG, the Office of the Accountant General (E&RSA), Karnataka, conducts audit of Government Departments/Offices/ Autonomous Bodies/Institutions under them which are spread all over the State.

1.4 Planning and conduct of Audit

Audit process starts with the assessment of risks faced by various Departments of the Government based on expenditure incurred, criticality/complexity of activities, level of delegated financial powers, assessment of overall internal controls and concerns of stakeholders. Previous audit findings are also considered in this exercise. Based on this risk assessment, the frequency and extent of audit are decided.

After completion of audit of units, Inspection Reports containing audit findings are issued to the heads of the Departments. The Departments are requested to furnish replies to the audit findings within one month of receipt of the Inspection Reports. Whenever replies are received, audit findings are either settled or further action for compliance is advised. The important audit observations arising out of these Inspection Reports are processed for inclusion in the Audit Reports, which are submitted to the Governor of the State under Article 151 (2) of the Constitution of India for submission before the State Legislature.

During 2016-17, in the Economic Sector Audit Wing, 1,566 party-days were utilised to carry out audit of 163 units.

1.5 Significant audit observations

In the last few years, Audit had reported on several significant deficiencies in implementation of various programmes/activities through performance audits, as well as on the quality of internal controls in selected Departments, which impacted the success of programmes and functioning of the Departments. Similarly, the deficiencies noticed during compliance audit of the Government Departments/organisations were also highlighted.

The present report contains one Performance Audit on the Role of Karnataka Industrial Areas Development Board in facilitating industrial development, one Thematic Audit on Implementation of Environmental Laws and Rules by Karnataka Pollution Control Board and 12 Compliance Audit paragraphs. The significant audit observations are summarised below:

1.5.1 Performance Audit on the "Role of Karnataka Industrial Areas Development Board in facilitating industrial development"

Karnataka industrial Areas Development Board (KIADB) did not have a Perspective Plan for carrying out its functions as laid down in Karnataka Industrial Areas Development (KIAD) Act, 1966. Action Plans for implementation of objectives as per Industrial Policies of 2009-14 and 2014-19 were not prepared. The process of notification and acquisition of land for creation of Land Bank was unplanned. For Land Bank, 1.15 lakh *acres* of land was identified, but only 50,887 *acres* were notified and actual acquisition was only 21,486 *acres*. KIADB approved 42 proposals for acquisition of land for formation of Industrial Areas during 2011-17 without Techno-Feasibility Studies and comparative evaluation of alternatives. Unplanned acquisition led to idle inventory of 6,593 *acres* of developed land valued at ₹ 6,000 crore and 30,507 *acres* of undeveloped land valued at ₹ 3,172 crore. Due to absence of provision for timeline for acquisition in KIAD Act and Regulations, 28,719.29 *acres* of land remained under Preliminary Notification for two to fifteen years causing hardships to land owners.

KIADB was not sensitive to the requirement of Environmental Clearance as a prerequisite and obtained clearances for only 31 Industrial Areas against 62 Industrial Areas developed during 2012-17. Environment Monitoring Cell was not constituted and status of compliance to various Environmental Clearance conditions was not in public domain. An estimated 2,571 million litres of untreated industrial and domestic waste were let-off as surface discharge in six Industrial Areas. Infrastructure facilities were not adequate in 38 test checked Industrial Areas where 4,077 units were in operation.

Reduction in tentative allotment rates by excluding cost towards water supply and electrical infrastructure resulted in extending undue financial benefit of ₹ 91.07 crore to 76 allottees.

Processes and procedures for allotment of amenity sites were not defined. No centralised system existed to monitor receipt, disposal and pendency of allotments. Failure to enforce conditions of allotment resulted in non-realisation of ₹ 581.20 crore besides non-utilisation of land.

(Paragraph 2.1)

1.5.2 Thematic Audit on "Implementation of Environmental Laws and Rules by Karnataka State Pollution Control Board"

Karnataka State Pollution Control Board (KSPCB) did not maintain inventory of polluting sources and loads to aid a comprehensive plan for prevention, control and abatement of pollution. There was inadequate mechanism in place to track renewal or expiry of consents for operation granted to industrial units. Consent for establishment and operations to Red and Orange industrial units were granted without mandatory inspections. Frequency of inspections in respect of Orange and Green category of industrial units were less due to shortage of manpower. Requirement of Sewage Treatment Plants in the State was not assessed by KSPCB. Action to prevent entry of untreated sewage to lakes was not taken. Ambient air quality checks in five districts showed presence of particulates/noxious gases above the prescribed safe standards. Possibility of unscientific method of disposal of bio-medical waste cannot be ruled out as 899 Health Care Establishments were not utilising designated Common Bio-medical Waste Treatment Facility notified by KSPCB.

(Paragraph 3.3)

1.5.3 Compliance Audit

Audit had reported on several significant deficiencies in critical areas which impacted the effective functioning of the Government Departments. These are as under:

Unutilised grants of ₹ 16.96 crore were parked in fixed deposit accounts by Karnataka Council for Technical Upgradation without surrendering it to the Government for re-appropriation.

(Paragraph 3.1)

Out of \gtrless 24.93 crore paid as compensation to an agency, \gtrless 20.59 crore was avoidable owing to poor defense in arbitration court and avoidable appeals in higher courts.

(Paragraph 3.4)

The Executive Engineers of Koppal and Raichur divisions of Public Works, Ports and Inland Water Transport Department, did not transfer roads declared as National Highways to the Government of India and incurred ₹ 105.44 crore towards improvements though the responsibility for development and maintenance of National Highways was with the Government of India.

(Paragraph 3.5)

In the work of improvements to road from Mysuru Road Junction to Coca Cola Factory (Bidadi Industrial Area), an excess payment of \gtrless 1.22 crore was made by making incorrect entries in the Measurement Books and extra cost of \gtrless one crore on execution of incomplete works was not recovered from the contractor.

(Paragraph 3.7)

Mechanical excavation was cheaper than manual excavation. Payment for excavation of foundation at manual rates instead of mechanical rates though machineries were used for excavation, resulted in extra benefit of \gtrless 1.71 crore to a contractor in the work of construction of a new court complex at Hubballi. (Paragraph 3.8)

Injudicious entrustment to an agency and failure to provide adequate funds for construction of suspension bridge by the Department of Tourism resulted in wasteful expenditure of ₹ 1.23 crore, as the prospects of completion was remote.

(Paragraph 3.9)

A project to provide water to three minor irrigation tanks through lift irrigation executed by Minor Irrigation Division, Bengaluru and completed at an expenditure of \gtrless 13.50 crore was not required as another project with the same objective was already completed by a Government Company.

(Paragraph 3.10)

Minor Irrigation Division, Mysuru did not avail Central Excise Duty exemption on pipes used for water supply, which resulted in extra cost of \gtrless 3.28 crore, besides undue benefit of \gtrless 39 lakh to the contractor.

(Paragraph 3.11)

Executive Engineer, Minor Irrigation Division, Kolar, did not verify Bank Guarantees of \gtrless 1.42 crore submitted by contractors, which later on turned out to be fake. This, also resulted in failure to recover dues from the contractors.

(Paragraph 3.13)

1.6 Lack of responsiveness of the Government to Audit

1.6.1 Response of departments to the Draft Paragraphs

The Performance Audit, Thematic Audit and 12 draft paragraphs were forwarded demi-officially to the Additional Chief Secretaries/Principal Secretaries/Secretaries of the concerned Departments between March and September 2017 to send their responses within four weeks. The Government replies for Performance Audit and two out of 12 draft paragraphs featured in this Report were received. The Government replies in respect of Thematic Audit and 10 draft paragraphs are awaited. The replies received are suitably incorporated in the Report.

1.6.2 Follow-up on Audit Reports

The Rules of Procedure (Internal Working), 1999, of the Public Accounts Committee provides that all the Departments of the Government should furnish detailed explanations in the form of Departmental Notes to the observations in Audit Reports, within four months of their being laid on the Table of Legislature to the Karnataka Legislature Secretariat with copies thereof to Audit Office.

The Administrative Departments did not comply with these instructions and 10 Departments (as detailed in **Appendix 1.1**) did not submit Departmental Notes for 61 paragraphs for the period from 2003-04 to 2015-16 (as of September 2017).

1.6.3 Paragraphs to be discussed by the Public Accounts Committee

Details of paragraphs pending discussion by the Public Accounts Committee as of September 2017 are given in **Appendix 1.2**. There are 182 paragraphs relating to the Audit Reports of various years from 1992-93 to 2015-16 pending for discussion in Public Accounts Committee. Delay in discussion or non-discussion of paragraphs may result in erosion of accountability of the Executive.

<section-header><section-header><section-header>

CHAPTER 2

PERFORMANCE AUDIT

COMMERCE AND INDUSTRIES DEPARTMENT

2.1 Role of Karnataka Industrial Areas Development Board in facilitating industrial development

Executive Summary

Karnataka Industrial Areas Development Board (KIADB) was set-up in 1966 by State Government for expeditious acquisition of land for industrial and infrastructure purposes.

The Karnataka Industries (Facilitation) Act, 2002, was enacted to make approval process for industries simpler and faster through single window clearance mechanism by setting up clearance committees for approval of projects. On obtaining clearance from these committees, the entrepreneurs approach KIADB for allotment of land.

The State Government announced Industrial Policy concessions to industries from time to time for promoting investments in the State.

Performance Audit on the Role of KIADB in Facilitating Industrial Development covering the period 2011-12 to 2016-17 was conducted during December 2016 to June 2017. Significant audit findings are:

- KIADB did not prepare Annual Action Plans. Unplanned acquisition of land led to idle inventory of 6,593 *acres* of developed land valued at ₹ 6,000 crore and 30,507.57 *acres* of undeveloped land valued at ₹ 3,172 crore.
- KIADB did not enforce the requirement of environmental clearances as a prerequisite for establishment of Industrial Areas. Both industrial and domestic discharges remained untreated. Basic facilities in Industrial Areas were not provided.
- Allotment rate in four Industrial Areas was reduced by excluding cost of basic infrastructure works. This resulted in conferring undue benefit of ₹ 91.07 crore to allottees.
- Centralised data of applications for allotment of land was not available. An area of 1,113.31 *acres* allotted to 467 units in four test-checked Development Offices remained unutilised beyond the timeline of four years fixed for commencement of commercial production.
- KIADB neither maintained an inventory of amenity sites nor framed Rules for allotment of sites for amenities. Sites earmarked for amenities were diverted for industrial usage.

Monitoring was confined to occasions when KIADB was required to execute sale deeds and instances of violation of terms of allotment and lease went unnoticed.

2.1.1 Introduction

The industrial development of a State depends on creation of a favourable investment climate by providing industrial land within reasonable time, with necessary infrastructure and faster clearances for projects.

Karnataka Industrial Areas Development Board (KIADB) is a statutory body constituted (July 1966) under Section 5 of the Karnataka Industrial Areas Development Act, 1966, (KIAD Act) to aid the industrial development in the State. In terms of Section 13 of KIAD Act, the functions of KIADB are to promote and assist in the rapid and orderly establishment, growth and development of industries and to provide industrial infrastructural facilities and amenities in Industrial Areas⁶ (IAs).

2.1.2 Organisational set-up of KIADB

KIADB comes under the administrative control of the Commerce and Industries Department, headed by Additional Chief Secretary to the Government of Karnataka (GoK). KIADB is headed by a Chief Executive Officer and Executive Member (CEO & EM) who is assisted by various officers. There are 12 Development Offices (DOs) across the State. There are 162 Industrial Areas covering 30 Districts in the State.

2.1.3 Audit Objectives

A Performance Audit was conducted to assess the performance of KIADB in facilitating industrial development in Karnataka State in accordance with Section 13 of KIAD Act by examining whether:

- planning for the development of Industrial Areas was synchronised with those envisaged in the Industrial Policies and KIAD Act;
- applicable procedures were transparently and objectively followed for timely development of Industrial Areas and allotment of plots; and
- adequate monitoring mechanism was in place and effectively exercised by KIADB ensuring achievement of intended objectives.

⁶ Industrial Area means any area declared to be an industrial area by the State Government by notification, which is to be developed and where industries are to be accommodated (industrial infrastructural facilities and amenities are to be provided) and includes an industrial estate.

2.1.4 Scope of Audit and Methodology

The Performance Audit was conducted from December 2016 to June 2017 and covered the activities of KIADB related to planning, development, allotment and post allotment monitoring of Industrial Areas to evaluate performance during 2011-12 to 2016-17 against the Audit Objectives.

Four⁷ Development Offices (DOs) were selected out of a total of 12^8 DOs for test-check of records duly ensuring equitable coverage of the least developed and most developed Districts as classified under the Industrial Policy (IP) 2009-14. Out of 162 IAs formed in the State, 66 of these (41 *per cent*) were located in these sampled DOs. The expenditure incurred by the selected DOs constituted 42.86 *per cent*⁹ of the total development expenditure during the review period.

An Entry Conference was held with Additional Chief Secretary, Commerce and Industries Department, on 25 May 2017 to discuss the Audit Objectives, Criteria and Scope. The audit findings and recommendations were discussed with Additional Chief Secretary, Commerce and Industries Department, in the Exit Conference held on 30 October 2017. The responses received are suitably incorporated in the Report.

2.1.5 Audit Criteria

The following sources of audit criteria were used for this Performance Audit:

- The Karnataka Industrial Areas Development Act, 1966;
- ✤ Karnataka Industrial Policy 2009-14 and 2014-19;
- ✤ Government Orders, Circulars, KIADB Resolutions, etc.;
- Budget Documents and Annual Reports of KIADB;
- ✤ Karnataka Industries (Facilitation) Act, 2002; and
- Environment Impact Assessment notification of 2006.

2.1.6 Acknowledgement

Audit acknowledges the co-operation extended by the Chief Executive Officer and Executive Member and staff of KIADB in the conduct of this Performance Audit.

⁷ DO Ballari, DO-2 Bengaluru, DO Dharwad and DO Mysuru.

⁸ DO-1 Bengaluru, DO-2 Bengaluru, DO-3 Bengaluru, DO-Belagavi, DO-Ballari, DO-Davanagere, DO-Dharwad, DO-Kalaburagi, DO-Hassan, DO-Mangaluru, DO-Mysuru and DO-Tumakuru.

⁹ ₹ 1,029.41 crore out of total development expenditure of ₹ 2,401.73 crore during 2011-12 to 2016-17.

Audit Findings

2.1.7 Planning

A Perspective Plan is a blue-print of objectives and targets of long/medium term growth coupled with facts and figures in support of the goals, policies, strategies and programmes of the organisation. It is implemented through Annual Plans. In the context of KIADB, medium term Perspective Plan of five to ten years was necessary to ensure a focused approach towards land acquisition and Industrial Area formation with due emphasis on sectoral thrust and Policy Initiatives of the Government. Audit observations on planning in KIADB are discussed in succeeding paragraphs.

2.1.7.1 Absence of Annual Action Plan for implementation of Industrial Policy

The Government brings out Industrial Policy (IP) every five years which *inter alia* sets out the extent of land to be acquired by KIADB in a policy period. Annual Action Plans allow for a structured and well thought out strategy to achieve the targets set out in the Policy guidelines.

KIADB, in their 293rd and 332nd Board meetings held on 29 May 2009 and 24 November 2014 respectively, resolved to implement the Industrial Policy (IP) 2009-14 and 2014-19. KIADB had, however, drawn up neither any Perspective Plan nor Action Plans for implementation of IPs of 2009-14 and 2014-19.

In reply, the Government stated (December 2017) that annual budget estimates were being prepared. It was further stated that action would be taken to prepare Perspective Plan and to constitute a Planning Cell.

2.1.7.2 Acquisition of land for Land Bank

KIADB acquires land for formation of Industrial Areas as well as for allotment to Single Unit Complexes (SUC). In respect of SUCs, KIADB acquires and allots undeveloped land to entrepreneurs after obtaining project approval from Investment Clearance Committees concerned. KIADB does not undertake infrastructure development in lands acquired for SUCs, unlike in IAs, which were developed and allotted with necessary infrastructure facilities.

The Government decided (2007/2008) to create a Land Bank (one lakh *acre*) so that readily available land could be made available to cater to formation of IAs as well as SUCs to promote industrial growth in the State. KIADB identified 1.15 lakh *acres* of land in various districts for the Land Bank. The IP 2009-14 set a target of acquisition of 1,000 to 2,000 *acres* of land in each District during the policy period with financial assistance of ₹ 1,000 crore from the State Government. At the end of IP 2009-14 period, out of 1.15 lakh *acres* of land included both Government and private lands,

50,887 *acres* were notified, 21,486 *acres* of land were acquired for the Land Bank by KIADB and 9,160.03 *acres* were still under preliminary notification. The amount of compensation paid towards acquisition of land was not furnished to Audit.

Audit scrutiny revealed that no Action Plan was drawn before creation of the Land Bank. The process of identification, notification and acquisition of land for creation of the Land Bank was unplanned, as evidenced from the exclusion of 20,240.97 *acres* (40 *per cent*) of land notified during 2013-2017, for which preliminary notification had been issued during 2009-2013. The reasons for the exclusion included lack of demand (9,306.06 *acres*), resistance from farmers (6,456.57 *acres*) and fertile lands/plantations (4,478.34 *acres*). Furthermore, as funds from the State Government were not received, KIADB decided (June 2011) to curtail the extent of holding in the Land Bank even more.

As the Land Bank caters to both formation of IA as well as Single Unit Complexes, it was imperative on the part of KIADB to maintain distinct accounts of land allotted and utilised for IA formation, and land allotted to SUC. However, KIADB had not maintained details of lands utilised from Land Bank for IA formation and land allotted to SUCs.

KIADB was having only inventory of allotable land available in IA but not in respect of undeveloped land in Land Bank.

The Government stated (December 2017) that the land bank was created anticipating demand for land in next 4 to 5 years. However, the extent of land to be acquired was curtailed after assessing the real requirement, which indicated that planning was not done.

2.1.7.3 Unplanned acquisition of land

Though KIADB was holding large tracts of unallotted land and decided to reduce its land holding, the IP 2014-19 set a target of further acquisition of 40,000 *acres* of land for formation of Industrial Area. In its 332nd Board Meeting (24 November 2014), KIADB, therefore, resolved in disregard of its earlier decision in June 2011, to implement the target set in the IP 2014-19. This was however without considering the following factors:

- More than 27,000 acres of land was already available (21,486¹⁰ acres under Land Bank as of December 2013 and 6,339.10¹¹ acres in Industrial Areas as of March 2014) before commencement of this IP period¹²; and
- ✤ Absence of any report in support of demand for industrial land in view of shortfall in actual allotment. Actual allotment of 6,287.32 acres

¹⁰ As per Industrial Policy 2014-19.

¹¹ As per Budget Estimates 2014-15.

¹² Land available under Land Bank as of March 2014 was not made available to Audit even after issue of Audit Enquiry.

(50 *per cent*) during 2009-14 was far below the target of 12,500 *acres*, as shown in **Table 2.1**:

				(III acres)
Sl No.	Year	Target for allotment	Actual allotment	Shortfall
1	2009-10	2,500	1,690.19	809.81
2	2010-11	2,500	1,477.00	1,023.00
3	2011-12	2,500	1,695.56	804.44
4	2012-13	2,500	1,006.37	1,493.63
5	2013-14	2,500	418.20	2,081.80
	Total	12,500	6,287.32	6,212.68

Table 2.1: Details of targets and allocation

(Source: Budget estimates of KIADB)

(in acres)

Despite shortfall in achievement of allotment targets during 2009-14 and availability of 6,339.10 *acres* of developed land in IAs for allotment as of March 2014, KIADB acquired 4,376.14 *acres* of land during 2014-17. Allotments during this period were 3,382.74 *acres* only, thus, adding to its inventory without adequate known demand for subsequent disposal.

Further, scrutiny in audit revealed that KIADB, in its 271st Board Meeting held on 31 January 2006, resolved that in future all land acquisition proposals for IAs should be accompanied by a preliminary feasibility report and also a brief project profile, indicating the financial viability of the project. Audit observed that the KIADB approved all the 42 proposals (**Appendix 2.1**) for acquisition of land for formation of IAs during 2011-12 to 2016-17 without such Techno-Feasibility Reports. In the absence of Techno-Feasibility Reports and comparative evaluation of alternatives, proposals for acquisition were based on the arbitrary proposals of the jurisdictional Special Land Acquisition Officers (SLAOs), which were not preceded by resolution of the KIADB approving commencement of acquisition.

Due to unplanned acquisition, KIADB was left with holding 6,593 *acres*¹³ of litigation-free developed land in various IAs (March 2017) valued at around \mathfrak{F} 6,000 crore¹⁴ and 30,507.57 *acres*¹⁵ of undeveloped land in Land Bank (October 2016) in 28 Districts valued at approximately \mathfrak{F} 3,172 crore¹⁶.

In the absence of centralised data of pending allotment applications, Audit could not link the decline of allotment with pending applications, if any.

In the Exit Conference, it was accepted that acquisitions were not supported by Techno-Feasibility Reports and the extent of land for acquisition was reduced.

¹³ Budget estimates of KIADB for the year 2017-18.

¹⁴ At prevailing allotment rates of KIADB.

¹⁵ Proceedings of Geographical Information System Review Meeting held on 21 October 2016.

¹⁶ Assessed at ₹ 10.40 lakh per *acre* on *pro rata* basis.

2.1.7.4 Inordinate delay in completion of Land Acquisition Proceedings

Once lands are notified¹⁷ for acquisition, the land owners cannot sell, lease, mortgage, change character of the land, carry out improvements, *etc.* Thus, it was of utmost importance to complete the process of acquisition or undertake review about land requirement, within a reasonable time to avoid hardship to the land owners. The KIAD Act provided for expeditious acquisition of land for industrial purposes but timelines similar to the provisions outlined in the Land Acquisition (LA) Act, 1894, (amended in 1984) were absent. The LA Act stipulated a two-year period for issue of final notification from the date of preliminary notification and failure to complete the process within that time frame would render the preliminary notification infructuous. KIAD regulations also did not specify timeline for completion of acquisition procedure. In the absence of such timeline, lands often remained in the initial stages of acquisition for an inordinately long period causing hardships to the owners on account of restrictions stated above.

As of March 2017, 28,719.29 *acres* of land was covered under preliminary notification. Two cases were outstanding for more than 15 years and about 65 *per cent* of the area was pending for more than five years. The age-wise details of land held under preliminary notification are shown in **Table 2.2** below:

Sl No.	Period	No. of cases	Extent (acre-gunta)
1	>10 years	3	394.39
2	5 to10 years	34	18,234.35
3	2 to 5 years	8	10,089.35
	Total	45	28,719.29

Table 2.2: Details of land held under preliminary notification

(Source: Compiled from details furnished by KIADB)

Audit analysis showed that land acquisition process for 25,828 *acres* was held up on account of delay in completion of Joint Measurement/acquisition proposals, while 1,365.07 *acres* of lands identified for exclusion was still covered under preliminary notification as proposals were pending with the Government. Further, decision for acquisition or otherwise, in respect of 1,001.16 *acres* was not taken in the light of protests from farmers against acquisition and the remaining 525.06 *acres* continued under preliminary notification for want of details from Special Land Acquisition Officers, KIADB, and Infrastructure Development Department of GoK.

Thus, undue delay in either completion of acquisition process/deletion put the land owners to hardships as they neither got the land compensation nor were able to convey the land since it ceased to be free hold on account of preliminary notification.

¹⁷ Issued under Section 28(1) of KIAD Act.

The inordinate delay in completing the land acquisition process was indicative of systemic lapses and the approach was aided by the absence of time limits in KIADB Act/Regulation.

In reply, the Government stated (December 2017) that action would be taken to amend the KIAD Act to stipulate timeline for completion of acquisition process. However, the reply was silent on the action proposed to be taken in respect of lands still held under preliminary notification.

Conclusion: Land acquisition by KIADB was neither demand-driven nor trend based. Acquisition was not supported by Techno-Feasibility Reports. Consequently, KIADB had significant idle inventory.

Absence of timeline for completion of acquisition process resulted in huge tracts of land remaining under preliminary stage causing hardship to land owners.

Recommendation 1: Priorities for acquisition should be decided based on trends of allotment to regulate idle inventory of land held in position.

Acquisition should be preceded by Techno-Feasibility Reports. The Government may prescribe timeline for completion of land acquisition process.

2.1.8 Development of Industrial Areas

Article 51 A(g) of the Constitution of India enjoins upon the citizens of India to protect and improve the natural environment including forests, lakes, rivers and wildlife and to have compassion for living creatures. This highlights the importance that the Constitution of India has accorded for the protection and safeguard of environment and natural resources. Thus, comprehensive development of Industrial Areas would accordingly entail precedence to environmental concerns/issues over providing basic infrastructure facilities for sustainable development. Deficiencies noticed are discussed below:

Environmental Issues

2.1.8.1 Environmental Clearance

Environment Impact Assessment (EIA) is a process used to identify the environmental impacts of a project prior to its approval. EIA systematically examines both positive as well as adverse consequences of a proposed project and ensures that the environmental impact and their mitigation measures are taken into account during the project design.

EIA exercise is to be carried out before any project is undertaken. The process of granting Environmental Clearance (EC) for the projects is defined in EIA Notification 2006.

Out of 162 Industrial Areas, KIADB had developed 62 IAs subsequent to EIA Notification, 2006. Audit observed that out of these 62 IAs, KIADB did not apply for EC in respect of 31 IAs and obtained EC for 20 IAs as of 31 March 2017; for 11 IAs, EC was yet to be obtained, though allotment was made in respect of all the 62 IAs as detailed in **Appendix 2.2.**

As would be evident from the above, as well as detailed discussion below, KIADB did not enforce the requirement/condition of environmental clearances as a prerequisite for establishment of Industrial Areas.

The Government stated (December 2017) that EC was obtained only from 2012 onwards by engaging consultants. However, the reply did not specify the reasons for not obtaining EC in respect of 31 IAs developed between 2006 and 2012.

2.1.8.2 Non-submission of Environment Statements

As per Ministry of Environment Forests and Climate Change (MoEF) Circular dated 30 June 2009, Environmental Statement for each financial year ending 31 March, in Form-V, was to be submitted to Karnataka State Pollution Control Board (KSPCB) by the Project Proponent as prescribed under the Environment (Protection) Rules, 1986. This was to be put on the website along with the status of compliance of EC conditions and the same was also to be sent to the Regional Office, MoEF.

The Environmental Statements were neither furnished to MoEF nor hosted on the website of KIADB. In the absence of Environmental Statements, compliance to various aspects of the construction/operation of the projects like probable compromise in the quality of environmental parameters, discharge of pollutants, management of hazardous as well as solid wastes, consumption of water, raw material, *etc* was not ascertainable.

Further, EIA/Environment Management Plan (EMP) reports provided for a full-fledged Environment Monitoring Cell with appropriate laboratory facility. KIADB did not have a full-fledged Environment Monitoring Cell or well laid down Environmental Policy.

KIADB in reply (July 2017) agreed to submit the Statements to MoEF and to set-up an Environment Monitoring Cell.

2.1.8.3 Non-development of parks in earmarked areas

The approved layout plan of an Industrial Area includes formation of parks. The total extent of land earmarked for parks (green areas) by the KIADB in 59 IAs developed across the State was 1,716.20 *acres* as of March 2017. Land was not earmarked for parks in the remaining 103 IAs.

Audit scrutiny of data furnished in respect of test-checked DOs revealed that:

- Land was not earmarked for development of parks in 47 IAs, out of 66 IAs; and
- ✤ Action was not taken for development of parks in 392.88 acres of earmarked land in 19 IAs as detailed in Table 2.3 below:

Sl No.	Name of the DO	Extent of area earmarked for parks (acres)	Status
1	DO-2,Bengaluru	156.02	
2	DO, Ballari	17.42	Parks not
3	DO, Dharwad	36.68	developed
4	DO, Mysuru	182.76	till date
	Total	392.88	

Table 2.3: Development of parks

(Source: Information furnished by KIADB)

The Government replied (December 2017) that action would be taken for entrusting development of parks in Industrial Areas to Zilla Panchayats and for maintenance of the parks by Forest Department. The reply was not justifiable as development of parks in Industrial Areas was the responsibility of KIADB and thus, one of the pollution mitigation measures in IAs was neglected.

2.1.8.4 Industrial Areas without basic infrastructure facilities

A typical IA formed by KIADB should have roads, electricity and water supply, storm water drains and Common Effluent Treatment Plant (CETP)/ Common Sewage Treatment Plant (CSTP). In the sampled DOs, in respect of 38 IAs out of 66 IAs, the basic facilities were not provided/completed in all respects as shown in **Table 2.4** below:

Sl No.	Particulars	DO-2 Bengaluru	DO Ballari	DO Dharwad	DO Mysuru	Total
1	Number of IAs	05	13	08	12	38
	Infrastructure not pro	ovided in the a	bove Industr	ial Areas		
2	IAs without Power Sub-station	02	06	04	09	21
3	Bulk water supply not provided	05	13	02	08	28
4	Street lights not installed	03	08	0	03	14
5	CETP/CSTP not established	05	13	08	12	38

Table 2.4: Non-provision of basic infrastructure facilities in Industrial Areas

(Source: Information furnished by KIADB)

Timely completion of development works was a prerequisite for operation of industrial units in a comprehensive manner. However, allotment assumed precedence over completion of basic facilities and a total of 4,077 units, which had commenced operation in these IAs functioned without requisite infrastructure like power sub-station, bulk water supply and CETP/CSTP. This defeated the objective of providing world class facilities/quality infrastructure as stated in the IPs.

In reply, the Government stated (December 2017) that industrial layouts could not be formed instantly as infrastructure like roads, drains and power supply were taken up in stages. Electrical sub-station would be provided only where the allotted industrial units require additional load. Provision for establishment of CETP/CSTPs were made in the recently approved layouts and would be taken up in consultation with KSPCB¹⁸.

The reply was not justifiable as the industrial units were already functioning without some of these basic facilities while KIADB treats these IAs as fully developed, which was factually incorrect.

2.1.8.5 Discharge of untreated water in IAs

Environmental Clearance is accorded under the provisions of EIA Notification of 2006 and such clearance is subject to establishment of CSTP/CETP in Industrial Areas. The provisions of Water Act, 1974, also prohibit discharge of untreated effluents into streams, sewers and wells or on land.

A study¹⁹ conducted by University of Mysuru in 2011 in three²⁰ IAs under DO, Mysuru, established concentration of heavy metals like iron, copper, nickel, *etc.* beyond permissible levels in the soil of these three IAs.

In the absence of allottee-wise details of volume of effluent and sewage discharged, and nature and intensity of pollutants, pre-feasibility report of six IAs in three²¹ of the four test-checked DOs developed during 2011-12 to 2016-17 were examined in audit to assess the estimated quantity of untreated surface discharge.

The details are as shown in **Table 2.5** below:

Sl. No.	Industrial Area	Industrial waste (kilo litre per day)	Domestic waste (kilo litre per	Total waste generation (kilo litre	Occupancy of IA in per cent	Pro rata waste generation per day (kilo litre per day) based on percentage of occupancy		Pro rata genera untreate discharge (1 per ar	tion of d surface million litre
			day)	per day)		Industrial	Domestic	Industrial	Domestic
1	Narasapura IA	1,000	300	1,300	98	980	294	358	107
2	Malur 4 th phase	640	160	800	82	525	131	192	48
3	Gowribidanur 2 nd phase	6,000	1,720	7,720	35	2,100	602	767	220
4	Gamanagatti 2nd phase	1,100	200	1,300	71	781	142	285	52
5	Jakkasandra	1,481	364	1,845	67	992	244	362	89
6	Badanakuppe- Kellamballi	3,480	678	4,158	6	209	41	76	15
	Total	13,701	3,422	17,123		5,587	1,454	2,040	531

Table 2.5: Estimated quantity of untreated surface discharge

(Source: Information furnished by KIADB)

¹⁸ Karnataka State Pollution Control Board.

- ¹⁹ A study on 'Heavy Metal Pollution Assessment in Industrial Areas soil of Mysuru City, Karnataka, India', International Journal of Applied Sciences and Engineering Research (Volume I, Issue 4, 2012) – authored by Shivakumar D and Srikanthaswamy S.
- ²⁰ Metagalli IA, Hootagally IA and Hebbal IA.
- ²¹ DO-2 Bengaluru, DO Dharwad and DO Mysuru.

At current occupancy rate, an estimated 2,571 million litres (2,040 *plus* 531) of untreated industrial and domestic waste *per* annum was apparently let-off as surface discharge, which invariably flows along the contour to the nearest water bodies and contaminate the water bodies/groundwater. Thus, extensive pollution of water bodies in the vicinity of IAs cannot be ruled out. The reasons for non-establishment of CETP were not furnished.

The Government stated (December 2017) that action would be initiated against the erring units and directions would be issued to establish primary Effluent Treatment Plants.

2.1.8.6 Discharge of effluents into open road-side storm water drainage

Storm water drains are meant to collect excess rain water and surface discharges only. Industrial waste should be collected through separate network of pipes and treated in CETP/CSTP before discharge. However, scrutiny of documents revealed that in eight IAs in DO Mysuru and seven IAs in DO Ballari industrial effluents were being discharged into open storm water drainage system as evidenced in the following **Photograph 2.1**, which finally led to the nearest open tank in the locality.

Photograph 2.1: Industrial effluents flowing out in open drainage at Mundaragi



(Source: Photograph taken by Audit Party during field visit)

The eight IAs under DO Mysuru had 35 highly polluting industries like chemical industries, paper mills, plastic industries, engineering works, lubricant processing units, carbo-ceramic units and spinning units. These industries discharged industrial effluents in open drainages, which had been constructed along the sides of the road to handle rain water. Besides being irregular, such action was in violation of the provisions of Water (Prevention and Control of Pollution) Act²², 1974. This was further compounded since industrial effluent routed through the open drains were to be let-off to the nearest water body in an untreated form in the absence of CETP/CSTP in these Industrial Areas.

The Government stated (December 2017) that action would be initiated against the units discharging the effluents, directing them to establish primary Effluent Treatment Plants.

Conclusion: Industrial and domestic discharges were being let-off untreated in the absence of Common Effluent Treatment Plant, leading to inevitable pollution of groundwater and nearest water bodies. Comprehensive development of Industrial Areas as envisaged in Industrial Policy was not attained. KIADB was not sensitive to the critical issue of securing environmental clearance before establishment of Industrial Areas.

Recommendation 2: Comprehensive development of industrial infrastructure facilities should be made prior to allotment. Environmental clearance should be treated as a prerequisite for development of Industrial Areas. Industrial and domestic discharges should be regulated according to Water Act, 1974.

2.1.9 Price fixation of industrial plots

The provisions of KIAD Act, 1966, and the Regulations thereof do not contain cost structure to be adopted for fixation of price of industrial plots. As per the Government Order (GO) (21 March 1986), cost of plots should include land acquisition cost, development cost and service charges at 10 *per cent* on both the components. The GO also specified that an Industrial Area be treated as one unit and *pro rata* development cost should be levied on all allottees by working out cost of development per *acre* for the entire area. The corner plots and plots facing highways are to be charged at higher rates.

As per the cost structure being followed by KIADB to determine the price fixation, Government land transferred at free of cost were valued at cost of acquisition of private land. Similarly, grants received, if any, for development works were not taken into consideration to bring down the total cost.

²² Section 26 of Water Act prohibits discharge of untreated effluents into streams, sewer and well or on land.

2.1.9.1 Irregular revision of tentative allotment rate

KIADB allots land in IAs at a base/tentative rate of allotment, which was revised periodically and forms the basis for fixing the final price of land. Tentative allotment rate was fixed as allotment of industrial plots preceded completion of development of industrial infrastructure or even before commencement of development works in several cases. Tentative rate was revised when there was increase in land acquisition cost and development cost.

Audit scrutiny of allotment rates in 66 IAs revealed that in four IAs²³, KIADB fixed tentative allotment rates as per norms while making allotments to three entrepreneurs. However, in these four IAs, the Board of KIADB subsequently reduced the approved tentative rates on account of lack of demand. In order to reduce the rates, component towards water supply/electrical infrastructure, Government land, development grants received were excluded for allotments made to 76 allottees.

The reduction in approved tentative rate for the subsequent allottees was contrary to the GO and norms being followed. The initial tentative allotment rate being the base allotment rate, fixing allotment rate below the base allotment rate lacked justification and resulted in extending financial benefit of ₹ 91.07 crore to these 76 allottees as detailed in **Appendix 2.3**. Also, the subsequent reduction in tentative allotment rates was discriminatory as higher rates were paid by the initial allottees, which was improper.

In reply, the Government stated (December 2017) that the rates were reduced considering that land remained unallotted primarily due to the high rate of land. The rates were reduced taking into consideration where Government land was transferred and grants from Government were received. It was also stated that the cost of all the components excluded would be considered henceforth while fixing the final price.

The reply was not justifiable as the cost fixed for initial allottees was higher as they were charged for water supply and electrical infrastructure though these facilities were not to be provided. Also, Government land, wherever received free of cost, should be valued at par with privately acquired land, to determine its cost. Since in all IAs, there would be a component of Government land as well as grants received towards development cost, their exclusion in selective IAs would be irregular.

Conclusion: Tentative allotment rates were revised downward by excluding critical components of industrial infrastructure.

Recommendation 3: Selective reduction of tentative allotment rates should be avoided and mechanism be put in place for annual review of allotment rates.

²³Adakanahalli, Badanaguppe Kallamballi, Jakkasandra and Vemgal.

2.1.10 Allotments

The Industrial Areas consist of plots earmarked for industrial, housing and other amenities. Allotment of industrial plots to entrepreneurs was based on the approval of the projects by the competent committees. Irregularities in allotments are discussed in succeeding paragraphs.

2.1.10.1 Un-authorised clearance of project

As per the provisions of Karnataka Industries (Facilitation) Act, 2002, the responsibility for clearance of industrial projects vests with High level, State level and District level committees constituted under the Act. A District level committee chaired by the Deputy Commissioner of the District was to examine and consider proposals received for establishment of industrial projects in the respective Districts with an investment of upto ₹ 15 crore. The role of KIADB, thus, was confined to allotments of land in respect of projects approved by the committees. However, KIADB constituted (December 2005) the District Land Allotment Committees for clearance of projects and allotment of lands to industries with investment below ₹ three crore.

Project clearance and consequential allotment of land by KIADB Committee was tantamount to violation of Karnataka Industries (Facilitation) Act, 2002, and thus, unauthorised. The unauthorised allotments by KIADB in the sampled DOs aggregated to 158.79 *acres* of land in 152 cases, which are shown in **Table 2.6** below:

Sl No.	Name of the DO	Number of allotment during 2011-12 to 2016-17	Extent in acres
1	DO-2,Bengaluru	84	42.07
2	DO, Mysuru	37	48.85
3	DO, Dharwad	16	40.46
4	DO, Ballari	15	27.41
	Total	152	158.79

Table 2.6: Unauthorised direct allotment

(Source: Information furnished by KIADB)

In all the above cases, the allotment authority was the KIADB, CEO & EM, Board Allotment Committee, *etc*.

The Government stated (December 2017) that the Karnataka Industries (Facilitation) Act did not restrict KIADB from allotting land to entrepreneurs without approvals from the Committees. However, as powers to approve projects vest only with the Investment Committees as per Karnataka Industries (Facilitation) Act, 2002, and approval by KIADB tantamounts to violation of the said Act.

2.1.10.2 Absence of time frame for allotment of land

Timeliness in disposal of applications received for allotment of land was important to facilitate commencement of business by entrepreneurs. However, neither the KIAD Act, 1966, nor the KIAD Regulations, 1969, governing disposal of land by KIADB, stipulated a time frame for processing of applications received for allotment of land.

Scrutiny of the Register maintained in the Allotment Section of KIADB revealed that receipt of applications was not diarised in an orderly manner to facilitate disposal on a first-in-first-out basis. Thus, no system was in place to monitor receipt of application vis-a-vis disposal of applications. In the absence of a system to monitor receipt, disposal and pendency of applications for allotment and timeline, the process of allotment was not susceptible to verification against sequence of disposal and priorities. Thus, the allotment process lacked transparency.

In respect of sample DOs, details of applications for allotment pending disposal as of March 2017 are shown in **Table 2.7** below:

Sl No.	Name of DO	Applications pending as of 31.3.2017
1	DO, Mysuru	69
2	DO, Ballari	23
3	DO, Dharwad	1,081
4	DO-2, Bengaluru	Not furnished
	Total	1,173

Table 2.7: Applications for allotment pending disposal

(Source: Information furnished by KIADB)

Age-wise analysis of pending applications in respect of DO, Dharwad, which had highest pendency is shown in **Table 2.8**:

Sl No.	Tenure of delay	Number of pending applications
1	More than 6 years	281
2	More than 5 years	452
3	More than 4 years	61
4	More than 3 years	24
5	More than 2 years	38
6	Less than 2 years	225
	Total	1,081

Table 2.8: Delay in disposal of allotment application

(Source: Information furnished by KIADB)

Scrutiny of records showed that in DO, Dharwad, 803 applications were received for allotment in Gamanagatti IA, of which, 269 applications were not disposed of for more than six years despite availability of 48.16 *acres* of litigation free land in the IA. The reasons for non-allotment of industrial plots to applicants whose investment proposals were cleared by the Investment Committees were not on record.

The remaining 278 pending applications in DO, Dharwad pertained to Gadag-Narasapur IA, where no land was available for allotment. It was not clear how the project proposals were being approved by the committees for establishing industrial units in this IA where no land was available. KIADB

being a member of the clearance committees should have appraised the non-availability of land to the committees. This resulted in unnecessary pendency of applications.

In reply, the Government stated (December 2017) that the services rendered by KIADB during allotment of land were brought under "*Sakala*²⁴" and applications for allotment of land were received through online mechanism.

The reply was not justifiable as centralised data was not maintained by KIADB.

2.1.10.3 Allotment of land involved in litigation

Lands under litigation should not be allotted as possession of land cannot be handed over to the allottees for commencement of business. However, the lands under litigation were allotted by the Allotment Section of KIADB without ensuring availability from the Development Officers. Details of allotted lands involved in litigation are shown in **Table 2.9**:

Table 2.9: Details of lands under litigation allotted

Sl No.	Name of DO	Number of cases	Extent in acres
1	DO, Mysuru	27	114.70
2	DO 2, Bengaluru	14	86.03
3	DO, Dharwad	7	9.32

(Source: Information furnished by KIADB)

The allotment in these instances were made in the period intervening 1992 and 2013. The allottees had to wait indefinitely to implement their projects as alternative plots were not allotted to these allottees, as seen from the allotment details furnished by KIADB.

The Government in reply stated (December 2017) that litigations arose after allotment of land and request of allottees for allotment of alternative plots were made.

The reply was not justifiable as reply was general in nature and details of alternative plots were not furnished.

2.1.10.4 Non-enforcement of terms of allotment

When the Land Allotment Letter was issued, the land or plot was shown as allotted in KIADB records even though possession of the same was handed over later to the allottee. As per the terms of the allotment, balance amount of the tentative land cost (70 to 80^{25} *per cent* of the tentative cost of allotment rate) was required to be paid within 180 days of issue of allotment letter.

²⁴ Sakala – a scheme by Government of Karnataka which prescribes timelines for providing citizen services.

²⁵ 70 per cent in Bengaluru, Ramanagara, Tumakuru, Mysuru, Mangaluru, Kolar and Chikkaballapura Districts and 80 per cent in other Districts.

Failure to comply with the prescribed timeline entails forfeiture of 25 *per cent* of the amount received on application and Earnest Money Deposit paid. Allotments, thus, standing cancelled could be allotted to other entrepreneurs.

As of March 2017, in 722 allotments in 38 IAs under 12 DOs, the initial deposits were not forfeited though stipulated period for payment of balance amount (₹ 581.20 crore) had elapsed. This included an amount of ₹ 59.57 crore in respect of 305 allotments in 17 IAs in the test-checked DOs involving 581.64 *acres*.

This resulted in blocking of cash flow from allotments due to non-realisation of \gtrless 581.20 crore besides blocking of land as KIADB did not cancel these allotments.

Further, non-cancellation of allotment in so many deserving cases would hamper industrial growth as these plots of land were not available for further allotments.

In reply, the Government agreed (December 2017) that these allotments were to be cancelled as per the terms of lease. The reply further stated that extensions in few cases were granted after levy of applicable interest as these were small units.

2.1.11 Amenity Site

2.1.11.1 Non-formulation of regulations for Amenity Site

The general powers of KIADB as laid down in Section 14 of KIAD Act is to provide or cause to be provided amenities and common facilities in IAs. In terms of Section 2 of the KIAD Act, amenities include road, supply of water or electricity, street lighting, drainage, sewage, conservancy and such other convenience. The scope of the term 'amenity'²⁶ as used in KIAD Act was further expanded by the GoK in terms of Notification No. CI 86 SPQ 90, Bengaluru, dated 13 March 1991. However, inventory of amenities sites with details of plot numbers, extent, purpose of allotment and balance land available for allotment based on the original layout plan of the IAs was not maintained by KIADB.

Though definition of amenity was expanded in 1991, no rules were framed by the Government for regulation of allotment of amenity sites and amenity plots were treated as industrial plots, allotted on lease-cum-sale basis and eventually sold.

²⁶ Amenity includes banks, post offices, telephone and telex exchanges, canteens, fire station, STP and ETP plants, Xerox facilities, bus depots, taxi/tempo terminals, training institutes, R and D centers, power sub-stations, water generating works, diesel generating stations, automobile service centers, educational institutes, hospitals, dispensaries, weigh bridges, hotels, motels, cinema theatres, health and holiday resorts, *etc*.

High Court of Karnataka observed²⁷ (April 2011) that Regulation 7 of KIADB Regulation, 1969, required amendment to facilitate disposal of lands by KIADB including Civic Amenity (CA) sites, which were not meant to be sold but to be allotted on lease basis only.

Draft Karnataka Industrial Areas Development Board (Allotment of Civic Amenity Sites) Regulations, 2012, authorised CEO & EM to modify suitably the proposed draft Rules, incorporating allotment of CA sites to non-Government agencies/institutions by Public Private Partnership mode and to send it to the Government for approval.

Pending further progress in framing Allotment of Amenity Site Rules, in order to curb misuse of amenities sites, KIADB (324th Board Meeting dated 27 June 2013) resolved that approval for allotment of land in future was to be accorded on perpetual lease basis only, *i.e.* for a period of 99 years. However, KIADB sold amenity plots measuring 55.37 *acres* in the test-checked DOs contrary to its resolution and in violation of Court Order, which included 52.24 *acres* of land sold (July 2015) to Sri Sathya Sai Trust. The land was allotted (1991) to the Trust free of cost by the Government in Export Promotion Industrial Park for construction of Hospital, without prescribing terms of allotment.

Thus, absence of governing regulations led to indiscriminate disposal of 55.37 *acres* of amenity sites as of March 2017.

In reply, the Government stated (December 2017) that regulations for allotment of amenity sites were framed during KIADB Board Meetings on 22.05.2017 and 22.08.2017. Further, CEO & EM stated that sale deed to Sri Sathya Sai Trust was made based on land utilisation, which was approved by Board.

However, we found no such deliberation in the papers of the Board Meetings referred above. Further, the reply was not justifiable as the land utilisation condition for making sale deed was applicable to industrial land only, and not for amenity site, which should be on perpetual lease.

2.1.11.2 Diversion of amenities sites

Audit scrutiny of allotment data revealed diversion of sites reserved for amenities to industries in sample DOs as shown in **Table 2.10** below:

Reserved for amenity sites Diverted to industry SI Name of DO Number Extent (acres) Number Extent (acres) No. 1 DO, Mysuru 39 151.16 19 130 2 DO, Ballari 11 8.20 7 4.71 6.03 DO, Dharwad 6.03 1 3 1 4 DO-2, Bengaluru 34 39.73 1 1.01

Table 2.10: Diversion of sites reserved for amenities to industries

(Source: Information furnished by KIADB)

²⁷ In Writ Petition 66896/2010.

Diversion of land reserved for amenities by Development Officers for accommodating industries reduced the extent of amenities that could have been provided by the KIADB in those IAs, depriving the IAs of essential amenities.

In the Exit Conference, the Additional Chief Secretary concurred with the audit observation by stating that diversion was a critical issue requiring attention.

Conclusion: Allotment of amenity sites was ad hoc in the absence of enabling regulations, leading to diversions affecting the profile of Industrial Areas.

Recommendation 4: Transparency in allotment should be ensured by compilation of Industrial Area-wise data on receipt, disposal and pendency of allotment. Regulations governing allotment and disposal of amenity sites should be framed to prevent indiscriminate diversion of amenity sites. Allotment of amenity sites in Industrial Areas should be on lease basis.

2.1.12 Monitoring

Monitoring is an important management tool for ensuring achievement of stated objectives and timely detection of deviations for initiating appropriate action.

2.1.12.1 Absence of monitoring the allotted land

KIADB did not devise a system for enforcing use of land for intended purpose by prescribing submission of periodical returns by the allottees to confirm commencement or continuance of industrial activity.

Post allotment monitoring was confined to occasions when the KIADB was required to execute sale deeds as envisaged in the terms of allotment. Also, the inspection reports of DOs during execution of sale deeds were being processed without cross-verification with Geographical Information System (GIS) images.

According to terms of allotment, an allottee was required to commence industrial production within two years from the date on which possession of land was handed over, which may be extended by one year without penalty and by one more year with penalty. Thus, the maximum permissible limit for commencement of commercial production was four years and lease-cum-sale agreement²⁸ shall stand automatically terminated, if industrial production was not started by then. In the absence of norms for periodic monitoring, violations of terms of allotment were not acted upon over a protracted period of time as discussed in Paragraph 2.1.12.2 below.

²⁸ The land allotted on lease basis shall be sold after satisfying the terms of allotment.

In reply, the Government stated (December 2017) that due to unavoidable situations like litigations and obstructions by locals, there were delays in implementation of the project by the entrepreneurs. The reply indicated that KIADB did not allot litigation free land to entrepreneurs.

2.1.12.2 Non-resumption of land

The Section 34(B) of the KIAD Act, empowers KIADB to resume allotted plots on grounds of non-compliance with the terms of allotment/timeline for establishment of industry. Review of delays in project implementation as compared with time schedule laid down in terms of allotment revealed that the delay in project implementation ranged upto 30 years and more. Details of DO-wise non-implementation of projects are shown in **Table 2.11** below:

										(Extent	in acres)
SI	Period	DO, N	Aysuru	DO, D	harwad	DO , 1	Ballari		D-2, galuru	Т	otal
No.	renou	No. of units	Extent	No. of units	Extent	No. of units	Extent	No. of units	Extent	No. of units	Extent
1	More than 30 years	0	0	03	2.13	0	0	06	9.86	9	11.99
2	20 to 30 years	20	127.14	09	17.20	0	0	09	19.62	38	163.96
3	10 to 20 years	24	32.65	30	35.19	08	17.31	25	138.36	87	223.51
4	5 to 10 years	107	188.67	66	64.68	25	259.50	26	57.89	224	570.74
5	Less than 5 years	30	27.83	47	82.92	25	14.37	07	17.99	109	143.11
	Total	181	376.29	155	202.12	58	291.18	73	243.72	467	1113.31

Table 2.11: Non-implementation of projects

(Source: compiled in Audit on the basis of data furnished by DOs)

In the four test-checked DOs, an area of 1,113.31 *acres* allotted to 467 units remained unutilised beyond maximum period of four years stipulated for commencement of commercial production. In all these cases, possession certificates were issued prior to 2013. Due to absence of a system to monitor post allotment utilisation, omissions in complying with terms of allotment went un-noticed.

In reply, the Government accepted (December 2017) the audit observation and stated that KIADB had developed GIS mapping of industrial areas and monitoring of the activities in the plots would be carried out in a sophisticated manner.

Conclusion: Post allotment, monitoring norms were not defined. Site inspections were carried out only occasionally. Absence of periodical monitoring resulted in inordinate delay in enforcement of action for non-compliance with reference to allotment/lease terms and conditions.

Recommendation 5: KIADB should establish a system for monitoring compliance with terms of allotment/lease deed.

2.1.13 Maintenance of Industrial Areas

Maintenance of the Industrial Areas and its infrastructure are necessary not only for the effective utilisation of the assets created but also to facilitate the industrial units. Industrial Policy 2009-14, laid down that maintenance of facilities in Industrial Areas will be transferred to Local Bodies/Industry Associations. In absence of such arrangements, KIADB itself was to take up the responsibility of maintaining the basic amenities. In order to encourage self-management of Industrial Areas by the enterprises, the Government will expedite the establishment of Industrial Township Authorities in major Industrial Areas.

Audit observed that in the test-checked DOs, maintenance of six Industrial Areas out of 66 were transferred to Local Bodies and only one²⁹ Township Authority was established. Also, KIADB did not have the periodical assessment of the maintenance requirements and it was only need-based. The details of funds allocated by KIADB for maintenance of Industrial Areas and actual expenditure incurred during 2011-12 to 2016-17 are shown in **Table 2.12**:

 Table 2.12: Funds allocated for maintenance and actual expenditure incurred

				(₹ in crore)
Sl No.	Year	Funds allocated	Actual expenditure	Percentage of utilisation
1	2011-12	*	0.64	-
2	2012-13	*	0.48	-
3	2013-14	19.81	0.26	1.31
4	2014-15	32.95	0.81	2.45
5	2015-16	41.35	1.30	3.14
6	2016-17	33.84	1.24	3.66
		Total	4.73	

* Details of funds allocated for these years were not furnished (Source: Information furnished by KIADB)

As evident from the Table 2.12, KIADB did not utilise funds despite allocation of funds towards maintenance of infrastructural facilities on a regular basis.

To ensure upgradation and maintenance of infrastructural facilities on a sustainable basis, Industrial Policy 2009-14, proposed the creation of an Infrastructure Development Fund with a corpus of ₹ 500 crore to be operated through KIADB. As on date (September 2017), the corpus has not been created. KIADB did not prioritise comprehensive/periodic maintenance. Maintenance of Industrial Areas was situation specific and confined to urgent requirements.

²⁹ Electronic City IA Township Authority was constituted in June 2012 under Section 364 of Karnataka Municipalities Act, 1964.

In the Exit Conference, the Additional Chief Secretary accepted that maintenance of IAs was lacking and a mechanism would be worked out for maintenance of IAs either by Industries Association or Local Bodies.

2.1.14 Internal Control

KIADB plays an important role in the development of industries by creating infrastructure in Industrial Areas and estates in the State. For such an organisation to succeed operating economically, efficiently and effectively, there should be reliable and well documented Management Information Systems to achieve its objectives.

The internal control system of KIADB was deficient as accountability could not be assessed in the absence of basic returns at various level of hierarchy, as discussed below:

- Inventory of amenity sites, corner sites, parks, *etc.* were neither maintained nor updated. Consequently, diversions with reference to the original layout plan remained unreported;
- Norms for number and periodicity of inspections to be conducted by DOs were not evolved. Consequently, inspections were carried only when execution of sale deed, transfer of lease, *etc.* In the absence of norms, KIADB could neither monitor violations of terms of allotment and lease agreement, nor initiate necessary action in a time-bound manner; and
- As discussed in the Paragraph 2.1.12.1, KIADB did not devise and adopt a system to evaluate the reliability of situation specific inspections. Inspection reports were being processed without cross-verification with Geographical Information System (GIS) images. Cross-verification of inspection report of DOs with GIS imageries by Audit showed that in 21 cases involving 22.84 *acres* spread across 5 IAs of Ballari and DO 2, Bengaluru, execution of sale deeds were irregular because GIS images showed non-existence of structures in these plots. Sample images in respect of plot No. 21 and 22 of Deosugur Industrial Area under DO, Ballari, is given Exhibit 2.1:

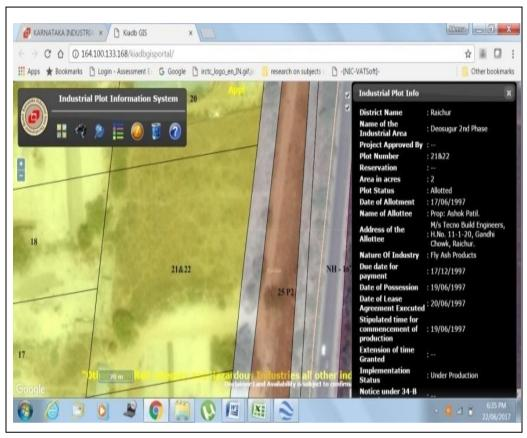
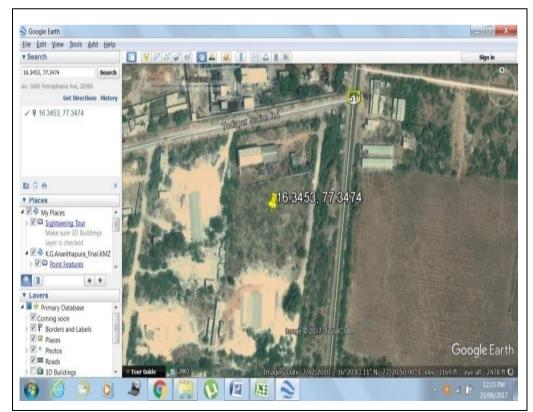


Exhibit 2.1: GIS map of Deosugur II phase Plot no. 21 and 22, Sale deed executed on 05.03.2009

GIS map as per KIADB website Image dated 02.12.2010

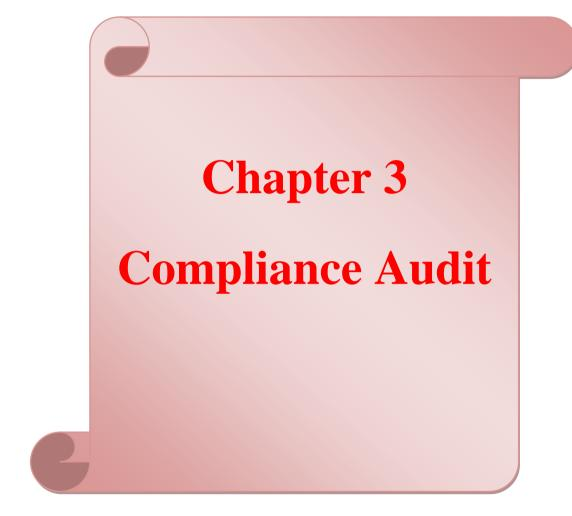


In reply, DO Ballari stated (July 2017) that sale deed was executed based on land utilisation but reply was not justifiable since the land was vacant as seen from the images.

Significant diversions altering the layout plan of an Industrial Area are discussed in earlier paragraphs. However, KIADB did not devise a system to document their approval or ratifying the aberrations from originally approved layout plan. Land use pattern of the current layout plan *vis-à-vis* originally approved plan could not be verified by Audit.

2.1.15 Conclusion

Karnataka Industrial Areas Development Board was functioning without a Perspective Plan and land acquisition proposals were not supported by Techno-Feasibility Reports. Proposals for acquisition of 1.15 lakh acres of land was later scaled down on the grounds of lack of demand. Actual allotments of industrial plots were far below the anticipated demand and KIADB was holding high inventory of 6,593 acres of developed land valued at ₹ 6,000 crore and 30,507.57 acres of undeveloped land costing ₹ 3,172 crore. All basic infrastructural facilities were not provided in 38 test-checked Industrial Areas where 4,077 units were in operation. KIADB did not enforce the condition of environmental clearances as a prerequisite for establishment of industrial areas. Both industrial and domestic discharge remained Tentative allotment rate in four Industrial Areas were reduced untreated. resulting in unintended benefit to 76 allottees. Centralised data of allotments were not maintained. The allotment process lacked transparency as the data on receipt, disposal and pendency of applications were not on the public domain. Allotments made in respect of 722 allottees were not cancelled and 25 per cent of the amount deposited was not forfeited as per rules even though they failed to remit balance allotment money of ₹ 581.20 crore. 1,113.31 acres of land allotted to 467 units was not resumed despite expiry of concession period for commencement of commercial production.



CHAPTER 3

COMPLIANCE AUDIT

Compliance Audit of the Economic Sector departments, their field formations as well as that of the autonomous bodies brought out instances of lapses in management of resources and failures in the observance of the norms of regularity, propriety and economy. These are presented in the succeeding paragraphs:

Commerce and Industries Department

3.1 Parking of funds

Unutilised grants of ₹ 16.96 crore were parked in fixed deposit accounts without surrendering it to the Government.

As per Karnataka Budget Manual³⁰, no money should be drawn from the Treasury unless the occasion so demands and no money on any account was to be drawn in advance of requirements or transferred to deposit accounts as a reserve in order to prevent it from lapsing so as to utilise the funds in subsequent financial years. The money, which was not required for immediate use should be surrendered to the Government account forthwith for re-appropriation.

Scrutiny (April 2016) of records in the office of the Commissioner for Industrial Development and the Director of Commerce and Industries, Bengaluru, revealed improper implementation of employment generation programme besides flouting of statutory provisions in administration of grants.

* The Government announced (February 2014) an employment generation programme "Karnataka Self Employment Programme", which intended to cover 1,000 micro enterprises in the rural areas by investing capital upto ₹ 10 lakh in each micro enterprise through District Industries Centres. The programme intended to train entrepreneurs for establishment of industrial units, assist them in obtaining working capital from banks and provide subsidy upto 25 per cent (35 per cent for special categories) of the investment amount subject to an upper limit of ₹ 2.50 lakh (₹ 3.50 lakh for special categories). The subsidy amount would be released only after successful commissioning of the unit, directly to the banks from where investment loan was obtained. The programme was administratively approved (September 2014) for ₹ 17.52 crore by the Government with a budgetary grant (January 2015) of ₹ 11.25 crore. This was released (31 March 2015) to Karnataka Council for Technological Upgradation (KCTU), a joint venture of the Government of India, the Government of Karnataka and Industry Associations of Karnataka, which was established

³⁰ Rule 264.

primarily with an objective to enhance the competitive status of MSMEs³¹ of Karnataka through technological upgradation.

The subsidy amount, which was to be released after successful commissioning of the unit was released to KCTU even before identification of the beneficiaries. The KCTU drew the amount on the last day of the financial year (2014-15) in order to avoid lapse of funds. The programme was renamed as "Chief Minister's Self Employment Generation Programme" and ₹ 4.29 crore was released to 247 beneficiaries' bank accounts by KCTU against target of 1,000 beneficiaries during 2015-16. Despite the utilisation being only 38 *per cent* of the amount released to KCTU, the Department released (February 2016) another instalment of ₹ 10 crore to KCTU without ascertaining requirements. The KCTU too did not intimate the Department that funds were not required and drew the amount of ₹ 10 crore on the last day of March 2016 and kept the amount in fixed deposit accounts.

◆ The action of the Department in releasing funds before identifying beneficiaries and the release of budget grants to an agency without ascertaining the requirement of the same was irregular in view of the statutory provisions. Furthermore, the projection of such releases as funds spent under the programme, though in reality, they were not actually disbursed to beneficiaries, was also incorrect. Though Codal provisions stipulated surrender of unutilised funds, KCTU continued to keep the funds in the fixed deposit accounts, including the interest earned on the same. The unutilised fund of ₹ 16.96 crore³² was parked in fixed deposit accounts, which could have been utilised by the Government for other Departments or projects had it been surrendered by this Department.

The matter was referred to the Government in March 2017 and reminded in August 2017; their reply was awaited (November 2017).

Food, Civil Supplies and Consumer Affairs Department

3.2 Financial burden on account of non-observance of statutory provisions

Commissioner deposited the income tax deducted at source to the Central Government account belatedly resulting in extra financial burden of ₹ 1.01 crore to exchequer.

As per the provisions of Rule 30 of Income Tax (IT) Rules, all sums deducted in accordance with the provisions of Chapter XVII-B³³ of IT Act, 1961, shall be remitted to the credit of the Central Government account on or before seven days from the end of the month in which the deduction was made or income

³¹ Micro, Small, Medium Enterprises.

³² (₹ 11.25 crore + ₹ 10 crore - ₹ 4.29 crore = ₹ 16.96 crore).

³³ Collection and Recovery of Tax.

tax was due. Further, under section 201(1A) of the said Act, any default in remitting the tax collected entails payment of tax with simple interest at one and half *per cent* for every month or part of a month on the amount of such tax from the date on which such tax was deducted to the date on which such tax was paid. Furthermore, Karnataka Financial Code (Article 331) stipulates that Cash Book should be closed regularly and cash balance as per Cash Book should be reconciled with that of the treasury at the end of each month.

Scrutiny (May 2016) of records in the Office of the Commissioner of Food, Civil Supplies and Consumer Affairs, Bengaluru (Commissioner) revealed that the Commissioner engaged (March 2006) M/s Comat Technologies (P) Limited (Agency) for a comprehensive computerisation project to create a database for issuing permanent computerised ration cards. During the year 2008-09, the Commissioner deducted ₹ 2.34 crore as Income Tax Deducted at Source (TDS) from 18 bills of the Agency while making payments of ₹ 18.56 crore. Audit scrutiny further revealed that the cheques for TDS were drawn but were not remitted to the Central Government account. These cheques were subsequently cancelled and fresh cheques were drawn during August 2010 after delays ranging from 17 to 23 months. Similarly, TDS of ₹ 1.03 crore collected during 2009-10 and 2010-11 was remitted with delays from the scheduled date. The details are given below (**Table 3.1**):

Sl No.	Year	TDS amount (₹ in lakh)	Period of deduction	Due date of deposit	Actual date of deposit	Period of delay
1		91.91	Aug 2008	Sept 2008	Aug 2010	23 months
2		29.20	Sept 2008	Oct 2008	Aug 2010	22 months
3	2008-09	13.07	Oct 2008	Nov 2008	Aug 2010	21 months
4	2008-09	14.88	Dec 2008	Jan 2009	Aug 2010	19 months
5		29.89	Jan 2009	Feb 2009	Aug 2010	18 months
6		54.78	Feb 2009	Mar 2009	Aug 2010	17 months
	Sub Total	233.73				
7		44.10	Apr 2009	May 2009	Nov 2010	18 months
8	2009-10	10.43	June 2009	July 2009	Aug 2010	13 months
9	2009-10	2.93	July 2009	Aug 2009	Aug 2010	12 months
10		15.42	Aug 2009	Sept 2009	Aug 2010	11 months
	Sub Total	72.88				
11	2010-11	30.58	April 2010	May 2010	Aug 2010	3 months
	Sub Total	30.58				

Table 3.1: Delay in deposit of TDS

(Source: Information furnished by the Commissioner)

As there were inordinate delays in paying the TDS amounts into the Central Government account, the IT authorities issued notice (October 2012) for delayed remittance of TDS. The IT Department did not accept Commissioner's justification (October 2012) that delay was due to excess workload and lack of knowledge in filing of returns. IT Department issued another demand notice in January 2013 under Sections 200A and 201(1A) of IT Act, demanding ₹ 14.19 lakh and ₹ 2.10 lakh towards interest on late payment of TDS pertaining to financial years 2009-10 and 2010-11, which

were remitted in February 2013. Another notice was served (September 2015) demanding interest on late payment amounting to \gtrless 1.01 crore for the delayed remittance of TDS for 2008-09 to 2010-11, which included \gtrless 16.29 lakh that was already paid. The balance interest amount of \gtrless 84.49 lakh³⁴ was yet to be paid (January 2017) and the reasons for non-payment were not on record.

Reconciliation of entries in the Cash Book each month with the Treasury cash balance would have brought non-remittance of cheques drawn to the notice of Head of Office. Failure to reconcile the Cash Book and to comply with statutory provisions resulted in unwarranted liability of \gtrless 1.01 crore to exchequer and loss to the State Government, which were avoidable.

The matter was referred to the Government in February 2017, and reminded in July 2017 and August 2017; their reply was awaited (November 2017).

Forest, Ecology and Environment Department

3.3 Implementation of Environmental Laws and Rules by Karnataka State Pollution Control Board

3.3.1 Introduction

The Environment (Protection) Act, 1986, sets out that 'environment includes water, air and land and the inter-relationships, which exist among and between water, air and land, human beings, other living creatures, plants, micro-organisms and property'.

Sustainable development embraces integration of social, environmental and economic objectives. The focus of policies and programmes should, therefore, be to achieve an integrated balance amongst the three objectives and to preclude/prevent the destruction or degradation of environmentally relevant features and characteristics that impact future generations. The need for sustainable development presupposes protection of the environment.

The Karnataka State Pollution Control Board (KSPCB) was constituted (September 1974) under Section 4 of the Water (Prevention and Control of Pollution) Act, 1974, enacted by the Parliament. Air (Prevention and Control of Pollution) Act, 1981, and Environment (Protection) Act, 1986, enacted by the Parliament further widened the scope of the activities of KSPCB.

The objective of conducting this Thematic Audit was to assess whether planning, implementation of programmes for prevention, control and abatement of pollution, enforcement of provisions of following Acts and Rules and monitoring mechanism of KSPCB was adequate:

³⁴ Total demand: ₹ 100.78 lakh *minus* Paid: ₹ 16.29 lakh = Balance: ₹ 84.49 lakh.

- The Water (Prevention and Control of Pollution) Act, 1974, (hereinafter referred to as Water Act) and the Rules framed thereunder;
- The Air (Prevention and Control of Pollution) Act, 1981, (hereinafter referred to as Air Act) and the Rules framed thereunder;
- The Environment (Protection) Act, 1986, and the Rules framed thereunder;
- ✤ Bio-medical Waste Management Rules, 2016; and
- ✤ The National Water Policy, 2002.

The Audit was conducted between February and June 2017 covering the period 2012-13 to 2016-17. A sample of 13 Regional Offices (ROs)³⁵ out of 44 ROs of KSPCB was selected by simple random sampling for test-check of records. An Exit Meeting was also held on 23 August 2017.

Audit findings

3.3.2 Absence of a comprehensive database and its consequences

Section 17 of the Water Act and the Air Act mandated KSPCB to formulate a comprehensive programme for the prevention, control and abatement of pollution of streams, wells as well as air pollution, and securing the execution thereof. The National Water Policy (2002), also envisaged development of an information system for water related data at the State level for resource planning. In order to formulate the plan and to implement the programme, KSPCB should have a detailed database of the pollutant's sources and pollution loads.

Audit observed that KSPCB did not have a comprehensive database of pollution loads and pollutant's source. The data relating to category of industries were maintained in the form of "F" Register at Regional Offices' level, which comprised of only the names, consent validity periods and category of industries *i.e.* Red³⁶, Orange³⁷ or Green³⁸ category. Apart from having these details in individual files, none of the Regional Office had a comprehensive database of the extent of water being used, the effluents so generated and being discharged by the industries in their jurisdiction. Though KSPCB was in existence for more than four decades, it did not prepare and collate the database, which was of vital importance for undertaking effective pollution control measures.

Thus, it was not possible for KSPCB to exercise effective control over consent management for industries, pollution load assessment, planning for pollution abatement measures and its statutory function of dissemination of information

³⁵ Mahadevapura, Hoskote, Kolar, Chikkaballapura, Dasarahalli, Nelamangala, Yelahanka, Doddaballapura, Belagavi, Bagalkot, Vijayapura, Mangaluru and Karwar.

³⁶ Highly Polluting.

³⁷ Moderately Polluting.

³⁸ Least Polluting.

to other agencies. As a result, risks to the environment and health caused by water and air pollution could not be assessed independently by KSPCB.

In the Exit Meeting, the Member Secretary stated (August 2017) that the KSPCB had implemented online consent management mechanism wherein the data pertaining to pollution sources would be made available and kept in public domain.

It is recommended that Board should maintain comprehensive database of sources of pollution and assess pollution loads, which would aid in formulating effective plans for implementing pollution controlling measures.

3.3.2.1 Consent to industrial units

Section 21(1) of the Air Act and Section 25(3) of the Water Act authorise KSPCB to grant consent for operation of an industrial unit in an air pollution control area or for units, which are likely to discharge sewage or trade effluent into a stream or well or sewer or on land. The consent was issued in two stages, *i.e.*, Consent for Establishment (CFE) followed by Consent for Operation (CFO) after successful compliance of CFE stage. Under Section 25 (4) (iii) of the Water Act, the consent granted shall be valid only for such period as may be specified in the Order. As per general condition appended to the consent order, the occupier shall make an application for consent at least 45 days before expiry of the consent.

It was however, observed that:

There was no monitoring regarding expiry of validity period of the consents granted to various industrial units. Scrutiny of the records of 13 test-checked Regional Offices revealed that consent for operation in 2,836 cases were not renewed for a period ranging between one year and 12 years, as shown in Table 3.2:

Sl No	Period of non-renewal	No. of cases (per cent)
1	Between 1-2 years	1,198 (42)
2	Between 2-5 years	972 (34)
3	Between 5-10 years	502 (18)
4	More than 10 years	164 (06)

Table 3.2: Non-renewal of consents

(Source: Information compiled during Audit)

Though KSPCB issued directions to the defaulting industrial units, no legal action was taken as required under the Section $33(1)^{39}$ of the Water Act;

³⁹ To make application to courts for restraining apprehended pollution of water in streams or wells.

- ✤ Absence of a comprehensive database made the work of monitoring more difficult. Thus, the important regulatory control of authorising/barring establishment of potentially polluting operations was not exercised effectively by KSPCB, despite specific directions (June 2012) from the Department of Forest, Ecology and Environment that inventorisation of industrial units can be outsourced to reputed institutions.
- Ineffective monitoring of the polluting sources enabled many polluting units to operate without obtaining the consent. According to information furnished by KSPCB itself in respect of 31 Regional Offices, 392 industrial units spread over the State were operating without consent as of March 2017.

In the Exit Meeting, the Member Secretary stated (August 2017) that KSPCB had taken steps to update the software for issue of online consent. However, the online consent approval would monitor non-renewal cases only and not be able to detect units operating without any consent.

3.3.2.2 Absence of scrutiny of consent applications

Applications for consents, both Consent for Establishment and Consent for Operation, were to be processed within four months from the date of application {Section 25(7) of Water Act}. If not refused or returned within this period, consent was deemed to have been issued in consonance with the policy of Ease of Doing Business. KSPCB could not scrutinise all the applications in time and 37 *per cent* of the consents were deemed to have been issued as of June 2017. The number of applications remaining un-processed *i.e.*, for beyond four months and consequently deemed to have received consent are shown in **Table 3.3**:

Table 3.3: Details of deemed consents

Sl No.	No. of applications received	Consent granted	Deemed
	for consent	within four months	consent
	(January 2016 to June 2017)	(percentage)	(percentage)
1	3,314	2,103 (63)	1,211 (37)

(Source: Information furnished by KSPCB)

Automatic grant of consent from the perspective of Ease of Doing Business was no doubt a reasonable measure to ensure that operations were not stopped for want of approvals. However, it was imperative on the part of KSPCB to inspect the establishments, which were granted deemed consents to ensure that all prerequisites or conditions which were required to be satisfied were in place and functional. Audit scrutiny revealed that KSPCB did not take up inspections of establishments where deemed consent was granted even though some Red category industrial units were also involved, to check whether the facts stated in the applications were correct and necessary infrastructure like Effluent Treatment Plants (ETPs) were in place to ensure control of pollutants.

3.3.2.3 Irregular consents

According to Environment Impact Assessment (EIA) Notification, 2006, of Ministry of Environment, Forests and Climate Change (MoEF), Environmental Clearance (EC) is mandatory for eight categories⁴⁰ of projects/ activities. These projects/activities are further grouped into two categories⁴¹: Category 'A' and Category 'B' based on the spatial extent of potential impacts on human health and natural/man-made resources. While MoEF was to issue EC for category 'A' projects, the State Environment Impact Assessment Authority (SEIAA) was responsible for issue of EC for category 'B' projects at the State level. Proposals for EC are to be submitted by the entrepreneurs to the MoEF/SEIAA and work on the project was to commence only after EC was issued.

It was observed that:

- KSPCB was issuing Consent for Establishment without insisting upon EC required under EIA Notification, 2006. In a meeting (November 2015), SEIAA observed that Consent for Establishments were issued by KSPCB without the Environmental Clearance required under EIA Notification 2006 and directed (December 2015) KSPCB to issue Consent for Establishment only after the applicant had submitted the EC issued in accordance with law.
- ☆ As per the records relating to issue of Environmental Clearance for construction projects during 2012-13 to 2016-17, the SEIAA had either rejected or closed the file without issuing Environmental Clearance in 28 cases. However, in two cases (Table 3.4) in which the SEIAA had closed the file without issuing Environmental Clearance, KSPCB issued Consent for Establishment without insisting on Environmental Clearance and works on the projects commenced based on such Consent for Establishments.

Sl. No.	SEIAA file No.	Name of the proponent	CFE issued on	EC status
1	89 CON 2016	M/s Krishna Constructions C/o Residential apartments	15.12.2016	Not issued
2	207 CON 2015	M/s Puravankara Projects Ltd C/o Residential apartments	24.02.2016	Not issued

Table 3.4: Issue of Consent for Establishment without Environmental Clearance

(Source: Information furnished by KSPCB)

⁴⁰ 1) Mining and Power generation 2) Primary Processing – Coal washeries and Mineral beneficiation 3) Materials Production – Metallurgical industries and Cement Plants 4) Materials Processing – Petroleum refining, Coke oven plants, *etc.* 5) Manufacturing/ Fabrication – Chemical fertilizers, Pesticides industry, *etc.* 6) Service Sectors – Oil and Gas transportation pipe line and Handling of Hazardous chemicals 7) Physical Infrastructure – Air Ports, Industrial Estates, Common hazardous waste treatment, Ports, Harbours, Highways, Common Effluent Treatment Plants, *etc.* and 8) Building and Construction projects and Township and Area Development Projects.

⁴¹ Based on the threshold limits which are specified in Schedule to Environment Impact Assessment Notification, 2006.

✤ A joint inspection conducted (April 2017) by Audit along with KSPCB team of the units/industrial units falling under the jurisdiction of the Regional Officers, Hoskote and Kolar revealed that KSPCB issued Consent for Establishment to two hospitals (Red category) without insisting upon Environmental Clearance which was mandatory for these hospitals as per EIA Notification, 2006. The details are shown in Table 3.5:

Sl No.	Name of the hospital	in Sqm		Remarks
1	M/s Akash Institute of Medical Science and Research Centre, Devanahalli Taluk, Bengaluru Rural District	92,296	September 2013	Environmental Clearance not obtained
2	M/s Sambram Charitable Trust, Bangarpet Taluk, Kolar District	63,483	December 2014	obtailled

Table 3.5:	Institutions	operating	without	Environmental	Clearance
		operating			Cicarance

(Source: Information furnished by KSPCB)

However, KSPCB did not take any action to withdraw the consents as prescribed under the Act.

Similarly, during joint inspection of a construction project, namely 'M/s Sowparnika Projects Limited (Phase-II)' located in Survey No.13/2a under Regional Office, Mahadevapura, Bengaluru, Audit observed that the construction commenced (30 January 2014) without obtaining the necessary Environmental Clearance from SEIAA. It was further noticed that the project situated in Survey No. 13/2b (Phase I) was completed (2014) and handed over without applying and obtaining the Consent for Operation from KSPCB.

Section 15 of the Environment (Protection) Act, prescribes imprisonment extending to five years or levy of a fine extending to one lakh rupees or both for contravention of the provisions of the Act. However, no penalty was levied in any of the above cases.

Environmental Clearance is a regulatory mechanism to ensure admissibility of a particular activity with remedial measures for the expected environmental impact. The action of issuing Consent for Establishment without Environmental Clearance showed that the controls prescribed to ensure balance between development and environmental concerns were not exercised as evidenced.

Audit further observed a case where KSPCB issued "consent to operate" despite non-compliance in the past and simultaneously filed a criminal case. The details are given in **Box 3.1**.

Box 3.1

Irregular issue of Consent for Operation

Consent for Operations to M/s Nirani Sugars Limited (Distillery), Bagalkot, (Large-Red category) was not renewed from July 2015 for violation of pollution norms on multiple counts. Despite non-renewal of Consent for Operation, the Company continued to function in violation of Rules. KSPCB issued show-cause notices in this regard. Central Pollution Control Board also issued (August 2016) a closure order for non-installation of online monitoring equipment, which was revoked (January 2017) as the Company complied with the requirement by then, by installing the online monitoring system. Based on the report of Regional Office, the Consent for Operations for a further period of five years (2016-21) was granted (16 February 2017) by the Consent Committee of KSPCB subject to several conditions. Audit scrutiny revealed that on the same day of granting consent by the Committee, KSPCB filed a criminal case against the Company in the Court of Hon'ble Judicial Magistrate First Class at Mudhol for offence under Section 25, 26 of the Water Act, 1974, for discharging of trade effluents into agricultural lands without treatment in excess of the standards stipulated by KSPCB. It was also noticed that KSPCB did not take action as contemplated under Section 33A of the Water Act, 1974, i.e., stoppage of operations or closure. Thus, the grant of Consent for Operations was irregular.

Thus, consents were issued without the necessary environmental clearance.

In the Exit Meeting, the Member Secretary stated (August 2017) that at present, Consent for Establishments are issued only after issue of Environmental Clearance.

3.3.3 Non-installation of Effluent Treatment Plant

Section 25 of the Water Act, envisage that every person, to whom consent is granted by State Pollution Control Boards, has to install a treatment plant in the premises where the industry is carrying on its operations and keep it in good running condition. Water pollution caused by major industrial units can be controlled at the point of generation by installing Effluent Treatment Plants (ETPs) for individual industrial units. Common Effluent Treatment Plants (CETPs) are established for clusters of medium and small-scale industrial units where the characteristics of industrial waste water would not differ considerably.

Scrutiny of records revealed that:

- ✤ As per records of KSPCB, there were 8,038 water pollution prone industrial units in the State, as of March 2016⁴². Of these, 1,165 industrial units had no effluent treatment facilities;
- As per Karnataka Industrial Areas Development Board (KIADB) records, there were 162 Industrial Areas in the State comprising of 18,578 industrial units. The State had 11 CETPs, of which, nine were functioning and two were under construction. Out of 18,578 industrial units, only 7,451 industrial units were covered by CETPs and remaining 11,127 industrial units were operating without CETPs.
- KSPCB was allotted (October/November 2012) nine acres of industrial land by KIADB for establishment of CETP at Raichur (five acres) and Mundaragi (four acres). As per KIADB records, 23 fly-ash brick units, 22 bulk drug/pharmaceutical units and two fertilizer units were operating in Raichur Growth Centre Industrial Area, while at Mundaragi 4th Phase Apparel Park Industrial Area, 80 industrial units were operating. However, as of August 2017, construction of CETP was not started in Raichur and Mundaragi by the Regional Offices of KSPCB. This resulted in letting out of industrial effluents and sewage water in open drains. An illustrative image of industrial effluents being discharged in the open drainages and water bodies noticed during inspection in Mundaragi 4th Phase Apparel Park Industrial Area is shown in **Photograph 3.1**:

Photograph 3.1: Effluents being discharged into water bodies - Mundaragi 4th Phase Apparel Park Industrial area



(Source: Photograph taken by Audit party during field visit)

⁴² While audit enquiries were issued in April 2017 seeking details as of March 2017 and KSPCB also issued directions in April 2017 for furnishing relevant data/information from the 44 ROs, the necessary information was not furnished till date (11 December 2017). The non-availability of data for period 2016-17 even at the end of November 2017 indicated that updation of data was not a priority.

Due to insufficiency of Common Effluent Treatment Plants/non-installation of Effluent Treatment Plants, untreated trade effluents were discharged through Under Ground Drainage which flow directly into nearby water bodies causing water pollution. In the absence of any effective action, these industrial units continued to contravene the provisions of the Water Act with impunity and with no monitoring of any kind. The fact that KSPCB issued consents to such industrial units without ensuring compliance was evidence of its failure in discharge of its duties as an enforcer.

In the Exit Meeting, the Member Secretary stated (August 2017) that all new Industrial Areas are mandated to have Common Effluent Treatment Plants, besides clustering of industries in line with the nature of effluents generated.

3.3.4 Deficiencies in Water Quality Monitoring and Management

The National Water Policy (2002) envisaged regular monitoring of both surface water and groundwater quality. The policy specified a phased programme for improvement in water quality, treatment of effluents to acceptable levels and standards before discharging them into natural streams, adoption of the principle of 'Polluter Pays' in management of polluted water and formulation of necessary legislation for preservation of existing water bodies. The policy also indicated that the research efforts in various areas, including water quality needed to be intensified for effective and economical management of water resources.

The Water Act, empowered KSPCB to make any order for the prevention, control or abatement of discharge of waste into streams or wells. The Act, also mandated KSPCB to order any person or agency to construct new systems for the disposal of sewage and trade effluents or to modify, alter or extend any such existing system or to adopt such remedial measures as were necessary to prevent, control or abate water pollution. Failures noticed are discussed below:

3.3.4.1 Insufficient capacity of Sewage Treatment Plants in Bengaluru Metropolitan Region

Bengaluru generates 1,440 MLD (Million Litres per Day) of waste water. Bengaluru Water Supply and Sewerage Board (BWSSB) established 14 Sewage Treatment Plants (STPs) with a total capacity of 721 MLD. It was reported that 600 MLD were being treated in these STPs as per Central Pollution Control Board (CPCB) Study Report (March 2017). Thus, only 42 *per cent* of the sewage generated was being treated and the remaining 840 MLD of untreated waste water were disposed in lakes in Bengaluru Metropolitan Region through storm water drains.

3.3.4.2 Sub-par efficiency of Sewage Treatment Plants

Study conducted by Central Pollution Control Board in respect of all the 14 Sewage Treatment Plants in Bengaluru Metropolitan Region indicated that in all the Sewage Treatment Plants, total coliform and feacal coliform count of treated sewage were beyond the specified limits. In 50 *per cent* of the Sewage Treatment Plants, the treated sewage was not complying with the stipulated standards, for removal of Bio-chemical Oxygen Demand (BOD), Chemical Oxygen Demand (COD) and Total Suspended Solid (TSS) and in most of the Sewage Treatment Plants, Ammonia-N of treated sewage was not within the stipulated standards, which directly affect aquatic life. The findings call for remedial measures for improving the efficiency of the existing Sewage Treatment Plants and monitoring by KSPCB.

3.3.4.3 Inadequate Sewage Management

According to an Action Plan for 2011-12 submitted (June 2012) to the Hon'ble Public Accounts Committee, KSPCB should have ensured commissioning of Sewage Treatment Plants in all the Local Bodies by 2014-15.

It was, however, observed that out of 3,777 MLD of sewage and sullage generated in 219 Local Bodies, only 1,304 MLD of sewage and sullage was treated in 53 Local Bodies, leaving the balance 2,473 MLD of waste water to be discharged into water bodies without treatment. The source and load of sewage and sullage generated in the newly upgraded (2015) 57 City Municipal Councils/Town Municipal Councils were yet to be assessed by KSPCB. Thus, the important function of abatement of water pollution was not exercised effectively by KSPCB.

KSPCB did not prepare comprehensive plans for prevention, control and abatement of pollution as it did not assess the generation of sewage and sullage for these Local Bodies.

In the Exit Meeting, the Member Secretary of KSPCB stated (August 2017) that the line departments prepared an Action Plan to install STPs in the State by 2020.

3.3.5 Issues in Monitoring of Water Quality of Lakes in Bengaluru

Lakes help in maintaining microclimate and ecological integrity, regulating temperature and providing livelihood for local people. As per Karnataka Lake Conservation and Development Authority (KLCDA) records, Bengaluru has 210 lakes under various Departments for purpose of protection and taking up of development activities relating to the lakes. Water quality⁴³ in lakes is classified from Class-A to Class-E based on designated best use and activities as per CPCB norms.

⁴³ Class "A" – Drinking water source without conventional treatment but after disinfection;

Class "B" – Outdoor bathing (organised);

Class "C" - Drinking water source with conventional treatment followed by disinfection;

Class "D" – Propagation of wild life, fisheries; and

Class "E" - Irrigation, Industrial Cooling, Controlled Waste disposal.

KSPCB is the agency responsible for ensuring that all effluents disposed into surface water bodies meet discharge standards, and that surface water bodies meet the water quality criteria for the designated use.

Audit observed that:

- The Hon'ble High Court of Karnataka in response to Writ Petition No. 817/2008, constituted (November 2010) a High Power Committee to examine the ground reality and for drawing up an Action Plan for preservation of lakes. Accordingly, KSPCB identified 189 lakes in and around Bengaluru Metropolitan Region for monitoring. However, during 2011-12, only 90 lakes were monitored and balance 99 lakes were proposed to be covered subsequently. During 2014-15, 67 lakes were monitored, which mainly conformed to designated best use 'Class E' (lake water being affected by entry of sewage). Thus, KSPCB did not monitor all 189 lakes at any given point of time; and
- KSPCB used the water quality criteria to rank the water bodies, but, did not adequately implement the concept of designated use⁴⁴ of these water bodies by the general public *i.e.*, to warn the public on water quality and suitability of its usage.

3.3.5.1 Bellandur and Varthur Lake

Koramangala and Challaghatta valley (KC valley), Tavarekere-Madivala valley and Agaram valley confluence at Bellandur Lake in Bengaluru and water from Bellandur Lake flows into Varthur Lake. The catchment area of these two lakes is spread over in core area of erstwhile Bommanahalli, Mahadevapura and KR Puram City Municipal Council area and adjoining areas of 110 villages, which were later added (2007) to the Bruhath Bengaluru Mahanagara Palike (BBMP) limit. All these areas were not provided with any Under Ground Drainage facility. Thus, the entire domestic sewage as well as industrial effluents from these areas flow into these two lakes. The Bellandur Lake receives about 480 MLD⁴⁵ (230 MLD treated in the KC Vallev and the balance 250 MLD untreated) sewage. Both the treated water and the untreated sewage are being let out in the same networks. As a result, the treated water also gets contaminated and remains highly polluted with sewage. This has also resulted in depletion of wildlife⁴⁶ in and around the lake. The land around the lake has also become the dumping yard of building waste and industrial waste. The combination of these factors had made Bellandur Lake a cesspool and residents in neighbouring areas complain of odious stench emanating from the lake. The presence of industrial chemicals in the water causes the lake surface

⁴⁴ "Designated Uses" of lakes include fisheries, fodder, irrigation, recreation, groundwater recharge and biodiversity conservation.

⁴⁵ This is about 35 *per cent* of the treated/untreated sewage water of Bruhath Bengaluru Mahanagara Palike.

⁴⁶ Kingfishers, parrots, parakeets, wood pigeons, cobras, *etc*.

to froth, catch fire and burn. Formation of foam and its floating in the air in the adjacent areas obstructs traffic and is a severe hazard both for health, as well as traffic safety.

Though Bellandur Lake falls within the BBMP limits, the Government transferred the lake to Bengaluru Development Authority (BDA) for rehabilitation/rejuvenation. BDA completed partial fencing of the lake (at a cost of \gtrless 3.31 crore) but did not prepare any comprehensive plan for rejuvenation or rehabilitation of the lake, which was the primary objective for its transfer.

As the deterioration of the lake reached alarming levels, the Government constituted (May 2016) an Expert Committee, under the chairmanship of Additional Chief Secretary to the Government, Urban Development Department, and with members drawn from other civic agencies and experts in the field. The Expert Committee in its report not only highlighted the magnitude of the problem but opined that there was no easy or techno quickfix solution and that even long term solutions would need a combination of technological and ecological solutions with social process (involvement of local people). The Expert Committee suggested several short term measures (installation of surveillance cameras at the inlet of lakes, surveying and mapping of water bodies and buffer zones, to stop dumping of municipal waste, construction waste and demolition waste) and long term measures (completion of Sewage Treatment Plants, cancellation of allotment of land made by KIADB between Agara lake and Bellandur lake) and recommended to invite an Expression of Interest to obtain proposals for feasible and viable short term solutions.

Subsequently, at the directions (April 2017) of National Green Tribunal (NGT), all industrial units discharging effluents, either treated or untreated and located in the vicinity of Bellandur Lake were closed by the State. KSPCB identified (April 2017) 488 such industrial units in the Bellandur Valley. NGT also directed (April 2017) KSPCB to inventorise all urban centers and industrial units discharging effluents directly to the lakes and to take steps⁴⁷ to prevent and control pollution in polluted stretches along with specific Action Plans. It is pertinent to note that these initiatives/actions were the prime mandates of KSPCB, which they failed to achieve.

Snaps of Bellandur Lake given in **Photograph 3.2 and 3.3** show that a clean lake (1942) transformed into an extremely polluted lake over the years.

⁴⁷ As per NGT's orders, apart from closing of all the industries, action was to be taken for desilting, as well as removal of municipal solid waste, construction debris and chemicals stored in the lake.

Photograph 3.2: Bellandur Lake, Bengaluru in 1942 (inlet) and in September 2017



(Source: Photographs taken from internet)



Photograph 3.3: Fire and Froth in Bellandur Lake, Bengaluru

(Source: Photographs taken from internet)

In the Exit Meeting, the Member Secretary opined (August 2017) that it would be better to have Centralised Sewage Treatment Plant instead of individual Sewage Treatment Plants for apartments and industrial units situated around these lakes. However, final decision was not taken by KSPCB in this regard (November 2017).

3.3.6 Issues relating to Groundwater Pollution

The Department of Mines and Geology (DMG) monitors the quality of groundwater by testing samples of water collected from dug wells and bore wells, while KSPCB is tasked with the responsibility for the prevention, control or abatement of discharges of waste into streams or wells. Groundwater quality comprises of the physical, chemical and biological qualities of groundwater.

Scrutiny of records revealed that:

- Water results obtained from analysis of 1,167 groundwater samples from observation wells of DMG in the State during 2014-15 showed excessive fluoride in 93 samples (8 per cent) and excessive nitrate in 271 samples (23.2 per cent). Hardness was found in 111 samples (9.5 per cent) and iron in 136 samples (11.6 per cent) above the permissible limits specified in 'Indian Standard Drinking Water Specification IS 10500:2012'. As per specification, nitrate concentration greater than 45 ppm is unfit for domestic purposes, and hardness in groundwater causes encrustation⁴⁸ in water supply system and has adverse effect on domestic use. The excess iron in the water favours the growth of iron bacteria such as *crenothrix*, supports rusting and its consumption for long duration may lead to haemochromotesis⁴⁹. Thus, groundwater quality remained adversely affected in the State due to presence of pollutants in excess of permissible limits.
- The study by DMG (2010) under 'World Bank Aid to evaluate the groundwater quality in and around Bengaluru city' revealed that 31 per cent of groundwater in the study area was polluted by various constituents and was not fit for human consumption. The constituents in 60 per cent of groundwater were within the permissible limits though not in the desirable limits and the remaining nine per cent only was safe for drinking. The study attributed the pollution to anthropological activities.

The study underlined the need for taking up detailed study to find out the source of contamination and advised for steps to be taken to control the contamination by restricting the entry itself.

In one instance, Audit observed that M/s Pepsico India Limited (industry), under the Jurisdiction of Regional Office, Nelamangala, Bengaluru Rural District, was engaged in the production (since June 1997) of bottled drinking water in addition to the soft drinks (beverages). The industry approximately consumes 17.95 lakh KL of water per day sourced from six bore wells located within its premises. The Regional Officer,

⁴⁸ A crust or hard coating on the surface of something.

⁴⁹ Increase of iron levels in the body.

Nelamangala, reported (September 2016) to the Groundwater Authority that the industry was located in Tippa Gondanahalli Reservoir Catchment Area where over-exploitation of the groundwater was restricted. Further, it was reported that the industry did not explore the alternative measures for groundwater recharge. Despite the adverse report the Consent for Operation was renewed (September 2016) by KSPCB.

Though monitoring of groundwater quality in and around significant waste water generating industrial units and important industrial areas was the responsibility of KSPCB, it did not take effective measures for abating groundwater pollution.

3.3.7 Non-utilisation of treated water

In order to conserve fresh water and to reduce the demand for potable water, Bengaluru Water Supply and Sewerage Board (BWSSB) set up (2003-05) four Tertiary Treated Sewage Plants with an installed capacity of 73 MLD of treated water. BWSSB was to identify potential buyers for use of treated water in the industrial units, garden irrigation *etc.*, to reduce overall water consumption and to recover the cost of operating the plants.

However, only 10 MLD out of 19 MLD of the treated water was being utilised for industrial use, horticulture and construction activities, while the remaining nine MLD was discharged directly to lakes or to the drains. There was no enforcement by KSPCB to ensure use of treated water, which was otherwise a scarce resource.

3.3.8 Continuation of unauthorised Slaughter Houses

Slaughter houses and meat producing units consume huge quantity of water for their operation. Due to high potential of contamination of groundwater on account of release of pollutants, they are classified under Red category units. Standards for discharge of effluents from slaughter houses were notified under the Environment (Protection) Act, 1986, and it is mandatory to obtain license for their operation. The license is valid for a one-year period and is renewed every year subject to fulfilling certain conditions. The slaughter houses are also governed by Prevention of Cruelty to Animals (Slaughter Houses) Rules, 2001. Central Pollution Control Board has framed guidelines for slaughter houses and also its location.

Slaughter house at Tannery Road, Bengaluru, was established in 1920 and operated by Bruhath Bengaluru Mahanagara Palike, which is situated in the core residential area. On an average, about 800 small animals⁵⁰ and 200 large animals are being slaughtered on normal day and goes upto 5,000 small animals and 800-1,000 large animals during festival seasons/holidays. Since

⁵⁰ Hens, Sheep and Goat.

the slaughter house was not maintaining the Effluent Treatment Plant and was discharging the trade effluents to Under Ground Drainage and adjacent storm water drain, KSPCB did not renew consent for operation from July 2009. Despite denial of consent by KSPCB, the slaughter house continued to function polluting the environment and KSPCB issued periodical notices listing out the violations. Though Section 33A of Water Act, empowers KSPCB to issue closure order, the same was not exercised, indicating leniency in enforcing its statutory duties.

Audit scrutiny also revealed that KSPCB did not have a list of slaughter houses operating in the State, which also might have compromised the enforcement in this regard.

3.3.9 Air Pollution

Substances that are generally recognised as air pollutants include Suspended Particulate Matters (SPM), Respirable Suspended Particulate Matter (RSPM), Sulphur Dioxide (SO₂), Nitric Oxide (NO₂), Carbon Monoxide (CO) and Dioxide (CO₂), Methane (NH₃) and Ozone (O₃) depleting substances such as Chlorofluorocarbons (CFC). Increase in the incidence of respiratory illness including *asthma, bronchitis* and *emphysema* and possible cancer of the respiratory organs can be attributed to high air pollution. KSPCB is the designated authority for enforcement of the provisions of the Air Act by making comprehensive programme for prevention and control of air pollution in the State and to advise the State Government on any matter pertaining thereof.

KSPCB, however, did not prepare a comprehensive plan as of November 2017 for improving air quality in the State and especially in Bengaluru Metropolitan Region (BMR).

3.3.9.1 Air quality below the National Ambient Air Quality Standard

Central Pollution Control Board (CPCB) mandated (November 2009) State Pollution Control Boards to follow National Ambient Air Quality Standards (NAAQS)⁵¹. RSPM level is the indicator of air pollution. KSPCB installed air quality monitors at 34 locations {including two Continuous Ambient Air Quality Monitoring Stations in Bengaluru Metropolitan Region} in 19 Districts of Karnataka.

⁵¹ The Air Act identifies two types of national ambient air quality standards. *Primary standards* provide public health protection, including protecting the health of "sensitive" populations such as asthmatics, children, and the elderly. *Secondary standards* provide public welfare protection, including protection against decreased visibility and damage to animals, crops, vegetation, and buildings.

In the following locations, the annual average value of Respirable Suspended Particulate Matter exceeded the national ambient air quality standard (60 μ g/m³) by three folds during 2013-16, which is shown in **Table 3.6**:

 Table 3.6: Annual average value of Respirable Suspended Particulate

 Matter

Sl No.	Location	2013-14	2014-15	2015-16
1	Karnataka Housing Board Industrial Area, Yelahanka, Bengaluru	128	121	109
2	AMCO Batteries, Mysuru Road, Bengaluru	170	209	119
3	Central Silk Board, Bengaluru	175	189	165
4	Mothi Talkies, Davanagere	147	167	216

(Source: Annual Reports of KSPCB)

Ambient Air quality at Tumakuru, Hubballi, Kalaburagi and Raichur locations was also above the prescribed safe standards (60 μ g/m³).

The Air Act mandates KSPCB to advise the State Government for prevention, control or abatement for air pollution. Audit scrutiny revealed that advice to control pollution was confined to Bengaluru Metropolitan Region only, even though steady deterioration in air quality was observed in other districts also.

3.3.10 Inadequate action against highly polluting industrial units

Ministry of Environment and Forest (MoEF) identified (January 1991) 17 type of industries categorized as highly polluting, which were discharging environmental pollutants directly or indirectly into the ambient air and water. Accordingly, KSPCB identified (March 2016) 243 industrial units under this category, out of which, one was closed (November 2016) by KSPCB and the remaining 242 industrial units were operating. Of these, 33 industrial units were not complying with any pollution control norms. However, no action⁵² as envisaged under Sections 33A of Water Act and 31A of Air Act was taken by KSPCB. Reasons for non-enforcement were not available on record.

Further, in respect of 143 industrial units, Central Pollution Control Board directed (February 2014) to install and commission online monitoring system to check the emission and effluents generated by them. It was noticed that 14 industrial units out of 143 industrial units so identified, involved in processing of sugar, sugar and co-gen, thermal power, drugs and pharmaceutical and distillery had not installed online monitoring system as of August 2017. KSPCB did not take any action⁵³ against these industrial units resulting in non-monitoring of the emission from these units.

 ⁵² (a) The closure, prohibition or regulation of any industry, operation or process; or (b) the stoppage or regulation of supply of electricity, water or any other service.
 ⁵³ U = 1 224 and 22

⁵³ Under Sections 33A of Water Act and 31A of Air Act.

3.3.11 Management of Bio-Medical Waste

Bio-Medical Waste (BMW) is the waste generated by hospitals and other Health Care Establishments (HCEs) and consists of discarded drugs, waste sharps, microbiological and biological waste, human/animal anatomical waste, *etc.* HCEs generate three types of wastes, namely municipal solid waste, infectious waste and liquid waste.

With a view to controlling indiscriminate disposal of wastes generated at HCEs, Government of India enacted (March 2016) Bio-Medical Waste Management Rules, 2016 (BMW Rules), under the Environment (Protection) Act 1986, in supersession of the Bio-Medical Waste (Management and Handling) Rules, 1998. As per the provisions of the Act, it is the duty of every HCE generating BMW to take all steps to ensure that such waste is handled without any adverse effect to the human health and environment. The infectious wastes are required to be collected, transported, treated and disposed of in accordance with the norms laid under the BMW Rules. KSPCB is the designated authority for enforcement of the provisions of these Rules and for according permission for generation, collection, reception, storage, transportation, treatment, disposal and/or any other form of handling of BMW.

As per Rule 7(3) of the BMW Rules, no occupier shall establish on-site treatment and disposal facility, if a service of Common Bio-Medical Waste Treatment Facility (CBMWTF) is available within a distance of 75 km. Where distance exceeds 75 kms, the occupier shall set up requisite bio-medical waste treatment equipment with prior authorisation from the competent authority. Disposal by deep burial is permitted only in rural or remote areas where no access to CBMWTF is available.

As per KSPCB Annual Report of 2016, 26,724 Health Care Establishments (HCEs) were operating in the State, out of which, 23,251 HCEs were either covered by CBMWTF, on-site treatment or deep burial. KSPCB does not have details of the mode of treatment and disposal of BMW for the balance 3,473 (13 *per cent*) HCEs. Hence, disposal of a significant portion of the Bio-Medical Waste using unscientific methods cannot be ruled out.

Scrutiny of records in seven test-checked Regional Offices⁵⁴ of Bengaluru East and Bengaluru North Zone revealed that though CBMWTF was designated by KSPCB, 899 HCEs (out of 2,644 HCEs) were not utilising the facility and the possibility of unscientific method of disposal by these HCEs cannot be ruled out.

⁵⁴ Mahadevapura, Hoskote, Kolar, Chikkaballapura, Doddaballapura, Yelahanka and Nelamangala.

Further, Central Pollution Control Board guidelines envisage that KSPCB should ensure that one CBMWTF cater to a maximum of 10,000 beds. In following four Districts, each CBMWTF operator was catering to beds in excess of the permissible limit as depicted in **Table 3.7**:

Sl. No.	District	Number of beds catered to by each CBMWTF operator
1	Bengaluru Rural	19,826
2	Ramanagara	14,839
3	Bengaluru City	16,170
4	Mangaluru	12,710

Table 3.7: Statement showing CBMWTF catering to more beds than permissible limit

(Source: Information furnished by KSPCB)

The limit was fixed with the intention of scientific and proper disposal of Bio-Medical Waste and permitting the operators to operate in excess of permissible limit was not only irregular but also give a scope for suspecting the appropriateness of treatment and disposal.

Further audit analysis in test-checked Regional Offices of Belagavi and Mangalore revealed inadequate capacity on part of engaged agency to be able to cater to the requirement of disposing Bio-Medical Waste being generated by Health Care Establishments of these districts. Details are given in **Box 3.2**.

In the Exit Meeting, the Member Secretary agreed (August 2017) with the audit observations and stated that unscientific disposal of Bio-Medical Waste was an area of grave concern and that this would be looked into on a priority basis.

Box 3.2

Issues relating to operation and performance of common bio-medical treatment facility

KSPCB norms for approval to Common Bio-Medical Waste Treatment facility is as under:

Average BMW generated per day per bed	600 grams
Occupancy rate of beds	60 per cent
Period allowed to treat collected BMW Waste	48 hours
Incinerable waste	60 per cent of BMW

M/s Association of Medical Establishment, Belagavi, (CBMWTF) with an incineration capacity of 50 kg per hour was facilitating the disposal of Bio-Medical Waste generated from 1,315 Health Care Establishments in Belagavi district, having a cumulative capacity of 4,291 beds.

On an average, if the Common Bio-Medical Waste Treatment Facility collects Bio-Medical Waste as per norms mentioned aforesaid, the cumulative waste generated and ideally be incinerated, would work out to 927 kg per day (4,291 beds \times 60 *per cent* \times 600 grams per day \times 60 *per cent*).

A further scrutiny of reports of the inspections undertaken by the Regional Office revealed that the actual BMW collected and stated to be incinerated was only 610 kg per day, which was way below the yardstick fixed by KSPCB. Multiple Inspection Reports also pointed out that the facility was not in operation during many times and that the waste was getting accumulated beyond the stipulated 48 hours. The Common Bio-Medical Waste Treatment Facility was also stated to be not adhering to the timelines and to the temperatures specified for treatment of Bio-Medical Waste.

This indicated that the KSPCB did not ensure whether the Common Bio-Medical Waste Treatment Facility was fully equipped to handle such quantum of waste as being generated. They also did not ascertain whether the quantity stated to be lifted and treated were in line with the waste actually generated by the Health Care Establishments. In the absence of such critical information, the possibility of unscientific disposal of Bio-Medical Waste cannot be ruled out.

There were 1,128 Health Care Establishments in Mangalore District and M/s Ramky Energy and Environment Limited, Mulky, Mangaluru, was the sole Common Bio-Medical Waste Treatment Facility service provider. As per the returns filed by the service provider, only 576 Health Care Establishments were utilising the Common Bio-Medical Waste Treatment Facility. Manner of disposal by 552 Health Care Establishments was not available on records and KSPCB did not investigate the manner of Bio-Medical Waste disposal by these Health Care Establishments. Even assuming, conservatively, that each of these HCEs has only one bed, the quantum of Bio-Medical Waste generated per day worked out to 331 kg per day (552 beds × 600 grams). The details of actual waste generated was not furnished by KSPCB. Under the circumstances, unscientific manner of disposal of Bio-Medical Waste cannot be ruled out.

Since the objective of scientific disposal of Bio-Medical Waste was to control the spread of infectious diseases, the objective was defeated as KPSCB did not ensure providing common facility for all the Health Care Establishments.

3.3.11.1 Absence of Common Facility

Common Bio-Medical Waste Treatment Facility (CBMWTF) was not commissioned in five districts, namely Mandya, Chamarajanagar, Kodagu, Tumakuru and Chikkamagalur, and KSPCB authorised HCEs in these districts to avail common facility in the adjacent districts for bio-medical disposal. Though KSPCB had authorised CBMWTF of other districts to collect the Bio-Medical Waste, it apprehended that the waste might not be collected at the required frequency. Despite these apprehensions, KSPCB did not initiate action (as of March 2017) to establish CBMWTF in these five Districts.

3.3.12 Non-conduct of research studies

Section 17 of Water Act, prescribes that Pollution Control Boards (PCBs) shall encourage, conduct and participate in investigations and research relating to prevention, control or abatement of pollution. Scrutiny of Annual Accounts of KSPCB revealed that despite having surplus funds ranging between ₹ 456.20 crore and ₹ 654.44 crore during 2012-13 to 2016-17, KSPCB did not take any initiative to undertake research activities relating to pollution mitigation measures so as to advice the Government suitably, based on the research/study findings.

3.3.13 Inadequate manpower

Adequate manpower was the prerequisite for effective functioning of an organisation and especially for a regulatory authority to carry out its mandate. The manpower position in KSPCB as on October 2010 was only 225 against the sanctioned strength of 547. The sanctioned strength was increased to 700 in October 2010 and consequently, vacancy position increased to 475. However, KSPCB called for (October 2010) applications for filling up posts of only 153 posts against vacancy of 475 posts. The vacancy position at the end of March 2017 are given in **Table 3.8**:

Sl No.	Category	Sanctioned strength	Working strength	Shortage	Percentage of shortage	
1	Chief Environmental Officer, Senior/ Deputy/Assistant Environmental Officer	267	163	104	39	
2	Scientific and Field Assistants	142	59	83	58	
3	Non-technical posts	291	118	173	59	
	Total 700 340 360 51					

Table 3.8: Statement showing vacancy in different cadres

(Source: Information furnished by KSPCB)

The action of KSPCB to fill up 153 posts (32 per cent of the vacancy) was inadequate and defeated the very purpose of undertaking an upward revision of sanctioned strength.

✤ The staff composition of Regional Offices showed that each Regional Office had only one Environmental Officer (EO), one Deputy Environmental Officer (DEO), 1-2 Assistant Environmental Officers (AEO) and meager support staff. KSPCB had not undertaken any scientific assessment of the requirements of technical and scientific staff, as the allocation of staff *vis-a-vis* industrial units among the Regional Offices, was uneven.

A table showing the zone-wise number of Industrial units, Red category industrial units among them and monitoring officers assigned thereto illustrating the discrepancy in allocation is shown in **Table 3.9**:

SI	Zonal Office	Total number	Red Category	Staff Strength			
No.		of units	units	EO	DEO	AEO	Total
1	Bengaluru East	1,007	400	4	3	9	16
2	Bengaluru City	747	259	4	4	12	20
3	Ballari	924	566	6	6	18	30
4	Dharwad	1,673	1,155	7	5	19	31

Table 3.9: Discrepancy in allocation of technical staff

(Source: Information furnished by KSPCB)

As depicted above, Zonal Office, Bengaluru East, had 16 Officers for 400 Red category industrial units while Bengaluru City had 20 officers for 259 such industrial units. Similarly, Ballari had 30 officers for 566 Red category industrial units whereas Dharwad had only 31 officers for 1,155 such industrial units.

The Member Secretary in the Exit Meeting acknowledged (August 2017) that huge vacancies existed and that improvement in the staff strength would lead to better functioning of KSPCB.

It is recommended that the Government should strengthen the institutional capacity of KSPCB by providing adequate technical and scientific staff to fulfill its mandate.

3.3.14 Shortfall in inspections of industrial units/organisation

The industrial units are classified into Red, Orange and Green categories, based on the degree of pollution they create. The frequency of inspection of industrial units prescribed (December 1999) by MoEF in Red (highly polluting), Orange (moderately polluting) and Green (least polluting) category is shown in **Table 3.10**:

SI No.	Category	Small Scale Industry	Large and Medium Industry			
1	Red	Once in a year	At least once in three months			
2	Orange	Once in three years	At least once in six months			
3	Green	Once in three years	At least once in one year			

Table 3.10: Frequency of inspections

(Source: Schedule IV of Notification dated December 1999)

While prescribing the frequency, Ministry of Environment and Forests, also permitted the State Pollution Control Boards to improve upon the frequency as deemed necessary. However, on account of the shortage of manpower, KSPCB reduced (November 2002) the frequency of inspections for Orange and Green category industrial units as shown in Table 3.11:

Table 3.11: Reduction in number of inspections

Sl No.	Category	Small Scale Industry	Large and Medium Industry			
1	Orange	Once in three years	Once in a year			
2	Green	Once in five years	Once in two years (random check)			
(Source: Information furnished by KSPCB)						

The frequency of inspections was not revised despite recruitment of staff done during October 2010, as pointed out in **Paragraph 3.3.13**.

KSPCB's inventory of Red, Orange and Green categories of industrial units/organisations did not have information on the number of small, medium and large industrial units/organisations. Hence, the shortfall, if any, in the number of inspections to be undertaken by KSPCB for each category could not be assessed in audit. On a conservative basis, even if the units were considered as small category (*i.e.*, with lesser frequency of inspection), there was a shortfall in inspections stated to have been conducted during the period 2012-13 to 2016-17 as detailed in **Table 3.12**:

Table 3.12: Shortfall in inspection of industrial units/organisations

Sl No.	Year	Number of organisations			Expected number of inspections at reduced rate for small scale industrial units				Actual number of	Shortfall (per cent)	
		Red	Orange	Green	Total	Red	Orange	Green	Total	inspections	
1	2012-13	25458	3724	24064	53246	25458	1241	4813	31512	17986	13526 (42.92)
2	2013-14	28233	5071	29391	62695	28233	1690	5878	35801	20268	15533 (43.39)
3	2014-15	29744	7990	27109	64843	29744	2663	5422	37829	22192	15637 (41.34)
4	2015-16	38083	8259	28452	74794	38083	2753	5690	46526	23680	22846 (49.10)
5	2016-17	Figures not made available till November 2017									
	Total	121518	25044	109016	255578	121518	8347	21803	151668	84126	67542 (44.53)

(Source: Annual Reports of KSPCB)

The shortfall in the number of inspections ranged from 41.34 *per cent* to 49.10 *per cent* during 2012-13 to 2015-16. Any shortfall in assessing compliance dilutes enforcement for ensuring compliance by the industrial units with the standards prescribed. Scrutiny of Analysis Reports in Central Environmental Laboratory, Bengaluru, revealed that out of 736 samples in respect of five test-checked Regional Offices, 493 samples (66 *per cent*) did not conform to the prescribed standards. Thus, the shortfall in inspections of industrial units assumes significance.

In the Exit Meeting, the Member Secretary assured (August 2017) that mechanism would be evolved in getting authentic test reports from the industries. The reply does not address to the issue highlighted in audit *i.e.*, about inadequate inspections and non-scrutiny of the analysis reports by KSPCB.

3.3.15 Inadequate monitoring

As per Rule 14 of the Environment (Protection) Rules, 1986, every person carrying on an industry, operation or process and has obtained consent under respective Acts should submit annually an Environmental Audit Report (EAR) in prescribed form, which gives the status of compliance level by the industrial units/organisations and is thus, an invaluable document for State Pollution Control Boards for checking compliance level and taking appropriate action.

Audit scrutiny revealed that more than 95 *per cent* of industrial units were not submitting EARs. Details are shown in **Table 3.13**:

Sl No.	Year	Number of industrial units	EARs actually submitted	<i>Percentage</i> of non-compliance							
1	2012-13	53,246	2,232	96							
2	2013-14	62,695	2,400	96							
3	2014-15	64,843	2,505	96							
4	2015-16	74,794	2,445	97							
5	2016-17	Figures not made av	Figures not made available till November 2017								

Table 3.13: Shortfall in submission of Environmental Audit Report by Industrial units

(Source: Annual Reports of KSPCB)

KSPCB did not pursue submission of Environmental Audit Reports despite large number of industrial units not complying with the norms. Failure to pursue submission of EAR indicated laxity in monitoring and weak internal control as intended mechanism for ensuring better compliance levels was not ensured.

3.3.16 Submission of reports by industrial units from non-accredited laboratories

Under Section 12 of the Environment (Protection) Act, 1986, the Central Government shall establish or recognise one or more environmental laboratories to carry out the functions entrusted to an environmental laboratory under the said Act.

Further, as per Paragraph 4.1 of the guidelines for recognition of Environmental laboratories under the Environment (Protection) Act, 1986, prepared by Central Pollution Control Board in consultation with the Ministry of Environment, Forests and Climate Change, an industry may hire agencies accredited by National Accreditation Board for Testing and Calibration Laboratories (NABL) for test-check of environmental parameters.

Audit noticed that the industrial units were submitting test reports of various environment related parameters through third party agencies (laboratories⁵⁵), whose accreditation had expired. Acceptance of the test reports from these laboratories by KSPCB without verifying their authenticity was irregular.

3.3.17 Conclusion

Karnataka State Pollution Control Board did not maintain inventory of polluting sources and loads to aid a comprehensive plan for prevention, control and abatement of pollution. There was inadequate mechanism in place to track renewal or expiry of consents granted to industrial units. Consent for establishment and operations to Red and Orange industrial units were granted without mandatory inspections. Frequency of inspections in respect of Orange and Green category of industrial units were less due to shortage of manpower. Requirement of Sewage Treatment Plants in the State was not assessed by KSPCB. Action to prevent entry of untreated sewage to lakes was not taken. Ambient air quality checks in five districts showed presence of particulates/noxious gases above the prescribed safe standards. Possibility of unscientific method of disposal of bio-medical waste cannot be ruled out as 899 Health Care Establishments were not utilising designated Common Biomedical Waste Treatment Facility notified by KSPCB.

The matter was referred to the Government in August 2017; their reply was awaited (November 2017).

⁵⁵ M/s Eco Green Solution Systems, Doddaballapura, M/s Prasad Enviro Labs Private Limited, Bengaluru and M/s Geological and Metallurgical Laboratories, Goreguntapalya, Bengaluru.

3.4 Compensation payment due to Departmental lapses

Out of ₹ 24.93 crore paid as compensation to an agency, ₹ 20.59 crore was avoidable owing to poor defence in arbitration court and avoidable appeals in higher courts.

Karnataka Forest Department (KFD) sought (July 1998) post-facto approval from Government of India for diversion of forest area for leasing of a tourist complex within the forest area to M/s Gateway Hotels and Gateway Resorts Limited, which was renovated by the lessee. Government of India rejected (November 1999) the proposal on the ground that there was no justification for such tourist complex within the core of the Nagarahole National Park area. Government of Karnataka cancelled (2002) the lease agreement by forfeiting the security deposit (₹ 5.00 lakh) and lease rent (₹ 47.39 lakh) paid by the lessee. Aggrieved by this, the lessee approached (2005) District Court of Madikeri, which directed both the parties to settle the dispute through arbitration. The lessee preferred (April 2006) a claim for ₹ 21.66 crore plus annual interest at 24 per cent. The Arbitrator held KFD responsible for cancellation of the project and passed (April 2009) the award in favour of lessee for payment of ₹ 10.02 crore (inclusive of the amount forfeited) with 10 per cent interest from the date of cancellation of the lease agreement. The award was challenged in various courts, which was dismissed by all the courts and ultimately KFD paid (September 2016 and January 2017) ₹ 24.93 crore⁵⁶.

Scrutiny (August 2016) of records of the Conservator of Forests and Field Director, Rajiv Gandhi National Park⁵⁷, Hunsur, revealed that the extra compensation amounting to \gtrless 20.59 crore had to be given because of department's lapses and delays in settling the matter as discussed below:

★ The Government Order (July 1992) forming part of the lease agreement, which approved the lease of the tourist complex, estimated that the lessee needed to spend ₹ 1.20 crore for completing the balance works of renovation to make the tourist complex operational. Against this, the lessee claimed refund of ₹ 9.70 crore⁵⁸ plus 24 per cent interest during arbitration. The quantum of amount stated to have been spent by the lessee was not disputed by KFD though there had been an upper ceiling of ₹ 1.20 crore as per the Government Order. Therefore, the Arbitrator allowed recoupment of ₹ 9.50 crore on the ground that the lessee had spent such an amount. Since the liability of KFD was limited to ₹ 1.20 crore only, the reasons for not bringing this crucial and material factor before the Arbitrator in order to reduce financial implications were not on record. Principal Chief Conservator of Forest (Head of Forest

⁵⁶ ₹ 10.02 crore *plus* interest of ₹ 14.28 crore (from July 2002 to September 2016) *plus* stamp duty of ₹ 0.60 crore *plus* cost of award - ₹ 0.03 crore.

⁵⁷ Earlier known as Nagarahole National Park.

⁵⁸ Expenditure of ₹ 7.00 crore and ₹ 2.70 crore towards interest on the amount spent.

Force) did not reply to a specific query (February 2017) as to whether the lessee had sought prior approval for increase in the expenditure limit of $\mathbf{\xi}$ 1.20 crore and whether the same was approved by the Department.

The compensation admissible considering the stipulated cost of \mathbf{E} 1.20 crore *plus* interest on the amount spent, forfeited amounts and 10 *per cent* interest on the claims as allowed by the Arbitrator would have worked out to \mathbf{E} 4.34 crore⁵⁹.

KFD preferred (August 2009) petition against the Award under Section 34⁶⁰ of the Arbitration and Conciliation Act, 1996 (Act), in the District Court. The award was challenged on the ground of *Force Majeure⁶¹*. This ground was not applicable in this case and also not covered under Section 34 (2) of the Arbitration Act (*i.e.* cases fit for appeal in a Court against Arbitration Award). The Court dismissed the petition as there were "absolutely no grounds to set aside the award". An appeal preferred in the High Court under the same Section 34 was also dismissed (April 2015). The Advocate General of Karnataka opined (June 2015) that the award was not a fit case for appeal. Contrary to the opinion, an appeal was preferred in the Supreme Court, which ultimately dismissed (August 2015) the case. The entire process took more than seven years (2009 to 2016) which resulted in increase in financial burden by ₹ 7.26 crore on account of additional interest.

Thus, out of ₹ 24.93 crore paid to lessee towards compensation, ₹ 20.59 crore⁶² was avoidable.

In reply, the Government stated (May 2017) that all legal departments were consulted at every stage to ascertain the merit of the case and preferred the appeals. The Government also stated that appeal against the award cannot be unilaterally decided by the Department and correspondence with various government forums was inevitable.

⁵⁹ Considering expenditure of ₹ 1.20 crore *plus* proportionate interest on the amount spent (₹ 0.46 crore) *plus* forfeited amount (₹ 0.52 crore) *plus* interest on the above for seven years (₹ 1.53 crore) *plus* cost of award (₹ 0.03 crore) *plus* stamp duty (₹ 0.60 crore). Three months from April 2009 were allowed for arranging arbitral payment.

⁶⁰ Section 34 of Arbitration and Conciliation Act, 1996, specifies the time limit for filing applications to set aside arbitral award as three months which can be extended by thirty days if the court is satisfied that the applicant was prevented by sufficient cause from making the application.

⁶¹ Force majeure shall mean and include outbreak of war hostility (whether war is declared or not), acts of foreign enemies, riots, earthquakes, tree accidents, floods, civil commotion, invasions, insurrection or any other similar cause beyond the control of the parties hereto and which in spite of exercise of due diligence neither party is able to overcome to enable it to fulfil its obligations under this agreement.

⁶² ₹ 24.93 crore - ₹ 4.34 crore = ₹ 20.59 crore.

However, it was clear that:

(i) the KFD did not contest the claims of M/s Gateway Hotels and Gateway Resorts Limited that it spent ₹ 7.00 crore despite the fact that it was to spend only ₹ 1.20 crore for renovation as per terms of initial lease; and

(ii) KFD ignored the negative opinion of Advocate General and preferred appeals in higher courts, which were ultimately rejected. Resultantly, the liability on account of interest increased considerably.

Public Works, Ports and Inland Water Transport Department

3.5 Injudicious utilisation of funds

Funds of ₹ 105.44 crore allocated for State Highways were utilised for improvement of roads, which were notified as National Highways, which could have been utilised for other State roads as responsibility of development and maintenance of National Highways rest with the Government of India.

National Highways Act, 1956, specifies⁶³ that any Highway notified in the official gazette by the Government of India (GoI) shall be deemed to be National Highways (NH) from the date of publication of the notification. Further, the Act states⁶⁴ that the responsibility for development and maintenance of the NH vests with the GoI.

Scrutiny (December 2016) of records of the Office of the Executive Engineers (EE), Public Works, Ports and Inland Water Transport (PWD) Divisions, Koppal and Raichur revealed that Ministry of Road Transport and Highway, GoI declared (March 2014) two⁶⁵ State Roads as NH. Chief Engineer (CE), NH, Bengaluru, requested (March 2014) EEs to furnish the details of these roads for inclusion in the Action Plan of his office for 2014-15. The details sought by CE, NH, from EEs *inter alia* included condition of the roads, crust details, details of on-going works, defect liability period for already completed works, proposed projects *etc.* CE, NH, issued (August 2014, October 2014) reminders to hand over these roads to NH.

EEs did not furnish the details or transfer the roads to CE, NH, but took up reconstruction and improvement works on some reaches of the roads declared as NH after the date of notification on the ground that they were approved budgeted works of 2013-14. However, budget provision of 2013-14 earmarked for these works could not be utilised as the process of awarding of contracts was not completed during that financial year. The contracts were

⁶³ Section 2 of the NH Act,1956.

⁶⁴ Section 5 of the NH Act,1956.

⁶⁵ Srirangapatna – Jewargi Road (SH 19) and Chikkahesarur – Mudagal – Mundargi Road (SH 129).

awarded during 2014-15 and 2015-16 and the details of entrustment, expenditure are given in the **Table 3.14**:

					(₹ in crore)
Sl No.	Name of the work	Tender Notification date	Agreement date	Tender cost	Upto date payment
1	Koppal Division: Improvements and Asphalting to SH 129 – Chikkahesarur – Mudagal – Mundargi km 112.00 to 139.92	09.07.2014	27.11.2014	17.55	17.78 (March 2017)
2	Koppal Division: Improvements and Asphalting to SH 129 – Chikkahesarur – Mudagal – Mundargi km 95.20 to 102.00	27.04.2015	05.10.2015	3.71	3.90 (March 2017)
3	Koppal Division: Improvements and Asphalting to SH 129 – Chikkahesarur – Mudagal – Mundargi km 102.00 to 104.00 and 108.00 to 111.00	27.04.2015	28.10.2015	3.47	3.47 (September 2016)
4	Koppal Division: Improvements and Asphalting to SH 129 – Chikkahesarur – Mudagal – Mundargi km 88.00 to 102.00	04.02.2014	20.05.2014	3.15	3.14 (March 2016)
5	Raichur Division: Improvements to SH 19 –Srirangapatna – Jewargi Road km 425.45 to 473.64	24.02.2014	26.07.2014	77.82	77.15 (August 2017)
			Total	105.70	105.44

Table 3.14: Details of tender and entrustment of the works

(Source: Information furnished by the Divisions)

The State exchequer was, therefore, burdened with expenditure of ₹ 105.44 crore, which was avoidable for the reasons given below:

- As per NH Act, jurisdiction of the State Government ceases once the road gets upgraded as NH and development and maintenance of NH road vests with GoI. CE, NH, reminded EEs to hand over the roads for inclusion in the Action Plan of his Office. The Superintending Engineer and CE of PWD did not ensure transfer of road to NH and also allocated funds for execution of these works. Thus, incurring expenditure from State funds after March 2014 was avoidable;
- ii) The contention that these works could not be left unexecuted as they were budgeted works was not tenable as even the tender process was not completed during 2013-14. Taking up the works in subsequent years was improper as these were neither sanctioned as fresh works nor ongoing works to provide funds in the subsequent years. Thus, these works were devoid of sanction; and

iii) The improvement work at Sl. No. 5 of Table 3.14 was sanctioned for a length of 48.19 km with widening upto 7 mtr. However, on the pretext of meeting NH standards, the carriage way width was increased from 7.00 mtr to 10.00 mtr, which involved execution of additional quantities. To keep the expenditure within tender cost, the scope of work was restricted to 31.15 km and the balance length of 17.04 km (km 456.600 to 473.640) including carriageway was excluded though the road condition was bad. The unjustified modification only resulted in keeping length of 17 km in bad condition and legislative sanction was also violated as it had provided funds for improvement of 48.19 km against 31.15 km undertaken.

Thus, execution, without sanction, for improvement and reconstruction works on the roads declared as NH, resulted in burdening the State exchequer of ₹ 105.44 crore, which could have been utilised for other State roads.

The matter was referred to the Government in March 2017 and reminded in July 2017 and August 2017; their reply was awaited (November 2017).

3.6 Short-collection of registration and renewal fee from contractors

Revised fee for registration of contractors and renewal of registration prescribed in the Karnataka Public Works Departmental Code was not effected resulting in short-recovery of ₹ 18.31 crore.

Contractors desirous of executing works in Karnataka Public Works, Ports and Inland Water Transport Department (KPWD) should register themselves with the Department. The contractors are categorised based on the cost of work for which, they are qualified to execute. Class I contractors, who are qualified to tender for all works and Class II contractors, who are qualified for works upto $\overline{\mathbf{x}}$ five crore are registered by the Chief Engineer (CE) and Class III contractors who are qualified for works upto $\overline{\mathbf{x}}$ two crore are registered by the Superintending Engineers (SEs). The registration is valid for five years and may be renewed for a further period of five years, on application for renewal of registration along with the prescribed fee. The revised rates and pre-revised rates are mentioned in **Table 3.15**.

The Government Order⁶⁶ (GO) dated 27 October 1994, which prescribed fees for registration and renewal of registration, was superseded by the Karnataka Public Works Departmental Code (Revised) which came into effect from 24 June 2014. The revised rates of registration and renewal fee indicated in **Tables 3.15 and 3.16** are contained in Paragraph 254 and 256 of the revised Code.

⁶⁶ PWD 195 CRM 91.

Scrutiny of records at the Offices of CE, Communication and Buildings (C&B) (South), Bengaluru, CE, C&B (North) Dharwad and SE, KPWD, Mysuru Circle, Mysuru, revealed that the authorities continued to collect the fee for registration or renewal during July 2014 to November 2016 on the basis of pre-revised rates as per the GO dated 27 October 1994, as detailed below:

Non-collection of revised fee for registration of Class I, II and III contractors resulted in short-collection of fee of ₹ 7.14 crore as detailed in Table 3.15:

Sl No.	Class of contractor	Revised fee (₹)	Old rates <i>i.e.</i> , fee collected (₹)	Difference (₹)	Number of contractors	Short-collection of fee (₹ in crore)
1	Class I	10,000	1,000	9,000	4,83467	4.35
2	Class II	5,000	500	4,500	5,789 ⁶⁸	2.61
3	Class III	3,000	300	2,700	675	0.18
					Total	7.14

Table 3.15: Short-collection of registration fee

(Source: Information furnished by the Department)

As per Karnataka Public Works Departmental Code (Revised), every registration granted shall be valid for a period of five years. Renewal of registration shall be subject to all the conditions for first application of registration and payment of renewal fee of registration. Collection of renewal fee of registration of Class I, II and III contractors at pre-revised rates instead at revised rates resulted in short-collection of fee of ₹ 11.17 crore as detailed in Table 3.16:

Table 3.16: Short-collection of renewal fee

Sl No.	Class of contractor	Revised fee (₹)	Old rates <i>i.e.</i> , fee collected (₹)	Difference (₹)	Number of contractors	Short-collection of fee (₹ in crore)					
1	Class I	10,000	1,000	9,000	12,01169	10.81					
2	Class II	2,000	500	1,500	2,036 ⁷⁰	0.31					
3	Class III	1,500	300	1,200	418	0.05					
	Total 11.17										

(Source: Information furnished by the Department)

On this being pointed out (May 2017), CE (North), Dharwad, replied (June 2017) that revised fee was not given effect as the Government Order was not issued in this regard.

⁶⁷ CE, C&B (South) = 3,722; CE, C&B (North) = 1,112.

⁶⁸ CE, C&B (South) = 4,361; CE, C&B (North) = 1,428.

⁶⁹ CE, C&B (South) = 9,204; CE, C&B (North) = 2,807.

 $^{^{70}}$ CE, C&B (South) = 1,453; CE, C&B (North) = 583.

The reply is, however, not justifiable for the reason that the earlier GO dated 27 October 1994 was issued as an amendment to the Karnataka Public Works Departmental Code and hence rates included in the revised Code shall prevail.

The matter was referred to the Government in May 2017 and reminder issued in August 2017; their reply was awaited (November 2017).

3.7 Excess payment due to incorrect measurements and non-recovery of extra cost

Excess payment of \gtrless 1.22 crore was made by making incorrect entries in the Measurement Books and extra cost of \gtrless one crore due to non-completion of work was not recovered from the contractor.

Karnataka Public Works Departmental Code⁷¹ stipulates that measurements for all works and repairs should in the first instance be taken by subordinates in charge of the works and checked by the Sub-Divisional Officers and Divisional Officers. Every opportunity must be taken by upper subordinates⁷², Sub-Divisional Officers and Divisional Officers to check the accuracy of the detailed measurements. The object of check measurements is to detect errors in measurements and to prevent fraudulent entries.

Executive Engineer, Public Works, Ports and Inland Water Transport Division, Ramanagara (EE), awarded (June 2010) a contract for 'Improvements to road from Mysore Road Junction to Coca Cola Factory (Bidadi Industrial Area) Ch 0.00 km to 3.00 km' to a contractor at his tendered cost of ₹ 17.75 crore with a stipulation to complete the work by June 2011. The contractor was paid ₹ 14.46 crore (March 2011) after retaining ₹ 1.01 crore as Security Deposit (SD) from the Running Account Bills. As the contractor stopped (March 2011) the work without assigning any reasons and did not complete the work despite repeated instructions of EE, the work was rescinded (May 2014) at the risk and cost of the contractor after a delay of three years. The balance work estimated to cost ₹ 3.34 crore was entrusted (April 2015) to another contractor at a cost of ₹ 4.53 crore and was completed (July 2016).

Scrutiny of records at the Office of EE revealed excess payment due to inflated measurements, irregular release of SD and failure to take action to recover extra cost as discussed below:

The final measurements taken (June 2014) after rescinding of the work revealed that the quantities actually executed were far less than the quantities measured and paid for in the earlier bills. As per the final measurements, the total value of work done by the contractor was

⁷¹ Vol II - Appendix VII: Rules for taking measurements and keeping Measurement Books.

⁷² Superior to the one who takes measurements.

₹ 14.25 crore against ₹ 15.47 crore paid, resulting in excess payment of ₹ 1.22 crore. Failure to check the accuracy of measurements by the upper subordinates resulted in excess payment. Audit could not ascertain whether the prescribed quantum of check measurements were made as the Measurement Books (MBs) were not furnished to Audit for scrutiny and were stated to be in the possession of the then Engineer-in-charge of the work who had since been transferred from the sub-division. Sub-Divisional Officers are responsible for safe custody of all MBs in their charge. However, the Engineer-in-charge was relieved from the sub-divisional office without handing over of MBs concerned.

- ★ As per clause 29 of Instruction to Tenderers, SD shall be provided to the employer within 20 days of receipt of letter of acceptance. Further, as per clause 43 of Conditions of Contract, SD was required to be retained until 30 days from the expiry of the defects liability period which was 24 months from the date of completion. But, EE allowed the contractor to execute the work without obtaining SD (₹ 0.83 crore) in any forms prescribed for securities.
- SD of ₹ 1.01 crore deducted from the Running Account Bills was also irregularly refunded in June 2011 to the contractor without obtaining any other form of security. SD was refunded despite knowing that the contractor had stopped the work since March 2011 without assigning reasons. Thus, no security was available with the Division to adjust towards excess payment.
- As per clause 50.1 of Conditions of Contract, the amount to be recovered towards additional cost for completion of balance work was 30 *per cent* of the value of work not completed. Though contract was rescinded at the risk and cost of the contractor, EE had not taken action to recover the extra cost of ₹ one crore (30 *per cent* of ₹ 3.34 crore) from the contractor.

Thus, due to entrustment of work without obtaining SD and irregular refund of SD deducted from the bills, no security was available with the Division to adjust towards excess payment and action was not taken to recover the extra cost. The total amount recoverable from contractor worked out to \gtrless 2.22 crore⁷³.

The matter was referred to the Government in April 2017 and reminded in August 2017; their reply was awaited (November 2017).

⁷³ ₹ 1.22 crore + ₹ 1.00 crore.

3.8 Extra benefit to contractor

Adoption of rates for manual excavation for foundation, which was executed by using machineries had resulted in extra benefit of ₹ 1.71 crore to a contractor in a building construction work.

Schedule of Rates (SR) for 2013-14 of Public Works, Ports and Inland Water Transport Department (PWD), provide separate rates for excavation by manual means and mechanical means in various types of soil strata including soft rock/hard rock. The cost of excavation by mechanical means is lower when compared to excavation by manual means. Manual excavation is resorted to when the quantum of excavation is meagre or where there are space constraints for movement of heavy machineries like hydraulic excavators, tipper, *etc.* Also, general notes forming part of the SR provide that in the case of non-availability of rate for any of the items of work, the SRs of Minor Irrigation/National Highways/Panchayat Raj Engineering Divisions/ Karnataka Urban Water Supply and Drainage Board/Bengaluru Water Supply and Sewerage Board shall be referred to.

The rates for excavation by manual means and mechanical means as per SR of 2013-14 are shown in **Table 3.17**:

Sl No.	Description	Manual means upto 1.5 m (₹/ cum)	Mechanical means upto 3 m (₹/ cum)		
1	Excavation in hard soil for levelling (SR item 2.2)	162	*		
2	Excavation in hard soil for foundation (SR item 2.4)	208	30.20		
3	Excavation in soft rock without blasting (SR item 2.6)	644	40.20		

Table 3.17: Rates for excavation through manual and mechanical means

(Source: Schedule of Rates 2013-14)

* SR 2013-14 did not specify rate for levelling by mechanical means and hence rate for similar item from any other SR should be adopted or data rates⁷⁴ should be worked out as per Rules.

The Executive Engineer, Public Works, Ports and Inland Water Transport Division, Dharwad (EE), awarded (March 2014) a contract for construction of a new court complex building in M Thimmasagar at Hubballi to a contractor at a cost of ₹ 62.34 crore. The cost was 4.20 *per cent* above the estimate prepared based on the SR of 2013-14. The work was under progress and the contractor was paid (January 2017) ₹ 84.27 crore, which included payment for additional quantities.

⁷⁴ A data rate is prepared for any item not found in the sanctioned SR on the basis of actual cost of materials, labour, lead, lifts and weightage (Paragraph 14.11 of Karnataka Public Works Departmental Code).

Scrutiny of records in the Office of EE in January 2017 revealed that the sanctioned estimate provided for conventional type of foundation for the building with 20,133.78 cum of excavation by manual means instead of mechanical means. Reasons for not preparing the estimate by considering mechanical means of excavation with suitable lifts, which was not only economical but also allows for speedy execution of work was not on record.

During execution, the conventional type foundation was modified to RCC⁷⁵ raft foundation. As a result, foundation depth increased and consequentially, quantity of excavation also increased to 34,809.15 cum. EE did not alter the item of excavation from manual means to mechanical means as a variation item as per Clause 34⁷⁶ of the agreement in view of the substantial quantum involved and as there was no space constraint for movement of machineries. The contractor adopted mechanical means of excavation as evidenced from **Photograph 3.4** taken during the course of the work by the Division:

Photograph 3.4: Excavation by mechanical means



(Source: Photograph furnished by the Division)

Failure to substitute the manual means of excavation with mechanical means resulted in extra benefit of \gtrless 1.71 crore to contractor, as shown in **Table 3.18**:

⁷⁵ Reinforced Cement Concrete.

⁷⁶ Clause 34 of the agreement *inter alia* states that "The Employer shall have power to change the character or quality or kind of any item of work; change in any specified sequence, methods or timing of construction of any part of work".

-

Sl No.	Reference to SR 2013-14	Quantity executed in cum	Rate at which paid	Rate as per SR for mechanical means	Rate payable ⁷⁷	Excess per cum	Extra cost	
1	2.2	4,560.00	180.00	30.2078	33.99	146.01	6,65,805	
2	2.4	6,969.31	200.00	30.2079	33.99	166.01	11,56,975	
3	2.6	23,279.84	700.00	40.20^{80}	45.23	654.77	1,52,42,941	
	Total	34,809.15					1,70,65,721	

Table 3.18: Details of extra cost

(Source: Information furnished by the Division)

On this being pointed out (March 2017), the Government stated (September 2017) that:

- Department did not indicate estimated rate of each item of the work in Bill of Quantities (BoQ) of the contract and the contractor was not guided by the departmental estimated rates as he would not be aware of individual rates of an item of work;
- Specifications of the items of work observed in audit stipulated that the work had to be executed manually and it was left to the contractor to execute the work manually or mechanically or in combination of both;
- PWD SR, provided for excavation by mechanical means upto a maximum depth of three meters and actual depth of excavation in the instant case was six meters. The rates adopted in audit are not comparable and they were without basis.

Reply of the Government was not justifiable for the following reasons:

- Though the BoQ did not contain the rates of items of work, reference to item number of SR of PWD was mentioned in the BoQ appended to Notice Inviting Tender, which also specified the execution methodology. Further, contractor could ascertain the estimated rate of the item from SR, which is available for sale. Hence, the Government's contention was not factually valid;
- Specification as per the agreement had to be followed by the contractor and manual excavation was to be adopted as per specification of the items. It was the responsibility of the executing officers to ensure that methodology specified was followed by the contractor. As the change in methodology of execution of work was accepted, it was imperative on the part of Department to revise the rates by invoking Clause 34.1 of the Conditions of Contract. Department was aware of the fact that mechanical

⁷⁷ Including Basic Rate as per SR *plus* area weightage at 8% *plus* Tender premium of 4.2%.

⁷⁸ Rate available for comparative item by mechanical means.

⁷⁹ SR rate of mechanical means.

⁸⁰ SR rate of mechanical means.

excavation was highly economical compared to manual method of excavation and failure to invoke Clause 34.1 resulted in extra benefit to the contractor;

For mechanical means of excavation, PWD SR, provided rates for excavation upto three meters of depth while the rates for manual means were for depth of 1.5 meters. Still the Department adopted the rates of manual excavation though the depth of excavation for conventional type of foundation contemplated in the sanctioned estimate was upto 1.50 meters. Considering that comparable item was not available in PWD SR, it was open for the Department to either work out data rate factoring the depth of excavation upto six meters or adopt comparable item from other SRs. The Water Resources Department (WRD) SR for 2013-14 contained the rates for mechanical excavation required in this work and WRD rates were far lower than the rates adopted and paid for by the Department.

Thus, making payment for excavation at the rates applicable to manual excavation even after knowing that the contractor had actually carried out the excavation work cheaply using machineries was irregular and resulted in extra benefit of \gtrless 1.71 crore.

Department of Tourism

3.9 Improper planning leading to stoppage of work

Wasteful expenditure of \gtrless 1.23 crore on partly constructed suspension bridge, which was taken up as a tourism development work but later abandoned on the ground of high project cost.

Canons of financial propriety⁸² stipulate that every Government servant should exercise the same vigilance in respect of expenditure incurred from the Government revenues as a person of ordinary prudence would exercise in respect of the expenditure of his own money. Also, it is the duty of every Government servant not merely to observe complete integrity in financial matters but also to be constantly watchful to obtain best possible value for all public funds spent and guard scrupulously against every kind of wasteful expenditure from public funds.

The Department of Tourism (DoT) accorded administrative approval (September 2009) for "Construction of suspension bridge between Sulthanbatheri and Thannirubavi across Gurupur river in Mangaluru" at a cost of ₹ five crore at the request of the Chairman, District Tourism Promotion Council (DTPC). The Chairman, DTPC, in addition to seeking funds, also

⁸¹ Item No. WRD 3.1-Excavation in all kind of soil upto a depth of 18 meters-rate was ₹ 70.00 per cum and Item No. WRD 3.3-Excavation in soft rock without blasting upto depth of 18 meters-rate was ₹ 95.00 per cum.

⁸² Article 15(1) and 16 of Karnataka Financial Code.

requested that the work be entrusted to Nirmithi Kendra⁸³, Mangaluru for execution, which was accepted by DoT. Accordingly, DoT released ₹ one crore in two instalments (September 2009 - ₹ 40 lakh; September 2010 -₹ 60 lakh) to Nirmithi Kendra through DTPC.

The Nirmithi Kendra, without starting the work, proposed changes in designs of the bridge in consultation with experts, which increased the cost of the project. DoT accorded (January 2012) revised administrative approval for ₹ 12 crore. Technical sanction was accorded (June 2012) by Karnataka Rajya Nirmithi Kendra (KARNIK)⁸⁴, which awarded (December 2012) the contract to an agency for ₹ 11.35 crore for completion in 11 months. The Nirmithi Kendra paid (September 2013) ₹ 73.73 lakh to the agency against financial progress of ₹ 1.23 crore achieved by the contractor. DoT did not release the funds thereafter, which led to stoppage (December 2013) of the work.

In the meeting (June 2014) chaired by the Minister for Higher Education and Tourism, it was decided to transfer the work to Public Works, Ports and Inland Water Transport Department (PWD) for completion. Accordingly, the work was transferred (August 2015) to PWD, but the work was not resumed. The contractor had been regularly demanding Nirmithi Kendra for payment of balance amount (₹ 49 lakh) towards work already executed and payment of compensation (₹ 2.26 crore including interest), as the work was stopped at the convenience of the employer.

Audit scrutiny revealed the following:

- The Government, while according revised administrative approval \div (January 2012) for ₹ 12 crore, stipulated that one-third of the cost of the work ($\overline{\mathbf{x}}$ four crore) should be provisioned in the budget and the work should be awarded on tender basis. However, DoT did not earmark the funds as stipulated in the Government Order. Instead of providing funds in the next year, DoT abandoned the project citing huge project cost as the reason and indicated that providing connectivity was not its priority. The necessity of the project was not re-examined while approving the revised project cost, which increased from ₹ five crore to ₹ 12 crore and due diligence was not followed while sanctioning the project. Thus, improper planning led to stoppage of work. The work, which was sanctioned during September 2009 could not be completed as PWD did not take any decision to restart the work, even after three years after its transfer.
- The direct entrustment of work to Nirmithi Kendra was also irregular as * the Government directed to award the work by inviting tenders.
- necessary * After obtaining details from Nirmithi Kendra, the Superintending Engineer (SE), PWD Circle, Mangaluru, reported

⁸³ A Society established in all districts for promotion of cost-effective technologies in construction of building using environmental friendly materials and technologies. ⁸⁴ State Level Society of all Nirmithi Kendras.

(August 2015) to the Chief Engineer that steel piles were rusting due to saline water. Revisions in designs were made by Nirmithi Kendra without approval from competent authority. The load carrying capacity had to be reassessed as no test had been conducted to ascertain the strength of piles. SE, Quality Control, Mysuru, also reported (March 2016) (after site inspection) that the suspension bridge would not be cost-effective, and being a foot bridge, would require high maintenance cost. Alternatively, a RCC bridge could have been constructed at the same cost, which would also have catered to vehicular movement. The issue was also discussed in State Level Technical Committee meetings, which directed (August 2016) the Department to consult structural engineers for obtaining inputs for modifications. However, no progress was made in this regard (June 2017). Due to passage of time, possibility of further deterioration of steel piles on account of back waters of the sea cannot be ruled out thereby rendering the expenditure already incurred as wasteful.

Thus, the expenditure of \gtrless 1.23 crore incurred on partly constructed suspension bridge, which was taken up as a tourism development work by Tourism Department but later abandoned on the ground of high project cost, had become wasteful.

The matter was referred to the Government in June 2017 and reminded in August 2017; their reply was awaited (November 2017).

Water Resources Department (Minor Irrigation)

3.10 Duplication of project leading to wasteful expenditure

A project to provide water to three minor irrigation tanks through lift irrigation, at an expenditure of ₹ 13.50 crore was rendered wasteful as another project with the same objective had already been completed by a Government Company.

The Government approved (January 2013) a Lift Irrigation Scheme (LIS) for lifting water from Sulleri tank to feed Sankalagere, Malurpatna and Akkuru Tanks in Channapatna Taluk of Ramanagara District at an estimated cost of ₹ 9.25 crore. The Scheme proposed to pump 3.3756 Million cubic meter (Mcum) of water to the above three tanks from Sulleri tank during monsoon season of 120 days out of available allocation of water in Cauvery basin to augment irrigation of suffering command area of 333.15 ha for minor irrigation.

The Executive Engineer, Minor Irrigation Division, Bengaluru (EE), entrusted the work to a contractor (tender cost \gtrless 10.34 crore) in December 2013. The work was completed in March 2016 and final bill for \gtrless 13.50 crore was paid in August 2016.

Audit scrutiny (February 2016) of records of EE showed that taking up of LIS was unwarranted due to duplication of the scheme as discussed below:

Cauvery Neeravari Nigama Limited (CNNL), a Government of Karnataka undertaking, had as early as February 2011 proposed a project for lifting water from foreshore of Iggalur Barrage Project to fill one reservoir⁸⁵ and 17 tanks for the purpose of drinking water supply, which was administratively approved by the Government in May 2012. The 17 tanks included the three minor irrigation tanks that were proposed for filling up by EE.

CNNL took up (February 2013) their project for execution at a cost of ₹ 180.78 crore and was completed in April 2014. The filling of the three tanks ranged between 71 per cent and 85 per cent of their capacity during 2015. The capacity details of the tanks are as shown in Table 3.19:

					(Capacit	y in Mcum)				
Sl No.	Name of the tank	Capacity	Proposed to be filled	Actually filled up	Level of actual filling to capacity (per cent)	Balance capacity				
1	Sankalagere	0.6264	0.5351	0.5351	85	0.0913				
2	Malurpatna tank	1.5235	1.0869	1.0869	71	0.4366				
3	Akkuru tank	0.7198	0.6033	0.6033	84	0.1165				
	Total quantity available for Irrigation									

Table 3.19: Details of capacity of the tanks

- (Source: Information furnished by the CNNL)
- ♦ EE proposed (October 2012) a Lift Irrigation Scheme to fill these three tanks to provide irrigation to suffering command area. For justifying this proposal, a confirmation letter (16 January 2013) was obtained by EE from CNNL to the effect that CNNL project was meant for drinking water purpose and not for irrigation. Audit scrutiny, however, revealed that LIS scheme was only to recharge the groundwater and was not meant to The percolation of water improves the provide direct irrigation. groundwater table and recharge wells/bore wells of the adjoining areas of these tanks. CNNL project was planned to meet 71 to 85 per cent filling capacity of these three tanks and left over capacity of these tanks was minimal (15 to 29 per cent). The balance water storage capacity (0.6444 Mcum) was insufficient for establishing a LIS scheme to meet the irrigation needs of the suffering command area, which required 3.3756 Mcum of water. The sanctioned estimate of LIS totally ignored the filling up of tanks by CNNL Project. Instead, it had projected LIS as the sole scheme for filling up of these three tanks, which was not the case. Thus, LIS estimate was not only ill-conceived but faulty also.

⁸⁵ Reservoir built across Kanwa River coming under Cauvery Basin.

EE reported (September 2015) to the Chief Engineer (CE), Minor Irrigation (South) Zone, Bengaluru, that CNNL had already taken up the project with the same objective of filling up the tanks as that of LIS and suggested to have a rethink on the continuation of the scheme, when LIS was at its early stage of execution (₹ 2.20 crore was incurred *i.e.*, 21.48 *per cent* of the tender amount of ₹ 10.34 crore). However, CE did not take action to stop the work nor apprised the Government of its non-utility, which would have reduced the wasteful expenditure by ₹ 11.30 crore⁸⁶.

Thus, LIS Scheme to provide water to three minor irrigation tanks, at an expenditure of ₹ 13.50 crore, was rendered wasteful.

The matter was referred to the Government in April 2017 and reminded in July and August 2017; their reply was awaited (November 2017).

3.11 Extra cost due to non-availment of Excise Duty exemption

Exemption of Central Excise Duty was not availed for pipes used for water supply, resulting in extra cost of ₹ 3.28 crore to the Government besides undue benefit of ₹ 39 lakh to the contractor.

All items of machinery, including instruments, and pipes needed for delivery of water from its source to water supply plant and from there to storage facility are exempted⁸⁷ from the levy of Central Excise Duty (CED). A certificate to the effect that such goods are cleared for the use specified above, issued by the Deputy Commissioner (DC) of the district, in which the project is located, is necessary for claiming the exemption.

Executive Engineer (EE), Minor Irrigation (MI) Division, Vijayapura awarded (March 2013) the work of construction of a Lift Irrigation Scheme (LIS) for $\overline{\xi}$ 58.47 crore. EE, MI Division, Mysuru awarded (March 2015) three LIS works to two contractors for a total cost of $\overline{\xi}$ 26.94 crore. The works were stipulated for completion between September 2014 and June 2016 but are still under progress (March 2017).

Scrutiny (February 2015 and April 2016) of records relating to these works revealed that the tenders for the works were invited without stating that CED exemption was available for these works. Estimates for the above four works *inter alia* provided for supply of ductile iron (DI) pipes for raising main⁸⁸. In the absence of any mention of CED exemption, the rates quoted by the contractors for DI pipes were inclusive of CED. CED applicable on DI pipes of length 20,000 running meter (Rmtr) used for these four works amounted to $\mathbf{\xi}$ 3.28 crore, as shown in **Table 3.20**:

⁸⁶ ₹ 13.50 crore – ₹ 2.20 crore.

⁸⁷ Vide Notification No. 3/2004 dated 8 January 2004 issued by Ministry of Finance, Government of India.

⁸⁸ Pipes installed for carrying water from the foreshore of reservoirs or wells to an elevated reservoir.

Sl No.	Name of the work	Tender cost (₹ in crore)	Cost of pipes (₹ in crore)	Quantity of pipes in Rmtr	CED per Rmtr in ₹	CED foregone (₹ in crore)
1	LIS from Krishna river near Chikkalaki village	58.47	25.53	6,900	3,170.04	2.19
2	LIS for supply of water from Lakshmana Theertha river to Bijaganahallikere, Yemmekoppalukere, Belekere	6.83	3.76	3,950	766.32	0.30
3	LIS for supply of water from Lakshmana Theertha river to Jeenahallikere, Belekere, Halebeedukere.	7.47	4.97	5,720	766.32	0.44
4	LIS from Shimsha river to Bhima tank and other tanks in Halaguru hobli, Malavalli Taluk	12.65	4.68	3,430	1,021.75	0.35
	Total	85.42		20,000		3.28

Table 3.20: Details of CED forgone in LIS works

(Source: Information furnished by the Divisions)

Specifying CED exemption in the tender documents and furnishing certificate to the contractor would have resulted in a saving of \gtrless 3.28 crore to the Government, which was not done. The reasons for omission were not on record.

Audit scrutiny revealed that in respect of two works (Sl No. 2 and 3 of the Table 3.20), based on the recommendations of EE, MI Division, Mysuru, DC, Mysuru, certified that DI pipes of 9,600 Rmtr were intended for the use of water supply project. As the rates quoted by the contractor for the item were inclusive of all taxes and levies, furnishing the certificate resulted in extending undue benefit of ₹ 74 lakh⁸⁹ towards CED to the contractor. The action of EE was contrary to agreement, which did not contemplate issue of such certificate.

On this being pointed out, EEs replied that suitable clauses would be included for future works. EE, MI Division, Mysuru, stated (November 2016) that an amount of ₹ 35 lakh was already recovered from the contractor and the balance amount would be recovered in subsequent claims. However, the details of the recovery were not furnished.

Thus, non-availment of CED on DI pipes resulted in extra cost of ₹ 3.28 crore to Government besides undue benefit of ₹ 39 lakh to contractor.

The matter was referred to the Government in March 2017 and reminded in July 2017 and August 2017; their reply was awaited (November 2017).

⁸⁹ (3,900 Rmtr + 5,700 Rmtr) *i.e.*, 9,600 Rmtr × ₹ 766.32 = ₹ 73,56,672.

3.12 Irregularities in rehabilitation of minor irrigation tank

Adoption of inflated rate for item of work for formation of new embankment using excavated soil resulted in an undue benefit of ₹ 1.19 crore to the contractor.

Executive Engineer (EE), Minor Irrigation (MI) Division, Hassan, took up work of 'Rehabilitation and improvement of Arasikere Doddakere Tank in Arasikere Taluk of Hassan District' at an estimated cost of ₹ 4.72 crore {based on Schedule of Rates (SR) for 2010-11} for stabilising the suffering tail end command area of 88 hectare. The work was awarded (August 2012) to a contractor on tender basis for ₹ 5.21 crore (12 *per cent* above SR of 2012-13) with a stipulation to complete it by May 2013. The contractor was paid ₹ 5.18 crore as of September 2017.

Scrutiny (August 2016) of records of EE revealed the following:

- Sanctioned estimate of the work *inter alia* provided for formation of new embankment adjoining to existing bund by using the soil from approved borrow area with two km lead (Item 'A'- \gtrless 151.84 per cum⁹⁰) and by using the silt excavated from the tank bed (Item 'B'- \gtrless 218.68 per cum⁹¹). The estimated rate for the Item 'B' was, however, inflated by adding ₹ 127.68 per cum towards conveyance charges and loading and unloading charges. Conveyance, loading and unloading charges were not admissible for Item 'B' since only the excavated soil from tank bed was to be utilised as per specification and also the basic rate of ₹ 89 was inclusive of initial lead charges and lift. Tenders for the work were invited on inflated estimated rate. The rates quoted by the contractor for both the types of embankment were 12 per cent above the estimated rates, which showed that quoted rates were influenced by the estimated rates. Factoring 12 per cent tender premium, the rate for Item 'B' works out to ₹ 101.92 per cum (on scheduled rate of ₹ 91 per cum⁹²) against ₹ 244.92 per cum quoted by the contractor on the inflated estimate rate, which resulted in overpayment of ₹ 143 per cum to the contractor. The undue benefit for executed quantity of 83,079.32 cum for Item 'B' works out to ₹ 1.19 crore.
- ★ The tank was previously rejuvenated (May 2010) under a different scheme with an estimated cost of ₹ 61 lakh for desilting of tank bed, repair to sluice gates, bund improvements, excavation for feeder canal, turfing, *etc*, and total payment made to contractor was ₹ 47.73 lakh (as per final bill paid during October 2014). Audit scrutiny, however, revealed that the information regarding these improvement works carried out in the recent

⁹⁰ Basic rate of ₹ 140 (with initial lead of 1 km) *plus* additional lead charge (1 km) of ₹ 9.84 *plus* royalty charges of ₹ 2 as per SR 2010-11.

⁹¹ Basic rate of ₹ 89 *plus* conveyance charges and lead charges of ₹ 127.68 *plus* royalty charges of ₹ 2 as per SR 2010-11.

⁹² Including difference in royalty of \mathbb{Z} 2.

past was not disclosed in the report accompanying the estimate of \mathbb{Z} 4.72 crore and stabilisation of command area was again taken up despite poor inflow of water into the tank. The Assistant Executive Engineer (AEE) in his letter (31 October 2012) reported that the taluk, where the tank was situated, was declared as a drought prone area for the past five years and that the tank was not filled more than 50 *per cent*. Hence, water was not let out for irrigation during this period. Even subsequent to 2012, the tank was not filled or provided irrigation benefits as reported (November 2013) by AEE.

Scope of the present work included mainly beautification by providing park, play area for children, walking path, fencing, formation of islands, parking area, boat jetty, security room and office room, toilets, *etc*, (which formed 81 *per cent* of the estimated cost) apart from desilting of tank and repairs to waste weir. Thus, the primary objective of the present work was beautification of the tank and not the stabilisation of the suffered command area. The irrigation tank beautified required regular maintenance including providing watch and ward. AEE was corresponding with the Municipal authorities since September 2014 intimating that the works carried out were getting damaged due to non-maintenance but no response for taking over was received from Municipal authorities. Besides, MI Division, also, did not take up any subsequent maintenance. This indicated that the beautification work was taken up without any coordination/consultation with local authority. The expenditure of ₹ 5.18 crore incurred on beautification may become wasteful due to lack of maintenance.

Thus, adoption of inflated rate for an item of work for formation of new embankment from excavated soil resulted in undue benefit of \gtrless 1.19 crore to the contractor. Non-maintenance of the tank may also render the expenditure of \gtrless 5.18 crore as wasteful.

The matter was referred to the Government in February 2017; and reminded in July 2017 and August 2017; their reply was awaited (November 2017).

3.13 Irregularities in entrustment of works

Contracts were concluded by the Executive Engineer without obtaining confirmation of genuineness of Bank Guarantees for ₹ 1.42 crore, which turned out to be fake.

Official Memorandum dated 17 August 1981 issued by Finance Department, stipulated that for bank guarantees produced as security for performance of works, contracts, *etc*, confirmation were to be obtained from the issuing banks to eliminate the risk of forgeries. General instructions to tenderers⁹³ specify

⁹³ Clause 25.1 of KW 1, 26.1 of KW 3 of Standard bid documents issued by GoK.

that the contracts managed through fraudulent means should be cancelled and the firms shall become ineligible either indefinitely or for a stated period of time.

Scrutiny of records at the Office of Executive Engineer, Minor Irrigation Division, Kolar (EE), revealed that contracts for works were not cancelled even after being aware of the fact that the bank guarantees (BG) submitted by the contractors were fake. Details are as follows:

EE awarded (April 2011 and June 2013) contracts for execution of eleven works (**Appendix 3.1**) to four contractors on tender basis for \mathbf{E} 6.89 crore. BGs amounting to \mathbf{E} 1.42 crore furnished by the contractors towards security deposit⁹⁴ and additional performance security⁹⁵ were not verified for their authenticity from the issuing banks before issue of work orders, which was mandatory as per Official Memorandum dated 17 August 1981. Later, on the basis of complaints over phone about the genuineness of BGs, EE requested (September 2013) for the confirmation of BGs from the issuing banks. The banks stated (September and October 2013) that none of the BGs amounting to \mathbf{E} 1.42 crore were issued by them and requested EE to initiate legal action against the contractors.

Instead of cancelling the contracts obtained through fake documents, EE sought (October 2013) direction from the Superintending Engineer (SE) and allowed the contractors to continue with execution of the works. SE requested (November 2013) the Chief Engineer (CE), Minor Irrigation (South), Bengaluru, to give suitable guidelines in this issue. CE in the meeting held on 26 December 2013, instructed to file criminal case against those who cheated the Government. The matter was not brought to the notice of the Government and police complaint was filed on 15 February 2014. EE obtained fixed deposit receipts for $\mathbf{\xi}$ 0.48 crore between April 2014 and November 2014 *in lieu* of BGs from one of the contractors, which were neither renewed nor encashed. One contractor was entrusted (October 2013) another work costing $\mathbf{\xi}$ 10 lakh. Proposals for blacklisting the four contractors were forwarded (January 2015) to CE, Communication and Buildings (South), Bengaluru, after a delay of 15 months. The contractors were yet to be blacklisted (September 2017).

EE allowed the contractors who furnished fake BGs to execute the works and paid \gtrless 0.72 crore between January 2014 and March 2015 despite clear instructions for cancellation of works in the tender documents.

⁹⁴ Five *per cent* of the tender amount.

⁹⁵ Difference between the estimated rate and the tender rate, if the difference is more than 25 per cent.

Though five works costing \gtrless 4.45 crore were not completed (May 2017), the Department could not take action to recover the penalty as the security deposits were not available.

Thus, the action of EE in concluding contracts with fake bank guarantees for ₹ 1.42 crore resulted in non-recovery of penalty as there was no security to encash.

The matter was referred to the Government in May 2017 and reminded in August 2017; their reply was awaited (November 2017).

Bengaluru The 25 January 2018

(Bijit Kumar Mukherjee) Accountant General (Economic and Revenue Sector Audit) Karnataka

Countersigned

ton nue

(Rajiv Mehrishi) Comptroller and Auditor General of India

New Delhi The 6 February 2018



Appendix 1.1 (Reference: Paragraph 1.6.2, Page 6)

Sl. No.	Department	2003-04	2004-05	2008-09	2009-10	2012-13 [@]	2013-14 [@]	2014-15 [@]	2015-16 [@]	Total
1	Commerce & Industries	-	-	01	-	03	03	04	03	14
2	Food, Civil Supplies & Consumer Affairs	-	-	-	-	-	-	-	01	01
3	Forest, Ecology & Environment	01	-	-	-	-	02	01	01 + 01+	06
4	Horticulture (Sericulture)	-	-	-	-	01	-	-	-	01
5	Information Technology, Bio-technology and Science & Technology	-	-	-	-	01	-	-	-	01
6	Water Resources (Minor Irrigation)	-	02	03	01	01	01	03	05	16
7	Public Works, Ports & Inland Water Transport	01	-	-	-	07	04	-	07	19
8	Infrastructure Development	-	-	-	-	-	01	-	-	01
9	Water Resources	-	-	-	-	-	01	-	-	01
10	Tourism	-	-	-	-	-	-	01	-	01
	TOTAL	02	02	04	01	13	12	09	18	61

Details of Departmental Notes pending as of September 2017

([@] Report on Economic Sector)

(+ Stand Alone Report on Administration of National Parks and Wildlife Sanctuaries in Karnataka)

Appendix 1.2 (Reference: Paragraph 1.6.3, Page 6)

Number of Paragraphs/reviews yet to be discussed by PAC as of September 2017

Sl. No.	Dept	1992-93 to 1999-2000	00-01	01-02	03-04	04-05	05-06	06-07	07-08	08-09	09-10	10-11	11-12 [@]	12-13 [@]	13-14 [@]	14-15 [@]	15-16 [@]	Total
1	Forest, Ecology & Environment	04	02	03	01	-	-	-	01	02	-	02	01	01	-	01	02+	20
2	Food, Civil Supplies & CA	-	-	-	-	-	-	-	-	-	-	-	-	-	-		01	01
3	WRD	53	02	06	-	-	-	-	-	-	-	-	-	-	02	-	-	63
4	WRD (MI)	20	-	-	01	02	01	-	-	03	02	01	-	01	03	03	05	42
5	PWD	09	-	-	01	-	-	-	-	-	-	-	-	07	04	-	07	28
6	RDPR(PHE)	01	-	-	-	-	-	-	-	-	-	-	-	-	-	-	-	01
7	Co-operation	01	-	-	-	-	01	-	-	-	-	-	-	-	-	-	-	02
8	Commerce & Industries	04	-	-	-	-	-	01	-	01	-	01	-	-	03	03	03	16
9	Horticulture (Sericulture)	02	-	-	-	-	-	-	-	-	-	-	-	01	-	-	-	03
10	IT&BT	-	-	-	02	-	-	-	-	-	-	-	-	01	-	-	-	03
11	Tourism	-	-	-	-	-	-	-	-	-	-	01	-	-	-	01	-	02
12	Infrastructure Development	-	-	-	-	-	-	-	-	-	-	-	-	-	01	-	-	01
	TOTAL	94	04	09	05	02	02	01	01	06	02	05	01	11	13	08	18	182

([@] Report on Economic Sector)

(+ Includes Stand Alone Report on Administration of National Parks and Wildlife Sanctuaries in Karnataka)

Appendix 2.1 (Ref: Paragraph 2.1.7.3, Page 14) Industrial areas formed during 2011-12 to 2016-17 without Techno-Feasibility Reports

SI			Year of
No.	Development Office	Industrial Areas	Layout
1	DO 1 Demeslum	Didadi II Dhasa	Approval
1	DO-1, Bengaluru	Bidadi II Phase	2011-12
2	DO, Hassan DO, Dharwad	Hassan GC Sub-layout	2011-12
3	/	Tarihal Sub-layout	2012-13
4	DO, Hassan	Amble II Phase	2012-13
5	DO, Belagavi	Aliyabad II block	2012-13
6	DO-1, Bengaluru	Sompura II Phase	2012-13
7	DO, Ballari	Raichur Housing	2012-13
8	DO-3, Bengaluru	Obadenahalli Handayan Dark Crean Hanning	2012-13
9	DO-3, Bengaluru	Hardware Park Group Housing	2012-13
10	DO, Dharwad	Housing Layout in IT/BT Park, Gamangatti, Dharwad	2012-13
11	DO, Dharwad	Sub-Layout in IT/BT Park, Gamangatti, Dharwad	2012-13
12	DO, Tumakuru	Vasanthapura II Phase, Tumakuru	2012-13
13	DO-2, Bengaluru	Housing layout, Narasapura, Kolar	2012-13
14	DO, Kalaburagi	Kapnoor III Phase, Kalaburagi	2012-13
15	DO, Ballari	Sankalapura II Phase, Ballari	2012-13
16	DO-2, Bengaluru	Kalahalli IA, Mysuru	2013-14
17	DO, Kalaburagi	Sub-Layout at Humnabad, Bidar	2013-14
18	DO, Belagavi	Sub-Layout at BK Kangrali IA	2013-14
19	DO-1, Bengaluru	Avverahali, (Dobspet IV Phase)	2013-14
20	DO, Davanagere	Managalabeesu Auto Complex, Shivamogga	2013-14
21	DO, Kalaburagi	Kolhar II Phase, Bidar District	2013-14
22	DO-2, Bengaluru	Gowribidanur II Phase	2013-14
23	DO, Mysuru	Adakanahalli, Nanjangud, Mysuru District	2013-14
24	DO, Belagavi	Kittur, Belagavi	2013-14
25	DO, Kalaburagi	Kadechur IA, Yadgir	2013-14
26	DO-2, Bengaluru	Jakkasandra IA, Kolar District	2013-14
27	DO, Mangalore	Belupu	2014-15
28	DO-2, Bengaluru	Vemagal	2014-15
29	DO, Davanagere	Devakathikoppa	2014-15
30	DO-2, Bengaluru	Malur-IV Phase Sub-Layout	2014-15
31	DO, Kalaburagi	Nandur-Kesartagi II Phase	2014-15
32	DO, Mysuru	Badanakuppe-Chamarajanagar	2014-15
33	DO, Kalaburagi	Kadechur-Yadgir	2014-15
34	DO, Mangalore	Myaru, Udupi	2015-16
35	DO, Tumakuru	Vasantanarasapura III Phase	2015-16
36	DO-2, Bengaluru	Mastenahalli, Chikkaballapura	2015-16
37	DO-1, Bengaluru	Harohalli III Phase	2015-16
38	DO, Ballari	Kuduthini I Phase	2015-16
39	DO, Dharwad	Womens park- Gamangatti	2016-17
40	DO, Dharwad	Mummigatti IA	2016-17
41	DO, Tumakuru	Integrated Machine Tools	2016-17
42	DO, Tumakuru	Japanese Industrial Park	2016-17

Appendix 2.2 (Ref: Paragraph 2.1.8.1, Page 17) Details of Industrial Areas approved after issue of EIA Notification and status of approval of Environmental Clearance (after September 2006)

Sl No	Development Office	District	Industrial Area	Date of Approval	Status of receipt of EC	Total allotable extent (acres)	Extent allotted (acres)	Percentage of land allotted
1	DO-1, Bengaluru	Bengaluru Rural	Sompura 2 nd Stage	13.06.2013	01 10 2012	702.57	641.31	91
2	DO-1, Bengaluru	Bengaluru Rural	Sompura 1 st Stage Sub layout	10.08.2010	01.10.2013		46.56	100
3	DO-1, Bengaluru	Bengaluru Rural	Avverahalli (Dobspet 4 th Phase)	01.10.2013	27.08.2015	461.69	271.74	59
4	DO-3, Bengaluru	Bengaluru Rural	Obadenahalli (Doddaballapura 3 rd phase)	27.12.2012	28.03.2016	343.9	283.85	83
5	DO-3, Bengaluru	Bengaluru Rural	Bengaluru IT Park	05.10.2009	27.08.2015	857.38	706.55	82
6	DO-3, Bengaluru	Bengaluru Rural	Bengaluru Aerospace Park	05.10.2009	Not Applied	478.65	311.2	65
7	DO-3, Bengaluru	Bengaluru Rural	Bengaluru Aerospace SEZ	05.10.2009	Not Applied	173.27	59.36	34
8	DO-3, Bengaluru	Bengaluru Rural	Bengaluru Hardware Park	02.02.2011	27.08.2015	529.87	450.06	85
9	DO, Belagavi	Belagavi	Kanabargi	24.05.2007	Not Applied	164.54	163.99	100
10	DO, Belagavi	Belagavi	Kangrali Sub layout	01.10.2013	Not Applied	16.73	14.86	89
11	DO, Belagavi	Belagavi	Kittur	21.12.2013	26.07.2016	277.63	36.47	13
12	DO, Ballari	Ballari	Mundaragi 4 th phase	19.07.2008	Not	37.12	35.92	97
13	DO, Ballari	Ballari	Sankalapura 2 nd phase	11.03.2013	Applied	23.09	12.35	53
14	DO, Kalaburagi	Bidar	Kolhar 2 nd phase	21.12.2013	Yet to be obtained	340.18	171.61	50
15	DO, Belagavi	Vijayapura	Aliabad 2 nd Stage	10.12.2012	Not Applied	76.47	76.47	100
16	DO- 2,Bengaluru	Chikkaballapur	Gowribidanur	01.02.2008	20.07.2015	193.37	186.37	96
17	DO- 2,Bengaluru	Chikkaballapur	Gowribidanur 2 nd phase	21.12.2013		294.56	102	35
18	DO, Mysuru	Chamarajanagar	Badanakuppe- Kallamballi	04.06.2015	Yet to be obtained.	827.01	47.75	6
19	DO, Hassan	Chikkamagalur	Amble 2 nd phase	19.12.2008	Not Applied	124.62	124.62	100
20	DO, Mangalore	Dakshina Kannada	Canara IA	27.09.2010	Yet to be obtained	404.6	113.89	28
21	DO, Davanagere	Davanagere	Haralapur II phase (Ittigebatti)	29.03.2010	Not Applied	10.25	10.25	100
22	DO, Davanagere	Davanagere	Hanagavadi	19.07.2008	Not Applied	40.08	40.08	100

23	DO,	Davanagere	Karur	31.03.2008	Not	70.87	70.87	100
	Davanagere DO,		Tarihal Sub		Applied Not			
24	Dharwad	Dharwad	layout	03.05.2012	Applied	31.03	31.03	100
25	DO, Dharwad	Dharwad	Gamanagatti - IT BT, 1 st phase	27.09.2010	23.09.2013	116.18	98.51	85
26	DO, Dharwad	Dharwad	Gamanagatti IT BT, 2 nd phase	02.03.2013	23.07.2013	103.38	72.89	71
27	DO, Kalaburagi	Kalaburagi	Kapnoor Sub layout	06.01.2008	Not Applied	16.42	16.42	100
28	DO, Kalaburagi	Kalaburagi	Kapnoor 3 rd Phase	11.03.2013	Not Applied	41.35	14.35	35
29	DO, Kalaburagi	Kalaburagi	Nandur Kesartigi 2 nd phase	19.09.2014	26.07.2016	138.32	13	9
30	DO, Hassan	Hassan	Hassan Growth Centre, Sub Layout (IOCL)	14.02.2007	Not Applied	665.51	649.66	98
31	DO, Hassan	Hassan	Sub layout GC	15.11.2011	Not Applied			
32	DO, Hassan	Hassan	Food Processing Zone	25.10.2007	Not Applied	165.94	165.94	100
33	DO, Hassan	Hassan	Bio Technology and Pharma	24.05.2007	Not Applied	110.91	41	37
34	DO-2, Bengaluru	Kolar	Malur 4 th phase	19.12.2009	22.08.2013	284.53	233.13	82
35	DO-2, Bengaluru	Kolar	Narasapura Kolar	10.08.2010	04.02.2014	376.78	367.52	98
36	DO-2, Bengaluru	Kolar	Vemagal	22.05.2014	20.09.2014	380.41	178.22	47
37	DO-2, Bengaluru	Kolar	Jakkasandra	21.12.2013	Yet to be obtained	447.78	298.59	67
38	DO, Mysuru	Mandya	Gejjalagere	19.08.2008		66.35	66.35	100
<u>39</u> 40	DO, Mysuru DO, Mysuru	Mysuru Mysuru	Koorgally Kadakola Kochanahalli Textile Park	02.11.2006	Not Applied	240.23 178.89	240.23 171.55	100 96
41	DO, Mysuru	Mysuru	Kallahalli	27.06.2013		70.74	0	0
42	DO, Mysuru	Mysuru	Adakanahalli	21.12.2013	Yet to be obtained.	305.77	32.42	11
43	DO, Mysuru	Mysuru	Immavu	30.05.2017	Yet to be obtained	331.33	32.42	10
44	DO, Ballari	Raichur	Manvi	01.03.2007	Not Applied	26.42	26.42	100
45	DO, Ballari	Raichur	Manvi Auto Complex	01.03.2007	Not Applied	8.42	8.42	100
46	DO, Ballari	Raichur	Yermarus	04.06.2016	Not Applied	28.95	13.75	47
47	DO, Ballari	Raichur	Raichur Growth Centre	18.06.2005	Yet to be obtained	1,584.82	1,576.07	99
48	DO-1, Bengaluru	Ramanagara	Bidadi 2 nd phase I Sector	21.03.2009	Not Applied	156.62	156.62	100

Appendix 2.2 (contd.)

	DO 1		D:1 1: Ord 1					
49	DO-1, Bengaluru	Ramanagara	Bidadi 2 nd phase 2 nd Sector	05.10.2009	23.09.2013	326.34	326.34	100
50	DO-1, Bengaluru	Ramanagara	Harohally 2 nd Phase	19.07.2008	Yet to be	750.07	746.81	100
51	DO-1, Bengaluru	Ramanagara	Harohally 3 rd phase	16.07.2016	obtained	828.69	0	0
52	DO, Davanagere	Shivamogga	Nidige	01.02.2008		43.63	43.63	100
53	DO, Davanagere	Shivamogga	Sanda	19.12.2008	Not Applied	45.56	45.56	100
54	DO, Davanagere	Shivamogga	Mangalabeesu (Sagar)	21.12.2013		6.88	4.9	71
55	DO, Davanagere	Shivamogga	Devagattikoppa	22.05.2014	Yet to be obtained	138.66	19.77	14
56	DO, Tumakuru	Tumakuru	Kunigal 2 nd phase	14.03.2007	Not Applied	48.78	48.78	100
57	DO, Tumakuru	Tumakuru	Vasantha Narasapura	06.09.2007	22.08.2013	466	449.42	96
58	DO, Tumakuru	Tumakuru	Vasantha Narasapura 2 nd phase	02.03.2013	21.07.2015	650.43	351.54	54
59	DO, Tumakuru	Tumakuru	Vasantha Narasapura 3 rd Phase	29.09.2015	21.07.2013	1,394.46	1,281.41	92
60	DO, Mangalore	Udupi	Nandikur	02.02.2011	Yet to be obtained	47.7	17.24	36
61	DO, Kalaburagi	Yadgir	Kadechuru MSME Layout	21.12.2013	Not Applied	40.93	4.93	12
62	DO, Kalaburagi	Yadgir	Kadechuru IA	11.03.2015	14.10.2016	1,211.06	525	43

Appendix 2.2 (contd.)

Appendix 2.3 (Ref: Paragraph 2.1.9.1, Page 22)

Details of reduction in tentative rate of allotment, the components excluded and extent of allotments made at differential rates

SI No.	Name of the Industrial Area	Reference to Board meeting	Details	Rates approved (₹ lakh per <i>acre</i>)	No of allotments made for the rate	Extent allotted (acres)	Short- recovery of cost (₹ in crore)
1	Jakkasandra	24.11.2014	Water supply cost reduced from ₹ 20.50 lakh to ₹ 13.50 lakh.	138.00	9	18.00	1.35
		04.06.2016	Development cost reduced by over 50%; water supply charges excluded.	88.00	24	119.77	68.87
2	Vemagal Adakanahalli	24.11.2014	Water supply cost reduced from ₹ 20.50 lakh to ₹ 13.50 lakh.	129.75	1	22.00	1.54
2		04.06.2016	Development cost reduced, cost of water supply excluded.	101.00	5	9.05	2.60
		22.12.2013	Including all costs	75.00	0	0	0
3		04.06.2016	Cost of electrical infrastructure reduced by over 50%.	60.00	14	31.92	4.79
	Badanakuppe Kellamballi	24.11.2014	Including all costs.	55.00	0	0	0
4		0406.2015	Reducing the Government grants received from the cost.	39.50	0	0	0
		04.06.2016	Water supply cost omitted and the Government grants received reduced from the cost.	36.00	23	62.75	11.92
				Total	76	263.49	91.07

Appendix 3.1 (Reference: Paragraph 3.13, Page 84)

Details of works entrusted to contractors

						(₹ in lakh)
Sl No.	Name of the work	Date of award	Agency	Tender amount	Bank Guarantee	Status of work
1	Improvements to valleys of Sundarapalya kere	27.02.2013	Sri T Ganesh	51.98	7.00	Completed
2	Construction of check dam near Obaleshwara temple	23.06.2012	Sri Shankarappa	23.10	1.90	Completed
3	Improvements to valleys feeding Koidkannur kere	11.03.2013	Sri Udaya Shivakumar	88.69	14.10	Not Completed
4	Development of Doddakere	04.03.2012	Sri N Venkatakrishna Reddy	46.23	15.03	Completed
5	Construction of check dam near Vasanayanakere	16.05.2012	Sri N Venkatakrishna Reddy	28.96	15.08	Completed
6	Rejuvenation of Yallojikere	24.04.2011	Sri N Venkatakrishna Reddy	51.13	9.25	Completed
7	Development of Chintalahallikere	01.02.2013	Sri N Venkatakrishna Reddy	43.05	17.69	Completed
8	Development of Angala Doddakere	01.03.2013	Sri N Venkatakrishna Reddy	82.27	20.77	Not Completed
9	Development of Seepurakere	02.03.2013	Sri N Venkatakrishna Reddy	38.08	12.97	Not Completed
10	Development of Uttanuru Doddakere	11.03.2013	Sri N Venkatakrishna Reddy	82.36	20.75	Not Completed
11	Development of Kappalamadagu Oddukere, Karavireddikere	18.06.2013	Sri N Venkatakrishna Reddy	153.63	7.70	Not Completed
			689.48	142.24		