

## Report of the Comptroller and Auditor General of India (Economic Sector-Non-Public Sector Undertakings)

for the year ended 31 March 2015





**Government of Uttar Pradesh Report No. 6 of the year 2015** 

### Report of the Comptroller and Auditor General of India (Economic Sector-Non-Public Sector Undertakings)

for the year ended 31 March 2015

**Government of Uttar Pradesh Report No. 6 of the year 2015**  Table of contents

| Particulars  | Reference to  |          |  |  |  |  |  |  |
|--|---------------|----------|--|--|--|--|--|--|
|  | Paragraph (s) | Page (s) |  |  |  |  |  |  |
| Preface  |               | V        |  |  |  |  |  |  |
| Overview   |               | vii-xi   |  |  |  |  |  |  |
| Chapter 1  |               |          |  |  |  |  |  |  |
| Introduction   |               |          |  |  |  |  |  |  |
| About this Report  | 1.1           | 1        |  |  |  |  |  |  |
| Budget Profile   | 1.2           | 1        |  |  |  |  |  |  |
| Application of Resources of the State Government   | 1.3           | 2        |  |  |  |  |  |  |
| Persistent Savings   | 1.4           | 2        |  |  |  |  |  |  |
| Grants-in-aid from Government of India   | 1.5           | 3        |  |  |  |  |  |  |
| Planning and conduct of audit  | 1.6           | 3        |  |  |  |  |  |  |
| Lack of responsiveness of Government to Inspection Reports   | 1.7           | 3        |  |  |  |  |  |  |
| Government response to significant audit observations (paragraphs/reviews)   | 1.8           | 4        |  |  |  |  |  |  |
| Follow up on Audit Reports   | 1.9           | 4        |  |  |  |  |  |  |
| Recoveries at the instance of Audit  | 1.10          | 5        |  |  |  |  |  |  |
| Status of placement of Separate Audit Reports of Autonomous Bodies in the State Assembly   | 1.11          | 6        |  |  |  |  |  |  |
| Chapter 2<br>Performance Audit<br>Housing and Urban Planning Department  |               |          |  |  |  |  |  |  |
| Performance Audit of Lucknow Development Authority   | 2.1           | 7-27     |  |  |  |  |  |  |
| Infrastructure and Industrial Development Department   | 2.1           | 1 21     |  |  |  |  |  |  |
| Performance Audit of Development of Industrial Areas by<br>Infrastructure and Industrial Development Department                        | 2.2           | 28-50    |  |  |  |  |  |  |
| Department of Additional Source of Energy  |               |          |  |  |  |  |  |  |
| Long paragraph on Implementation of Off-Grid Renewable Energy Projects<br>by Uttar Pradesh New and Renewable Energy Development Agency | 2.3           | 51-60    |  |  |  |  |  |  |
| Department of Micro, Small and Medium Enterprises and Ex   | port Promotio | n        |  |  |  |  |  |  |
| Long paragraph on Implementation of New Coal Distribution Policy in the State  | 2.4           | 61-67    |  |  |  |  |  |  |
| Chapter 3  |               |          |  |  |  |  |  |  |
| Compliance Audit   |               |          |  |  |  |  |  |  |
| Housing and Urban Planning Department  |               |          |  |  |  |  |  |  |
| Undue favour to the builders   | 3.1           | 69       |  |  |  |  |  |  |
| Loss due to incorrect fixation of land rate  | 3.2           | 71       |  |  |  |  |  |  |
| Undue benefit to defaulter allottees   | 3.3           | 72       |  |  |  |  |  |  |
|  |               |          |  |  |  |  |  |  |
| Forest Department  |               |          |  |  |  |  |  |  |

|        | Appendices  |               |          |
|--------|---|---------------|----------|
| Number | Description   | Paragraph (s) | Page (s) |
| 1.1    | Statement showing details of outstanding Inspection Reports and paragraphs  | 1.7           | 77       |
| 1.2    | Statement showing details of outstanding Separate Audit Report to be presented in State Assembly                        | 1.11          | 78       |
| 2.1    | Organisational chart and Charter of Duties of Functionaries   | 2.1.2         | 79-80    |
| 2.2    | Statement showing Budget and Actual Income/Expenditure  | 2.1.6.2       | 81       |
| 2.3    | Statement of Land Acquisition proposals cancelled during the Audit Period   | 2.1.7.2       | 82       |
| 2.4    | Statement showing acquisition charges deducted by Special<br>Land Acquisition Officer in respect of GoUP proposals      | 2.1.7.3(i)    | 83       |
| 2.5    | Statement showing short recovery of Floor Area Ratio charges  | 2.1.8.3       | 84-85    |
| 2.6    | Statement showing non-recovery of City Development<br>Charges   | 2.1.8.3       | 86       |
| 2.7    | Statement showing non-levy of External Development<br>Charges   | 2.1.8.3       | 87       |
| 2.8(a) | Statement showing calculation of increased rates for 2009-10 & 2010-11 on the basis of CPWD cost index                  | 2.1.8.3       | 88       |
| 2.8(b) | Loss due to non-revision of rates   | 2.1.8.3       | 88       |
| 2.9    | Statement showing non-provision of houses for Economically<br>Weaker Section and Lower Income Group                     | 2.1.8.3       | 89       |
| 2.10   | Statement showing non-collection of labour cess on sanction of maps   | 2.1.8.4       | 90       |
| 2.11   | Statement showing details of Group Housing projects selected for audit  | 2.1.9.1       | 91       |
| 2.12   | Statements showing avoidable expenditure due to non-<br>compliance of the directives of Central Vigilance Commission    | 2.1.9.1       | 92       |
| 2.13   | Statement showing violation of codal provisions   | 2.1.9.1       | 93       |
| 2.14   | Statement showing progress in implementation of Hi-tech<br>Township Projects  | 2.1.10.1      | 94       |
| 2.15   | Statement showing progress in implementation of Integrated<br>Township Projects   | 2.1.10.2      | 95       |
| 2.16   | Statement showing non-recovery of administrative charges<br>from developers licensed under Integrated Township Projects | 2.1.10.2 (i)  | 96       |
| 2.17   | Statement showing allotment of more than one property to one person   | 2.1.11.1      | 97       |
| 2.18   | Statement showing allotment of properties on direct and first come first serve basis                                    | 2.1.11.2      | 98-99    |
| 2.19   | Statement showing violation of Building Construction &<br>Development Bye-laws  | 2.1.12.1      | 100-101  |
| 2.20   | Statement showing Nazul Land sanctioned for freehold  | 2.1.13        | 102      |
| 2.21   | Statement showing working of freehold charges   | 2.1.13        | 103      |
| 2.22   | Statement showing records/information not furnished to Audit  | 2.1.14        | 104      |
| 2.23   | Statement showing details of Sections of the Department and their functions   | 2.2.1         | 105      |
| 2.24   | Statement showing procedure of land acquisition   | 2.2.5.4       | 106      |
| 2.25   | Statement showing details of regulation framed in Authorities till date   | 2.2.5.5       | 107      |
|        |   |               |          |

| 2.26          | Organisational chart of UP State Industrial Development<br>Corporation Limited (UPSIDC)  | 2.2.6.1   | 108     |
|---------------|--|-----------|---------|
| 2.27          | Statement showing dropping of proposals of 11 land acquisition cases   | 2.2.6.5   | 109     |
| 2.28          | Statement showing details of blockage of fund  | 2.2.6.5   | 110     |
| 2.29          | Statement showing irregular expenditure on maintenance/ up-<br>gradation of schemes handed over to Local Bodies  | 2.2.6.6   | 111     |
| 2.30          | Statement showing details of unallotted land   | 2.2.6.7.5 | 112     |
| 2.31          | Statement showing details of land not being utilised due to units being sick/closed  | 2.2.6.7.5 | 113     |
| 2.32          | Organisational chart of Gorakhpur Industrial Development<br>Authority (GIDA)   | 2.2.7.1   | 114     |
| 2.33          | Organisational chart of Lucknow Industrial Development<br>Authority (LIDA)   | 2.2.8.1   | 115     |
| 2.34          | Organaisational chart of Uttar Pradesh New and Renewable<br>Energy Development Agency (UPNEDA)   | 2.3.2     | 116     |
| 2.35          | Statement showing funds received from Ministry of New and<br>Renewable Energy (MNRE) and GoUP and actual<br>expenditure incurred thereagainst            | 2.3.6     | 117-118 |
| 2.36          | Statement showing extra expenditure incurred on procurement<br>of Compact Fluorescent Light based Solar Street Lights                                    | 2.3.10.1  | 119     |
| 2.37          | Status of Solar Power Plants selected in audit sample  | 2.3.10.3  | 120     |
| 2.38          | Organisational chart for implementation of New Coal<br>Distribution Policy in the State  | 2.4.2     | 121     |
| 2.39          | Statement showing distribution of coal in excess of 4,200 MT per annum to ineligible Micro, Small and Medium Enterprises (MSMEs)                         | 2.4.8.1   | 122     |
| 2.40          | Statement showing distribution of coal in excess of the ceiling<br>prescribed by the Uttar Pradesh Small Scale Industries<br>Corporation Limited (UPSIC) | 2.4.8.2   | 123     |
| 2.41          | Statement showing distribution of coal in excess of capacity/annual requirement of MSMEs   | 2.4.8.3   | 124     |
| 2.42          | Statement showing verification of distributed coal <i>vis-a-vis</i> coal distributed by UPSIC during 2009-10 to 2014-15                                  | 2.4.9     | 125     |
| 3.1           | Statement showing loss to the Meerut Development Authority   | 3.2       | 126     |
| 3.2           | Statement showing undue benefit to the defaulter allottees   | 3.3       | 127-129 |
| 3.3(a)        | Statement showing short recovery of lease rent   | 3.4       | 130     |
| <b>3.3(b)</b> | Statement of loss of interest on short recovery of lease rent  | 3.4       | 131     |

**Preface** 

This Report for the year ended March 2015 has been prepared for submission to the Governor of Uttar Pradesh under Article 151 of the Constitution of India.

The Report contains significant results of the performance audit and compliance audit of the Departments of the Government of Uttar Pradesh under the Economic Sector.

The instances mentioned in this Report are those, which came to notice in the course of test audit for the period 2014-15 as well as those which came to notice in earlier years, but could not be reported in the previous Audit Reports; instances relating to period subsequent to 2014-15 have also been included, wherever necessary.

The Audit has been conducted in conformity with the Auditing Standards issued by the Comptroller and Auditor General of India.



Overview

This Report of the Comptroller and Auditor General of India on Economic Sector (Non-PSUs), Government of Uttar Pradesh for the year ended 31 March 2015 includes two Performance Audits, two long paragraphs and four paragraphs dealing with the results of performance audit as well as audit of the financial transactions of the Government Departments/Autonomous Bodies. A summary of the important audit findings is given below:

1. Performance Audit

Performance Audit is undertaken to ensure whether the Government departments/autonomous bodies have achieved the desired objectives at the minimum cost and given the intended benefits.

1.1 Performance Audit of Lucknow Development Authority

Lucknow Development Authority (Authority) was set up in September 1974 under Uttar Pradesh Urban Planning and Development Act, 1973. The Performance Audit of the Authority was carried out covering the period of five years up to 2014-15.

Audit findings pertaining to various sections of the Authority are discussed below:

#### Irregular expenditure from Infrastructure Development Fund

The Authority incurred an expenditure of  $\overline{\epsilon}$  4.29 crore from Infrastructure Development Fund on works not covered under infrastructure development.

#### (Paragraph 2.1.6.5)

#### Avoidable expenditure due to violation of codal provisions

The Authority suffered a loss of  $\gtrless$  30.88 crore due to initiating land acquisition proceedings for deposit works of State Government without ensuring availability of funds.

#### {*Paragraph 2.1.7.3(i)*}

#### Loss due to short/non-recovery of fee/charges

The Authority suffered a loss of ₹ 30.16 crore due to short/non-recovery of fees/charges such as Floor Area Ratio (FAR) fee, Purchasable FAR fee, City Development Charges, External Development Charges, Land Use Conversion Charges and Stacking & Supervision charges in accordance with Building Bye-laws and GoUP orders.

(Paragraph 2.1.8.3)

#### Non-levy of labour cess on sanction of maps

The Authority failed to put in place a mechanism to assess and collect labour cess on the estimated cost of construction of buildings/houses (wherever estimated cost exceeded ₹ 10 lakh) which led to non-collection of labour cess amounting to ₹ 35.52 crore.

(Paragraph 2.1.8.4)

#### Avoidable expenditure on execution of group housing project

The Authority awarded the work of construction of Group Housing scheme in contravention to the Central Vigilance Commission guidelines and incurred avoidable expenditure of ₹ 18.28 crore.

(Paragraph 2.1.9.1)

#### Under charge towards the cost of land

Application of incorrect rate of land in costing of flats resulted in loss of  $\mathbf{\overline{\xi}}$  28.59 crore to the Authority.

(Paragraph 2.1.9.1)

#### Undue favour to the developers

The Authority failed to levy land use conversion charges amounting to  $\overline{\mathbf{x}}$  7.25 crore and administrative charges amounting to  $\overline{\mathbf{x}}$  6.65 crore in acquisition of land.

#### *{Paragraphs 2.1.10.1 & 2.1.10.2 (i)}*

#### Allotment of residential properties in contravention to the GoUP Policy

The Authority, in contravention to GoUP policy (1992), allotted more than one property to 167 applicants. It also failed to cancel the allotment of properties and recover the equivalent value of properties from these allottees amounting to  $\gtrless$  24.41 crore.

#### (Paragraph 2.1.11.1)

#### Failure to take action against unauthorised constructions

The Authority failed to take any action against the 3,822 unauthorised constructions.

#### (Paragraph 2.1.12.2)

1.2 Performance Audit of Development of Industrial Areas by Infrastructure and Industrial Development Department

Infrastructure and Industrial Development Department (Department), functions as a government arm to formulate and implement industrial and infrastructure development policies of the Government of Uttar Pradesh. Performance Audit of Department, two Authorities (Gorakhpur Industrial Development Authority and Lucknow Industrial Development Authority) and U. P. State Industrial Development Corporation Limited (UPSIDC) was conducted during 27 July 2015 to 1 October 2015 covering the period from 2012-13 to 2014-15.

Audit findings pertaining to Department, UPSIDC and Authorities are discussed below:

#### Infrastructure and Industrial Development Department

#### No direction for time bound acquisition of land

The Department did not prescribe guidelines for time bound acquisition of land for industrial use in pursuance of the Infrastructure and Industrial Investment Policy 2012. This has resulted in delay in acquisition of land by the authorities.

(Paragraph 2.2.5.4)

#### Non-approval of regulations framed under Act-1976

The Department failed to approve the regulations prepared by the Authorities in pursuance of the Uttar Pradesh Industrial Area Development Act, 1976 (Act-1976) as of 31 March 2015.

(Paragraph 2.2.5.5)

#### Non-monitoring of the Authorities/UPSIDC

The Department failed to put in place a monitoring mechanism in pursuance of the Act-1976. It neither prescribed any periodical Reports/Returns/Accounts to be submitted by the Authorities nor ensured proper implementation of the Master plan/Development plan by the Authorities/ UPSIDC.

(Paragraph 2.2.5.6)

#### U. P. State Industrial Development Corporation Limited

#### Acquisition of land

UPSIDC failed to make proper assessment of feasibility of land acquisition, arrangement of funds and persuasions with the farmers leading to dropping of many land acquisition proposals resulting in loss on account of deduction of acquisition charges by SLAO amounting to  $\gtrless$  10.11 crore and blockage of funds of  $\gtrless$  38.24 crore.

(Paragraph 2.2.6.5)

#### Development of land

UPSIDC incurred expenditure of  $\gtrless$  27.93 crore during 2012-13 to 2014-15 on maintenance and up-gradation work in the industrial areas which was not permissible as per Operating Manual.

(Paragraph 2.2.6.6)

#### Allotment of land

UPSIDC failed to achieve its target of allotment of developed land. Moreover, 1,092.65 acre of developed land valuing  $\overline{\mathbf{x}}$  814.41 crore remained unallotted and 1,846.13 acre of allotted land valuing  $\overline{\mathbf{x}}$  1,098.16 crore remained unutilised due to allottee units being sick/closed as of 31 March 2015.

#### (Paragraphs 2.2.6.7 & 2.2.6.7.5)

#### **Gorakhpur Industrial Development Authority**

#### Planning

GIDA did not prepare the Plan Regulations for development of notified areas as per the Act-1976.

(Paragraph 2.2.7.4)

#### Acquisition, Development and Allotment of land

GIDA did not fix any target for acquisition of land, its development and allotment during last three years. Further, due to improper persuasion of land acquisition proceedings, an amount of ₹ 25.64 crore remained blocked with SLAO.

(Paragraphs 2.2.7.5 to 2.2.7.7)

#### Lucknow Industrial Development Authority

#### Planning

LIDA could not finalise its Master Plan for development of notified areas even after lapse of ten years of its constitution.

(Paragraph 2.2.8.4)

#### Acquisition and Development of land

• LIDA did not acquire any land during last three years and incurred loss in land acquisition besides blockage of funds.

• It did not develop any land and incurred infructuous expenditure on taking up the development works on disputed land.

#### (Paragraphs 2.2.8.5 & 2.2.8.6)

**1.3 Long Paragraph on Implementation of Off-Grid Renewable Energy Projects by Uttar Pradesh New and Renewable Energy Development Agency** 

Uttar Pradesh New and Renewable Energy Development Agency (UPNEDA) is working as a nodal agency for the State in the field of Renewable Energy (RE) Sector. The audit of UPNEDA was carried out covering various aspects relating to implementation of off-grid Renewable Energy projects.

Audit findings pertaining on implementations of various off-grid RE projects are discussed below:

• In contravention to canons of financial propriety, UPNEDA incurred extra expenditure of  $\gtrless$  12.92 crore in installation of Solar Street Lights and Solar Power Packs. It also did not develop any mechanism to maintain the installed solar equipments after expiry of AMC period.

#### (Paragraphs 2.3.10.1 & 2.3.10.2)

• Out of 460 test checked sanctioned Solar Power Plants (SPPs) only 399 SPPs (87 *per cent*) could be installed of which 182 plants (46 *per cent*) valuing ₹ 5.70 crore were non-functional due to non-completion of work by vendors, improper survey of scope of work by UPNEDA and faulty design of the projects by UPNEDA.

#### (Paragraph 2.3.10.3)

• UPNEDA did not monitor the status of disposal of complaints lodged through online complaint system.

#### (Paragraph 2.3.10.4)

• The training centre constructed at a cost of  $\gtrless$  1.76 crore at Mau was not being utilised for intended purposes since 1993.

#### (Paragraph 2.3.12)

**1.4** Long Paragraph on Implementation of New Coal Distribution Policy in the State

With a view to supply coal to Micro, Small and Medium Enterprises (MSMEs) in Uttar Pradesh as per provisions of New Coal Distribution Policy

(NCDP), the Department of Micro, Small and Medium Enterprises and Export Promotion (Department) nominated Uttar Pradesh Small Industries Corporation Limited (UPSIC) as procurement and distribution agency for coal and made Directorate of Industries (DI) responsible for evaluation and monitoring of distributed coal. Audit of these three agencies was carried out to ascertain the compliance of NCDP.

Audit findings on implementation of NCDP in the State by above three agencies are discussed below:-

• The process of the assessment of genuine requirement of coal of Micro, Small and Medium Enterprises (MSMEs), as envisaged in New Coal Distribution Policy (NCDP), was deficient as neither complete and reliable data of registered coal user MSMEs was available nor the functioning of the Committees was proper.

#### (Paragraph 2.4.6)

• Due to delay in execution of Fuel Supply Agreements and nonsubmission of coal lifting programme to coal companies, Uttar Pradesh Small Industries Corporation Limited (UPSIC) failed to lift 37.58 *per cent* of contracted quantity of coal under Fuel Supply Agreements

#### (Paragraph 2.4.7)

• In contravention to provisions of NCDP, UPSIC distributed coal to MSMEs in excess of prescribed norms and recovered inadmissible incidental charges of ₹ 13.35 crore from MSMEs.

#### (Paragraphs 2.4.8.1 & 2.4.8.4)

• The compliance of the prescribed process of verification and monitoring of distributed coal in the Department and Directorate of Industries to prevent misuse of coal as envisaged in NCDP was deficient.

#### (Paragraph 2.4.9)

#### 2. Compliance Audit

• The Ghaziabad Development Authority extended undue favour to the builders by not levying the purchasable FAR charges in accordance with the State Government's order resulting in loss of  $\mathfrak{F}$  6.29 crore.

#### (Paragraph 3.1)

• The Meerut Development Authority suffered a loss of  $\mathbf{E}$  1.10 crore on auction of commercial plots due to incorrect fixation of land rate.

#### (Paragraph 3.2)

• The Gorakhpur Development Authority extended undue benefit of ₹ 3.10 crore to defaulter allottees due to non-cancellation of allotments.

#### (Paragraph 3.3)

• The Forest Department suffered a loss of ₹ 5.83 crore due to charging of lease rent at old rates on provisional basis.

#### (Paragraph 3.4)

# CHAPTER 1 Introduction

(7 in crore)

| Chapter 1    |
|--------------|
|              |
| Introduction |
|              |
|              |

#### 1.1 About this Report

This Report of the Comptroller and Auditor General of India (C&AG) relates to matters arising from performance audit and compliance audit of the Government departments and Autonomous Bodies falling under the Economic Sector of the State.

Chapter 1 of this Report narrates the Budget Profile, the planning and conduct of audit and responsiveness of Government to Audit. Chapter 2 of this Report deals with the findings of two performance audits and two long paragraphs. Chapter 3 includes audit findings of compliance audit in various Departments and Autonomous Bodies.

#### **1.2 Budget Profile**

There are 18 Departments and 73 Autonomous Bodies in the Economic Sector of the State which are under audit jurisdiction of Accountant General (Economic and Revenue Sector Audit), Uttar Pradesh, Lucknow. The position of budget estimates of the State Government during 2010-11 to 2014-15 is given in **Table 1.1**.

|  | (< in crore)       |             |                    |             |                    |             |                    |                  |                    |             |  |
|--|--------------------|-------------|--------------------|-------------|--------------------|-------------|--------------------|------------------|--------------------|-------------|--|
|  | 2010-11            |             |                    |             | 1-12               | 2012        | 2-13               | 2013             | 3-14               | 2014-15     |  |
| Particulars                              | Budget<br>Estimate | Actual      | Budget<br>Estimate | Actual      | Budget<br>Estimate | Actual      | Budget<br>Estimate | Actual           | Budget<br>Estimate | Actual      |  |
| Revenue Expenditure                      |                    |             |                    |             |                    |             |                    |                  |                    |             |  |
| General<br>Services                      | 48,363.47          | 48,019.17   | 52,787.37          | 52,946.91   | 62,175.69          | 59,906.72   | 66,342.70          | 61,983.49        | 74,325.18          | 64,305.72   |  |
| Social<br>Services                       | 42,120.28          | 39,566.70   | 51,259.27          | 47,390.94   | 59,081.49          | 53,300.32   | 66,219.05          | 60,756.28        | 75,478.78          | 60,905.79   |  |
| Economic<br>Services                     | 16,147.57          | 15,725.03   | 20,290.65          | 18,292.00   | 23,639.78          | 21,337.36   | 25,552.71          | 25,710.71        | 36,582.54          | 34,885.24   |  |
| Grant- in-<br>Aid and<br>contributions   | 4,434.89           | 4364.71     | 5,308.25           | 5,255.10    | 6,244.67           | 6,179.24    | 9,777.74           | 9,696.38         | 11,038.38          | 10,930.57   |  |
| Total (1)                                | 1,11,066.21        | 1,07,675.60 | 1,29,645.54        | 1,23,884.95 | 1,51,141.63        | 1,40,723.64 | 1,67,892.20        | 1,58,146.86      | 1,97,424.88        | 1,71,027.32 |  |
| Capital Expe                             | enditure           |             |                    |             |                    |             |                    |                  |                    |             |  |
| Capital<br>outlay                        | 22,942.96          | 20,272.80   | 25,959.73          | 21,573.96   | 26,978.26          | 23,834.29   | 32,767.40          | 32,862.60        | 55,986.16          | 53,297.27   |  |
| Loan and<br>advances<br>disbursed        | 1,025.26           | 968.22      | 1,240.15           | 975.57      | 1,324.78           | 1,003.24    | 1,953.73           | 1,473.34         | 1,909.67           | 1,872.64    |  |
| Repayment<br>of Public<br>Debt           | 18,164.95          | 7,383.08    | 18,356.25          | 8,287.61    | 18,843.96          | 8,909.04    | 18,587.86          | 8,166.74         | 19,383.88          | 9,411.21    |  |
| Contingency fund                         | 0.00               | 39.90       | 87.65              | 309.64      | 0.00               | 262.45      | 0.00               | 86.55            | 0.00               | 203.15      |  |
| Public<br>Accounts<br>Disburse-<br>ments | 2,33,621.79        | 1,17,472.99 | 2,41,622.91        | 1,30,970.76 | 2,64,609.27        | 1,29,471.51 | 2,84,702.18        | 4,49,188.03      | 3,29,518.75        | 4,77,981.08 |  |
| Closing Cash<br>Balances                 |                    | 10,304.99   |                    | 13,446.70   |                    | 15,172.42   |                    | 4,020.63         |                    | (356.12)    |  |
| Total (2)                                | 2,75,754.96        | 1,56,441.98 | 2,87,266.69        | 1,75,564.24 | 3,11,756.27        | 1,78,652.95 | 3,38,011.17        | 4,95,797.89      | 4,06,798.46        | 5,42,409.23 |  |
| <b>Grand Total</b>                       | 3,86,821.17        | 2,64,117.59 | 4,16,912.23        | 2,99,449.19 | 4,62,897.90        | 3,19,376.59 | 5,05,903.37        | 6,53,944.75      | 6,04,223.34        | .,,         |  |
|  |                    |             | (C 4               |             | Statomoute and     | 1 5         | 11                 | - Cili - Cinto D | f                  |             |  |

#### Table 1.1: Budget and expenditure of the State Government during 2010-15

(Source: Annual Financial Statements and Explanatory Memorandum of the State Budget of respective years)

#### 1.3 Application of Resources of the State Government

As against the total outlay of the budget of  $\vec{\mathbf{x}}$  2,55,320.71 crore, total expenditure<sup>1</sup> was  $\vec{\mathbf{x}}$  2,26,197.23 crore. The total expenditure of the State increased from  $\vec{\mathbf{x}}$  1,92,482.80 crore (2013-14) to  $\vec{\mathbf{x}}$  2,26,197.23 crore (17.52 *per cent*) in 2014-15, the revenue expenditure also increased from  $\vec{\mathbf{x}}$  1,58,146.86 crore (2013-14) to  $\vec{\mathbf{x}}$  1,71,027.32 crore in 2014-15 (8.14 *per cent*). Non-Plan revenue expenditure increased from  $\vec{\mathbf{x}}$  86,636.08 crore (2010-11) to  $\vec{\mathbf{x}}$  1,37,764.88 crore (59.01 *per cent*) in 2014-15 and capital expenditure increased from  $\vec{\mathbf{x}}$  20,272.80 crore (2010-11) to  $\vec{\mathbf{x}}$  53,297.27 crore (162.90 *per cent*) in 2014-15 during the period 2010-15.

The revenue expenditure ranged between 24 and 46 *per cent* of the total expenditure and capital expenditure<sup>2</sup> ranged between 54 and 76 *per cent* during the year 2010-15. During this period, total expenditure increased at an annual average rate of 14 *per cent*, whereas revenue receipts grew at an annual average growth rate of 15 *per cent* during 2010-15.

**1.4 Persistent Savings** 

In 18 cases, there were persistent savings of more than ₹ one crore in each case during last five years as per the details given in **Table 1.2** 

| (₹ in crore) |   |                   |          |          |          |         |  |  |
|--------------|---|-------------------|----------|----------|----------|---------|--|--|
| SI.          | Cuert number and news   | Amount of Savings |          |          |          |         |  |  |
| No.          | Grant number and name   | 2010-11           | 2011-12  | 2012-13  | 2013-14  | 2014-15 |  |  |
| Rev          | enue Voted  |                   |          |          |          |         |  |  |
| 1            | <b>11 :</b> Agriculture and Other Allied Departments (Agriculture)            | 217.67            | 766.37   | 644.92   | 596.10   | 425.39  |  |  |
| 2            | <b>15:</b> Agriculture and Other Allied Departments (Animal Husbandry)        | 20.15             |          | 23.06    | 662.21   | 54.12   |  |  |
|              | 32: Medical Department (Allopathy)  | 203.62            | 145.70   | 403.79   | 471.33   | 672.14  |  |  |
| 4            | 37: Urban Development Department  | 711.79            | 625.51   | 238.51   | 654.69   | 2762.12 |  |  |
| 5            | 42: Judicial Department   | 230.59            | 172.36   | 178.52   | 223.31   | 330.65  |  |  |
| 6            | 48: Minorities Welfare Department   | 272.00            | 13.69    | 104.26   | 201.19   | 815.40  |  |  |
| 7            | 54: Public Works Department (Establishment)                                   | 396.56            | 238.54   | 681.45   | 1041.27  | 1265.68 |  |  |
| 8            | <b>61</b> : Finance Department (Debt Services and Other Expenditure)          | 77.26             | 59.73    | 65.45    | 87.57    | 109.64  |  |  |
| 9            | 73: Education Department (Higher Education)                                   | 571.89            | 745.76   | 816.09   | 348.28   | 422.39  |  |  |
| 10           | 83: Social Welfare Department (Special<br>Component Plan for Schedule Castes) | 110.33            | 792.46   | 1762.10  | 1315.74  | 2509.94 |  |  |
|              | Total   | 2,811.86          | 3,594.33 | 4,918.15 | 5,601.69 | 9367.47 |  |  |
|              | ital Voted  |                   |          |          |          |         |  |  |
| 1            | 11: Agriculture and Other Allied Departments (Agriculture)                    | 50.30             | 100.86   | 177.73   | 470.53   | 286.17  |  |  |
| 2            | 21: Food and Civil Supplies Department  | 3963.00           | 1811.78  | 1039.49  | 4646.82  | 2192.04 |  |  |
| 3            | 32: Medical Department (Allopathy)  | 39.30             | 147.14   | 230.68   | 283.83   | 93.86   |  |  |
| 4            | 37: Urban Development Department  | 687.12            | 261.77   | 737.99   | 369.91   | 21.86   |  |  |
| 5            | 42: Judicial Department   | 96.09             | 78.43    | 21.23    | 336.17   | 153.89  |  |  |
| 6            | 48: Minorities Welfare Department   | 165.56            | 373.36   | 164.73   | 148.22   | 640.44  |  |  |
|              | 73: Education Department (Higher Education)                                   | 27.27             | 19.28    | 123.76   | 185.35   | 69.77   |  |  |
|              | 83: Social Welfare Department (Special<br>Component Plan for Schedule Castes) | 103.62            | 415.46   |          | 524.04   | 1634.76 |  |  |
|              | Total   | 5,132.26          | 3,208.07 | 3,084.45 | 6,964.87 | 5092.79 |  |  |

| Table 1.2: List of grants with pers | sistent savings during 2010-15 |
|-------------------------------------|--------------------------------|
|-------------------------------------|--------------------------------|

(Source: Appropriation Accounts of respective years).

<sup>&</sup>lt;sup>1</sup> Total expenditure includes revenue expenditure, capital outlay and loan and advances disbursed.

Excluding closing cash balances.

#### 1.5 Grants-in-aid from Government of India(GoI)

The Grants-in-aid received from the GoI during the years 2010-11 to 2014-15 are given in **Table 1.3** 

|           |  |  |  | (₹ in crore)  |
|-----------|--|--|--|---|
| 2010-11   | 2011-12  | 2012-13  | 2013-14  | 2014-15   |
| 3,092.99  | 4,396.73   | 4,341.00   | 7,933.79   | 6808.88   |
| 6,772.07  | 6,813.28   | 5,518.39   | 6,595.22   | 6576.02   |
| 5,568.59  | 6,549.89   | 7,478.40   | 225.90   | 17.37   |
| 0.00      | 0.00   | 0.00   | 7,650.26   | 19289.20  |
| 15,433.65 | 17,759.90  | 17,337.79  | 22,405.17  | 32691.47  |
| (-10)     | 15   | (-2)   | 29.23  | 45.91   |
| 14        | 14   | 12   | 13.32  | 16.90   |
|           | 3,092.99<br>6,772.07<br>5,568.59<br>0.00<br>15,433.65<br>(-10) | 3,092.99         4,396.73           6,772.07         6,813.28           5,568.59         6,549.89           0.00         0.00           15,433.65         17,759.90           (-10)         15 | Image: Note of the system         Im | 2010-11         2011-12         2012-13         2013-14           3,092.99         4,396.73         4,341.00         7,933.79           6,772.07         6,813.28         5,518.39         6,595.22           5,568.59         6,549.89         7,478.40         225.90           0.00         0.00         0.00         7,650.26           15,433.65         17,759.90         17,337.79         22,405.17           (-10)         15         (-2)         29.23 |

(Source: Annual Financial Statements and Explanatory Memorandum of the State Budget of respective years)

#### 1.6 Planning and conduct of audit

The Audit process starts with the risk assessment of various departments, autonomous bodies and schemes/projects, etc, criticality/complexity of activities, level of delegated financial powers, internal controls and concerns of stakeholders and previous audit findings. Based on this risk assessment, the frequency and extent of audit are decided and an Annual Audit Plan is formulated.

After completion of audit, Inspection Report containing audit findings is issued to the head of the office with the request to furnish replies within one month. Whenever replies are received, audit findings are either settled/or further action for compliance is advised. The important audit observations pointed out in these Inspection Reports are processed for inclusion in the Audit Reports of the Comptroller and Auditor General of India, which are submitted to the Governor of Uttar Pradesh under Article 151 of the Constitution of India.

During 2014-15, Compliance audit of 111 units out of 359 planned units pertaining to 18 Departments and 73 Autonomous Bodies was conducted by the office of the Accountant General (E & RSA), two Performance Audits and audit for two long paragraphs was also conducted.

#### **1.7** Lack of responsiveness of Government to Inspection Reports

The Accountant General (Economic and Revenue Sector Audit) conducts periodical inspection of Government Departments/Autonomous Bodies by test check of transactions and verifies the maintenance of important accounting and other records as per the prescribed rules and procedures. These inspections are followed by issue of Inspection Reports (IRs). When important irregularities, etc. detected during audit inspection are not settled on the spot, these IRs are issued to the heads of offices inspected, with a copy to the next higher authorities. The heads of offices and next higher authorities are required to report their compliance to the AG (E&RSA) within four weeks of receipts of IRs.

During 2014-15, eight meetings of the audit committee were held in which 49 paragraphs were settled.

A detailed review of the IRs issued up to March  $2015^3$  pertaining to 18 Departments and 73 autonomous bodies showed that 4,276 paragraphs having financial implications of about ₹ 53,468.58 crore relating to 1,195 IRs remained outstanding at the end of 31 March 2015. Of these, oldest items pertains to 495 IRs issued during 2007-08 to 2009-10 and 1,620 paragraphs having financial implication of ₹ 31,263.85 crore had not been settled for more than five years. The details of these outstanding 1,195 IRs and 4,276 paragraphs are given in **Appendix 1.1**.

The departmental officers failed to take action on observations contained in IRs within the prescribed time framed resulting in erosion of accountability.

It is recommended that the Government may look into the matter to ensure prompt and proper response to audit observations.

# 1.8 Government response to significant audit observations (paragraphs/reviews)

In the last few years, Audit has reported on several significant deficiencies in implementation of various programmes/activities as well as on the quality of internal controls in selected departments, which have negative impact on the success of programmes and functioning of departments. The focus was on auditing the specific programmes/schemes and to offer suitable recommendations to the executive for taking corrective action and improving service delivery to the citizens.

As per provision contained in Comptroller and Auditor General of India's Regulations on Audit and Accounts, 2007, the departments are required to send their responses to draft performance Audit reports/paragraphs proposed for inclusion in the Comptroller and Auditor General of India's Audit Reports within one month. It was brought to their personal attention that in view of likely inclusion of such paragraph in the Reports of the Comptroller and Auditor General of India, to be placed before the Uttar Pradesh Legislature, it would be desirable to include their comments in the matter. They were also advised to have meeting with the Accountant General (E&RSA) to discuss the reports of Performance Audits and Audit paragraphs. These reports and paragraphs proposed for inclusion in the Report were also forwarded to the Principal Secretaries/Secretaries concerned for seeking their replies. For the present Audit Report, report on two Performance Audits and six paragraphs (including two long paragraphs) were forwarded to the concerned Administrative Secretaries but Government reply has been received in four cases only.

#### **1.9** Follow up on Audit Reports

According to the Rules of procedure for the internal working on the Committee on Public Accounts, the Administrative Departments were to initiate, *suo- motto* action on all Audit paragraph and Reviews featuring in the Comptroller and Auditor General's Audit Reports (ARs) regardless of whether these are taken up for examination by the Public Accounts Committee or not.

<sup>&</sup>lt;sup>3</sup> Including 1,134 IRs and 4,050 paragraphs involving financial implication of ₹ 51167.33 crore, issued upto 30 September 2014 and outstanding as on 31 March 2015.

They were also to furnish detailed notes, duly vetted by audit indicating the remedial action taken or proposed to be taken by them within three months of the presentation of the ARs to the State Legislature.

The position regarding receipt of Action Taken Notes (ATNs) on the paragraphs included in the ARs up to the period ended 31 March 2015 as on 30 September 2015 is given in **Table 1.4** 

| Table 1.4: Position regarding receipt of ATNs on the paragraphs |
|---|
| included in the ARs   |

| Audit<br>Reports                       | Years   | Departments  | ATNs pending as of<br>31 August 2015 | Date of<br>Presentation | Due Date for<br>receipt of<br>ATNs |
|--|---------|--|--------------------------------------|-------------------------|------------------------------------|
| Economic<br>Sector<br>(Non-<br>PSUs)   | 2012-13 | Housing and Urban Planning<br>Department   | Partial                              | 1 July 2014             | 31 October<br>2014                 |
|  |         | Housing and Urban Planning<br>Department   | Not yet received                     |                         |                                    |
| (Non-<br>PSUs 2013-14 Me<br>Ind<br>Pro |         | Department of Micro,<br>Medium and Small scale<br>Industries and Export<br>Promotion | Not yet received                     | 17 August<br>2015       | 18 October<br>2015                 |
|  |         | Forest Department  | Not yet received                     |                         |                                    |
|  |         | Department of Energy   | Not yet received                     |                         |                                    |

(Source: Audit Report 2012-13 and 2013-14, Economic Sector-Non PSUs)

1.10 Recoveries at the instance of Audit

During the course of propriety audit, recoveries of ₹ 20.92 crore pointed out in 62 cases on the various Departments/Autonomous Bodies were accepted. Out of which, recoveries of ₹ 8.65 crore in 23 cases were affected during 2014-15 as per the details given in table 1.5.

# Table-1.5: Recoveries pointed out by audit and accepted/recovered by the Departments

|   |                |                    |   |                    | (₹ in crore)                          |  |
|---|----------------|--------------------|---|--------------------|---------------------------------------|--|
| Department                                | Particulars of |                    | Recoveries pointed out<br>in Audit and accepted by<br>the Departments during<br>2014-15 |                    | Recoveries effected<br>during 2014-15 |  |
|   | recoveries     | Number of<br>cases | Amount<br>Involved  | Number<br>of cases | Amount<br>Involved                    |  |
| Housing and Urban<br>Planning Department  | Miscellaneous  | 5                  | 8.36  |                    |                                       |  |
| Forest Department                         | Miscellaneous  | 31                 | 8.75  | 23                 | 8.65                                  |  |
| Directorate of Industries                 | Miscellaneous  | 24                 | 2.13  |                    |                                       |  |
| Department of New and<br>Renewable Energy | Miscellaneous  | 2                  | 1.68  |                    |                                       |  |
| Tot                                       |                | 62                 | 20.92   | 23                 | 8.65                                  |  |

(Source: As per progress register)

1.11 Status of placement of Separate Audit Reports of Autonomous Bodies in the State Assembly

Several Autonomous Bodies have been set up by the State Government. A large number of these bodies are audited by the Comptroller and Auditor General of India for verification of their transaction, operation activities and accounts, regularity compliance audit, review of internal management, financial control and review of systems and procedures, etc. The audit of accounts of two Autonomous Bodies in the State has been entrusted to the Comptroller and Auditor General of India. The status of entrustment of audit, rendering of accounts to audit, issuance of separate audit report and its placement in the Legislature is indicated in **Appendix 1.2**.

Separate Audit Reports (SARs) of one Autonomous Body (*Khadi Evam Gramodyge* Board) issued by Audit for the year 2011-12 and 2012-13 and another Autonomous Body(Uttar Pradesh Electricity Regulatory Commission) issued by Audit for the years 2003-04 to 2013-14, are yet to be placed before the Legislature (**Appendix 1.2**). These need to be tabled before the State Legislature at the earliest. For the year 2013-14(*Khadi Evam Gramodyge* Board) and 2014-15(Uttar Pradesh Electricity Regulatory Commission), SARs have not been issued due to delay in receipts of accounts of the same.

# **CHAPTER 2**

Chapter 2

Housing and Urban Planning Department

#### 2.1 Performance Audit of Lucknow Development Authority

#### Executive Summary

Lucknow Development Authority (Authority) was set up in September 1974 under Uttar Pradesh Urban Planning and Development Act, 1973. The Performance Audit of the Authority was carried out covering the period of five years up to 2014-15.

Audit findings pertaining to various sections of the Authority are discussed below:

#### **Finance Section**

#### Irregular expenditure from Infrastructure Development Fund

The Authority incurred an expenditure of ₹ 4.29 crore from Infrastructure Development Fund on works not covered under infrastructure development.

(Paragraph 2.1.6.5)

#### **Property Section**

#### Avoidable expenditure due to violation of codal provisions

The Authority suffered a loss of  $\gtrless$  30.88 crore due to initiating land acquisition proceedings for deposit works of State Government without ensuring availability of funds.

{*Paragraph 2.1.7.3(i)*}

#### **Planning Section**

#### Loss due to short/non-recovery of fee/charges

The Authority suffered a loss of ₹ 30.16 crore due to short/non-recovery of fees/charges such as Floor Area Ratio (FAR) fee, Purchasable FAR fee, City Development Charges, External Development Charges, Land Use Conversion Charges and Stacking & Supervision charges in accordance with Building Bye-laws and GoUP orders.

(Paragraph 2.1.8.3)

#### Non-levy of labour cess on sanction of maps

The Authority failed to put in place a mechanism to assess and collect labour cess on the estimated cost of construction of buildings/houses (wherever estimated cost exceeded ₹ 10 lakh) which led to non-collection of labour cess amounting to ₹ 35.52 crore.

(Paragraph 2.1.8.4)

#### **Engineering Section**

#### Avoidable expenditure on execution of Group Housing Project

The Authority awarded the work of construction of Group Housing scheme in contravention to the Central Vigilance Commission guidelines and incurred avoidable expenditure of ₹ 18.28 crore.

(Paragraph 2.1.9.1)

#### Under charge towards the cost of land

Application of incorrect rate of land in costing of flats resulted in loss of ₹ 28.59 crore to the Authority.

(*Paragraph 2.1.9.1*)

#### Hi-tech and Integrated Township Section

#### Undue favour to the developers

The Authority failed to levy land use conversion charges amounting to  $\mathbf{\xi}$  7.25 crore and administrative charges amounting to  $\mathbf{\xi}$  6.65 crore in acquisition of land.

*{Paragraph 2.1.10.1 & 2.1.10.2 (i)}* 

#### **Sale Section**

#### Allotment of residential properties in contravention to the GoUP Policy

The Authority, in contravention to GoUP policy (1992), allotted more than one property to 167 applicants. It also failed to cancel the allotments of properties and recover the equivalent value of properties from these allottees amounting to  $\gtrless$  24.41 crore.

(Paragraph 2.1.11.1)

#### **Enforcement Section**

#### Failure to take action against unauthorised constructions

The Authority failed to take any action against the 3,822 unauthorised constructions.

(*Paragraph 2.1.12.2*)

#### **2.1.1 Introduction**

The Government of Uttar Pradesh (GoUP) set up (September 1974) Lucknow Development Authority (Authority) under Uttar Pradesh Urban Planning and Development Act, 1973 (Act) with prime objectives to:

- promote and secure development of Lucknow area;
- carry out building, engineering, mining and other operations;
- execute works in connection with supply of water & electricity;
- dispose off sewage and to provide and maintain other services and amenities; and

• acquire, own, manage and dispose-off land and other properties for such development.

#### **2.1.2 Organisational Structure**

As per section-4 of the Uttar Pradesh Urban Planning and Development Act, 1973 the Authority is a body corporate, having perpetual succession and a common seal with power to acquire, hold and dispose off properties. The day to day activities of the Authority is managed by a Vice Chairman who is assisted by a Secretary, an additional Secretary, a Finance Controller, a Chief Town Planner and a Chief Engineer. The organisational chart and charter of duties of officers of the Authority is detailed in **Appendix-2.1**. The Authority performs its functions through eight sections *viz*. finance, property, planning,

engineering, hi-tech/integrated township, sale, enforcement, and *nazul* as detailed in table 2.1.1 below:

| 0                                     |   |                                     |  |  |
|---------------------------------------|---|-------------------------------------|--|--|
| Section                               | Work assigned   | Headed by                           |  |  |
| Finance                               | Management of all the financial matters of the Authority.                           | Secretary/Additional<br>Secretary   |  |  |
| Property                              | Land acquisition and all work related to <i>gram Samaj, nazul</i> and ceiling land. | Secretary                           |  |  |
| Planning                              | Planning as per the Master Plan/the Bye-laws and approval of maps.                  | Chief Town Planner                  |  |  |
| Engineering                           | Development works of schemes.   | Chief Engineer                      |  |  |
| Hi-tech and<br>Integrated<br>township | Facilitation of hi-tech/integrated township schemes of the Government.              | Secretary                           |  |  |
| Sale                                  | Sale of properties developed in the schemes.  | Joint/Dy. Secretaries               |  |  |
| Enforcement                           | Action under the Act on un-authorised constructions and encroachments.              | Secretary/Additional<br>Secretary   |  |  |
| Nazul                                 | Management/administration of nazul land   | Joint Secretary/ Nayab<br>Tehsildar |  |  |

 Table 2.1.1: Statement showing details of various sections with assigned works and sectional heads

#### **Constitution of Board of Authority**

According to the Act, the Board of Authority (Board) consists of a Chairman, a Vice Chairman, six *ex-officio* members (Secretary, Housing and Urban Planning Department, Secretary, Finance Department, Chief Town and Country Planner, Managing Director, U.P. Jal Nigam, *Mukhya Nagar Adhikari* and District Magistrate of Lucknow), four members from Lucknow Nagar Nigam, and other members not exceeding three as may be nominated by the State Government.

2.1.3 Audit Objectives

The objectives of the Performance Audit were to ascertain, whether:

- process of acquisition of land was completed in time after assessing the suitability of land.
- adequate planning for development of land was made, the schemes conformed to the Master Plan and maps/layout sanctioned in compliance with Building Bye-laws and other applicable rules and the allotment of land was transparent.
- works were awarded and executed in accordance with the stipulated codal provisions and instructions.

2.1.4 Audit criteria

The criteria of audit were drawn from the following sources:

- The Uttar Pradesh Urban Planning and Development Act, 1973;
- Land Acquisition Act, 1894 and Karar Niyamawali, 2012;

• Uttar Pradesh Development Authorities, Finance and Accounts Manual, 2004 (Manual);

• State Housing Policy, 1995 and Hi-tech and Integrated Township Policies;

• Building Bye-laws (Bye-laws) 2000 & 2008 as amended in 2011, Government orders issued by Housing & Urban Planning Department, GoUP and Master Plan 2021;

• Uttar Pradesh Public Works Department (UPPWD) Schedule of Rates (SOR) and Central Public Works Department (CPWD) Delhi Schedule of Rates (DSR);

• Board's agenda and minutes, administrative and annual reports, physical and financial progress reports of the Authority.

#### 2.1.5 Scope and Methodology of audit

The working of the Authority was last reviewed and featured in Audit Report (Civil), GoUP for the year ended 31 March 2007 which has been discussed by the Public Accounts Committee (PAC) in January 2009, November 2009 and April 2011. The present Performance Audit covers the period from 2009-10 to 2014-15. During the audit period 18 cases of land acquisition (433.31 hectare) were finalised out of which nine cases (56.741 hectare) were examined by audit. The Authority had undertaken 15 Group Housing schemes, nine deposit works of GoUP<sup>1</sup>, 33 works out of Infrastructure Fund (more than ₹ one crore) and 122 cases of development works from its own budget (more than ₹ one crore) during 2009-15. Out of this, four cases of Group Housing, three cases of deposit works, eight works of Infrastructure Fund and 30 cases of development works were selected for audit on the basis of stratified random sampling. Besides, 50 out of total 253 cases of maps sanctioned for properties involving area more than 2,000 sqm in each case, were selected for examination along with 19 out of 39 cases of bulk sale of properties during 2009-10 to 2014-15.

We explained the audit objectives to the Management during Entry Conference (14 October 2014) with Vice Chairman and Deputy Secretary, GoUP. The audit was carried out between 5 August 2014 and 11 June 2015 during which performance of the Authority was evaluated.

The Authority furnished its reply in July 2015. Considering the reply of the Authority the performance audit report was issued (August 2015) to the Authority and to the Government. The reply of the Government is still awaited (October 2015). The Exit Conference was held on 20 August 2015 in which the Management accepted the audit observations and recommendations.

Audit Findings

The audit findings pertaining to various sections are discussed in succeeding paragraphs:

2.1.6. Finance Section

Finance Section deals with management of all the financial matters. It prepares budget estimates, supplementary budgets, revised budgets etc. and maintains

<sup>&</sup>lt;sup>1</sup> Excluding seven works which were got executed through Uttar Pradesh Rajkiya Nirman Nigam Limited (UPRNN) and already covered in "Performance Audit of Construction of Memorial" and printed in CAG's Audit Report, (Non-PSUs), GoUP, 2012-13.

books of accounts and other accounting records. It prepares Income and Expenditure Account, Balance Sheet etc.

#### 2.1.6.1 Financial Status

The status of income and expenditure of the Authority during 2010-11 to 2014-15 is detailed in table-2.1.2 as given below:

|     |   |         |         |         |         | (₹ in crore) |
|-----|---|---------|---------|---------|---------|--------------|
| SI. | Particulars   | 2010-11 | 2011-12 | 2012-13 | 2013-14 | 2014-15      |
| 1   | 2   | 3       | 4       | 5       | 6       | 7            |
|     | Income  |         |         |         |         |              |
| 1   | Allotment/auction sale of plots/houses/ bulk sale                 | 575.77  | 852.74  | 400.25  | 282.73  | 154.66       |
| 2   | Rent (including lease rent)                                       | 2.70    | 10.11   | 3.87    | 3.74    | 11.05        |
| 3   | Interest from bank  | 26.32   | 53.17   | 76.01   | 96.76   | 105.68       |
| 4   | Other income  | 25.86   | 96.20   | 83.94   | 88.52   | 120.42       |
| 5   | Increase in stock in trade  | (13.78) | 473.37  | 48.19   | 655.81  | 304.34       |
| 6   | Excess of prior year income over prior year expenses              | 00      | -0.29   | 29.94   | 163.80  | 124.67       |
| 7   | Total   | 616.87  | 1485.30 | 642.2   | 1291.36 | 820.82       |
|     | Expenditure   |         |         |         |         |              |
| 8   | Development expenses (Net<br>of prior year adjustment, if<br>any) | 89.23   | 301.62  | 82.54   | 300.82  | 351.85       |
| 9   | Construction expenses   | 387.44  | 1062.44 | 371.71  | 507.43  | 45.54        |
| 10  | Land acquisition expenses   | 66.94   | 40.32   | 58.67   | 218.73  | 189.39       |
| 11  | Establishment and other expenses                                  | 83.77   | 92.59   | 112.89  | 116.37  | 129.83       |
| 12  | Total   | 627.38  | 1496.97 | 625.81  | 1143.35 | 716.61       |
| 13  | Excess of income<br>over expenditure<br>(7-12)                    | (10.51) | (11.67) | 16.39   | 148.01  | 104.21       |

| Table 2.1.2: Statement showing income and e | expenditure of the Authority |
|---|------------------------------|
|---|------------------------------|

(Source: Income and Expenditure Accounts of the Authority)

The above table shows that the total expenditure of the Authority increased at an annual average rate of 31.45 *per cent*, whereas total income grew at an annual average rate of 37.17 *per cent* during 2010-15. During last five years, the Authority sustained losses amounting to ₹10.51 crore in 2010-11 and ₹ 11.67 crore in 2011-12 while it earned profit ranging between ₹ 16.39 crore and ₹ 148.01 crore during the remaining years under review.

Audit findings on functioning of the Finance Section are discussed below:

#### 2.1.6.2 Lack of budgetary control

As per para 2.1 and 2.2 of the Uttar Pradesh Development Authorities, Finance and Accounts Manual 2004 (Manual), preparation of budget estimates should be an annual exercise based on annual work plan which would be approved by the Board of Authority by the end of the previous year. We noticed that there was a negative variation of 38 *per cent* to 63 *per cent* in budgeted income to actual income and 50 *per cent* to 66 *per cent* in budgeted expenditure to actual expenditure during 2011-12 to 2014-15 as detailed in

Authority failed to achieve budgeted income and incurred excess expenditure which negated the very purpose of the budgetary control **Appendix-2.2**. This negated the very purpose of the budgetary control exercise in the Authority.

The Authority stated (July 2015) that the variation in budgeted income and expenditure occurred on account of delay in acquisition/completion of certain projects due to agitation by land owners.

#### 2.1.6.3 Failure to get Accounts Audited

As per provisions contained in section 22 (2) of the Act, the accounts of the Authority were subject to audit annually by the Examiner, Local Fund Accounts (ELFA), provided that in place of or in addition to the ELFA, the GoUP may entrust the audit to the Accountant General, Uttar Pradesh or to any other Auditor. We noticed that the Authority prepared the account for the years 2009-10 to 2014-15, but neither submitted the accounts of the Authority for the year 2009-10 to 2014-15 remained unaudited till date.

The Authority stated (July 2015) that audit of all *challans* of income and expenditure, vouchers and work files is carried out by ELFA. The reply is not acceptable as audit of annual statements of accounts of the Authority by ELFA has not been carried out so far.

#### 2.1.6.4 Non reconciliation of balances

As per provisions contained in part IV of section 27 of the Manual, the Authority should prepare a reconciliation between the balance as per bank statement and balances in bank accounts as per cash book on monthly basis and corrective steps should be taken in case of any difference noticed between them. We noticed that as on 31 March 2015, despite reconciling balances of 41 bank accounts by engaging Chartered Accountants, differences of balances as per bank statements (₹ 461.68 crore) and bank accounts as per cash book (₹ 614.55 crore) amounting to ₹ 152.87 crore was persisting from previous years. In absence of proper reconciliation, possibility of fraud, misappropriation of funds could not be ruled out.

The Authority stated (July 2015) that the differences pertain to previous years and efforts are being made to reconcile the bank accounts.

# 2.1.6.5 Irregular expenditure from infrastructure development fund (IDF)

As per GoUP order (January 1998), 90 *per cent* of the income of the Authority pertaining to development charges, land use conversion charges, freehold charges, registration fees etc and 50 *per cent* of compounding charges etc was to be kept in a fund with a view to contribute towards infrastructure development of the city. We noticed that Authority incurred an expenditure of  $\overline{\xi}$  4.29 crore on works not covered under infrastructure development as depicted in table-2.1.3 given below:

Authority neither submitted the accounts to ELFA nor to the Accountant General for audit for the years 2009-10 to 2014-15

An expenditure of ₹ 4.29 crore was incurred out of infrastructure development fund on works not covered under infrastructure development

| works out of ID1 |   |                       |
|------------------|---|-----------------------|
|                  | Items of Expenditure                                      | Amount<br>(₹ in lakh) |
| 1                | Construction and renovation work in CBCID building        | 62.87                 |
| 2                | Replacement of the lifts at Vikas Deep Commercial Complex | 38.00                 |
| 3                | Construction and renovation work Authority building       | 328.10                |
| Total            |   | 428.97                |

## Table 2.1.3: Statement showing inadmissible expenditure incurred on works out of IDF

(Source: Progress report of Infrastructure fund)

Authority stated (July 2015) that the expenditure was incurred in view of the urgency of the work and only after approval of the IDF committee. The reply is not acceptable as the nature of expenditure incurred was not permissible under the infrastructure development works.

#### **Recommendations:**

• The Authority should take immediate steps for getting its account audited and the differences of bank balances persisting since long should be reconciled.

• It should use the infrastructure fund for the intended purpose only.

#### 2.1.7 Property Section

Property section of the Authority is entrusted with the work of land acquisition along with other miscellaneous works related to *Gram Samaj* land. Secretary of the Authority is the sectional head of the property section, assisted by one Joint Secretary, two Deputy Secretaries, two *Tehsildars*, 12 *Ameens* and 10 Surveyors.

#### 2.1.7.1 Acquisition of land

Land Acquisition Act, 1894 (LAA) empowers the Authority to acquire land for development of housing schemes and for other public purposes. As per the GoUP order (July 2006) approval of Board, was necessary for land acquisition schemes involving area of more than 25 acres.

The Authority acquired 5,702.36 hectare of land up to 31 March 2015 out of which it could utilise 5,334.16 hectare and 35.43 hectare of land is yet to be utilised whereas 332.77 hectare of land was under dispute due to disagreement with land owners on issues relating to compensation. Besides above, the Authority had paid ₹ 349.70 crore to Special Land Acquisition Officer (SLAO) for land acquisition proposals of 797.95 hectare, during September 2007 to December 2013, which were pending for acquisition till March 2015 due to stay orders issued by the Hon'ble High Court on account of demand for increased compensation by the land owners.

#### 2.1.7.2 Loss due to cancellation of land acquisition proposals

During the audit period, 18 cases of land acquisition (433.31 hectare) were finalised out of which 376.57 hectare land was acquired in nine cases while nine cases of acquisition (56.741 hectare) were cancelled due to various reasons i.e. as per direction of GoUP, advice of the Additional Advocate General, non transfer of *Nazul* land and dispute over title of land as detailed in **Appendix-2.3.** Thus, the Authority suffered a loss of ₹ 31.36 crore in cancellation of land acquisition proposals as discussed below:

#### 2.1.7.3 Avoidable expenditure due to violation of codal provision

(i) As per provisions contained in rule 129 (v) of GFR 2005, no works shall be commenced or liability incurred in connection with it until funds to cover the charge during the year have been provided by competent authority. We noticed that the Authority on the verbal instructions of GoUP initiated land acquisition proceedings for GoUP projects for two deposit works i.e. parking and helipad without receipt of requisite funds (Appendix-2.4) and deposited ₹ 285.33 crore with the SLAO from its own sources during the period from June 2008 to August 2011. We noticed that the acquisition proceeding of land for helipad was deferred (September 2008) by the Board on instruction of GoUP while land proceeding for parking was de-notified (July 2012) by the Authority on the opinion of Additional Advocate General. As a result, the SLAO deducted<sup>2</sup> (June 2015) acquisition charges of ₹ 30.88 crore (Appendix-2.4) against these proposals which has not been claimed by the Authority from GoUP till date (October 2015) which has resulted in loss to the Authority.

Authority did not furnish (October 2015) any specific reasons for starting the deposit works without ensuring funds from the GoUP.

(ii) As per provisions contained in Manual of the Authority, before taking up a new scheme /project, status of land acquisition, approval and sanctions to be sought from respective Government agencies should be available. We noticed that the Authority without ensuring the status of availability of land and approval of the GoUP, launched (February 2009) the Group Housing scheme on proposed 6.93 hectare land and invited registration from public thrice<sup>3</sup>. The scheme could not take off as *Nazul* land was not transferred by the GoUP. The Hon'ble High Court directed (March 2011) the Authority that no advertisement shall be issued unless the land has been transferred to the Authority. In view of non-availability of the land and directions of the Hon'ble High Court, the Authority finally decided (March 2011) to cancel the scheme and refunded the registration money to the allottees along with interest of ₹ 21 lakh. This also necessitated cancellation of acquisition proposal of requisite land, thereby incurring cancellation charges of  $\gtrless$  27 lakh deducted by SLAO. Thus, due to not following the codal provisions, the Authority suffered loss of ₹ 48 lakh.

Authority did not furnish (October 2015) any reasons for launching the Group Housing scheme without ensuring the availability of land.

#### **Recommendation:**

The Authority should ensure receipt of funds before execution of deposit works and also ensure availability of land before launching any new scheme.

**2.1.8 Planning Section** 

Planning section of the Authority is entrusted with preparation of Master Plan, Zonal Development Plan and sanction of maps of properties in accordance with the GoUP orders and Building Bye-laws (Bye-laws). Planning section is

The Authority suffered loss of ₹ 48 lakh due to launching of group housing project without ensuring availability of land

<sup>&</sup>lt;sup>2</sup> The SLAO deducts 25 *per cent* of acquisition charge after preliminary survey, 35 *per cent* after notification under Section 4, 50 *per cent* after notification under section 6 and 100 *per cent* after declaration of award.

<sup>&</sup>lt;sup>3</sup> During 11.2.2009 to 10.3.2009, 25.6.2009 to 25.8.2009 and 15.1.2011 to 28.2.2011.

headed by the Chief Town Planner of the Authority, who is assisted by one Assistant Town Planner, 20 draftsmen and six tracers. We noticed that:

# 2.1.8.1 Delay/non-preparation of Master Plan and Zonal Development Plans

As per the provisions contained in Section 8 of the Act, the Authority was to prepare a Master Plan and Zonal Development Plans for the development area and submit it to the GoUP for approval. The GoUP approved (February 1992) a Master Plan which remained effective till 2001. However, we during audit noticed that process of preparation of new Master Plan-2021 was started in 2002 and it could only be approved in March 2005. As a result implementation of new Master Plan 2021 was delayed by four years.

We also noticed that the Authority failed to prepare the Zonal Development Plans for all the 22 zones of Lucknow area even after lapse of 10 years from the approval of Master Plan-2021 in March 2005.

The Authority did not furnish any specific reply about delay in preparation of Master Plan-2021. However, stated (July 2015) that efforts are being made to prepare the Zonal Development Plans. The fact remains that Zonal Development Plans have not been prepared even after lapse of 10 years from the approval of the Master Plan-2021.

#### 2.1.8.2 Sanction of maps

For sanction of maps, four sets of proposed maps are to be submitted along with requisite fees, lease/ license deed documents regarding ownership, site plan etc. The Authority sanctions maps in accordance with Bye-laws and other regulations applicable at the time of sanction. The requirements for sanction of maps are given in table 2.1.4 below:

| S.N | Area of plot (sqm) | Requirement of Sanction of Map  |
|-----|--------------------|---|
| 1.  | Above 300          | Requires sanction of the Authority  |
| 2   | Up to 300          | Considered as deemed sanctioned on the basis of<br>certificate of Architect, if not rejected by the<br>Authority within thirty days from the date of deposit<br>of map with requisite fees. |

Table 2.1.4: Details of requirements for sanction of map

(Source: Bye-laws 2008)

Further, power of sanction of map for plots having area from 301 to 1,000 sqm, rests with Secretary/Additional Secretary of the Authority and for plot area above 1,000 sqm, rests with Vice Chairman of the Authority.

#### 2.1.8.3 Violation of Building Bye-laws and Government orders

The Authority sanctioned 253 maps (having area more than 2,000 sqm) during the period 2009-10 to 2014-15. Out of this, Audit selected 50 cases of sanction of maps for detailed scrutiny. However, Management furnished files and records relating to 22 cases only. We noticed cases of violation of Building Bye-laws and Government orders in sanctioning of maps which resulted in short/non-recovery of prescribed fee amounting to ₹ 30.16 crore and other irregularities as mentioned below:

#### Short recovery of Floor Area Ratio charges (FAR)

The Floor Area Ratio (FAR) is the ratio of a building's total floor area to the size of the piece of land upon which it is built. We noticed that the Authority, in contravention to provisions of applicable Bye-laws applied incorrect District Magistrate (DM) circle rate, incorrect factor and calculated FAR charges on the basis of old Bye-laws etc. which resulted in short recovery of FAR charges to the extent of  $\mathbf{R}$  10.85 crore in approval of four maps as detailed in **Appendix-2.5**.

#### Non-recovery of purchasable FAR charges

Purchasable FAR is the maximum permissible limit of FAR which can be purchased subject to compliance of Bye-laws and payment of prescribed charges over and above the basic FAR.

The GoUP while issuing amended Bye-laws of 2011, introduced a provision that in new/undeveloped areas, where the land belonged to the private owners, FAR exceeding 1.5 but upto 2.5 shall be allowed for which purchasable FAR charges shall be payable. We noticed that the Authority while approving group housing map of one developer did not levy purchasable FAR fee amounting to ₹ 79.67 lakh<sup>4</sup>.

The Authority did not furnish any reply (October 2015).

#### Non recovery of City Development Charges (CDC)

Section 2 (ddd) of the Act, defines City Development Charges (CDC) as the charge levied on a private developer under section 38-A of the Act for the development of land in order to strengthen the infrastructural facilities of the city as development of private townships shall cause pressure on the existing infrastructure of the city. Clause 3.5.1 (VII) of Bye-laws further provided that in case the land belongs to the developer or had not been allotted by the Authority/UPAVP<sup>5</sup>, CDC on purchasable FAR shall be payable at the rate of 15 *per cent* of the prevailing DM circle rate.

We noticed that the Authority failed to levy CDC on extra FAR allowed to the extent of ₹ 1.41 crore to two developers as detailed in **Appendix-2.6**.

#### Non-levy of External Development Charges

Clause 3.5.1(VIII) of Bye-laws provides for levy of development charges (both internal and external) at the time of approval of maps of group housing/multi-storey buildings at existing developed colonies. External development charges are levied by the Authority for strengthening infrastructural facilities of the area for which map is to be sanctioned. Board approved (September 2009) categorisation of *Mahayojna* area into *Nirmit*, developed, undeveloped and undefined area and decided to levy development charges in all other areas except in *Nirmit* areas belatedly in July 2011. However, the Authority did not levy external development charges amounting to ₹ 7.54 crore while approving maps of two developers as detailed in **Appendix-2.7**.

FAR charges of ₹ 10.85 crore were short recovered in sanctions of four maps

Short recovery of city development charges to the extent of ₹ 1.41 crore

Non-levy of external development charges of ₹ 7.54 crore

<sup>&</sup>lt;sup>4</sup> Purchasable Area: 14,226.37 sqm\*circle rate: ₹ 3,500 per sqm\*factor: 0.4/basic FAR: 2.5

Uttar Pradesh Avas Evam Vikas Parishad

#### Non-levy of land use conversion charges

The GoUP directed (March 2005) that change in land use shall be admissible only after receipt of the fee and completing the procedure prescribed in the Act. The GoUP order (August 2001) further provided that for conversion of the land use from agriculture to commercial, conversion charges at the rate of 1.5 times of prevalent DM circle rate on 75 *per cent* of the total land (for area between two to five acre) shall be payable. However, in contravention to the above provisions, the Authority adjusted agricultural land of one developer measuring 10,115.69 sqm, in the commercial layout of the Authority without levying land use conversion charges amounting to ₹ 1.52 crore (2.50 acre\*0.75\*2.00 crore/hectare or ₹ 0.81 crore per acre).

Authority did not furnish any reply (October 2015).

#### Loss due to non-revision of stacking and supervision charges

The GoUP authorised (February/May 1998) Development Authorities to levy stacking charges, supervision fees and strengthening fees at prescribed rates at the time of approval of maps. These rates were to be revised on the basis of CPWD cost index from time to time as detailed in **Appendix-2.8(a)**.

We noticed that the Authority failed to revise these charges timely (revised in the year 2000 and belatedly in July 2011). As a result, it failed to earn additional income to the extent of  $\overline{\mathbf{x}}$  7.99 crore in respect of stacking and supervision charges alone during 2009-10 and 2010-11 (**Appendix-2.8b**).

Authority did not furnish any reply (October 2015).

#### Sanction of maps without incorporating provision of houses for Economically Weaker Section and Lower Income Group

As per the GoUP order (January 2010 & September 2011) provision for Economically Weaker Sections (EWS) and Lower Income Group (LIG) houses was to be made to the extent of 10 *per cent* each of total residential units approved. We noticed that in two cases Authority approved the maps of group housing without ensuring above provision as detailed in **Appendix-2.9**.

# **2.1.8.4** Non-levy of Building and Other Construction Workers' Welfare Cess (labour cess) on maps sanctioned by the Authority

The Government of India (GoI) notified (August 1996) the 'Building and Other Construction Workers' Welfare Cess Act, 1996'. The GoUP order (December 2010/August 2011) made it mandatory for every Development Authority sanctioning maps/layouts to ensure collection of labour cess at the rate of one *per cent* of the construction cost where the cost of construction exceeded  $\overline{\mathbf{x}}$  10 lakh and deposit it with the account of the Labour Welfare Board (LWB).

We noticed that the Authority failed to put in place a mechanism to assess and collect labour cess on the estimated cost of construction of buildings/ houses wherever estimated  $cost^6$  exceeded  $\gtrless$  10 lakh while sanctioning maps/layouts. The Authority sanctioned 6,728 maps of different categories during the period from September 2011 to March 2015, out of

Non-recovery of land use charges of ₹ 1.52 crore

Authority suffered loss of ₹ 7.99 crore due to nonrevision of rates of stacking and supervision charges in time

Authority approved maps of group housing without ensuring provision of EWS/LIG houses

Authority failed to recover labour cess amounting to ₹ 35.52 crore on sanction of maps

<sup>&</sup>lt;sup>6</sup> Calculated on the basis of covered area of such plots multiplied by the average DM circle rates for valuation.

these, 5,219 maps were for other than departmental/ official<sup>7</sup> where the estimated cost exceeded  $\mathbf{\overline{t}}$  10 lakh and necessitated collection of labour cess prior to sanction of maps. Thus, non-collection of labour cess, resulted in violation of the GoUP orders and non recovery and deposit of the cess amounting to  $\mathbf{\overline{t}}$  35.52 crore (approx) to the LWB (Appendix-2.10).

Authority did not furnish any reply (October 2015).

#### **Recommendations:**

• The Authority, while sanctioning of maps, should ensure correct levy of prescribed fee/charges in accordance with applicable Building By-laws and GoUP orders.

• It, while sanctioning of maps, should ensure provision of houses for economically weaker sections and lower income groups in compliance of GoUP orders.

• It should also ensure levy and deposit of labour cess to Labour Welfare Board on approval of maps as per Government orders.

2.1.9 Engineering Section

Engineering section is entrusted with the responsibility of the execution of construction and development works in new and upcoming schemes of the Authority. It also holds the responsibility of execution of contracts/ issue of work orders for execution of works, verification of bills pertaining to works and bills of other expenses along with obtaining sanctions for the payments. Engineering section is headed by the Chief Engineer of the Authority assisted by three Superintending Engineers, 12 Executive Engineers, 46 Assistant Engineers and 156 Junior Engineers as on 31 March 2015. All powers for sanction and execution of development work vests with the Vice Chairman of the Authority.

Audit findings relating to test checked group housing schemes, deposit works, development works sanctioned out of infrastructure fund executed by engineering section of the Authority are discussed below:

#### 2.1.9.1 Execution of Group Housing (GH) schemes

In view of the depleting land bank, the Board decided (March 2008) for construction of multi-storied residential units commonly known as Group Housing (GH). Out of 15 GH schemes executed by the Authority during our audit period, four GH schemes were selected for test check. The details of selected schemes are given in **Appendix-2.11**. Out of four GH schemes selected, construction work in three GH schemes is complete and one GH scheme is under progress. We noticed following irregularities:

#### Avoidable expenditure on execution of Group Housing Project

The Authority invited (March 2010) tenders for construction of 566 flats on RCC framed structure. We noticed that the Authority subsequently changed (April 2010) the method of the work from framed structure to Mivan

<sup>&</sup>lt;sup>7</sup> Not considered for the purpose of calculating financial impact on the presumption that labour cess on such construction might have been deposited by the concerned departments/offices.

technology<sup>8</sup> and requested (April 2010) the tenderers to submit their consents to execute the work on Mivan technology. Since the first lowest bidder did not agree to execute the work on Mivan technology at previously quoted rates, the Authority awarded (4 May 2010) the contract to second lowest bidder at their quoted rates resulting in avoidable expenditure of ₹ 18.28 crore.

We noticed that award of the work to second lowest bidder was in violation to the guidelines (March 2007) of the Central Vigilance Commission (CVC) which stipulated that in case the lowest tenderer backs out, there should be re-tender. Had the Authority exercised due diligence and restricted the rates to those offered by lowest bidder, avoidable expenditure of  $\gtrless$  18.28 crore could have been avoided (Appendix-2.12).

Authority stated (July 2015) that the work was awarded to second lowest bidder as first lowest bidder did not agree to execute the work at previously quoted rates. The reply is not acceptable as the Authority failed to comply with the directives of CVC.

#### Under charge towards cost of the land

The Board of the Authority approved (September 2009) construction of Group Housing scheme of River view apartment phase-II. Accordingly registrations were invited in November 2009. We noticed that while costing of flats (October 2013) rate of land had been taken at ₹ 4,400 per sqm (for flats allotted up to January 2011) as against the prevailing land rate of Authority at ₹ 7,000 per sqm (applicable with effect from August 2009). Thus, application of incorrect rates of land in costing of flats resulted in loss of ₹ 28.59 crore<sup>9</sup> to the Authority.

Authority did not furnish any reply (October 2015).

#### Violation of codal provisions

In test check of four GH schemes, we noticed several violations of GoUP orders/Board directives and provisions contained in the Manual of the Authority such as absence of e-tendering, third party surveillance, grant of interest free mobilisation advance to the contractors and execution of works without preparation of detailed estimate in all the sampled cases (Appendix-2.13).

#### 2.1.9.2 Execution of deposit works

Out of three deposit works, selected in audit, we noticed the followings irregularities in execution of work of *Janeshwar Mishra* Park:

#### Avoidable expenditure by awarding work at higher rates

The Bill of Quantity (BOQ) of Jogging Track and Pedestrian Walk Way included construction of granular sub-base of 15,911 cum (Jogging Track 8,715 cum, Pedestrian Walk Way 7,196 cum) by providing coarse graded material. The rate of this item as per latest Schedule of Rate (SOR) of CPWD (DSR 2013) was  $\gtrless$  2,018.50 per cum (DSR code 16.78). However, the Authority prepared BOQ on the basis of rate of  $\gtrless$  2,370.40 per cum and

Authority under recovered cost of land amounting to ₹ 28.59 crore due to incorrect levy of sector rate in costing

Authority incurred avoidable expenditure of ₹ 57.66 lakh by awarding work at higher rates

<sup>&</sup>lt;sup>8</sup> In Mivan technology the walls, column and slabs are casted in one continuous pour of concrete.

<sup>&</sup>lt;sup>3</sup> (₹ 7,000 *minus* ₹ 4,400)\*1,09,955 sqm actual quantity executed=₹ 28,58,83,000

awarded the work at three *per cent* above. This resulted in avoidable expenditure of  $\gtrless$  57.66 lakh<sup>10</sup> on execution of 15,909 cum work till January 2015.

Authority stated (July 2015) that estimate was prepared on the basis of rates provided in the SOR of UPPWD. However, despite issuing a letter (October 2015) seeking details of item number of relevant SOR of UPPWD to the Authority, no details had been furnished (November 2015).

#### Undue favour to the contractor

Authority extended undue

₹ 51.91 lakh to contractor by awarding work on the

basis of polished kota

stone actually used

stone against rough kota

favour of

After award of Jogging Track and Pedestrian Walk Way works, the Authority made (April 2014) additional provision of rough *Kota* stone flooring of 40,559 sqm (Jogging Track 6,979 sqm, Pedestrian Walkway 33,580 sqm) at analysed rate of ₹ 719 per sqm. We noticed that cost analysis of the work included cost of polished *Kota* stone instead of rough *Kota* stone. The revised rates as analysed by audit on the basis of cost of rough *Kota* stone works out to ₹ 591 per sqm only. Hence, award of work at the rate of ₹ 719 per sqm resulted in undue benefit to the contractor on payment (January 2015) of ₹ 51.91 lakh on execution of work of 40,559 sqm rough *Kota* stone flooring.

Authority stated (July 2015) that analysed rates of SOR of UPWD had been used. The reply is not acceptable as Authority had used rate analysis of polished *Kota* stone of DSR/CPWD schedule of rate instead of rough *Kota* stone.

#### **Recommendations:**

• Authority should strictly adhere to the canons of financial proprietary in execution of work.

• It should ensure correct application of rate of land in costing of flats.

#### 2.1.10 Hi-tech and Integrated Section

#### 2.1.10.1 Implementation of Hi-tech Township Schemes

The GoUP, with a view to mitigate the housing problems in the urban areas and to promote planned development of the city, formulated a policy (November 2003) to invite private developers with minimum investment of ₹ 750 crore on 1,500 acres of land. This policy was called Hi-tech Township Policy and was amended from time to time. We noticed that GoUP selected (2005-06 to 2014-15) three developers<sup>11</sup> to develop Hi-tech Township on 8,014.03 acre of land. The progress of various developers in implementation of projects is given in **Appendix-2.14**. We further noticed that out of three developers, only two developers<sup>12</sup> had acquired 3,072.45 acre of land. Moreover, only one developer<sup>13</sup> has so far started the development work which was selected for test check in audit. The audit findings in respect of test checked developer is discussed below:

20

<sup>&</sup>lt;sup>10</sup> Actual executed quantity 15,909 cum \* {(₹ 2,370.40 *plus* three *per cent*) *minus* (₹ 2,018.50 *plus* three *per cent*)}

<sup>&</sup>lt;sup>11</sup> Ansal P &I limited, M/s Garv Buildtech and Sahara India Commercial Corporation

<sup>&</sup>lt;sup>12</sup> Ansal P &I limited, M/s Garv Buildtech

Ansal P &I limited

#### Undue benefit to the Developer

As per terms and conditions of the Memorandum of Understanding (MoU) (November 2005) with the developer, if the site selected by the developer falls outside the limits of development area of Master Plan 2021, it shall be brought within development area and if such land needed conversion of land use, land use conversion charges as prescribed by GoUP shall be payable by the developer.

We noticed that as per approved DPR (May 2006) of one developer, agricultural land measuring 64.77 hectare required land use conversion as it was falling outside the limits of the development area of Master Plan-2021. However, the developer neither submitted the proposal for land use conversion nor deposited the requisite fee and continued to carry out development works even after execution of development agreement (November 2006). The GoUP amended (January 2008) the Act by introducing new section (38A) granting exemption from levy of land use conversion charges where the land use of a particular land is changed as a result of coming into operation of Master Plan or Zonal Development Plan. After this amendment, the agriculture land of the developer was brought within development area of Master Plan 2021 by extending (January 2009) the development area of the Master Plan 2021. However, the Authority exempted (July 2010) the developer from levy of land use conversion charges, amounting to ₹ 7.25 crore (64.77 hectare\*0.70\* ₹ 0.32 crore\*0.50) under the provisions section 38 A.

We observed that benefit of changes made in the Act in January 2008 could not be applied retrospectively (November 2005) and thus, the Authority extended undue benefit to the developer and also suffered loss of ₹ 7.25 crore.

Authority stated (July 2015) that land area of the Developer which was falling outside of the development area of the Master Plan 2021 was brought within Master Plan by extending (January 2009) the Master Plan 2021. Moreover, land use conversion charges were exempted as per the directives (July 2010) of GoUP. The reply is not acceptable as GoUP directives (July 2010) provided exemption of land use conversion charges to only those area which have been included in the new Master Plan. As the Master Plan 2021 of Authority was already approved in 2005 hence exemption was irregular. Moreover, the benefit of the amendment of Act (January 2008) can not be given retrospectively when the terms and conditions of the MoU (November 2005) provided for levy of these charges.

#### 2.1.10.2 Implementation of Integrated Township Scheme

The GoUP formulated (May 2005) a policy called Integrated Township Policy inviting private developers to develop housing schemes of up to 500 acres. The Authority granted licenses to eight developers for development of Integrated Township projects during 2009-10 to 2014-15. The progress of these developers in implementation of projects is given in (Appendix-2.15).

We noticed that out of eight developers, only five developers<sup>14</sup> have executed

Authority extended undue benefit of ₹ 7.25 crore to developer by non- levy of land use conversion charges

<sup>&</sup>lt;sup>14</sup> Eldeco City Pvt Ltd, Viraj Construction Pvt Ltd, Emmar MGF, Omaxe Pvt Ltd and ANS Construction Pvt Ltd.

development agreements so far. We selected four developers<sup>15</sup> out of five developers who has entered into development agreement.

As on March 2015, against the license of 1,501.41 acres, the developers purchased land measuring 965.72 acres but failed to complete the development in any of the projects within the scheduled period of five years from the date of development agreement. Thus, the basic objective of mitigating the housing problem and planned development of the city could not be achieved (Appendix-2.15). Audit findings in respect of test checked cases are discussed below:

#### Undue favour to the Developers

(i) In contravention to the provisions of the Policy (May 2005), the Authority did not realise administrative charges at the rate of 10 *per cent* of the cost of the land acquired by the Authority amounting to ₹ 6.65 crore from three private developers (**Appendix-2.16**).

Authority stated (July 2015) that acquisition of land in favour of private developers was made in accordance with the provisions of the Integrated Township Policy (May 2005). The reply is not acceptable as the policy itself provided for admissibility of administrative charges to the Authority in case land is acquired by the Authority for the private developers for implementation of the projects.

(ii) As per terms and conditions of the Integrated Township Policy, the license fee charged from developers was to remain valid for two years and could be extended for one more year. We noticed that the Authority had granted (August 2006) license to one developer <sup>16</sup>. Despite the fact that the project of the developer was cancelled due to non-implementation of the scheme within the aforesaid limit, the Authority failed to forfeit the license fee amounting to  $\overline{\mathbf{x}}$  1.60 crore and adjusted (November 2010) the same against a new license issued in favour of the same developer for another township project. This resulted in undue favour to the developer to the extent of  $\overline{\mathbf{x}}$  1.60 crore.

Authority stated (July 2015) that a committee under the chairmanship of Vice Chairman decided that the license fee may be adjusted with the condition that if any adverse comment is received from the GoUP, the same will have to be re-deposited by the developer. The reply is not acceptable as the fee amounting to ₹ 1.60 crore should have been forfeited after lapse of the license period or extension in July 2009.

#### Ineffective monitoring of Hi-tech and Integrated Township projects

In order to monitor the progress in implementation of the scheme, the GoUP directed (November 2011) to all Development Authorities (DAs) to review and monitor the progress of development works *vis-a-vis* milestones provided in the development agreement of Hi-tech and Integrated projects by including the same as agenda item in their Board meeting. We noticed that monitoring as stipulated in the GoUP order is not being done. Out of the 11 selected developers for Hi-tech/Integrated Township, only six developers have

Authority extended undue benefit of ₹ 6.65 crore by nonrealising administrative charges on acquisition of land for private developers

Authority extended undue benefit of ₹ 1.60 crore to the private developer by not forfeiting the license fee

The Authority failed to review and monitor the progress of development works *vis-a-vis* milestones provided in the development agreement

<sup>&</sup>lt;sup>15</sup> Eldeco City Pvt Ltd, Viraj Construction Pvt Ltd, Emmar MGF and Omaxe Pvt Ltd.
<sup>16</sup> Emmar MEG L and

<sup>&</sup>lt;sup>6</sup> Emmar MFG Land

executed development agreements and five developers have started the work. No action was taken against the developers for delay in creation of infrastructure and failure to ensure to the terms and conditions of the agreement. Thus, the prime objective of the GoUP of formulation and implementation of the schemes remained largely unfulfilled.

Authority stated (July 2015) that letters had been issued from time to time to developers for timely completion of the projects. The reply is not acceptable as no effective measures were adopted by the Authority to monitor and review the progress of such schemes against milestones provided in the development agreement by reviewing them in Board meetings.

#### **Recommendations:**

• The Authority should ensure levy of prescribed charges from the developers.

• It should also review and monitor the progress of implementation of the schemes of Hi-tech and Integrated Township schemes as per GoUP directives.

2.1.11 Sale Section

Sale section of the Authority is entrusted with the sale of developed properties under the different schemes of the Authority. The allotment/sale of properties is done either through draw of lots after registration of prospective buyers or through open auction. Sale section is headed by the Secretary/Additional Secretary of the Authority and assisted by three Joint Secretaries, two Deputy Secretaries and other supporting staffs. We conducted examination of the procedures and policy of allotment and audit trial on the data bank maintained by the Authority in respect of allotment of properties. During audit period the Authority sold 13,898 properties (509 institutional/commercial properties and 13,389 residential plots/houses/flats) and 2,108 properties (978 institutional/commercial properties and 1,130 residential plots/houses/flats) were lying vacant as on March 2015. We noticed:

## **2.1.11.1** Allotment of residential properties in contravention to the GoUP Policy

The GoUP Policy (1992) provides that a person having a property in the development area of Authority is not eligible for registration in any other scheme of residential plot/buildings. To ensure the compliance of above provisions, Authority required every applicant to give an affidavit that no other plot/house is available with applicant or his/ her dependents, in development area of Authorities. Further, the terms and conditions of registration provided that if this declaration is found to be untrue in future, the Authority shall have the right to cancel the allotted plot/buildings and forfeit the entire deposited amount. If the registration deed was already executed, an amount equal to the value of plot/buildings will be recovered from them as land revenue.

We noticed that the Authority did not devise any system to verify the affidavits submitted by the applicants with reference to the properties already allotted by it. An analysis of data of allotment of residential properties as on 31 March 2015 revealed that Authority had allotted more than one property to 167 applicants (157 applicants-two properties, nine applicants-three properties and one applicant-four properties). We further, noticed that 27 applicants were

The Authority, in contravention to the GoUP Policy, allotted more than one property to 167 applicants allotted more than one property on the same day. Thus, the Authority not only failed to ensure compliance of the GoUP policy/affidavit, but also failed to cancel the allotment of such property and recover the equivalent value of plots from these allottees amounting to  $\gtrless$  24.41 crore assuming cancellation of latest allotted properties (Appendix-2.17).

Authority confirmed that there is no system in place to check if the allottee was previously a beneficiary of any property by the Authority or otherwise.

## 2.1.11.2 Irregular Allotment of properties

GoUP Policy (January1992) provides for procedure of allotment and registration of residential plots/houses by all development authorities and *Uttar Pradesh Awas & Vikas Parishad*. The Policy provided for selection of applicants through lottery if the number of registered applicants is more than the available properties. We noticed that 53 properties were irregularly allotted on direct and first cum first serve basis, during the period from 2009-10 to 2014-15 (**Appendix-2.18**).

The Authority did not provide any justification for irregular allotment of these properties.

## **Recommendation:**

The Authority should adhere to the provisions of the GoUP Policy in allotment of properties.

## 2.1.12 Enforcement Section

Enforcement section of the Authority is responsible for taking action under the Act on un-authorised constructions and encroachments. Enforcement section is headed by the Secretary/ Additional Secretary of the Authority assisted by two Superintendent Engineer, two Executive Engineers and four Assistant Engineers with 39 Junior Engineers. We noticed following deficiencies in the working of enforcement section:

## 2.1.12.1 Violation of Bye-laws

Enforcement section of the Authority failed to perform its duties and check the violation of Bye-laws in respect of unauthorised construction of mobile towers and ATM, non-installation of rain water harvesting system and solar water heating system as pointed out in the **Appendix-2.19**.

## 2.1.12.2 Failure to take action against unauthorised constructions

Section 27 of the Uttar Pradesh Urban Planning and Development Act, 1973 (Act) provides that where any development has commenced or is being carried on or has been completed in contravention of the Master Plan or Zonal Development Plan or without the permission, approval or sanction, the Authority shall order for demolition of such structure by the owner thereof. The GoUP directed (August 2010) that such unauthorised construction should be demolished at the preliminary stage itself and responsibility be fixed against the defaulting officials.

The Authority had identified 4,695 (compoundable 2,838, demolition 1,857) illegal constructions during the period October 2009 to March 2015. Against this, 338 cases (12 *per cent*) could be compounded, 535 cases (29 *per cent*)

The Authority failed to stop and check the growth of unauthorised construction and its compounding/demolition only could actually be demolished out of the total reported cases and no action has been taken against the remaining 3,822 unauthorised constructions.

Thus, the Authority failed to stop and check the growth of such unauthorised construction and its compounding/demolition. No actions against the delinquent officials were taken by the Authority.

Authority stated (July 2015) that action for ensuring the compliance of the provisions contained in the Act is being taken and demolition of unauthorised construction is being done on priority.

2.1.13 Nazul Section

*Nazul* refers to any land or building which, being the property of the Government, is not administered as a State property. The management/administration of Government land and the related activities are governed by Uttar Pradesh *Nazul* Manual-1949. As per survey done by the Authority, the *Nazul* land on lease as at 30 November 2008 was 18.64 lakh sqm out of which 1.68 lakh sqm of land was made freehold by the Authority during 2009-10 to 2014-15 (Appendix-2.20). We noticed:

The freehold of two plots<sup>17</sup> was done after taking premium at the rate of ten *per cent* of circle rate considering the rate applicable to nine meter to 12 meter wide road. We noticed that DM circle rate provided for charging premium at the rate of 20 *per cent* if the plot was situated at 12 meter to 18 meter road. As the plot was actually situated on 42 feet wide (12.8 meter) road, premium of 20 *per cent* (applicable for road width of 12-18 meter) was to be charged on the circle rate. This led to under charge of ₹ 11.46 lakh (Appendix-2.21).

The Management accepted (July 2015) the finding. However, the Management did not initiate any recovery proceedings in the matter.

2.1.14 Non-production of records

Despite assurance by Secretary, *Awas Evam Shahri Niyojan* (AESN) during entry conference, the information/records relating to encroachment of land (property section), approval of maps (planning section), development and construction works (engineering section), allotment of properties (sale section) and details of unauthorised colonies (enforcement section) were not furnished to audit. Due to non production of records and information sought in various audit memos (**Appendix-2.22**), the audit of sampled cases could not be done.

2.1.15 Conclusion and recommendations

#### **Finance Section**

• The Authority did not get its accounts audited for the years 2009-10 to 2014-15 and also did not reconcile the old differences persisting and appearing in the bank accounts of the cash book and bank statements since long.

**Recommendation**: The Authority should take immediate steps for getting its account audited and the differences of bank balances persisting since long should be reconciled.

<sup>&</sup>lt;sup>17</sup> Plot no. 11 and 11C A.P Sen Road measuring 4,428.252 sqm

• The Authority incurred an expenditure of  $\gtrless$  4.29 crore from Infrastructure Development Fund on the works not covered under infrastructure development.

**Recommendation:** The Authority should use the infrastructure fund for the intended purpose only.

## **Property Section**

The Authority suffered a loss of  $\mathbf{\overline{\tau}}$  30.88 crore due to initiating land acquisition proceedings for deposit works of State Government without ensuring availability of funds.

**Recommendation:** The Authority should ensure receipt of funds before execution of deposit works.

## **Planning Section**

• The Authority suffered a loss of ₹ 30.16 crore due to short/non-recovery of fees/charges such as Floor Area Ratio (FAR) fee, Purchasable FAR fee, City Development Charges, External Development Charges, Land Use Conversion Charges and Stacking & Supervision charges in accordance with Building Bye-laws and GoUP orders.

**Recommendation:** The Authority, while sanctioning of maps, should ensure correct levy of prescribed fee/charges in accordance with applicable Building By-laws and GoUP orders.

• The Authority, while sanctioning of maps, failed to ensure provisions of houses for economically weaker section and lower income group.

**Recommendation:** The Authority, while sanctioning of maps, should ensure provisions of houses for economically weaker section and lower income groups in compliance of GoUP orders.

• The Authority failed to put in place a mechanism to assess and collect labour cess on the estimated cost of construction of buildings/houses (wherever estimated cost exceeded ₹ 10 lakh) which led to non-collection of labour cess amounting to ₹ 35.52 crore.

**Recommendation:** The Authority should ensure levy and deposit of labour cess to Labour Welfare Board on approval of maps as per Government orders.

## **Engineering Section**

• The Authority awarded the work of construction of Group Housing scheme in contravention to the Central Vigilance Commission guidelines and incurred avoidable expenditure of ₹ 18.28 crore.

**Recommendation:** Authority should strictly adhere to the canons of financial proprietary in execution of work.

• Application of incorrect rates of land in costing of flats resulted in loss of ₹ 28.59 crore to the Authority.

**Recommendation:** The Authority should ensure correct application of rate of land in costing of flats.

## Hi-tech & Integrated Township Section

• The Authority failed to levy land use conversion charges amounting to  $\overline{\xi}$  7.25 crore and administrative charges amounting to  $\overline{\xi}$  6.65 crore in acquisition of land.

**Recommendation:** The Authority should ensure levy of prescribed charges from the developers.

• The Authority also failed to monitor the development of Hi-tech/ Integrated Township schemes *vis-a-vis* milestones provided in Development Agreement.

**Recommendation:** The Authority should review and monitor the progress of implementation of the schemes of Hi-tech and Integrated Township schemes as per GoUP directives.

#### Sale Section

The Authority in contravention to GoUP policy (1992) allotted more than one property to 167 applicants. It also failed to cancel the allotment of properties and recover the equivalent value of properties from these allottees amounting to  $\gtrless$  24.41 crore.

**Recommendation:** The Authority should adhere to the provisions of the GoUP Policy in allotment of properties.

## **Enforcement Section**

The Authority failed to take any action against the 3,822 unauthorised constructions.

## Infrastructure and Industrial Development Department

2.2 Performance Audit of Development of Industrial Areas by Infrastructure and Industrial Development Department

#### **Executive Summary**

Infrastructure and Industrial Development Department (Department), functions as a government arm to formulate and implement industrial and infrastructure development policies of the Government of Uttar Pradesh. It performs its function relating to development of industrial areas through eight Industrial Development Authorities (Authorities) constituted under the Uttar Pradesh Industrial Area Development Act, 1976 (Act-1976) and one company, incorporated under the Companies Act, 1956. Performance Audit of Department, two Authorities i.e. Gorakhpur Industrial Development Authority (GIDA) and Lucknow Industrial Development Authority (LIDA) and U. P. State Industrial Development Corporation Limited (UPSIDC) was conducted during 27 July 2015 to 1 October 2015 covering the period from 2012-13 to 2014-15. Audit findings pertaining to Department, UPSIDC, GIDA and LIDA are discussed below:

## **Infrastructure and Industrial Development Department**

## No direction for time bound acquisition of land

The Department did not prescribe guidelines for time-bound acquisition of land for industrial use in pursuance of the Infrastructure and Industrial Investment Policy 2012. This has resulted in delay in acquisition of land by the authorities.

(Paragraph 2.2.5.4)

## Non-approval of regulations framed under Act-1976

The Department failed to approve the regulations prepared by the Authorities in pursuance of the Act-1976 as of 31 March 2015.

(Paragraph 2.2.5.5)

## Non-monitoring of the Authorities/UPSIDC

The Department failed to put in place a monitoring mechanism in pursuance of the Act-1976. It neither prescribed any periodical Reports/Returns/Accounts to be submitted by the Authorities nor ensured proper implementation of the Master Plan/Development Plan by the Authorities/ UPSIDC.

(Paragraph 2.2.5.6)

## U. P. State Industrial Development Corporation Limited

## Acquisition of land

UPSIDC failed to make proper assessment of feasibility of land acquisition, arrangement of funds and persuasions with the farmers leading to dropping of many land acquisition proposals resulting in loss on account of deduction of acquisition charges by SLAO amounting to ₹ 10.11 crore and blockage of funds of ₹ 38.24 crore.

(Paragraph 2.2.6.5)

## Development of land

UPSIDC incurred expenditure of ₹ 27.93 crore during 2012-13 to 2014-15 on maintenance and up-gradation work in the industrial areas which was not permissible as per Operating Manual.

(Paragraph 2.2.6.6)

## Allotment of land

UPSIDC failed to achieve its target of allotment of developed land. Moreover, 1,092.65 acre of developed land valuing  $\overline{\mathbf{x}}$  814.41 crore remained unallotted and 1,846.13 acre of allotted land valuing  $\overline{\mathbf{x}}$  1,098.16 crore remained unutilised due to allottee units being sick/closed as of 31 March 2015.

(Paragraphs 2.2.6.7 & 2.2.6.7.5)

## **Gorakhpur Industrial Development Authority**

## Planning

GIDA did not prepare the Plan Regulations for development of notified areas as per the Act-1976.

(Paragraph 2.2.7.4)

## Acquisition, Development and Allotment of land

GIDA did not fix any target for acquisition of land, its development and allotment during last three years. Further, due to improper persuasion of land acquisition proceedings, an amount of ₹ 25.64 crore remained blocked with SLAO.

(Paragraphs 2.2.7.5 to 2.2.7.7)

## Lucknow Industrial Development Authority

## Planning

LIDA could not finalise its Master Plan for development of notified areas even after lapse of ten years of its constitution.

(Paragraph 2.2.8.4)

## Acquisition and Development of land

LIDA did not acquire any land during last three years and incurred loss in land acquisition besides blockage of funds. It did not develop any land and incurred infructuous expenditure on taking up the development works on disputed land.

(Paragraphs 2.2.8.5 & 2.2.8.6)

## 2.2.1. Introduction

Infrastructure and Industrial Development Department (Department), functions as a government arm to formulate and implement industrial and infrastructure development policies and strategies according to specific needs and objectives for enabling socio-economic development of the State.

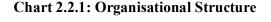
The Uttar Pradesh Industrial Area Development Act, 1976 (Act-1976) provides for the development of certain areas in the State into industrial areas through constitution of Industrial Development Authorities (Authorities). The

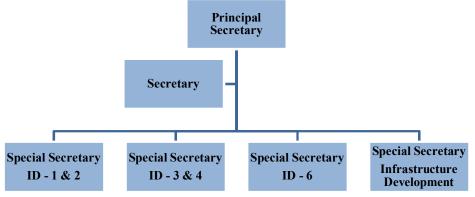
Department performs its function relating to development of industrial areas through eight Industrial Development Authorities<sup>18</sup> and a Company<sup>19</sup>.

Authorities/UPSIDC acquire land, prepare plan, undertake development works for industrial, commercial, institutional and residential purpose, allot land/plots to industries and others and maintains these industrial areas.

#### **Organisational Structure**

The Department is headed by Principal Secretary who is assisted by a Secretary and four Special Secretaries. The organisational structure of the Department is given in chart-2.2.1 below:





The functioning of the Department has been divided in six sections as detailed in **Appendix-2.23**.

2.2.2 Audit Objectives

The objectives of the Performance Audit were to ascertain, whether:

• the acquisition of land and its development were as per relevant Acts, regulations and as per laid down procedures and manual provisions;

• the allotment of land/plots were as per applicable pricing policy, terms & conditions of allotment, provisions of manual;

• the land was utilised for the intended purpose, transfer/subletting of allotted land was within the rules/regulations;

• adequate controls and monitoring mechanism were in place and exercised by the Department over the authorities and UPSIDC to safeguard the best interests of public and develop the industrial area as per policy.

2.2.3 Audit Criteria

The criteria of audit were drawn from the following sources:

<sup>&</sup>lt;sup>18</sup> New Okhla Industrial Development Authority (NOIDA), Greater NOIDA Industrial Development Authority (GNIDA), Yamuna Expressway Industrial Development Authority (YEIDA), Uttar Pradesh Expressway Industrial Development Authority (UPEIDA), Lucknow Industrial Development Authority (LIDA), Gorakhpur Industrial Development Authority (GIDA), Satharia Industrial Development Authority (SIDA) and Uttar Pradesh State Industrial Development Authority (UPSIDA).

<sup>&</sup>lt;sup>19</sup> U. P. State Industrial Development Corporation Limited (UPSIDC).

• The Land Acquisition Act, 1894 and The Uttar Pradesh Land Acquisition (Determination of Compensation and Declaration of Award) Rules, 1997 (*Karar Niyamwali*);

• The Uttar Pradesh Industrial Area Development Act, 1976;

• Industrial and Service Sector Investment Policy 2004 of GoUP and Infrastructure and Industrial Investment Policy, 2012 of GoUP;

• Financial Handbook, PWD schedule of rates, Agenda notes, Board Resolutions, Annual Budgets, Annual Reports and Returns;

• Development plans, building regulations and contracts of the Authorities and UPSIDC;

• Working manual and Operating manual of the UPSIDC and Authorities.

2.2.4 Scope and Methodology of Audit

The audit was conducted during 27 July 2015 to 1 October 2015. The records of sections 3 & 4 of the Department dealing with land acquisition and monitoring of activities of Authorities/UPSIDC, UPSIDC and two authorities (GIDA and LIDA) under the jurisdiction of audit were selected covering the period from 2012-13 to 2014-15 and approved by Nodal Statistical Officer. Records of the Department related to proposals of land acquisition, implementation of plans and development works, the directions on allotment of land, role in development of industrial areas as per relevant provisions of Act and Industrial Policies were examined. Records of the UPSIDC and Master Plan, land acquisition, development and allotment, were also examined.

Audit Methodology included explaining the audit objectives to the Principal Secretary, Department during entry conference held on 4 August 2015, scrutiny of records, interaction with the personnel of the auditee organisations, raising audit queries and issue of Performance Audit Report to the Department/UPSIDC/ Authorities for comments.

The Performance Audit Report was issued on 21 October 2015 to the Department/UPSIDC/Authorities. Their reply was received during the Exit Conference held on 5 November 2015. The reply as received has been suitably incorporated in the Report.

Audit findings

Department/Authorities-wise audit findings are discussed in succeeding paragraphs.

2.2.5 Infrastructure and Industrial Development Department

## 2.2.5.1 Introduction

The Infrastructure and Industrial Development Department (Department) formulates and implements infrastructure and industrial development policies and strategies for industrial development of Uttar Pradesh by creating enabling environment for industrial growth in Uttar Pradesh. In this endeavour, the Department is guided by the Infrastructure and Industrial Investment Policy.

The GoUP formulated "The Industrial and Service Sector Investment Policy, 2004" (Policy-2004) and "Infrastructure and Industrial Investment Policy 2012" (Policy-2012).

The need of new policy arose for achieving the objectives of twelfth Five Year Plan and to have industry friendly reforms giving impetus to promotion of industries, infrastructure facilities, and employment generation. The new features of Infrastructure and Industrial Investment Policy 2012 envisage:

- establishing Uttar Pradesh as the most preferred destination for investment by accelerating industrial development;
- creation of a conducive business environment; and

• development of high-end infrastructure facilities in order to create new employment opportunities.

#### 2.2.5.2 Financial Status

The budgetary details of the Infrastructure and Industrial Development Department for the three years from 2012-13 to 2014-15 are given in table-2.2.1 as below:

# Table 2.2.1: Details of plan and non-plan allocation vis-a-vis expenditure<br/>during 2012-13 to 2014-15

| (< in crore)        |            |             |            |             |            |  |  |  |  |
|---------------------|------------|-------------|------------|-------------|------------|--|--|--|--|
| Particular          | 20         | 12-13       | 20         | 2013-14     |            |  |  |  |  |
|                     | Allocation | Expenditure | Allocation | Expenditure | Allocation |  |  |  |  |
| Plan                | 168.01     | 154.51      | 1065.46    | 643.95      | 3254.14    |  |  |  |  |
| Non-Plan            | 19.07      | 18.48       | 17.40      | 14.38       | 9.16       |  |  |  |  |
| Total               | 187.08     | 172.99      | 1082.86    | 658.33      | 3263.57    |  |  |  |  |
| <i>(</i> <b>2</b> ) | 1 01 5     |             |            |             |            |  |  |  |  |

(Source – Budget of the Department)

We noticed that major allocation of Plan expenditure was for Lucknow – Agra Expressway (₹ 2,900.70 crore), transfer to Infrastructure Development Fund - 2014 (₹ 500 crore) and Industrial Investment Promotion Scheme 2006 (₹ 383.47 crore) during this period.

## 2.2.5.3 Role of the Department in development of Industrial Areas

The main function of the Department is to implement Infrastructure and Industrial Investment Policy, 2012 of the GoUP. The Department has also to ensure the compliance of the Act-1976 by the Authorities/UPSIDC. The Industrial Policy 2004 & 2012 and Act-1976 have given followings powers to the Department to regulate the functioning of the Authorities/UPSIDC:

• all steps in the process of land acquisition for the industries should be completed in a time bound manner.

• to approve the regulations framed by the Authorities for administration of their affairs;

• control the Authorities by requiring them to furnish any Report/Returns and other information.

<sup>&</sup>lt;sup>20</sup> Expenditure for year 2014-15 was not furnished to audit

• to ensure proper implementation of Master/Development Plans by the Authorities and ascertaining that development works have been undertaken in accordance with their plans;

Further, as per the Land Acquisition Act, 1894 (LAA), land acquisition proposals relating to Authorities/UPSIDC, obtained through SLAO of concerned districts, are also required to be examined by the Department for issue of notification u/s 4 and u/s 6 and imposition of urgency clause u/s 17.

UPSIDC was incorporated (March 1961) by the GoUP under the Companies Act, 1956 with the objective to promote, establish and execute industries under the administrative control of the Department. GIDA and LIDA were constituted in 1989 and 2005 respectively under section 3 of Act-1976 with the objectives of planned development of industrial and urban township within notified area. UPSIDC, GIDA and LIDA acquires land, prepares plan, undertakes development works for industrial, commercial, institutional and residential purposes, allot land/plots to industries and others and maintain these industrial areas.

We examined the functioning of the Department with respect to above mentioned roles of the Department and noticed the following deficiencies:

## 2.2.5.4 No direction to Authorities for time bound acquisition of land

As per Policy 2004 & 2012, all steps in the process of land acquisition for the industries should be completed in a time bound manner to enable the timely execution of industrial projects. The procedure for land acquisition under various clauses is detailed in **Appendix-2.24**.

We noticed that no direction relating to time bound acquisition of land as per government policy was issued by the Department. The targets for land acquisition by the Authorities/ UPSIDC were fixed by themselves. We also noticed instances of delays in acquisition of land and withdrawal of proposals in UPSIDC, GIDA and LIDA resulting in deduction of acquisition charges, blockage of fund and extra burden on them as discussed in succeeding paragraphs.

In reply, Department stated that time frame of one year for issuing notification u/s 6 from the date of issue of notification u/s 4 was fixed in the LAA and thus, no other time frame could be fixed. The reply is not acceptable as delays at various stages of acquisition proceedings by Authorities/UPSIDC were noticed before issuance of notification u/s 4 and non-settlement of disputes with farmers for which no time frame has been fixed in LAA. The Department should have fixed time frame for these stages of land acquisition as per the provisions of the Policy 2012.

## 2.2.5.5 Non-approval of regulations framed under Act-1976.

Section 19 of the Act-1976 empowers the Authorities to make regulations/plans for the administration of their affairs with the prior approval of the Department. The Authorities were required to frame Regulations<sup>21</sup>, *viz*.

Department is yet to approve the various regulations submitted by the Authorities

<sup>&</sup>lt;sup>21</sup> Plan Regulation provides for preparation and approval of Development Plan/Master Plan; Land Development Regulation provides process for land development along with permissible land uses; Building Regulation provides for approval for erection of buildings; and Service Regulation provides for terms and conditions of services for staff of Authorities.

Plan Regulation, Land Development Regulation, Building Regulation and Service Regulation.

We noticed that two Authorities (UPSIDA and LIDA) had framed regulations which were pending for approval at the Department level and therefore, these Authorities were managing their affairs without approved regulations (Appendix-2.25).

While accepting the audit observation, the Department stated that action will be taken in this regard by monitoring the issues.

## 2.2.5.6 Non-monitoring of the Authorities/UPSIDC

The monitoring of the Authorities by the Department is required to be ensured under the provisions of the Act-1976 which provides (section 42) that the Department may require the Authorities to furnish any Reports/Returns and other information. The Department also has the power to ensure proper implementation of Master/Development Plan and ascertaining that development works have been undertaken in accordance with the Plan.

We noticed that the Department did not prescribe any periodical reports/returns/accounts to be furnished by the Authorities and also did not monitor as to whether the development works were undertaken in accordance with the provisions of Master Plan or otherwise. However, Authorities/UPSIDC were furnishing the details of achievement of their activities against their own target to the Department.

In reply, the Department stated that it monitors activities/important issues of Authorities through monthly meetings. The reply is not acceptable as no document was produced to audit, though called for, to ascertain either at the Department or UPSIDC level that the implementation of plan was ensured by the Department or otherwise. Moreover, it was noticed in one test checked Authority (GIDA) that implementation of Development Plan was not ensured by the Department.

## 2.2.5.7 Issue of incorrect notification of land acquisition

As per the provisions of the Land Acquisition Act, 1894 (LAA), the land can either be acquired under section 16 (normal acquisition) or by invoking urgency clause under section 17 of LAA. Land acquisition proceedings started under urgency clause has to be completed in urgency clause.

Out of five cases of land acquisition checked in GIDA, in one case the proceeding of land acquisition was cancelled due to issue of incorrect notification u/s 6(1)/16 by the Department after issue of preliminary notification u/s 4(1)/17. On this being pointed out by SLAO, the Commissioner and Director, Directorate of land acquisition intimated that the notification was incorrect. This resulted in deduction of ₹ 31.69 lakh as acquisition charges by SLAO.

No reply was furnished by the Department.

Department did not monitor the functioning of the Authorities/ UPSIDC

Department issued incorrect notification leading to cancellation of land acquisition proceedings and loss to an Authority

#### **Recommendations:**

• The Department should issue necessary guidelines to Authorities/UPSIDC to complete the process of land acquisition in a time bound manner.

• It should expedite approval of all regulations submitted by Authorities.

• It should also develop a mechanism for proper monitoring and control over the activities of Authorities/UPSIDC to achieve planned, effective and efficient development of industrial areas.

2.2.6 U. P. State Industrial Development Corporation Limited

#### 2.2.6.1 Organisational Structure

The Management of UPSIDC is vested with the Board headed by Chairman. Managing Director is executive head and assisted by Joint Managing Director, General Manager (Legal), Finance Controller and Chief Engineer as depicted in **Appendix-2.26**.

To achieve the objectives of development of Industrial areas, UPSIDC prepares Development plan, acquires land, undertakes development and allotment of land and maintains the industrial areas.

## 2.2.6.2 Financial Status

As per the provisions of the Companies Act, 1956, UPSIDC had to finalise its annual accounts for each financial year within six months from the close of the financial year. We noticed that UPSIDC has finalised its accounts only upto 2010-11. Accounts for the year 2011-12 to 2013-14 have been prepared on provisional basis and accounts for 2014-15<sup>22</sup> are yet to be prepared. The financial status of the UPSIDC as per their provisional Balance Sheets of 2012-13 and 2013-14 is given in table-2.2.3 as below:

## Table 2.2.3: Details of financial status of UPSIDC for the year 2012-13 and 2013-14

|                          |         | (₹ in crore) |
|--------------------------|---------|--------------|
| Particulars              | 2012-13 | 2013-14      |
| (A) Sources of Funds     |         |              |
| Share Capital            | 24.07   | 24.07        |
| Reserve & Surplus        | 496.19  | 530.74       |
| Unsecured Loans          | 49.43   | 49.43        |
| Deferred Tax Liability   | 5.78    | 5.83         |
| Total                    | 575.47  | 610.07       |
| (B) Application of funds |         |              |
| Fixed Assets             | 100.89  | 100.47       |
| Investments              | 1.79    | 1.78         |
| Net Current Assets       | 472.79  | 507.82       |
| Total                    | 575.47  | 610.07       |

(Source: provisional Annual Accounts)

## 2.2.6.3 Physical Status

The physical status of UPSIDC relating to land acquisition, development and allotment is given in table-2.2.4 as below:

<sup>&</sup>lt;sup>22</sup> UPSIDC has not prepared Balance Sheet for the year 2014-15

| (area in acre) |                  |             |        |             |                |             |  |  |  |
|----------------|------------------|-------------|--------|-------------|----------------|-------------|--|--|--|
| Year           | Land Acquisition |             | Land 1 | Development | Land Allotment |             |  |  |  |
|                | Target           | Achievement | Target | Achievement | Target         | Achievement |  |  |  |
| 2012-13        | 250              | 1.17        | 450    | 0           | 590            | 566.00      |  |  |  |
| 2013-14        | 250              | 214.00      | 431    | 180         | 600            | 625.00      |  |  |  |
| 2014-15        | 250              | 2480.52     | 781    | 10          | 700            | 136.13      |  |  |  |
| (C             |                  |             |        |             |                |             |  |  |  |

## Table 2.2.4: Details of physical status of land acquisition, development and allotment

(Source: progress reports)

It is evident from the above table that achievement of land acquisition, development and allotment was low as compared to its target except in cases of land acquisition in 2014-15 and land allotment in 2013-14. During 2014-15 the actual acquisition of land exceeded the target mainly due to resumption of *Gram Sabha* land of area 150.95 acre and transfer of Government land of area 1,494.39 acre for mega food park at Bareilly, milk processing plant at Lucknow and expansion of Naini industrial area at Allahabad.

## 2.2.6.4 Planning

#### Development of Industrial Areas without notifying under the Act-1976

The Department notified (September 2001) 123 industrial areas of UPSIDC as notified area. We noticed that against the 123 notified industrial areas of UPSIDC, it had developed 146 numbers of industrial areas as of March 2015. Thus, UPSIDC developed 23 additional industrial areas without notifying the areas by the Department.

UPSIDC accepted the audit observation and stated that proposal had been sent to the Department to get the new 23 industrial areas notified under the Act-1976. The fact remains that UPSIDC is working in areas not notified by the Department.

## 2.2.6.5 Acquisition of land

The land acquisition section of UPSIDC acquires land from *Gram Sabhas* and private land owners as per the provisions of the Land Acquisition Act, 1894 (LAA) and is responsible for conducting survey of the area, preparation of proposal, pursuance with Special Land Acquisition Officer (SLAO) and with the Department for notification and resolving the disputes with land owners regarding rates of compensation, etc. As on 31 March 2015, the UPSIDC had land area of 41,709.46 acres.

We noticed cases of dropping of land acquisition proposals resulting in deduction of acquisition charges by SLAO, blockage of funds with SLAO and delay in acquisition resulting in extra burden on UPSIDC as discussed below:

## Dropping of land acquisition proposals due to inadequate efforts

• UPSIDC dropped 51 land acquisition cases involving area of 7,554.39 acre in which ₹ 85.74 crore was blocked with SLAO as of 31 March 2015. We examined 21 out of 51 dropped cases. We noticed that UPSIDC suffered a loss of ₹ 10.11 crore on deduction of acquisition charges, besides blockage of ₹ 38.24 crore to be refunded by SLAO, in 11 out of 21 test checked cases. The main reasons for dropping of these 11 cases were failure of the UPSIDC in

Acquisition proposals were dropped due to incorrect assessment of feasibility resulted in loss ₹ 10.11 crore and blockage of funds of ₹ 38.24 crore assessment of feasibility of land acquisition, arrangement of funds and persuasions of farmers as detailed in **Appendix-2.27**.

In reply, UPSIDC accepted the audit observation and stated that out of 20 dropped cases, 18 cases were dropped after review of these cases under new Acquisition Policy 2011 of GoUP; one case was dropped due to rejection by the Divisional Committee; and one case was dropped due to shortage of fund. The reply is not acceptable as these cases were dropped due to failure of the UPSIDC in assessment of feasibility of land acquisition, arrangement of funds and persuasions with the farmers as per the records seen in audit.

• Further, it was also noticed that in one case, the land acquisition proceedings for Leather city, Hapur was quashed (July 2011) by the Hon'ble Supreme Court because notification under section 6 was issued after the prescribed period of one year. Thus, UPSIDC has incurred a loss of  $\gtrless$  13.20 crore on account of deduction of acquisition charges by SLAO besides blockage of  $\gtrless$  30.83 crore on account of compensation distributed among farmers as detailed in **Appendix-2.28**.

In reply, UPSIDC stated that in case of Leather city, Hapur, efforts are being made to get refund of blocked fund. The fact remains that UPSIDC incurred loss and blockage of fund in acquisition.

## Delay in acquisition of land

We examined three cases of land acquisition involving area of 1,642.472 acres out of 11 cases. We noticed that in one case, UPSIDC decided to establish a SEZ at Unnao near Kanpur for which land acquisition started in 2002. UPSIDC executed an agreement under *Karar Niyamawali, 1997* with land owners in 2007. However, the rate of compensation was approved in 2010 and its actual distribution started in 2011. Delay in distribution of compensation to land owners resulted in resentment of land owners forcing UPSIDC to declare, an ex-gratia of  $\overline{\mathbf{x}}$  seven lakh per *bigha*<sup>23</sup> for 1,100.562 acres private land amounting to  $\overline{\mathbf{x}}$  123.26 crore in July, 2014 to settle the issue. Thus, inordinate delay in land acquisition by ten years resulted in payment of ex-gratia to the land owners by UPSIDC.

In reply, UPSIDC did not furnish any reason for delay in acquisition of land.

## 2.2.6.6 Development of land

The development works on acquired land is carried out by Executive Engineers of Divisions which are headed by Chief Engineer at Headquarter. After the acquisition of land, the engineering section of UPSIDC develops land by constructing roads, electric supply facilities, water supply and sewerage facilities, parks, etc. in the industrial area after preparation of layout. Development works are funded by the UPSIDC.

During 2012-13 to 2014-15, UPSIDC developed only 190 acres of land against the target of 1,662 acre of land resulting in shortfall by 88.57 *per cent*.

In reply, UPSIDC stated that due to proposed revised Land Acquisition Bill in 2013, there was resistance by farmers for compensation package. Hence, even

UPSIDC suffered loss of ₹ 13.20 crore and blockage of fund of ₹ 30.83 crore due to issuance of time barred notification.

UPSIDC had to pay exgratia of ₹ 123.26 crore to land owners due to delay in land acquisition by 10 years and delay in distribution of compensation to land owners

<sup>&</sup>lt;sup>23</sup> One *bigha* is equal to 0.625 acre approx.

after acquisition of land at many places, development work could not be done due to protest of land owners.

During 2012-13 to 2014-15, UPSIDC executed 164 contract works valuing ₹ 275.61 crore in three Divisions (II, III and V). Out of this 46 works valuing ₹ 109.20 crore were selected for test check in audit. However, due to non-production of related records i.e., estimates and payment files, etc. by the engineering section of UPSIDC, the audit of 46 selected works contracts could not be vouchsafed.

## Maintenance of developed areas

Besides, development of industrial area, engineering section of UPSIDC also undertakes maintenance and upgradation work of existing industrial areas. As per clause 8.02 of Operating Manual 2011 read with Government Order, it has been decided that the UPSIDC will not take up the maintenance/ infrastructure development work from its fund in the areas which fall in the territorial jurisdiction of Municipal Bodies. We noticed that the UPSIDC incurred expenditure of ₹ 27.93 crore during 2012-13 to 2014-15 on maintenance and up-gradation work in the industrial area on which no expenditure was required to be incurred as per provisions made in clause 8.02 of Operating Manual 2011 (Appendix-2.29).

In reply, UPSIDC stated that in absence of proper maintenance by municipal bodies, essential works of maintenance has been done by it for which recovery will be made from allottees. The reply is not acceptable as no details of any efforts made towards recovery were furnished to audit.

## 2.2.6.7 Allotment of land

After development, the plots are transferred to Regional Offices by the Construction Divisions for allotment. During 2012-13 to 2014-15, UPSIDC fixed target of allotment of 1,890 acre of developed area against which 1,327 acres of land was allotted leaving 563 acres of land unallotted (30 *per cent*).

We selected allotment cases of three Regional Offices (Lucknow, Faizabad and Kanpur) out of twelve Regional Offices. UPSIDC did not provide a list of plots allotted by these Regional Offices during 2012-13 to 2014-15. Allotment cases relating to these Regional Offices were selected for test check from the minutes of the meetings of the Board of Directors. Besides, records of bulk allotment, land use changes, etc. at the HQs were also analysed in test checked records.

We noticed cases of violation of provisions of Government policy, violation of provisions of manual, undue favour to allottee, loss due to absence of penal provision in the Operating Manual and non-utilisation of land to optimum level as discussed in succeeding paragraphs:

## 2.2.6.7.1 Violation of provisions of Government policy/guidelines

## Loss of administrative charges

GoUP accorded sanction (October 2013) for transfer of 20 acre (80,960 sqm) of government land to UPSIDC for allotment to M/s Banaskantha District Cooperative Milk Producers Union Limited, Palanpur, Gujarat (allottee) at the rate of  $\overline{\mathbf{x}}$  4,800 per sqm for setting of dairy plant at Lucknow. Out of  $\overline{\mathbf{x}}$  4,800 per sqm,  $\overline{\mathbf{x}}$  2,200 per sqm was to be paid to the *Pashupalan Vibhag*,  $\overline{\mathbf{x}}$ 2,000 per

UPSIDC incurred ₹ 27.93 crore on maintenance of developed industrial areas from its fund which fall in the jurisdiction of Municipal Bodies

> UPSIDC did not retain ₹ 4.86 crore being administrative charges on transfer of land to an allottee

sqm was to be deposited in Lucknow Metro Fund<sup>24</sup> and ₹ 600 per sqm (12.5 *per cent*) was to be retained by the UPSIDC for meeting administrative charges of ₹ 4.86 crore.

We noticed that UPSIDC obtained (January 2014) possession of 20 acre of land from *Pashupalan Vibhag* and allotted (February 2014) to allottee. UPSIDC paid (December 2014) an amount of ₹ 38.86 crore to *Pashupalan Vibhag*. However, UPSIDC did not transfer ₹ 16.19 crore to Lucknow Metro Fund and also did not retain ₹ 4.86 crore for meeting its administrative charges in terms of Government directions (October 2013). This resulted in excess payment of ₹ 16.19 crore to *Pashupalan Vibhag* and loss of ₹ 4.86 crore to UPSIDC on account of administrative charges. Besides above, actual area of the land was found (January 2015) 18.28 acre (73,939.83 sqm) only as against 20 acres, but UPSIDC paid for 20 acre which resulted in excess payment of ₹ 1.54 crore<sup>25</sup> to *Pashupalan Vibhag*.

In reply, UPSIDC stated that land was acquired as per the Government order at the rates of  $\gtrless$  2,200 per sqm and it has taken possession of 20 acres of land from *Pashupalan Vibhag*, hence there was no loss.

The reply is not acceptable since as per G.O. dated October 2013, out of total  $\mathfrak{F}$  38.86 crore UPSIDC was required to deposit  $\mathfrak{F}$  17.81 crore to *Pashupalan Vibhag* and  $\mathfrak{F}$  16.19 crore was to be deposited with Lucknow Metro Fund and remaining  $\mathfrak{F}$  4.86 crore was to be retained by it to meet administrative expenditure. No reply in respect of taking possession of 18.28 acres of land against 20 acres due from *Pashupalan Vibhag*, which has also resulted in loss of  $\mathfrak{F}$  1.54 crore, was furnished.

## Excess contribution and non-recovery of acquisition charges

GoUP decided to establish a Theme Park at Agra. As per GoUP policy (November 2013), UPSIDC had to contribute only 20 *per cent* of the cost of land. UPSIDC entered into a Memorandum of Understanding (MoU) in August 2014 with M/s Kingdom Entertainment Private Limited for constitution of a Special purpose Vehicle (SPV) for establishment of a Theme Park at Agra. As per GoUP Order (May 2008), UPSIDC was to recover 12.5 *per cent* of cost of acquisition of land from the allottee but it did not made any such provision in the MoU.

We noticed that UPSIDC paid ₹ 534.15 crore to Agra Development Authority (₹ 342 crore) and to SLAO, Agra (₹ 192.15 crore) for the acquisition of land (1,059 acre) for Theme Park up to September 2015 instead of restricting its contribution to ₹ 106.83 crore (20 *per cent*) of land cost. For this, UPSIDC borrowed (October 2014) ₹ 450 crore at the interest rate of 13.20 *per cent* per annum from NOIDA Authority. Thus, UPSIDC made excess contribution of ₹ 427.32 crore being 80 *per cent* of total cost of land. Moreover, UPSIDC could not recover an amount of ₹ 53.42 crore from the SPV as acquisition charges being 12.5 *per cent* of cost of land.

UPSIDC did not restricts its investment to 20 *per cent* as per GoUP policy and failed to recover acquisition charges of ₹ 53.42 crore

<sup>&</sup>lt;sup>24</sup> Lucknow Metro Fund has been created by GoUP for financing the construction of Lucknow Metro.

<sup>&</sup>lt;sup>25</sup> 80,960 sqm *minus* 73,939.83 sqm =7,020.17 sqm; 7,020.17 sqm \* ₹ 2,200 per sqm =₹ 1,54,44,374

In reply, UPSIDC stated that Board has taken decision that all cost including interest will be recovered from SPV at the time of handing over of land to it. UPSIDC accepted the issue of administrative charges and stated that it would be put to the Board for final decision.

The fact remains that UPSIDC has invested 100 *per cent* of cost of land as against 20 *per cent* as provided in the GoUP Policy (November 2013) and administrative charges remained unrecovered till date (October 2015).

## 2.2.6.7.2 Violation of provisions of manual

## Undue favour by allotting commercial plot at industrial rate

Clause 2.09 (6) of Operating Manual, 2011 provides that rates of commercial plot is to be fixed at twice the rates of industrial plots. Clause 11.01 of the Operating Manual 2011 also states that allotment of commercial plots shall be made through biding, which may be single or double bid system.

UPSIDC allotted (August 2013) an industrial plot measuring 968 sqm at Sarojini Nagar, Lucknow to Lucknow Times (Allottee). The Allottee requested (September 2013) to change the above plot with commercial plot having area 1,400 sqm situated in Sarojini Nagar, Lucknow at industrial rate.

We noticed that UPSIDC instead of allotting the plot by inviting the bids after fixing the reserve price at double the industrial rate decided (December 2013) to allot the plot (C-8) at the industrial rate giving undue benefit to the allottee amounting to ₹ 55.02 lakh (1,400 sqm x ₹ 3,930 being difference of commercial and industrial rate).

In reply, UPSIDC stated that the Board decided (December 2013) to convert the commercial plot into industrial plot and to allot it to Lucknow Times at industrial rate.

Reply is not acceptable as the change in land use from commercial to industrial can be approved by Board of UPSIDA and not by Board of UPSIDC. A approval of UPSIDA was not obtained so far (October 2015).

## Loss due to non-conversion of industrial plot into commercial

UPSIDC invited bids (October 2011) for the allotment of a commercial plot measuring 608 sqm at Amousi Industrial Area. However, UPSIDC did not allot the plot to highest bidder (₹ 4,810 per sqm) in anticipation of getting higher rates.

We noticed that subsequently UPSIDC decided (March 2015) to allot the same plot at industrial rate (₹ 3,930 per sqm). This resulted in loss of ₹ 23.89 lakh (608 sqm \* ₹ 3,930 being difference of commercial and industrial rate).

In reply, UPSIDC stated that the plot was originally part of industrial plot and the proposal for conversion of the plot from industrial to commercial was put up (December 2011) to UPSIDA Board. UPSIDA Board decided to put up the complete proposal by sub-committee however the same was not done. It further stated that the decision to allot the aforesaid plot was taken (March 2015) by the UPSIDC Board in view of the fact that the plot was already encroached by the allottee.

UPSIDC allotted a commercial plot at industrial rates resulting in loss of ₹ 55.02 lakh

UPSIDC allotted a commercial plot at industrial rates resulting in loss of ₹ 23.89 lakh The reply confirms the fact that UPSIDC not only failed to pursue the matter of conversion of the plot from industrial to commercial but also failed in evacuating the encroacher and safeguarding its properties.

### Non-recovery of time extension fee

Clause 8.01 of Operating Manual 2011 provides for payment of time extension fee in case the production is not commenced within two years of allotment.

UPSIDC leased (August 2006) a plot measuring 38.0431 hectares to M/s Gujarat Ambuja Cement (allottee). Allottee applied time extension (July 2008) to UPSIDC along with request (November 2013) for waiver of fee for time-extension ₹ 76.17 lakh and interest ₹ 46.94 lakh (upto 30 November 2012) which was not accepted by the UPSIDC. The allottee started (February 2010) production without paying the time-extension fee.

The allottee filed a writ petition before Hon'ble High Court, Allahabad for waiver of time extension fee who ordered (October 2013) that the petitioner may make a comprehensive representation, raising his grievances before Managing Director, UPSIDC (MD) within two weeks from the date of order and MD has to take a decision within four weeks from the date of representation. The court further ordered that the parties shall abide by the decision of MD, UPSIDC. Subsequently, the allottee represented (6 November 2013) to MD but no order has been passed by MD till date. The allottee is yet to deposit the time extension fee and interest resulting in loss of ₹ 1.23 crore to the UPSIDC.

UPSIDC accepted the observation and stated that further action in the matter of time-extension fee is being taken.

The reply confirms the fact that UPSIDC failed to take a decision on time extension fee even after lapse of two years from the date of issue of order by Hon'ble High Court which has resulted in undue favour to the allottee.

## 2.2.6.7.3 Undue favour to the allottee

Construction of building on the land leased by UPSIDC is governed by Building Regulations 2004 (Regulation 2004). As per clause 3.71.3 of Regulation 2004, a Floor Area Ratio (FAR) of 1.5 was admissible for the Hotel Project. We noticed that UPSIDC extended undue favour to an allottee by allowing (November 2008) a FAR of 2.15 for Hotel Projects on the basis of the same being admissible in the Building regulation of Greater NOIDA.

In reply, UPSIDC stated that higher FAR was allowed to the allottee on his request. The reply is not acceptable as UPSIDC should allow FAR as admissible in its Building regulation and not as per the request of the allottee. Records also indicate non applicability of Greater NOIDA Building regulations in UPSIDC.

#### 2.2.6.7.4 Loss due to absence of penal provision in the Operating Manual

Operating Manual/Building Regulation applicable to UPSIDC provided for construction of building by the lessees after approval of building plan by the UPSIDC. Building Regulations of other industrial development authorities<sup>26</sup> provided that if the lessee undertakes construction without applying for

UPSIDC did not recover time extension fee despite order of Hon'ble High Court

UPSIDC extended undue favour to an allottee by allowing FAR of 2.15 instead of admissible FAR of 1.5

<sup>&</sup>lt;sup>26</sup> NOIDA, Greater NOIDA, YEIDA and LIDA

approval of building plan, a compounding charges of ₹ 1,000 per sqm of the covered area shall be levied. However, Operating Manual/Building Regulation of UPSIDC did not contain similar penal provisions.

In test checked cases of allotment, we noticed that UPSIDC allotted (November 2006) land measuring 1,468.28 acres (59.42 lakh sqm) to Rosa Power Supply Company Limited (RPSL) which constructed the plant and started production in December 2009 but submitted Building Plan to UPSIDC in April 2012 which is yet to be approved by UPSIDC. However, in absence of any penal provision in Operating Manual/Building Regulation in UPSIDC, it failed to impose penalty on covered area of 2,04,864 sqm.

UPSIDC accepted the fact that penalty could not be imposed due to absence of any such provisions in the Building Regulation.

## 2.2.6.7.5 Non-utilisation of developed land

The Industrial and Investment Policies of GoUP envisaged to accelerate industrial development in the State. It was, therefore, necessary for UPSIDC to ensure that at least the developed industrial areas are being optimally utilised.

• We noticed that in 75 out 146 industrial areas, 1,658.73 acre of developed industrial land was un-allotted as on March 2015. We further noticed that in nine industrial areas the percentage of un-allotted industrial land (1,092.65 acre) ranged from 36 *per cent* to 100 *per cent*. This resulted in not only hampering the growth of industries in the State but also blockage of ₹ 814.41 crore (Appendix-2.30).

In reply, UPSIDC stated that allotted plots are cancelled due to default in the compliance to the terms and conditions of lease agreements committed by the allottee. The fact remains that a substantial part of developed industrial areas is not being utilised.

Policy 2012 stipulates that land of sick and locked out units will be included in land bank.

• We further observed that in 88 industrial areas of UPSIDC, 3,999.61 acre of allotted industrial land remained unutilised due to units being sick/closed as on 31 March 2015. We further noticed that in 19 industrial areas the percentage of unutilised industrial land (1,846.13 acre valuing ₹ 1,098.16 crore) by sick/closed units ranged from 51 *per cent* to 100 *per cent* (Appendix-2.31). However, UPSIDC did not make any effort to include these areas in its land bank as per Policy 2012.

In reply, UPSIDC stated that it had no policy to ensure the utilisation of plots of sick/closed units. The reply is not acceptable because Policy 2012 clearly stipulates to include land of sick/closed units in the land bank.

## **Recommendations:**

• UPSIDC should make efforts to ensure timely acquisition of land to avoid loss and blockage of funds.

• It should make efforts to recover the maintenance charges from the allottess of the areas transferred to Local Bodies.

Total 1,658.73 acre of developed industrial land was un-allotted as of March 2015

Total 3,999.61 acre of allotted industrial land remained unutilised due to units being sick/closed

(7 in arora)

• It should ensure that all developed land are allotted in time and monitor effective utilisation of allotted lands.

• The land pertaining to sick/closed units should be included in its land bank as per Policy 2012.

2.2.7 Gorakhpur Industrial Development Authority

#### 2.2.7.1 Organisational Structure

The management of GIDA is vested in a Board headed by Chairman. Chief Executive Officer is the executive head of the Authority and is assisted by Additional/ Deputy Chief Executive Officer and General Manager (Finance) for discharging day to day activities as detailed in **Appendix-2.32**.

#### 2.2.7.2 Finance Section

#### **Financial Status**

As per section 22 (1) of Act-1976 the GIDA shall maintain proper accounts and other relevant records and prepare annual statement of accounts including the Balance Sheet in such form as the State Government may specify. We noticed that GIDA has prepared its annual accounts upto 2013-14 and accounts for 2014-15<sup>27</sup> are yet to be prepared. The financial status of GIDA as per their Balance Sheet of 2012-13 and 2013-14 is given in table-2.2.5 as below:

## Table 2.2.5: Details of financial status of GIDA for the year2012-13 and 2013-14

|  |         | ( <b>x</b> in crore) |
|--|---------|----------------------|
| Particulars                              | 2012-13 | 2013-14              |
| (A) Sources of Funds                     |         |                      |
| Capital Contribution                     | 15.00   | 15.00                |
| General Fund                             | (5.96)  | (5.69)               |
| Grant for Food Park (from Central Govt.) | 0.81    | 0.81                 |
| Unsecured Loans & Advances               | 10.00   | 10.00                |
| Total                                    | 19.85   | 20.12                |
| (B) Application of funds                 |         |                      |
| Fixed Assets                             | 7.99    | 8.24                 |
| Site Development Projects                | 27.04   | 35.19                |
| Investments & FDRs with Banks            | 13.05   | 14.25                |
| Net Current Assets                       | (28.23) | (37.56)              |
| Total                                    | 19.85   | 20.12                |

(Source: Annual Accounts of GIDA)

#### Non-repayment of loan

Department had provided loan / grant for specific purposes. Department on request of GIDA sanctioned (November 2006) loan of ₹ 9.28 crore for

<sup>&</sup>lt;sup>27</sup> GIDA has not prepared Balance Sheet for the year 2014-15

development of four schemes<sup>28</sup> at the interest rate of 15 *per cent* per annum with rebate of 3.5 *per cent* on timely repayment within ten years.

We noticed that despite having sufficient fund GIDA did not repay the loan which resulted in liability of ₹ 11.60 crore towards interest on loan as on March 2015. Further, the fund was diverted for construction of 132 KV substation instead of developing its four schemes on the direction (November 2007) of Industrial Development Commissioner.

In reply, GIDA stated that pursuance for conversion of loan into interest free loan/ grant was being made (March 2007) to the Department. Reply is not acceptable as the Department had already denied (April 2007) the waiver of interest of the loan.

#### 2.2.7.3 Physical Status

The physical status of various activities of GIDA regarding land acquisition, development and allotment is given in table-2.2.6 as below:

# Table 2.2.6: Details of physical status of land acquisition, development and allotment

| (figures in acre) |                  |             |        |             |                |             |  |  |  |  |
|-------------------|------------------|-------------|--------|-------------|----------------|-------------|--|--|--|--|
| Year              | Land Acquisition |             | Land   | Development | Land Allotment |             |  |  |  |  |
|                   | Target           | Achievement | Target | Achievement | Target         | Achievement |  |  |  |  |
| 2012-13           | 0                | 0           | 0      | 0           | 0              | 0.00        |  |  |  |  |
| 2013-14           | 0                | 0           | 0      | 22          | 0              | 0.00        |  |  |  |  |
| 2014-15           | 0                | 152         | 0      | 0           | 0              | 197.10      |  |  |  |  |

(Source: Progress report)

It is evident from the above table that GIDA did not fix any target for land acquisition, its development and allotment during 2012-13 to 2014-15.

### 2.2.7.4 Planning

GIDA has notified area of 21,106.42 acres. It was necessary for GIDA to prepare a Plan Regulation and Development Plan for proper development of the area. We noticed that GIDA did not prepare Plan Regulation even after 26 years of its constitution. GIDA prepared Development plan 2012-2032 in July 2015 i.e. with a delay of three years. Thus, there was no development plan in force during 2012-13 to 2014-15. No Reply for delay was furnished by GIDA.

#### 2.2.7.5 Acquisition of land

GIDA resumes/acquires land from *Gram Sabha* and private land owners under the provisions of Land Acquisition Act, 1894 (LAA) and is responsible for conducting survey of the area, preparation of proposal, pursuance with SLAO and with the Department for notification and resolving the disputes with land owners regarding compensation rates or other. The acquisition of land is carried out by land acquisition section headed by General Manager (Administration). It had acquired land of 1,537 acres up to 31 March, 2012. During last three years ending March 2015, no physical target was fixed for land acquisition and achievement of land acquisition was 152 acres. Out of nine ongoing land acquisition cases involving 846.20 acres area, five cases involving area of 795 acres were test checked in audit. Audit findings are discussed below.

Despite having sufficient fund, GIDA did not repay the GoUP loan which resulted in liability of ₹ 11.60 crore towards interest

<sup>&</sup>lt;sup>28</sup> Sahjanwa Awasiya Yojana ₹ 4.79 crore, Sansthagat Kshetra Vikas Yojana ₹ 2.83 crore, Const. of master drain in industrial sector 13 & 15 ₹ 0.90 crore & Textile Park Yojana ₹ 0.76 crore

### Inordinate delay in acquisition of land

We during audit noticed cases of delay in acquisition of land in two villages i.e., *Harraiya Kanoongo* and *Kaleshar* due to submission of incomplete proposal to SLAO and non-settlement of disputes with land owners resulting in blockage of fund of  $\gtrless$  25. 64 crore, delay in acquisition of land of another two villages i.e., *Pipra* and *Tenuhari* due to non-settlement of disputes with land owners despite incurring extra burden of  $\gtrless$  3.76 crore on account of payment of ex-gratia.

In reply, GIDA stated that due to dispute with land owners and litigations the land could not be acquired. The reply confirms the fact that GIDA failed in proper persuasion of land acquisition proceedings which has resulted in extra burden of  $\gtrless$  3.76 crore to GIDA.

#### 2.2.7.6 Development of land

GIDA after acquisition of land is responsible for preparation of layout plan and execution of development works involving construction of roads, drains, parks, electrical supply, water supply and sewerage system. The development works is carried out by Construction & Maintenance Section of GIDA which is headed by General Manager (Construction & Maintenance). GIDA executes the development works by allotting the works to government construction agency on deposit work basis after allowing centage charges. Out of 1,537 acres of land acquired, GIDA had developed 1,250 acres of land up to 31 March 2012. During 2012-13 to 2014-15, GIDA did not fix any physical target for development of land and it has developed only 22 acres of land during 2013-14.

In reply, GIDA stated that due to court cases on acquisition of land of three villages and disputes with farmers on acquired land, the development could not be done. The reply confirms the fact that GIDA failed to settle the dispute with farmers which resulted in non-development of land in position. Moreover it did not fix any target of development during last three years.

## 2.2.7.7 Allotment of land

GIDA had allotted 687.31 acres of Industrial land up to 31 March, 2012. During the year 2012-13 to 2014-15, GIDA did not fix physical target for allotment of land and it allotted 197.10 acres of industrial land till March 2015. There was no allotment of industrial plots in 2012-13 and 2013-14 and details of allotment and allotment files for the year 2014-15 were not furnished to audit. However, during audit we noticed seven bulk allotment cases having area of 507.24 acres upto 31 March 2015 out of which four cases having area of 360.20 acres were test checked in audit.

We noticed that Department under Government order (July 2006) had allowed various benefits to M/s Gallant Ispat Limited (GIL) in allotment of land. IDC directed (August 2006) GIDA not to recover administrative charges, overhead charges, lease rent, interest and peripheral development charges from GIL and submit the details of loss incurred by GIDA to Department for reimbursement. GIDA calculated the loss of  $\gtrless$  4.15 crore and submitted (August 2006) the same to Department. We noticed that the same has not been reimbursed by the Department till March 2015.

Delay in acquisition of land due to submission of incomplete proposal to SLAO and non-settlement of disputes with land owners resulted in blockage of fund ₹ 25. 64 crore and extra burden ₹ 3.76 crore on GIDA

GIDA failed to pursue GoUP for reimbursement of ₹4.15 crore being expenses incurred in allotment of land to M/s Gallant Ispat Limited

### 2.2.7.8 Monitoring of the functions of GIDA

We observed that no target for acquisition, development and allotment of land was fixed to attain its objectives and there was less acquisition and very less development indicating weak monitoring by higher authorities and Board. No separate reporting was made regarding units constructed and units under production to the Board, thus utilisation of land could not be ascertained.

#### **Recommendations:**

• GIDA should prepare Plan Regulations as required by the Act-1976 and get it approved by the Department.

• It should fix the target for acquisition of land and ensure its development and allotment to promote industrialisation.

• It should also make efforts to ensure timely acquisition of land to avoid loss and blockage of funds.

2.2.8 Lucknow Industrial Development Authority (LIDA)

#### 2.2.8.1 Organisation Structure

The management of LIDA is vested with a Board headed by Chairman. Chief Executive Officer is the executive head of LIDA and is assisted by Additional Chief Executive Officer, Senior Manager (Project), Town Planner, *Tehsildar* and Senior Finance and Accounts Officer as detailed in **Appendix-2.33**.

#### 2.2.8.2 Finance Section

#### Financial Status

As per section 22 (1) of Act-1976 the LIDA shall maintain proper accounts and other relevant records and prepare annual statement of accounts including the Balance Sheet in such form as the State Government may specify. We noticed that LIDA has prepared its annual accounts upto 2013-14 and accounts for 2014-15<sup>29</sup> are yet to be prepared. The financial status of LIDA as per their Balance Sheet of 2012-13 and 2013-14 is given in table-2.2.7 as below:

Table 2.2.7: Details of financial status of LIDA for the year2012-13 and 2013-14

|                                   |         | (₹ in crore) |
|-----------------------------------|---------|--------------|
| Particulars                       | 2012-13 | 2013-14      |
| (A) Liabilities                   |         |              |
| Surplus Fund                      | (8.55)  | 2.79         |
| Loan from GoUP                    | 41.00   | 41.00        |
| Loan from HUDCO                   | 23.76   | 19.62        |
| Advance from UPSIDC               | 0.20    | 0.20         |
| Advance for Sale of land          | 19.79   | 18.93        |
| Current Liabilities               | 9.44    | 17.29        |
| Total                             | 85.64   | 99.83        |
| (B) Assets                        |         |              |
| Fixed Assets                      | 0.14    | 0.14         |
| Investments                       | 19.55   | 22.78        |
| Work in progress                  | 64.79   | 76.81        |
| Cash at bank                      | 1.09    | 0.03         |
| Loans & Advances                  | 0.05    | 0.05         |
| Tax Deducted at Source            | 0.02    | 0.02         |
| Total                             | 85.64   | 99.83        |
| (Source: Annual Accounts of LIDA) |         |              |

(Source: Annual Accounts of LIDA)

<sup>&</sup>lt;sup>29</sup> LIDA has not prepared Balance Sheet for the year 2014-15

### Non-repayment of loan

LIDA received ₹ 41 crore during December 2005 to March 2008 from GoUP as short term loan which was repayable within five years along with interest at the rate ranging between 18 and 19 *per cent* per annum, including penal interest, if due. LIDA requested (September 2007) the GoUP to convert the loan into seed capital or extend repayment period to eight years after making it interest free loan which was rejected by the Government (August 2008).

We noticed that repayment of principal amount and interest was not made by LIDA up to March 2015. This resulted in an outstanding liability of ₹ 97.19 crore (principal ₹ 41 crore and interest ₹ 56.19 crore) as on 31 March 2014.

In reply, LIDA stated that the main reason for non-refund of Government loan was due to not having any definite income by the Authority.

Reply is not acceptable as the amount of ₹ 8.34 crore refunded by the SLAO was not deposited in the Government account and kept in fixed deposit, which otherwise could have minimised the liability of Government loan to that extent.

## 2.2.8.3 Physical Status

The physical status of LIDA regarding land acquisition, development and allotment is given in table-2.2.8 below:

#### 

| (ngures in acre) |        |             |        |             |                |             |  |  |  |
|------------------|--------|-------------|--------|-------------|----------------|-------------|--|--|--|
| Year             | Land   | Acquisition | Land   | Development | Land Allotment |             |  |  |  |
|                  | Target | Achievement | Target | Achievement | Target         | Achievement |  |  |  |
| 2012-13          | 500    | 0           | 80     | 0           | 100            | 25          |  |  |  |
| 2013-14          | 500    | 0           | 0      | 0           | 148            | 0           |  |  |  |
| 2014-15          | 812    | 0           | 0      | 0           | 0              | 0           |  |  |  |
| ( <b>a</b> )     |        |             |        |             |                |             |  |  |  |

(Source: Progress reports)

It is evident from the above table that LIDA did not fix any target for land development during 2013-14 and 2014-15 and for allotment in 2014-15. Moreover, the achievement of targets in all the three years was negligible.

## 2.2.8.4 Planning

LIDA has notified area of 74,120.12 acres. It was necessary for LIDA to prepare a Plan Regulation and Master Plan for proper development of the area. We noticed that LIDA prepared Plan Regulation in 2013 which was yet to be approved by the Department. However, it failed in finalising the Master Plan for its notified area even after ten years of its constitution, resulting in non-achievement of its objective of industrial development of the area.

In reply, LIDA stated that Master Plan has been approved by the Board of Directors and sent to Government for approval. The reply confirms the fact that LIDA failed to finalise the Master Plan even after ten years of its constitution.

## 2.2.8.5 Acquisition of land

LIDA resumes/acquires land from *Gram Sabha* and private land owners under the provisions of LAA and is responsible for conducting survey of the area, preparation of proposal, pursuance with SLAO and with the Department for

Instead of paying government loan, LIDA kept funds in fixed deposits notification and resolving the disputes with land owners regarding compensation rates or other. The acquisition of land is carried out by land acquisition section headed by *Tahsildar*. It had acquired land of 279.48 acres up to 31 March 2012 which is disputed and case is pending in Hon'ble Supreme Court. During April 2012 to March 2015, LIDA could not acquire any land despite fixing a target of 1,812 acres. Thus, there was no achievement against the targets. LIDA had four ongoing land acquisition cases in *Natkur, Miranpur Pinwat, Banthra Sikandarpur* and *Kurauni* villages involving an area of 1,985.14 acres and all the four cases were test checked in audit. Audit findings are discussed below.

## Delay in acquisition of land

We noticed that LIDA could not acquire land as the acquisition of land *in* Natkur, Miranpur Pinwat and Banthra Sikandarpur villages was quashed by Hon'ble High Court due to delay in issuance of notification u/s 6/17 by the Department and non- preparation of Master Plan. This has resulted in loss of ₹ 7.06 crore on account of deduction of acquisition charges by SLAO. Moreover, an amount of ₹ 6.45 crore was blocked in resumption of Gram Sabha land due to delay in survey and planning for its utilisation.

In reply, LIDA stated that notification under section 4/17 and 6/17 was issued by the Department for acquisition for planned industrial development. It further stated that survey was done for utilisation of *Gram Sabha* land and the same would be put up in next Board meeting.

The reply is not acceptable as notification was quashed by Hon'ble High Court due to delay in issuance of notification and preparation of master Plan for which LIDA and the Department were responsible resulting in deduction of acquisition charges of  $\mathcal{F}$  7.06 crore. Further, LIDA could not take decision for utilisation of *Gram Sabha* land even after lapse of three years resulting in blockage of  $\mathcal{F}$  6.45 crore.

## 2.2.8.6 Development of land

LIDA after acquisition of land is responsible for preparation of layout plan and execution of development works involving construction of roads, drains, parks, electrical supply, water supply and sewerage system. Development of land is carried out by development section headed by Senior Manager (Project). LIDA has not developed any land out of available land of 279.48 acre up to 31 March 2012. During 2012-13, it had fixed target of development of 80 acres and did not fix any target during 2013-14 and 2014-15 and there was no development of land during 2012-13 to 2014-15.

During 2012-13 to 2014-15, it undertook only one development work on disputed land in *Karauni* village for establishing of IT park which could not be developed due to quashing of land acquisition resulting in abandoning the IT park scheme and expenditure of ₹ 47.50 lakh incurred on it proved to be infructuous.

In reply, LIDA stated that the decision of Hon'ble High Court, Lucknow Bench has not given its verdict when the scheme was launched and the expenditure of ₹ 47.50 lakh was incurred on advertisement of the scheme.

The fact remains that the scheme was launched on land which was under litigation.

Delay in acquisition of land resulted in loss of ₹ 7.06 crore and blockage of funds ₹ 6.45 crore

## 2.2.8.7 Allotment of land

Allotment of land is done by allotment section headed by Senior Manager (Project). LIDA has not allotted any land up to 31 March 2012. During 2012-13 and 2013-14 LIDA had fixed the target of allotment of 100 acres and 140 acres respectively and did not fix the target for the year 2014-15 and it has allotted only 25 acres of land indicating shortfall in achievement of targets.

## 2.2.8.8 Monitoring of the functions of LIDA

LIDA was constituted in 2005. There was no proper system of monitoring the functions. The purpose of constitution of LIDA for planned development of area was not fulfilled which indicates improper monitoring.

## **Recommendations:**

- LIDA should finalise its Master Plan at the earliest.
- It should make efforts to ensure timely acquisition of land to avoid loss and blockage of funds.

• It should also ensure clear title of land before incurring expenditure on development of land.

### 2.2.9 Conclusion and recommendations

## Infrastructure and Industrial Development Department (Department)

• The Department did not prescribe guidelines for time bound acquisition of land for industrial use in pursuance of the Infrastructure and Industrial Investment Policy 2012. This has resulted in delay in acquisition of land by the authorities.

**Recommendation**: The Department should issue necessary guidelines to Authorities/UPSIDC to complete the process of land acquisition in a time bound manner.

• The Department failed to approve the regulations prepared by the Authorities in pursuance of the Uttar Pradesh Industrial Area Development Act, 1976 (Act-1976) as of 31 March 2015.

**Recommendation:** The Department should expedite approval of all regulations submitted by Authorities.

• The Department failed to put in place a monitoring mechanism in pursuance of the Act-1976. It neither prescribed any periodical Reports/Returns/Accounts to be submitted by the Authorities nor ensured proper implementation of the Master plan/Development plan by the Authorities/ UPSIDC.

**Recommendation:** The Department should develop a mechanism for proper monitoring and control over the activities of Authorities/UPSIDC to achieve planned, effective and efficient development of industrial areas.

## U.P. State Industrial Development Corporation Limited (UPSIDC)

• UPSIDC failed to make proper assessment of feasibility of land acquisition, arrangement of funds and persuasions with the farmers leading to dropping of many land acquisition proposals resulting in loss on account of deduction of acquisition charges by SLAO amounting to ₹ 10.11 crore and blockage of funds of ₹ 38.24 crore.

**Recommendation:** UPSIDC should make efforts to ensure timely acquisition of land to avoid loss and blockage of funds.

• UPSIDC incurred expenditure of  $\gtrless$  27.93 crore during 2012-13 to 2014-15 on maintenance and up-gradation work in the industrial areas which was not permissible as per Operating Manual.

**Recommendation:** UPSIDC should make efforts to recover the maintenance charges from the allottess of the areas transferred to Local Bodies.

• UPSIDC failed to achieve its target of allotment of developed land. Moreover, 1,092.65 acre of developed land valuing ₹ 814.41 crore remained unallotted and 1,846.13 acre of allotted land valuing ₹ 1,098.16 crore remained unutilised due to allottee units being sick/closed as of 31 March 2015.

**Recommendation**: UPSIDC should ensure that all developed land are allotted in time and monitor effective utilisation of allotted lands. Further, the land pertaining to sick/closed units should be included in its land bank as per Policy 2012.

## Gorakhpur Industrial Development Authority (GIDA)

• GIDA did not prepare the Plan Regulations for development of notified areas as per Act-1976.

**Recommendation**: GIDA should prepare Plan Regulations as required by the Act-1976 and get it approved by the Department.

• GIDA did not fix any target for acquisition of land, its development and allotment during last three years.

**Recommendation**: GIDA should fix the target for acquisition of land and ensure its development and allotment to promote industrialisation.

• Due to improper persuasion of land acquisition proceedings, an amount of ₹ 25.64 crore remained blocked.

**Recommendation**: GIDA should make efforts to ensure timely acquisition of land to avoid loss and blockage of funds.

## Lucknow Industrial Development Authority (LIDA)

• LIDA could not finalise its Master Plan for development of notified areas even after lapse of ten years of its constitution.

Recommendation: LIDA should finalise its Master Plan at the earliest.

• LIDA did not acquire any land during last three years and incurred loss in land acquisition besides blockage of funds.

**Recommendation**: LIDA should make efforts to ensure timely acquisition of land to avoid loss and blockage of funds.

• LIDA did not develop any land and incurred infructuous expenditure on taking up the development works on disputed land.

**Recommendation**: LIDA should ensure clear title of land before incurring expenditure on development of land.

**Department of Additional Source of Energy** 

2.3 Long Paragraph on Implementation of Off-Grid Renewable Energy Projects by Uttar Pradesh New and Renewable Energy Development Agency

2.3.1 Introduction

Renewable Energy can be either grid connected or off-grid. Under grid-connected, projects are connected to the conventional electricity grid and the energy generated is fed into the grid while under off-grid projects, the energy generated is not fed into the grid but is used for local requirement.

Uttar Pradesh is an energy deficient State and the shortage of electricity ranged between 11.34 *per cent* and 21.63 *per cent* during 2008-09 to 2014-15 which is far above the national deficit of 3.6 *per cent*.

As on July 2015, out of total installed capacity of 15,721.80 MW of energy in the State, share of grid-connected renewable energy was only 989.86 MW (6.30 *per cent*). Of this, the contribution of the State was only 25.10 MW (2.54 *per cent*) and remaining 964.76 MW (97.46 *per cent*) was installed by private sector.

The Government of Uttar Pradesh (GoUP), with the objectives of promoting new and renewable energy, setup (1983) an agency named Uttar Pradesh New and Renewable Energy Development Agency (UPNEDA) under Department of Additional Source of Energy, GoUP. UPNEDA is working as a nodal agency for the State in the field of Renewable Energy (RE) Sector.

During 2007-08 to 2014-15 a total of ₹ 452.62 crore was received by UPNEDA from GoUP and Ministry of New and Renewable Energy (MNRE). Out of this ₹ 448.69 crore (99.13 *per cent*) was received for implementation of off-grid projects. Thus, the main focus of UPNEDA during 2007-08 to 2014-15 was on implementation of off-grid power projects.

2.3.2 Organisational Structure

The Executive Committee of UPNEDA is headed by Chairman, Secretary to GoUP, Department of Additional Sources of Energy. The Director (nominated by the State Government) is the Chief Executive Officer of UPNEDA. The organisational set up of UPNEDA has been depicted in **Appendix-2.34**.

2.3.3 Audit Objectives

The objectives of the audit were to ascertain, whether:

• financial management was adequate and funds were utilised economically, effectively & efficiently;

- planning for exploitation of solar energy was adequate and effective;
- schemes were implemented timely and effectively; and
- monitoring mechanism and supervision was adequate.

2.3.4 Audit Criteria

The criteria of audit were drawn from the following sources:

• Guidelines of the various projects, financial sanction of GoI/State Government, Standard procedure for award of work and their management;

- Departmental orders, circulars etc. issued from time to time; and
- Progress reports, physical verification reports, review reports, utilisation certificates etc.

## 2.3.5 Scope and Methodology of Audit

The audit was conducted during May 2014 to October 2014, April 2015 to May 2015 and 1 July 2015 to 9 July 2015 covering various aspects relating to implementation of off-grid Renewable Energy projects by UPNEDA during 2007-08 to 2014-15. This includes Solar Street Lights (SSLs), Solar Power Packs (SPs), Solar Home Lights (SHLs), Solar Power Plants (SPPs), Solar Water Heater (SWHs), Biogas etc.. Audit examination involved scrutiny of records of Headquarter office of UPNEDA to examine 100 *per cent* cases of procurement of SSLs, SPs, SHLs, SWHs, Biogas, and 65 *per cent* of SPPs.

Audit Methodology included explaining the audit objectives to the Management of UPNEDA during entry conference held on 8 July 2014, scrutiny of records, interaction with the personnel of the auditee organisation, raising of audit queries and issue of long paragraph to the Management for comments.

The long paragraph was issued (August 2015) to the UPNEDA and the Government. The reply of UPNEDA has been received (October 2015) and suitably incorporated in the Report. An Exit Conference was held on 22 July 2015 with Director of UPNEDA to discuss the audit findings. The outcome of the exit conference has been suitably incorporated in the Report. The reply of the Government is awaited (October 2015).

Audit Findings

#### 2.3.6 Financial status

During 2007-08 to 2014-15 a total of ₹ 452.62 crore was received by UPNEDA from GoUP (₹ 344.73 crore) and MNRE (₹ 107.89 crore). Out of this ₹ 448.69 crore was received for implementation of off-grid projects against which an amount of ₹ 365.49 crore was actually spent as summarised in table-2.3.1 and also detailed in **Appendix-2.35**.

## Table-2.3.1: Fund received and expenditure made during2007-08 to 2014-15 under off-grid projects

(₹ in crore)

| Off-Grid Projects |             |      |                                      |      |                          |  |                          |             |       |
|-------------------|-------------|------|--------------------------------------|------|--------------------------|--|--------------------------|-------------|-------|
| Year              | Particulars | SSL  | Solar<br>Power<br>Pack <sup>30</sup> | SHL  | Solar<br>Power<br>Plants | Mini-<br>Grid<br>Power<br>plant <sup>1</sup> | Solar<br>Water<br>Heater | Bio-<br>Gas | Total |
| 1                 | 2           | 3    | 4                                    | 5    | 6                        | 8  | 7                        | 9           | 10    |
| 2007-08           | Receipt     | 1.67 | -                                    | 1.92 | 0                        | -  | 0.05                     | -           | 3.64  |
| 2007-08           | Expenditure | 1.67 | -                                    | 1.92 | 0                        | -  | 0.05                     | -           | 3.64  |

<sup>30</sup> Bio-gas started in 2010-11, Mini-grid in 2011-12 and for Solar Power Packs one time fund was received in 2014-15.

| 1       | 2                     | 3      | 4      | 5     | 6     | 8    | 7    | 9    | 10     |
|---------|-----------------------|--------|--------|-------|-------|------|------|------|--------|
| 2008-09 | Receipt               | 4.02   | -      | 0     | 0     | -    | 1.15 | -    | 5.17   |
| 2008-09 | Expenditure           | 4.02   | -      | 0     | 0     | -    | 0.08 | -    | 4.1    |
| 2009-10 | Receipt               | 4.61   | -      | 8.84  | 7.26  | -    | 0.44 | -    | 21.15  |
| 2009-10 | Expenditure           | 4.61   | -      | 8.84  | 7.26  | -    | 0.31 | -    | 21.02  |
| 2010-11 | Receipt               | 28.84  | -      | 18.51 | 16.46 | -    | 0.58 | 1.25 | 65.64  |
| 2010-11 | Expenditure           | 28.84  | -      | 18.51 | 9.42  | -    | 0.55 | 0.27 | 57.59  |
| 2011-12 | Receipt               | 35.45  | -      | 0.95  | 4.04  | 2.14 | 0.91 | 0.25 | 43.74  |
| 2011-12 | Expenditure           | 35.34  | -      | 0.95  | 4.01  | 0.84 | 0.89 | 0.54 | 42.57  |
| 2012-13 | Receipt               | 53.85  | -      | 0     | 0.82  | -    | 2    | 0    | 56.67  |
| 2012-15 | Expenditure           | 53.85  | -      | 0     | 0.82  | -    | 0.16 | 0.47 | 55.3   |
| 2013-14 | Receipt               | 44.64  | -      | 0     | 0     | -    | 0    | 0.40 | 45.04  |
| 2013-14 | Expenditure           | 44.64  | -      | 0     | 0     | -    | 0.42 | 0.40 | 45.46  |
| 2014-15 | Receipt               | 61.38  | 111.09 | 34.59 | 0     | -    | 0    | 0.58 | 207.64 |
| 2014-15 | Expenditure           | 31.57  | 87.43  | 16.23 | 0     | -    | 0    | 0.58 | 135.81 |
|         | Total Fund received   | 234.46 | 111.09 | 64.81 | 28.58 | 2.14 | 5.13 | 2.48 | 448.69 |
|         | Actual<br>Expenditure | 204.54 | 87.43  | 46.45 | 21.51 | 0.84 | 2.46 | 2.26 | 365.49 |

(Source: Information furnished by UPNEDA)

It is evident from the above table that most of the expenditure incurred was on solar street lights and solar power packs only. Besides, the above very less expenditure was incurred on other components such as wind energy (₹ 0.25 crore) and Training and Promotional activities (₹ 3.67 crore) during the same period.

## 2.3.7 Physical status of projects

UPNEDA prepares its annual plan of expenditure for the works on RE and sends it to GoUP for making provision in the State Budget. For obtaining Central Finance Assistance (CFA), it prepares proposals for different off-grid projects and sends it to MNRE for approval. After getting approval from MNRE the execution of works are carried out by UPNEDA. The physical target & achievements of the projects are detailed in table-2.3.2.

Table 2.3.2: Target, achievement and shortfall of off-grid projectsduring 2007-08 to 2014-15

| CI         |                                      | Tourset               | Achievencent               | Shortfall |                |  |
|------------|--------------------------------------|-----------------------|----------------------------|-----------|----------------|--|
| SI.<br>No. | Particulars                          | Target<br>(in number) | Achievement<br>(in number) | Number    | Per<br>centage |  |
| Α          | Solar Projects                       |                       |                            |           |                |  |
| 1          | Solar Street Lights                  | 157059                | 142310                     | 14749     | 9.39           |  |
| 2          | Solar Power Packs                    | 42181                 | 40918                      | 1263      | 2.99           |  |
| 3          | Solar Home Lights                    | 77809                 | 69585                      | 8224      | 10.57          |  |
| 4          | Power Plants                         |                       |                            |           |                |  |
|            | (i)Solar Power Plant                 | 669                   | 634                        | 35        | 5.23           |  |
|            | (ii) Mini-grid Solar<br>Power Plants | 47                    | 23                         | 24        | 51.06          |  |
| 5          | Solar Water Heaters                  | 22.29lakh/LPD         | 14.81 lakh/LPD             | 7.48      | 33.55          |  |
| В          | Non-Solar Projects                   |                       |                            |           |                |  |
| 6          | Biogas                               | 2500                  | 2311                       | 189       | 7.56           |  |

(Source: Records furnished by UPNEDA)

It is evident from the above table that the shortfall in achievement of physical targets in respect of off-grid projects ranged between 3 and 51 *per cent*. The status of functioning of SSLs, SPs, SHLs, SPPs and Bio-gas were not made available to audit though called for (August 2015).

2.3.8 Planning

Considering the deficit of energy in the State, it was necessary for the State to formulate a policy for all sources of RE sector. However, GoUP/UPNEDA failed to formulate a policy for RE sector as of March 2015 except a Mini-Hydro Policy and Solar Energy Policy (grid connected) which were formulated in 2009 and 2013 respectively. A policy on off-grid RE sector is yet to be made in the absence of which the activities of UPNEDA was mainly focused on Ministry of New and Renewable Energy's (MNRE) off-grid schemes, except solar power packs which was a State Government Project.

#### **2.3.9 Execution of the Projects**

We noticed that of the various components of off-grid solar/non-solar equipments, UPNEDA executes the work of supply and installation of Solar Street Lights, Solar Power Packs, Solar Home Lights and Solar Power Plants. However, Solar Water Heaters and Bio-gas plants are procured directly by the beneficiaries and after installation the UPNEDA provides subsidy to the beneficiaries. The audit findings in respect of execution of off-grid projects/components are discussed below:

2.3.10 Off-grid solar projects

## 2.3.10.1 Solar Street Lights (SSLs)

Solar Street Lights (SSLs) are raised light sources which are powered by photovoltaic panels generally mounted on the lighting structure or integrated in the pole itself. During 2007-08 to 2014-15 UPNEDA was to install 1,57,059 SSLs against which it could install 1,42,310 (90.61 *per cent*) SSLs at a cost of ₹ 204.54 crore till March 2015. Audit findings in respect of SSLs are discussed below:

#### Avoidable expenditure in procurement of SSLs

UPNEDA formed (August 2010) a Technical Committee for comparing efficiency of CFL and LED based SSLs system. The Technical Committee observed (August 2010) that LED based SSLs were more efficient than a CFL based SSLs in terms of luminosity, life, solar panel and battery. Moreover, LED based SSLs were also economical.

We noticed that in spite of the fact that LED based SSLs were more efficient and cost effective, UPNEDA procured (March 2011 to December 2011) 18,067 CFL based SSLs under "Project Mode"<sup>31</sup> scheme at higher price and incurred an extra expenditure of ₹ 9.88 crore (**Appendix-2.36**).

In reply, the Management stated (July 2015) that CFL based SSLs were purchased under Project Mode scheme on the basis of approvals of MNRE.

<sup>&</sup>lt;sup>31</sup> A project where there is a Project Report which, inter alia, include client details, technical & financial details, O&M and monitoring arrangements.

Reply is not acceptable as approvals (March 2011 to October 2011) of MNRE was based on proposals of UPNEDA which were sent to MNRE during February 2011 to September 2011 i.e. after the recommendation of the technical committee (August 2010).

## Non-maintenance of SSLs after expiry of AMC

After installation of SSLs, these are handed over to beneficiaries like *Gram Sabha, Gram Panchayat* etc. but are maintained by the vendors for a initial period of five years under annual maintenance comprehensive warrantee (AMC). After expiry of AMC period, the *Gram Sabha, Gram Panchayat* are responsible for maintenance but as per as per MNRE's guideline, UPNEDA has the option to take over the project or handover the project to the same supplier or any other firm as approved by the GoUP for maintaining the project after expiry of five years of AMC period.

We noticed that during 1999-2000 to 2009-10, 7,862 SSLs were installed and handed over to beneficiaries like *Gram Sabha*, *Gram Panchayat* etc. A survey conducted (October/November 2013) by UPNEDA revealed that out of 7,862 installed SSLs, 4,719 SSLs (60 per cent) valuing ₹ 11.85 crore were lying non-functional as of March 2015 either because of defective battery or luminary or both.

It is pertinent to mention here that the solar panels used in the SSLs have a life span of 15 to 20 years. Thus, optimum utilisation of the SSLs after completion of AMC period could not be ensured due to not making provision for maintenance of SSLs after expiry of AMC.

In reply, the Management stated (July 2015) that after the expiry of AMC period it is the responsibility of the beneficiary to maintain the SSLs. Reply confirms the fact that no arrangements have been made by the UPNEDA for proper maintenance and optimum utilisation of solar panels.

## **Recommendation:**

UPNEDA should observe canons of financial propriety in execution of projects. It should be pro-active in ensuring that implemented projects are functional even after the expiry of AMC period.

## 2.3.10.2 Solar Power Pack:

Solar Power Packs (SPs) is a project to provide a solar power pack in each houses being constructed *under Lohiya Gramin Awas Yojna* of GoUP. Each SPs consisted of 120 watt solar panel, 120 AH battery, 3 LED lights, one DC ceiling fan and one mobile charging point. UPNEDA was to install 42,181 SPs against which it could install 40,918 (97 *per cent*) as on 31 March 2015.

#### Excess payment due to non-availing of VAT exemption

GoUP sanctioned (November 2013) and UPNEDA awarded (February/May 2014) the work of supply & installation of 42,181 SPs in 27 districts to two firms at the rate of  $\gtrless$  28,850 (inclusive of all taxes) per SPs. As on 31 March 2015, 40, 918 (97 *per cent*) SPs were installed.

Further, GoUP exempted (26 September 2014) SPs supplied for *Lohiya Gramin Awas Yojna* from levy of VAT. However, we noticed that UPNEDA did not avail the exemption of VAT and made excess payment of  $\gtrless$  3.04

crore<sup>32</sup> on supply of 22,941 SPs after the date of notification of exemption of VAT.

In Exit Conference, Management stated (July 2015) that after audit observation no VAT is being paid to the firm and the payment made towards VAT after date of exemption will be recovered from the firm. However, till date no action for recovery has been initiated.

## 2.3.10.3 Solar Power Plants

Solar Power Plants are stand alone solar power plants installed at the request of the various public and private institutions to provide energy within their campus/building. During 2007-08 to 2014-15, UPNEDA was to install 716 Solar Power Plants (SPPs) against which it could install 657 SPPs. We noticed that out of test checked 460 Solar Power Plants, 399 (87 *per cent*) could be installed till March 2015. Out of 399 installed plants, 182 plants (46 *per cent*) were non-functional as of March 2015 resulting in unfruitful expenditure of ₹ 5.70 crore besides loss of generation of potential energy of 283.9 kW (**Appendix-2.37**). Audit findings in respect of test checked SPPs are discussed below:

## Non-Installation of Solar Power Plants (SPPs) at Rajkiya Ashram Paddhati Vidyalayas

MNRE accorded approval (July 2010) for installation of 57 SPPs in each 57 *Rajkiya Ashram Padhati Vidyalayas* run by the Social Welfare Department, in the State with total project cost of ₹ 9.06 crore (Department's share ₹ 6.29 crore and MNRE's share ₹ 2.77 crore ).

UPNEDA awarded (November 2010) the work for supply and installation of all 57 SPPs with five years maintenance period to M/s Gangotri Enterprises, Lucknow (M/s GEL) at a cost of ₹ 9.56 lakh per SPP (including ₹ 20,000 as AMC cost) to be completed within three months from the date of order.

We noticed that the M/s GEL could supply and install only 22 SPPs upto April 2011 for which a total payment of  $\overline{\mathbf{x}}$  1.44 crore (being 70 *per cent* of cost of 22 plants) was made. All the 22 plants were non-functional as on July 2015. The firm was requested several times for completing the work but it did not complete the work and therefore, the work order was cancelled and firm was blacklisted (October 2011).

However, UPNEDA did not make any effort to get the remaining work of installation of 35 SPPs executed by inviting fresh tenders (October 2015). Moreover, it also failed to ensure proper maintenance of 22 installed SPPs resulting in unfruitful expenditure of ₹ 1.44 crore on non-functional SPPs.

In reply, the Management stated (July 2015) that it has decided to make the installed 22 SPPs functional and maintain them. However, 22 SPPs costing ₹ 1.44 crore were still lying non-functional as of October 2015.

## Non - installation of Solar Power Plant at UPPCL Headquarter

MNRE sanctioned (January 2011) a proposal for installation of two Solar Power Plants at *Shakti Bhawan*, headquarter office of the Uttar Pradesh Power Corporation Limited (UPPCL), Lucknow. These plants were to be installed by

<sup>&</sup>lt;sup>32</sup> (*Sukam* 16,616 *plus Minda* 6,325)=22,941)\* ₹ 1,326.2(VAT) per power pack

July 2011. UPNEDA issued (May 2011) work order to M/s Jaiswal Battery Services (M/s JBS) at a cost of ₹ 63.81 lakh.

During execution of work it came to notice (July 2011) that certain extra civil work would be involved in the project and therefore UPNEDA sought extension upto November 2011 which was accorded by MNRE (September 2011). Further, M/s JBS also requested (September 2011) UPNEDA for extension of time upto November 2011 but the UPNEDA cancelled (November 2011) the order of the M/s JBS on the ground that the work was of important nature. Subsequently, it issued fresh order on M/s Gangotri Enterprises Limited (M/s GEL), on the same rate, terms and conditions without mentioning the increased scope of civil work. The work was to be completed within 45 days. The firm did not make any progress upto May 2012 even after lapse of six months from the date of award of work (November 2011). Consequently, UPPCL cancelled (May 2012) the order and UPNEDA refund the advance amount along had to with interest of ₹ 2.33 lakh to UPPCL (March 2014).

Thus, due to lack of proper planning in finalising the scope of civil work at the initial stage and at the time of re-awarding the work, the work could not be completed.

In reply, the Management stated (October 2015) that extra civil work was required as UPPCL insisted that the load of the plant should not be put on the roof. The fact remains that there was lack of proper planning by UPNEDA in installation of SPPs on the building of UPPCL.

## Failure of 1.2 kW Mini - Grid Solar Photovoltaic (SPV) Power Plant due to ill conceived project

Mini-grid Solar Power Plants Project is a project in which energy is supplied to group of villagers from a standalone solar power plant by establishing a mini-grid.

MNRE sanctioned (October 2011) an amount of ₹ 78.61 lakh against the proposal of UPNEDA (September 2011) for installation of 47 numbers of 1.2 kW mini grid Solar Photo Voltaic (SPV) Power Plants in 47 villages of 29 districts in the State during 2011-12 and released ₹ 40 lakh (October 2011). GoUP also released (December 2011) its share of ₹ 1.74 crore. Under this project, each house was to be provided a total load of three watt for LED light.

UPNEDA issued (December 2011) work orders for supply, installation and commissioning of above plants within 15 days along with five years comprehensive warranty to five firms<sup>33</sup> at the rate of ₹ 3.60 lakh per plant.

We noticed that:

• Only 23 plants in 11 districts could be installed (September 2012) by two firms<sup>34</sup> with delay ranging from five to nine months. The rest of the firms could not supply the plants and their orders were cancelled (April 2012).

• Each plant was to have 200 connections with a variation of 10 *per cent*. In none of the plant this condition was fulfilled and number of connections

<sup>&</sup>lt;sup>33</sup> M/s Gautam Polymers, M/s Communications and Systems Engineering (P) Ltd, M/s Granzore Engineering (P) Ltd, M/s Automation Electronics, M/s Minda NextGen Tech. Ltd.

<sup>&</sup>lt;sup>34</sup> M/s Gautam Polymers(22 plants) and M/s Minda NextGen Tech limited (1 plant)

ranged from 46 to 176. The main reason for less connection was faulty design of the power plants which did not fulfill the requirement of villagers.

• As of March 2015 all the 23 installed plants were non-functional since October 2013.

In reply, the Management stated (July 2015) that main reason for the failure of the plants was the faulty design of the project.

Thus, expenditure of  $\gtrless$  82.80 lakh incurred on installation of 23 plants, proved infructuous due to faulty/defective design of the project.

#### **Recommendations:**

- UPNEDA should ensure timely completion of projects by introduction of a system of taking performance bank guarantee at the time of award of work.
- It should also assess and carry out proper study and survey of the site conditions before placing the order.

#### 2.3.10.4 Non-monitoring of online complaints

All the solar projects implemented by UPNEDA are maintained by the vendors for a period of five years from the date of their installation under AMC warranty. For ensuring the timely maintenance of installed equipments, UPNEDA installed (December 2014) an online system for recording the complaints of the beneficiary regarding non-functioning of the solar equipments under AMC period through a toll free complaint number<sup>35</sup>.

We noticed that during the period December 2014 to April 2015 a total of 3,051 complaints were made out of which 2,198<sup>36</sup> were pending (April 2015). Besides, 182 solar power plants were also lying non-functional for which no online complaints were made. Some complaints were made repeatedly but were not being attended to by the vendors or attended after abnormal delays (one to three months). Despite this no action was taken by UPNEDA against the vendors.

In reply, management stated (July 2015) that the firms are regularly attending to the complaints. The Management's reply is not acceptable as pendency of 2,198 complaints as on 30 April 2015 indicates that vendors are not attending the complaints in time and UPNEDA is not monitoring it.

## **Recommendation:**

UPNEDA should monitor the status of disposal of complaints lodged through online complaint system.

#### 2.3.11 Off-grid non-solar projects

Non-solar projects include those projects which do not use Sun Energy to produce renewable energy like biogas. The biogas plants utilise cow dung to generate energy. We during audit noticed the followings:

<sup>&</sup>lt;sup>35</sup> 1800 180 0005

<sup>&</sup>lt;sup>36</sup> Solar Street Lights- 1,519, Solar Power Packs-551, Solar Home Lights-128

#### **Biogas Plants**

Under biogas projects, family size biogas plants are constructed by beneficiaries to produce gas from cow dung which is basically used for cooking purpose.

#### Non-achievement of target and non-adherence to project guidelines

The project of National Biogas Manure Management Programme (NBMMP) was launched in 2010-11 by MNRE in UPNEDA. Under this project family size biogas plants were to be constructed by beneficiaries for which a Central Finance Assistance (CFA) of ₹ 8,000 upto May 2014 and thereafter at the rate of ₹ 9,000 was to be provided to each beneficiary after commissioning of the plant by them.

UPNEDA was allotted a target of 2,500 biogas plants for the period 2010-11 to 2014-15 (500 each year) and a fund of ₹ 2.48 crore was allotted by MNRE. Out of this, 2,311 plants could be installed by UPNEDA for which a subsidy of ₹ 2.26 crore was released to the beneficiaries. The cases of non-compliance of the guidelines of MNRE are given below:

• As per clause 16 of the guidelines of NBMMP, UPNEDA was required to prepare district and micro plans by following cluster of villages/area approach for selection of biogas plant beneficiaries but it was not done by UPNEDA as of March 2015.

• As per clause 20 of the guideline of NBMMP, UPNEDA was to select at least two villages each month for determining the status of biogas plants set up earlier in these villages but this was done only once in May 2012.

• As per clause 12 of the guidelines of NBMMP, training programmes by Biogas Development Training Center (BDTC) set up in Lucknow was to be organised for which CFA was to be claimed by BDTC. It was noticed that only one programme was organised by BDTC (2011-12).

In reply, the Management accepted and stated (July 2015) that it has recently (2010) started the work of Bio-gas hence, no district and Micro Plans has been prepared and project offices have been given directions to serialize the plants. It further stated that training programmes by BDTC was organised in 2011-12 for which CFA was released separately. Thereafter no CFA was released hence no training was carried out.

The Management's reply in respect of training programme is not acceptable because as per guidelines of NBMMP, it was the responsibility of UPNEDA to organise the training programmes and submit the claims for CFA.

#### 2.3.12 Training Centre

GoI and GoUP, with the objectives of providing skilled manpower in the field of renewable energy, jointly set up a Research, Development and Training Centre at Lucknow (1991-92) and Mau (1993). The training centres were to impart trainings to develop, manufacture, operate and repair and maintenance skills in the people of the area. During 2007-08 to 2014-15, UPNEDA received fund of ₹ 78.75 lakh (MNRE's share ₹ 33.75 lakh and GoUP's share ₹ 45 lakh) against which an amount of ₹ 72.47 lakh was incurred on imparting training during 2007-08 to 2014-15.

We noticed that during 2007-08 to 2014-15, 58 training programmes of capacity building in repairing of RE components were conducted at Lucknow training centre while only one training programme was conducted at Mau training centre. Audit finding in respect to training centre at Mau is discussed below:

#### Non-utilisation of training centre for intended purpose

UPNEDA constructed (1993) a training centre at Mau at a cost of ₹ 1.76 crore after approval of MNRE (November 1991). We noticed that since its inception only one training was organised in March 2014. Neither any research work was done nor any proposal was sent to MNRE for release of grant etc. which defeated the very purpose of setting up of this centre. The building is not being utilised for intended purpose but for running the Project Office at Mau. Thus, the training centre constructed at the cost of ₹ 1.76 crore remained unutilised for intended purpose since 1993. In absence of training, the required capacity building could not be created.

In reply, the Management stated (July 2015) that the efforts are being made to arrange the required facilities at Mau for imparting training.

#### **Recommendation:**

UPNEDA should ensure that funds spent on creating infrastructure for training and research purposes are optimally utilised.

2.3.13 Conclusion and recommendations

• In contravention to canons of financial propriety, UPNEDA incurred extra expenditure of ₹ 12.92 crore in installation of Solar Street Lights (SSLs) and Solar Power Packs. It also did not develop any mechanism to maintain the installed solar equipments after expiry of AMC period.

**Recommendation:** UPNEDA should observe canons of financial propriety in execution of projects. It should be pro-active in ensuring that implemented projects are functional even after the expiry of AMC period.

• Out of 460 test checked sanctioned Solar Power Plants (SPPs) only 399 SPPs (87 *per cent*) could be installed of which 182 plants (46 *per cent*) valuing ₹ 5.70 crore were non-functional due to non-completion of work by vendors, improper survey of scope of work by UPNEDA and faulty design of the projects by UPNEDA.

**Recommendation:** UPNEDA should ensure timely completion of projects by introduction of a system of taking performance bank guarantee at the time of award of work. It should also assess and carry out proper study and survey of the site conditions before placing the order.

• UPNEDA did not monitor the status of disposal of complaints lodged through online complaint system.

**Recommendation:** UPNEDA should monitor the status of disposal of complaints lodged through online complain system.

• The training centre constructed at a cost of  $\gtrless$  1.76 crore at Mau was not being utilised for intended purposes since 1993.

**Recommendation:** UPNEDA should ensure that funds spent on creating infrastructure for training and research purposes are optimally utilised.

Department of Micro, Small and Medium Enterprises and Export Promotion

2.4 Long Paragraph on Implementation of New Coal Distribution Policy in the State

#### **2.4.1 Introduction**

Ministry of Coal, Government of India (GoI) formulated (October 2007) a New Coal Distribution Policy (NCDP), effective from 1 April 2008, for distribution of coal to different categories of consumers which *inter-alia* included those Micro, Small and Medium Enterprises<sup>37</sup> (MSMEs) whose coal requirement is less than 4,200 MT per annum. NCDP envisaged the State Government to (a) work out genuine requirement of MSMEs for coal on a transparent and scientific manner; (b) procure coal through an agency notified by the State under a Fuel Supply Agreement (FSA) with Coal India Limited (CIL) and distribute coal to MSMEs of the State; and (c) evaluate genuine consumption and monitor use of coal by MSMEs.

With a view to supply coal to MSMEs in Uttar Pradesh as per provisions of NCDP, the Department of Micro, Small and Medium Enterprises and Export Promotion (Department) formulated (May 2008) an Operational Modulate (Modulate) and nominated (April 2008) Uttar Pradesh Small Industries Corporation Limited (UPSIC) as procurement and distribution agency for coal and made Directorate of Industries (DI) responsible for evaluation and monitoring of distributed coal.

2.4.2 Organisational Structure

The organisational structure and role of all the three agencies involved, is depicted in **Appendix-2.38**.

2.4.3 Audit Objectives

The objectives of the audit were to ascertain, whether:

• adequate planning was done to assess genuine requirement of coal on a transparent and scientific manner by the Department;

• the procurement and distribution of coal was economical, efficient and effective; and

• there was efficient and effective monitoring of the distribution and use of coal by beneficiaries.

2.4.4 Audit Criteria

The criteria of audit were drawn from the following sources:

• NCDP 2007 as amended in 2013; MSME Act, 2006; and Operational Modulate (2008) issued by the GoUP;

• Guidelines, instructions, circulars, orders issued by the GoI and/or GoUP in respect of NCDP; and

<sup>&</sup>lt;sup>37</sup> Enterprises which are engaged in manufacturing and production of goods and have invested upto ₹ 10 crore in their plant and machinery.

• Terms and conditions of Fuel Supply Agreement and other contracts.

2.4.5 Scope and Methodology of audit

The audit of three area offices/depot of UPSIC and nine District Industries Centers (DIC) under the DI was conducted (November 2014 - April 2015) to ascertain the compliance of NCDP and Modulate by the concerned Department/Agency. Audit Methodology included explaining the audit objectives to the top Management of GoUP, DI and UPSIC during entry conference held on 9 December 2014, scrutiny of records, raising of audit queries and issue of long paragraph to the Management/Government for comments. An Exit Conference was held on 8 September 2015 with the the Principal Secretary, Department of Micro, Small and Medium Enterprises and Export Promotion, DI and UPSIC. The replies of the UPSIC, DI and Government have been received and incorporated suitably.

Audit Findings

The audit findings are discussed in succeeding paragraphs:

2.4.6 Assessment of Annual Coal Requirement of MSMEs

As per clause 3.1 of NCDP, State Government is required to work out genuine coal requirement of MSMEs in a transparent and scientific manner. Para 4 of the Modulate provides for allocation of coal to only those MSMEs which are registered at the DICs. Further, para 3 of the Modulate prescribes assessment of annual requirement of coal of MSMEs by a three member committee at district level. We noticed that in nine test checked DICs, the process of assessment of requirement of coal was deficient as discussed below:

• The data of registered coal user MSMEs was crucial for assessment of requirement of coal of MSMEs. However, in all the nine DICs test checked, the complete and reliable data of coal user MSMEs was not available.

• All the nine DICs failed to assess the annual requirement of coal of MSMEs through the aforesaid mechanism as either committees were not formed or its meetings were not held.

However, the Department assessed (December 2008) the coal requirement of MSMEs of the State as 17.95 lakh MT in 2008-09 on the basis of demand of 32 districts. Thereafter, this assessment was never reviewed even after a lapse of more than six years. Thus, the assessment of coal requirement of 17.95 lakh MT was not in compliance to the provisions of the NCDP during 2009-10 to 2014-15.

In reply, the DI stated (October 2015) that the requirement of coal of MSMEs was never reviewed as additional demand of coal was not made by any district. The reply is not acceptable as mechanism of assessment of requirement of coal was not functioning properly. Thus, the assessment of requirement of coal was neither scientific nor transparent as envisaged in New Coal Distribution Policy.

#### **Recommendation:**

The Government should ensure availability of complete and reliable data of registered coal user MSMEs and proper functioning of the committee for

assessment of genuine requirement of coal in a fair, scientific and transparent manner as envisaged in NCDP.

2.4.7 Procurement of Coal

In compliance to the provisions of the NCDP, GoUP notified UPSIC as its agency for procurement and distribution of coal in the State. After assessment of coal requirement, the Department submits its demand of coal to the GoI. Thereafter, CIL intimates the quantity of coal allocated to UPSIC. The process of procurement of coal includes execution of FSA by UPSIC with coal companies and appointment of coal coordinator who makes arrangements for lifting of coal, its transportation from collieries to the coal depot of UPSIC through railways. The status of the assessed annual coal requirement, allocations made by the CIL, quantity under FSA and actual lifting of coal by UPSIC during last six years upto 31 March 2015 is given in table-2.4.1 below:

|         |   |  |  |  |  | (Qua   | ntity in lakh MT)   |
|---------|---|--|--|--|--|--|---|
| Year    | Assess-<br>ed Coal<br>require<br>ment of<br>MSMEs<br>by<br>GoUP | Coal<br>alloca<br>-tion<br>made<br>by<br>Gol | Quantity<br>under<br>FSA<br>with<br>CCL/<br>SECL | Actual<br>lifting<br>of coal<br>agains<br>t the<br>FSA | Short<br>lifting<br>of coal<br>by the<br>UPSIC | <i>Per</i><br><i>cent</i> age<br>of short<br>lifting | Reasons for<br>Short lifting                                      |
| 2009-10 | 17.95   | 7.95   | 7.95   | 7.70   | 0.25   | 3.14   | Negligible<br>quantity of short<br>lifting                        |
| 2010-11 | 17.95   | 9.41   | 9.41   | 9.17   | 0.24   | 2.55   | Negligible<br>quantity of short<br>lifting                        |
| 2011-12 | 17.95   | 11.39  | 11.39  | 10.03  | 1.36   | 11.94  | Non-submission<br>of lifting<br>programme                         |
| 2012-13 | 17.95   | 11.39  | 11.39  | 6.55   | 4.84   | 42.49  | Cancellation of rakes due to low grade coal.                      |
| 2013-14 | 17.95   | 11.39  | 11.39  | 1.34   | 10.05  | 88.24  | Delay in FSA<br>due to late<br>appointment of<br>coal coordinator |
| 2014-15 | 17.95   | 11.39  | 7.63 <sup>38</sup>                               | 2.14 <sup>39</sup>                                     | 3.15   | 41.28  | Nomination of<br>another agency<br>in July 2014.                  |
| TOTAL   | 107.70  | 62.92  | 59.16  | 36.93  | 19.89  |  |   |

| Table-2.4.1: Assessed | coal requirement and | Actual lifting of coal |
|-----------------------|----------------------|------------------------|
|-----------------------|----------------------|------------------------|

(Source: Compiled from the information furnished by the UPSIC and GoUP)

As is evident from the above table, the UPSIC lifted only 36.93 lakh MT coal (62.42 *per cent*) against the FSA quantity of 59.16 lakh MT, during 2009-10 to 2014-15, leaving 19.89 lakh MT (37.58 *per cent*) coal unlifted. The main reasons for short lifting of 19.89 lakh MT coal as intimated by UPSIC, were delay in execution of FSA and non-submission of lifting programme of coal to coal companies, as discussed below:

<sup>&</sup>lt;sup>38</sup> FSA for 3.76 lakh MT was to be done by Uttar Pradesh Co-operative Federation.

<sup>&</sup>lt;sup>39</sup> Lifting of UPSIC only. This does not include 2.34 lakh MT coal pending for loading

• UPSIC has to enter the FSA with coal companies at the beginning of each financial year after allotment of coal by CIL. The delay in execution of FSA causes lapse of allotment of coal on pro-rata basis. We noticed that in 2013-14, 7.97 lakh MT of the allocated coal lapsed due to delay of five-six months in execution of FSA.

• After entering FSA, the UPSIC arranges for the railway rakes and submits a programme of lifting of coal to coal companies. We noticed that 4.66 lakh MT of allocated coal remained unlifted due to failure in submission of lifting programme by UPSIC.

• Further, 7.26 lakh MT of coal was not delivered by the coal companies despite submission of lifting programme by the UPSIC without assigning any reason.

In reply, UPSIC stated (September 2015) that the delay in signing of FSA in 2013-14 was mainly due to writ petition regarding appointment of coal coordinator. The fact remains that due to failure of UPSIC to execute FSA in time and non-submission of lifting programme, coal allotted lapsed in these years.

#### **Recommendation:**

The Government should ensure that the Uttar Pradesh Small Industries Corporation Limited enters into Fuel Supply Agreement with coal companies timely and also lift full quantity of coal as per Fuel Supply Agreements.

2.4.8 Distribution of Coal

Para 3.1 of the NCDP stipulates that State Government Agencies would be free to devise their own distribution mechanism. However, the said mechanism should inspire public confidence and should result in distribution of coal in a transparent manner.

During 2009-10 to 2014-15, UPSIC distributed 36.62 lakh MT coal valuing ₹1,049.42 crore to MSMEs of the State as given in table-2.4.2 below:

| Year    |                       | For the Sta                                 | te   | For n                 | ine test check                              | ed DICs                                    |
|---------|-----------------------|---|--|-----------------------|---|--|
|         | Number<br>of<br>MSMEs | Quantity<br>of coal<br>Sold (in<br>lakh MT) | Gross<br>value of<br>sales<br>(₹ in crore) | Number<br>of<br>MSMEs | Quantity<br>of coal<br>Sold (in<br>lakh MT) | Gross<br>value of<br>sales<br>(₹ in crore) |
| 2009-10 | 1,596                 | 7.00  | 160.28                                     | 549                   | 3.58  | 83.93                                      |
| 2010-11 | 1,651                 | 9.12  | 223.31                                     | 580                   | 4.94  | 120.93                                     |
| 2011-12 | 2,103                 | 7.69  | 218.13                                     | 668                   | 2.42  | 66.89                                      |
| 2012-13 | 2,189                 | 7.76  | 260.59                                     | 676                   | 3.26  | 106.42                                     |
| 2013-14 | 884                   | 2.56  | 92.19                                      | 353                   | 1.39  | 48.61                                      |
| 2014-15 | 781                   | 2.49  | 94.92                                      | 324                   | 1.34  | 50.39                                      |
|         | Total                 | 36.62                                       | 1,049.42                                   |                       | 16.93                                       | 477.17                                     |

#### Table-2.4.2: Distribution of coal to MSMEs during 2009-10 to 2014-15

(Source: Compiled from the information furnished by the UPSIC)

We during audit of nine test checked DICs also seen that 16.93 lakh MT coal valuing ₹ 477.17 crore was distributed to MSMEs by UPSIC during 2009-10 to 2014-15. The deficiencies noticed in distribution of coal are discussed below:

#### 2.4.8.1 Distribution of coal to ineligible MSMEs

Clause 3 of NCDP and para 1 of the Modulate provides for distribution of coal to only those registered MSMEs whose annual coal requirement is less than 4,200 MT. However, UPSIC distributed 36,048.58 MT coal valuing  $\gtrless$  9.19 crore to three MSMEs in 2009-10 and to five MSMEs in 2010-11 in excess of prescribed limit of 4,200 MT per annum (**Appendix-2.39**).

In reply, UPSIC stated (September 2015) that the above aspect has been covered and streamlined from the year 2011-12. The fact remains that 36,048.58 MT coal valuing ₹ 9.19 crore were distributed to ineligible MSMEs.

#### 2.4.8.2 Distribution of coal in excess of ceiling prescribed by UPSIC

UPSIC, in consultation with Brick Klin Association, decided (May 2011) a uniform ceiling for supply of 600 MT coal per annum or annual capacity of MSMEs, whichever is lower. However, after May 2011, UPSIC distributed 1.60 lakh MT coal valuing ₹ 9.76 crore<sup>40</sup> to 282 MSMEs in excess of the ceiling of 600 MT per annum prescribed by UPSIC (Appendix-2.40).

In reply, UPSIC stated (September 2015) that coal was supplied to the MSMEs who have deposited money to the extent of capacity assessed by GM, DIC. The fact remains that UPSIC did not adhere to ceiling fixed by it.

#### 2.4.8.3 Distribution of coal in excess of annual requirement/capacity

MSMEs, submit EM-2 at the time of their registration which indicate their annual requirement of coal. However, UPSIC distributed 11,716.14 MT coal valuing ₹ 71.35 lakh to 20 MSMEs which was in excess of their annual requirement (Appendix-2.41).

In reply, UPSIC stated (September 2015) that the EM-2 does not reflect assessed capacity because it was not derived from physical assessment of site. The reply is not acceptable as assessed capacity cannot be more than the capacity declared by the entrepreneurs themselves.

#### 2.4.8.4 Recovery of inadmissible incidental charges from MSMEs

Clause 3.1 of NCDP provides that the agency would be entitled to charge from MSMEs actual freight and up to five *per cent* margin as service charge, over and above the basic price of coal charged by the coal company.

UPSIC charged the price of coal from MSMEs as per above provisions up to June 2010 but thereafter it recovered additional incidental charges of ₹ 13.35 crore<sup>41</sup> from the MSMEs and paid to the coal coordinator which was earlier borne by the coordinator itself. Thus, UPSIC recovered inadmissible incidental charges of ₹ 13.35 crore from MSMEs.

In reply, UPSIC stated (September 2015) that these charges are levied from the MSME units as these are part of the landed cost of the coal. Reply is not acceptable as the inclusion of the above charges in costing of coal was in contravention to the provisions of NCDP.

<sup>&</sup>lt;sup>40</sup> Calculated at the rate of ₹ 609 per MT being the lowest basic cost of coal during 2009-10 to 2014-15

<sup>&</sup>lt;sup>41</sup> Left Behind Charges ₹ 5.93 crore, *plus* Wharfage ₹ 4.82 crore *plus* Demurrage ₹ 2.60 crore

#### **Recommendation:**

The Government should ensure distribution of coal to eligible MSMEs as per prescribed norms and fixation of selling price of coal by UPSIC in accordance with provisions of NCDP.

#### 2.4.9 Monitoring of Distributed Coal

The NCDP had emphasised (October 2007) the need of maintaining transparency and fairness in distribution of coal and to take appropriate action to prevent its misuse. The process of monitoring prescribed ((May and December 2008)) by the Department required verification of distributed coal by the GM, DICs through spot verification and scrutiny of records of the MSMEs; submission of a monthly report by the DICs to DI; and submission of a monthly report by the DI to the Department. The DI reiterated (December 2011) DICs to verify 100 *per cent* of distributed coal.

In nine DICs, test checked, only 12.42 lakh MT coal (73.36 *per cent*) was verified by the DICs against the distributed coal of 16.93 lakh MT during 2009-10 to 2014-15 (**Appendix-2.42**). Thus, 4.51 lakh MT coal (26.64 *per cent*) remained unverified for which reasons were not available on record. The deficiencies noticed in verification of distributed coal by nine DICs test checked, are discussed below:

• Verification of distributed coal in these DICs ranged between 3.55 *per cent* and 89.68 *per cent* against prescribed 100 *per cent* verification.

• In deviation of prescribed procedure, DICs verified distributed coal on consolidated basis instead of MSME wise verification; verified distributed coal on the basis of review meetings with field officers instead of spot verification and scrutiny of records; and verified total quantity of distributed coal in a month on the basis of verification of only three to four MSMEs.

• DICs did not submit prescribed verification report to DI at regular interval and therefore, DI also could not submit prescribed returns to the Department. However, the Department and DI did not initiate any action.

In reply, the DI stated (October 2015) that verification of distributed coal could not be carried out due to delay/non-submission of sales list of coal by the UPSIC. The reply confirms deficient verification and monitoring process which failed to check misuse of coal, as required in NCDP.

#### **Recommendation:**

The Government should ensure compliance of the prescribed process of verification and monitoring of distributed coal at all levels to prevent misuse of coal as envisaged in NCDP.

#### 2.4.10 Conclusion and recommendations

• The process of the assessment of genuine requirement of coal of Micro, Small and Medium Enterprises (MSMEs), as envisaged in New Coal Distribution Policy (NCDP), was deficient as neither complete and reliable data of registered coal user MSMEs was available nor the functioning of the Committees was proper. **Recommendation:** The Government should ensure availability of complete and reliable data of registered coal user MSMEs and proper functioning of the committee for assessment of genuine requirement of coal in a fair, scientific and transparent manner as envisaged in NCDP.

• Due to delay in execution of Fuel Supply Agreements and nonsubmission of coal lifting programme to coal companies, Uttar Pradesh Small Industries Corporation Limited (UPSIC) failed to lift 37.58 *per cent* of contracted quantity of coal under Fuel Supply Agreements.

**Recommendation:** The Government should ensure that the Uttar Pradesh Small Industries Corporation Limited enters into Fuel Supply Agreement with coal companies timely and also lift full quantity of coal as per Fuel Supply Agreements.

• In contravention to provisions of NCDP, UPSIC distributed coal to MSMEs in excess of prescribed norms and recovered inadmissible incidental charges of ₹ 13.35 crore from MSMEs.

**Recommendation:** The Government should ensure distribution of coal to eligible MSMEs as per prescribed norms and fixation of selling price of coal by UPSIC in accordance with provisions of NCDP.

• The compliance of the prescribed process of verification and monitoring of distributed coal in the Department and Directorate of Industries to prevent misuse of coal as envisaged in NCDP was deficient.

**Recommendation:** The Government should ensure compliance of the prescribed process of verification and monitoring of distributed coal at all levels to prevent misuse of coal as envisaged in NCDP.

## **CHAPTER 3** Compliance Audit

#### Chapter 3

#### **3.** Compliance Audit

Compliance audit of transactions of the Government departments, their field formations as well as that of the autonomous bodies brought out instances of lapses in management of resources and failures in the observance of the norms of propriety and economy. These have been presented in the succeeding paragraphs.

#### Housing and Urban Planning Department

#### 3.1 Undue favour to the builders

The Authority extended undue favour to the builders by not levying the purchasable FAR charges in accordance with the State Government's order resulting in loss of ₹ 6.29 crore.

The Ghaziabad Development Authority (Authority) sanctioned the maps for construction of Group Housing Buildings without levying purchasable FAR charges in accordance with State Government's orders which resulted in undue favour to the builders and in loss of  $\mathbf{\overline{C}}$  6.29 crore to the Authority.

Building By-laws 2008, approved by GoUP under Section 57 of Uttar Pradesh Urban Planning and Development Act, 1973, regulates the construction of buildings in Ghaziabad regions, stipulates that Floor Area Ratio (FAR is ratio of proposed constructed area with the actual area of land) of 1.5 will be admissible for construction of Group Housing Building in developed area of Ghaziabad. Vaishali Scheme of Ghaziabad Development Authority (Authority) is located in a developed area.

Government of Uttar Pradesh (GoUP) revised (August 2009) basic FAR from 1.5 to 2.5 for construction of Group Housing Buildings in developed area of Vaishali Scheme of the Authority with the condition that compliance to the instruction of earlier notification of September 2008 should be ensured. The notification of September 2008 provided that FAR of 2.5 for construction of Group Housing Building in developed area will be purchasable FAR. The GoUP vide notification (August 2011) reiterated that sanction of FAR in excess of 1.5 and up to 2.5 in Vaishali scheme shall be admissible on payment of purchasable FAR charges calculated on prescribed formula<sup>1</sup>.

We during audit (March 2014) of the Authority noticed that the Authority auctioned (May 2011) a plot measuring 2,657 sqm to Nandini Buildhome Consortium Private Limited (NBCPL) for ₹ 19.55 crore<sup>2</sup> and allotted

<sup>&</sup>lt;sup>1</sup> Purchasable FAR charge = Purchasable floor area x prevailing land rate x 0.40(factor for group housing)/2.5.

<sup>&</sup>lt;sup>2</sup> Excluding lease rent and freehold charges

(September 2011) another plot measuring 4,000 sqm to Thapar Builder Private Limited (TBPL) situated under Vaishali scheme for  $\gtrless$  13.20 crore<sup>3</sup>. Accordingly two agreements (With NBPCL (October 2011) & TBPL (December 2011) were executed by the Authority. Although, as per GoUP order (September 2008) the FAR between 1.5 and 2.5 was purchasable, the Authority failed to include a suitable clause in the agreements and allowed free FAR of 2.5 to builders/allottees without levy of purchasable FAR charges in violation of GoUP order.

Thus, NBCPL and TBPL were entitled for free FAR of 1.5 of their plot size which works out to 3,986 sqm and 6,000 sqm respectively. However, the Authority sanctioned the maps<sup>4</sup> allowing free FAR of 2.49 (6,610 sqm) and 2.5 (10,000 sqm) respectively. This resulted in non-levy of purchasable FAR charges of  $\gtrless$  6.29 crore ( $\gtrless$  3.09 crore<sup>5</sup> from NBCPL and  $\gtrless$  3.20 crore<sup>6</sup> from TBPL) on excess free FAR allowed. This also resulted in undue favour to the builders.

Authority stated (August 2015) that the GoUP approved (August 2009) the basic FAR of 2.5 for the schemes of NCR regions for maximum utilisation of land. Accordingly FAR of 2.5 was allowed in the agreements executed with the allottee.

Reply is not acceptable as para 2(2) of GoUP's order of August 2009 clearly mentioned to follow the conditions mentioned in the GoUP's order of September 2008 which stipulates that the FAR of 2.5 for construction of Group Housing Building in developed area will be purchasable FAR. Thus, the Authority should have included the suitable clause in the Agreement about levy of purchasable FAR charges.

Thus, the Authority extended undue favour to the builders and suffered a loss of  $\mathfrak{F}$  6.29 crore by non-levying the purchasable FAR charges in compliance of GoUP's order (September 2008).

The matter was reported to the Government (June 2015), the reply is awaited (November 2015).

<sup>&</sup>lt;sup>3</sup> Excluding lease rent and freehold charges

<sup>&</sup>lt;sup>4</sup> Vide Map No. 1079/Zone-2/64/11-12 dated 23.03.2012(NBPCL) and vide Map no.731/694/zone-6/2012-13 dated 11.10.2013 (TBPL).

<sup>&</sup>lt;sup>5</sup> (FAR allowed 6,610 sqm *minus* Allowable FAR of 3986 sqm = 2,624 sqm\* ₹ 73,598\*0.40/2.50)

<sup>&</sup>lt;sup>6</sup> (FAR allowed 10,000 sqm - Allowable FAR of 6,000 sqm = 4,000 sqm\* ₹ 50,000\*0.40/2.50)

#### 3.2 Loss due to incorrect fixation of land rate

### The Authority suffered a loss of ₹ 1.10 crore on auction of commercial plots due to incorrect fixation of land rate.

In contravention to Government of Uttar Pradesh (GoUP) order (November 1999), Meerut Development Authority (Authority) failed to fix the rate of residential land in the fully developed schemes/ schemes transferred to Nagar Nigam, according to the DM's Circle rate which resulted in loss of  $\gtrless$  1.10 crore in auction of three commercial plots.

The GoUP order (February 1996) provided that sale of commercial plots should be made through auction and its reserve price should be fixed at twice the rate of the residential land. As per GoUP's model guidelines (November 1999) regarding costing of properties by the Development Authorities, the land rate of fully developed scheme or schemes transferred to Nagar Nigam should be fixed equal to the DM's circle rate.

The Authority fixed (March 2014) the rate of residential land for all of its schemes for 2014-15. Although District Magistrate of Meerut revised the circle rate with effect from 1 August 2014, the Authority failed to revise residential land rate of its fully developed schemes and schemes transferred to Nagar Nigam accordingly.

We, during audit of the Authority, noticed (February 2015) that during August 2014 to December 2014, the Authority sold three commercial plots through auction in Sports Goods Complex, Rakshapuram and Shradhapuri Schemes which were fully developed/transferred to Nagar Nigam<sup>7</sup>. Due to non-revision of land rate according to the DM circle rate, the reserve price of auctioned plots was also fixed at lower side. This has resulted in loss of ₹ 1.10 crore to the Authority as detailed in Appendix-3.1.

Authority, in its reply, stated (July 2015) that Shradhapui scheme is not fully developed scheme hence, land rates of this scheme has not been fixed on the basis of DM circle rate.

Reply is not acceptable as the GoUP guideline (November 1999) is also applicable to the schemes transferred to the Nagar Nigam and as per records made available by the Authority, Shradhapuri scheme has already been transferred to Nagar Nigam (February 2013).

The matter was reported (June 2015) to the Government, reply is awaited (September 2015).

<sup>&</sup>lt;sup>7</sup> Sports Goods Complex and Rakshapuram scheme are fully developed and Shradhapuri scheme has been transferred (February 2013) to Nagar Nigam.

3.3 Undue benefit to defaulter allottees

Undue benefit of ₹ 3.10 crore extended by Gorakhpur Development Authority to defaulter allottees due to non cancellation of allotments

Gorakhpur Development Authority (Authority) extended undue benefit of ₹ 3.10 crore to defaulter allottees due to non-cancellation of their allotment and non-charging of current cost in contravention to the provisions of Uttar Pradesh Development Authority Finance and Accounts Manual, 2004 (Manual).

Para 3.3.14 and para 3.3.15 of the Manual (issued by the Department of Housing and Urban Planning, Government of Uttar Pradesh and applicable to all Development Authorities w.e.f. 1 April 2004) stipulates that in case of failure to deposit the due<sup>8</sup> amounts by the allottees as per scheme of registration/allotment, allotments shall stand cancelled and in case revival is desired, current cost of land and current cost of construction were to be charged.

We noticed (January 2013) that the Authority had allotted (9 September 2004) 62 shops on the ground floor of a proposed multi-purpose commercial complex in Gorakhpur. As per the terms & conditions of the allotment, 40 *per cent* of estimated cost was to be deposited by 30 September 2004 and balance 60 *per cent* was to be deposited in eight equal quarterly installments. It was also provided in the allotment letter that if allottee failed to deposit the amount within the scheduled period, the Authority reserved the right to cancel the allottees failed to pay even the due amount of 40 *per cent* for allottees, 49 allottees. The construction work was started in October 2004 and was withheld during December 2005 to October 2008 due to an enquiry being conducted at the instance of the GoUP.

In contravention to the provisions of the Manual, the Board of the Authority (Board) decided (July 2010) to provide possession of shops to defaulter allottees, who had not deposited even the allotment money within due date, by increasing the initial allotment price by 10 *per cent* only. The current cost of land and construction, as worked out by the Authority in February 2009, was ₹ 58,960 per sqm against the revised allotment price of ₹ 21,623 per sqm. 46 allottees, so far, have made full payment of revised cost of shops fixed by the Authority.

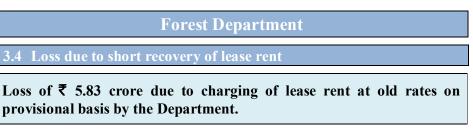
The action of the Authority was not proper as the allotments of shops to defaulter allottees should have been cancelled and fresh allotment of shops

<sup>&</sup>lt;sup>8</sup> It is amount which is to be paid by the allottee as per schedule fixed in the allotment letter.

should have been made on the basis of current cost, as required under the provisions of the Manual and terms and condition of the allotment letters. Thus, the Authority extended undue benefit of ₹ 3.10 crore to 49 defaulter allottees due to non-cancellation of their allotments (Appendix-3.2).

In reply, the Authority and Department stated (August 2015) that the Board decided (July 2010) to allot the shops by increasing 10 *per cent* in old cost as construction work was withheld during December 2005 to October 2008. The decision of the Authority was taken as per section 7 of Uttar Pradesh Urban Planning and Development Act, 1973 (Act) which authorises the Board to acquire, hold, manage and dispose off land and other properties.

Reply of the Authority is not acceptable as the construction work was stopped in December 2005 i.e. after 14 months of the due date of deposit of the allotment money. The reasons for non-cancellation of allotment during these 14 months were not put on the records. Although, the Act authorises the Board to dispose off the property but the Manual also prescribes the manner of disposing the property. Hence, the decision of the Board was in contravention to the provisions of the Manual.



Lease period of two properties of the Forest Department (Department) has expired and renewal of lease agreements is pending for six to 12 years. The Department has suffered a loss of ₹ 5.83 crore due to charging of lease rent at old rates on provisional basis instead of lease rent on the basis of premium value of the land in the year in which renewal of lease was due.

GoUP fixed (September 1999) the lease rent of the leased forest land at the rate of 10 *per cent* per annum of the premium value of the land prevalent in the year of lease. The premium value of the land is fixed at the rate of current circle rate declared by the District Magistrate. Hence, if lease is renewed, the lease rent was to be re-fixed on the basis of value of the land prevailing at the time when lease has expired and its renewal is due.

Further, Section 2(iii) of the Forest (Conservation) Act, 1980 (Act) states that 'Notwithstanding anything contained in any other law for the time being in force in a state, no state Government or other authority shall make, except with the prior approval of the Central Government, any order directing that any forest land or any portion thereof may be assigned by way of lease or otherwise to any private person or to any authority, corporation, agency or any other organization not owned, managed or controlled by Government'.

We, during audit (September 2014) of Renukoot, Forest Division of the Department noticed that the Department leased out (June 1978) 9.71 hectare of forest land to M/s Hindalco Industries Limited (Company) at a premium of ₹48,000 and lease rent of ₹ 4,800 per annum for 25 years for Labour Housing. The above mentioned lease expired in June 2003 and the Company requested (February 2003) to renew the lease. The Department forwarded (March 2009) the proposal of renewal of lease to Ministry of Environment and Forest (MoEF) for approval in compliance to Section 2 of Act. The MoEF accorded (April 2010) in-principal approval for renewal of lease of 9.71 hectare of land subject to fulfillment of certain conditions which inter-alia included that the Hindalco will transfer equivalent non-forest land to the Department in lieu of forest land transferred to it. Out of 9.71 hectare of land, 4.63 hectare land has not yet been transferred by the Hindalco.

Similarly, another forest land measuring 61.24 hectare was leased (June 1999) to the M/s Renu Sagar Power Company (a subsidiary of Hindalco) for construction of Ash Disposal Yard at annual lease rent of ₹ 4,53,943 for the period of 10 years. The lease expired in June 2009 and the Company requested (January 2009) to renew the lease. The Department forwarded (July 2012) the proposal of renewal to MoEF in compliance to Section 2 of Act. The MoEF asked (September 2012) the GoUP to furnish "A Report on settlements of rights under the Schedule Tribe and Other Traditional Forest Dwellers (Recognition of Forest Right) Act, 2006 in accordance with MoEF's advisory" which is still pending. There were six other conditions, the compliance of which is being compiled by the Department.

We further, noticed (September 2014) that although the lease in both cases could not be renewed till date due to non-fulfillment of above mentioned conditions, despite the directions (January 2011) of Forest Minister, GoUP, the Department did not cancel the leases and take back its land from the user agencies. Moreover, the Department continued to charge the lease rent at old rates on provisional basis instead of lease rent on the basis of premium value of the land in the year in which renewal of lease was due. This had resulted in short levy of lease rent amounting to ₹ 7.16 crore for six to 12 years upto May 2015{Appendix-3.3(a)} and loss of interest of ₹ 2.47 crore {Appendix-3.3(b)} on short recovered lease rent.

In reply, the Department stated (June 2015) that, on being pointed out by audit, an amount of ₹ 3.80 crore has since been realised on provisional basis. It further stated that it has directed the lessee to expedite the proceeding of renewal of lease. The reply is not acceptable as the Department has yet not taken any action to charge the lease rent on the basis of premium value of the land in the year in which renewal of lease was due. Hence, amount of short

recovery of lease rent is accumulating. Moreover, ₹ 5.83 crore out of ₹ 9.63 crore, accumulated upto May 2015, is yet to be recovered.

Matter was reported (June 2015) to the Government, reply is awaited (September 2015).

Lucknow The 25 JANUARY 2016

Vinita Mistre

(VINITA MISHRA) Accountant General (Economic and Revenue Sector Audit), Uttar Pradesh

Countersigned

New Delhi The 2 7 JAN 2016

(SHASHI KANT SHARMA) Comptroller and Auditor General of India

# APPENDICES

#### Appendix 1.1

#### (Referred to in paragraph 1.7)

#### Statement showing details of outstanding Inspection Reports and paragraphs

|            |   |  |  |                             |  |  | (₹ in crore)  |
|------------|---|--|--|-----------------------------|--|--|---|
| SI.<br>No. | Name of Department  | No of<br>IRs<br>Outstan<br>ding as<br>on 31<br>March<br>2015 | No of<br>Outsta<br>nding<br>Paragr<br>aphs | Total<br>Amount<br>involved | Year<br>from<br>Which<br>paragra<br>phs are<br>outstan<br>ding | No of IRs<br>outstandin<br>g more<br>than five<br>year at the<br>end of<br>March<br>2015 | No. of<br>para<br>outstandi<br>ng more<br>than five<br>year at<br>the end of<br>March<br>2015 |
| 1          | 2   | 3  | 4  | 5                           | 6  | 7  | 8   |
| 1          | Housing and Urban<br>Planning   | 100  | 823  | 34210.71                    | 2008-09  | 39   | 277   |
| 2          | Infrastructure and<br>Industrial Development                                  | 1  | 4  | 8.08                        | 2013-14  | 0  | 0   |
| 3          | Department of Micro,<br>Small & Medium<br>Enterprises and Export<br>Promotion | 104  | 239  | 260.10                      | 2008-09  | 47   | 112   |
| 4          | Information Technology<br>and Electronics                                     | 0  | 0  | 0.00                        |  | 0  | 0   |
| 5          | Forest  | 671  | 2191                                       | 2672.71                     | 2007-08  | 320  | 963   |
| 6          | Energy  | 22   | 62   | 3922.01                     | 2008-09  | 3  | 4   |
| 7          | Co-operative  | 32   | 69   | 1885.73                     | 2007-08  | 6  | 8   |
| 8          | Cane Development  | 60   | 160  | 3532.55                     | 2008-09  | 17   | 48  |
| 9          | Tourism   | 15   | 59   | 532.34                      | 2007-08  | 4  | 12  |
| 10         | Environment   | 7  | 28   | 1149.29                     | 2008-09  | 2  | 9   |
| 11         | Khadi and Village<br>Industries   | 11   | 52   | 3544.41                     | 2008-09  | 4  | 24  |
| 12         | Handloom and Textile<br>Industries  | 24   | 68   | 212.25                      | 2008-09  | 9  | 25  |
| 13         | Dairy Development   | 108  | 371  | 815.71                      | 2008-09  | 30   | 89  |
| 14         | Science and Technology  | 7  | 56   | 232.40                      | 2008-09  | 2  | 11  |
| 15         | Civil Aviation  | 2  | 4  | 38.48                       | 2013-14  | 0  | 0   |
| 16         | Madhya Nishedh  | 7  | 9  | 13.25                       | 2008-09  | 1  | 1   |
| 17         | Revenue( Except<br>Collectorate)  | 19   | 40   | 364.93                      | 2007-08  | 9  | 18  |
| 18         | Additional Sources of<br>Energy/Non conventional<br>Energy                    | 5  | 41   | 73.63                       | 2008-09  | 2  | 19  |
|            | Total   | 1195   | 4276                                       | 53468.58                    |  | 495  | 1620  |

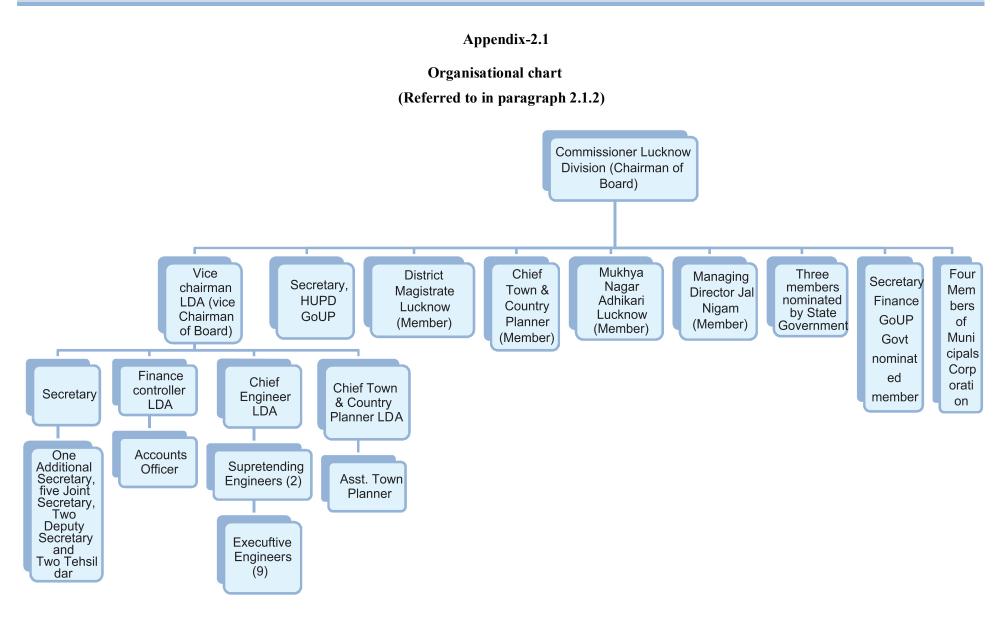
#### Appendix 1.2

#### (Referred to in paragraph 1.11)

#### Statement showing details of outstanding Separate Audit Report to be presented

#### in State Assembly

| Sl.<br>No. | Name of<br>Autonomous Bodies |         | Year upto which<br>SAR placed in |         | SAR not placed in sislature | Reasons for non- |                  |              |
|------------|------------------------------|---------|----------------------------------|---------|-----------------------------|------------------|------------------|--------------|
|            |                              |         | Legislature                      |         | Legislature                 | Years of SAR     | Date of Issue to | placement of |
|            |                              |         |                                  |         | Government                  | SAR              |                  |              |
| 1          | 2                            |         | 3                                | 4       | 5                           | 6                |                  |              |
| 1          | Khadi                        | Evam    | 2010-11                          | 2011-12 | 3 August 2015               | Reasons not      |                  |              |
|            | Gramodyge<br>Lucknow         | Board,  |                                  | 2012-13 | 30 July 2015                | furnished.       |                  |              |
| 2          | Uttar 1                      | Pradesh | No SAR placed in                 | 2003-04 | 19 October 2006             | Reasons not      |                  |              |
|            | Electricity<br>Regulatory    |         | 2                                | 2004-05 | 5 October 2007              | furnished.       |                  |              |
|            | Commission                   |         | 04)                              | 2005-06 | 5 October 2007              |                  |                  |              |
|            | (UPERC).                     |         |                                  | 2006-07 | 3 October 2008              |                  |                  |              |
|            |                              |         |                                  | 2007-08 | 17.August 2009              |                  |                  |              |
|            |                              |         |                                  | 2008-09 | 15 August 2010              |                  |                  |              |
|            |                              |         |                                  | 2009-10 | 26 May 2011                 |                  |                  |              |
|            |                              |         |                                  | 2010-11 | 08 June 2012                |                  |                  |              |
|            |                              |         |                                  | 2011-12 | 24 September 2014           |                  |                  |              |
|            |                              |         |                                  | 2012-13 | 20 February 2015            |                  |                  |              |
|            |                              |         |                                  | 2013-14 | 22 June 2015                |                  |                  |              |



#### **Charter of Duties of Functionaries**

- 1. Vice Chairman of the Authority shall have the powers of overall supervision, superintendence and control of all the activities of the Authority, its staff, fund and expenditure.
- 2. The Secretary of the Authority shall exercise the powers and perform the duties and ensure the strict compliance of Government orders, maintenance of records and proceedings of the Authority. (Reports to Vice Chairman)
- 3. The Finance Controller shall exercise proper and adequate control over the staff of Accounts department and Treasury of the Authority.(Reports to Vice Chairman)
- 4. The Chief Town Planner shall have power of preparation of Master plan and Zonal Development plan and compliance of the conditions of Master plan for approval of maps. (Reports to Vice Chairman)
- 5. The Chief Engineer shall have powers of execution of Construction and development works in new and upcoming schemes of the Authority. (Reports to Vice Chairman)
- 6. The Tehsildar looks after the matter relating to acquisition of land for implementing the schemes. (Reports to Secretary)

#### (Referred to in paragraph 2.1.6.2)

#### Statement showing Budget and Actual Income/Expenditure

| (₹ | in | crore) |
|----|----|--------|
| (₹ | ın | crore) |

| Sl. No      | Year    | Budgeted<br>income/<br>Expenditure | Actual<br>income/<br>expenditure | Variation | Percentage of variation |
|-------------|---------|------------------------------------|----------------------------------|-----------|-------------------------|
| Income      |         |                                    |                                  |           |                         |
| 1           | 2011-12 | 1497.8                             | 933.81                           | 563.99    | -37.65                  |
| 2           | 2012-13 | 1261                               | 500.12                           | 760.88    | -60.34                  |
| 3           | 2013-14 | 1396                               | 516.43                           | 879.57    | -63.01                  |
| Expenditure |         |                                    |                                  |           |                         |
| 4           | 2011-12 | 1323.14                            | 660.99                           | 662.15    | -50.04                  |
| 5           | 2012-13 | 1204.58                            | 452.96                           | 751.62    | -62.4                   |
| 6           | 2013-14 | 1137.00                            | 382.53                           | 754.47    | -66.36                  |

#### (Referred to in paragraph 2.1.7.2)

#### Statement of Land Acquisition Proposals Cancelled during the Audit Period

| SI<br>No. | Name of proposal   | Purpose of<br>Acquisition (for own                   | Area in<br>hectare | Amount sent<br>to SLAO | Reason for cancellation  |
|-----------|--|--|--------------------|------------------------|--|
|           |  | scheme or for GoUP<br>deposit work)                  |                    | (₹ in lakh)            |  |
| 1         | 2  | 3  | 4                  | 5                      | 6  |
| 1         | Rama Bai Ambedkar<br>Maidan Parking P-1  | Government proposal for parking                      | 6.952              | 4,045.34               | The acquisition<br>was challenged by   |
| 2         | Rama Bai Ambedkar<br>Maidan Parking P-2  | Government proposal for parking                      | 22.237             | 12,034.68              | the land owner in the honorable  |
| 3         | Rama Bai Ambedkar<br>Maidan Parking P-3  | Government proposal for parking                      | 22.986             | 11,804.42              | court and de-notified on the   |
| 4         | Rama Bai Ambedkar<br>Maidan Parking P-I A  | Government proposal for parking                      | 1.924              | 604.85                 | opinion of the<br>Additional   |
| 5         | Rama Bai Ambedkar<br>Maidan Parking P-I B  | Government proposal for parking                      | 0.074              | 10.50                  | Advocate General<br>as discussed in<br>Para 2.1.7.3(i).  |
| 6         | Helipad for Chief<br>Minister, Dilkhusha,<br>Ganeshganj                              | Government proposal<br>for chief minister<br>helipad | 0.446              | 33.66                  | On the direction of GoUP, the proposal has been cancelled.   |
| Tota      |  |  | 54.619             | 28,533.45              |  |
| 7         | Aishbagh Tower   | Group Housing<br>Scheme                              | 0.587              | 213.00                 | The major part of<br>the land (6.343<br>hectare) consisted<br>of <i>Nazul</i> land<br>which could not be<br>obtained from<br>GoUP. Hence,<br>acquisition process<br>of rest of land was<br>cancelled as<br>discussed in para<br>2.1.7.3 (ii) |
| 8         | Parking and extension<br>in front of Annexi-2  | LDA proposal for parking                             | 1.529              | 0                      | Dispute over title of land.  |
| 9         | Acquisition of land at<br><i>Mohalla</i> Hazratganj<br>entry /Exit in the<br>parking | LDA proposal for<br>parking                          | 0.006              | 4.03                   | Dispute over title of land.  |
| Tota      |  |  | 2.122              | 217.03                 |  |
| Tota      | l (A+B)  |  | 56.741             | 28,750.48              |  |

#### {Referred to in paragraph 2.1.7.3 (i)}

#### Statement showing acquisition charges deducted by Special Land Acquisition Officer in respect of GoUP proposals

|            |  |                                  |                                     |  |   | (₹ in lakh)                                   |
|------------|--|----------------------------------|-------------------------------------|--|---|---|
| SI.<br>No. | Name of the site<br>proposed in<br>acquisition | Amount<br>deposited with<br>SLAO | Acquisition<br>charges<br>deposited | Stage of proposal<br>when<br>de-notified/cancelled | <i>Per cent</i> of deduction<br>as confirmed by<br>SLAO | Amount<br>deducted as<br>confirmed by<br>SLAO |
| 1          | Rama Bai Parking<br>Scheme-P1                  | 4,045.34                         | 399.87                              | Award declared                                     | 100   | 399.87  |
| 2          | Rama Bai Parking<br>Scheme-P2                  | 12,034.68                        | 1,337.18                            | Award declared                                     | 100   | 1,337.18                                      |
| 3          | Rama Bai Parking<br>Scheme-P3                  | 11,804.42                        | 1,311.60                            | Award declared                                     | 100   | 1,311.60                                      |
| 4          | Rama Bai Parking<br>Scheme-P1A                 | 604.85                           | 67.20                               | Section-6  | 50  | 33.60   |
| 5          | Rama Bai Parking<br>Scheme-P1B                 | 10.50                            | 5.25                                | Section-4  | 35  | 1.84  |
| 6          | Chief Minister Helipad                         | 33.67                            | 16.84                               | Before Section-4                                   | 25  | 4.21  |
|            |  | 28,533.46                        | 3,137.94                            |  |   | 3,088.30                                      |

#### (Referred to in paragraph 2.1.8.3)

#### Statement showing short recovery of Floor Area Ratio charges

| Sl.<br>No. | Details of<br>developer   | Area<br>(in sqm) | FAR<br>charges<br>recoverable<br>(₹ in crore) | FAR<br>charges<br>actually<br>recovered<br>(₹ in crore) | Difference<br>(₹ in crore) | Remarks  |
|------------|---|------------------|---|---|----------------------------|--|
| 1          | 2   | 3                | 4   | 5   | 6                          | 7  |
| 1          | Dragon Age<br>Realtors Pvt. Ltd.<br>Permit<br>No/date:36462<br>dated 7.6.2014 | 7161.72          | 0.97  | 0.39  | 0.58                       | Provisions contained in Bye- laws 2008 (Comment to the Point No. 3.5.2.4) and GoUP order (September 2008) provided for levy of FAR fee on the basis of prevailing DM circle rate.<br>We noticed that while approving (June 2014) map of Dragon Age Realtors Private Limited, the Authority levied purchasable FAR charges on the basis of land rate of ₹ 3,000 per sqm whereas from the registration documents, it was observed that the DM circle rate was ₹ 7,500 per sqm. Thus, the Authority levied purchasable FAR charges based on incorrect circle rate which resulted in loss to the extent of ₹ 58 lakh.<br>Authority stated that the concerned engineer is being asked to make available the concerning records. |
| 2          | Amrit Bottlers<br>Permit No/date:<br>34949 dated<br>25.05.2013                | 4000             | 0.48  | 0.30  | 0.18                       | Building Bye-laws 2008 as amended in September 2011 provided for calculation of FAR charges for commercial plots at factor of 0.80. We noticed that while approving (May 2013) map of commercial plot of Amrit Botlers, the Authority calculated FAR charges incorrectly by applying a factor of 0.50 instead of 0.80 which resulted in loss to the Authority to the extent of ₹ 18 lakh.<br>Authority stated (July 2015) that factor of 0.5 was provided in Bye–laws 2008. The reply is not acceptable as the map was approved in May 2013 when the provision was amended (September 2011) to 0.80.   |

| 1 | 2  | 3             | 4     | 5     | 6     | 7   |
|---|--|---------------|-------|-------|-------|---|
| 3 | Omaxe Ltd.<br>Permit No/date:<br>31458 dated<br>07.07.2011     | 42,755.1<br>0 | 22.57 | 13.54 | 9.03  | The Building Bye-laws were amended by GoUP (14 November 2008) and<br>adopted by the Board of the Authority on 19 February 2009. Thus, all<br>cases of maps should have been approved in the light of amended<br>provisions.<br>We noticed that the Authority while approving (July 2011) map of Omaxe<br>Limited, levied charges for purchasable FAR in accordance with old Bye-<br>laws (2000), instead of new Bye-laws (2008) leading to loss amounting to<br>₹ 9.03 crore. The Authority did not furnish any reply (October 2015).   |
| 4 | Preet Realtors<br>Permit No/date:<br>31649 dated<br>28.04.2011 | 5,980         | 2.02  | 0.96  | 1.06  | Provisions contained in Bye- laws 2008 (comment to the Point No. 3.5.2.4)<br>and GoUP order (September 2008) provided for levy of FAR charges on<br>the basis of prevailing DM circle rate.<br>We noticed that instead of calculating the charges for purchasable FAR on<br>the basis of DM Circle rate (₹16,875/sqm) as provided in Bye-laws , the<br>charges were worked out and collected on the basis of Authority's sector<br>rate (₹ 8,000/sqm) which resulted in loss to the Authority to the extent of ₹<br>1.06 crore.<br>Authority stated that where the schemes have not been transferred to local<br>bodies for maintenance, Authority's sector rate shall be taken. The reply is<br>not acceptable since there is no such provision and provisions contained in<br>Bye- laws 2008 provide for levy of FAR charges on the basis of DM circle<br>rate. |
|   | Total  |               | 26.04 | 15.19 | 10.85 |   |

#### (Referred to in paragraph 2.1.8.3)

#### Statement showing non-recovery of City Development Charges

| SI.<br>No. | Details of developer   | Area<br>(in sqm) | CD charges<br>recoverable<br>(₹ in crore) | Remarks   |
|------------|--|------------------|---|---|
| 1          | S.A.S. Hotel and Property<br>Permit No/date: 35941 dated<br>31.12.2009 | 11009.09         | 0.97                                      | The Authority sanctioned (December 2009) a group housing map of S.A.S.<br>Hotel and Property (at plot no. 3,4 & 10, Zopling Road, Lucknow measuring<br>11,009.09 sqm) but failed to levy CDC on extra FAR (4,885.15 sqm) at the<br>rate of 15 <i>per cent</i> aggregating ₹ 96.73 lakh (4,885.15 sqm) *<br>₹ 13,200*15 <i>per cent</i> ) as required vide clause 3.5.1 (VII) Bye-laws.<br>The Authority stated (July 2015) that there had not been any increase in FAR,<br>hence, no CDC was payable. The reply is not acceptable as the original FAR<br>was 1.5 against which actual FAR (including purchasable FAR) allowed was<br>2.00. On this additional FAR, CDC was required to be levied. |
| 2          | A. S. Project<br>Permit No/date: 28241dated 04/2011                    | 4470.81          | 0.44                                      | The Authority sanctioned (April 2011) map of A.S. Project (at Rahim Nagar,<br>Maha Nagar measuring 4,470.81 sqm) but failed to levy CDC on extra FAR<br>at 15 <i>per cent</i> of the prevailing circle rate on extra FAR as per clause 3.5.1<br>(VII) of Bye-laws, to the extent of ₹ 44.29 lakh.<br>The Authority stated (July 2015) that there had not been any increase in FAR<br>hence no CDC was payable. The reply is not acceptable as the original FAR<br>was 1.5 against which actual FAR (including purchasable FAR) allowed was<br>2.00. On this additional FAR, CDC was required to be levied.  |
|            | Total  |                  | 1.41                                      |   |

#### Appendix-2.7 (Referred to in paragraph 2.1.8.3) Statement showing non-levy of External Development Charges

|     | Statement showing non levy of External Development Charges                        |          |              |               |              |   |  |  |  |  |  |  |  |
|-----|---|----------|--------------|---------------|--------------|---|--|--|--|--|--|--|--|
| SI. | Details of developer  | Area     | Developme    | Strengthening | Difference   | Remarks   |  |  |  |  |  |  |  |
| No. |   | (in sqm) | nt Charges   | charges       | (₹ in crore) |   |  |  |  |  |  |  |  |
|     |   |          | recoverable  | realised.     |              |   |  |  |  |  |  |  |  |
|     |   |          | (₹ in crore) | (₹ in crore)  |              |   |  |  |  |  |  |  |  |
| 1   | S.A.S. Hotel and<br>Property<br>Permit No/date:<br>31647 dated<br>23.08.2011      | 60115.98 | 6.67         | 0.37          | 6.30         | The BOA approved categorisation of <i>Mahayojna</i> area into <i>Nirmit</i> , developed, undeveloped and undefined area in 139 <sup>th</sup> meeting held on 26.09.2009, and decided to levy development fee in all other areas except in <i>Nirmit</i> areas in 29.07.2011. Despite this, the Authority while sanctioning Group Housing map in August 2011, levied strengthening fee instead of external development fee amounting ₹ 6.67 crore (at the rate of ₹ 1,110 per meter * 60,115.98 meter) thereby according undue favour to the Developer.<br>The Authority stated (July 2015) that since the area was situated in developed area hence, it was decided to levy strengthening fee. The reply is not acceptable since the Authority had already taken decision on 29.07.2011 to levy development fee in all areas except in <i>Nirmit</i> areas. |  |  |  |  |  |  |  |
| 2   | Weldon Infrastructure<br>Pvt. Ltd.<br>Permit No/date:<br>36714 dated<br>23.7.2014 | 10115.69 | 1.24         | 0             | 1.24         | The Authority while sanctioning map of the Developer in July 2014 failed to levy external development charges from the Developer despite the fact that the land belonging to the developer was private agricultural land adjusted in commercial layout of the Authority without levying development charges, leading to loss to the extent of $\gtrless$ 1.24 crore ( $\gtrless$ 10,115.69*1,225). The Authority did not furnish any reply (October 2015).  |  |  |  |  |  |  |  |
|     | TOTAL   |          | 7.91         | 0.37          | 7.54         |   |  |  |  |  |  |  |  |

#### Appendix-2.8 (a)

#### (Referred to in para 2.1.8.3) Statement showing calculation of increased rates for 2009-10 & 2010-11 on the basis of CPWD cost index

| Sl.<br>No. | Particulars  | Cost<br>Index | Remarks         |
|------------|--|---------------|-----------------|
| 1          | Cost Index in 1992   | 100           |                 |
| 2          | Cost Index in 2007   | 260           |                 |
| 3          | Thus, increase in 15 years                                   | 160           |                 |
| 4          | Average annual increase                                      | 10.67         |                 |
| 5          | Thus, Cost Index in 2000 (10.67*8 years plus index of 1992)  | 185.36        |                 |
| 6          | Cost Index in 2007   | 260           |                 |
|            | Thus, proportionate Cost Index in 2007 taking base at 100 in |               | (39.78 per cent |
| 7          | 2000   | 139.78        | increase)       |
| 8          | Revised Cost Index in 2007                                   | 100           |                 |
| 9          | Cost Index in Jan 2012                                       | 164           |                 |
|            |  |               | (64 per cent    |
| 10         | Unit increase in comparison to 2007                          | 64            | increase)       |
|            | Thus, Relative Cost Index of 2000 (taking base at 100) in    |               |                 |
| 11         | 2012   | 229.24        |                 |
| 12         | Increase in Cost Index of 2000 (229.24-100)                  | 129.24        |                 |
| 13         | Average annual increase in 12 years                          | 10.83         |                 |
|            |  |               | (99 per cent    |
| 14         | Cost Index in 2009-10 (after nine years from 2000)           | 199           | increase)       |
|            |  |               | (110 per cent   |
| 15         | Cost Index in 2010-11 (after ten years from 2000)            | 210           | increase)       |

#### Appendix-2.8(b)

#### (Referred to in para 2.1.8.3)

#### Loss due to non revision of rates

| Sl.No | Nature of<br>charges | Charges<br>actually<br>realised in<br>2009-10 | Short<br>realisation<br>(99 <i>per cent</i> ) | Charges<br>realised<br>in<br>2010-11 | Short<br>realisation<br>(110 <i>per cent</i> ) | Total<br>short<br>realisation |
|-------|----------------------|---|---|--------------------------------------|--|-------------------------------|
| 1     | Stacking charges     | 69.04   | 68.35   | 83.57                                | 91.93  | 160.28                        |
| 2     | Supervision fee      | 379.19  | 375.4   | 239.59                               | 263.55   | 638.95                        |
|       | Total                | 448.23  | 443.75  | 323.16                               | 355.48   | 799.23                        |

#### (₹ in lakh)

#### (Referred to in paragraph 2.1.8.3)

#### Statement showing non-provision of houses for Economically Weaker Section and Lower Income Group

| Sl. No. | Name of the<br>Developer         | Plot / <i>Khasra</i><br>No/Address   | Area<br>(in sqm) | Remarks  |
|---------|----------------------------------|--|------------------|--|
| 1       | S.A.S. Hotel<br>and Property     | 166-171, 180,181, 183<br>to 203, and 205-206,<br>Shankerpurva,<br>Mahanagar, Lucknow | 60115.78         | The GoUP notified (January 2010) that all the Government Authorities as well as private bodies executing housing schemes on plots exceeding ten acres were required to ensure construction of minimum ten <i>per cent</i> of the total units to be constructed towards EWS and LIG houses each.  |
|         |                                  |  |                  | We noticed that the Authority while sanctioning (August 2011) map of the Developer on 60,115.78 sqm (14.85 acres) for construction of 554 houses (August 2011), failed to ensure construction of EWS and LIG houses to the extent of ten <i>percent</i> each aggregating 110 units.  |
|         |                                  |  |                  | The Authority stated (July 2015) that the map of the Developer was approved before<br>September 2011 hence the order was not applicable. The reply is not acceptable since the<br>order (January 2010) was effective at the time of sanction of the map.   |
| 2       | Eden Projects<br>Private Limited | 4-C Vikalp<br>Khand,Gomti Nagar,<br>Lucknow  | 38230.43         | The GoUP notified (January 2010) that all the Government Authorities as well as private bodies executing housing schemes on plots exceeding ten acres were required to ensure construction of minimum ten <i>per cent</i> of the total units to be constructed towards EWS and LIG houses each. The GoUP, however, (September 2011) reduced the area to 3,000 sqm. |
|         |                                  |  |                  | We noticed that the Authority while sanctioning (September 2012) layout map of the Developer on 38,230.43 sqm (9.45 acre) for construction of 148 houses failed to ensure construction of LIG and EWS houses to the extent of ten <i>per cent</i> each aggregating 30 units.   |

#### (Referred to in paragraph 2.1.8.4)

#### Statement showing non-collection of labour cess on sanction of maps

| SI No. | Period                         | No. of maps<br>sanctioned | Covered area<br>sanctioned<br>(in lakh sqm) | Prevalent DM circle<br>rate for construction<br>(effective per sqm)<br>(in ₹) | Total cost of<br>construction<br>(₹ in crore) | Labour Cess at the<br>rate of one <i>per cent</i><br>of construction<br>cost<br>(₹ in crore) |
|--------|--------------------------------|---------------------------|---|---|---|--|
| 1      | 2                              | 3                         | 4   | 5   | 6=4*5   | 7= 6*.01   |
| 1      | 01.09.2011<br>to<br>31.07.2012 | 1,480                     | 8.03  | 6,875   | 552.06  | 5.52   |
| 2      | 01.08.2012<br>to<br>04.08.2013 | 1,438                     | 8.25  | 7,625   | 629.06  | 6.29   |
| 3      | 05.08.2013<br>to<br>14.12.2014 | 1,833                     | 19.54                                       | 9,250   | 1807.45                                       | 18.07  |
| 4      | 15.12.2014<br>to<br>31.03.2015 | 468                       | 5.13  | 11,000  | 564.30  | 5.64   |
|        | Total                          | 5219                      | 40.95                                       |   | 3552.87                                       | 35.52  |

#### (Referred to in paragraph 2.1.9.1)

#### Statement showing details of Group Housing projects selected for audit

(₹ in crore)

| SI<br>No | Name of Apartment   | Name of contractor                  | Date of<br>award | Agreement<br>value of<br>work | Schedule<br>date of<br>start | Revised<br>schedule date<br>of completion | Actual date of completion | No. of Flats initially<br>proposed/actually<br>constructed |
|----------|---|-------------------------------------|------------------|-------------------------------|------------------------------|---|---------------------------|--|
| 1        | Riverview Phase-II,<br>Gomti Nagar Extension                    | M/s L&T<br>Limited                  | 04.02.2010       | 475.08                        | 18.02.2010                   | 30.09.2015                                | 01.10.2013*               | 1432/1928  |
| 2        | Sulabh Awas, Gomti<br>Nagar Extension &<br>Jankipuram Extension | M/s Syntex<br>Industries<br>Limited | 25.02.2010       | 252.41                        | 07.03.2010                   | 31.12.2014                                | 27.06.2013*               | 4500/4272  |
| 3        | Greenwood Apartment,<br>Gomti Nagar Extension                   | M/s NCC<br>Limited                  | 04.05.2010       | 124.66                        | 20.05.2010                   | 30.07.2014                                | 31.08.2013*               | 566/736  |
| 4        | Sargam Apartment,<br>Jankipurm                                  | M/s L&T<br>Limited 18.10.2011       |                  | 205.51                        | 03.12.2011                   | 31.03.2015                                | In progress               | 720/0  |
| *Ac      | tual date of construction of                                    | f flats as per c                    | osting.          |                               |                              |   |                           |  |

#### (Referred to in paragraph 2.1.9.1)

#### Statements showing avoidable expenditure due to non-compliance of the directives of

#### **Central Vigilance Commission**

| SI<br>No. | Particular      | Rate quoted by<br>lowest bidder<br>(per sqm in ₹) | Rate quoted<br>by second<br>lowest bidder<br>(per sqm in ₹) | Difference<br>in rate | Quantity<br>executed<br>(in sqm) | Difference<br>amount<br>(in₹) |  |  |
|-----------|-----------------|---|---|-----------------------|----------------------------------|-------------------------------|--|--|
| 1         | 2               | 3   | 4   | 5=(4-3)               | 6                                | 7=5*6                         |  |  |
| 1         | Basement rate   | 957   | 3340  | 2383                  | 17361.9                          | 41373408                      |  |  |
| 2         | Super Area rate | 14246   | 15770   | 1524                  | 92792                            | 141415008                     |  |  |
|           | •               | Tot   | al  |                       |                                  | 182788416                     |  |  |

#### Appendix-2.13 (Referred to in paragraph 2.1.9.1) Statement showing violation of codal provisions

| SI  | Codal provisions  | Non-Compliance   | Management Reply  |
|-----|---|--|---|
| No. |   |  |   |
| 1   | Absence of E-Tendering<br>The GoUP amended (October 2008) the provisions contained in<br>Financial Hand Book (FHB) Volume-V, Part-1 to include electronic<br>system with paper transaction i.e. E-Tendering.  | Authority did not resort to E-tendering in<br>tenders as a result, competitiveness of the<br>tenders could not be ensured.   | Authority stated (July 2015) that tenders were<br>being invited by uploading it on the website of<br>the Authority after 08.11.2013 and by way of<br>publication in the news papers. The reply is not<br>acceptable as it violated the provisions contained<br>in the FHB.  |
| 2   | Absence of third party Surveillance<br>With a view to bring about qualitative improvement in construction<br>and development works, Board in their 134 meeting (December<br>2008) directed that a system of third party surveillance by reputed<br>agencies such as RITES/IITs/CRRI/CBRI should be adopted.   | The Authority failed to introduce the<br>system of third party surveillance in any<br>of the test checked works. As a result, the<br>quality of the executed works, test<br>checked in audit, could not be<br>independently verified.      | Authority stated (July 2015) that structural design/drawing of the buildings is vetted by IIT, Mumbai. Further, selection of the agency for third party surveillance is being made. The reply is not acceptable as the system has still not been introduced.  |
| 3   | <b>Interest free Mobilisation Advance (MA)</b><br>The Authority sanctioned interest free MA at the rate of 15 <i>per cent</i> of the cost of works (River View Phase II, Greenwood Apartments, <i>Sulabh Avas Yojna</i> and <i>Sargam</i> Apartments) to respective contractors but failed to link recovery of the same in a time bound manner as prescribed in Chief Vigilance Commissioner (CVC) guidelines (April 2007). | The Authority failed to recover the MA<br>even after expiry of more than five years.<br>This resulted in undue favour to the<br>contractors in all four works.   | Authority stated (July 2015) the bidders had<br>quoted their rates considering interest free MA.<br>The reply is not acceptable as the Management<br>failed to link its recovery with time as a result<br>MA remained outstanding even after expiry of<br>more than five years.   |
| 4   | Non Preparation of Detailed estimate<br>The provisions contained in Manual 2004 provided for preparation<br>of feasibility report & preliminary estimate, followed by detailed<br>estimates to include bill of quantity at appropriate rates after<br>according technical sanction over detailed estimates by the<br>Technical Committee.   | The Authority in all the four Group<br>Housing schemes selected by Audit, the<br>provisions had been violated and tenders<br>had been awarded on the basis of<br>preliminary estimates prepared on the<br>basis of plinth area rates only. | In reply, Authority without attributing any specific reason for non preparation of detailed estimates stated (July 2015) that decision is taken by the committee comprising of executive engineer, Chief Engineer, Secretary and Finance Controller. The reply is not acceptable as the codal provisions were violated. |

#### (Referred to in paragraph 2.1.10.1)

#### Statement showing progress in implementation of Hi-tech Township Projects

| SI. No | Name of<br>Develo-<br>per           | Area<br>approved<br>(in acres) | Date of<br>execution of<br>develop-<br>ment<br>agreement | Total area<br>of Land<br>acquired<br>(in acre) | Invest<br>ment<br>made<br>(₹ in<br>crore) | No. of houses to be<br>constructed as per DPR |      | Physical progress of<br>houses/plots actually<br>constructed/created<br>(in percentage) |      |      | i     | progress<br>puctural<br>pentage)<br>lities |                           | dev           | rogres<br>elopm<br>ommu<br>facilit | ent of<br>nity | Development of<br>villages |   |                         |  |
|--------|-------------------------------------|--------------------------------|--|--|---|---|------|---|------|------|-------|--|---------------------------|---------------|------------------------------------|----------------|----------------------------|---|-------------------------|--|
|        |                                     |                                |  |  |   | EWS   | LIG  | Other<br>units  | EWS  | LIG  | Other | Road                                       | Wat-<br>er<br>sup-<br>ply | Sewe-<br>rage | Drai<br>nage                       |                | No.                        |   | No. of<br>vill-<br>ages | Physical<br>progress<br>in<br>percentage |
| 1.     | Ansal<br>P&I<br>Limited             | 3530.03                        | 19.11.06<br>to 26.04.11                                  | 2521.52  | 1373                                      | 4504  | 4566 | 36300   | 2.18 | 1.93 | 7.22  | 60   | 43                        | 61            | 53                                 | 51             | 482                        | 5 | 22                      | 36                                       |
| 2      | Garv<br>Builtdtec<br>h              | 2700                           | 8.08.2011  | 550.93   |   |   |      |   |      |      | No pi | rogress                                    | report                    | ed            |                                    |                |                            |   |                         |  |
| 3      | Sahara<br>India<br>corpora-<br>tion | 1784                           | Not<br>executed  |  |   | No progress reported                          |      |   |      |      |       |  |                           |               |                                    |                |                            |   |                         |  |
|        | Fotal                               | 8014.03                        |  | 3072.45  |   |   |      |   |      |      |       |  |                           |               |                                    |                |                            |   |                         |  |

| Appendix-2.15  |
|--|
| (Referred to in paragraph 2.1.10.2)  |
| atement showing progress in implementation of Integrated Township Projects |

|           |   |                                |  | St  | atement s                          | howing | · ·  |                |                     |   | ion of l                        |  | ·               | ownsh                        | ip Pro   | jects           |  |   |                         |   |       |
|-----------|---|--------------------------------|--|---|------------------------------------|--------|--|----------------|---------------------|---|---------------------------------|--|-----------------|------------------------------|--|-----------------|--|---|-------------------------|---|-------|
| SI.<br>No | Name of<br>Developer                      | Area<br>approved<br>(in Acres) | Date of<br>execution of<br>develop<br>-ment<br>agreement | Total<br>area of<br>land<br>acqui-<br>red | Investment<br>made<br>(₹ in crore) |        | f houses   | to be          | Physi<br>ho<br>cons | cal prog<br>uses actu<br>structed<br>31.03.201<br>percent | ress of<br>Ially<br>as on<br>15 | Physical progress of infrastructural<br>Facilities as on 31.03.2015<br>(in percentage) |                 | develo<br>of con<br>faciliti | progress of<br>evelopment<br>community<br>cilities as on<br>31.03.2015 |                 | Progress<br>of other<br>units vis-<br>a- vis<br>targeted |   |                         |   |       |
|           |   |                                |  | (in<br>acre)                              |                                    | EWS    | LIG  | Other<br>units | EWS                 | LIG   | Other                           | Road   | Water<br>supply | Sewe-<br>rage                | Drai-<br>nage  | elect-<br>rical | No   | actual<br>prog-<br>ress in<br>perce-<br>ntage | no. of<br>vill-<br>ages | Phy-<br>sical<br>prog-<br>ress in<br>percent<br>age |       |
|           | Eldeco City<br>Pvt ltd                    | 133.07                         | 5.02.2010  | 112.61                                    | 201.8                              | 243    | 243  | 2187           | 53                  | 26  | 34                              | 70   | 55              | 55                           | 75   | 50              | 14   | 1   | 0                       | 0   | 34.11 |
|           | Viraj Constn<br>Pvt Ltd                   | 317.91                         | 22.10.2011   | 282.12                                    | 145.45                             | 1032   | 1032   | 10320          | 0                   | 0   | 0                               | 35   | 28              | 10                           | 13   | 12              | 44   | 0   | 0 0                     | 0   | 0     |
| 12        | Emmar<br>MGF                              | 226.37                         | 24.12.2011   | 181                                       | 224                                | 393    | 393  | 3930           | 0                   | 0   | 0                               | 37   | 25              | 45                           | 20   | 35              | 25   | 0   | 0 0                     | 0   | 0     |
| 4         | Omaxe pvt<br>ltd                          | 121.76                         | 28.02.2013   | 88.1                                      | 62                                 | 702    | 702  | 7020           | 0                   | 0   | 0                               | 0  | 0               | 0                            | 0  | 0               | 0  | 0   | 0 0                     | 0   | 0     |
|           | Shipra Real<br>Estate                     | 372                            | -  | 96.65                                     | 40                                 |        |  |                |                     |   |                                 | DPR n  | ot submit       | tted                         |  |                 |  |   |                         |   |       |
|           | Lohia<br>Developers                       | 45                             | -  | 12.48                                     | 4.8                                |        |  |                |                     |   | Licen                           | se propo   | sed for c       | ancellati                    | on   |                 |  |   |                         |   |       |
| 7         | ANS<br>construction<br>Pvt Ltd            | 226.3                          | 27.01.2015   | 168.84                                    | 83                                 | Rev    | Revised DPR dated 11.12.2013 had been approved by the Board on 16.01.2014. however, the layout had not been issued |                |                     |   |                                 |  |                 |                              |  |                 |  |   |                         |   |       |
| 8         | Ms.<br>Amrawati<br>Residency<br>Pvt. Ltd. | 59.0                           | -  | 30.07                                     | 25                                 |        |  |                |                     |   | DPR                             | has not  | been pro        | duced ye                     | ·t.  |                 |  |   |                         |   |       |
|           |   | 1501.412                       |  | 965.72                                    | 786.05                             | 2370   | 2370   | 23457          |                     |   |                                 |  |                 |                              |  |                 |  |   |                         |   |       |

## {Referred to in paragraph 2.1.10.2 (i)}

# Statement showing non recovery of administrative charges from developers licensed under

# **Integrated Township Projects**

(₹ in lakh)

|      |   |   |                         |  | , , ,  |
|------|---|---|-------------------------|--|--|
| S.N. | Name of the Developer                     | Area of land<br>for which<br>notification<br>u/s 4/16 or 17<br>was issued<br>(in hectare) | Date of<br>notification | Demand<br>raised by<br>SLAO for<br>issuing<br>notificatio<br>n u/s 4 | 10 <i>per cent</i> of<br>the amount<br>(as per column 5) |
| 1    | 2   | 3   | 4                       | 5  | 6  |
| 1    | M/s Eldeco City Private<br>Limited        | 12.432  | 15.10.2010              | 621.71   | 62.17  |
| 2    | M/s Viraj Construction<br>Private Limited | 64.642  | 29.09.2011              | 4718.01  | 471.80   |
| 3    | M/s Emmar MGF Land Limited                | 13.824  | 19.01.2013              | 1307.85  | 130.78   |
|      | Tota                                      | 6647.57   | 664.75                  |  |  |

# Appendix-2.17 (Referred to in paragraph 2.1.11.1) Statement showing allotment of more than one property to one person

|     | No of                     |  |
|-----|---------------------------|--|
| SI  | Properties                | Degistration ID of the preparties  |
| No. | allotted to               | Registration ID of the properties  |
|     | same person               |  |
|     |                           | (2570812, 3094704), (2928625, 3094530), (3050226, 3025832), (3101309, 3099277),  |
|     |                           | (3091817, 3095879), (2998498, 3029843), (2956238, 3057737), (2005926, 3032449,)  |
|     |                           | (2892763, 3047917), (3101029, 3095421), (3063048, 3036864), (2926977, 3074899),  |
|     |                           | (2194686, 2985676), (2619033, 2560666), (2836357, 2836381), (2597046, 2952377),  |
|     |                           | (2958119, 3022961), (2340878, 2792128), (2263939, 2467911), (2288166, 3144394),  |
|     |                           | (2477292, 2254507), (3028366, 3038159), (2041738, 2541674), (3081363, 3094929),  |
|     |                           | (2961129, 3066449), (3114528, 3121870), (3062454, 3066703), (3040002, 3037637),  |
|     |                           | (2281641, 2287027), (2140582, 2857211), (2509665, 2049454), (2302463, 3032093),  |
|     |                           | (2015644, 2967251), (2811422, 2811449), (2348295, 3032896), (3074417, 3084060),  |
|     |                           | (2994606, 3118108), (2998214, 3057702), (3096735, 3119968), (2472465, 2504150),  |
|     |                           | (3081925, 3095365), (2119629, 2125957), (2353357, (2740506), (2222969, 2284464),   |
|     |                           | (2595720, 2304344), (2210425, 2172677), (2621294, 2618209), (323935, 2555542),   |
|     |                           | (2834508, 2852656), (2365976, 2898034), (2320208, 3074243), (3089690, 3088807),  |
|     |                           | (2206037, 2206029), (3116350, 3121474), (2503088, 2998905), (3096933, 3096751),  |
|     |                           | (2781155, 2848783), (2158777, 3023563), (2076259, 2621318), (2515800, 2146169),  |
|     |                           | (167748, 2132349), (2505603, 3036002), (2486408, 2574202), (2960733, 2954646),   |
|     |                           | (2991066, 3026557), (2869506, 2757248), (2956163, 2960607), (2960080, 2960444),  |
|     |                           | (2660557, 2049553), (2475127, 2270074), (2654684, 2967749), (2629439, 2525047),  |
|     | 157 persons               | (3101912, 3103900), (3098873, 3099590), (3103702, 3099060), (2394113, 2786105),  |
|     | were allotted             | (2660747, 2966197), (2246994, 2801755), (2929591, 2928202), (2852443, 3062925),  |
|     | two                       | (2000747, 2000177), (2240974, 2001755), (2929571, 2920202), (2002443, 3002925), (3069360, 3071040), (2834998, 3008903), (2578955, 3039386), (2992413, 3054890),  |
|     | properties                | (959062, 2001776), (2114826, 2114834), (2166480, 2685639), (2909775, 2882475),   |
|     | properties                | (3100451, 3102027), (3044519, 3064062), (2849645, 2952674), (2006940, 2435985),  |
|     |                           | (3025495, 3036912), (2035428, (2784936), (3115874, 3120690), (2610005, 2441823),   |
|     |                           | (472295, 2172982), $(2757385, 3061603)$ , $(2064494, 2032522)$ , $(2757347, 2830465)$ ,  |
|     |                           | (2601071, 2788433), (3037268, 3154912), (2218174, 2052522), (3140169, 3139642),  |
|     |                           | (2305666, 2369192), (2057449, 3023092), (2786868, 3094613), (722899, 2834730),   |
|     |                           | (2505000, 2505152), (2057445), 5025052), (2706000, 5054015), (72205), 2054750), (3023900, 3034817), (2070332, 2131996), (2169584, 3027847), (2577638, 2075847),  |
|     |                           | (3081941, 3095183), (3021904, 3037680), (3095448, 3094506), (2049355, 3035486),  |
|     |                           | (3121565, 3122745), (3006642, 3095322),(2106103, 2105105), (2190221, 2978901),   |
|     |                           | (2634595, 2618000), (2472374, 2470541), (2472382, 3088930), (2502633, 2936363),  |
|     |                           | (2989446, 3064386), (3008547, 3115253), (3052083, 3059246), (3088617, 2980054),  |
|     |                           | (3083921, 3089872), (3002235, 3036575), (3026188, 3008127), (2432287, 3097867),  |
|     |                           | (3083921, 3083872), (3002233, 3030373), (3020188, 3008127), (2432287, 3037807), (2585997, 2963495), (2595739, 2304328), (3006005, 3007873), (2848085, 2847627),  |
|     |                           | (236377, 236373), (237373), (237373), (23647328), (3060003, 3067873), (2848083, 2847027), (2071215, 2285743), (2144138, 2140989), (3034287, 3066829), (2960578, 2992373),  |
|     |                           | (2071213, 2223743), (2144138, 2140787), (3034287, 3000827), (2700378, 2772373), (2134867, 2522986), (1070833, 1070952), (2023655, 2471630), (2151349, (2151357), (2151347, 215137)), (2151347, 215137), (2151347, 215137), (2151347, 215137), (2151347, 215137), (2151347, 215137), (2151347, 215137), (2151347, 215137), (2151347, 215137), (2151347, 215137), (2151347, 215137), (2151347, 215137), (2151347, 215137), (2151347, 215137), (2151347, 215137), (2151347, 215137), (2151347, 215137), (2151347, 215137), (2151347, 2151347), (2151347, 215137), (2151347, 2151347), (2151347, 2151347), (215147), (21517), (21517), (21517), (21517), |
|     |                           | (2134807, 2322806), (1070835, 1070835), (2023035, 2471050), (2131349, (2131357)), (2200980, 2318105), (2219734, 2247015), (2237918, 3041482), (2278631, 2302562), (2023080, 2318105), (2019734, 2247015), (2019734, 2247015), (2019734, 2019734), (2019744), (2019744) |
|     |                           | (2200980, 2318103), (2219734, 2247013), (2237918, 3041482), (2278031, 2302302), (2314758, 2314766), (2439482, 2378961), (2472141, 2472157), (2581413, 2601379), (2581413, 2681428), (25814138), (25814138), (25814138), (2581488), (25818 |
|     |                           | (2314738, 2314700), (2439482, 2378901), (2472141, 2472137), (2381413, 2001379), (2944952, 2963414), (3063013, 3070323), (3122076, 3122191), (709470, 713242), (931823, 1001376), (2001376 |
| 1   |                           | (2944952,2905414), (5005015, 5070525), (5122070, 5122191), (709470, 715242), (951825, 956281)  |
| 1   | Nine persons              | (2166935, 3152884, 2765505), (2766404, 2809065, 3054775), (3114536, 3121897)   |
|     | were allotted             | (2100955, 5152884, 2705505), (2700404, 2809005, 5054775), (3114550, 5121897, 3122994), (3099954, 3082923, 3121557), (2990342, 2990540, 3001451), (3063270, 3122994), (3099954, 3082923, 3121557), (2990342, 2990540, 3001451), (3063270, 3122994), (3099954, 3082923, 3121557), (30909540, 3001451), (3063270, 3122994), (30909540, 3001451), (3063270, 3122994), (30909540, 3001451), (3063270, 3122994), (30909540, 3001451), (3063270, 3122994), (30909540, 3001451), (3063270, 3122994), (30909540, 3001451), (3063270, 3122994), (30909540, 3001451), (3063270, 3122994), (30909540, 3001451), (3063270, 3122994), (30909540, 3001451), (3063270, 3122994), (30909540), (30909560), |
|     | three                     | 3074045, 3066548), (2021774, 2848973, 2261975), (2990342, 3005023, 3037739),   |
| 2   | properties                | (3098517, 3100245, 3099855)  |
| 2   |                           | 2786825, 3064228, 3074607, 3066382   |
|     | One person was allotted 4 | 2700025, 500+220, 507+007, 5000502   |
| 2   | Properties                |  |
| 3   | rioperties                |  |

#### (Referred to in paragraph 2.1.11.2)

#### Statement showing allotment of properties on direct and first come first serve basis

| SI No. | Property | Date of    | Name of scheme/Sector | Mode of allotment | Property Number |
|--------|----------|------------|-----------------------|-------------------|-----------------|
|        | D .      | allotment  |                       |                   |                 |
| 1      | 2        | 3          | 4                     | 5                 | 6               |
| 1      | 6346     | 23.03.2010 | SECTOR D KANPUR ROAD  | $D^1$             | 482             |
| 2      | 32758    | 31.03.2010 | SECTOR H JANKIPURAM   | D                 | 3/494           |
| 3      | 49148    | 16.04.2010 | SECTOR H KANPUR ROAD  | D                 | 297             |
| 4      | 55855    | 16.04.2010 | SECTOR H KANPUR ROAD  | D                 | 1440            |
| 5      | 219961   | 29.12.2009 | VIRAJ KHAND           | D                 | 2/369           |
| 6      | 223676   | 13.04.2009 | SECTOR 6              | $F^2$             | 6/848           |
| 7      | 224386   | 06.05.2009 | SECTOR 3              | D                 | 3/230           |
| 8      | 224669   | 13.07.2009 | SECTOR 3              | D                 | 3/650           |
| 9      | 226255   | 07.03.2010 | SECTOR 3              | D                 | 6/567           |
| 10     | 226320   | 06.05.2011 | SECTOR 6              | D                 | 6/356-C         |
| 11     | 227547   | 02.01.2010 | SECTOR – H            | D                 | S-1/271         |
| 12     | 234893   | 07.02.2009 | SECTOR B ALIGANJ      | D                 | 48              |
| 13     | 249625   | 04.01.2009 | SECTOR E SITAPUR ROAD | D                 | 29-Jan          |
| 14     | 255226   | 28.08.2010 | LA PLACE              | F                 | 2               |
| 15     | 260527   | 16.04.2014 | VIRAJ KHAND           | F                 | CP/169          |
| 16     | 264607   | 20.03.2010 | SECTOR H JANKIPURAM   | D                 | 4/871           |
| 17     | 274135   | 12.05.2009 | SECTOR M-1            | D                 | 639             |
| 18     | 276049   | 09.12.2009 | SECTOR H JANKIPURAM   | D                 | 4/780           |
| 19     | 277208   | 23.06.2009 | SECTOR 4              | D                 | 4/811-F         |
| 20     | 277280   | 24.08.2009 | SECTOR 4              | D                 | 4/263-P         |
| 21     | 277333   | 20.05.2009 | SECTOR 4              | D                 | 4/526-M         |
| 22     | 278739   | 08.06.2009 | SECTOR 6              | D                 | 6/852           |
| 23     | 278740   | 08.06.2009 | SECTOR 6              | D                 | 6/855           |
| 24     | 278741   | 08.06.2009 | SECTOR 6              | D                 | 6/857           |
| 25     | 285256   | 18.05.2010 | SECTOR B KANPUR ROAD  | F                 | 34/2            |
| 26     | 289211   | 12.08.2009 | SECTOR 6              | F                 | 6/851           |
| 27     | 289670   | 11.01.2009 | SECTOR 7              | D                 | 7/130           |
| 28     | 290249   | 02.01.2010 | SECTOR – H            | D                 | S-2//432        |
| 29     | 290250   | 02.01.2010 | SECTOR – H            | D                 | S-2//433        |
| 30     | 290285   | 08.06.2009 | VIKALP KHAND          | F                 | 4/134           |
| 31     | 291337   | 06.01.2009 | SECTOR – H            | D                 | S-2/719         |
| 32     | 291338   | 06.01.2009 | SECTOR – H            | D                 | S-681           |
| 33     | 291339   | 06.01.2009 | SECTOR – H            | D                 | S-2/682         |
| 34     | 291340   | 06.01.2009 | SECTOR – H            | D                 | S-2/720         |
| 35     | 291341   | 06.01.2009 | SECTOR – H            | D                 | S-490           |
| 36     | 292913   | 30.12.2009 | SECTOR C SITAPUR ROAD | D                 | DS/204          |
| 37     | 292934   | 29.12.2009 | SECTOR C SITAPUR ROAD | D                 | DS/125          |
| 38     | 294198   | 23.11.2012 | VIKRANT KHAND         | D                 | PJ/402/A-3      |
| 39     | 294758   | 18.02.2010 | RATNAKAR KHAND        | F                 | Feb-85          |
| 40     | 295161   | 15.05.2013 | RATAN KHAND           | F                 | 1/1289          |
| 41     | 295162   | 15.05.2013 | RATAN KHAND           | F                 | 1/1292          |

#### <sup>1</sup> DIRECT

<sup>2</sup> FIRST COME FIRST SERVE

| 1  | 2      | 3          | 4                    | 5 | 6      |
|----|--------|------------|----------------------|---|--------|
| 42 | 295163 | 15.05.2013 | RATAN KHAND          | F | 1/1297 |
| 43 | 295164 | 15.05.2013 | RATAN KHAND          | F | 1/1300 |
| 44 | 295173 | 15.05.2013 | RATAN KHAND          | F | 1/1290 |
| 45 | 295258 | 15.05.2013 | RATAN KHAND          | F | 1/1294 |
| 46 | 295302 | 17.04.2013 | RATAN KHAND          | F | 1/1291 |
| 47 | 295303 | 17.04.2013 | RATAN KHAND          | F | 1/1293 |
| 48 | 295304 | 17.04.2013 | RATAN KHAND          | F | 1/1296 |
| 49 | 295317 | 17.04.2013 | RATAN KHAND          | F | 1/1298 |
| 50 | 295318 | 17.04.2013 | RATAN KHAND          | F | 1/1299 |
| 51 | 295485 | 15.05.2013 | RATAN KHAND          | F | 1/1295 |
| 52 | 295539 | 25.01.2014 | SECTOR B KANPUR ROAD | F | 60     |
| 53 | 296288 | 16.04.2014 | VIKALP KHAND         | F | 3/506  |

# (Referred to in paragraph 2.1.12.1)

#### Statement showing violation of Building Construction & Development Bye-laws

| SI.<br>No | Clause in the Building Bye-laws  | Observation  | Authority's reply   | Remarks  |
|-----------|--|--|---|--|
| 1         | 2  | 3  | 4   | 5  |
| 1         | <b>Erection of mobile tower</b><br>As per provisions contained in chapter 12 of the Bye-laws, prior to construction of mobile towers, the erectors shall be required to submit license fee of $\overline{\mathbf{x}}$ one lakh per tower along with other requisite documents. The fee deposited shall remain valid for three years after which renewal fee at the rate of 25 <i>per cent</i> of license fee shall be charged after every three years.   | Non-realisation<br>of license fee for<br>erecting mobile<br>tower.   | Due to non-fulfillment of the terms<br>and conditions, permission for<br>erecting towers is not granted and<br>some mobile operators are using<br>the mobile towers in unauthorised<br>way.                             | The reply is not<br>acceptable as the<br>Authority failed to<br>take any action<br>against the<br>unauthorised towers.                 |
| 2         | <u>Construction of ATMs</u><br>As per provisions contained in chapter 20 of the Bye-laws,<br>permission for construction of ATMs in residential areas shall be<br>granted on plots having area of minimum 300 sqm. In plots of other<br>than office/ commercial usage, 'Impact Fee' as prescribed in the<br>zoning regulations shall be payable at the rate of 50 <i>per cent</i> of the<br>residential rates of land (UPAEVP/ LDA/DM circle rate.   | Non-realisation<br>of impact fee on<br>construction of<br>ATM booths in<br>residential areas.                                      | Due to non-fulfillment of the terms<br>and conditions, permission for<br>ATMs are not granted. Further,<br>levy of 'Impact fees', in residential<br>areas where ATMs have not been<br>sanctioned shall not be feasible. | The reply is not<br>acceptable as the<br>Authority failed to<br>take any action<br>against the<br>unauthorized ATM.                    |
| 3         | <b>Rain Water Harvesting</b><br>As per clause 3.11.5 of chapter 3 of the Bye-laws, with a view to conserve rain water available on the roof top of the buildings or in open areas, suitable arrangements for recharge of the ground water through suitable recharging structure, either underground or above the ground was to be made in respect of all buildings having area of more than 300 sqm. The position of provision of Rain Water Harvesting (RWH) facility <i>vis a vis</i> maps sanctioned by the Authority during last five years is as below: | Non-ensuring<br>installation of<br>Rain Water<br>Harvesting<br>System in<br>buildings having<br>land area<br>exceeding 300<br>sqm. | Action for ensuring the compliance<br>shall be taken in future.   | The reply confirms<br>the fact that<br>Authority failed to<br>fulfill its obligation<br>as provided in the<br>Bye-laws and the<br>Act. |
|           | Maps sanctioned (1568)RWH reported (214)   | 100  |   |  |

Appendices

| 1 | 2  | 3  | 4  | 5  |
|---|--|--|--|--|
| 4 | Solar Water Heating SystemAs per clause 3.11.6 of chapter 3 of the Bye-laws 2008, installationof Solar Water Heating (SWH) System was mandatory in respect ofHospital and Nursing home, hotels, Guest houses, Rest Houses,hostels, PG College/University/Technical Institute, CommunityCenters/Banquet Hall etc and Buildings of residential nature havingland area of more than 500 sqm. The position of provision of solarwater heating system vis a vis maps sanctioned by the Authorityduring last five years is as below:Maps sanctionedSWH reported72122   | Non-ensuring<br>installation of<br>Solar Water<br>Heating System<br>in buildings<br>having land area<br>exceeding 500<br>sqm | Authority stated (July 2015) that<br>action for ensuring the compliance<br>shall be taken in future. | The reply confirms<br>the fact that<br>Authority failed to<br>fulfill its obligation<br>as provided in the<br>Bye-laws and the<br>Act. |
| 5 | Issue of completion certificateAs per clause 3.1.8 of the Bye-laws , after completion of<br>construction activities on the plots exceeding 300 sqm, and in cases<br>of buildings having height of 12 meter or more or buildings<br>exceeding three floors or more (including ground floor), the<br>owner/developer shall jointly with architects, site engineer shall<br>furnish a certificate that the construction of the building had been<br>completed in accordance with approved map, specifications, quality<br>in accordance with IS and NBCC codes, executed in accordance<br>with approved structural design and earthquake resistant structure<br>and the building is fully safe for occupation. The position of<br>Completion Certificates (CC) issued vis a vis maps sanctioned by<br>the Authority during last five years is as below:Maps sanctionedCC issued<br>44 | Non-issue of<br>completion<br>certificates   | Action for ensuring the compliance<br>shall be taken in future.                                      | The reply confirms<br>the fact that<br>Authority failed to<br>fulfill its obligation<br>as provided in the<br>Bye-laws and the<br>Act. |

# (Referred to in paragraph 2.1.13)

# Statement showing Nazul Land sanctioned for freehold

| SI No. | Year    | Freehold done<br>(In sqm) |
|--------|---------|---------------------------|
| 1      | 2009-10 | 70838.35                  |
| 2      | 2010-11 | 17345.65                  |
| 3      | 2011-12 | 79351.26                  |
| 4      | 2012-13 | Nil                       |
| 5      | 2013-14 | Nil                       |
|        | Total   | 167535.26                 |

# (Referred to in paragraph 2.1.13)

# Statement showing working of freehold charges

# (Amount in ₹)

| SI | Particulars                          | Calculated      | Calculated   | Difference |
|----|--------------------------------------|-----------------|--------------|------------|
| No |                                      | after taking 10 | after taking |            |
|    |                                      | per cent        | 20 per cent  |            |
|    |                                      | premium         | premium      |            |
| _1 | 2                                    | 3               | 4            | 5=4-3      |
| 1  | DM circle rate as on 1.09.2008 for   | 11500.00        | 11500.00     | 0.00       |
|    | residential                          |                 |              |            |
| 2  | 10 per cent extra for being more     | 1150.00         | 2300.00      | 1150.00    |
|    | than 9 meter to 12 road and 20       |                 |              |            |
|    | percent extra for 12 meter to 18     |                 |              |            |
|    | meter road                           |                 |              |            |
| 3. | Total rate                           | 12650.00        | 13800.00     | 1150.00    |
| 4. | For conversion factor at the rate of | 3162.50         | 3450.00      | 287.50     |
|    | 25 per cent for residential          |                 |              |            |
| 5. | Admissible Area (in sqm)             | 4428.252        | 4428.252     |            |
| 6. | Valuation                            | 14004347.0      | 15277469.4   | 1273122.40 |
| 7. | Discount at the rate of 10 per cent  | 1400434.70      | 1400434.70   | 0.00       |
|    | for payment within 90 days           |                 |              |            |
| 8. | Net Payable amount                   | 12603912.30     | 13749722.4   | 1145810.16 |
| 9  | Amount deposited                     | 12603912.30     | 12603912.3   | 1145810.16 |

#### (Referred to in paragraph-2.1.14)

#### Statement showing records/information not furnished to Audit

| S.N. | Concerned   | No. of records not put up   |  |  |  |  |  |
|------|-------------|---|--|--|--|--|--|
|      | Section     |   |  |  |  |  |  |
| 1    | Property    | Files related to land remaining unutilized on account of                    |  |  |  |  |  |
|      |             | stay/encroachment/other reason.   |  |  |  |  |  |
| 2    | Planning    | 28 map sanction files   |  |  |  |  |  |
| 3    | Engineering | 16 work execution files   |  |  |  |  |  |
| 4    | Sale        | 345 double allotment, 53 direct allotment,CBI investigation files of        |  |  |  |  |  |
|      |             | Jankipuram and files related to irregular discount.                         |  |  |  |  |  |
| 5    | Enforcement | Non-regularisation of unauthorised colonies in the city and details of area |  |  |  |  |  |
|      |             | of such colonies (241) and development charges payable from them.           |  |  |  |  |  |

#### (Referred to in Paragraph 2.2.1)

# Statement showing details of Sections of the Department and their functions

| Section                                  | Functions of Sections   | Headed by       |
|--|---|-----------------|
| 1  | 2   | 3               |
| Industrial<br>Development                | Works relating to UP State Textiles<br>Corporation, UP State Spinning Company   | Section Officer |
| Section 1                                | Limited, UP State Yarn Company Limited,<br>Cement Corporation, BIFR, ITUP   |                 |
| Industrial<br>Development<br>Section 2   | Works relating to Printing & Stationary and<br>Departmental Co-ordination   | Section Officer |
| Industrial<br>Development<br>Section 3   | Works relating to Land acquisition of Industrial development Authorities/UPSIDC, and overall control of UPEIDA, YEIDA and SEZ   | Section Officer |
| Industrial<br>Development<br>Section 4   | Works relating to NOIDA, Greater NOIDA, GIDA, LIDA, SIDA, UPSIDC, DMIC and ECP  | Section Officer |
| Infrastructure<br>Development<br>Section | Works relating to Co-ordination relating to<br>development of Infrastructure facilities in the<br>State<br>Policy making in relation to PPP Projects and<br>Private Investments | Section Officer |
| Industrial<br>Development<br>Section 6   | Works relating to Industrial Policy & other<br>policy related issues Capital Investment PICUP<br>& UPFC and Udyog Bandhu & CII  | Section Officer |

#### (Referred to in Paragraph 2.2.5.4)

#### Statement showing procedure of land acquisition

#### (A) **Procedure for Acquisition of Land under the provision of Land Acquisition Act 1984:**

1. The proposal for acquisition of land from Authorities/UPSIDC is forwarded to the concerned Land Acquisition Collector (LAC, i.e., ADM/SLAO in U.P.) for preparing the draft notification under the provisions of the Land Acquisition Act, 1894 after conducting the joint survey of the land proposed to be acquired.

2. The LAC concerned prepares the requisite draft notification under section 4 & 6 of the L.A. Act, 1894 either under the normal clause or by invoking urgency clause depending upon the proposal received from the requisitioning Authorities/UPSIDC. The draft notification is put up to the Government for approval as per categories below:

3. Notification u/s 4 is an intention of the Government to acquire the land and is issued as preliminary notification by the Department/State Government.

4. Objection u/s 5-A is to be filed by the landowners, whose land is notified u/s 4 of the L.A. Act, within 30 days of publication of the notification, with LAC concerned.

5. On receipt of the report on 5-A objections from the LAC concerned, the report is considered by the Appropriate Government and thereafter, declaration u/s 6 is issued either for the whole land notified u/s 4 or less on the basis of the consideration of the report of the LAC. The declaration u/s 6 has to be issued within one year from issuance of section 4 notification, failing which notification issued u/s 4 will lapse.

**6.** LAC concerned has to announce the Award u/s 11 of the L.A. Act within two years of declaration u/s 6. After announcing the Award, possession of the land is taken/handed over as per provision of section 16 of the L.A. Act.

#### (B) Steps involved in acquisition of land invoking urgency clause

1. In case the land is urgently required, then urgency clause is invoked. Approval of the Authorities/UPSIDC is obtained for issuance of notification u/s 4 read with 17(4), 6 & 17(1) dispensing with filing of the objections by the land owners u/s 5-A before the LAC.

2. After obtaining approval the Authorities/UPSIDC, notification u/s 4/17(1) read with 17(4) is issued. Section 17(4) dispenses with objections u/s 5-A.

3. Declaration u/s 6 & 17 (i) can be issued after publication of notification u/s 4, within one year of such notification u/s 17 (i) possession of land can be taken before announcement of Award. It is mandatory for the Authorities/UPSIDC to deposit 80% estimated compensation amount, the demand for which is raised by concerned LAC, with the requisitioning department before issuance of declaration u/s 6 & 17(1).

4. LAC concerned will take possession of land notified u/s 6 & 17(1) giving 15 days' notice u/s 9(1) to the interested persons, after offering 80% of the compensation amount.

5. Further LAC concerned will have to announce the Award within 2 years from date of issuance of declaration u/s 6 & 17(1).

#### (C) Acquisition of Land under the provision of UP L A *Karar Niyamwali* 1997

According to Section 2 of *Karar Niyamwali* 1997, the body/Department acquiring the land can fix the rate of compensation by mutual agreement (*karar*) with land owners and subsequently submit the agreement to the LAC for approval and award u/s 11(2) of the LA Act.

#### (D) Resumption of *Gram Sabha land*

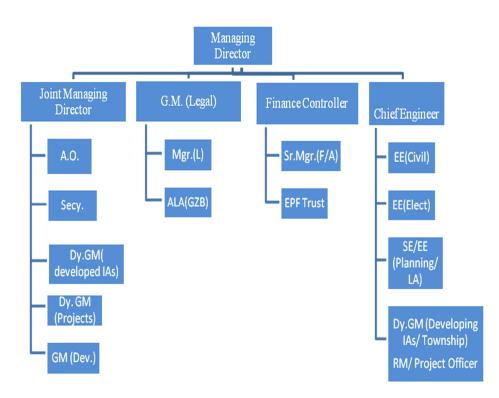
Resumption of *Gram Sabha* land is done under the section 117 (6) of U.P. Zamindari Abolition & Land Reforms Act, 1950.

#### (Referred to in Paragraph 2.2.5.5)

# Statement showing details of regulation framed in Authorities till date

| Name      | Name of Regulations        | Date of    | Date of    | Status of    |
|-----------|----------------------------|------------|------------|--------------|
| of        |                            | approval   | sending to | approval by  |
| Authority |                            | from Board | Department | Department   |
| UPSIDA    | (i) Preparation and        | March 2005 | April 2010 | Not approved |
|           | Finalisation of Plan       |            | Î          |              |
|           | Regulations, 2004          |            |            |              |
|           | (ii) Land Development      | March 2005 | April 2010 | Not approved |
|           | Regulations, 2004          |            | -          |              |
|           | (iii) Building Regulation, | March 2005 | April 2010 | Not approved |
|           | 2004                       |            |            |              |
| LIDA      | (i) Preparation and        | May 2013   | April 2015 | Not approved |
|           | Finalisation of Plan       | -          | _          |              |
|           | Regulations, 2013          |            |            |              |
|           | (ii) Service Regulation,   | November   | November   | Not approved |
|           | 2013                       | 2013       | 2013       | - 1          |

# Appendix- 2.26 (Referred to in Paragraph 2.2.6.1) Organisational chart of UP State Industrial Development Corporation Limited (UPSIDC)



# Appendix-2.27 (Referred to in paragraph 2.2.6.5) Statement showing dropping of proposals of 11 land acquisition cases

| Sl.<br>No. | District     | Industrial Area                         | Name of Gram   | Area<br>(In acre) | Deduction<br>as per<br>G.O. | Fund<br>blocked<br>(₹ in crore) | Reasons for dropping of cases                                     |
|------------|--------------|---|--|-------------------|-----------------------------|---------------------------------|---|
| 1          | 2            | 3                                       | 4  | 5                 | 9                           | 10                              | 11  |
| 1          | Ghaziabad    | Mansoori Gulawati<br>road Vistar        | Dehra, Rawli and<br>Udayrampur Nagla   | 400.87            | 1.01                        | 0.85                            | Farmers protest and acquisition not viable as per new policy.     |
| 2          | Ghaziabad    | Tronica City Vistar                     | Paavi Sadikpur   | 123.71            | 1.23                        | 4.8                             | Farmers protest   |
| 3          | Azamgarh     | Azamgarh                                | Kandrapur Baldev<br>Mandoori   | 160.47            | 0.36                        | 9.35                            | Farmers protest   |
| 4          | Barabanki    | Kursi Road Vistar                       | Amarsanda  | 208.16            | 1.13                        | 0                               | Farmers protest   |
| 5          | Meerut       | Meerut Bypass                           | Achroda, Bhodmaral,<br>Partapur  | 150.916           | 0.94                        | 0.94                            | Farmers protest   |
| 6          | Kanpur Nagar | Chakeri-II                              | Chakeri  | 35.011            | 0.46                        | 7.85                            | Rates not agreed by farmers                                       |
| 7          | Unnao        | General Industrial<br>Area Shekhpurnari | Shekhpurnari   | 117               | 0.21                        | 0                               | Farmers protest   |
| 8          | Kanpur Nagar | Chakeri-II                              | Chatmara   | 49.109            | 0.12                        | 0.56                            | Farmers protest   |
| 9          | Ramabainagar | Satelite Township                       | Jalapur Nagin and Nagin<br>Jassi   | 311.28            | 0.87                        | 4.12                            | Land not required at present and<br>non-availability of funds     |
| 10         | Moradabad    | SEZ extention                           | Bhadurpur Rajput,<br>Malipur,Gajgola,<br>Ratanpur kala, Lalpur<br>gangwari, Fazilpur | 675.742           | 0.58                        | 4.09                            | Divisional Approval Committee<br>did not approve the acquisition. |
| 11         | Ghaziabad    | Tronika city                            | Mirpur Hindu   | 656.887           | 1.95                        | 3.59                            | Shortage of fund  |
|            |              |   | Allipur  | 632.143           | 1.25                        | 2.09                            | Shortage of fund  |
| Total      |              |   |  | 3521.298          | 10.11                       | 38.24                           |   |

#### Appendix-2.28 (Referred to in paragraph 2.2.6.5) Statement showing details of blockage of fund

| SI. |   |   | Audit observation  |                          |                     | Area | Money value |  |  |  |
|-----|---|---|--|--------------------------|---------------------|------|-------------|--|--|--|
| No. |   | (in acres)                                    | ₹ in crore   |                          |                     |      |             |  |  |  |
| 1   | Loss and bloc   | 203.901                                       | 44.03  |                          |                     |      |             |  |  |  |
|     | A project for   | DC in June 2007.                              |  |                          |                     |      |             |  |  |  |
|     | Initially, 250  | hectares of land was re-                      | equired for the project which was                            | to be acquired in pha    | ases by the Hapur   |      |             |  |  |  |
|     | Pilkhua Deve  | lopment Authority, Hapu                       | ar (Authority) and transferred to the                        | UPSIDC.                  |                     |      |             |  |  |  |
|     |   |   | that the acquisition in 1st phase                            |                          |                     |      |             |  |  |  |
|     | Sabdi, Imtaur   | <i>i</i> , 2 <sup>nd</sup> phase for 53.714 h | ectare in village Rampur and 3 <sup>rd</sup> pl              | hase for 167.90 hectare  | s would be carried  |      |             |  |  |  |
|     | out and raised  | l a demand of ₹ 110.00 d                      | crore from the UPSIDC. The UPSI                              | DC paid ₹ 16.00 crore    | to the Authority in |      |             |  |  |  |
|     | August, 2007.   |   |  |                          |                     |      |             |  |  |  |
|     | Notifications   | for acquisition for 1 <sup>st</sup> ph        | ase under section $4(1)/17$ of Land .                        | Acquisition Act, 1894    | was issued in July, |      |             |  |  |  |
|     | 2006 and for  | r 2 <sup>nd</sup> phase in Septemb            | per, 2006. While the notifications                           | s under section $6(1)/1$ | 7 were issued in    |      |             |  |  |  |
|     | December, 20  | 007 and January, 2008 t                       | for 1 <sup>st</sup> and 2 <sup>nd</sup> phase respectively l | by the IIDD. The UPS     | IDC paid ₹ 62.84    |      |             |  |  |  |
|     | crore to the A  | uthority and got possess                      | ion on paper of 82.518 hectares.                             |                          |                     |      |             |  |  |  |
|     | Subsequently,   | , a PIL was filed in the                      | Hon'ble Supreme Court against t                              | he establishment of Le   | eather city and the |      |             |  |  |  |
|     | notifications v   | were quashed by the Hor                       | i'ble Supreme Court in July, 2011 i                          | n Civil appeal 66 and 6  | 67/2007. Hence, no  |      |             |  |  |  |
|     | land was avai   | lable with the Authority                      | for transfer.  |                          |                     |      |             |  |  |  |
|     | The UPSIDC  | (July 2012) asked the A                       | Authority to return the amount of $\mathbf{R}$               | 62.84 crore along with   | h interest @16 per  |      |             |  |  |  |
|     | cent per annu   | m. The break up provide                       | d by the Authority in this regard is                         | as under                 |                     |      |             |  |  |  |
|     | (₹ in crore)  |   |  |                          |                     |      |             |  |  |  |
|     | Fund given Fund distributed to Fund deducted by Authority & Fund returned by Fund blocked                     |   |  |                          |                     |      |             |  |  |  |
|     | farmersSLAO (loss)the Authority12345=1-4-3  |   |  |                          |                     |      |             |  |  |  |
|     | 62.84         33.87         13.20         18.81         30.83   |   |  |                          |                     |      |             |  |  |  |
|     | Thus, UPSIDC has incurred a loss of ₹ 13.20 crore due to improper persuasion and issuance of time barred      |   |  |                          |                     |      |             |  |  |  |
|     | notifications and fund of ₹ 30.83 crore had been blocked on account of compensation distributed among farmers |   |  |                          |                     |      |             |  |  |  |
|     | for failed acqu   | uisition.                                     |  |                          |                     |      |             |  |  |  |

#### (Referred to in paragraph 2.2.6.6)

# Statement showing irregular expenditure on maintenance/up-gradation of schemes handed over to Local Bodies

# (₹in crore)

| SI.<br>no. | Name of Industrial Area          | 2012-13 | 2013-14 | 2014-15 | Total<br>expenditure in<br>maintenance/<br>up-gradation<br>work |
|------------|----------------------------------|---------|---------|---------|---|
| 1.         | Udyog Kunj, Ghaziabad            | 0.40    | 0.04    |         | 0.44  |
| 2.         | Site-I, Bulandshahar Road,       | 1.06    | 0.49    | 3.77    | 5.32  |
|            | Ghaziabad                        |         |         |         |   |
| 3.         | Site-III, Meerut Road, Ghaziabad |         |         | 0.67    | 0.67  |
| 4.         | Site-IV Sahibabad, Ghaziabad     | 2.86    | 1.58    | 2.09    | 6.53  |
| 5.         | Loni, Ghaziabad                  |         | 0.03    |         | 0.03  |
| 6.         | Panki, Site-I,II,III,IV & V      | 0.18    |         |         | 0.18  |
|            | Kanpur                           |         |         |         |   |
| 7.         | Udyog Puram, Meerut              | 0.43    | 0.06    | 0.37    | 0.86  |
| 8.         | Unnao-Site-I & II                | 0.62    | 0.24    | 0.12    | 0.98  |
| 9.         | Mathura Site-A                   | 0.52    | 0.45    |         | 0.97  |
| 10.        | Sarojini Nagar, Lucknow          | 1.43    | 3.04    | 1.23    | 5.7   |
| 11.        | Amausi, Lucknow                  | 1.08    | 2.17    | 1.36    | 4.61  |
| 12.        | Parsakhera, Bareilly             |         | 1.31    |         | 1.31  |
| 13.        | Mau                              | 0.32    | 0.02    |         | 0.34  |
|            | Total                            | 8.90    | 9.43    | 9.60    | 27.93   |

# (Referred to in paragraph 2.2.6.7.5)

# Statement showing details of unallotted land

| SI.<br>No. | Name of IA         | Area of<br>Land<br>available<br>for<br>allotment<br>(in acre) | Area of<br>land<br>balance<br>for<br>allotment<br>(in acre) | Percent of<br>balance<br>area for<br>allotment | Rate of<br>IAs<br>(₹)/sqm | Value<br>(₹in crores) |
|------------|--------------------|---|---|--|---------------------------|-----------------------|
| 1          | 2                  | 3   | 4   | 5= 4/3*100                                     | 6                         | 7=4*6*4047            |
| 1          | Kosi kotwan Ex1    | 136.07  | 134.15  | 98.59  | 2500                      | 135.72                |
| 2          | Kosi kotwan Ex- 2  | 193.02  | 188.4   | 97.6   | 2500                      | 190.61                |
| 3          | Gauriganj          | 98  | 98  | 100  | 0                         | 0                     |
| 4          | Sumerpur           | 320.4   | 113.77  | 35.5   | 950                       | 43.74                 |
| 5          | Khemserpur         | 266.61  | 175.14  | 65.69  | 540                       | 38.27                 |
| 6          | GC Dibyapur        | 172.22  | 150.48  | 87.37  | 1500                      | 91.34                 |
| 7          | IEs of Raebareilly | 85.95   | 38.67   | 44.37  | 1000                      | 15.64                 |
| 8          | Aligarh CDF        | 83.46   | 30.14   | 36.11  | 3300                      | 40.25                 |
| 9          | SEZ Moradabad      | 251.66  | 159.9   | 63.53  | 4000                      | 258.84                |
|            | Total              | 1969.95   | 1092.65   |  |                           | 814.41                |

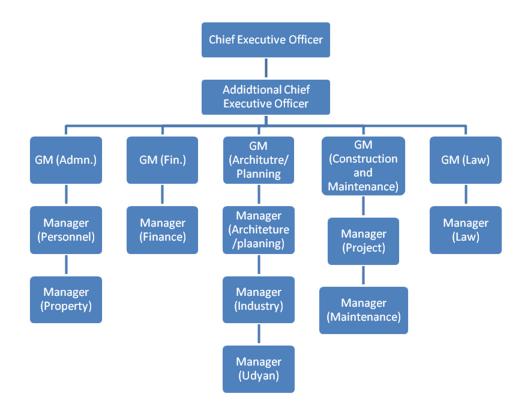
# (Referred to in paragraph 2.2.6.7.5)

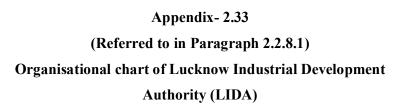
# Statement showing details of land not being utilised due to units being sick/closed

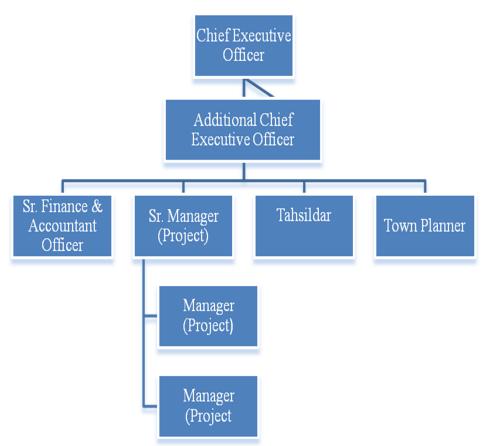
| SI.<br>No. | Name of IA            | Area of<br>land<br>allotted<br>(in acre) | Area of<br>land under<br>closed/sick<br>(in acre) | Percentag<br>e of closed | Rates of<br>2014-15<br>(₹)/sqm | Value of<br>land<br>(₹in crore) |
|------------|-----------------------|--|---|--------------------------|--------------------------------|---------------------------------|
| 1          | 2                     | 3  | 4   | 5=4/3*100                | 6                              | 7=4*6*4047                      |
| 1          | Bargarh I             | 499                                      | 499   | 100                      | 0                              | 0.00                            |
| 2          | Pratapgarh            | 98                                       | 98  | 100                      | 0                              | 0.00                            |
| 3          | Gajraula –I           | 34.76                                    | 34.76   | 100                      | 0                              | 0.00                            |
| 4          | Gauriganj             | 74.52                                    | 66.01   | 88.58                    | 0                              | 0.00                            |
| 5          | Sector-17<br>kavnagar | 148.95                                   | 84.76   | 56.9                     | 13300                          | 456.22                          |
| 6          | Orai-I                | 159.72                                   | 93.34   | 58.43                    | 950                            | 35.89                           |
| 7          | Orai-II               | 179.99                                   | 112.5   | 62.5                     | 950                            | 43.25                           |
| 8          | G.C. Jhansi           | 62.63                                    | 43.62   | 69.64                    | 1300                           | 22.95                           |
| 9          | Khemsepur             | 91.47                                    | 66.38   | 72.57                    | 540                            | 14.51                           |
| 10         | Malwan                | 357.87                                   | 275.71  | 77.04                    | 1500                           | 167.37                          |
| 11         | Rooma Bleaching       | 19.66                                    | 9.6   | 50.76                    | 5800                           | 22.53                           |
| 12         | Rooma Textile         | 67.43                                    | 49.8  | 71.51                    | 5100                           | 102.79                          |
| 13         | Rooma Extension       | 33.13                                    | 14.05   | 53.03                    | 9300                           | 52.88                           |
| 14         | GC jainpur            | 115.79                                   | 107.78  | 93.08                    | 1500                           | 65.43                           |
| 15         | GC Dibiyapur          | 21.74                                    | 21.74   | 100                      | 1500                           | 13.20                           |
| 16         | Surajpur site-A       | 289                                      | 202   | 69.89                    | 0                              | 0.00                            |
| 17         | Unnao site-III        | 87.24                                    | 44.8  | 51.35                    | 3530                           | 64.00                           |
| 18         | Banther IIDC          | 16.28                                    | 13.4  | 82.3                     | 4000                           | 21.69                           |
| 19         | Chakeri               | 15.22                                    | 8.88  | 58.34                    | 4300                           | 15.45                           |
|            | Total                 | 2372.40                                  | 1846.13   |                          |                                | 1098.16                         |

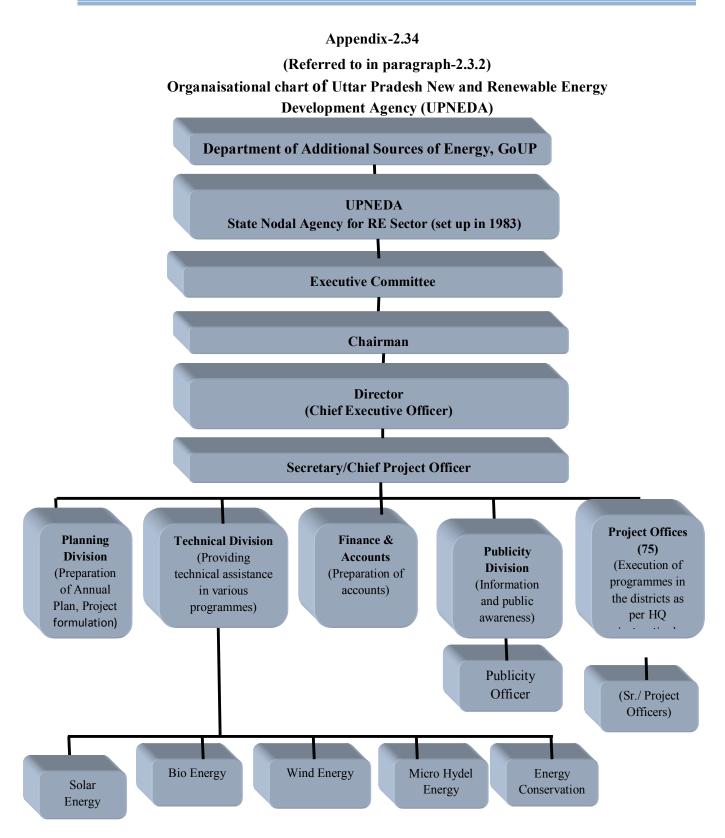
# (Referred to in Paragraph 2.2.7.1)

# Organisational chart of Gorakhpur Industrial Development Authority (GIDA)









# (Referred to in paragraph 2.3.6)

#### Statement showing fund received from Ministry of New and Renewable Energy (MNRE) and GoUP and actual expenditure incurred thereagainst

(₹ in crore)

|         |                     |      |  |      |                          |                          |                                  |        |      |                                      |                             | (Therefore) |
|---------|---------------------|------|--|------|--------------------------|--------------------------|----------------------------------|--------|------|--------------------------------------|-----------------------------|-------------|
|         |                     |      |  | Off  | f-Grid Pr                | ojects                   |                                  |        | On-  |                                      |                             |             |
| Year    | Particulars         |      | Solar Projects Non-<br>Solar Projects Projects |      |                          |                          |                                  |        |      | Promotional &<br>Training Activities |                             | Total       |
| - Cur   |                     | SSL  | Lohiya<br>Awas<br>SPP<br>Yojna                 | SHL  | Solar<br>Power<br>Plants | Solar<br>Water<br>Heater | Mini-<br>Grid<br>Power<br>plants | Biogas | Wind | Promotional<br>Activities            | Training<br>and<br>research |             |
| 1       | 2                   | 3    | 4  | 5    | 6                        | 7                        | 8                                | 9      | 10   | 11                                   | 12                          | 13          |
|         | MNRE's Share        | 0.96 | 0.00   | 1.92 | 0.00                     | 0.05                     | 0.00                             | 0.00   | 0.00 | 0.71                                 | 0.00                        | 3.64        |
| 2007-08 | State's Share       | 0.71 | 0.00   | 0.00 | 0.00                     | 0.00                     | 0.00                             | 0.00   | 0.08 | 0.00                                 | 0.00                        | 0.79        |
| 2007-08 | Total Fund received | 1.67 | 0.00   | 1.92 | 0.00                     | 0.05                     | 0.00                             | 0.00   | 0.08 | 0.71                                 | 0.00                        | 4.43        |
|         | Actual Expenditure  | 1.67 | 0.00   | 1.92 | 0.00                     | 0.05                     | 0.00                             | 0.00   | 0.07 | 0.66                                 | 0.00                        | 4.37        |
|         | MNRE's Share        | 3.30 | 0.00   | 0.00 | 0.00                     | 0.00                     | 0.00                             | 0.00   | 0.00 | 0.32                                 | 0.00                        | 3.62        |
| 2008-09 | State's Share       | 0.72 | 0.00   | 0.00 | 0.00                     | 1.15                     | 0.00                             | 0.00   | 0.00 | 0.00                                 | 0.00                        | 1.87        |
| 2008-09 | Total Fund received | 4.02 | 0.00   | 0.00 | 0.00                     | 1.15                     | 0.00                             | 0.00   | 0.00 | 0.32                                 | 0.00                        | 5.49        |
|         | Actual Expenditure  | 4.02 | 0.00   | 0.00 | 0.00                     | 0.08                     | 0.00                             | 0.00   | 0.00 | 0.14                                 | 0.00                        | 4.24        |
|         | MNRE's Share        | 2.54 | 0.00   | 7.79 | 7.26                     | 0.12                     | 0.00                             | 0.00   | 0.00 | 1.45                                 | 0.10                        | 19.26       |
| 2009-10 | State's Share       | 2.07 | 0.00   | 1.05 | 0.00                     | 0.32                     | 0.00                             | 0.00   | 0.00 | 0.00                                 | 0.00                        | 3.44        |
| 2009-10 | Total Fund received | 4.61 | 0.00   | 8.84 | 7.26                     | 0.44                     | 0.00                             | 0.00   | 0.00 | 1.45                                 | 0.10                        | 22.70       |
|         | Actual Expenditure  | 4.61 | 0.00   | 8.84 | 7.26                     | 0.31                     | 0.00                             | 0.00   | 0.00 | 1.45                                 | 0.10                        | 22.57       |

| 1              | 2                   | 3      | 4      | 5     | 6     | 7    | 8    | 9    | 10   | 11   | 12   | 13     |
|----------------|---------------------|--------|--------|-------|-------|------|------|------|------|------|------|--------|
|                | MNRE's Share        | 9.30   | 0.00   | 16.98 | 8.83  | 0.47 | 0.00 | 1.25 | 0.00 | 0.00 | 0.07 | 38.24  |
| 2010-11        | State's Share       | 19.54  | 0.00   | 1.53  | 0.00  | 0.11 | 0.00 | 0.00 | 0.00 | 0.00 | 0.00 | 27.47  |
| 2010-11        | Total Fund received | 28.84  | 0.00   | 18.51 | 8.83  | 0.58 | 0.00 | 1.25 | 0.00 | 0.00 | 0.07 | 58.08  |
|                | Actual Expenditure  | 28.84  | 0.00   | 18.51 | 7.98  | 0.55 | 0.00 | 0.27 | 0.00 | 0.00 | 0.07 | 57.66  |
|                | MNRE's Share        | 11.00  | 0.00   | 0.94  | 4.04  | 0.91 | 0.00 | 0.25 | 0.00 | 0.37 | 0.00 | 17.51  |
| 2011-12        | State's Share       | 24.45  | 0.00   | 0.01  | 0.00  | 0.00 | 0.00 | 0.00 | 0.00 | 0.00 | 0.00 | 24.46  |
| 2011-12        | Total Fund received | 35.45  | 0.00   | 0.95  | 4.04  | 0.91 | 0.00 | 0.25 | 0.00 | 0.37 | 0.00 | 41.97  |
|                | Actual Expenditure  | 35.34  | 0.00   | 0.95  | 4.01  | 0.89 | 0.00 | 0.54 | 0.00 | 0.29 | 0.00 | 42.02  |
|                | MNRE's Share        | 15.42  | 0.00   | 0.00  | 8.30  | 2.00 | 0.40 | 0.00 | 0.00 | 0.04 | 0.17 | 18.85  |
| 2012-13        | State's Share       | 38.43  | 0.00   | 0.00  | 0.00  | 0.00 | 1.74 | 0.00 | 0.00 | 0.00 | 0.00 | 40.17  |
| 2012-15        | Total Fund received | 53.85  | 0.00   | 0.00  | 8.30  | 2.00 | 2.14 | 0.00 | 0.00 | 0.04 | 0.17 | 59.02  |
|                | Actual Expenditure  | 53.85  | 0.00   | 0.00  | 8.30  | 0.16 | 0.84 | 0.47 | 0.00 | 0.03 | 0.11 | 56.28  |
|                | MNRE's Share        | 3.00   | 0.00   | 0.00  | 0.00  | 0.00 | 0.00 | 0.40 | 0.05 | 0.00 | 0.00 | 3.45   |
| 2013-14        | State's Share       | 41.64  | 0.00   | 0.00  | 0.00  | 0.00 | 0.00 | 0.00 | 0.13 | 0.00 | 0.15 | 41.92  |
| 2013-14        | Total Fund received | 44.64  | 0.00   | 0.00  | 0.00  | 0.00 | 0.00 | 0.40 | 0.18 | 0.00 | 0.15 | 45.37  |
|                | Actual Expenditure  | 44.64  | 0.00   | 0.00  | 0.00  | 0.42 | 0.00 | 0.40 | 0.17 | 0.00 | 0.15 | 45.71  |
|                | MNRE's Share        | 0.32   | 0.00   | 2.43  | 0.00  | 0.00 | 0.00 | 0.57 | 0.00 | 0.00 | 0.00 | 3.32   |
| 2014-15        | State's Share       | 61.06  | 111.09 | 32.16 | 0.00  | 0.00 | 0.00 | 0.00 | 0.00 | 0.00 | 0.30 | 204.61 |
| 2014-15        | Total Fund received | 61.38  | 111.09 | 34.59 | 0.00  | 0.00 | 0.00 | 0.28 | 0.00 | 0.00 | 0.30 | 207.64 |
|                | Actual Expenditure  | 31.57  | 87.43  | 16.23 | 0.00  | 0.00 | 0.00 | 0.58 | 0.00 | 0.00 | 0.30 | 136.11 |
|                | MNRE's Share        | 45.84  | 0.00   | 30.06 | 28.42 | 3.55 | 0.40 | 2.48 | 0.05 | 2.88 | 0.34 | 107.89 |
| Crease         | State's Share       | 188.62 | 111.09 | 34.75 | 0.00  | 1.58 | 1.74 | 0.00 | 0.21 | 0.00 | 0.45 | 344.73 |
| Gross<br>Total | Total Fund          |        |        |       |       |      |      |      |      |      |      |        |
|                | received            | 234.46 | 111.09 | 64.81 | 28.42 | 5.13 | 2.14 | 2.48 | 0.25 | 2.88 | 0.79 | 452.62 |
|                | Actual Expenditure  | 204.54 | 87.43  | 46.45 | 27.56 | 2.46 | 0.84 | 2.26 | 0.24 | 2.57 | 0.73 | 369.03 |

### (Referred to in paragraph 2.3.10.1)

#### Statement showing extra expenditure incurred on procurement of Compact Fluorescent Light based Solar Street Lights

| Date of<br>proposal | MNRE<br>sanction  | No. of SSLs<br>sanctioned | Date of<br>issue of<br>purchase<br>order | No. of SSLs as<br>per purchase<br>order | Purchase<br>rate of<br>CFL based<br>SSLs<br>(₹) | Purchase<br>rate of LED<br>based<br>SSLs*<br>(₹) | Difference | Extra<br>expenditure<br>(₹ in crore) |
|---------------------|-------------------|---------------------------|--|---|---|--|------------|--------------------------------------|
| 1                   | 2                 | 3                         | 4  | 5                                       | 6   | 7  | 8=(6-7)    | 9=5x8                                |
| February 2011       | March<br>2011     | 1560                      | March 2011<br>to<br>November<br>2011     | 1560                                    | 22,301  | 16,830   | 5,471      | 0.85                                 |
| May 2011            | September<br>2011 | 10815                     | October to<br>December                   | 16507                                   | 22,301  | 16,830   | 5,471      | 5.81                                 |
| September<br>2011   | October<br>2011   | 5888                      | 2011                                     |   | 22301   | 16830  | 5471       | 3.22                                 |
| Total               |                   | 18263                     |  | 18067                                   |   |  |            | 9.88                                 |

\*the rates received for LED based SSL purchased in a different scheme in the same financial year

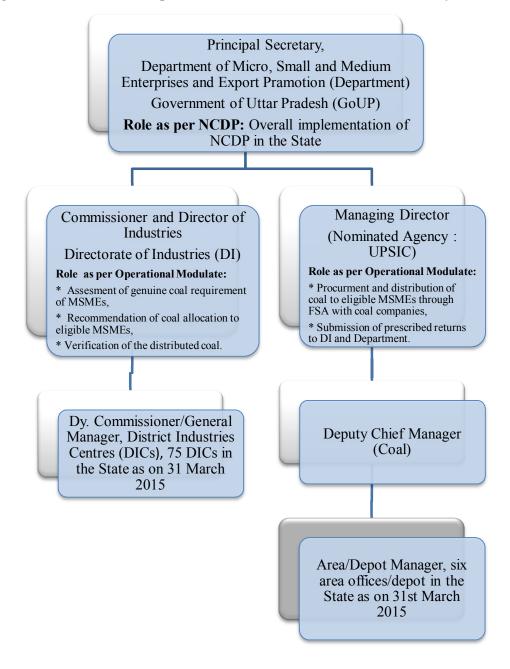
# (Referred to in paragraph 2.3.10.3)

#### Status of Solar Power Plants selected in audit sample

| SI. |  |                |                                      | Sanction                                 | ned                            |                              |                | Installe                           | d                            | Non- functional |                              |                                  |
|-----|--|----------------|--------------------------------------|--|--------------------------------|------------------------------|----------------|------------------------------------|------------------------------|-----------------|------------------------------|----------------------------------|
| No. | Name of the Project                    | No. of<br>SPPs | Rate<br>per<br>SPP<br>(₹ in<br>lakh) | Capacity<br>of each<br>plant<br>( in kW) | Total value<br>(₹ in<br>crore) | Total<br>Capacity<br>(in kW) | No. of<br>SPPs | Paymen<br>t made<br>(₹in<br>crore) | Total<br>capacity<br>(In KW) | No. of<br>SPPs  | Total<br>Capacity<br>(In kW) | Total<br>value<br>(₹in<br>crore) |
|     |  | 1              | 2                                    | 3  | 4=1*2                          | 5=1*3                        | 6              | 7                                  | 8=3*6                        | 9               | 10=3*9                       | 11=7/6*9                         |
| Α   | Mini Grid Solar Power Plants           | 47             | 3.6                                  | 1.2                                      | 1.69                           | 56.4                         | 23             | 0.83                               | 27.6                         | 23              | 27.6                         | 0.83                             |
| В   | Solar Power Plants                     |                |                                      |  |                                |                              |                |                                    |                              |                 |                              |                                  |
| 1   | UPPCL headquarter                      | 2              | 15                                   | 30                                       | 0.64                           | 30                           | 0              | 0                                  | 0                            | 0               | 0                            | 0                                |
| 2   | Ashram Paddhati Vidyalaya              | 57             | 9.56                                 | 4.8                                      | 9.06                           | 273.6                        | 22             | 1.44                               | 105.6                        | 22              | 105.6                        | 1.44                             |
| 3   | Police Stations                        | 340            | 2.59                                 | 1.1                                      | 8.82                           | 374                          | 340            | 8.52                               | 374                          | 137             | 150.7                        | 3.43                             |
| 4   | Ram Eash Institute, Ghaziabad          | 1              |                                      | 50                                       | 0.76                           | 50                           | 1              | 0.22                               | 50                           | 0               | 0                            | 0                                |
| 5   | BPCL Petrol Pump, Faizabad             | 1              |                                      | 16                                       | 0.44                           | 16                           | 1              | 0                                  | 16                           | 0               | 0                            | 0                                |
| 6   | Nice Society, Saharanpur               | 1              |                                      | 100                                      | 3.83                           | 100                          | 1              | 1.15                               | 100                          | 0               | 0                            | 0                                |
| 7   | Sobhit University, Meerut              | 1              |                                      | 100                                      | 3.83                           | 100                          | 1              | 1.15                               | 100                          | 0               | 0                            | 0                                |
| 8   | Dayal Bagh Educational Institute, Agra | 9              | 57.58                                | 518.2                                    | 11.50                          | 518.2                        | 9              | 1.9                                | 518.2                        | 0               | 0                            | 0                                |
| 9   | L&T Dadri, Gautambudha Nagar           | 1              |                                      | 95.24                                    | 2.55                           | 95.24                        | 1              | 0.35                               | 95.24                        | 0               | 0                            | 0                                |
|     | Total B                                | 413            |                                      |  | 41.43                          | 1557.04                      | 376            | 14.73                              | 1359.04                      | 159             | 256.3                        | 4.87                             |
|     | Grand Total A+B                        | 460            |                                      |  | 43.12                          | 1613.44                      | 399            | 15.56                              | 1386.64                      | 182             | 283.9                        | 5.70                             |

#### (Referred to in paragraph 2.4.2)

#### Organisational chart for implementation of New Coal Distribution Policy in the State



(Source: NCDP, Modulate and information furnished by DI and UPSIC)

# (Referred to in paragraph 2.4.8.1)

## Statement showing distribution of coal in excess of 4,200 MT per annum

# to ineligible Micro, Small and Medium Enterprises (MSMEs)

| SI.<br>No. | Year    | Name of the firm                    | Quantity of coal | Value<br>(In ₹ ) |
|------------|---------|-------------------------------------|------------------|------------------|
|            |         |                                     | distributed      | (m x )           |
|            |         |                                     | (MT)             |                  |
| 1          | 2009-10 | A.C.Traders, Agwanpur, Mooradabad   | 4,432.69         | 1,15,75,161      |
| 2          | 2009-10 | Gupta Coal Industries, Agwanpur     | 4,348.15         | 98,79,059        |
|            |         | Mooradabad                          |                  |                  |
| 3          | 2009-10 | Urmil Agarwal Unit-1, Agwanpur,     | 4,305.14         | 1,03,90,066      |
|            |         | Mooradabad                          |                  |                  |
| 4          | 2010-11 | A.C.Traders, Agwanpur, Mooradabad   | 4,925.75         | 1,28,13,410      |
| 5          | 2010-11 | Chaurasia Enterprises, Agwanpur,    | 4,530.90         | 120,42,680       |
|            |         | Mooradabad                          |                  |                  |
| 6          | 2010-11 | R.G Impex, A/6 Devvihar, Mooradabad | 4,362.70         | 1,14,24,147      |
| 7          | 2010-11 | R.M.Sales, Agwanpur, Mooradabad     | 4,587.81         | 1,18,25,786      |
| 8          | 2010-11 | Vikram Enterprises, Agwanpur,       | 4,555.44         | 1,19,05,732      |
|            |         | Mooradabad                          |                  |                  |
|            |         | Total                               | 36,048.58        | 9,18,56,041      |

(Source: Compiled from the information furnished by the UPSIC)

# (Referred to in paragraph 2.4.8.2)

#### Statement showing distribution of coal in excess of the ceiling prescribed by the Uttar Pradesh Small Scale Industries Corporation Limited (UPSIC)

# (Quantity in MT)

| Sl.<br>No. | Name of<br>DIC | Period                   | No. of<br>Parties | Quantity<br>of coal<br>distributed | Maximum quantity<br>of coal to be<br>distributed | Excess quantity of<br>coal distributed |
|------------|----------------|--------------------------|-------------------|------------------------------------|--|--|
| 1          | 2              | 3                        | 4                 | 5                                  | 6  | 7                                      |
| 1          | Gonda          | 2012-13                  | 9                 | 6,211.68                           | 5,400  | 811.68                                 |
| 2          | Faizabad       | 2011-12<br>to<br>2012-13 | 7                 | 4,321.02                           | 4,200  | 121.02                                 |
| 3          | Varanasi       | 2011-12<br>to<br>2012-13 | 25                | 22,494.69                          | 15,000   | 7,494.69                               |
| 4          | Chandauli      | 2011-12<br>to<br>2013-14 | 26                | 21,399.87                          | 15,600   | 5,799.87                               |
| 5          | Ghazipur       | 2011-12<br>to<br>2013-14 | 35                | 30,163.71                          | 21,000   | 9,163.71                               |
| 6          | Moradabad      | 2011-12<br>to<br>2013-14 | 129               | 1,85,100.72                        | 77,400   | 1,07,700.71                            |
| 7          | J.P. Nagar     | 2011-12<br>to<br>2013-14 | 18                | 33,688.69                          | 10,800   | 22,888.69                              |
| 8          | Rampur         | 2011-12<br>to<br>2013-14 | 33                | 26,026.48                          | 19,800   | 6,226.48                               |
|            |                | Total                    | 282               | 3,29,406.85                        | 1,69,200   | 1,60,206.85                            |

(Source: Compiled from the information furnished by the UPSIC)

# Appendix-2.41 (Referred to in paragraph 2.4.8.3)

#### Statement showing distribution of coal in excess of capacity/annual requirement of MSMEs

|            |     |   |            |          | · · · · · · · · · · · · · · · · · · · | Quantity in MT |
|------------|-----|---|------------|----------|---------------------------------------|----------------|
| Name of    | SI. | Name of the MSME                                    | Annual     | Year of  | Quantity                              | Excess         |
| District   | No. |   | requirem   | distrib- | of coal                               | quantity of    |
|            |     |   | ent/       | ution    | distributed                           | coal           |
|            |     |   | capacity   |          | to MSMEs                              | distributed    |
|            |     |   | of coal of |          |                                       | over           |
|            |     |   | MSMEs      |          |                                       | requirement    |
|            |     |   |            |          |                                       | / capacity of  |
|            |     |   |            |          |                                       | MSMEs          |
| 1          | 2   | 3   | 4          | 5        | 6                                     | 7              |
| Varanasi   | 1   | Santosh Industries                                  | 800        | 2010-11  | 2318.59                               | 1518.590       |
|            | 2   | S.S. Ent Udyog                                      | 200        | 2010-11  | 397.115                               | 197.115        |
|            | 3   | Prayag Clay Products, Hariharpur                    | 800        | 2011-12  | 1944.215                              | 1144.215       |
| Chandauli  | 4   | J B Itt Bhatta                                      | 1500       | 2010-11  | 1679.640                              | 179.640        |
| Ghazipur   | 5   | Sarju Rai Itt Bhatta                                | 600        | 2009-10  | 1280.910                              | 680.910        |
|            |     | -do-  | 600        | 2010-11  | 1138.220                              | 538.220        |
|            | 6   | Siddiqui Itt Bhatta, Rampur                         | 200        | 2010-11  | 1120.480                              | 920.480        |
|            | 7   | Rai Itt Bhatta Karimudeempur<br>Muhmadabad Ghazipur | 600        | 2010-11  | 1435.855                              | 835.855        |
|            | 8   | Tridev Itt Bhatta Varani Varhat                     | 450        | 2010-11  | 1399.145                              | 949.145        |
| J.P. Nagar | 9   | Rahman Itt Udyog Payanti Kala<br>Amroha             | 800        | 2011-12  | 929.125                               | 129.125        |
|            |     | -do-  | 800        | 2012-13  | 1443.615                              | 643.615        |
|            | 10  | Tyagi Brick Work Pelitaga, Dhnoora                  | 100        | 2013-14  | 861.070                               | 761.070        |
|            | 11  | Jai Deep Brick Works, Amroha                        | 400        | 2012-13  | 661.085                               | 261.085        |
|            | 12  | Agrawal Itt Udyog ,Amroha                           | 700        | 2012-13  | 1506.675                              | 806.675        |
| Moradabad  | 13  | Janta Brick Works, Kalsa Road,<br>Gureta Pakbada    | 480        | 2009-10  | 575.330                               | 95.330         |
|            |     | -do-  | 480        | 2010-11  | 589.245                               | 109.245        |
|            |     | -do-  | 480        | 2011-12  | 719.090                               | 239.090        |
|            | 14  | K 7 C Brick Works, Sambhal                          | 480        | 2011-12  | 894.255                               | 414.255        |
|            |     | -do-  | 480        | 2012-13  | 572.080                               | 92.080         |
|            | 15  | Al-Makka Brick Field,<br>Muzaffarnagar, Sambhal     | 500        | 2011-12  | 767.440                               | 267.440        |
| Rampur     | 16  | Ayaan Brick Work, Milak                             | 600        | 2013-14  | 796.215                               | 196.215        |
| I          | 17  | Faizaan Brick Work, Bhagwant,<br>Borakhass          | 1000       | 2012-13  | 1245.465                              | 245.465        |
|            | 18  | Famous Brick Work, Kharsol,<br>Sahabad              | 600        | 2012-13  | 661.485                               | 61.485         |
|            |     | -do-  | 600        | 2013-14  | 664.025                               | 64.025         |
|            | 19  | Japan Brick Works, Punjab Nagar                     | 600        | 2009-10  | 791.830                               | 191.830        |
|            | 20  | Khalil Brick Field, Raura Kala, Milak               | 1000       | 2012-13  | 1173.940                              | 173.940        |
|            |     | TOTAL   | 15850      |          | 27566.140                             | 11716.14       |

(Source: Compiled from the information furnished by the UPSIC and DICs)

#### (Referred to in paragraph 2.4.9)

# Statement showing verification of distributed coal *vis-a-vis* coal distributed by UPSIC during 2009-10 to 2014-15

|            |             |  |   |   | (Quantity in MT)   |
|------------|-------------|--|---|---|--|
| SI.<br>No. | Name of DIC | Quantity of<br>coal<br>distributed<br>by UPSIC to<br>MSMEs | Quantity of<br>coal verified by<br>DICs | Quantity of coal<br>not verified by<br>DICs | <i>Percentage</i> of<br>quantity of coal<br>verified by DICs |
| 1          | 2           | 3  | 4                                       | 5   | 6  |
| 1          | Unnao       | 73250.600  | 2598.050                                | 70652.550                                   | 3.55   |
| 2          | Gonda       | 73872.250  | 56411.035                               | 17461.215                                   | 76.36  |
| 3          | Faizabad    | 119793.980   | 107431.815                              | 12362.165                                   | 89.68  |
| 4          | Varanasi    | 205021.400   | 73995.017                               | 131026.383                                  | 36.09  |
| 5          | Chandauli   | 127408.430   | 80428.870                               | 46979.560                                   | 63.13  |
| 6          | Ghazipur    | 142200.095   | 115075.045                              | 27125.050                                   | 80.92  |
| 7          | Moradabad   | 815831.985   | 716383.725                              | 99448.260                                   | 87.81  |
| 8          | Amroha      | 75294.030  | 48839.906                               | 26454.124                                   | 64.87  |
| 9          | Rampur      | 60209.860  | 41076.335                               | 19133.525                                   | 68.22  |
|            | Total       | 1692882.63   | 1242239.798                             | 450642.832                                  |  |

(Source: Compiled from the information furnished by the UPSIC and DICs)

# (Referred to in para 3.2)

#### Statement showing loss to the Meerut Development Authority

| (Amoun | t in | ₹) |
|--------|------|----|
|--------|------|----|

|           |   |                    |                 | Rates of residential land<br>( per sqm) |   | Reserve price for<br>auction of commercial<br>plots<br>(per sqm) |                                       |                    | Difference in<br>reserve price      | Loss due                            | Name of                           |
|-----------|---|--------------------|-----------------|---|---|--|---------------------------------------|--------------------|-------------------------------------|-------------------------------------|-----------------------------------|
| SI.<br>No | Name of scheme of<br>plots sold                     | Plot area<br>(sqm) | Auction<br>date | Actually fixed<br>by the<br>Authority   | To be<br>revised by<br>the<br>Authority<br>as per DM<br>circle rate | Actually<br>fixed by<br>the<br>Authority                         | To be<br>fixed by<br>the<br>Authority | Auctioned<br>price | to be fixed<br>and auction<br>price | to non-<br>revision of<br>land rate | the<br>allottee                   |
| 1         | 2   | 3                  | 4               | 5                                       | 6   | 7  | 8=6*2                                 | 9                  | 10=8-9                              | _11=3*10_                           | 12                                |
| 1         | Sports Goods Complex<br>(Major Dhyanchand<br>Nagar) | 617.78             | 8.8.2014        | 12,000                                  | 17,850  | 24,000   | 35,700                                | 24,200             | 11,500                              | 7,104,470                           | Shri<br>Kamal<br>Kumar            |
| 2         | Sraddhapuri-phase1<br>yojna                         | 702.50             | 9.12.201<br>4   | 13,500                                  | 18,000  | 27,000   | 36,000                                | 31,011             | 4,989                               | 3,504,773                           | Shri Lalit<br>Kumar<br>and others |
| 3         | Rakshapuram Yojna                                   | 200.00             | 30.12.20<br>14  | 11,000                                  | 14,000  | 22,000   | 28,000                                | 26,111             | 1,889                               | 377,800                             | Smt<br>Manjulata<br>Yadav         |
|           |   |                    |                 | Tota                                    | ıl  |  |                                       |                    |                                     | 1,09,87,043                         |                                   |

# Appendix-3.2 (Referred to in para 3.3) Statement showing undue benefit to the defaulter allottees

(Amount in ₹)

| SL. | Shop  | Name of allottee         | Actual area | Initial   | 10 per cent    | Revised        | Current | Difference in | Amount of |
|-----|-------|--------------------------|-------------|-----------|----------------|----------------|---------|---------------|-----------|
| No. | No.   |                          | allotted    | allotment | increase in    | allotment rate | cost    | current cost  | undue     |
|     |       |                          | ( in sqm)   | rate      | initial        | recovered      | (₹ per  | and cost      | benefit   |
|     |       |                          |             | (₹ per    | allotment rate | (₹per sqm)     | sqm)    | recovered     |           |
|     |       |                          |             | sqm       |                |                |         | (₹ per sqm)   |           |
| 1   | 2     | 3                        | 4           | 5         | 6=5*0.10       | 7=5+6          | 8       | 9=8-7         | 10=4*9    |
| 1   | GF-2  | Harikesh Yadav           | 17.494      | 19657     | 1966           | 21623          | 58960   | 37337         | 653173    |
| 2   | GF-3  | Jagdish Yadav            | 17.494      | 19657     | 1966           | 21623          | 58960   | 37337         | 653173    |
| 3   | GF-4  | M. H. KHAN               | 17.95       | 19657     | 1966           | 21623          | 58960   | 37337         | 670199    |
| 4   | GF-5  | Vipin Kumar Singh        | 17.95       | 19657     | 1966           | 21623          | 58960   | 37337         | 670199    |
| 5   | GF-8  | Smt. Sangeeta Chaurasiya | 17.95       | 19657     | 1966           | 21623          | 58960   | 37337         | 670199    |
| 6   | GF-12 | Smt Pooja Srivastav      | 18.112      | 19657     | 1966           | 21623          | 58960   | 37337         | 676248    |
| 7   | GF-13 | Amit Kumar Rai           | 17.829      | 19657     | 1966           | 21623          | 58960   | 37337         | 665681    |
| 8   | GF-14 | Sanjay Kumar             | 17.546      | 19657     | 1966           | 21623          | 58960   | 37337         | 655115    |
| 9   | GF-16 | Renuka Reo               | 16.187      | 19657     | 1966           | 21623          | 58960   | 37337         | 604374    |
| 10  | GF-17 | Runa Devi                | 16.187      | 19657     | 1966           | 21623          | 58960   | 37337         | 604374    |
| 11  | GF-18 | Kamala Ojha              | 17.263      | 19657     | 1966           | 21623          | 58960   | 37337         | 644549    |
| 12  | GF-19 | Manoj Yadav              | 17.546      | 19657     | 1966           | 21623          | 58960   | 37337         | 655115    |
| 13  | GF-20 | Anju Yadav               | 17.82       | 19657     | 1966           | 21623          | 58960   | 37337         | 665345    |
| 14  | GF-21 | Harish Chandra           | 18.112      | 19657     | 1966           | 21623          | 58960   | 37337         | 676248    |
| 15  | GF-23 | Nasiruddin Ansari        | 14.897      | 19657     | 1966           | 21623          | 58960   | 37337         | 556209    |
| 16  | GF-24 | Inspector Singh          | 14.897      | 19657     | 1966           | 21623          | 58960   | 37337         | 556209    |
| 17  | GF-27 | Sudha Singh / Jai Singh  | 17.94       | 19657     | 1966           | 21623          | 58960   | 37337         | 669826    |

| 1  | 2     | 3   | 4      | 5     | 6    | 7     | 8     | 9     | 10     |
|----|-------|---|--------|-------|------|-------|-------|-------|--------|
| 18 | GF-28 | Kriti Pandey                                      | 17.71  | 19657 | 1966 | 21623 | 58960 | 37337 | 661238 |
| 19 | GF-30 | Umalal  | 17.537 | 19657 | 1966 | 21623 | 58960 | 37337 | 654779 |
| 20 | GF-31 | Kashiph Mumtaz / Vijay                            | 17.53  | 19657 | 1966 | 21623 | 58960 | 37337 | 654518 |
| 21 | GF-32 | Ram Dayal Yadav                                   | 11.285 | 19657 | 1966 | 21623 | 58960 | 37337 | 421348 |
| 22 | GF-33 | Man Singh   | 11.84  | 19657 | 1966 | 21623 | 58960 | 37337 | 442070 |
| 23 | GF-34 | Satya Prakash Dharmveer<br>Singh & Shree Prakash  | 15.907 | 19657 | 1966 | 21623 | 58960 | 37337 | 593920 |
| 24 | GF-35 | Shree Prakash, Satya Prakash<br>& Dharmveer Singh | 16.16  | 19657 | 1966 | 21623 | 58960 | 37337 | 603366 |
| 25 | GF-37 | Pankaj Kumar Tiwari                               | 15.907 | 19657 | 1966 | 21623 | 58960 | 37337 | 593920 |
| 26 | GF-38 | Abdul Vahid Alam                                  | 19.21  | 19657 | 1966 | 21623 | 58960 | 37337 | 717244 |
| 27 | GF-39 | Pooran Mall                                       | 17.515 | 19657 | 1966 | 21623 | 58960 | 37337 | 653958 |
| 28 | GF-40 | Umesh Chand                                       | 17.515 | 19657 | 1966 | 21623 | 58960 | 37337 | 653958 |
| 29 | GF-41 | Om Prakash Mourya                                 | 17.515 | 19657 | 1966 | 21623 | 58960 | 37337 | 653958 |
| 30 | GF-42 | Rajendra Prasad Sahani                            | 18.362 | 19657 | 1966 | 21623 | 58960 | 37337 | 685582 |
| 31 | GF-43 | Svatantra Yadav                                   | 18.362 | 19657 | 1966 | 21623 | 58960 | 37337 | 685582 |
| 32 | GF-44 | Ram Manohar                                       | 17.515 | 19657 | 1966 | 21623 | 58960 | 37337 | 653958 |
| 33 | GF-45 | Dr.Anita Shukla                                   | 17.515 | 19657 | 1966 | 21623 | 58960 | 37337 | 653958 |
| 34 | GF-46 | Rajeev Ku. Srivastava                             | 17.515 | 19657 | 1966 | 21623 | 58960 | 37337 | 653958 |
| 35 | GF-47 | Smt. Sneh Lata Tiwari                             | 19.21  | 19657 | 1966 | 21623 | 58960 | 37337 | 717244 |
| 36 | GF-49 | Meena Tripathi                                    | 16.665 | 19657 | 1966 | 21623 | 58960 | 37337 | 622221 |
| 37 | GF-50 | Jai Bahadur Singh                                 | 21.1   | 19657 | 1966 | 21623 | 58960 | 37337 | 787811 |
| 38 | GF-51 | Shree Prakash Singh                               | 16.412 | 19657 | 1966 | 21623 | 58960 | 37337 | 612775 |
| 39 | GF-52 | Vidhya Devi                                       | 16.412 | 19657 | 1966 | 21623 | 58960 | 37337 | 612775 |
| 40 | GF-53 | Lalji Gupta                                       | 16.412 | 19657 | 1966 | 21623 | 58960 | 37337 | 612775 |
| 41 | GF-54 | Dharmaveer Singh                                  | 16.412 | 19657 | 1966 | 21623 | 58960 | 37337 | 612775 |

#### Appendices

| 1  | 2     | 3                          | 4      | 5     | 6    | 7     | 8     | 9     | 10       |
|----|-------|----------------------------|--------|-------|------|-------|-------|-------|----------|
| 42 | GF-55 | Satya Prakash Singh        | 17.95  | 19657 | 1966 | 21623 | 58960 | 37337 | 670199   |
| 43 | GF-56 | Ratnesh Kumar Sardar       | 16.65  | 19657 | 1966 | 21623 | 58960 | 37337 | 621661   |
| 44 | GF-57 | Om Prakash Mourya          | 17.17  | 19657 | 1966 | 21623 | 58960 | 37337 | 641076   |
| 45 | GF-58 | Markandey Nayak            | 12.58  | 19657 | 1966 | 21623 | 58960 | 37337 | 469699   |
| 46 | GF-59 | Laxmi Narain Yadav         | 11.655 | 19657 | 1966 | 21623 | 58960 | 37337 | 435163   |
| 47 | GF-60 | Sushila Singh              | 17.98  | 19657 | 1966 | 21623 | 58960 | 37337 | 671319   |
| 48 | GF-61 | Sandhya Jaiswal            | 17.98  | 19657 | 1966 | 21623 | 58960 | 37337 | 671319   |
| 49 | GF-62 | Hitalar Upendra Kumar Rana | 18.85  | 19657 | 1966 | 21623 | 58960 | 37337 | 703802   |
|    |       |                            |        |       |      |       |       | Total | 31046164 |

#### Appendix-3.3(a)

#### (Referred to in para 3.4)

#### Statement showing short recovery of lease rent

#### (Amount in ₹)

| SI<br>no | Name of lease<br>owner   | Date from<br>when<br>lease to<br>be<br>renewed | Area<br>in<br>Hectare | DM circle<br>rate effective<br>on the date<br>of renewal<br>(per hectare) | Premium<br>Value of the<br>land at the<br>time of<br>renewal | Revised<br>annual lease<br>rent to be<br>recovered<br>(Being 10 <i>per</i><br><i>cent</i> of<br>premium<br>value of land) | Lease<br>rent<br>actually<br>recovere<br>d on<br>yearly<br>basis | Short<br>recovery of<br>lease rent | Number<br>of years<br>for which<br>renewal<br>of lease is<br>pending<br>till May<br>2015 | Total Short<br>realisation<br>of lease<br>rent |  |  |
|----------|--|--|-----------------------|---|--|---|--|------------------------------------|--|--|--|--|
| 1        | 2  | 3  | 4                     | 5   | 6=4*5  | 7 = 6 * 0.10  | 8  | 9=7-8                              | 10   | 11 = 9 * 10                                    |  |  |
| 1        | M/s. Hindalco<br>Industries Ltd.                                 | 25.06.03                                       | 9.71                  | 7,11,662 <sup>‡</sup>   | 69,10,238  | 6,91,024  | 4,800  | 6,86,224                           | 12   | 82,34,688                                      |  |  |
| 2        | Renu Sagar Power<br>Company (M/s<br>Hindlaco Industries<br>Ltd.) | 21.06.09                                       | 61.2348               | 18,00,000 <sup>§</sup>  | 11,02,22,640   | 1,10,22,264   | 4,53,943   | 1,05,68,321                        | 6  | 6,34,09,926<br>7,16,44,614                     |  |  |
|          |  |  |                       |   |  |   |  |                                    |  |  |  |  |

<sup>\*</sup> Based on the DM circle rate of developing and rural area adjacent to urban area effective from 1.04.2002 to 28.07.2003. Rate per acre ₹ 2,88,000 and Rate per hectare ₹ 2,88,000\*2.47105=₹ 711662

<sup>&</sup>lt;sup>§</sup> As the land is used for industrial purpose, the DM circle rate of industrial area for Singrauli is applicable from 20.01.2009 to 8.11.2009 Rate of industrial land ₹18,00,000 per hectare.

#### Appendix-3.3 (b)

# (Referred to in para 3.4)

#### Statement of loss of interest on short recovery of lease rent

#### (Amount in ₹)

|                  |                                 | Industries Ltd. for<br>our Awas | Renu Sagar Powe<br>Hindlaco Inc | er Company (Ms.<br>lustries Ltd.) |                                | Interest @ 9 <i>per cent</i> per<br>annum on total short<br>recovery |  |
|------------------|---------------------------------|---------------------------------|---------------------------------|-----------------------------------|--------------------------------|--|--|
| Year             | Short recovery<br>of lease rent | Cumulative short<br>recovery    | Short recovery<br>of lease rent | Cumulative<br>short recovery      | Total short recovery           |  |  |
| 1                | 2                               | 3                               | 4                               | 5                                 | <i>6</i> = <i>3</i> + <i>5</i> | 7 = 6 * 9 per cent   |  |
| 1 <sup>st</sup>  | 686224                          | 686224                          | 0                               | 0                                 | 686224                         | 61760  |  |
| $2^{nd}$         | 686224                          | 1372448                         | 0                               | 0                                 | 1372448                        | 123520   |  |
| 3 <sup>rd</sup>  | 686224                          | 2058672                         | 0                               | 0                                 | 2058672                        | 185280   |  |
| 4 <sup>th</sup>  | 686224                          | 2744896                         | 0                               | 0                                 | 2744896                        | 247041   |  |
| 5 <sup>th</sup>  | 686224                          | 3431120                         | 0                               | 0                                 | 3431120                        | 308801   |  |
| 6 <sup>th</sup>  | 686224                          | 4117344                         | 0                               | 0                                 | 4117344                        | 370561   |  |
| $7^{\rm th}$     | 686224                          | 4803568                         | 10568321                        | 10568321                          | 15371889                       | 1383470  |  |
| 8 <sup>th</sup>  | 686224                          | 5489792                         | 10568321                        | 21136642                          | 26626434                       | 2396379  |  |
| 9 <sup>th</sup>  | 686224                          | 6176016                         | 10568321                        | 31704963                          | 37880979                       | 3409288  |  |
| $10^{\text{th}}$ | 686224                          | 6862240                         | 10568321                        | 42273284                          | 49135524                       | 4422197  |  |
| $11^{\text{th}}$ | 686224                          | 7548464                         | 10568321                        | 52841605                          | 60390069                       | 5435106  |  |
| 12 <sup>th</sup> | 686224                          | 8234688                         | 10568321 63409926               |                                   | 71644614                       | 6448015  |  |
|                  |                                 |                                 | Total                           |                                   |                                | 2,47,29,659  |  |

# © COMPTROLLER AND AUDITOR GENERAL OF INDIA

www.cag.gov.in

www.agup.nic.in