APPROPRIATION ACCOUNTS

2016-17

GOVERNMENT OF WEST BENGAL

TABLE OF CONTENTS

Introductor	ry	 		Page(s
Summary of	Appropriation Accounts	 		v-xxiii
Certificate of	of the Comptroller and Auditor General of India	 		xxv-xxvii
Appi Num	ropriation Accounts – ber and name of Grant / Appropriation			
1.	Legislative Assembly Secretariat	 		1-4
2.	Governor's Secretariat	 		5-6
3.	Council of Ministers	 		7-9
4.	Agricultural Marketing	 		10-13
5.	Agriculture	 		14-27
6.	Animal Resources Development	 		28-37
7.	Backward Classes Welfare	 		38-47
8.	Co-operation	 		48-54
9.	Commerce and Industries	 		55-65
10.	Consumer Affairs	 		66-68
11.	Micro & Small Scale Enterprises and Textiles	 		69-80
12.	Planning	 		81-83
13.	Higher Education	 		84-97
14.	Mass Education Extension and Library Services	 	••	98-100
15.	School Education	 		101-117
16.	Environment	 	••	118-119
17.	Excise	 		120-122
18.	Finance	 		123-156
19.	Fire & Emergency Services	 	••	157-159
20.	Fisheries	 		160-168
21.	Food and Supplies	 		169-178
22.	Food Processing Industries and Horticulture	 		179-184
23.	Forest	 		185-193
24.	Health and Family Welfare	 		194-213
25.	Public Works	 		214-232
26.	Hill Affairs	 		233-235
27.	Home	 		236-254
28.	Housing	 		255-262
29.	Industrial Reconstruction	 		263
30	Information and Cultural Affairs			264-270

Num	ber and name of Grant / Appropriation				Page(s)
31.	Information Technology and Electronics				271-274
32.	Irrigation and Waterways				275-297
33.	Correctional Administration	••			298-302
34.	Judicial				303-311
35.	Labour	••			312-316
36.	Land and Land Reforms	••			317-325
37.	Law	••			326
38.	Minority Affairs and Madrasah Education			••	327-335
39.	Municipal Affairs				336-356
40.	Panchayat and Rural Development				357-375
41.	Parliamentary Affairs	••			376-377
42.	Personnel and Administrative Reforms	••			378-381
43.	Power and Non-conventional Energy Sources	••			382-391
44.	Public Enterprises				392
45.	Public Health Engineering				393-402
46.	Refugee Relief and Rehabilitation				403-406
47.	Disaster Management				407-417
48.	Science and Technology				418-419
49.	Sports and Youth Services	••			420-426
50.	Sunderban Affairs		••		427-431
51.	Technical Education and Training	••			432-442
52.	Tourism	••			443-447
53.	Transport			••	448-457
54.	Urban Development			••	458-469
55.	Water Resources Investigation & Development				470-482
56.	Women Development and Social Welfare	••			483-489
57.	Bio-Technology	••			490-492
58.	Paschimanchal Unnayan Affairs				493-495
59.	Self-Help Groups & Self-Employment	••			496-499
60.	Civil Defence				500-502
61.	Chief Minister's Office				503
62.	North Bengal Development	••		••	504-508
	•	••	••		
63.	Statistics and Programme Implementation				509-511
64.	Child Development	••			512-519
65.	Tribal Development				520-526
66.	Sericulture	••		••	527-530
67.	Public Enterprises and Industrial Reconstruction				531-534
	Appendix				535-544

INTRODUCTORY

This compilation containing the Appropriation Accounts of the Government of West Bengal for the year 2016-2017 presents the Accounts of sums expended in the year ended the 31 March 2017 compared with the sums specified in the Schedules appended to the Appropriation Act passed under Articles 204 and 205 of the Constitution of India.

In these Accounts -

- 'O' stands for original grant or appropriation.
- 'S' stands for supplementary grant or appropriation.
- 'R' stands for re-appropriations, withdrawals or surrenders sanctioned by a competent authority.

Charged appropriations and expenditure are shown in italics.

The following norms which have been approved by the Public Accounts Committee of West Bengal Legislature have been adopted for comments on the Appropriation Accounts.

SAVING

- (i) Comments are to be made for overall saving *exceeding 5* per cent of the total provisions (i.e. up to 5 per cent of the total provisions no comments).
- (ii) Comments are to be made *in individual sub-heads* for saving *exceeding ₹20 lakhs* in case of Grants *less than ₹20 crores*.
- (iii) Comments are to be made *in individual sub-heads* for saving *exceeding ₹ 40 lakhs* in case of Grants *between ₹ 20 crores and ₹ 50 crores*.
- (iv) Comments are to be made *in individual sub-heads* for saving *exceeding ₹80 lakhs* in case of Grants *exceeding ₹50 crores*.

Charged Appropriation:

Comments are to be made *in all sub-heads* where the variation is *more than ₹10 lakhs*.

EXCESS

- (i) General comments would be made for regularisation of excess over the provisions *in all cases where there is overall excess (any amount)*.
- (ii) Comments are to be made *in individual sub-heads* for excess *exceeding ₹ 20 lakhs* in case of Grants *less than ₹ 20 crores*.
- (iii) Comments are to be made *in individual sub-heads* for excess *exceeding ₹ 40 lakhs* in case of Grants *between ₹ 20 crores and ₹ 50 crores*.
- (iv) Comments are to be made *in individual sub-heads* for excess *exceeding ₹ 80 lakhs* in case of grants *exceeding ₹ 50 crores*.

Charged Appropriation:

Comments are to be made *in all sub-heads* where the variation is *more than ₹10 lakhs*.

1	(1)	appropriation			
1	(1)			Saving	Excess
1		(2)	(3)	(4)	(Actual Excess in ₹)
1			(₹ in thousand)		
	LEGISLATIVE ASS	EMBLY SECRETARI	AT		
	Revenue -				
	Voted	64,96,24	41,52,53	23,43,71	
	Charged	55,81	19,24	36,57	• •
	Capital -				
	Voted	14,90,00	19,24	14,70,76	• •
	Charged				
2	GOVERNOR'S SEC	RETARIAT			
	Revenue -				
	Voted				
	Charged	12,48,71	8,55,03	3,93,68	
	Capital -				
	Voted		• •		
	Charged				
3	COUNCIL OF MINI	STERS			
	Revenue -				
	Voted	32,66,71	28,08,59	4,58,12	
	Charged				
	Capital -				
	Voted				
	Charged				
4	AGRICULTURAL M Revenue -	IARKETING			
	Voted	1,01,47,58	57,07,29	44,40,29	
	Charged	• •	••		
	Capital -	2.04.25.00	40.02.12	1 74 41 00	
	Voted <i>Charged</i>	2,04,35,00	49,93,12	1,54,41,88	
5	AGRICULTURE				
5	Revenue -				
	Voted	16,98,79,90	14,14,96,76	2,83,83,14	
	Capital Charged				
	Capital - Voted	9 02 00 00	2 50 42 12	5 51 56 00	
	Voted Charged	8,02,00,00	2,50,43,12	5,51,56,88	• •

Number and name of grant or appropriation		or appropriation or		Expenditure compared with total grant or appropriation	
	(4)	appropriation		Saving	Excess (Actual Excess in ₹
	(1)	(2)	(3)	(4)	(5)
			(₹ in thousand)		
6	ANIMAL RESOURCE	CES DEVELOPMENT			
	Revenue -				
	Voted	8,20,60,50	5,62,55,23	2,58,05,27	• •
	Charged	5,00	85	4,15	
	Capital -				
	Voted	2,04,17,90	1,04,02,51	1,00,15,39	
	Charged	6,50	4,79	1,71	
7	BACKWARD CLAS	SES WELFARE			
	Revenue -				
	Voted	10,27,25,12	10,59,30,59	• •	32,05,47 (32,05,47,278)
	Charged	5,00		5,00	
	Capital -				
	Voted	35,70,00	10,83,54	24,86,46	
	Charged				
8	CO-OPERATION				
	Revenue -				
	Voted	3,88,78,25	2,63,21,73	1,25,56,52	
	Charged	2,50,00	52,74	1,97,26	
	Capital -				
	Voted	2,33,47,37	2,26,89,89	6,57,48	
	Charged	5,50,00	1,84,52	3,65,48	
9	COMMERCE AND				
	Revenue -				
	Voted	8,20,39,59	6,67,68,53	1,52,71,06	
	Charged				
	Capital -				
	Voted	1,35,68,01	68,82,02	66,85,99	
	Charged	2,00,00		2,00,00	

Number and name of grant or appropriation		Total grant or	Expenditure		re compared with or appropriation
	(1)	appropriation	(2)	Saving	Excess (Actual Excess in ₹
	(1)	(2)	(3)	(4)	(5)
10	CONSUMER AFFA	IDC	(₹ in thousand)		
10		IKS			
	Revenue - Voted	1,02,99,00	80,21,93	22,77,07	
	V oted Charged			22,77,07	
	Capital -	• •		••	
	Voted				
	Charged				
11		SCALE ENTERPRIS			
	Revenue -				
	Voted	6,94,12,21	4,47,10,85	2,47,01,36	
	Charged	4,16,00	4,15,41	59	
	Capital -				
	Voted	2,86,75,46	1,54,21,97	1,32,53,49	
	Charged	4,29,40	4,29,39	1	
12	PLANNING				
	Revenue -				
	Voted	2,44,85,23	2,07,46,94	37,38,29	
	Charged				
	Capital -				
	Voted	1,19,56,50	1,16,25,71	3,30,79	
	Charged				
13	HIGHER EDUCAT	ION			
	Revenue -				
	Voted	31,30,31,52	29,05,63,21	2,24,68,31	
	Charged	••			
	Capital -				
	Voted	69,52,00	57,84,87	11,67,13	• •
	Charged				

Number and name of grant or appropriation		Total grant or	Expenditure		re compared with or appropriation
		appropriation		Saving	Excess (Actual Excess in ₹
	(1)	(2)	(3)	(4)	(Actual Excess in C
			(₹ in thousand)		
14	MASS EDUCATION SERVICES	N EXTENSION AND	LIBRARY		
	Revenue -				
	Voted	2,72,18,99	2,69,45,89	2,73,10	
	Charged	• •			
	Capital -				
	Voted	9,04,24	8,76,63	27,61	
	Charged				
15	SCHOOL EDUCAT	ION			
	Revenue -				
	Voted	2,19,86,15,34	1,85,72,98,73	34,13,16,61	
	Charged	• •			
	Capital -				
	Voted	5,91,00,00	43,34,83	5,47,65,17	
	Charged				
16	ENVIRONMENT				
	Revenue -				
	Voted	62,23,79	40,87,94	21,35,85	
	Charged				
	Capital -				
	Voted	• •	• •		
	Charged				
17	EXCISE				
	Revenue -				
	Voted	1,42,68,17	1,11,89,89	30,78,28	
	Charged				
	Capital -				
	Voted	11,65,00	3,84,43	7,80,57	
	Charged				

Number and name of grant or appropriation		Total grant or	Expenditure		re compared with or appropriation
		appropriation		Saving	Excess (Actual Excess in ₹
	(1)	(2)	(3)	(4)	(5)
			(₹ in thousand)		
18	FINANCE				
	Revenue -				
	Voted	1,56,96,04,68	1,56,89,02,23	7,02,45	• •
	Charged	2,80,42,62,30	2,59,35,39,56	21,07,22,74	
	Capital -				
	Voted	1,00,89,38	90,50,19	10,39,19	
	Charged	4,15,31,93,32	1,22,20,48,53	2,93,11,44,79	
19	FIRE & EMERGEN	CY SERVICES			
	Revenue -				
	Voted	2,36,01,43	1,97,12,71	38,88,72	
	Charged	2,00		2,00	
	Capital -				
	Voted	97,00,00	49,62,70	47,37,30	
	Charged	40,00		40,00	
20	FISHERIES				
	Revenue -				
	Voted	3,30,03,68	2,20,82,80	1,09,20,88	
	Charged	9,00,00	2,36,30	6,63,70	
	Capital -				
	Voted	1,06,85,37	53,14,40	53,70,97	
	Charged	15,00,00	10,83,64	4,16,36	
21	FOOD AND SUPPL	IES			
	Revenue -				
	Voted	86,51,26,20	80,75,30,12	5,75,96,08	
	Charged				
	Capital -				
	Voted	1,89,91,64	81,22,08	1,08,69,56	
	Charged	17,00,00	46,70	16,53,30	

Number and name of grant or appropriation		Total grant or	Expenditure		e compared with or appropriation
		appropriation		Saving	Excess (Actual Excess in ₹
	(1)	(2)	(3)	(4)	(5)
			(₹ in thousand)		
22	FOOD PROCESSIN HORTICULTURE	G INDUSTRIES AND			
	Revenue -				
	Voted	1,47,82,97	80,29,01	67,53,96	
	Charged	20,00		20,00	
	Capital -				
	Voted	18,00,00	2,58,68	15,41,32	
	Charged	30,00		30,00	
23	FOREST				
	Revenue -				
	Voted	6,60,80,09	5,48,89,33	1,11,90,76	
	Charged	36,95	31,97	4,98	
	Capital -				
	Voted	48,81,78	23,67,35	25,14,43	
	Charged				
24	HEALTH AND FAM	IILY WELFARE			
	Revenue -				
	Voted	67,20,10,74	68,87,67,48		1,67,56,74 (1,67,56,73,721
	Charged	2,59	2,59		
	Capital -				
	Voted	14,83,35,75	12,39,58,44	2,43,77,31	
	Charged				
25	PUBLIC WORKS				
	Revenue -				
	Voted	14,74,34,65	13,98,56,74	75,77,91	
	Charged	10,62,25	9,00,00	1,62,25	
	Capital -				
	Voted	37,70,68,08	30,42,25,38	7,28,42,70	
	Charged	18,62	17,53	1,09	

Number and name of grant or appropriation		Total grant or	Expenditure		re compared with or appropriation
appropriation			Saving	Excess (Actual Excess in ₹	
	(1)	(2)	(3) (₹ in thousand)	(4)	(5)
26	HILL AFFAIRS				
	Revenue - Voted	7,24,78,93	6,60,44,25	64,34,68	
	Charged				
	Capital -	• •	• •	• •	• •
	Voted	• •			
27	Charged HOME	• •	• •		• •
27	Revenue -				
	Voted	57,87,91,65	56,16,10,68	1,71,80,97	
	Capital -	5,65,21	3,44,34	2,20,87	
	Voted	6,06,42,42	4,15,28,31	1,91,14,11	
	Charged	3,77,57	2,87,98	89,59	
28	HOUSING				
	Revenue -				
	Voted	1,25,36,87 <i>60,00</i>	94,75,75 <i>27,13</i>	30,61,12 32,87	• •
	<i>Charged</i> Voted	8,68,71,93	7,11,45,06	1,57,26,87	• •
	Charged	3,00,00	7,11,45,00	2,23,52	• •
29	INDUSTRIAL RECO	ONSTRUCTION			
	Revenue -				
	Voted				
	Charged Capital -	• •	• •	• •	• •
	Voted				
	Charged				
	3				
30	INFORMATION AN Revenue -	ND CULTURAL AFFA	IRS		
	Voted	3,85,18,42	3,00,78,00	84,40,42	
	Charged	•••	•••	• • •	
	Capital -	70.20.75	10.06.15	72.14.60	
	Voted <i>Charged</i>	70,20,75	18,06,15	52,14,60	
31	_	CHNOLOGY AND EL	ECTRONICS	• • • • • • • • • • • • • • • • • • • •	• •
	Revenue -				
	Voted	1,75,31,06	1,49,86,12	25,44,94	
	Charged			25,11,51	
	C '4 1				
	Capital -				
	Voted	14,10,00	12,10,00	2,00,00	

Number and name of grant or appropriation Total grant or appropriation		or appropriation or Expenditure		Expenditure compared with total grant or appropriation					
		appropriation		Saving	Excess (Actual Excess in ₹)				
	(1)	(2)	(3)	(4)	(5)				
			(₹ in thousand)						
32	IRRIGATION AND	WATERWAYS							
	Revenue -								
	Voted	6,65,09,19	5,95,90,82	69,18,37					
	Charged	95,31,30	94,93,10	38,20	• •				
	Capital -								
	Voted	24,21,26,00	10,29,65,06	13,91,60,94					
	Charged	1,35,58	89,98	45,60					
33	CORRECTIONAL ADMINISTRATION								
	Revenue -								
	Voted	2,28,88,44	2,14,76,69	14,11,75					
	Charged								
	Capital -								
	Voted	19,56,99	18,10,51	1,46,48					
	Charged								
34	JUDICIAL								
	Revenue -								
	Voted	4,64,79,97	4,42,10,19	22,69,78					
	Charged	1,17,36,48	1,07,43,38	9,93,10					
	Capital -								
	Voted	1,00,59,85	71,20,54	29,39,31					
	Charged								
35	LABOUR								
	Revenue -								
	Voted	8,14,77,35	7,38,81,32	75,96,03					
	Charged		••						
	Capital -								
	Voted	19,00,00	14,84,82	4,15,18					
	Charged	• •							

Number and name of grant or appropriation		Total grant or	Expenditure		re compared with or appropriation
		appropriation		Saving	Excess (Actual Excess in ₹
	(1)	(2)	(3)	(4)	(5)
			(₹ in thousand)		
36	LAND AND LAND I	REFORMS			
	Revenue -				
	Voted	9,60,58,37	8,22,82,58	1,37,75,79	• •
	Charged	2,00,00	1,09	1,98,91	
	Capital -				
	Voted	49,25,67	34,94,19	14,31,48	
	Charged				
37	LAW				
	Revenue -				
	Voted	8,15,18	5,20,60	2,94,58	
	Charged				
	Capital -				
	Voted				
	Charged				
38	•	RS AND MADRASAH	EDUCATION		
	Revenue -				
	Voted	14,86,20,67	13,14,32,26	1,71,88,41	
	Charged				
	Capital -				
	Voted	16,31,50,00	2,65,63,55	13,65,86,45	
	Charged				
39	MUNICIPAL AFFA	IRS			
	Revenue -				
	Voted	58,14,18,32	56,52,81,95	1,61,36,37	
	Charged	14,00,00	13,86,25	13,75	
	Capital -				
	Voted	7,38,76,42	5,30,09,94	2,08,66,48	
	Charged	••	••		

Number and name of grant or appropriation		Total grant or	Expenditure	Expenditure compared with total grant or appropriation		
		appropriation		Saving	Excess _	
			(2)	(3)	(4)	Actual Excess in ₹ (5)
				(₹ in thousand)		
40	PANCH	AYAT AND	RURAL DEVELOPM	IENT		
	Revenue	Voted	1,78,22,76,75	1,50,16,03,34	28,06,73,41	
	Capital -	Charged	17,30,00	4,01,88	13,28,12	
		Voted	13,10,50	13,43,79		33,29 (33,28,615
		Charged	2,00,00	12,02	1,87,98	
41	PARLIA	MENTARY A	AFFAIRS			
	Revenue	-				
		Voted	12,87,78	10,38,38	2,49,40	
	C	Charged				
	Capital -	Voted				
		Charged				
42	PERSON	NEL AND A	DMINISTRATIVE R	EFORMS		
	Revenue	-				
		Voted	70,31,35	55,86,97	14,44,38	
	Capital -	Charged	1,00	15,54		14,54 (14,53,626)
		Voted <i>Charged</i>	76,00,00 <i>1,14</i>	70,44,64 38	5,55,36 76	
43	POWER	AND NON-C	CONVENTIONAL EN	NERGY SOURCES		
	Revenue	- Voted	27,17,30,62	46,27,22,81		19,09,92,19
		Charged	35,00,00	17,61,48	17,38,52	(19,09,92,18,776
	Capital -	Voted	16,75,59,30	11,01,28,06	5,74,31,24	
		Charged	77,00,00	62,10,38	14,89,62	
44	PUBLIC	ENTERPRIS	SES			
	Revenue	-				
		Voted Charged		••		
	Capital -					
		Voted <i>Charged</i>				

Number and name of grant or appropriation		Total grant or	Expenditure		re compared with or appropriation
		appropriation		Saving	Excess (Actual Excess in ₹
	(1)	(2)	(3)	(4)	(Actual Excess III V)
			(₹ in thousand)		
45	PUBLIC HEALTH F	ENGINEERING			
	Revenue -				
	Voted	19,34,25,55	18,59,03,12	75,22,43	
	Charged	72,24	51,15	21,09	
	Capital -				
	Voted	3,05,05,00	87,43,73	2,17,61,27	
	Charged	1,25,00	41,14	83,86	
46	REFUGEE RELIEF	AND REHABILITAT	ION		
	Revenue -				
	Voted	44,55,57	29,90,23	14,65,34	
	Charged	94		94	
	Capital -				
	Voted	72,00,00	30,20,92	41,79,08	
	Charged	5,85,00	4,38,13	1,46,87	
47	DISASTER MANAG	GEMENT			
	Revenue -				
	Voted	14,95,86,60	18,52,83,68		3,56,97,08
					(3,56,97,07,553
	Charged	6,21,91		6,21,91	
	Capital -				
	Voted	1,99,49,97	1,82,66,58	16,83,39	
	Charged				
48	SCIENCE AND TEC	CHNOLOGY			
	Revenue -				
	Voted	26,51,99	25,23,19	1,28,80	
	Charged				
	Capital -				
	Voted	• •	• •	• •	• •
	Charged				

Number and name of grant or appropriation		or appropriation or		Expenditure compared with total grant or appropriation	
		appropriation		Saving	Excess (Actual Excess in ₹)
	(1)	(2)	(3)	(4)	(Actual Excess III V)
			(₹ in thousand)		
49	SPORTS AND YOU'	TH SERVICES			
	Revenue -				
	Voted	3,78,18,54	3,61,02,02	17,16,52	
	Charged				
	Capital -				
	Voted	90,00,00	99,47,97		9,47,97 (9,47,97,192)
	Charged				
50	SUNDERBAN AFFA	AIRS			
	Revenue -				
	Voted	3,36,46,74	1,67,15,78	1,69,30,96	
	Charged	• •			
	Capital -				
	Voted	2,15,21,84	1,33,75,16	81,46,68	
	Charged				
51	_	CATION AND TRAINI	NG		
	Revenue -				
	Voted	5,76,23,09	5,23,29,49	52,93,60	
	Charged		• •		
	Capital -				
	Voted	4,87,53,80	1,78,74,38	3,08,79,42	
	Charged				
52	TOURISM				
	Revenue -				
	Voted	1,19,91,28	83,94,37	35,96,91	
	Charged		• •		
	Capital -				
	Voted	2,50,75,00	50,80,08	1,99,94,92	
	Charged				

Number and name of grant or appropriation		or appropriation or			Expenditure compared with total grant or appropriation	
		appropriation		Saving	Excess (Actual Excess in ₹)	
	(1)	(2)	(3)	(4)	(5)	
5 2	TDANGDODT		(₹ in thousand)			
53	TRANSPORT					
	Revenue -	10,94,17,86	10,59,51,77	34,66,09		
	Voted <i>Charged</i>					
	Capital -		• •	• •		
	Voted	4,15,01,59	4,25,53,73		10,52,14 (10,52,14,446	
	Charged					
54	URBAN DEVELOP	MENT				
	Revenue -					
	Voted	8,90,85,04	7,35,68,45	1,55,16,59		
	Charged		• •			
	Capital -					
	Voted	25,87,44,04	10,21,35,67	15,66,08,37	• •	
	Charged	• •				
55	WATER RESOURCE DEVELOPMENT	CES INVESTIGATION	&			
	Revenue -					
	Voted	5,15,81,33	4,05,17,55	1,10,63,78	• •	
	Charged					
	Capital -					
	Voted	7,66,20,16	5,57,81,92	2,08,38,24	• •	
	Charged	13,92	13,92	• •		
56		PMEMT AND SOCIA	L WELFARE			
	Revenue -	11 00 10 12	12.55.06.45		75.70.22	
	Voted	11,80,18,12	12,55,96,45	• •	75,78,33 (75,78,33,054	
	Charged	• •	• •		• •	
	Capital -	20.00.00	5.54.11	24.25.00		
	Voted	30,00,00	5,74,11	24,25,89	• •	
	Charged	• •	• •			

Number and name of grant or appropriation		or appropriation or		Total grant or	Expenditure	Expenditure compared with total grant or appropriation	
(1)		appropriation			(2)	Saving	Excess (Actual Excess in ₹)
	(1)	(2)	(3)	(4)	(5)		
			(₹ in thousand)				
57	BIO-TECHNOLOGY	Y					
	Revenue -						
	Voted	18,72,22	11,21,96	7,50,26			
	Charged	• •	• •				
	Capital -						
	Voted	4,45,00	• •	4,45,00	• •		
	Charged	• •	• •				
58	PASCHIMANCHAL	UNNAYAN AFFAIR	S				
	Revenue -						
	Voted	3,15,00,59	2,74,41,97	40,58,62			
	Charged						
	Capital -						
	Voted	90,00,00	23,79,11	66,20,89			
	Charged						
59	_	PS & SELF-EMPLOY	MENT				
	Revenue -						
	Voted	5,64,77,00	3,94,63,58	1,70,13,42			
	Charged						
	Capital -						
	Voted	35,00,00	55,59,90		20,59,90		
					(20,59,89,652		
	Charged						
60	CIVIL DEFENCE						
	Revenue -						
	Voted	3,43,17,07	2,99,78,54	43,38,53			
	Charged		-,-,,,,,,,				
	Capital -						
	Voted	21,00,00	8,52,87	12,47,13			
	Charged	• •	• •	• •	• •		

Number and name of grant or appropriation or appropriation Total grant or appropriation		or	Expenditure		re compared with or appropriation
		appropriation		Saving	Excess (Actual Excess in ₹
	(1)	(2)	(3)	(4)	(Actual Excess in <
			(₹ in thousand)		. ,
61	CHIEF MINISTER'S	S OFFICE			
	Revenue -				
	Voted	3,36,59	3,13,65	22,94	
	Charged		••	• •	• •
	Capital -				
	Voted	• •	• •		• •
	Charged				
62	NORTH BENGAL D	EVELOPMENT			
	Revenue -				
	Voted	38,31,61	10,95,80	27,35,81	
	Charged				
	Capital -				
	Voted	5,66,47,00	4,12,06,50	1,54,40,50	
	Charged				
63	STATISTICS AND	PROGRAMME IMPL	EMENTATION		
	Revenue -				
	Voted	1,01,09,82	42,66,93	58,42,89	
	Charged		• •		
	Capital -				
	Voted	7,46,00	4,88,47	2,57,53	
	Charged				
64	CHILD DEVELOPM	MENT			
	Revenue -				
	Voted	32,04,49,94	26,11,96,98	5,92,52,96	
	Capital - Charged				
	Voted	2,17,41,85	1,01,56,70	1,15,85,15	
	Charged	• •	• •		
65	TRIBAL DEVELOP	MENT			
	Revenue -				
	Voted	6,76,43,16	5,67,48,52	1,08,94,64	
	Charged Canital	• •			
	Capital -	(2.24.20	21.00.52	40.35.60	
	Voted <i>Charged</i>	62,24,20	21,98,52	40,25,68	

Number and name of grant or appropriation		Total grant or	etal - Expenditure		re compared with or appropriation
	(1)	appropriation	(2)	Saving	Excess (Actual Excess in ₹)
	(1)	(2)	(3)	(4)	(5)
			(₹ in thousand)		
66	SERICULTURE				
	Revenue -				
	Voted	1,66,03,07	86,23,58	79,79,49	• •
	Charged		• •		• •
	Capital -				
	Voted	1,00,00	• •	1,00,00	• •
67	Charged PUBLIC ENTERPRISE RECONSTRUCTION	ES AND INDUSTR	IAL		••
	Revenue -				
	Voted	18,06,89	15,46,50	2,60,39	• •
	Charged				
	Capital -				
	Voted	49,17,50	34,61,73	14,55,77	
	Charged		• •		
•	Total -				
	Voted - Revenue:	11,78,13,93,17	10,88,22,73,87	1,15,33,49,10	25,42,29,80 (25,42,29,80,382
	Capital :	2,33,10,36,26	1,34,21,13,77	99,30,15,79	40,93,30
	Total : Voted	14,11,24,29,43	12,22,43,87,64	2,14,63,64,89	25,83,23,10 (25,83,23,10,287
	Charged -				
	Revenue:	2,83,76,85,69	2,62,02,79,03	21,74,21,20	14,54
					(14,53,626)
	Capital :	4,16,71,06,05	1,23,09,85,51	2,93,61,20,54	
	Total : Charged	7,00,47,91,74	3,85,12,64,54	3,15,35,41,74	14,54
	ioui. Chuigeu				(14,53,626
	Grand Total :	21,11,72,21,17	16,07,56,52,18	5,29,99,06,63	25,83,37,64 (25,83,37,63,913

2016-2017

The excesses over the following voted grants require regularisation:-

Revenue Portion

Revenue Portion

Number and Name of the grant

- 7 BACKWARD CLASSES WELFARE 24 HEALTH AND FAMILY WELFARE
- 43 POWER AND NON-CONVENTIONAL ENERGY SOURCES
- 47 DISASTER MANAGEMENT
- 56 WOMEN DEVELOPMEMT AND SOCIAL WELFARE

Capital Portion

Number and Name of the grant

- 40 PANCHAYAT AND RURAL DEVELOPMENT
- 49 SPORTS AND YOUTH SERVICES
- 53 TRANSPORT
- 59 SELF-HELP GROUPS & SELF-EMPLOYMENT

The excesses over the following charged appropriations require regularisation:-

Revenue Portion

Number and Name of the grant

42 PERSONNEL AND ADMINISTRATIVE REFORMS

2016-2017

The expenditure shown in the summary of Appropriation Accounts does not include ₹ 20,00 thousand spent out of advances form the Contingency Fund which was not recouped to the Fund till the close of the year. Details of expenditure incurred are furnished below:-

Sl. No.	Major Head App	Grant / propriation No.	Amount of advance sanctioned	Date of Sanction (₹ in thousand)	Expenditure from the advance	Date of recoupment of advance in the subsequent year
1	4701 Capital Outlay o Medium Irrigation	n 32	20,00	02.03.2017	20,00	Not yet recouped
	_	Total - 4701	20,00		20,00	_
-		Grand Total:	20,00		20,00 *	

^{*} Amounts of advances drawn from the Contingency Fund during the year 2016-2017 but remained un-recouped till the close of the year.

2016-2017

As the grants and appropriations are for the gross amounts required for expenditure, the expenditure figures shown against them do not include recoveries which are adjusted in the accounts in reduction of expenditure. The net expenditure figures are shown in the Finance Accounts.

The reconciliation between total expenditure according to Appropriation Accounts for the year 2016-2017 and that shown in the Finance Accounts for the year is shown below:-

	Rev	renue	Capital	
			 isand)	
Total expenditure according to the Appropriation Accounts	Voted 10,88,22,73,87	Charged 2,62,02,79,03	Voted 1,34,21,13,77	Charged 1,23,09,85,51
Deduct - Total of Recoveries shown in Appendix	11,05,99,13	1,97,63	8,93,33,77	
Net total expenditure as shown in Statement No. 11 of the Finance Accounts	10,77,16,74,74	2,62,00,81,40	1,25,27,80,00	1,23,09,85,51

The details of the recoveries referred to above are given in Appendix.

Certificate of the Comptroller and Auditor General of India

This compilation containing the Appropriation Accounts of the Government of West Bengal for the year ending 31 March 2017 presents the accounts of the sums expended in the year compared with the sums specified in the schedules appended to the Appropriation Acts passed under Articles 204 and 205 of the Constitution of India. The Finance Accounts of the Government for the year showing the financial position along with the accounts of the receipts and disbursements of the Government for the year are presented in a separate compilation.

The Appropriation Accounts have been prepared under my supervision in accordance with the requirements of the Comptroller and Auditor General's (Duties, Powers and Conditions of Service) Act, 1971 and have been compiled from the vouchers, challans and initial and subsidiary accounts rendered by the treasuries, offices, and departments responsible for the keeping of such accounts functioning under the control of the Government of West Bengal and the statements received from the Reserve Bank of India.

The treasuries, offices, and/or departments functioning under the control of the Government of West Bengal are primarily responsible for preparation and correctness of the initial and subsidiary accounts as well as ensuring the regularity of transactions in accordance with the applicable laws, standards, rules and regulations relating to such accounts and transactions. I am responsible for preparation and submission of Annual Accounts to the State Legislature. My responsibility for the preparation of accounts is discharged through the office of the **Accountant General (A&E)**, **West Bengal**. The audit of these accounts is independently conducted through the office of the **Accountant General & Social Sector Audit)**, **West Bengal** in accordance with the requirements of Articles 149 and 151 of the Constitution of India and the Comptroller and Auditor General's (Duties, Powers and Conditions of Service) Act, 1971, for expressing an opinion on these Accounts based on the results of such audit. These offices are independent organizations with distinct cadres, separate reporting lines and management structure.

The audit was conducted in accordance with the Auditing Standards generally accepted in India. These Standards require that we plan and perform the audit to obtain reasonable assurance that the accounts are free from material misstatement. An audit includes examination, on a test basis, of evidence relevant to the amounts and disclosures in the financial statements.

On the basis of the information and explanations that my officers required and have obtained, and according to the best of my information as a result of test audit of the accounts and on consideration of explanations given, I certify that, to the

best of my knowledge and belief, the Appropriation Accounts read with observations in this compilation give a true and fair view of the accounts of the sums expended in the year ended 31 March 2017 compared with the sums specified in the schedules appended to the Appropriation Act passed by the State Legislature under Articles 204 and 205 of the Constitution of India.

Points of interest arising from study of these accounts as well as test audit conducted during the year or earlier years are contained in my Reports on the Government of West Bengal being presented separately for the year ended 31 March 2017.

for nue

(RAJIV MEHRISHI)
Comptroller and Auditor General of India

Date: 05 January 2018 Place: New Delhi

		Total grant or appropriation	Actual expenditure (₹ in thousand)	Excess (+) Saving (-)
REVENUE -			,	
Major Head				
2011 Parliament/ State/	Union Terri	tory Legislatures		
2059 Public Works				
Voted - Original	64.96.24			
Supplementary	64,96,24	64,96,24	41,52,53	(-) 23,43,71
Amount surrendered during the year (31 March 2017)	")			17,00,61
Charged - Original	55,27 54	55,81	19,24	(-) 36,57
Supplementary Amount surrendered during the year (31 March 2017)	54			41,64
CAPITAL -				
Major Head				
4059 Capital Outlay on	Public Work	XS.		
Voted - Original	14,90,00]			
Supplementary	14,90,00	14,90,00	19,24	(-) 14,70,76
Amount surrendered during the year (31 March 2017)	,			3,80,75

Notes and Comments -

Revenue (Voted)

- (i) The grant closed with a saving of ₹ 23,43.71 lakh (36.08 per cent of the budget provision) during the year.
- (ii) Out of total saving of $\stackrel{?}{\stackrel{?}{$\sim}}$ 23,43.71 lakh in the grant the department surrendered an amount of $\stackrel{?}{\stackrel{?}{$\sim}}$ 17,00.61 lakh during the year.
- (iii) Similar saving was noticed in the grant during the last five years as under :

	Saving	
Year	Amount (₹in lakh)	Percentage
2015-2016	18,16.86	29.76
2014-2015	25,01.85	38.90
2013-2014	30,67.59	44.69
2012-2013	22,74.89	36.20
2011-2012	18,96.74	35.39

(iv) Saving occurred mainly under:

Head	Total grant	Actual	Excess (+)
		expenditure	Saving (-)
		(₹ in lakh)	

2011 Parliament/ State/ Union Territory Legislatures

- 02 State/Union Territory Legislatures
- 101 Legislative Assembly

Non Plan

1. 001 Establishment of the Members of Legislative Assembly [LA]

No specific reason for reduction of fund and final excess has been intimated (July 2017).

2011 Parliament/ State/ Union Territory Legislatures

- 02 State/Union Territory Legislatures
- 103 Legislative Secretariat

Non Plan

2. 001 Assembly Secretariat [LA]

2059 Public Works

- 01 Office Buildings
- 051 Construction

Non Plan

3. 022 Assembly Secretariat [LA]

Reasons for withdrawal of fund by way of surrender and final saving in above sub-heads have not been intimated (July 2017).

Revenue (Charged)

(i) In view of overall saving of \mathcal{F} 36.57 lakh (65.53 per cent of total budget provision) in the appropriation, surrender of \mathcal{F} 41.64 lakh by the department during the year proved injudicious.

(ii) Similar saving was occurred in the appropriation during last five years as under:

	Sa	ving
Year	Amount (₹ in lakh)	Percentage
2015-2016	38.99	70.66
2014-2015	27.25	54.54
2013-2014	28.26	66.78
2012-2013	21.78	65.48
2011-2012	22.05	68.44

(iii) Saving occurred mainly under:

Head	Total	Actual	Excess (+)
IIcau	appropriation	expenditure	Saving (-)
		<i>(₹</i> in lakh)	

2011 Parliament/ State/ Union Territory Legislatures

- 02 State/Union Territory Legislatures
- 101 Legislative Assembly

Non Plan

4. 001 Establishment of the Members of Legislative Assembly [LA]

$$\begin{array}{ccc}
O & 39.97 \\
S & 0.54 \\
R & (-) 29.86
\end{array} + 5.89$$

Augmentation of fund by supplementary provision obtained in March 2017 was stated to be required for payment of salaries of the member of Legislative Assembly. No specific reason for withdrawal of fund and final excess has been intimated (July 2017).

2011 Parliament/ State/ Union Territory Legislatures

- 02 State/Union Territory Legislatures
- 103 Legislative Secretariat

Non Plan

5. 001 Assembly Secretariat [LA]

$$O = 15.30$$
 $R = (-) 11.79$
 $3.51 = 2.70 = (-) 0.81$

Reasons for withdrawal of fund by way of surrender and final saving have not been intimated (July 2017).

Capital (Voted)

(i) Out of total saving of $\stackrel{?}{\stackrel{?}{\stackrel{?}{$\sim}}}$ 14,70.76 lakh (98.71 per cent of budget provision) an amount of $\stackrel{?}{\stackrel{?}{\stackrel{?}{\stackrel{?}{$\sim}}}}$ 3,80.75 lakh was surrendered by the department during the year.

(ii) Similar saving was noticed in the grant during last five years as under :

	Sav	ing
Year	Amount (₹ in lakh)	Percentage
2015-2016	13,50.00	100.00
2014-2015	11,96.16	99.68
2013-2014	9,28.90	92.89
2012-2013	5,31.32	75.90
2011-2012	5,34.72	81.02

(iii) Saving occurred mainly under:

	Total grant	Actual	Excess (+)
Head	_	expenditure	Saving (-)
		(₹ in lakh)	

- 4059 Capital Outlay on Public Works
 - 01 Office Buildings
- 051 Construction

Plan STATE PLAN (ANNUAL PLAN & XII TH PLAN)

6. SP058 Legislative Assembly Secretariat [LA]

Reasons for withdrawal of fund by way of surrender and final saving have not been intimated (July 2017).

Appropriation No. 2 GOVERNOR'S SECRETARIAT (All Charged)

Section and Major Head	Total appropriation	Actual expenditure	Excess (+) Saving (-)
REVENUE - Major Head		(₹ in thousand)	
2012 President, Vice-President, Administrator of United Charged -			
Original 12, Supplementary	48,71	,71 8,55,03	(-) 3,93,68
Amount surrendered during the year (31 March 2017)			Nil

Notes and Comments -

Revenue (Charged)

Head

- (i) The appropriation closed with a saving of ₹ 3,93.68 lakh (31.53 per cent of budget provision) during the year.
- (ii) No portion of saving of ₹ 3,93,68 lakh in the appropriation was surrendered by the department during the year.
- (iii) Similar saving occurred persistently in the appropriation during the last five years as under :

	Saving		
Year	Amount (₹ in lakh)	Percentage	
2015-2016	2,28.43	22.14	
2014-2015	3,40.51	30.98	
2013-2014	2,34.01	21.91	
2012-2013	2,15.89	22.69	
2011-2012	1,75.17	21.99	

(iv) Saving occurred mainly under:

			appropriation	expenditure (₹ in lakh)	Saving (-)
	2012	President, Vice-President/Go	vernor/Administrator of Ur	nion Territories	
	03	Governor / Administrator of U	nion Territories		
	800	Other Expenditure			
Non	Plan				
1.	001	Other Expenditure [GS]			
		O 17.66	17.66		(-) 17.66

Total

Excess (+)

Actual

Reasons for non-utilisation of entire budgeted fund in the above sub-head have not been intimated (July 2017).

Appropriation No. 2 GOVERNOR'S SECRETARIAT

]	Head	а	Total ppropriation	Actual expenditure (₹ in lakh)	Excess (+) Saving (-)
	2012	2 President, Vice-President/Governor/Administrator of Union Territories			
	03	Governor / Administrator of Union Ten			
	090	Secretariat			
Non Plan					
2.	001	1 Governor's Secretariat [GS]			
		O 3,71.50	3,71.50	2,67.58	(-) 1,03.92
	103	Household Establishment			
Non	Non Plan				
3.	001	Governor's (Household) Secretariat [GS]			
		O 5,54.86	5,54.86	3,95.37	(-) 1,59.49
4.	002	Maintenance of Furnishing of Official Residences [GS]			
		O 23.03	23.03	9.27	(-) 13.76
	105	Medical Facilities			
Non	Plan				
5.	001	Surgeon to the Governor [GS]			
		O 54.92	54.92	37.74	(-) 17.18
	107	Expenditure from Contract Allowance			
Non	Non Plan				
6.	001	1 Expenditure from Contract Allowance [GS]			
		O 71.93	71.93	50.00	(-) 21.93
	108	08 Tour Expenses			
Non Plan					
7.	001	Tour Expenses [GS]			
		O 63.00	63.00	38.66	(-) 24.34
	800	Other Expenditure			
Non Plan					
8.	002	Furnishing of Rajbhavan at Kolkata and Darjeeling [GS]			
		O 34.65	34.65	13.50	(-) 21.15

Grant No. 3 COUNCIL OF MINISTERS (All Voted)

Section and Major Head	Total gra	ant	Actual expenditure	Excess (+)
		(₹	in thousand)	Saving (-)
REVENUE -				
Major Head				
2013 Council of Minister	·s			
Voted -				
Original	32,45,61	32,66,71	28,08,59	(-) 4,58,12
Supplementary	21,10			
Amount surrendered during the year (31 March 2017)				Nil

Notes and Comments -

Revenue (Voted)

- (i) In view of overall saving of ₹ 4,58.12 lakh (14.02 per cent of total budget provision), supplementary provision of ₹ 21.10 lakh obtained in March 2017 proved to be unjustified.
- (ii) No portion of saving of ₹4,58.12 lakh was surrendered by the department during the year. Similar saving was noticed in the grant during last five years as under:

	S	aving
Year	Amount (₹ in lakh)	Percentage
2015-2016	8,81.17	27.96
2014-2015	6,20.88	24.65
2013-2014	2,20.07	13.48
2012-2013	2,95.48	22.91
2011-2012	3,10.01	34.98

(iii) Saving occurred mainly under:

Head		Total grant	Actual expenditure (₹ in lakh)	Excess (+) Saving (-)
2013	Council of Ministers			
<i>00</i> 108	Tour Expenses			
Non Plan 1. 001	Tour Expenses [CE] O 2,50.00 S 11.99	2,61.99	35.11	(-) 2,26.88

Augmentation of fund by supplementary provision obtained in March 2017 was stated to be required for payment of Travel Expenses of Minister, Deputy Minister and Parliamentary Secretaries. Reasons for final saving have not been intimated (July 2017).

Grant No. 3 COUNCIL OF MINISTERS

ĵ	Head		Total grant	Actual expenditure (₹ in lakh)	Excess (+) Saving (-)
	2013	Council of Ministers			
	00				
	104	Entertainment and Hospitali	ity Expenses		
Non	Plan				
2.	001	Entertainment of Dignitaries			
		O 2,15.00	2,15.00	••	(-) 2,15.00
		Reasons for non-utilization	n of entire fund have not been intimate	ed (July 2017).	
		Council of Ministers			
	00				
		Other Expenditure			
Non	Plan 001	Other Expenditure [CE]			
5.	001	O 4,55.65	4,55.65	1,63.36	(-) 2,92.29
				,	() -,
		Reasons for saving have no	ot been intimated (July 2017).		
	2013	Council of Ministers			
	00				
	102	Sumptuary and Other Allow	vances		
Non	Plan				
4.	001	Sumptuary and Other Allow	vances [CE]		
		O 2,72.50 R (-) 2.72	2,69.78	1,13.03	(-) 1,56.75
		Reduction of fund through r	re-appropriation was required to provi saving have not been intimated (July 2		n the sub-head at

Grant No. 3 COUNCIL OF MINISTERS

(iv) Saving mentioned above was partly counter-balanced by excess mainly under :

Head	•	Total grant	Actual expenditure (₹ in lakh)	Excess (+) Saving (-)		
2013	Council of Ministers					
00						
105	Discretionary Grant by Ministers					
Non Plan						
5. 001	Contribution by Chief Minister [CE]					
	O 19,62.00	19,64.72	24,63.87	+4,99.15		
	R 2.72					

Enhancement of fund by way of re-appropriation was made by reduction of fund from the sub-head at Sl.No.4. Reasons for final excess have not been intimated (July 2017).

9

Grant No. 4 AGRICULTURAL MARKETING (All Voted)

Section an	d Major Head	Total grant	Actual expenditure (₹ in thousand)	Excess (+) Saving (-)	
REVEN	UE -				
Major H	lead				
2401	Crop Husbandry				
2408 l	Food, Storage and Warehousing				
2435	Other Agricultural Programme	S			
3451	Secretariat-Economic Services				
Amoun	al 1,01,47,58 mentary } t surrendered during r (31 March 2017)	1,01,47,58	3 57,07,29	(-) 44,40,29 Nil	

CAPITAL -

Major Head

4401 Capital Outlay on Crop Husbandry

4435 Capital Outlay on other Agricultural Programmes

Original	2,04,35,00	2,04,35,00	49,93,12	(-) 1,54,41,88
Supplementary]			
Amount surrendered dur the year (31 March 2017	•			Nil

Notes and Comments -

Revenue (Voted)

- (i) The grant closed with a saving of ₹ 44,40.29 lakh (43.76 per cent of budget provision).
- (ii) No portion of saving of ₹ 44,40.29 lakh was surrendered by the department during the year.
- $\mbox{(iii)}$ Similar saving was noticed in the grant during the last four years as under :

	Saving			
Year	Amount (₹ in lakh)	Percentage		
2015-2016	35,89.23	32.28		
2014-2015	5,08.26	9.22		
2013-2014	43,59.27	52.17		
2012-2013	14,91.00	36.16		

Grant No. 4 AGRICULTURAL MARKETING

(iv) Saving occurred mainly under: Actual Excess (+) **Total grant** expenditure Saving (-) Head (₹ in lakh) 2435 Other Agricultural Programmes 01 Marketing and Quality Control 101 Marketing Facilities Non Plan 001 Marketing Department [AM] 1 O 10,19.69 8,05.02 (-) 2,14.67 R Reasons for enhancement of fund by way of re-appropriation and final saving have not been intimated (July 2017). 2401 Crop Husbandry 00 800 Other Expenditure Plan STATE PLAN (ANNUAL PLAN & XII TH PLAN) 2. SP009 Additional Central Assistance Scheme under Rastriya Krishi Vikash Yojana (Central Share) (RKVY) [AM] O 28.00.00 28,00.00 2,82.52 (-) 25,17.48 3. SP024 Scheme under Rashtriya Krishi Vikash Yojana (State Share) RKVY O 10,00.00 10,00.00 6,68.46 (-) 3,31.54 2435 Other Agricultural Programmes 01 Marketing and Quality Control 101 Marketing Facilities Plan STATE PLAN (ANNUAL PLAN & XII TH PLAN) 4. SP005 Scheme for Development of Farm to Market Link Roads [AM] 8,50.00 8,50.00 6,20.18 (-) 2,29.82 5. SP006 Development of Rural and Primary Markets [AM] O 5,50.00 5,50.00 2,37.98 (-) 3,12.02 800 Other Expenditure

1,20.00

28.17

(-)91.83

Plan STATE PLAN (ANNUAL PLAN & XII TH PLAN)

1,20.00

O

6. SP002 Scheme for Export Promotion of Agricultural Commodities [AM]

Grant No. 4 AGRICULTURAL MARKETING

Head		Total grant	Actual expenditure (₹ in lakh)	Excess (+) Saving (-)
3451	Secretariat-Economic Services			
00				
090	Secretariat			
Non Plan				
7. 027	Agriculture Marketing Department [A]	M]		
	O 2,11.65	2,11.65	1,01.87	(-) 1,09.78

Reasons for saving in the above sub-heads have not been intimated (July 2017).

Capital (Voted)

- (i) The grant closed with a saving of ₹ 1,54,41.88 lakh (75.57 per cent of budget provision).
- (ii) No portion of saving of ₹ 1,54,41.88 lakh was surrendered by the department during the year.
- (iii) Saving occurred mainly under:

Head		Total grant	Actual expenditure (₹ in lakh)	Excess (+) Saving (-)
4401	Capital Outlay on	Crop Husbandry		
00				
104	Agricultural Farms			
Plan	STATE PLAN (A	NNUAL PLAN & XII TH PLA	N)	
8. SP003	Schemes under RK	XVY(Central Share) (RKVY) [AM	M	
	O 50,00.	50,00.0	0 26,51.83	(-) 23,48.17
9. SP013	Scheme under Ras	htriya Krishi Vikash Yojana (Stat	te Share) RKVY	
	O 42,00.	00 42,00.0	0 11,49.50	(-) 30,50.50

Grant No. 4 AGRICULTURAL MARKETING

Head		Т	otal grant	Actual expenditure (₹ in lakh)	Excess (+) Saving (-)
4435	Capital Outl	ay on other Agricultural l	Programmes		
01	Marketing an	d Quality Control			
101	Marketing Fa	cilities			
Plan	STATE PLA	N (ANNUAL PLAN & X	II TH PLAN)		
10. SP005	Development	of Regulated Markets [AN	M		
	O	7,50.00	7,50.00	6,64.43	(-) 85.57
11. SP007	Infrastructura under RIDF (l Facilities for Agricultural RIDF) [AM]	Marketing Programme		
	O 6	0,00.00	60,00.00	2,06.73	(-) 57,93.27
789	Special Comp	oonent Plan for Scheduled	Castes		
Plan	STATE PLA	N (ANNUAL PLAN & X	II TH PLAN)		
12. SP002	Development	of Regulated Markets [AN	M]		
	O	2,25.00	2,25.00	1,02.30	(-) 1,22.70
13. SP004	Infrastructura under RIDF (l Facilities for Agricultural RIDF) [AM]	Marketing Programme		
	O 3	0,00.00	30,00.00	1,03.38	(-) 28,96.62
796	Tribal Areas	Sub-Plan			
Plan	STATE PLA	N (ANNUAL PLAN & X	II TH PLAN)		
14. SP001	Market Deve	lopment [AM]			
	O	1,50.00	1,50.00	54.55	(-) 95.45
15. SP005	Infrastructura under RIDF (l Facilities for Agricultural RIDF) [AM]	Marketing Programme		
	O 1	0,35.00	10,35.00	35.65	(-) 9,99.35
	Reasons for sa	iving in the above sub-head	ls have not been intimated	d (July 2017).	

13

Grant No. 5 AGRICULTURE (All Voted)

Section a	and Major Head	Total grant	Actual expenditure (₹ in thousand)	Excess (+) Saving (-)		
REVE	NUE -					
Major	Head					
2235	Social Security and Welfare					
2236	Nutrition					
2401	Crop Husbandry					
2402	Soil and Water Conservation					
2415	Agricultural Research and Education					
2551	Hill Areas					
3451	Secretariat-Economic Services					
	inal $15,01,08,38$ lementary $1,97,71,52$	16,98,79,90	14,14,96,76	(-) 2,83,83,14		
	unt surrendered during ear (31 March 2017)			27,50,00		

CAPITAL -

Major Head

4401 Capital Outlay on Crop Husbandry

4415 Capital Outlay on Agricultural Research and Education

Voted -

Original	8,02,00,00	8,02,00,00	2,50,43,12	(-) 5,51,56,88
Supplementary	. ∫			,,
Amount surrendered during	g			1,51,94,50
the year (31 March 2017)				, , ,

Notes and Comments -

Revenue(Voted)

- (i) As the expenditure was less than original grant, supplementary provision of $\overline{1}$,97,71.52 lakh proved to be injudicious.
- (ii) Out of total saving of ₹ 2,83,83.14 lakh (16.71 per cent of total budget provision), only an amount of ₹ 27,50.00 lakh was surrendered by the department during the year.

(iii) Saving occurred mainly under:

	Head	(iii) Suviiig o	cedired mainly under.	Total grant	Actual expenditure (₹ in lakh)	Excess (+) Saving (-)
	2401	Crop Husba	andry			
	00					
	105	Manures and	Fertilizers			
	Plan	STATE PLA	AN (ANNUAL PLAN & XI	I TH PLAN)		
1.	SP015	Soil Testing	and Universalisation of Soil	Health Card [AG]		
		O	1,00.00	1,00.00		(-) 1,00.00
	107	Plant Protect	ion			
			AN (ANNUAL PLAN & XI	I TH PLAN)		
2.	SP005		aboratory [AG]			
_	GB000	O	1,50.00	1,50.00	••	(-) 1,50.00
3.	SP008	•	Demonstration Camp [AG]	1 00 00		
		0	1,00.00	1,00.00	••	(-) 1,00.00
		Agricultural				
			AN (ANNUAL PLAN & XI nization including one time:	· · · · · · · · · · · · · · · · · · ·		
4.	SP004		n of Agri Pump sets [AG]	assistance to farmers for		() 5 00 00
		O	5,00.00	5,00.00		(-) 5,00.00
	789	Special Com	ponent Plan for Scheduled	Castes		
	Plan	STATE PLA	AN (ANNUAL PLAN & XI	I TH PLAN)		
5.	SP045	Bio-Village	Demonstration Camp [AG]			
		O	1,00.00	1,00.00	•	(-) 1,00.00
	796	Tribal Areas	Sub-Plan			
	Plan	STATE PLA	AN (ANNUAL PLAN & XI	I TH PLAN)		
6.	SP037	Bio-Village	Demonstration Camp [AG]			
		O	1,00.00	1,00.00		(-) 1,00.00
	2415	Agricultura	Research and Education			
	01	Crop Husbar	ndry			
	004	Research				
	Plan	STATE PLA	AN (ANNUAL PLAN & XI	I TH PLAN)		
7.	SP001	Scheme for S	Survey of Micro-Nutrient Stu	ıdies [AG]		
		0	2,40.00	2,40.00	••	(-) 2,40.00
8.	SP006	Assistance to Council [AG	Research Projects Adopted	by Adaptive Research		
		0	2,00.00	2,00.00		(-) 2,00.00

Head			Total grant	Actual expenditure (₹ in lakh)	Excess (+) Saving (-)	
02	? Soil and	Water Conservation				
004	4 Research	l				
Plar 9. SP00	,					
	O	1,50.00	1,50.00		(-) 1,50.00	
	Reasons fo	or non-utilisation of ϵ	entire fund in the above sub-heads l	nave not been intima	ated (July 2017)	
2235	Social Sec	curity and Welfare				
60	Other Soc	rial Security and We	lfare Programmes			
102	Pensions u	under Social Securit	y Schemes			
Non Plar	1					
10. 002		Old-Age Pension to I ral Labourers [AG]	Marginal Farmers, Sharecroppers a	nd		
	О	70,52.76	70,52.76	52,79.09	(-) 17,73.67	
	Crop Hus	sbandry				
00						
		and Administration				
Non Plan		ndence [AG]				
11. 002	O	34,91.89	34,91.89	32,71.04	() 2 20 95	
12. 00:	5 World Ba	ŕ	ultural Development - Improvemen		(-) 2,20.85	
د	0	1,06,55.38	1,06,55.38	67,23.23	(-) 39,32.15	
	Seeds	T ART / ARTRIBUTAR ***	I AND O WILLIAM AND			
			LAN & XII TH PLAN) ent of Agricultural Seed Farm [AG]			
	O	1,50.00	1,50.00	37.70	(-) 1,12.30	
			16			

Head		Tota	l grant	Actual expenditure (₹ in lakh)	Excess (+) Saving (-)
14. SP002	Strengthening	g of a State Seed Certification	Agencies [AG]		
1.5 SD002	0		1,50.00	53.01	(-) 96.99
15. 51005	•	of Seed Testing Laboratories ,50.00	[AG] 1,50.00	20.36	() 1 20 64
104	-		1,30.00	20.36	(-) 1,29.64
Non Plan	Agricultural Fa	311115			
	Experimental	Farms [AG]			
10.	_	,37.33	78,37.33	69,41.68	(-) 8,95.65
105	Manures and F		,	,	()-,
		N (ANNUAL PLAN & XII T	TH PLAN)		
	Infrastructure I	Development of Soil and Fert	*		
	[AG] O 2	,00.00	2,00.00	5.30	(-) 1,94.70
107	Plant Protectio		2,00.00	3.30	
Non Plan	riant riotectio	11			
		n including Control of Wild A	Animals as well as		
	•	,01.82	12,01.82	10,19.78	(-) 1,82.04
108	Commercial C	rops			
Plan	STATE PLAN	N (ANNUAL PLAN & XII T	TH PLAN)		
19. SP031		eme for Oilseeds, Pulses, Oil S-75:25] (State Share)] [AG]			() 4 99 21
		,67.00	6,67.00	1,78.69	(-) 4,88.31
20. SP036	National Oilse [AG]	ed and oil Palm Mission (Cer	atral Share) (OCASPS)		
	_	,00.00	10,00.00	4,15.42	(-) 5,84.58
21. SP040	Paramparagat I Share) (OCAS	Krishi Vikas Yojana (PKVY) PS) [AG]	under NMSA (Central		() 2 60 08
	O 6	,00.00	6,00.00	3,39.92	(-) 2,60.08
109	Extension and	Farmer's Training			
Plan	STATE PLAN	N (ANNUAL PLAN & XII T	TH PLAN)		
22. SP015	•	formation Publicity-Cum De	monstration Camp [AG]		
	O 23	,00.00	23,00.00	10,95.40	(-) 12,04.60
111	Agricultural E	conomics and Statistics			
Non Plan					
23. 008		Agricultural Extension and Re Monitoring and Evaluation Ce			
	O 2	,95.75	2,95.75	1,82.36	(-) 1,13.39

Head	Total grant	Actual expenditure	Excess (+) Saving (-)
Plan	STATE PLAN (ANNUAL PLAN & XII TH PLAN)	(₹ in lakh)	
24. SP013	Scheme for Development of Agricultural Meteorological Networ of the State [AG]	k	
	O 2,00.00 2,00.00	39.79	(-) 1,60.21
113	Agricultural Engineering		
Plan	CENTRAL SECTOR (NEW SCHEMES)		
25. CN003	Sub-Mission on Agricultural Mechanization (SMAM) (OCASPS) $[AG] \ \ $		() 2 12 42
	O 5,00.00 5,00.00	2,87.57	(-) 2,12.43
	STATE PLAN (ANNUAL PLAN & XII TH PLAN)		
26. SP007	Sub-Mission on Agricultural Mechanization (SMAM) (OCASPS) (State Share) [AG]		
	O 8,00.00 8,00.00	2,10.04	(-) 5,89.96
789	Special Component Plan for Scheduled Castes		
Plan	CENTRAL SECTOR (NEW SCHEMES)		
27. CN004	Sub-Mission on Agricultural Mechanization (SMAM) (OCASPS) [AG]		
	O 3,00.00 3,00.00	1,34.53	(-) 1,65.47
Plan	STATE PLAN (ANNUAL PLAN & XII TH PLAN)		
28. SP043	Integrated Scheme for Oilseeds, Pulses, Oilplam and Maize [AG]		
	O 5,34.00 5,34.00	51.45	(-) 4,82.55
29. SP061	National Oil Seed and Oil Palm Mission (Central Share) (OCASPA) [AG}		
	O 8,00.00 8,00.00	2,52.38	(-) 5,47.62
30. SP064	Sub-Mission on Agricultural Mechanization (SMAM) (State Share (OCASPS) [AG]	e)	
	O 5,00.00 5,00.00	1,05.04	(-) 3,94.96
31. SP065	National Mission on Agriculture Extension and Technology (State Share) (OCASPS) [AG]		() 1122
	O 8,27.00 8,27.00	4,14.70	(-) 4,12.30
32. SP066	National Mission on Agriculture Extension and Technology (Central Share) (OCASPS) [AG]		
	O 12,40.00 12,40.00	6,22.05	(-) 6,17.95
33. SP067	Central Assistance to Scheme under Stream-II of Rastriya Krishi Vikash Yojana (Central Share) (OCASPS) (RKVY) [AG]		() 00 01 00
	O 1,00,00.00 1,00,00.00	19,98.10	(-) 80,01.90
796	Tribal Areas Sub-Plan		
Plan	CENTRAL SECTOR (NEW SCHEMES)		
34. CN001	Minikit Programme of Maize, Millets inclluding propagation of N O 3,00.00 3,00.00	New Technology 8.14	(-) 2,91.86
Plan	,		
35. SP034	Integrated Scheme for Oilseeds, Pulses, Oilpalm and Maize [AG] O 5,34.00 5,34.00	13.28	(-) 5,20.72
36. SP045	National Food Security Mission (State Share) (OCASPS) [AG]		() 5,20.72
	O 6,67.00 6,67.00	2,07.50	(-) 4,59.50

Head			Total grant	Actual expenditure (₹ in lakh)	Excess (+) Saving (-)
37. SP046	National Fo	ood Security Mission (Cent	ral Share) (OCASPS) [AG]		
	O	10,00.00	10,00.00	3,08.09	(-) 6,91.91
38. SP047	National Oil [AG]	lseed and oil Palm Mission	(Central Share) (OCASPS)		
	O	8,00.00	8,00.00	52.79	(-) 7,47.21
39. SP048	National Mi Share) [AG]	ission for Sustainable Agric]	ulture (OCASPS) (Central		
	O	5,00.00	5,00.00	1,38.44	(-) 3,61.56
40. SP050	Sub-Mission (OCASPS)		ation (SMAM) (State Share	e)	
	O	5,00.00	5,00.00	12.34	(-) 4,87.66
41. SP059	National Mi (OCASPS)	ission for Sustainable Agric [AG]	ulture (State Share)		
	O	3,34.00	3,34.00	1,01.69	(-) 2,32.31
42. SP062	National Mi (NMAET) (ssion on Agriculture Exten State Share)	sion & Technology		
	O	8,21.00	8,21.00	43.27	(-) 7,77.73
43. SP063		ssion on Agriculture Exten Central Share)	sion & Technology		
	O	12,30.00	12,30.00	64.90	(-) 11,65.10
800	Other Exper	nditure			
Plan	STATE PL	AN (ANNUAL PLAN & X	(II TH PLAN)		
44. SP008	Assistance t	to Farmers in Case of Natur	ral Calamities [AG]		
	O	10,00.00	10,00.00	7,37.59	(-) 2,62.41
2402	Soil and Wa	ater Conservation			
00					
789	Special Con	nponent Plan for Scheduled	Castes		
Plan	STATE PL	AN (ANNUAL PLAN & X	(II TH PLAN)		
45. SP005		Vatershed Management Pro (ASPS) [AG]	gramme (IWMP) (Central		
	O	15,00.00	15,00.00	3,90.00	(-) 11,10.00
46. SP006		Vatershed Management Pro [ASPS] [AG]	gramme (IWMP) (State		
	O	10,00.00	10,00.00	2,60.00	(-) 7,40.00

Head		Total grant	Actual expenditure (₹ in lakh)	Excess (+) Saving (-)
2415	Agricultural Research and Ed	ucation		
01	Crop Husbandry			
004	Research			
Non Plan				
47. 001	Agricultural Experiments and Ro	esearch [AG]		
	O 9,15.81	9,15.81	7,92.86	(-) 1,22.95
48. 008	Assistance to Research Projects Council [AG]	Adopted by Adaptive Researc	h	
	O 1,60.69	1,60.69	41.56	(-) 1,19.13
2401	Reasons for saving in the above s	sub-heads have not been intima	ated (July 2017).	
2 401 00	Crop Husbandry			
109	Extension and Farmer's Training			
Plan	STATE PLAN (ANNUAL PLA	AN & XII TH PLAN)		
49. SP032	Central Assistance to Scheme un Vikash Yojana (State Share) (Od		shi	
	O $1,20,00.00$ R $(-)27,50.00$	92,50.00	67,73.03	(-) 24,76.97
	Reasons for surrender of fund and	d final saving in the sub-head l	have not been intimated	(July 2017).
2401 <i>00</i>	Crop Husbandry			
800	Other Expenditure			
	STATE PLAN (ANNUAL PLA	AN & XII TH PLAN)		
	e-Governance in Agriculture [A			
	O 10,00.00 R (-) 9,00.00	1,00.00	95.21	(-) 4.79
	Reasons for withdrawal of fund	d by way of re-appropriation an	nd final saving have not	been intimated

(July 2017).

(iv) Excess occurred mainly under:

	Head		Total grant	Actual expenditure (₹ in lakh)	Excess (+) Saving (-)
	2415	Agricultural Research a	and Education		
	01	Crop Husbandry			
	277	Education			
No	n Plan				
51.	001	Bidhan Chandra Krishi V	iswavidyalaya [AG]		
		O 94,40.14	94,42.71	99,67.36	+5,24.65
		R 2.57			
		Reasons for augmentation	of fund by way of re-appropriation ar	nd final excess have no	ot been intimated
		(July 2017).			
	2401	Crop Husbandry			
	00				
	001	Direction and Administra	ition		
No	n Plan				
52.	001	Direction [AG]			
		O 23,99.93	23,99.93	27,08.71	+3,08.78
	109	Extension and Farmer's T	raining		
No	n Plan				
53.	004	Intensive Agricultural Pro	ogramme [AG]		
	006	O 6,85.84	6,85.84	10,35.36	+3,49.52
54.	006		ntres Including Farmer's Training [AG		
	Plan	O 8,80.09 STATE PLAN (ANNIJA	8,80.09 AL PLAN & XII TH PLAN)	9,96.87	+1,16.78
55.		Additional Central Assist	rance Scheme under Stream-II of Rashi entral Share) (OCASPS) (RKVY) [AG		
		O 80,00.00	80,00.00	81,69.59	+1,69.59
	111	Agricultural Economics a	and Statistics		
No	n Plan				
56.	004	Farm Management Studio	es [AG]		
		O 2,67.73	2,67.73	3,48.85	+81.12

Head			Total grant	Actual expenditure	Excess (+) Saving (-)
113	Agricultur	ral Engineering		(₹ in lakh)	
Plan	STATE P	PLAN (ANNUAL PLA	N & XII TH PLAN)		
57. SP005	National M Share)	Mission on Agriculture	Extension and Technology (St	tate	
	O	10,21.00	10,21.00	13,45.08	+3,24.08
58. SP006		lission on Agriculture Enare)(OCASPS) [AG]	extension and Technology		+4,87.62
	O	15,30.00	15,30.00	20,17.62	±4,67.02
789	Special Con	mponent Plan for Sche	duled Castes		
Plan	STATE PI	LAN (ANNUAL PLAN	& XII TH PLAN)		
59. SP059	National Fo	ood Security Mission (S	State Share) (OCASPS) [AG]		
	0	6,67.00	6,67.00	8,64.65	+1,97.65
60. SP060			Central Share) (OCASPS) [AC		
	O	10,00.00	10,00.00	12,88.36	+2,88.36
2402	Soil and W	Vater Conservation			
00					
102	Soil Conse	rvation			
Plan	STATE PI	LAN (ANNUAL PLAN	& XII TH PLAN)		
61. SP023	Integrated Share)	Watershed Managemen	t Programme (IWMP) (Centra	al	
	O	18,00.00	18,00.00	20,90.28	+2,90.28
	Reasons for	r excess in the above su	b-heads have not been intimat	ed (July 2017).	
2401	Crop Hush	bandry			
00					
105	Manures ar	nd Fertilizers			
Plan	STATE PL	LAN (ANNUAL PLAN	& XII TH PLAN)		
	National e	`	riculture (NeGP-A) (Central		
	, ,	.		1,19.47	+1,19.47

Reasons for incurring expenditure without budget provision to the sub-head have not been intimated (July 2017).

	Head			Total grant	Actual expenditure (₹ in lakh)	Excess (+) Saving (-)
	2401	Crop Husl	bandry			
	00					
	105	Manures an	nd Fertilizers			
	Plan	STATE PI	LAN (ANNUAL PLAN & XI	I TH PLAN)		
63.	SP016	National M (OCASPS)	Iission on Sustainable Agricul [AG]	ture (State Share)		
		O		17,02.95	18,04.00	+1,01.05
		S	10,00.00 7,02.95			
64.	SP017	National M (OCASPS) O S	Mission on Sustainable Agricul [AG] 15,00.00 7,15.85	ture (Central Share) 22,15.85	25,94.00	+3,78.15
	108	Commercia	al Crops			
			LAN (ANNUAL PLAN & XI			
65.	SP034		ood Security Mission (State Sl			
		O S	13,34.00 1,40.60	14,74.60	26,87.27	+12,12.67
66.	SP035	National Fo	ood Security Mission (Central	Share) (OCASPS) [AG]		
		O S	20,00.00 1,86.17	21,86.17	40,24.16	+18,37.99

Supplementary provisions in the above sub-heads were stated to be required for providing additional funds for Central Share and State Share under National Mission on Sustainable Agriculture. Reasons for final excess in the sub-heads have not been intimated (July 2017).

Head		Total grant	Actual expenditure (₹ in lakh)	Excess (+) Saving (-)
2401	Crop Husbandry			
00				
110	Crop Insurance			
Plan	STATE PLAN (ANNUAL PLAN &	x XII TH PLAN)		
67. SP001	Crop Insurance Scheme [AG]			
	O 2,30,00.00	3,80,71.43	4,16,56.53	+35,85.10
	S 1,41,71.43			
	R 9,00.00			

Augmentation of fund through supplementary provision obtained in March 2017 was stated to be required for implementation of Crop Insurance Scheme. Reasons for enhancement of fund by re-appropriation and final excess have not been intimated (July 2017).

Capital (Voted)

- (i) The grant closed with a saving of ₹ 5,51,56.88 lakh (68.77 per cent of budget provision).
- (ii) Out of total saving of $\stackrel{?}{\stackrel{\checkmark}{}}$ 5,51,56.88 lakh, only a saving of $\stackrel{?}{\stackrel{\checkmark}{\stackrel{}}}$ 1,51,94.50 lakh (27.55 per cent of saving) was surrendered by the department during the year.

Saving

(iii) Similar persistent saving was noticed in the grant during the last five year as under :

Year	Amount (₹ in lakh)	Percentage
2015-2016	3,99,22.21	49.78
2014-2015	2,85,19.63	39.18
2013-2014	1,84,08.88	43.82
2012-2013	1,68.88.89	91.66
2011-2012	1,05,17.92	91.25

(iv) Saving occurred mainly under:

Head		Total grant	Actual expenditure	Excess (+) Saving (-)
			(₹ in lakh)	
4401	Capital Outlay on Crop Husba	ndry		
00				
104	Agricultural Farms			
Plan	STATE PLAN (ANNUAL PLA	N & XII TH PLAN)		
68. SP002	Modernisation and Development	of Agriculture Seed Farms		
	O 4,00.00	4,00.00	1,49.26	(-) 2,50.74
69. SP004	Schemes under RKVY (Central	Share) (RKVY) [AG]		
	O 1,65,00.00	1,65,00.00	48,69.69	(-) 1,16,30.31

Head			Total grant	Actual expenditure (₹ in lakh)	Excess (+) Saving (-)
789	9 Special Co	omponent Plan for	Scheduled Castes	,	
Plan	STATE P	PLAN (ANNUAL I	PLAN & XII TH PLAN)		
70. SP002	Modernisa	ation and Developn	nent of Agricultural Seed Farm		
	O	3,00.00	3,00.00	1,09.46	(-) 1,90.54
790	6 Tribal Are	eas Sub-Plan			
Plar	STATE P	PLAN (ANNUAL I	PLAN & XII TH PLAN)		
71. SP002	Modernisa	ation and Developn	nent of Agricultural Seed Farm [AG]		
	O	3,00.00	3,00.00	97.60	(-) 2,02.40
800	Other Expe	enditure			
		`	PLAN & XII TH PLAN)		
72. SP003	O	40,00.00	ngs in Districts [AG] 40,00.00	32,82.44	(-) 7,17.56
1415	Canital O		ral Research and Education		
01	Crop Hush		nai Research and Education		
	Research	чини у			
		I AN (ANNHAL D	OLAN & VILTH DLAN)		
			PLAN & XII TH PLAN) Research Station [AG]		
	O	3,00.00	3,00.00	52.64	(-) 2,47.36
277	Education				, , ,
Plan	STATE P	LAN (ANNUAL P	PLAN & XII TH PLAN)		
74. SP001	Agriculture	e College [AG]			
	O	10,00.00	10,00.00	6,22.57	(-) 3,77.43
789	Special Co	mponent Plan for S	Scheduled Castes		
Plan	STATE P	LAN (ANNUAL P	LAN & XII TH PLAN)		
75. SP001	Bidhan Ch	andra Krishi Viswa	avidyalaya (BCKV)		
	O	10,00.00	10,00.00	6,22.57	(-) 3,77.43
796	Tribal Area	as Sub-Plan			
		`	PLAN & XII TH PLAN)		
76. SP001			ıvidyalaya (BCKV)		
	0	10,00.00	10,00.00	6,22.57	(-) 3,77.43

Reasons for saving in the above sub-heads have not been intimated (July 2017).

Head		Total grant	Actual expenditure (₹ in lakh)	Excess (+) Saving (-)
4401	Capital Outlay on Crop Husbandry			
00				
104	Agricultural Farms			
	STATE PLAN (ANNUAL PLAN & XI Scheme under RKVY (State Share) (RKY			
	O 1,10,00.00 R (-) 50,37.00	59,63.00	27,50.56	(-) 32,12.44
789	Special Component Plan for Scheduled C	Castes		
	STATE PLAN (ANNUAL PLAN & XI			
78. SP001	Infrastructural Facilities on Agricultural [AG]	Programmes under RIDF		
	O 1,38,00.00 R (-) 30,00.00	1,08,00.00	37,84.41	(-) 70,15.59
796	Tribal Areas Sub-Plan			
Plan	STATE PLAN (ANNUAL PLAN & XI	I TH PLAN)		
79. SP001	Infrastructural Facilities on Agricultural [AG]	Programmes under RIDF		
		90,30.47	32,91.44	(-) 57,39.03
	O 1,20,00.00 R (-) 29,69.53			
800	Other Expenditure			
	STATE PLAN (ANNUAL PLAN & XI	I TH PLAN		
	Infrastructural Facilities on Agricultural [AG]			
	O 1,60,00.00 R (-) 40,00.00	1,20,00.00	43,88.59	(-) 76,11.41

Head	Т		Actual penditure f in lakh)	Excess (+) Saving (-)
4415	Capital Outlay on Agricultural Research a	nd Education		
01	Crop Husbandry			
277	Education			
	STATE PLAN (ANNUAL PLAN & XII TH Uttar Banga Krishi Viswavidyalaya (UBKV)	PLAN)		
	O 10,00.00 R (-) 72.30	9,27.70	1,53.59	(-) 7,74.11
Plan	Special Component Plan for Scheduled Caster STATE PLAN (ANNUAL PLAN & XII TH Uttar Banga Krishi Viswavidyalaya (UBKV) O 8,00.00 R (-) 57.83		1,22.87	(-) 6,19.30
Plan	Tribal Areas Sub-Plan STATE PLAN (ANNUAL PLAN & XII TH Uttar Banga Krishi Viswavidyalaya (UBKV) O 8,00.00 R (-) 57.83	I PLAN) 7,42.17	1,22.87	(-) 6,19.30

Reasons for surrender of funds and final saving in the above sub-heads have not been intimated (July 2017).

27

Section and M	ajor Head	Total grant or appropriation	Actual expenditure (₹ in thousand)	Excess (+) Saving (-)
REVENUE - Major Head				
· ·	rest Payments			
	al Security and Welfare			
	p Husbandry			
	mal Husbandry			
2404 Daiı	ry Development			
2415 Agr	icultural Research and Ed	lucation		
2515 Oth	er Rural Development Pro	ogrammes		
2551 Hill	Areas			
3451 Secr	etariat-Economic Service	S		
Voted - Original Supplement	$ \begin{array}{ccc} 8,19,45,50 \\ 1,15,00 \end{array} $	8,20,60,50	5,62,55,23	(-) 2,58,05,27
	rendered during March 2017)			60,00
Charged - Original	5,00	5,00	85	(-) 4,15
	rrendered during 1 March 2017)			Nil
CAPITAL -				
Major Head	I			
4403 Cap	ital Outlay on Animal Hu	sbandry		
4404 Cap	ital Outlay on Dairy Deve	lopment		
6003 Inte	rnal Debt of the State Gov	vernment		
Voted - Original	2,04,17,90 }	2,04,17,90	1,04,02,51	(-) 1,00,15,39
	ary rendered during March 2017)			56,93,70
Charged -	· -			
Original	6,50 tary	6,50	4,79	(-) 1,71
	rrendered during 1 March 2017)			Nil

Notes and Comments -

- Revenue(Voted)

 (i) As the expenditure was less than original grant, supplementary provision of ₹ 1,15.00 lakh proved to be unjustified.
 - (ii) Out of total saving of ₹ 2,58,05.27 lakh (31.45 per cent of total budget provision), only an amount of ₹ 60.00 lakh was surrendered by the department during the year.
 - (iii) Similar saving was noticed in the grant during the last five years as under :

(111) 511	iiiiai saviiig	, was noticed in the gra	nt during the last live y Savi		•	
		Year	Amount	Percenta	ge	
			(₹in lakh)			
		2015-2016	3,00,81.38	34.70		
		2014-2015	2,34,59.80	28.41		
		2013-2014	2,40,80.31	32.94		
		2012-2013	1,79,06.08	25.00		
		2011-2012	1,18,06.93	20.35		
(iv) S	avings occu	rred mainly under:			A . 4 1	E (1)
Head		-	Total grant		Actual expenditure	Excess (+) Saving (-)
					(₹ in lakh)	Saving (-)
2403 00	Animal Hu	ısbandry			(, ,	
101 Non Plan	Veterinary	Services and Animal H	Iealth			
1. 032		vestock Management l				
	O	92.78	92.78		••	(-) 92.78
Plan 2. SP033		LAN (ANNUAL PLA) ent of Regional Diseas	N & XII TH PLAN) e Diagnostic Laborator	y		
	O	1,00.54	1,00.54		••	(-) 1,00.54
2404	Dairy Deve	elopment				
00						
102	Dairy Deve	elopment Projects				
Plan	•	LAN (ANNUAL PLAI	N & XII TH PLAN)			
		ì	nent (Central Share) (O	CASPS)[AD]		
3. 51 00 1				0.1010)[.10]		() = 00 00
	O	5,00.00	5,00.00		••	(-) 5,00.00
2.10.1	(July 2017)		re budget provision in t	the above sub-	-heads have not b	been intimated
2401	Crop Husl	bandry				
00						
800	Other Expe	enditure				
Plan	STATE PI	LAN (ANNUAL PLA	N & XII TH PLAN)			
4. SP010	Additional Yojana [A]		heme under Rastriya Kı	rishi Vikash		
	O	72,27.50	72,27.50		27,33.00	(-) 44,94.50
5. SP027	Schemes u (RKVY)	-	ikash Yojana (State Sha	are)		
	0	72,27.50	72,27.50		18,09.63	(-) 54,17.87

	Head		Total grant	Actual expenditure (₹ in lakh)	Excess (+) Saving (-)
	2403	Animal Husbandry			
	00				
	001	Direction and Administration			
No	n Plan				
6.	002	Veterinary Services [AD]			
		O 12,17.74	12,17.74	11,04.41	(-) 1,13.33
7.	006	Common Services at Haringha Directorate of Animal Husban	ata-Kalyani Complex under the adry [AD]		
		O 5,79.19	5,79.19	4,43.74	(-) 1,35.45
	101	Veterinary Services and Anim	al Health		
No	n Plan				
8.	002	Veterinary Hospitals [AD]			
		O 29,84.50	29,84.50	25,86.84	(-) 3,97.66
9.	006	Aid Centres and Clinics [AD]			
	Plan	O 18,37.24 STATE PLAN (ANNUAL PL	18,37.24 LAN & XII TH PLAN)	14,85.30	(-) 3,51.94
10.		· ·	d Disease Control Programme (Cent	ral	
		O 6,00.00	6,00.00	3,12.95	(-) 2,87.05
	102	Cattle and Buffalo Developme	ent		
No	n Plan				
11.	001	Cattle Development Scheme [AD]		
		O 26,93.97	26,93.97	22,45.43	(-) 4,48.54
12.	002	State Livestock Farm [AD]			
		O 10,77.97	10,77.97	9,46.79	(-) 1,31.18
13.	003	Intensive Cattle Development	-		
14.	007	O 39,18.41 Assistance to Small/Marginal for Rearing of Cross-bred Hei	39,18.41 Farmers and Agricultural Labourers fer [AD]	30,76.37	(-) 8,42.04
		O 5,46.07	5,46.07	4,20.31	(-) 1,25.76
	Plan	STATE PLAN (ANNUAL P	LAN & XII TH PLAN)		
15.	SP011	Cattle and Buffaloes Development	ment in West Bengal (AD)		
		O 5,00.00	5,00.00	3,75.00	(-) 1,25.00
	103	Poultry Development			
		STATE PLAN (ANNUAL PI			
16.	SP011	Development (State Share) [A	eneficiaries & Entrepreneurship .D]		
		O 14,50.00	14,50.00	6,38.69	(-) 8,11.31

Head	Total	grant	Actual expenditure (₹ in lakh)	Excess (+) Saving (-)
107	Fodder and Feed Development		(\ III Iakii)	
Non Plan				
17. 003	Fodder Farms - Haringhata-Kalyani Complex	x [AD]		
	O 7,09.13	7,09.13	5,43.97	(-) 1,65.16
18. 007	Maintenance of Salboni Fodder Farm [AD]			
	O 2,76.33	2,76.33	1,95.96	(-) 80.37
	STATE PLAN (ANNUAL PLAN & XII T	· ·		
19. SP006	Distribution of Fodder Seeds, Cuttings, Mini			
	O 7,00.00	7,00.00	5,20.37	(-) 1,79.63
789	Special Component Plan for Scheduled Cast	es		
Non Plan				
20. 002	Additional Veterinary Dispensaries [AD]			
	· · · · · · · · · · · · · · · · · · ·	14,71.87	12,02.68	(-) 2,69.19
21. 004	Additional Block Animal Health Centres (Ve [AD]			
Dlan	O 4,57.13	4,57.13	3,58.82	(-) 98.31
	STATE PLAN (ANNUAL PLAN & XII TI Cattle & Buffalo Development in West Beng	· ·		
22. 51 021	O 5,00.00	5,00.00	3,75.00	() 1.25.00
23 SP031	Extension & Communication Campaign [AD	· ·	3,73.00	(-) 1,25.00
23.	O 7,00.00	7,00.00	5,34.54	(-) 1,65.46
706	Tribal Areas Sub-Plan	7,00.00	3,31.31	(-) 1,03.40
		II DI ANI		
	STATE PLAN (ANNUAL PLAN & XII The Cattle and Buffalo Development in West Ber (AD)	· ·		
	O 3,50.00	3,50.00	2,62.50	(-) 87.50
800	Other Expenditure			.,
Non Plan	•			
	New Veterinary Dispensaries [AD]			
	O 16,09.82	16,09.82	12,86.86	(-) 3,22.96
26. 005	Maintenance of Assets Created through the S Sectors under I. T. D. P. [AD]	Scheme on Veterinary	ŕ	(, ,
	O 5,77.73	5,77.73	4,68.49	(-) 1,09.24
	STATE PLAN (ANNUAL PLAN & XII T			() 2,00.21
27. SP012	Assistance to West Bengal University of Ani Sciences [AD]	mal and Fishery		
	O 2,00.00	2,00.00	98.54	(-) 1,01.46

	Head			Total grant	Actual expenditure (₹ in lakh)	Excess (+) Saving (-)
	2404	Dairy Devel	lopment			
	00					
	192	Greater Calc	cutta Milk Supply Schem	e		
Nor	ı Plan					
28.	001	Administrati	ion [AD]			
29.	002	O Procurement	10,94.79 t [AD]	10,94.79	7,53.51	(-) 3,41.28
30.	003	O Processing [69,51.20 AD]	69,51.20	22,73.38	(-) 46,77.82
31.	004	O Distribution	25,51.79 [AD]	25,51.79	17,43.99	(-) 8,07.80
		0	23,94.41	23,94.41	15,71.81	(-) 8,22.60
	193	Durgapur M	ilk Supply Scheme			
Nor	ı Plan					
32.	002	Procurement	t [AD]			
		0	1,33.38	1,33.38	11.58	(-) 1,21.80
33.	003	Processing [
		О	2,35.29	2,35.29	55.22	(-) 1,80.07
	194	Burdwan Mi	ilk Supply Scheme			
Nor	n Plan					
34.	002	Procurement				
		О	95.82	95.82	7.44	(-) 88.38
		Other Rura	l Development Progran	nmes		
	00					
	102	Community	Development			
Nor	ı Plan					
35.	012	Block Estab	lishment for A. R. D. De	partment [AD]		
		0	59,46.88	59,46.88	50,71.06	(-) 8,75.82

Reasons for saving in the above sub-heads have not been intimated (July 2017).

Head		Total grant	Actual expenditure (₹ in lakh)	Excess (+) Saving (-)		
2404	Dairy Developme	ent				
00						
190	Assistance to Pub	lic Sector and Other Undertakings				
Non Plan						
36. 001	West Bengal Dair	y and Poultry Development Corporat	tion[AD]			
	O 5,70	.00 \ 4,55.00	2,85.00	(-) 1,70.00		
	R (-) 1,15	5.00				
	Reasons for surrendered of fund and final saving have not been intimated (July 2017). (v) Excess occurred mainly under:					
Head		Total grant	Actual expenditure (₹ in lakh)	Excess (+) Saving (-)		
2403	Animal Husband	ry				
00						
101	Veterinary Servic	es and Animal Health				
Plan	STATE PLAN (A	ANNUAL PLAN & XII TH PLAN)				
37. SP028	National Livestoc Share) (OCASPS)	k Health and Disease Control Progra) [AD]	mme (State			
	O 60	.00 60.00	2,00.04	+1,40.04		

Reasons for excess in the above sub-head have not been intimated (July 2017).

Head		Total grant	Actual expenditure (₹ in lakh)	Excess (+) Saving (-)	
2403	Animal Husbandry				
00					
101	Veterinary Services and Anir	mal Health			
Plan	STATE PLAN (ANNUAL I	PLAN & XII TH PLAN)			
38. SP030	National Livestock Management Programme (State Share) (OCASPS) [AD]				
	O 60.00		5,12.92	+5,12.92	
	$ \begin{array}{ccc} O & 60.00 \\ R & (-) 60.00 \end{array} $				
	Reasons for surrender of ent	tire fund and final excess have not be	en intimated (July 2	017).	
Revenue (C	harged)				
	(i) No portion of saving of ₹ surrendered by the departmen	74.15 lakh (83 per cent of budget provat during the year.	rision) in the approp	oriation was	
Capital (V	oted)				
	(i) The grant closed with a sav	ving of ₹ 1,00,15.39 lakh (49.05 per	cent of budget prov	ision).	
	(ii) Out of total saving of ₹ 1, the department during the year	,00,15.39 lakh, an amount of ₹ 56,93. ar.	70 lakh was surren	dered by	
	(iii) Saving occurred mainly u	under :			
Head		Total grant	Actual expenditure (₹ in lakh)	Excess (+) Saving (-)	
4403	Capital Outlay on Animal I	Husbandry			
00					
103	Poultry Development				
Plan	STATE PLAN (ANNUAL I	PLAN & XII TH PLAN)			
	· ·	nd Poultry Development Co-operative			
	O 2,00.00	2,00.00	••	(-) 2,00.00	

Reasons for non-utilisation of entire budget provision have not been intimated (July 2017).

	Head			Total grant	Actual expenditure (₹ in lakh)	Excess (+) Saving (-)		
	4403	Capital Ou	ıtlay on Animal Husb	andry				
	00							
	101	Veterinary	Services and Animal H	Iealth				
	Plan	STATE PLAN (ANNUAL PLAN & XII TH PLAN)						
40.	SP004		on, Repair, Maintenances & IAH & VB [AD]	e of Veterinary Units,				
		O	4,00.00	4,00.00	2,40.38	(-) 1,59.62		
	103	Poultry Dev	velopment					
			AN (ANNUAL PLAN	· ·				
41.	SP028		ent/ Repair & Maintena te Share) [AD]	ance/ Strengthening of Poultry	/			
		O	2,20.00	2,20.00	1,17.19	(-) 1,02.81		
	800	Other Expe	nditure					
		an STATE PLAN (ANNUAL PLAN & XII TH PLAN)						
42.	SP003	Sciences [A		rsity of Animal and Fishery				
		O	19,00.00	19,00.00	1,28.90	(-) 17,71.10		
		Reasons for saving in the above sub-heads have not been intimated (July 2017).						
	4403	Capital Outlay on Animal Husbandry						
	00							
	102	Cattle and I	Buffalo Development					
	Plan	STATE PL	AN (ANNUAL PLAN	N & XII TH PLAN)				
43.	SP011	Infrastructu RIDF (RIE		ll Husbandry Programmes und	ler			
		O	50,00.00 }	31,63.21	1,99.50	(-) 29,63.71		
		R (-)	18,36.79					
	789	39 Special Component Plan for Scheduled Castes						
	Plan	STATE PLAN (ANNUAL PLAN & XII TH PLAN)						
44.	SP011	Rural Infras	structure Development	Fund (RIDF) (RIDF) [AD]				
		O R (-)	50,00.00 }	31,63.21	11,85.48	(-) 19,77.73		

Head		Total grant	Actual expenditure (₹ in lakh)	Excess (+) Saving (-)			
796	Tribal Areas Sub-Plan						
Plan 45. SP008	STATE PLAN (ANNUAL PLAN & XII TH PLAN) Rural Infrastructure Development Fund (RIDF) [AD]						
	O 45,00.00 R (-) 16,52.88	28,47.12	2,54.65	(-) 25,92.47			
4404	Capital Outlay on Dairy Develop	oment					
00							
796	Tribal Areas Sub-Plan						
	STATE PLAN (ANNUAL PLAN & XII TH PLAN)						
46. SP002	Infrastructure Facilities for Dairy l R.I.D.F. (RIDF) [AD]	Development Programme un	der				
	O 10,00.00 R (-) 3,67.24	6,32.76	71.24	(-) 5,61.52			

Reasons for surrender of fund and final saving in above cases have not been intimated (July 2017).

	(iv) Excess occurred mainly under :	:						
Head		Total grant	Actual expenditure (₹ in lakh)	Excess (+) Saving (-)				
4403	Capital Outlay on Animal Husba	andry						
00								
102	Cattle and Buffalo Development							
	STATE PLAN (ANNUAL PLAN & XII TH PLAN)							
47. SP001	Strengthening of A I Center (State Share) [AD]							
	O 13,50.00	13,50.00	68,98.28	+55,48.28				
	Reasons for excess in the above su	ub-head have not been intima	ted (July 2017).					
4403 <i>00</i>	Capital Outlay on Animal Husba	ndry						
102	Cattle and Buffalo Development							
	STATE PLAN (ANNUAL PLAN							
48. SP002	Intensive Cattle Development Proje		05.72	105.72				
			95.72	+95.72				
800	Other Expenditure							
Plan	STATE PLAN (ANNUAL PLAN	N & XII TH PLAN)						
49. SP001	Establishment New Veterinary & Existing units	Strengthening and Dev. of						
			6,30.93	+6,30.93				
	Reasons for incurring expenditurintimated (July 2017).	re without budget provision	in the above sub-head	ds have not been				
Capital (Charged)								
(i) The charged appropriation closed with a saving of ₹1.71 lakh (26.31 per cent of budget provision).								
	(ii) No portion of saving of $\overline{\xi}1.71$ the year.	lakh in the appropriation wa	s surrendered by the d	epartment during				

Section and Major Head		Total grant or appropriation	Actual expenditure (₹ in thousand)	Excess (+) Saving (-)
REVE	NUE -			
Major	Head			
2049	Interest Payments			
2225	Welfare of Scheduled Castes, Sche Minorities	eduled Tribes, Other B	Backward Classes and	I
2251	Secretariat-Social Services			
Voted - Original 7,63,82,35 Supplementary 2,63,42,77 Amount surrendered during the year (31 March 2017) Charged -		10,27,25,12	10,59,30,59	+32,05,47 1,19,99,32
Am	plementary 5,00 ount surrendered during year (31 March 2017)	5,00		(-) 5,00 Nil
CAPIT Major	Head			
4225	Capital Outlay on Welfare of Scho Backward Classes and Minorities	eduled Castes, Schedul	lea Tribes, Other	
Voted Orig		35,70,00	10,83,54	(-) 24,86,46

the year (31 March 2017)

Supplementary

Notes and Comments -

Amount surrendered during

Revenue (Voted)

(i) Expenditure exceeded the grant by ₹ 32,05.47 lakh (actual excess: ₹ 32,05,47,278); the excess requires regularisation.

Nil

(ii) In view of excess in the grant, supplementary provision of $\ref{2}$,63,42.77 lakh proved insufficient and surrender of $\ref{1}$,19,99.32 lakh proved injudicious.

(iii) Excess occurred mainly under:

Total grant Actual Excess (+)
Head expenditure Saving (-)
(₹ in lakh)

2225 Welfare of Scheduled Castes, Scheduled Tribes, Other Backward Classes and Minorities

- 01 Welfare of Scheduled Castes
- 277 Education

Plan STATE PLAN (ANNUAL PLAN & XII TH PLAN)

1. SP015 Scheme for Development of Scheduled Castes (Central Share) (OCASPS) [SC]

O 1,30,00.00
S 51,04.07
R (-) 0.12 1,81,03.95 2,17,66.11
$$+36,62.16$$

Augmentation of fund through supplementary provision obtained in March 2017 was stated to be required for Development of Scheduled Castes. Reasons for reduction of fund through reappropriation / surrender and final excess have not been intimated (July 2017).

2225 Welfare of Scheduled Castes, Scheduled Tribes, Other Backward Classes and Minorities

- 80 General
- 800 Other Expenditure

Plan STATE PLAN (ANNUAL PLAN & XII TH PLAN)

2. SP041 Procurement and Distribution of Bi-Cycle to General Category Students [SC]

Augmentation of fund through supplementary provision obtained in March 2017 was stated to be required for Procurement and Distribution of Bi-cycle to General Category Students. Reasons for enhancement of fund and final excess have not been intimated (July 2017).

]	Head	Total gra	ınt	Actual expenditure (₹ in lakh)	Excess (+) Saving (-)
	2225	Welfare of Scheduled Castes, Scheduled Tribes, Backward Classes and Minorities	Other		
	01	Welfare of Scheduled Castes			
	800	Other Expenditure			
	Plan	STATE PLAN (ANNUAL PLAN & XII TH PLA	.N)		
3. \$	SP012	Infrastructure Development Programme [SC]			
		$ \begin{array}{ccc} O & & 17,00.00 \\ R & & 2,92.46 \end{array} $:6	19,78.85	(-) 13.61
		Reasons for enhancement of fund by way of re-appead have not been intimated (July 2017).	ropriation / surre	nder and final saving	in the sub-
	2225	Welfare of Scheduled Castes, Scheduled Tribes, Backward Classes and Minorities	Other		
	03	Welfare of Backward Classes			
	277	Education			
	Plan	STATE PLAN (ANNUAL PLAN & XII TH PLA	.N)		
4. \$	SP003	Pre-metric Scholarship to OBC Students [SC]			
		O 13,00.00 $\left.\begin{array}{cc} 13,00.00 \\ R & 10,35.27 \end{array}\right\}$	2.7	49,98.06	+26,62.79
		teasons for enhancement of fund through re-approduly 2017).	priation and final	excess have not been	n intimated
	2225	Welfare of Scheduled Castes, Scheduled Tribes, Backward Classes and Minorities	Other		
	80	General			
		Other Expenditure	NI		
5 9		STATE PLAN (ANNUAL PLAN & XII TH PLA Setting up of Mangar Development Board for the M			
J. 1	31 032	West Bengal [SC]	tungur people of		40.00
6 9	SD024	• Setting up of West Bengal Khambu Rai Developme	ont Board (SC)	10,00.00	+10,00.00
0. 1	JI UJ4			9,80.00	+9,80.00
7. \$	SP042	West Bengal Gurung Development & Cultural Boa	rd (SC)		
				10,00.00	+10,00.00
		Reasons for incurring expenditure without budget			e not been
		ntimated (July 2017) Sub-head at Sl. No. 7 attracts			

intimated (July 2017). Sub-head at Sl. No. 7 attracts the criteria of New Services.

(iv) Excess mentioned above was partly off-set by saving mainly under :

Head		Total grant	Actual expenditure (₹ in lakh)	Excess (+) Saving (-)		
2225	Welfare of Scheduled Castes, Scho Backward Classes and Minorities					
80	General					
001	Direction and Administration					
Non Plan						
8. 001	Headquarters Establishment [SC] O 4,86.16	5,29.27	4,06.11	(-) 1,23.16		
	R 43.11					
2225	Enhancement of fund by way of respect intimated (July 2017).		d final saving in the su	ıb-head have not		
2225 01 793	Welfare of Scheduled Castes, Scho Backward Classes and Minorities Welfare of Scheduled Castes Special Central Assistance for Scho		an			
Plan	CENTRAL SECTOR (NEW SCI Programme for Development of Sch	HEMES)				
	O 33,30.00	33,30.00		(-) 33,30.00		
	Reasons for non-utilisation of entir (July 2017).	re budgeted fund in the ab	ove sub-heads have no	ot been intimated		
2225	Welfare of Scheduled Castes, Scheduled Tribes, Other Backward Classes and Minorities					
01	Welfare of Scheduled Castes					
277 Non Plan	Education					
10. 003	Hostel Charges [SC]					
	O $18,01.95$ R $(-) 3,06.70$	14,95.25	13,78.47	(-) 1,16.78		
11. 004	Scholarships to Students Reading in	Post-Secondary Stage etc. [SC1			
	Ο 1,00,00.00			() 99 (0		
	R (-) 15,55.82	84,44.18	83,55.49	(-) 88.69		
12. 007	Maintenance of Ashram Hostels [SC]					
	O 23,10.00	3,31.78	2,88.21	(-) 43.57		
	R (-) 19,78.22	3,31.76	2,00.21	(-) 43.37		
	STATE PLAN (ANNUAL PLAN & Hostel Charges [SC]	λ XII TH PLAN)				
	O 30,00.00					
	R $(-) 3,00.00$	27,00.00	20,45.78	(-) 6,54.22		

Head		Total grant	Actual expenditure (₹ in lakh)	Excess (+) Saving (-)
14. SP016	Sikhshashree [SC] O	1,00,10.26	96,87.87	(-) 3,22.39
Plan	Other Expenditure STATE PLAN (ANNUAL PLAN & Scheme for Giving Relief to the Victin O 1,65.00 R (-) 1,23.44		40.81	(-) 0.75
03 277 Non Plan 16. 001	Welfare of Backward Classes Education Post Matric Scholarship to OBC Stude O 10,20.00 R (-) 3,40.08	ents 6,79.92	6,64.84	(-) 15.08
17. SP005	STATE PLAN (ANNUAL PLAN & Scheme for Development of Other Bacdenotified, nomadic and semi-nomadic (OCASPS) [SC] O 99,30.00 R (-) 19,67.54	ckward Classes and	75,69.19	(-) 3,93.27
80 001 Non Plan 18. 002	General Direction and Administration District Organisation [SC] O 45,46.77 R (-) 3,65.12	41,81.65	37,30.03	(-) 4,51.62

Head		Total grant	Actual expenditure (₹ in lakh)	Excess (+) Saving (-)
800	Other Expenditure			
Plan	STATE PLAN (ANNUAL PLA	AN & XII TH PLAN)		
19. SP004	Education Maintenance of Gov	vt. Managed Hostels [SC]		
	O 3,00.00 R (-) 2,35.56	64.44	63.93	(-) 0.51
20. SP011	Education - Additional Financial Hostellers [SC] O 20,00.00 R (-) 4,27.56	Assistance to Post-Matric 15,72.44	15,72.13	(-) 0.31
	R (-) 4,27.56	10,72.11	10,72.15	()

Reasons for reduction of fund by way of re-appropriation / surrender and final saving have not been intimated (July 2017).

2225 Welfare of Scheduled Castes, Scheduled Tribes, Other Backward Classes and Minorities

80 General

800 Other Expenditure

Plan STATE PLAN (ANNUAL PLAN & XII TH PLAN)

21. SP014 Education - Additional Benefit for Post-Matric Hosteller Reading in Classes XI & XII [SC]

Reasons for reduction of fund by way re-appropriation /surrender and non-utilisation of residual fund have not been intimated (July 2017).

2225 Welfare of Scheduled Castes, Scheduled Tribes, Other Backward Classes and Minorities

03 Welfare of Backward Classes

277 Education

Plan STATE PLAN (ANNUAL PLAN & XII TH PLAN)

22. SP002 Construction of Central Hostels for OBCs [SC]

Reasons for reduction of fund through re-appropriation / surrender on the basis of actual expenditure have not been intimated (July 2017).

Head	То	tal grant	Actual expenditure (₹ in lakh)	Excess (+) Saving (-)
2225	Welfare of Scheduled Castes, Scheduled T Backward Classes and Minorities	ribes, Other		
01	Welfare of Scheduled Castes			
277	Education			
Plan	STATE PLAN (ANNUAL PLAN & XII TI	H PLAN)		
23. SP018	Procurement and Distribution of Bi-cycle to Students[SC]	Scheduled Castes		
	O 4,00.00 R (-) 4,00.00			
02	Welfare of Scheduled Tribes			
277	Education			
Plan	STATE PLAN (ANNUAL PLAN & XII TI	H PLAN)		
24. SP023	Procurement and Distribution of Bi-Cycle to Students [SC] O 4,00.00 R (-) 4,00.00	Schedule Tribes		

	Head	Total grant	Actual expenditure (₹ in lakh)	Excess (+) Saving (-)
		03 Welfare of Backward Classes 277 Education		
	Plan	lan STATE PLAN (ANNUAL PLAN & XII TH PLAN)		
25.	SP007	07 Scheme for Development of Economically Backward Classes (EBCs) (Central Share) (OCASPS) [SC]		
		O 32,50.00 R $(-)$ 32,50.00 \cdot	••	••
26.	SP008	O8 Procurement and Distribution of Bi-cycles to Other Backward Classes Students [SC] O 4 00 00		
		$ \begin{array}{ccc} O & 4,00.00 \\ R & (-) 4,00.00 \end{array} $		
	04	The Grane of Hamor titles		
		77 Education		
27.		IN STATE PLAN (ANNUAL PLAN & XII TH PLAN) Procurement and distribution of Bi-cycle to Minorities student [SC] O 4,00.00 R (-) 4,00.00	··	
		0 General		
	800	00 Other Expenditure		
28.		an STATE PLAN (ANNUAL PLAN & XII TH PLAN) 30 Ambedkar Centre of Excellence (ACE) (SC)		
		O 5,50.00 R (-) 5,50.00		

Reasons for withdrawal of entire funds by way of re-appropriation in the above sub-heads have not been intimated (July 2017).

Revenue (Charged)

(i) Entire budget provision of \mathcal{F} 5.00 lakh in the appropriation was un-utilised and un-surrendered during the year.

(i) The grant closed with a saving of ₹ 24,86.46 lakh (69.65 per cent of budget provision).

(ii) No portion of saving of ₹. 24,86.46 lakh was surrendered by the department during the year.

Capital (Voted)

		(iii) Saving	g occurred mainly unde	r:		,		
	Head	. , ,	•	Total grant	Actual expenditure (₹ in lakh)	Excess (+) Saving (-)		
	4225		tlay on Welfare of Scl er Backward Classes	heduled Castes, Scheduled and Minorities				
	<i>01</i> 283	Welfare of S Housing	Scheduled Castes					
	Plan	STATE PL	AN (ANNUAL PLAN	& XII TH PLAN)				
29.	SP001	Construction Yojana	n of Hostels under Bab	u Jagjivan Ram Chhatravas				
		O	13,20.00	13,20.00	••	(-) 13,20.00		
		Reasons fo (July 2017)		ntire budgeted fund in the above	sub-heads have no	t been intimated		
	4225		Capital Outlay on Welfare of Scheduled Castes, Scheduled Tribes, Other Backward Classes and Minorities					
	01	Welfare of S	Scheduled Castes					
	190	Investments	in Public Sector and C	Other Undertakings				
	Plan	STATE PL	AN (ANNUAL PLAN	& XII TH PLAN)				
30.	SP001			West Bengal Scheduled Castes and Finance Corporation [SC]				
		O	6,00.00	6,00.00	4,50.00	(-) 1,50.00		
	277	Education						
	Plan	STATE PL	AN (ANNUAL PLAN	& XII TH PLAN)				
31.	SP001	Construction	n of Hostels for School	S				
		O	5,00.00	5,00.00	19.65	(-) 4,80.35		
	283	Housing						
	Plan	STATE PL	AN (ANNUAL PLAN	& XII TH PLAN)				
32.	SP002	Construction Yojana (Stat		Babu Jagjivan Ram Chhatravas				
		O	3,00.00	3,00.00	1,38.40	(-) 1,61.60		
	03	Welfare of E	Backward Classes					
	190	Investments	in Public Sector and C	Other Undertakings				
	Plan	STATE PL	AN (ANNUAL PLAN	& XII TH PLAN)				
33.	SP001			the Share Capital of the West oment and Finance Corporation				
		0	5,50.00	5,50.00	4,12.50	(-) 1,37.50		

Head			Total grant	Actual expenditure (₹ in lakh)	Excess (+) Saving (-)		
277	Education						
Plan	STATE PL	AN (ANNUAL PLAN & XI	I TH PLAN)				
34. SP001	Construction	n of Hostels for OBC for Boy	ys and Girls (State Share)	[SC]			
	О	3,00.00	3,00.00	62.99	(-) 2,37.01		
	Reasons for saving in the above sub-heads have not been intimated (July 2017).						
		-					

Section and Major Head	Total grant or appropriation	Actual expenditure (₹ in thousand)	Excess (+) Saving (-)
REVENUE -		(Vin thousand)	
Major Head			
2049 Interest Payments			
2216 Housing			
2250 Other Social Services			
2401 Crop Husbandry			
2404 Dairy Development			
2425 Co-operation			
2515 Other Rural Development Pr	rogrammes		
3451 Secretariat-Economic Service	es		
Voted -			
	3,88,78,25	2,63,21,73	(-) 1,25,56,52
Original $3,64,02,62$ Supplementary $24,75,63$,, ,·-	() , -,,-
Amount surrendered during the year (31 March 2017)			Nil
Charged - Original 2,50,00 Supplementary	2,50,00	52,74	(-) 1,97,26
J			Nil
Amount surrendered during the year (31 March 2017)			1411
CAPITAL -			
Major Head			
4216 Capital Outlay on Housing			
4250 Capital Outlay on Other Soc	ial Services		
4425 Capital Outlay on Co-operat	ion		
6003 Internal Debt of the State Go			
6250 Loans for Other Social Servi	ces		
6425 Loans for Co-operation			
-			
Voted - Original 13,62,37	2,33,47,37	2,26,89,89	() 6 57 10
Original 13,62,37 Supplementary 2,19,85,00	2,33,47,37	2,20,89,89	(-) 6,57,48
Amount surrendered during the year (31 March 2017)			Nil
Charged -			
Original 5,50,00	5,50,00	1,84,52	(-) 3,65,48
Supplementary J Amount surrendered during			Nil
the year (31 March 2017)			

Notes and Comments -

O

47,50.00

Revenue (Voted)

- (i) In view of overall saving of ₹ 1,25,56.52 (32.30 per cent of total budget provision) in the grant, supplementary provision of ₹ 24,75.63 lakh obtained in March 2017 proved to be unjustified.
- (ii) No portion of saving of ₹ 1,25,56.52 lakh has surrendered by the department during the year.
- (iii) Similar saving occurred and remained un-surrendered to the grant during the last five years as under:

	Sav	ing
Year	Amount	Percentage
	(₹ in lakh)	
2015-2016	69,23.76	19.64
2014-2015	1,55,22.80	44.07
2013-2014	1,39,84.95	46.18
2012-2013	138,39.42	43.99
2011-2012	99,06.54	43.69

(iv) Saving occurred mainly under:

	Head			Total grant	Actual expenditure	Excess (+) Saving (-)	
	2425	Co-operati	on		(₹ in lakh)		
	00						
	106	Assistance	to Multipurpose Rural (Co-operatives			
	Plan	STATE PI	LAN (ANNUAL PLAN	& XII TH PLAN)			
1.	SP022	Developme [CO]	1 0	l Marketing Society (NCDC)			
		O	5,50.00	5,50.00	••	(-) 5,50.00	
		Assistance	to Credit Co-operatives	:			
No	n Plan						
2.	045		bvention to Co-operativ s to Farmers [CO]	e Banks relating to Financing to			
		O	3,63.83	3,63.83	••	(-) 3,63.83	
	108	Assistance	to other Co-operatives				
No	n Plan						
3.	009		nt, Processing and Supp Variety by BENFED [Co	oly of Parboiled Levy Rice of O]			
		O	1,85.64	1,85.64	••	(-) 1,85.64	
		Reasons for (July 2017).		re budgetary fund in the above s	ub-heads have not	been intimated	
	2401	Crop Husl	bandry				
	00						
	800	Other Expe	Other Expenditure				
	Plan	STATE PI	LAN (ANNUAL PLAN	& XII TH PLAN)			
4.	SP011		Additional Central Assistance Scheme under Rastriya Krishi Vikash Yojana [CO]				
		O	47,50.00	47,50.00	7,05.00	(-) 40,45.00	
5.	SP025	Scheme un (RKVY)[C		kash Yojana (State Share)			

4,65.00

(-)42,85.00

Head			Total grant	Actual expenditure (₹ in lakh)	Excess (+) Saving (-)
2425	Co-operation	on			
00					
001	Direction ar	nd Administration			
Non Plan					
6. 001	Direction as	nd Administration [CO]			
	O	42,59.88	42,59.88	38,61.73	(-) 3,98.15
003	Training				
Non Plan					
7. 001	Expansion of	of Co-operative Training and	l Education [CO]		
	O	7,34.29	7,34.29	6,05.46	(-) 1,28.83
101	Audit of Co	o-operatives			
Non Plan					
8. 001		o-operatives [CO]			
	O	29,60.19	29,60.19	24,25.38	(-) 5,34.81
105	Information	and Publicity			
		AN (ANNUAL PLAN & X	*		
9. SP002	Computeris [CO]	ed Management of Co-opera	itive Data and Records		
	O	1,50.00	1,50.00	46.35	(-) 1,03.65
106	Assistance t	to Multipurpose Rural Co-op	peratives		
Plan	STATE PL	AN (ANNUAL PLAN & X	II TH PLAN)		
10. SP027	Constructio (RIDF) [CC	on of godowns/cold storages/j	processing units under RIDF		
	O	50,00.00	50,00.00	25,00.00	(-) 25,00.00
107	Assistance t	to Credit Co-operatives			
		AN (ANNUAL PLAN & X			
11. SP001	Special Bad Banks [CO]	l Debt Reserve (Risk Fund) (]	of Central Co-operative		
ar.o.a	0	8,40.00	8,40.00	7,56.00	(-) 84.00
12. SP007	[CO]	l Debt Reserve (Risk Fund) (() 1 (0 00
	O	16,80.00	16,80.00	15,12.00	(-) 1,68.00
	Assistance t	to other Co-operatives			
Non Plan	Cmamba da C	a an amatica Castistica Co. E. I	on a second of Figure 1 are a second		
13. 007		o-operative Societies for Enl ployees [CO]	nancement of Emoluments		
	О	7,55.79	7,55.79	4,38.42	(-) 3,17.37

]	Head			Total grant	Actual expenditure (₹ in lakh)	Excess (+) Saving (-)
14.	011			oply of Parboiled Levy Rice of nisations (CONFED) [CO]		
		O	3,25.00	3,25.00	1,49.52	(-) 1,75.48
	2515	Other Rur	al Development Progr	rammes		
	00					
	102	Community	Development			
	Plan					
15.	014		_	ration Department [CO]		
		О	15,79.34	15,79.34	13,08.60	(-) 2,70.74
	3451	Secretariat	t-Economic Services			
	00					
	090	Secretariat				
Non	Plan					
16.	007	Departmen	t of Co-operation [CO]			
		О	4,76.99	4,76.99	3,89.65	(-) 87.34

Reasons for saving in the above sub-heads have not been intimated (July 2017).

(v) Excess occurred mainly under:

Head		Total grant	Actual expenditure (₹ in lakh)	Excess (+) Saving (-)
2425	Co-operation			
00				
107	Assistance to Credit Co-opera	tives		
Plan	STATE PLAN (ANNUAL P	LAN & XII TH PLAN)		
. SP004	Strengthening of Central Co-o	perative Banks [CO]		
	O 7,00.00	11,12.64	35,90.39	+24,77.75
	$S = \{4,12.64\}$			

Augmentation of fund by supplementary provision obtained in March 2017 was stated to be required for strengthening of Central Co-operative Banks. Reasons for final excess have not been intimated (July 2017).

Revenue (Charged)

17.

(i) No portion of saving of $\ref{1,97.26}$ lakh (78.90 per cent of budget provision) in the appropriation was surrendered by the department during the year. Similar non-surrender of fund was noticed in the appropriation since 2010-2011.

(ii) Saving occurred mainly under:

Н	ead			Total appropriation	Actual expenditure (₹ in lakh)	Excess (+) Saving (-)		
2	2049	Interest Pay	rments					
	01	Interest on I	nternal Debt					
	200	Interest on C	interest on Other Internal Debts (Charged)					
Non 1	Plan							
18.	029	Loans from 1	NCDC [CO]					
		0	2,00.00	2,00.00	44.27	(-) 1,55.73		
19.	030	Loans from National Bank for Agriculture & Rural Development (NABARD) [CO]						
		O	50.00	50.00	8.47	(-) 41.53		

Reasons for saving in the above sub-heads have not been intimated (July 2017).

Capital (Voted)

(i) Though grant closed with a saving of ₹ 6,57.48 lakh which is less than 5 per	cent (actual: 2.82 per
cent), some remarkable variations are noticed in some sub-heads	

(ii) Saving occurred mainly under:

Head			Total grant	Actual expenditure (₹ in lakh)	Excess (+) Saving (-)
4425	Capital Ou	ıtlay on Co-operat	tion		
00					
106	Investments	s in Multi-Purpose	Rural Co-operatives		
Plan	STATE PL	LAN (ANNUAL P	LAN & XII TH PLAN)		
20. SP032	_	Co-operatives D and Cold Storages	evelopment of Processing Co- [CO]		
	O	1,12.00	1,12.00		(-) 1,12.00
6425	Loans for 6	Co-operation			
00					
106	Loans to M	Iultipurpose Rural (Cooperatives		
Plan	STATE PL	LAN (ANNUAL P	LAN & XII TH PLAN)		
21. SP016		Co-operatives Loves and Cold Storage	oans for Development of Processing ges [CO]		
	O	1,12.00	1,12.00	••	(-) 1,12.00

Reasons for non-utilisation of entire budgeted fund in the above sub-heads have not been intimated (July 2017)

4425 Capital Outlay on Co-operation

00

001 Direction and Administration

Plan STATE PLAN (ANNUAL PLAN & XII TH PLAN)

22. SP001 Construction of Office Buildings [CO]

O 5,00.00 5,00.00 3,84.68 (-) 1,15.32

Reasons for saving in the above sub-head have not been intimated (July 2017).

Capital (Charged)

- (i) No portion of saving of ₹3,65.48 lakh (66.45 per cent of budget provision) was surrendered by the department during the year.
- (ii) Similar non-surrender of fund was noticed in the grant since 2010-2011.
- (iii) Saving occurred mainly under:

Head			Total appropriation	Actual expenditure (₹ in lakh)	Excess (+) Saving (-)
6003	Internal De	bt of the State G	overnment		
00					
105	Loans from Developmen		c for Agricultural and Rural		
Non Plan					
23. 002	Loans from Bank of Indi		cultural Credit Fund of the Reserve	e	
	0	50.00	50.00	22.45	(-) 27.55
108	Loans from	National Co-oper	ative Development Corporation		
Non Plan					
24. 003	Loans from	National Co-oper	ative Development Corporation [C	O]	
	0	5,00.00	5,00.00	1,62.07	(-) 3,37.93

Reasons for saving in the above sub-heads have not been intimated (July 2017).

54

Section	and Major Head		al grant or ropriation	Actual expenditure (₹ in thousand)	Excess (+) Saving (-)
Amo	Head Stationery and Pr Industries Non-ferrous Minit Secretariat-Econo Other General Ec inal olementary ount surrendered during	ng and Metallurg mic Services	gical Industries 8,20,39,59	(₹ in thousand)	(-) 1,52,71,06 2,35,42,82
CAPIT Major 4059 4407 4551 4857 4860 4885 6003 6407 6551 6857 6860 6885 7465	Capital Outlay on Other Capital Outlay on Other Capital Outlay on Internal Debt of the Loans for Plantate Loans for Chemic Loans for Consun Other Loans to In Loans for General	Plantations Hill Areas Chemicals and I Consumer Indu tlay on Industrie he State Governa ions eas al and Pharmace her Industries dustries and Mir	stries s and Minerals nent eutical Industries		
Amo	inal plementary punt surrendered during lear (31 March 2017)	64,96,04 70,71,97	1,35,68,01	68,82,02	(-) 66,85,99 43,44,32
Orig Sup _l Amo		2,00,00	2,00,00		(-) 2,00,00 2,00,00

Notes and Comments -Revenue (Voted)

- (i) The grant closed with a saving of ₹ 1,52,71.06 lakh (18.61 per cent of the budget provision) during the
- (ii) In view of saving of ₹ 1,52,71.06 lakh in the grant, surrender of ₹ 2,35,42.82 lakh by the department during the year proved unjustified.
- (iii)) Similar saving was noticed in the grant during last five years as under:

0	-
Savin	g
Amount (₹ in lakh)	Percentage
2,55,62.41	32.09
2,52,85.77	35.10
1,75,59.18	28.74
1,08,43.96	20.19
1,07,23.35	26.10
nder :	
Total grant	Actu
	Amount (₹ in lakh) 2,55,62.41 2,52,85.77 1,75,59.18 1,08,43.96 1,07,23.35 nder:

(iv) Savi

Head		Total grant	Actual expenditure	Excess (+) Saving (-)
2852	Industries		•	
80	General		(₹ in lakh)	
102	Industrial Productivity			
Plan	STATE PLAN (ANNUAL PLAN &	x XII TH PLAN)		
. SP006	Infrastructure Development for Trade	e, Commerce and Industries		
	O 30,00.00 R (-) 23,75.61	6.24.39	6.24.39	
	R (-) 23,75.61	0,21.59	0,2 1.37	••

Plan STATE PLAN (ANNUAL PLAN & XII TH PLAN)

2. SP009 New Incentive Scheme for Encouraging the Setting up of New Industrial Units [CI]

O 3,50,00.00

800 Other Expenditure

(-) 87,50.00

2,62,50.00

2,62,50.00

Reasons for reduction of fund based on actual expenditure in the above cases have not been intimated (July 2017).

2058 Stationery and Printing

00

1.

103 Government Presses

Plan STATE PLAN (ANNUAL PLAN & XII TH PLAN)

3. SP001 Modernisation of Machinery of W. B. Govt. Press, Alipore [CI]

2,59.40 (-) 1,69.45 O R

89.95

5.79

(-)84.16

4. SP006 Renovation and Modernisation of Paper Store Godown at Stationary Office [CI]

1,00.00 O (-) 94.06 5.94 4.15 (-)1.79R

Head	Т	otal grant	Actual expenditure (₹ in lakh)	Excess (+) Saving (-)
5. SP007	Modernisation of Kadapara Press [CI]			
	O 1,07.60 R (-) 96.78	10.82	7.90	(-) 2.92
2052				
	Industries			
	General Other Francisco			
	Other Expenditure	THE THE DE AND		
	STATE PLAN (ANNUAL PLAN & X State Govt.'s Grants for Industrial Promo			
0. 51 002	O 20,00.00 R (-) 14,49.51	5,50.49	5,45.55	(-) 4.94
7. SP007	Setting up of different Industrial Parks [CI]		
	O 70,00.00 R (-) 35,88.06	34,11.94	3,69.94	(-) 30,42.00
8. SP024	Maintenance of Office Premises of Com Department at 4, Abanindranath Tagore Kolkata [CI]			
	O 4,00.00 R (-) 1,00.00	3,00.00	1,27.31	(-) 1,72.69

Reasons for reduction of fund by way of surrender/re-appropriation and final saving in the above sub-heads have not been intimated (July 2017).

]	Head			Total grant	Actual expenditure (₹ in lakh)	Excess (+) Saving (-)
	2058	Stationery a	and Printing			
	00					
	103	Government	t Presses			
Nor	Plan					
9.	001	West Benga	al Government Press Alip	oore [CI]		
		O	25,25.74	25,25.74	18,69.41	(-) 6,56.33
10.	003	Secretary to	Governor's Press [CI]			
		O	90.40	90.40	4.90	(-) 85.50
	2852	Industries				
	80	General				
	001	Direction an	nd Administration			
Nor	Plan					
11.	001	Directorate	of Industries [CI]			
		O	4,58.62	4,58.62	3,68.31	(-) 90.31
		Secretariat-	-Economic Services			
	00					
	090	Secretariat				
Nor	Plan					
12.	013	Department	of Commerce and Indus	tries [CI]		
		O	9,03.13	9,03.13	8,06.44	(-) 96.69

Reasons for saving in the above sub-heads have not been intimated (July 2017).

	Head	Total grant	Actual expenditure (₹ in lakh)	Excess (+) Saving (-)
	2852	Industries		
	80	General		
	003	Industrial Education-Research and Training		
	Plan	STATE PLAN (ANNUAL PLAN & XII TH PLAN)		
13.	SP003	Setting up Extension Central of the Central Institute of Plastics Engineering and Tools		
		$ \begin{array}{ccc} O & 3,00.00 \\ R & (-)3,00.00 \end{array} $		
	2852	Industries		
	80	General		
	796	Tribal Areas Sub-Plan		
	Plan	STATE PLAN (ANNUAL PLAN & XII TH PLAN)		
14.	SP001	New Incentive Scheme for encouraging the setting up of New Industrial Units		
		O 5,00.00 R (-) 5,00.00		
	797	Transfer To/Form Reserve Funds and Deposit Account		
	Plan	STATE PLAN (ANNUAL PLAN & XII TH PLAN)		
15.	SP001	West Bengal Compensatory Entry Tax Fund (WBCETF) [CI]		
		O 75,00.00 R (-) 75,00.00	••	
	800	Other Expenditure		
	Plan	STATE PLAN (ANNUAL PLAN & XII TH PLAN)		
16.	SP003	State Govt.'s Grant for Promotion of Industrial Infrastructure [CI]		
		O 3,00.00 R (-) 3,00.00	••	

Head		Total grant	Actual expenditure (₹ in lakh)	Excess (+) Saving (-)
17. SP013	Schemes for Critical Infrastructural Su Sector	pport in Natural Gas/CBM		
	O 3,00.00 R (-) 3,00.00			•
18. SP022	Incentive to Industrial Units in Lieu of [CI]	Power Tariff Concession		
	O 4,50.00 R (-) 4,50.00			
19. SP025	Incentive Scheme for setting up new In Compensatory Entry Tax Fund (WBC)		gal	
	O 75,00.00 R (-) 75,00.00	••		
	Reasons withdrawal of entire fund throubeen intimated (July 2017).	ugh re-appropriation /surre	nder in the above sub-	heads have not
	(v) Excess occurred mainly under:			
Head		Total grant	Actual expenditure (₹ in lakh)	Excess (+) Saving (-)
2852	Industries			
80	General			
003	Industrial Education-Research and Tra	ining		
Plan	STATE PLAN (ANNUAL PLAN &	XII TH PLAN)		
20. SP004	Grants for Participation in Trade Fair I	ndustrial Exhibition etc. [C	CI]	
	O 5,00.00 R 9,40.00	14,40.00	41,81.50	+27,41.50
21. SP007	Grants by the State Government to WE Maintenance of Milan Mela Complex			
	O 1,68.39 R 23,75.61	25,44.00	1,00,44.00	+75,00.00

not been intimated (July 2017).

Reasons for enhancement of fund by way of re-appropriation and final excess in the above cases have

Head	Т	otal grant	Actual expenditure (₹ in lakh)	Excess (+) Saving (-)
2852	Industries			
80	General			
003	Industrial Education-Research and Train	ing		
Non Plan				
22. 002	Technical and Industrial Schools and Co	lleges [CI]		
	O 5.44	5.44	1,48.48	+1,43.04
	Reasons for excess have not been intim	ated (July 2017).		
<i>80</i> 800	Industries General Other Expenditure STATE PLAN (ANNUAL PLAN & X	II TH PLAN)		
	Grants to WBIDC for Development of I		ıl	
	Growth [CI] O 1,00,00.00 R 68,38.00	1,68,38.00	1,68,38.00	
	Reasons for enhancement of fund based of	on actual expenditure have	e not been intimated (Ju	uly 2017).
2058 00	Stationery and Printing			
	Purchase and Supply of Stationery Store	S		
Non Plan 24. 001	Stationery Offices and Stores [CI]			
	O 33.13 R $(-) 22.00$	11.13	1,83.75	+1,72.62

Total grant Actual Excess (+) expenditure Saving (-) Head (₹ in lakh)

2852 Industries

- 06 Engineering Industries
- 103 Other Engineering Industries

Plan STATE PLAN (ANNUAL PLAN & XII TH PLAN)

25. SP002 Assistance for developing Export Infrastructure & other allied activities in the State (ASIDE) (State Share) [CI]

> O R (-) 12.50

37.50 22,67.20 +22,29.70

Reasons for reduction of fund by way of re-appropriation/surrender and final excess have not been intimated (July 2017).

Capital (Voted)

- (i) In view of overall saving of ₹ 66,85.99 lakh in the grant (49.28 per cent of total budget provision), supplementary provision of ₹ 70,71.97 lakh proved un-necessary.
- (ii) Out of total saving of ₹ 66,85.99 lakh in the grant, the department surrendered an amount of ₹ 43,44.32 lakh during the year.
- (iii) Similar saving was noticed in the grant during last five years as under:

	Saving		
Year	Amount (₹in lakh)	Percentage	
2015-2016	45,30.63	52.25	
2014-2015	45,61.83	25.97	
2013-2014	60,86.80	33.58	
2012-2013	26,27.84	64.13	
2011-2012	79,49.23	79.15	

(iv) Saving occurred mainly under:

	TD 4.1	Actual	Excess (+)
Head	Total grant	expenditure	Saving (-)
11000		(₹ in lakh)	

6885 Other Loans to Industries and Minerals

60 Others

800 Other Loans

Plan STATE PLAN (ANNUAL PLAN & XII TH PLAN)

26. SP007 Loans to District Magistrates as a Corpus Fund for preparation of

Mine Plan and others

15,32.00

15,32.00

(-) 15,32.00

Creation of fund through supplementary provision obtained in March 2017 was stated to be required for providing Loans to District Magistrate as a Corpus Fund for preparation of Mine Plan and others. Reasons for non-utilisation of entire fund have not been intimated (July 2017).

Head	Total grant	Actual expenditure (₹ in lakh)	Excess (+) Saving (-)
4857	Capital Outlay on Chemicals and Pharmaceutical Industri	ies	
02	Drugs and Pharmaceutical Industries		
190	Investments in Public Sector and Other Undertakings		
Plan	STATE PLAN (ANNUAL PLAN & XII TH PLAN)		
27. SP001	West Bengal Pharmaceutical & Phytochemical Development Corporation [CI]		
	O 2,00.00		
	O $2,00.00$ R $(-) 2,00.00$		••
	Reasons for surrender of entire fund have not been intimated (J	(uly 2017).	
7465	Loans for General Financial and Trading Institutions		
102	Trading Institutions		
Non Plan			
28. 001	Loans to West Bengal Mineral Development and Trading Corporation [CI]		
			(-) 5,23.80
	O 5,78.00 R 5,23.80		(-) 3,23.00
	Reasons for reduction of fund by way of re-appropriation / si fund have not been intimated (July 2017).	urrender and non-utilisation	on of residual
4860	Capital Outlay on Consumer Industries		
60	Others		
600	Others		
	STATE PLAN (ANNUAL PLAN & XII TH PLAN)		
29. SP011	Greater Calcutta Gas Supply Corporation Ltd. [CI]		
	O 30,87.50		••
	R (-) 30,87.50		

	Head	Total grant	Actual expenditure (₹ in lakh)	Excess (+) Saving (-)	
	6885	Other Loans to Industries and Minerals			
	60	Others			
	800	Other Loans			
		STATE PLAN (ANNUAL PLAN & XII TH PLAN)			
30.	SP006	Loans to West Bengal Industrial Development Corporation Ltd [CI]			
		O 6,00.00 R (-) 6,00.00		••	
		R $(-) 6,00.00 \int$			
	7465	Loans for General Financial and Trading Institutions			
	00				
	102	Trading Institutions			
	Plan	STATE PLAN (ANNUAL PLAN & XII TH PLAN)			
31.	SP001	Loans to W. B. Mineral Development and Trading Corporation [0	CI]		
		O 8,00.00 R (-) 8,00.00	••		
		R $(-)$ 8,00.00			

Reasons for withdrawal of entire fund through re-appropriation /surrender in the above sub-heads have not been intimated (July 2017).

(v) Excess occurred mainly under: Actual Excess (+) **Total grant** expenditure Saving (-) Head (₹ in lakh) 4059 Capital Outlay on Public Works 01 Office Buildings 051 Construction Plan STATE PLAN (ANNUAL PLAN & XII TH PLAN) 32. SP081 Construction of Auditorium and Conference Hall at Silpa Sadan +1,25.06 1,25.06 Reasons for incurring expenditure without budget provision have not been intimated (July 2017). This attracts the criteria of New Services. Capital (Charged) (i) The entire amount of \mathcal{F} 2,00.00 lakh in the appropriation remained unutilised. Department surrendered the entire saving at the close of the year. (ii) Saving occurred mainly under: Total Actual Excess (+) appropriation expenditure Saving (-) Head (₹ in lakh) 6003 Internal Debt of the State Government 00 109 Loans from Other Institutions Non Plan 019 Loans from W.B. Infrastructure Dev. Fin. Corpn. Ltd. Taken by C & 33. I Department for Installation of CETP at Kolkata Leather Complex [CI] 2,00.00 (-) 2,00.00 0

Reasons for withdrawal of entire fund through surrender in the above sub-head have not been intimated (July 2017).

Grant No. 10 CONSUMER AFFAIRS (All Voted)

Section and Major Head

Total grant

Actual
expenditure

Saving (-)

(₹ in thousand)

REVENUE -

Major Head

2052 Secretariat-General Services

3456 Civil Supplies

3475 Other General Economic Services

Voted -

Original	91,66,90	1,02,99,00	80,21,93	(-) 22,77,07
Supplementary	11,32,10			
Amount surrendered during	-			18,69,74
the year (31 March 2017)				

Notes and Comments -

Revenue (Voted)

- (i) The grant closed with a saving of ₹ 22,77.07 lakh (22.11 per cent of budget provision). Out of total saving, department surrendered of ₹ 18,69.74 lakh during the year.
- (ii) In view of saving of ₹ 22,77.07 lakh, supplementary provision of ₹ 11,32.10 lakh obtained in March 2017 proved unnecessary.
- (iii) Similar saving occurred in the grant during the last five years as under:

	Savin	g
Year	Amount (₹ in lakh)	Percentage
2015-2016	8,51.86	10.68
2014-2015	16,73.38	23.27
2013-2014	11,04.87	16.90
2012-2013	18,01.93	27.92
2011-2012	13,26.84	27.06

(iv) Saving occurred mainly under:

Head	Total grant	Actual	Excess (+)
		expenditure	Saving (-)
		(₹ in lakh)	

3456 Civil Supplies

00

800 Other Expenditure

Plan CENTRAL SECTOR (NEW SCHEMES)

1. CN001 Strengthening of Consumer Disputes Redressal Commission [CA]

S 11,15.25 11,15.25 2,92.12 (-) 8,23.13

Creation of fund by supplementary provision obtained in March 2017 was stated to be required for Strengthening of Consumer Disputes Redressal Commission. Reasons for saving have not been intimated (July 2017).

Grant No. 10 CONSUMER AFFAIRS

Н	Iead	Tota	l grant	Actual expenditure (₹ in lakh)	Excess (+) Saving (-)
	3456	Civil Supplies			
	00				
	104	Consumer Welfare Fund			
Non	Plan				
2.	001	State Matching Liability towards Consumer	Welfare Fund [CA]		
		O 5,01.43 R (-) 5,01.43			
		Reasons for withdrawal of entire fund by w (July 2017).	ay of surrender in the a	bove case have not b	een intimated
	00	Civil Supplies			
	001	Direction and Administration			
Non 3.		Implementation of Consumer Protection Ac State Commission and District Forums [CA			
		O 11,77.23 R (-) 2,67.68	9,09.55	9,90.45	+80.90
		Reasons for withdrawal of fund by way of intimated (July 2017).	re-appropriation/surren	der and final excess l	have not been
	3456	Civil Supplies			
	00				
	001	Direction and Administration			
Non					
4.	004	Directorate of Consumers Affairs [CA]			
		O 17,25.92	14,74.05	14,84.72	+10.67
		R (-) 2,51.87			

Grant No. 10 CONSUMER AFFAIRS

		Total grant	Actual	Excess (+)
Head			expenditure	Saving (-)
			(₹ in lakh)	
800	Other Expenditure			
Non Plan				
5. 007	Awarness Programme related to V Service Act. 2013	West Bengal Right to Public		
	O 8,00.00	5,33.25	5,63.55	+30.30
	O 8,00.00 R (-) 2,66.75	,	,	130.30
Plan	STATE PLAN (ANNUAL PLA	N & XII TH PLAN)		
6. SP007	Setting up and Strengthening of the Affairs	he Directorate of Consumer		
	O 9,50.00	8,43.60	8,48.20	+4.60
	O 9,50.00 R (-) 1,06.40			

Reasons for withdrawal of fund by way of surrender and final excess in the above sub-heads have not been intimated (July 2017).

68

Section and Major Head		Total grant or appropriation	Actual expenditure (₹ in thousand)	Excess (+) Saving (-)		
REVE	NUE -			,		
Major	Head					
2049	Interest Payments	S				
2401	Crop Husbandry					
2551	Hill Areas					
2851	Village and Small	Industries				
3451	Secretariat-Econo	omic Services	S			
Voted	_					
Orig	inal	6,93,12,21	6 04 12 21	4 47 10 95	() 2 47 01 26	
		1,00,00	6,94,12,21	4,47,10,85	(-) 2,47,01,36	
	unt surrendered during ear (31 March 2017)				7,46,22	
Charge		,				
Orig		$\left. \begin{array}{c} 2,00,00\\ 2,16,00 \end{array} \right\}$	4,16,00	4,15,41	(-) 59	
Amo	ount surrendered during year (31 March 2017)	2,16,00 }			Nil	
CAPIT Major						
4851	Capital Outlay on	Village and	Small Industries			
6003	Internal Debt of t	he State Gov	ernment			
6851	Loans for Village	and Small Ir	dustries			
6860	Loans for Consun	ner Industrie	S			
Voted	_					
Origi		2,61,45,55	2,86,75,46	1,54,21,97	() 1 22 52 40	
	lementary	25,29,91	2,80,73,40	1,34,21,97	(-) 1,32,53,49	
	unt surrendered during ear (31 March 2017)				Nil	
Charge Orig		3,00,00				
Supp	plementary	$\left. \begin{array}{c} 3,00,00 \\ 1,29,40 \end{array} \right\}$	4,29,40	4,29,39	(-) I	
	ount surrendered during year (31 March 2017)				Nil	
-	Notes and Comments -					

Notes and Comments - Revenue (Voted)

- (i) In view of overall saving of ₹ 2,47,01.36 lakh (35.59 per cent of total budget provision), supplementary provision of ₹ 1,00.00 lakh obtained in March 2017 proved to be unjustified.
- (ii) Out of total saving of ₹ 2,47,01.36 lakh, an amount ₹ 7,46.22 lakh was surrendered by the department during the year.
- (iii) Similar saving of $\stackrel{?}{\underset{?}{?}}$ 2,16,05.01 lakh (33.51 per cent of budget provision), $\stackrel{?}{\underset{?}{?}}$ 3,55,89.26 lakh (46.52 per cent of budget provision) and $\stackrel{?}{\underset{?}{?}}$ 67,85.52 lakh (16.24 per cent of budget provision) were noticed in the grant during the year 2015-2016, 2014-2015 and 2013-2014 respectively.

	(iv) Saving	occurred mainly und	er:		
Head			Total grant	Actual expenditure (₹ in lakh)	Excess (+) Saving (-)
2851	Village and	l Small Industries			
00					
101	Industrial E	states			
			AN O WILTHING AND		
		•	AN & XII TH PLAN) intenance of existing CETP & its		
1. 31001		Calcutta Leather Con			
	S	1,00.00	1,00.00		(-) 1,00.00
	Up-gradatio	n / Renovation / N	mentary provision obtained in Mar Maintenance of existing CETP a ation of entire budgeted fund have	and its Network a	t Calcutta Leather
2851	Village and	l Small Industries			
00					
	Small Scale				
	Cluster Dev	•	AN & XII TH PLAN) Entry Tax Fund for improvement F) [CS]		
	O	2,00.00	2,00.00	••	(-) 2,00.00
103	Handloom 1	Industries			
Plan	STATE PL	AN (ANNUAL PLA	AN & XII TH PLAN)		
3. SP015	Comprehen	ad Mega Handloom C sive Handloom Clus e) (OCASPS) [CS]	Cluster Project under ter Development Scheme (CHCDS	S)	
	O	10,00.00	10,00.00	••	(-) 10,00.00
4. SP016	Comprehen	nd Mega Handloom C sive Handloom Clus are) (OCASPS) [CS]	ter Development Scheme (CHCDS	S)	
	O	19,62.00	19,62.00	••	(-) 19,62.00
110	Composite	Village and Small In	dustries and Co-operatives		
Non Plan					
5. 006			Special Rebate 10 per cent of the Voof the Accumulative Stock [CS]	⁷ alue	
	O	4,53.87	4,53.87	••	(-) 4,53.87
Plan	STATE PL	AN (ANNUAL PLA	AN & XII TH PLAN)		
6. SP045	Handloom	Export Cluster Devel	opment (State Share) [CS]		
	O	2,00.00	2,00.00	••	(-) 2,00.00
7. SP058	Incentive for Scheme [CS		Inits under the W B Incentive		
	O	1,00.00	1,00.00		(-) 1,00.00
8. SP064	National Ha (OCASPS)		nt Programme (Central Share)		
	0	25,65.00	25,65.00		(-) 25,65.00

Head		Total grant	Actual expenditure (₹ in lakh)	Excess (+) Saving (-)
	51 Village and Small Industries			
00 796	Tribal Areas Sub-Plan			
	STATE PLAN (ANNUAL PLAN	& XII TH PLAN)		
	2 Scheme for Development of Handle Expansion & Promotional Activities	oom Industries through		
	O 4,60.00	4,60.00		(-) 4,60.00
797	Transfer To Reserve Fund/Deposit	Account		
Plan	STATE PLAN (ANNUAL PLAN	& XII TH PLAN)		
10. SP001	West Bengal Compensatory Entry [CS]	Tax Fund (WBCETF) (WB	ETF)	
	O 72,00.00	72,00.00	••	(-) 72,00.00
	Reasons for non-utilisation of entir (July 2017).	re budgeted fund in the ab	ove sub-heads have no	t been intimated
2851	Village and Small Industries			
00				
103	Handloom Industries			
Plan	STATE PLAN (ANNUAL PLAN	& XII TH PLAN)		
11. SP008	Scheme for Development of Handle Expansion and Promotional Activit			
	O 77,80.00 R (-) 6,00.98	71,79.02	65,73.51	(-) 6,05.51
	Reasons for reduction of fund by vintimated (July 2017).	way of re-appropriation/su	rrender and final saving	g have not been

Head		Total grant	Actual expenditure (₹ in lakh)	Excess (+) Saving (-)
2851	Village and Small Industries			
00				
110	Composite Village and Small Industrial	tries and Co-operatives		
Plan	STATE PLAN (ANNUAL PLAN	& XII TH PLAN)		
	Handloom Cluster Development (St			
	O 6,10.00			
	R $(-)$ 88.00	5,22.00	5,09.68	(-) 12.32
	Reasons for reduction of fund by way	y of surrender and final sav	ring have not been intim	ated (July 2017).
2401	Crop Husbandry			
00				
119	Horticulture and Vegetable Crops			
	STATE PLAN (ANNUAL PLAN	· · · · · · · · · · · · · · · · · · ·		
13. SP050	Backward Region Grant (Special) fo		4 00 00	/ \
700	O 15,20.00	15,20.00	1,00.00	(-) 14,20.00
	Special Component Plan for SC STATE PLAN (ANNUAL PLAN of	& XII TH PLAN)		
	Backward Region Grant (Special) f	*		
- 11 2- 17 1	O 4,50.00	4,50.00	84.00	(-) 3,66.00
796	Tribal Areas Sub-Plan			
Plan	STATE PLAN (ANNUAL PLAN	& XII TH PLAN)		
15. SP060	Backward Region Grant (Special) for			
	O 1,46.00	1,46.00	38.00	(-) 1,08.00
	Village and Small Industries			
00	Direction and Administration			
Non Plan	Direction and Administration			
	Directorate of Micro & Small Scale	Enterprises [CS]		
	O 27,06.53	27,06.53	21,34.30	(-) 5,72.23
102	Small Scale Industries			
Non Plan				
17. 008	Scheme for S.S.I. [CS]			
	O 18,50.05	18,50.05	16,08.01	(-) 2,42.04

Head		Total grant	Actual expenditure (₹ in lakh)	Excess (+) Saving (-)
Plan	STATE PLAN (ANN	UAL PLAN & XII TH PLAN)		
18. SP001	Enterpreneurship Deve	lopment Programme		
	O 1,18.00	1,18.00	21.87	(-) 96.13
19. SP013	Incentive for Encourage Expansion of Existing	ing the Setting up of New Enterpri Enterprises [CS]	ses &	
	O 1,15,00.00	1,15,00.00	1,13,26.08	(-) 1,73.92
20. SP014	Micro and Small Enter [CS]	prises Cluster Development Progra	amme	
	O 18,80.00	18,80.00	11,93.31	(-) 6,86.69
21. SP017	Scheme for Developme	ent of SSI [CS]		
	O 17,00.00	17,00.00	10,62.94	(-) 6,37.06
103	Handloom Industries			
Non Plan				
22. 008	Schemes for Handloon	n Industries [CS]		
	O 13,63.55	13,63.55	9,99.86	(-) 3,63.69
	•	UAL PLAN & XII TH PLAN)		
23. SP014	West Bengal Entry Tax	e Development of Handloom Indus	stries under	
	O 12,00.00	12,00.00	7,43.31	(-) 4,56.69
104	Handicraft Industries			
Plan	STATE PLAN (ANN	UAL PLAN & XII TH PLAN)		
24. SP007	Development Schemes	for Handicrafts Industries [CS]		
	O 27,35.00	27,35.00	25,17.63	(-) 2,17.37
	Reasons for saving in the above sub-heads have not been intimated (July 2017)			
	Village and Small Ind	ustries		
00 110 Non Plan	Composite Village and	Small Industries and Co-operative	es	
	Scheme for Extension operative Fold [CS]	of Pension Facilities to Weavers un	nder Co-	
	O 6,65.50	6,65.50	5,61.84	(-) 1,03.66
	,	UAL PLAN & XII TH PLAN) me for Handloom Weavers [CS]		
	O 3,40.00	3,40.00	45.37	(-) 2,94.63
	Special Component Pla			
Plan	STATE PLAN (ANNUAL PLAN & XII TH PLAN)			
27. SP002	Development Scheme for Handicraft Industries [CS]			
	O 6,70.00	6,70.00	3,39.85	(-) 3,30.15

Head		Total grant	Actual expenditure (₹ in lakh)	Excess (+) Saving (-)	
28. SP017	Scheme for Development of Handloom Industries through Expansion & Promotional Activities [CS]				
	O 10,27.00	10,27.00	42.69	(-) 9,84.31	
29. SP032	Micro & Small Enterprises Cluster Devel	opment Programme [CS]		
	O 8,10.00	8,10.00	5,01.89	(-) 3,08.11	
30. SP038	Health Insurance Scheme for Handloom	Weavers [CS]			
31. SP039	O 1,30.00 Scheme for Development of S S I [CS]	1,30.00	10.57	(-) 1,19.43	
	O 8,00.00	8,00.00	1,97.56	(-) 6,02.44	
796	Tribal Areas Sub-Plan				
	STATE PLAN (ANNUAL PLAN & XII Micro & Small Enterprises Cluster Devel	<i>'</i>]		
33. SP032	O 4,50.00 Scheme for Development of S S I [CS]	4,50.00	58.46	(-) 3,91.54	
	O 6,50.00	6,50.00	1,81.04	(-) 4,68.96	
	Reasons for saving in the above sub-heads	have not been intimated	(July 2017).		
(v) Excess occurred mainly under:					
Head		Total grant	Actual expenditure (₹ in lakh)	Excess (+) Saving (-)	
2851	Village and Small Industries				
00					
105	Khadi and Village Industries				
Non Plan					
	Assistance to Khadi Board [CS]				
	O 12,09.23	12,09.23	15,35.39	+ 3,26.16	
110	Composite Village and Small Industries a	and Co-operatives			
	STATE PLAN (ANNUAL PLAN & XII TH PLAN)				
	National Handloom Development Programme (State Share) (OCASPS) [CS]				
	O 6,00.00	6,00.00	6,88.00	+ 88.00	
	Reasons for excess in above cases have not been intimated (July 2017).				

Head	i		Total grant	Actual expenditure (₹ in lakh)	Excess (+) Saving (-)			
285	1 Village a	nd Small Industries			•			
0	0							
10	3 Handloor	m Industries						
Non Pla	n							
36. 00	9 Grant for	rehabilitation and moderni	ization of West Bengal Co-					
	operative	Spinning Mills Ltd. [CS]		4,00.00	+ 4,00.00			
	Reasons for incurring expenditure without budget provision have not been intimated (July 2017). This attracts the criteria of New Services.							
285	_	Village and Small Industries						
11	0 Composit	Composite Village and Small Industries and Co-operatives						
Pla	n STATE I	PLAN (ANNUAL PLAN 6	& XII TH PLAN)					
37. SP06	P067 Incentives to the PWCSS / Handloom Clusters / Handloom SHG / Handloom Fabrics exporters etc. under Textiles policy 2013-18 in the State of W. B.							
	О	2,00.00	1.50 (5	0.00.10	10 1			
	R	2,00.00 }	1,70.67	9,20.18	+ 7,49.51			
Reasons for withdrawal of fund by way of surrender and final excess have not been intimated (July 2017).					n intimated (July			
Revenue (Charged)						
	(i) The appropriation closed with a saving of ₹0.59 lakh (0.14 per cent of total budget provision) i.e., below 5 per cent of the total budget provision.							
Capital (Voted)							

Ca

- (i) In view of overall saving ₹ 1,32,53.49 lakh (46.22 per cent of total budget provision) in the grant, supplementary provision of ₹25,29.91 lakh proved to be unjustified.
- (ii) No portion of saving of ₹ 1,32,53.49 lakh was surrendered by the department during the year.
- (iii) Similar saving of ₹ 1,41,52.85 lakh (52.39 per cent of budget provision) was noticed in the grant during the year 2015-16.

(iv) Saving occurred mainly under: Head Total grant Actual Excess (+) expenditure Saving (-) (₹ in lakh) 4851 Capital Outlay on Village and Small Industries 00 101 Industrial Estates Plan STATE PLAN (ANNUAL PLAN & XII TH PLAN) 38. SP002 Setting up of CETP & its Network at Calcutta Leather Complex [CS] S 2,00.00 2,00.00 (-) 2,00.00 Creation of fund through supplementary provision obtained in March 2017 was stated to be required for setting up of CETP and its Network at Calcutta Leather Complex. Reasons for non-utilisation of entire budgeted fund have not been intimated (July 2017). 6860 Loans for Consumer Industries 01 Textiles 101 Loans to Co-operative Spinning Mills Non Plan 39. 001 Loans to West Bengal Co-operative Spinning Mills Ltd. [CS] 11,03.00 O 29,03.00 11,02.99 (-) 18,00.01 18,00.00 S

Enhancement of fund by supplementary provision in March 2017 was stated to be required for providing Loans to West Bengal Co-operative Spinning Mills. Reasons for final saving have not been intimated (July 2017).

Head		Fotal grant	Actual expenditure (₹ in lakh)	Excess (+) Saving (-)
4851	Capital Outlay on Village and Small Industries			
00				
102	Small Scale Industries			
	STATE PLAN (ANNUAL PLAN & XII T Industrial Infrastructure Development Scher	ŕ		
41. SP023	O 50,40.00 Infrastructure Development and Cluster Dev WBCETF	50,40.00 relopment out of		(-) 50,40.00
	O 31,00.00	31,00.00		(-) 31,00.00
109	Composite Village and Small Industries Co-	operatives		
Plan	STATE PLAN (ANNUAL PLAN & XII T	H PLAN)		
42. SP060	Production of Cheaper Saree [CS]			
	O 3,00.00	3,00.00		(-) 3,00.00
789	Special Component Plan for SC			
	STATE PLAN (ANNUAL PLAN & XII T	· ·		
43. SP004	Industrial Infrastructure Development Scher			() 15 10 00
44. SP006	O 15,40.00 Production of Cheaper Sarees [CS]	15,40.00	••	(-) 15,40.00
	O 2,00.00	2,00.00		(-) 2,00.00
796	Tribal Areas Sub-Plan			
Plan	STATE PLAN (ANNUAL PLAN & XII TH PLAN)			
45. SP004	Industrial Infrastructure Development Scheme (RIDF) [CS]			
	O 4,20.00	4,20.00		(-) 4,20.00
46. SP006	Production of Cheaper Sarees [CS]			
	O 1,00.00	1,00.00	••	(-) 1,00.00
6851 00	Loans for Village and Small Industries			
	Loans to Composite Village and Small Industries			
47. 010	Loans to Handloom Industries (W. B. State I op. Society Ltd.) [CS]	Handloom weavers Co-	-	
	O 3,27.00	3,27.00	••	(-) 3,27.00
48. 019	Loans to West Bengal State Handloom Weav Limited for Payment of Outstanding Bank D O 2,73.40	_		(-) 2,73.40
	Reasons for non-utilisation of entire budge (July 2017).		sub-heads have not	

Head		Total grant	Actual expenditure (₹ in lakh)	Excess (+) Saving (-)
4851	Capital Outlay on Village and Small Industries			
00				
102	Small Scale Industrie	rs ·		
Plan	STATE PLAN (ANNUAL PLAN & XII TH PLAN)			
49. SP024	Cost of Agency Charges for Land and Construction of Buildings under Backward Region Grant (Special) funded by the State [CS]			
	O 41,00.00	41,00.00	21,08.77	(-) 19,91.23
	Composite Village and Small Industries Co-operatives STATE PLAN (ANNUAL PLAN & XII TH PLAN)			
50. SP019	Mayurakshi Cotton N	Aills Ltd. [CS]		
	O 5,50.00	5,50.00	1,49.15	(-) 4,00.85
789	Special Component Plan for SC			
	STATE PLAN (ANNUAL PLAN & XII TH PLAN)			
51. SP021	Cost of Agency Charges for Land and Construction of Buildings under Backward Region Grant (Special) funded by the State [CS]			
	O 14,50.00	14,50.00	3,16.15	(-) 11,33.85
796	Tribal Areas Sub-Pla	n		
	STATE PLAN (ANNUAL PLAN & XII TH PLAN)			
52. SP024	Cost of Agency Charges for Land and Construction of Buildings under Backward Region Grant (Special) funded by the State [CS]			
	O 4,34.00	4,34.00	1,10.51	(-) 3,23.49
Reasons for saving in the above sub-heads have not been intimated (July 2017).				

Grant No. 11 MICRO & SMALL SCALE ENTERPRISES AND TEXTILES

(v) Excess occurred mainly under:

Head		Total grant	Actual expenditure (₹ in lakh)	Excess (+) Saving (-)		
6860	Loans for Consumer Indu	stries				
01	Textiles					
190	Loans to Public Sector and Other Undertakings					
Non Plan						
53. 005	Mayurakshi Cotton Mill [C	S]				
	O 2,81.00					
	S 5,29.91	8,10.91	11,91.18	+ 3,80.27		

Enhancement of fund by supplementary provision in March 2017 was stated to be required for providing loans to Mayurakshi Cotton Mill. Reasons for final excess have not been intimated (July 2017).

6860 Loans for Consumer Industries

01 Textiles

190 Loans to Public Sector and Other Undertakings

Non Plan

54. 003 West Dinajpur Spinning Mill [CS]
O 16,54.00 16,54.00 18,13.83 + 1,59.83

Reasons for excess have not been intimated (July 2017).

Grant No. 11 MICRO & SMALL SCALE ENTERPRISES AND TEXTILES

Head	Tota	l grant	Actual expenditure (₹ in lakh)	Excess (+) Saving (-)
4851	Capital Outlay on Village and Small Industri	es		•
00				
102	Small Scale Industries			
Plan	STATE PLAN (ANNUAL PLAN & XII TH F	PLAN)		
55. SP025	W.B MSME Venture Capital Fund			
		••	4,80.46	+ 4,80.46
109	Composite Village and Small Industries Co-ope	ratives		
Plan	STATE PLAN (ANNUAL PLAN & XII TH F	PLAN)		
56. SP001	State Participation in Share Capital of Co-opera at Serampur [CS]	tive Spinning Mills	12,00.00	+ 12,00.00
6860	Loans for Consumer Industries			
01	Textiles			
101	Loans to Co-operative Spinning Mills			
Plan	STATE PLAN (ANNUAL PLAN & XII TH F	PLAN)		
57. SP001	Loans to West Bengal Co-operative Spinning M	Iills (NCDC) [CS]		
		••	18,00.00	+ 18,00.00

Reasons for incurring expenditure without budget provision in the above sub-heads have not been intimated (July 2017). The sub-head at Sl. No. 55 attracts the criteria of New Services.

Capital (Charged)

(i) The appropriation closed with a saving of $\mathcal{F}0.01$ lakh which is less than 5 per cent of total provision.

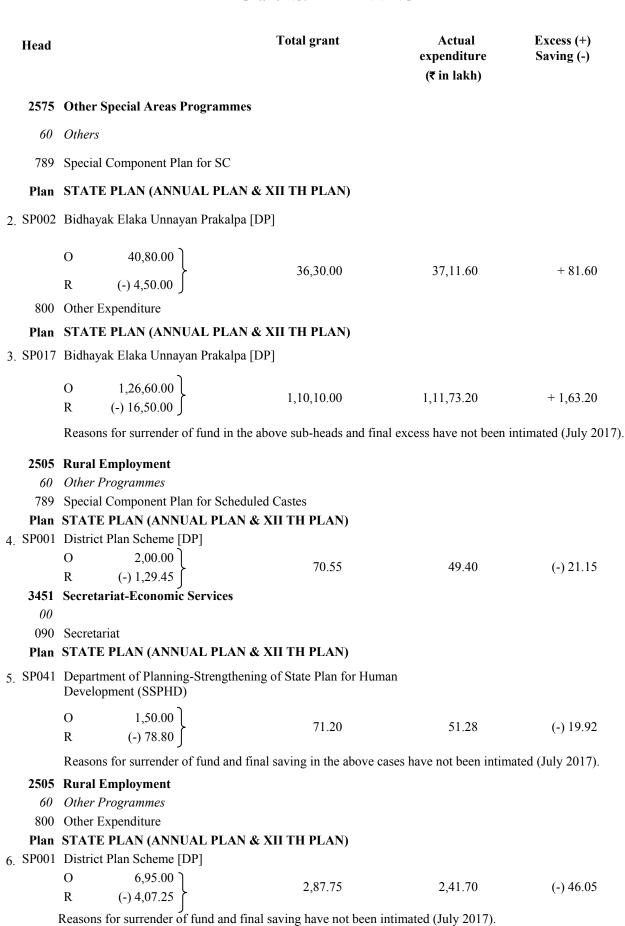
80

Grant No. 12 PLANNING (All Voted)

Section and Ma			Total grant	Actual expenditure (₹ in thousand)	Excess (+) Saving (-)		
Major Head							
•	lic Works	,					
200)		s General Service	S				
_0.0	al Employ						
	- •	Areas Programn	nes				
	-	conomic Services					
Voted - Original Supplement	arv	2,44,85,23	2,44,85,23	2,07,46,94	(-) 37,38,29		
Amount sur the year (31	rendered du	ring			29,65,95		
CAPITAL -							
Major Head							
_	r in a single state of the						
Voted -							
Original		1,14,89,00 }	1,19,56,50	1,16,25,71	(-) 3,30,79		
Supplement	ary	4,67,50	1,19,50,50	1,10,23,71	(-) 3,30,79		
Amount sur the year (31					3,63,29		
Notes and (Comment	s -					
Revenue (Voted)						
`	(i) The gra	ant closed with a savin	ng of₹ 37,38.29 lakh (15.2	27 per cent of budget provision	on).		
	` / •	st final saving of ₹ at in March 2017.	37,38.29 lakh in the gra	ant, only ₹ 29,65.95 lakh wa	as surrendered by the		
	(iii) Saving	g occurred mainly und	der :				
Head			Total grant	Actual expenditure (₹ in lakh)	Excess (+) Saving (-)		
2505	Rural En	nployment		(VIII IAKII)			
60	Other Pro	ogrammes					
800	Other Exp	penditure					
Non Plan	1						
1. 00	1 District P	lan Scheme [DP]					
	O	40,69.30	40,69.30	33,67.09	(-) 7,02.21		

Reasons for saving have not been intimated (July 2017).

Grant No. 12 PLANNING



Grant No. 12 PLANNING

2505 Rural Employment 60 Other Programmes 796 Tribal Areas Sub-Plan Plan STATE PLAN (ANNUAL PLAN & XII TH PLAN) 7. SP001 District Plan Scheme [DP] O 2,00.00 R (-) 1,51.65 Reasons for surrender of fund based on actual expenditure have not been intimated (July 2017). Capital (Voted) (i) Though the grant closed with a saving of ₹ 3,30.79 lakh (2.77 per cent of total budget provbelow 5 per cent of the total budget provision, surrender of fund of ₹ 3,63.29 lakh proved excessive (ii) Saving occurred mainly under:	
Plan STATE PLAN (ANNUAL PLAN & XII TH PLAN) 7. SP001 District Plan Scheme [DP] O 2,00.00 R (-) 1,51.65 Reasons for surrender of fund based on actual expenditure have not been intimated (July 2017). Capital (Voted) (i) Though the grant closed with a saving of ₹ 3,30.79 lakh (2.77 per cent of total budget provision, surrender of fund of ₹ 3,63.29 lakh proved excessive	
Plan STATE PLAN (ANNUAL PLAN & XII TH PLAN) 7. SP001 District Plan Scheme [DP] O 2,00.00 R (-) 1,51.65 Reasons for surrender of fund based on actual expenditure have not been intimated (July 2017). Capital (Voted) (i) Though the grant closed with a saving of ₹ 3,30.79 lakh (2.77 per cent of total budget provbelow 5 per cent of the total budget provision, surrender of fund of ₹ 3,63.29 lakh proved excessive	
O 2,00.00 R (-) 1,51.65 Reasons for surrender of fund based on actual expenditure have not been intimated (July 2017). Capital (Voted) (i) Though the grant closed with a saving of ₹ 3,30.79 lakh (2.77 per cent of total budget provision, surrender of fund of ₹ 3,63.29 lakh proved excessive	
O 2,00.00 R (-) 1,51.65 Reasons for surrender of fund based on actual expenditure have not been intimated (July 2017). Capital (Voted) (i) Though the grant closed with a saving of ₹ 3,30.79 lakh (2.77 per cent of total budget proviselow 5 per cent of the total budget provision, surrender of fund of ₹ 3,63.29 lakh proved excessive	
Reasons for surrender of fund based on actual expenditure have not been intimated (July 2017). Capital (Voted) (i) Though the grant closed with a saving of ₹ 3,30.79 lakh (2.77 per cent of total budget provision, surrender of fund of ₹ 3,63.29 lakh proved excessive	
Capital (Voted) (i) Though the grant closed with a saving of ₹ 3,30.79 lakh (2.77 per cent of total budget provision, surrender of fund of ₹ 3,63.29 lakh proved excessive	
(ii) Saving occurred mainly under:	
Total grant Actual Excess (Head expenditure Saving (₹ in lakh)	
4575 Capital Outlay on other Special Areas Programmes	
60 Others	
800 Other Expenditure	
Plan STATE PLAN (ANNUAL PLAN & XII TH PLAN) 8. SP027 Land and Building of the Department of Planning [DP]	
O 4,39.00 R (-) 3,58.29 80.71 80.71	••

i.e,

Reasons for surrender of fund based on actual expenditure have not been intimated (July 2017). Similar type of surrender was also noticed in the sub-head during 2015-2016.

83

Grant No. 13 HIGHER EDUCATION (All Voted)

Section and Major Head		Total grant	Actual expenditure	Excess (+)
			(₹ in thousand)	Saving (-)
REVE	NUE -			
Major	Head			
2202	General Education			
2203	Technical Education			
2204	Sports and Youth Services			
2205	Art and Culture			
2251	Secretariat-Social Services			
3454	Census Surveys and Statistics			
Voted Orig	- inal 29,58,18,77	21 20 21 52	20.05.62.21	() 2 24 69 21
•	inal 29,58,18,77 olementary 1,72,12,75	31,30,31,52	29,05,63,21	(-) 2,24,68,31
Amo	ount surrendered during year (31 March 2017)			Nil

CAPITAL -

Major Head

4202 Capital Outlay on Education, Sports, Art and Culture

5054 Capital Outlay on Roads and Bridges

Voted Original 69,52,00 Supplementary ... Amount surrendered during the year (31 March 2017) 69,52,00 57,84,87

Notes and Comments -

Revenue(Voted)

(i) As the actual expenditure in the grant is less than the original budget provision, supplementary provision of ₹ 1,72,12.75 lakh obtained in March 2017 proved unjustified.

(-) 11,67,13

Nil

- (ii) The grant closed with a saving of ₹ 2,24,68.31 lakh (7.18 per cent of total budget provision). No portion of saving was surrendered by the department during the year.
- (iii) Similar saving of ₹ 1,89,32.03 lakh (6.92 per cent of budget provision) and non-surrender was observed in the grant during 2015-2016.

(iv) Saving occurred mainly under:

Head	d		Total grant	Actual expenditure (₹ in lakh)	Excess (+) Saving (-)		
220	02	General Education					
0)3	University and Higher Education					
10)4	Assistance to Non-Government Colleges and Institutes					
Non Pla	an						
1. 00	01 Assistance to Non-Govt. College and Institutes [EH]						
		O 12,23,44.68	13,42,94.42	11,39,72.48	(-) 2,03,21.94		
		S 1,20,49.74					
		R (-) 1,00.00					

Augmentation of fund by supplementary provision was stated to be required for providing Central Share for salary grants due to revision of pay scales. Reasons for withdrawal of fund through reappropriation and final saving have not been intimated (July 2017).

2202 General Education

03 University and Higher Education

102 Assistance to Universities

Non Plan

025 Assistance from Government of India for revision of pay scale 2. (Central Share)

> 14,64.00 14,64.00 12,93.02 (-) 1,70.98

103 Government Colleges and Institutes

Non Plan

018 Assistance from Government of India for revision of pay scale 3. (Central Share)

> 12,00.02 12,00.02 5,76.46 (-)6,23.56

Creation of fund by supplementary provision was stated to be required for providing Central Share for salary grants due to revision of pay scales. Reasons for saving have not been intimated (July 2017).

Head	exper		Actual expenditure (₹ in lakh)	Excess (+) Saving (-)		
2202	General Education					
80	General					
001	Direction and Administration					
	STATE PLAN (ANNUAL PLAN & XII To Strengthening of Educational Administration					
	O 1,25.00 R 5.95	1,30.95	5.95	(-) 1,25.00		
	Technical Education					
00						
	Engineering/Technical Colleges and Institu	tes				
Non Plan	Engineering Callege at Volveni [E11]					
5. 013	Engineering College at Kalyani [EH] O 9.78.20	10.41.01	9.62.25	() 1.70.76		
	$ \begin{array}{ccc} O & 9,78.20 \\ R & 62.81 \end{array} $	10,41.01	8,62.25	(-) 1,78.76		
	Reasons for enhancement of fund by way of re-appropriation and final saving in above sub-heads have not been intimated (July 2017).					
2202	General Education					
03	University and Higher Education					
789	1 1					
	STATE PLAN (ANNUAL PLAN & XII T Rashtriya Uchchtar Shiksha Abhiyan (Cent [EH]			() 4.5.4.5		
	O 15,84.20	15,84.20		(-) 15,84.20		
796	Tribal Areas Sub-Plan					
	STATE PLAN (ANNUAL PLAN & XII 7	· · · · · · · · · · · · · · · · · · ·				
	Rashtriya Uchchtar Shiksha Abhiyan (State O 5,28.07	5,28.07		(-) 5,28.07		
8. SP008	Rashtriya Uchchtar Shiksha Abhiyan (Centr O 7,92.10	ral Share) (OCASPS) [7,92.10	EHJ	(-) 7,92.10		
	7,72.10	1,72.10	••	(-) 1,72.10		

Head			al grant	Actual expenditure (₹ in lakh)	Excess (+) Saving (-)
	Other Expe				
		AN (ANNUAL PLAN & XII '	,		
9. SP001	National Se	ervices Scheme (State Share) [El	H]		
	0	3,75.00	3,75.00	••	(-) 3,75.00
10. SP015	National Se	ervice Scheme (Central Share) (OCASPS) [EH]		
	O	5,25.00	5,25.00	••	(-) 5,25.00
2203	Technical l	Education			
00					
		. II C. T. 1 . 1E.			
		to Universities for Technical Ed			
		AN (ANNUAL PLAN & XII '	ГН PLAN)		
11. SP002		of Technical University [EH]			
	O	1,15.00	1,15.00	••	(-) 1,15.00
800	Other Expe	nditure			
Non Plan					
12. 004	Assistance to Messes and Hostels Attached to Govt. and Non-Govt. Engineering and Technical Institutions [EH]				
	0	2,51.13	2,51.13	••	(-) 2,51.13
2202	General Ec	lucation			
03	University of	and Higher Education			
789	Special Cor	mponent Plan for Scheduled Cas	stes		
Plan	STATE PL	AN (ANNUAL PLAN & XII '	ГН PLAN)		
		Jehehtar Shiksha Abhiyan (State	· ·		
	O	10,56.13	10,56.13	••	(-) 10,56.13

Reasons for non-utilisation of entire budgeted fund in the above sub-heads have not been intimated (July 2017).

Head	Tota	al grant	Actual expenditure (₹ in lakh)	Excess (+) Saving (-)
2203	Technical Education			
00				
112	Engineering/Technical Colleges and Institu	tes		
Non Plan				
14. 015	New Engineering College at Purulia [EH]			
	O 4,25.19 R (-) 83.44	3,41.75		(-) 3,41.75
15. 016	New Engineering College at Cooch Behar	ЕН]		
	O 4,39.26 R (-) 1,34.31	3,04.95		(-) 3,04.95
2202	Reasons for reduction of fund by way of recases have not been intimated (July 2017). General Education	appropriation and non	utilisation of residual	runa in acove
03	University and Higher Education			
102	Assistance to Universities			
	STATE PLAN (ANNUAL PLAN & XII : Establishment of a new University at Cooc			
	O 5,00.00 R (-) 1,25.00	3,75.00	3,75.00	
	Government Colleges and Institutes			
	STATE PLAN (ANNUAL PLAN & XII To Development of Govt. B.T. College [EH]	IH PLAN)		
	O 1,20.00 R (-) 94.48	25.52	25.52	

In respect of above sub-heads, reasons for reduction of fund by way of re-appropriation based on actual expenditure have not been intimated (July 2017).

	Head	Total grant		Actual expenditure (₹ in lakh)	Excess (+) Saving (-)
	2202	General Education			
	03	University and Higher Education			
	001	Direction and Administration			
No	n Plan				
18.	001	Directorate of Education [EH]			
		O 13,80.37	13,80.37	11,37.13	(-) 2,43.24
	102	Assistance to Universities			
No	n Plan				
19.	001	Calcutta University [EH]			
		O 2,34,70.79	2,34,70.79	2,25,70.77	(-) 9,00.02
20.	002	Jadavpur University [EH]			
		O 1,95,63.89	1,95,63.89	1,87,94.09	(-) 7,69.80
21.	003	Kalyani University [EH]			
22	004	O 75,50.47	75,50.47	67,88.39	(-) 7,62.08
22.	004	Burdwan University [EH] O 1.12.08.50	1 12 00 50	1.04.25.64	() = =0 0 (
23.	005	O 1,12,08.50 North Bengal University [EH]	1,12,08.50	1,04,35.64	(-) 7,72.86
23.	002	O 70,87.97	70,87.97	68,54.82	(-) 2,33.15
24.	006	Rabindra Bharati University [EH]	70,07.57	00,0 1.02	() 2,33.13
		O 52,09.02	52,09.02	48,43.59	(-) 3,65.43
25.	007	Vidyasagar University [EH]			
		O 27,64.20	27,64.20	24,63.85	(-) 3,00.35
26.	009	Development of Universities [EH]			
		O 78,28.82	78,28.82	48,67.93	(-) 29,60.89
27.	016	Presidency University [EH]			
20	022	O 12,63.15 West Bangal University of Tanahara	12,63.15	11,48.73	(-) 1,14.42
28.	022	West Bengal University of Teachers and Administration	Training, Education	Planning	
		O 2,70.00	2,70.00	85.41	(-) 1,84.59
	103	Government Colleges and Institutes			
No	n Plan				
29.	008	Development of other Government C	Colleges [EH]		
		O 1,28.21	1,28.21	24.64	(-) 1,03.57
30.	009	Government Colleges and Institutes		1 (4 (2 12	() 25 24 (2
	Plan	O 1,99,86.70 STATE PLAN (ANNUAL PLAN &	1,99,86.70 XII TH PLAN)	1,64,62.10	(-) 35,24.60
31.		Establishment of New Government C	College [EH]	15 61 27	() 2 20 62
		O 18,00.00	18,00.00	15,61.37	(-) 2,38.63

]	Head			Total grant	Actual expenditure (₹ in lakh)	Excess (+) Saving (-)	
	104	Assistance	e to Non-Governme	ent Colleges and Institutes	(C III Iakii)		
Non	Plan						
32.	007	Salary Def	ficit Schemes for N	Ion-Government Colleges [EH]			
		O	3,39.54	3,39.54	92.08	(-) 2,47.46	
	80	General					
	800	Other Exp	enditure				
Non	Plan						
33.	024			stels Attached to Government and s for Students' Welfare [EH]			
		О	9,65.03	9,65.03	45.42	(-) 9,19.61	
	2203	Technical	Education				
	00						
	112	Engineerir	ng/Technical Colle	ges and Institutes			
		2 Engineering/Technical Colleges and Institutes a CENTRALLY SPONSORED (NEW SCHEMES)					
34. (gramme (TEQIP-II) [EH]			
		0	15,34.00	15,34.00	14,08.32	(-) 1,25.68	
			-,-		- 1,0010_	() 1,20.00	
	2204	Sports and	d Youth Services				
	00						
	102	Youth We	lfare Programmes	for Students			
Non	Plan						
35.	001	National C	Cadet Corps				
		O	28,55.48	28,55.48	19,93.79	(-) 8,61.69	

Head			Total grant	Actual expenditure (₹ in lakh)	Excess (+) Saving (-)
2251	Secretariat	-Social Services			
00					
090	Secretariat				
Non Plan					
36. 006	Education I	Department [EH]			
	O	9,73.91	9,73.91	8,17.31	(-) 1,56.60
		occurred mainly u	sub-heads have not been intimate	su (July 2017).	
Head			Total grant	Actual expenditure (₹ in lakh)	Excess (+) Saving (-)
2202	General Ed	lucation			
03	University o	and Higher Educati	ion		
104	Assistance t	to Non-Governmen	nt Colleges and Institutes		
Non Plan					
37. 014	Assistance f		of India for revision of pay scale		
	S	20,86.84	20,86.84	41,34.82	+20,47.98

Creation of fund by supplementary provision was stated to be required for providing Central Share for salary grants due to revision of pay scales. Reasons for excess have not been intimated (July 2017).

Head		Total grant	Actual expenditure (₹ in lakh)	Excess (+) Saving (-)	
2202	General Education				
03	University and Higher Education				
102	Assistance to Universities				
Plan	STATE PLAN (ANNUAL PLAN	N & XII TH PLAN)			
38. SP001	Development of Universities [EH]]			
	O 1,29,65.53 R (-) 2,00.00	1,27,65.53	1,44,75.53	+17,10.00	
39. SP015	Construction of a New University	at Bankura [EH]			
	O 6,20.00 R 1,25.00	7,45.00	7,33.00	(-) 12.00	
Plan	Assistance to Non-Government Co STATE PLAN (ANNUAL PLAN Development of Non-Government	N & XII TH PLAN)			
40. SP002	Development of Non-Government O 20.00.00		26 65 22	116 22 50	
	$ \begin{array}{ccc} O & 20,00.00 \\ R & 42.83 \end{array} $	20,42.83	36,65.33	+16,22.50	
2205	Art and Culture				
00					
104	Archives				
	STATE PLAN (ANNUAL PLAN				
41. SP001	Development of State Archives [E	EH]			
	O 65.00 R $1,57.90$	2,22.90	2,21.80	(-) 1.10	

Reasons for enhancement/reduction of fund by way of re-appropriation and final saving/excess in above sub-heads have not been intimated (July 2017).

Head	Т	otal grant	Actual expenditure (₹ in lakh)	Excess (+) Saving (-)	
2202	General Education				
03	University and Higher Education				
103	Government Colleges and Institutes				
Plan	STATE PLAN (ANNUAL PLAN & XI	II TH PLAN)			
42. SP004	Development of Other Government Colle	eges [EH]			
	O 8,00.00	8,00.00	11,39.23	+3,39.23	
104	Assistance to Non-Government Colleges	and Institutes			
Plan	STATE PLAN (ANNUAL PLAN & XII TH PLAN)				
43. SP016	Rashtriya Uchchtar Shiksha Abhiyan (St	ate Share) (OCASPS) [El	H]		
~~~.	0 23,73.13	23,73.13	44,08.33	+20,35.20	
44. SP017	Rashtriya Uchchtar Shiksha Abhiyan (Ce [EH]	entral Share) (OCASPS)			
	O 55,44.70	55,44.70	66,12.50	+10,67.80	
80	General				
107	Scholarships				
Non Plan					
45. 008	West Bengal Government Merit-cum-Me	eans Scholarship [EH]			
	O 46,57.83	46,57.83	1,44,37.92	+97,80.09	
2203	<b>Technical Education</b>				
00					
112	Engineering/Technical Colleges and Inst	itutes			
	STATE PLAN (ANNUAL PLAN & XI	,			
46. SP001	Development of Engineering Colleges [F	-			
47 CD014	O 60.00  Establishment of a naw Engineering Coll	60.00	3,60.55	+3,00.55	
4/. SP014	Establishment of a new Engineering Coll O 2.00.00	_	4.07.40	12.07.40	
48 SP015	O 2,00.00 Establishment of a new Engineering Coll	2,00.00 lege at Cooch Behar	4,07.49	+2,07.49	
10.	O 1,00.00	1,00.00	4,71.35	+3,71.35	
2204	Sports and Youth Services	,	<b>,</b>	5,, 5,55	
00	<b>P</b>				
101	Physical Education				
Non Plan					
	Improvement and Expansion of Teacher'	s Training Facilities [EH]	]		
	O 2,34.46	2,34.46	5,80.56	+3,46.10	
	Reasons for excess in above sub-heads have not been intimated (July 2017).				

	Head	Total grant	Actual expenditure (₹ in lakh)	Excess (+) Saving (-)
	<b>2205</b> 00	Art and Culture		
	102	Promotion of Arts and Culture		
	Plan	STATE PLAN (ANNUAL PLAN & XII TH PLAN)		
50.	SP010	Jagadish Bose National Science Talent Search [EH]		
			1,00.32	+1,00.32

Reasons for incurring expenditure without any budget provision have not been intimated (July 2017).

#### 2203 Technical Education

00

12 Engineering/Technical Colleges and Institutes

#### Non Plan

51. 014 Contributions to Govt Engineering Colleges towards Block Grant

O 4,65.31   
R 1,43.00 
$$6,08.31$$
  $6,08.31$  .

Reasons for enhancement of fund by way of re-appropriation based on actual expenditure have not been intimated (July 2017).

## Capital (Voted)

- (i) The grant closed with a saving of ₹ 11,67.13 lakh (16.79 per cent of budget provision). No portion of saving was surrendered by the department during 2016-2017.
- (ii) Similar saving was noticed in the grant during last three years as under:

	Savin	ıg
Year	Amount (₹in lakh)	Percentage
2015-2016	27,29.70	23.58
2014-2015	24,57.92	17.59
2013-2014	37,97.51	41.40

(iii) Savings occurred mainly under:

R

Head Total grant Actual Excess (+) expenditure Saving (-) (₹ in lakh) 4202 Capital Outlay on Education, Sports, Art and Culture 01 General Education 203 University and Higher Education Plan STATE PLAN (ANNUAL PLAN & XII TH PLAN) 52. SP003 Development of Hooghly Mohsin College, Hooghly (Higher) [EH] 1,50.00 } O R Reasons for withdrawal of entire budget provision through re-appropriation have not been intimated (July 2017). 4202 Capital Outlay on Education, Sports, Art and Culture 01 General Education 203 University and Higher Education Plan STATE PLAN (ANNUAL PLAN & XII TH PLAN) 53. SP002 Development of Darjeeling Government College, Darjeeling (Higher) [EH] 1,80.00 (-) 1,29.10 O 50.90 50.88 (-) 0.02R 54. SP006 Development of Govt. B. Ed. Colleges (Higher) [EH] 5,00.00 (-) 3,50.00 O 1,50.00 1,04.26 (-)45.74

> Reasons for reduction of fund by way of re-appropriation and final saving have not been intimated (July 2017).

	Head			Total grant	Actual expenditure (₹ in lakh)	Excess (+) Saving (-)
	4202	Capital Ou	tlay on Education, Spor	rts, Art and Culture		
	01	General Ed	lucation			
	203	University a	and Higher Education			
	Plan	STATE PL	AN (ANNUAL PLAN &	k XII TH PLAN)		
55.	SP011	Developme	nt of Presidency Universi	ty [EH]		
		O	10,00.00	10,00.00	8,74.93	(-) 1,25.07
	02	Technical E	Education			
	105	Engineering/Technical Colleges and Institutions				
	Plan	STATE PL	AN (ANNUAL PLAN &	& XII TH PLAN)		
56.	SP001	Developme	nt of Engineering College	es (Higher) [EH]		
		O	3,80.00	3,80.00	2,28.70	(-) 1,51.30
57.	SP003	(Higher) [E		ner Technology, Calcutta		
		0	2,00.00	2,00.00	1,01.82	(-) 98.18
58.	SP004	(Higher) [E	H]	le Technology, Berhampore		
	GD010	0	2,20.00	2,20.00	1,34.48	(-) 85.52
59.	SP019			ngineering College at Purulia		
60	SP020	O Establishme	2,00.00 ent of a new Engineering	2,00.00 College at Cooch Behar	12.97	(-) 1,87.03
00.	51 020	0	3,00.00	3,00.00	99.00	(-) 2,01.00
	04	Art and Cul	ŕ	3,00.00	77.00	(-) 2,01.00
		Archives				
			AN (ANNUAL PLAN &	YII TH DI AN)		
61.			nt of State Archives - (Hi	•		
		0	2,00.00	2,00.00	1,18.97	(-) 81.03
	5054	Capital Ou	tlay on Roads and Brid		,	( )
	04		d Other Roads	9		
	337	Road Work				
			AN (ANNUAL PLAN &	XII TH PLAN)		
62.				nded by the State (BRGFSW)	)	
		0	3,00.00	3,00.00	68.30	(-) 2,31.70
		Reasons fo	or saving in above sub-hea	ads have not been intimated (.	July 2017).	

(iv) Excess occurred mainly under:

Head	1	Total grant	Actual expenditure (₹ in lakh)	Excess (+) Saving (-)		
4202	Capital Outlay on Education, Sports,	Art and Culture				
01	General Education					
203	University and Higher Education					
Plan	Plan STATE PLAN (ANNUAL PLAN & XII TH PLAN)					
63. SP004	Development of Other Government Col	leges (Higher) [EH]				
	O 2,00.00 }	5,50.00	5,28.52	(-) 21.48		
	R $3,50.00$					
64. SP005	Establishment of New Government Coll O 20,00.00 R 2,79.10	leges (Higher) [EH] 22,79.10	22,20.97	(-) 58.13		
	Reasons for enhancement of fund by wa been intimated (July 2017).	y of re-appropriation a	and final saving in abov	ve cases have not		
4202	Capital Outlay on Education, Sports,	Art and Culture				
80	General					
001	Direction and Administration					

Reasons for excess have not been intimated (July 2017).

Plan STATE PLAN (ANNUAL PLAN & XII TH PLAN)
65. SP001 Strengthening of Education Administration -- (Higher) [EH]

1,00.00

O

1,00.00

4,08.84

+3,08.84

## Grant No. 14 MASS EDUCATION EXTENSION AND LIBRARY SERVICES (All Voted)

Actual

Section and Major Head		Total grant	Actual expenditure	Excess (+)
			(₹ in thousand)	Saving (-)
REVEN	NUE -			
Major	Head			
2202	General Education			
2205	Art and Culture			
2235	Social Security and Welfare			
2251	Secretariat-Social Services			
2515	Other Rural Development Programm	nes		
Voted - Origi	)	2,72,18,99	2,69,45,89	(-) 2,73,10
Amoi	unt surrendered during ear (31 March 2017)			Nil

#### **CAPITAL** -

## **Major Head**

4202 Capital Outlay on Education, Sports, Art and Culture

4235 Capital Outlay on Social Security and Welfare

# Voted Original 9,04,24 Supplementary ... Amount surrendered during the year (31 March 2017) 9,04,24 9,04,24 8,76,63 (-) 27,61 Nil

#### **Notes and Comments -**

## Revenue (Voted)

(i) The grant closed with a saving of  $\stackrel{?}{\sim}$  2,73.10 lakh which is less than 5 per cent (actual : 1.00 per cent). But some remarkable variations in expenditures against budget provisions were noticed in some sub-heads during the year.

# **Grant No. 14 MASS EDUCATION EXTENSION AND LIBRARY SERVICES**

(ii) Saving occurred mainly under:

Head			Total grant	Actual expenditure (₹ in lakh)	Excess (+) Saving (-)		
2202	General Ed	ducation					
04	Adult Educ	ation					
800	Other Expe	enditure					
Plan	n STATE PLAN (ANNUAL PLAN & XII TH PLAN)						
1. SP005	Literacy Pr	ogramme [EM]					
	O	3,02.00 (-) 53.41	2,48.59	2,18.89	(-) 29.70		
	R	(-) 53.41					
80	General						
800	Other Expe	enditure					
Non Plan							
2. 001							
	0	10,65.01 (-) 5.16	10,59.85	8,51.27	(-) 2,08.58		
	R	(-) 5.16 J					
Reasons for reduction of fund through re-appropriation and final saving in the above sub-heads have not been intimated (July 2017).							
2202	General Ed	ducation					
04	Adult Educ	ation					
200	Other Adul	t Education Programmmes					
Plan	STATE PL	AN (ANNUAL PLAN & XII	I TH PLAN)				
3. SP005		ucational Development includation (Central Share) (OCASF		I			
	O	7,05.00	7,05.00	5,18.92	(-) 1,86.08		
80	General						
001	001 Direction and Administration						
Non Plan							
4. 006		of Library Services [EM]					
	O 1	,21,37.10	1,21,37.10	1,17,59.03	(-) 3,78.07		

## **Grant No. 14 MASS EDUCATION EXTENSION AND LIBRARY SERVICES**

(iii) Excess occurred mainly under:

	Head			Total grant	Actual expenditure (₹ in lakh)	Excess (+) Saving (-)	
	2202	General E	ducation				
	04	Adult Educ	eation				
	200	Other Adul	Other Adult Education Programmes				
	Plan	STATE PI	STATE PLAN (ANNUAL PLAN & XII TH PLAN)				
5.	SP006	Support Educational Development including Teacher Training and Adult Education (State Share)					
		O	2,35.00	2,35.00	5,26.13	+2,91.13	
	789	Special Co	mponent Plan for Scl	neduled Castes			
	Plan	STATE PLAN (ANNUAL PLAN & XII TH PLAN)					
6.	SP004		lucational Developmentation (State Share)	ent including Teacher Training a	nd		
		O	68.00	68.00	1,51.84	+83.84	
	80	General					
	789	Special Co	mponent Plan for Scl	neduled Castes			
	Plan	STATE PI	LAN (ANNUAL PL	AN & XII TH PLAN)			
7.	SP001	Developme	ent and Expansion of	Library Services [EM]			
		O	2,58.88	2,58.88	7,81.94	+5,23.06	
		Reasons for	excess in the above	sub-heads have not been intimate	ed (July 2017).		

# Capital (Voted)

(i) The grant closed with a saving of  $\stackrel{?}{\stackrel{?}{?}}$  27.61 lakh which is less than 5 per cent (actual : 3.05 per cent ) of total budget provision.

100

## Grant No. 15 SCHOOL EDUCATION (All Voted)

Section and Major Head		Total grant	Actual expenditure	Excess (+)
			(₹ in thousand)	Saving (-)
REVENU	E -			
Major He	ead			
2202 G	eneral Education			
2204 S _I	ports and Youth Services			
2251 Se	ecretariat-Social Services			
2551 H	ill Areas			
Voted - Original	2,19,86,15,34 }	2,19,86,15,34	1,85,72,98,73	(-) 34,13,16,61
Supplem	nentary $\int$			
	surrendered during (31 March 2017)			Nil

## **CAPITAL** -

## **Major Head**

## 4202 Capital Outlay on Education, Sports, Art and Culture

Voted -	•
---------	---

Original	5,91,00,00	5,91,00,00	43,34,83	(-) 5,47,65,17
Supplementary	Ј			
Amount surrendered during the year (31 March 2017)	5			Nil

## **Notes and Comments -**

## Revenue (Voted)

- (i) The grant closed with a saving of ₹ 34,13,16.61 lakh (15.52 per cent of budget provision). No portion of the saving was surrendered by the department during the year.
- (ii) Similar saving was noticed in the grant during last three years as under:

	Savin	ıg
Year	Amount (₹ in lakh)	Percentage
2015-2016	40,22,05.05	19.16
2014-2015	10,58,49.77	5.90
2013-2014	21,18,46.86	12.45

(iii) Saving occurred mainly under:

(III) Saving occurred mainly under:					
Head	Total gran	nt Actual expenditure (₹ in lakh)	Excess (+) Saving (-)		
2202	General Education				
01	Elementary Education				
107	Teachers Training				
Plan	STATE PLAN (ANNUAL PLAN & XII TH PL	ΔAN)			
1. SP005	Strengthening of Teachers Training Institute (Stat	e Share) [ES]			
	O 12,29.34 R 3.04 $\}$	2.38 9,32.26	(-) 3,00.12		
2. SP006	Strengthening of PTTIs as per NCTE Norms [ES]	I			
	O 5,60.00 R 5,56	5.96 50.00	(-) 5,06.96		
Plan	National Programme of Mid Day Meals in School STATE PLAN (ANNUAL PLAN & XII TH PL Special Assistance to Programme of Mid-Day Me	AN)			
	O $28,00.00$ R $7,63.72$ 35,63	3.72 10,43.72	(-) 25,20.00		
789	Special Component Plan for Scheduled Castes				
	STATE PLAN (ANNUAL PLAN & XII TH PL Printing of Nationalised Text Book at Primary Sta				
	O 52,80.00 R (-) 43,60.93	9.07 39,02.89	+29,83.82		
800	Other Expenditure				
Plan	STATE PLAN (ANNUAL PLAN & XII TH PL	AN)			
5. SP024	Development of District Primary School Council	(ES)			
	O 14,00.00 R $(-)$ 8,78.83 5,21	2,59.90	(-) 2,61.27		

Head		Total grant	Actual expenditure (₹ in lakh)	Excess (+) Saving (-)
02	Secondary Education			
001	Direction and Administration			
Non Plan				
6. 003	Directorate of School Education [ES]			
	$ \begin{pmatrix} O & & 8,35.31 \\ R & & 95.42 \end{pmatrix} $	9,30.73	6,61.72	(-) 2,69.01
7. 005	Payment of Service Charges to Banks	s [ES]		
	O 35,18.44	25,86.44	41.21	(-) 25,45.23
	O 35,18.44 R (-) 9,32.00			
Non Plan	Inspection  Mon's Branch [ES]			
8. 001	Men's Branch [ES] O 46.66.80	47.09.09	40.90.06	() ( 10 02
	O 46,66.80 R 41.28	47,08.08	40,89.06	(-) 6,19.02
Plan 9. SP001	Scholarships  STATE PLAN (ANNUAL PLAN & Provision for award of Prize to the mesecondary school  O 20,00.00  R (-) 18,25.87	· ·	58.83	(-) 1,15.30
109	Government Secondary Schools			
Non Plan				
10. 004	Government Secondary Schools [ES]			
	O 99,95.13 R 7.50	1,00,02.63	95,69.41	(-) 4,33.22
	R $7.50 \int$			
	STATE PLAN (ANNUAL PLAN & Development of Government Second			
	O 12,00.00 R (-) 9,56.45	2,43.55	1,43.72	(-) 99.83
	R (-) 9,56.45			

Head		Total grant	Actual expenditure (₹ in lakh)	Excess (+) Saving (-)
110	Assistance to Non-Government Secon	ndary Schools	(\ III Iakii)	
Plan	STATE PLAN (ANNUAL PLAN &	x XII TH PLAN)		
12. SP002	Strengthening of Science Laboratorie	es in Secondary School [ES]		
	O 8,40.00 R (-) 3,60.00	4,80.00	3,53.83	(-) 1,26.17
13. SP010	Assistance for Computer Education i Schools [ES]	n Non-Government Second	ary	
	O 2,00,00.00 R (-) 1,00,90.08	99,09.92	99,04.35	(-) 5.57
789	Special Component Plan for Schedul	ed Castes		
Plan	STATE PLAN (ANNUAL PLAN &	k XII TH PLAN)		
14. SP013	Provision for Incentive to the Develo	pment of Secondary Educat	tion	
	O 1,60,00.00 R (-) 92,23.64	67,76.36	67,75.08	(-) 1.28
15. SP021	Provision for Computer Education in Schools [ES] O 1,20,00.00 R (-) 21,00.00	Non-Government Seconda 99,00.00	96,00.00	(-) 3,00.00
796	Tribal Areas Sub-Plan			
Plan	STATE PLAN (ANNUAL PLAN &	k XII TH PLAN)		
16. SP025	Provision for Computer Education in Schools (ES)	Non-Government Seconda	ry	
	O 50,00.00 R (-) 5,00.00	45,00.00	40,00.00	(-) 5,00.00
05	Language Development			
103	Sanskrit Education			
Non Plan				
17. 003	Non-Government Sanskrit Tols (School	ool) [ES]		
	$ \begin{array}{ccc} O & & 4,77.95 \\ R & & 0.31 \end{array} $	4,78.26	3,66.75	(-) 1,11.51

Head	ad		Total grant	Actual expenditure (₹ in lakh)	Excess (+) Saving (-)			
80	General							
001	Direction an	d Administration						
Plan	STATE PLA	AN (ANNUAL PLAN &	XII TH PLAN)					
18. SP007	Implementat	Implementation of e-Governance [ES]						
	O R (-)	16,00.00 }	13,50.00	7,89.20	(-) 5,60.80			
<b>2251</b> 00	Secretariat-	Social Services						
	Comptoniat							
	Secretariat							
Non Plan	Department	of School Education [ES	1					
19. 007	=			5 44 20	() 1 2 ( 71			
	R	6,34.77 36.24	6,71.01	5,44.30	(-) 1,26.71			
		enhancement/reduction of ads have not been intimated	of fund through re-appropr ited (July 2017).	iation and final savinş	2/excess in the			
2202	General Ed	ucation						
01	Elementary .	Education						
053	Maintenance	e of Buildings						
Non Plan								
20. 001	Maintenance	e and Repairs of Primary	School Buildings [ES]					
	O	3,30.48	3,30.48	••	(-) 3,30.48			
	Examination	S						
<b>Non Plan</b> 21. 001	Examination	Expenses [ES]			() 2 00 65			
	O	3,90.65	3,90.65	••	(-) 3,90.65			
789 <b>Plan</b>		ponent Plan for Schedule AN (ANNUAL PLAN &						
		g of PTTIs as per NCTE						
	O	2,00.00	2,00.00	••	(-) 2,00.00			

	Head			Total grant	Actual expenditure (₹ in lakh)	Excess (+) Saving (-)
	796	Tribal Areas	s Sub-Plan			
	Plan	STATE PL	AN (ANNUAL PLAN	V & XII TH PLAN)		
23.			•	of Mid-Day Meals in School		
		О	4,00.00	4,00.00		(-) 4,00.00
	02	Secondary I	Education			
	101	Inspection				
	Plan	STATE PL	AN (ANNUAL PLAN	V & XII TH PLAN)		
24.	SP001	Strengthenin	ng of Administrative a	nd Supervisory Staff [ES]		
		O	2,00.00	2,00.00	••	(-) 2,00.00
	105	Teachers Tr	aining			
	Plan	STATE PL	AN (ANNUAL PLAN	V & XII TH PLAN)		
25.	SP007	1.1	Educational Developm ucation (State Share) (	nent including Teachers Training OCASPS) [ES]	5	
		O	2,00.00	2,00.00	••	(-) 2,00.00
	789	Special Con	nponent Plan for Scheo	luled Castes		
No	n Plan					
26.	005		o Non-Government Hi Teaching and Non-teac	gher Secondary hing Staff Cost [ES] [ES]		
		O	28,42.12	28,42.12	••	(-) 28,42.12
			AN (ANNUAL PLAN	,		
27.	SP028	Level (Class	Poor Girl Students at a IX-XII) [ES]	Secondary and Higher Secondar	y	
			18,00.00	18,00.00	••	(-) 18,00.00
28.	SP033	& Adult Edu	ucation (Central Share)		7	
		О	2,40.00	2,40.00	••	(-) 2,40.00
	800	Other Exper	nditure			
No	on Plan					
29.	001	Maintenance [ES]	e and Repairs of Non-C	Government Secondary Schools		
		O	1,50.00	1,50.00	••	(-) 1,50.00
30.	003	[ES]	r Central Scholarships	in Residential Secondary Schoo	ls	
		O	1,32.20	1,32.20	••	(-) 1,32.20
			AN (ANNUAL PLAN	· ·		
31.	SP051	& Secondar	y stage [ES]	hensive evaluation at the Primar	У	
		О	2,00.00	2,00.00	••	(-) 2,00.00

Head			Total grant	Actual expenditure (₹ in lakh)	Excess (+) Saving (-)
80 001	General Direction and	d Administration			
		AN (ANNUAL PLAnt of School Manage	AN & XII TH PLAN) ement System [ES]		
	O	1,60.00	1,60.00	••	(-) 1,60.00
789	Special Com	nponent Plan for Sch	neduled Castes		
		AN (ANNUAL PLAtion of e-Governance	AN & XII TH PLAN) re [ES]		
	О	6,00.00	6,00.00		(-) 6,00.00
	Reasons for a (July 2017).  General Ed		ntire budgeted fund in the above	e sub-heads have not	been intimated
01	Elementary	Education			
789	Special Com	nponent Plan for Sc	heduled Castes		
			AN & XII TH PLAN) xisting Primary School(ES)		
	O R (-)	26,00.00 24,03.56	1,96.44		(-) 1,96.44
	Other Expen				
		AN (ANNUAL PLAnt of Academic Infra	AN & XII TH PLAN)		
35. 31031	•	19,70.66 19,70.00	0.66		(-) 0.66
02	Secondary E	Education			
800	Other Expen	nditure			
			AN & XII TH PLAN)		
36. SP007	Development Education [H		ouncil of Higher Secondary		
	O R (-)	5,00.00 ) 2,00.00	3,00.00		(-) 3,00.00

	Head	ı <b>d</b>		rant	Actual expenditure (₹ in lakh)	Excess (+) Saving (-)		
	80	General						
	796	Tribal Areas Sub-P	lan					
37.		STATE PLAN (A) Implementation of	NNUAL PLAN & XII TH e-Governance [ES]	PLAN)				
		O 3,00.0 R (-) 2,50.0	00	50.00		(-) 50.00		
			ion of fund through re-app intimated (July 2017).	opriation and non-u	tilisation of residual	fund in above		
	2202	General Education	n					
	01	Elementary Educat	tion					
	101	Government Prima	ry Schools					
No	n Plan							
38.	001	Government Prima	ry Schools [ES]					
		O 5,56.7	79 5	,56.79	4,43.93	(-) 1,12.86		
	104	Inspection						
No	n Plan							
39.	001	Primary Schools [H	ES]					
		O 79,03.4	41 79	,03.41	60,07.29	(-) 18,96.12		
	107	Teachers Training						
No	n Plan							
40.	001		Training Institute (Governm n-Govt. Aided) [ES]	ent, Government				
		O 14,01.5	55 14	,01.55	12,01.46	(-) 2,00.09		
	108	Text Books						
No	n Plan	lan						
41.	001	01 Provision of Free Books etc. for Children of Primary Schools [ES]						
	-	O 11,49.7		,49.76	3,84.00	(-) 7,65.76		
40			NNUAL PLAN & XII TH					
42.	SP004	[ES]	lised Text Books for Childr	en at Filmary Stage				
		O 1,54,00.0	00 1,54	,00.00	1,29,72.99	(-) 24,27.01		

	Head		Total grant	Actual expenditure (₹ in lakh)	Excess (+) Saving (-)		
	111	Sarva Shiksha Abhiyan		( · · · · · · · · · · · · · · · · · · ·			
	Plan	STATE PLAN (ANNUAL P	PLAN & XII TH PLAN)				
43.	SP001	Provision for Sarbasiksha Ab	ohijan (State Share) [ES]				
44.	SP005	O 7,00,00.00 Sarbasiksha Abhijan (Centra	7,00,00.00 I Share) (OCASPS) [ES]	3,21,67.08	(-) 3,78,32.92		
		O 20,00,00.00	20,00,00.00	5,43,78.52	(-) 14,56,21.48		
	112	National Programme of Mid	Day Meals in Schools				
No	n Plan	Č	•				
45.		Mid-Day Meal for Children [	ES]				
		O 3,40.92	3,40.92	2,07.18	(-) 1,33.74		
	Plan	STATE PLAN (ANNUAL I	· ·	_,,,,,,,	() 1,55.7		
46.	SP008	National Programme Nutritic (Mid-Day Meal) (Central Sha	onal Support to Primary Education are) (OCASPS)				
		O 14,00,00.00	14,00,00.00	6,94,36.93	(-) 7,05,63.07		
	789	Special Component Plan for	Scheduled Castes				
	Plan	STATE PLAN (ANNUAL I	PLAN & XII TH PLAN)				
47.	SP021	Provision for Sarbasiksha Ab	ohijan (State Share) [ES]				
		O 2,40,00.00	2,40,00.00	1,52,15.16	(-) 87,84.84		
48.	SP036	National Programme Nutrition (Mid-day Meal) (Central Sha	onal Support to Primary Education are) (OCASPS) [ES]				
		O 4,80,00.00	4,80,00.00	2,93,91.91	(-) 1,86,08.09		
49.	SP037	Sarbasiksha Abhijan (Central	l Share) (OCASPS) [ES]				
		O 7,20,00.00	7,20,00.00	2,49,38.14	(-) 4,70,61.86		
	796	Tribal Areas Sub-Plan					
	Plan	STATE PLAN (ANNUAL I	PLAN & XII TH PLAN)				
50.	SP021	Provision for Sarbasiksha Ab	ohijan (State Share) [ES]				
		O 60,00.00	60,00.00	33,96.33	(-) 26,03.67		
51.	SP024	Printing of Nationalised Text [ES]	Books for Children at Primary Stage		(-) 1,88.93		
		O 13,20.00	13,20.00	11,31.07	(-) 1,00.73		
52.	SP036	National Programme Nutritional Support to Primary Education (Mid-day Meal)(Central Share)(OCASPS)[ES]  (-) 42,97.80					
	GD00F	O 1,20,00.00	1,20,00.00	77,02.20	(),,		
53.	SP037	Sarbasiksha Abhijan (Centra					
		O 1,80,00.00	1,80,00.00	54,85.63	(-) 1,25,14.37		
	800	Other Expenditure					
		STATE PLAN (ANNUAL I	· · · · · · · · · · · · · · · · · · ·				
54.	SP004	Establishment of a Board for	Primary Education [ES]				
		O 4,00.00	4,00.00	2,70.00	(-) 1,30.00		

Head	Total grant	Actual expenditure (₹ in lakh)	Excess (+) Saving (-)		
02	Secondary Education				
105	Teachers Training				
Plan	STATE PLAN (ANNUAL PLAN & XII TH PLAN)				
55. SP008	Support for Educational Development including Teachers Train & Adult Education (Central Share) (OCASPS) [ES]	ning			
	O 7,00.00 7,00.00	12.16	(-) 6,87.84		
110	Assistance to Non-Government Secondary Schools				
Non Plan					
56. 002	School for Boys and Girls (Anglo Indian) [ES]				
	O 7,41.02 7,41.02	6,51.81	(-) 89.21		
Plan	STATE PLAN (ANNUAL PLAN & XII TH PLAN)				
57. SP004	Improvement of Libraries, Reading Rooms, etc. in Secondary Schools [ES]				
	O 5,60.00 5,60.00	4,50.22	(-) 1,09.78		
58. SP020	Rashtriya Madhyamik Shiksha Abhiyan (RMSA) (State Share)	[ES]			
	O 70,00.00 70,00.00	18,84.85	(-) 51,15.15		
59. SP026	Rastrya Madhyamik Shiksha Abhiyan (RMSA) (Central Share) (OCASPS) [ES]	)	()01,10.10		
	O 4,00,00.00 4,00,00.00	28,27.28	(-) 3,71,72.72		
789	Special Component Plan for Scheduled Castes				
Plan	STATE PLAN (ANNUAL PLAN & XII TH PLAN)				
60. SP001	Strengthening of Science Laboratories in Secondary School [E	S]			
	O 3,00.00 3,00.00	1,31.60	(-) 1,68.40		
61. SP012	Improvement of Buildings of Secondary Schools [ES]				
	O 12,00.00 12,00.00	10,20.25	(-) 1,79.75		
62. SP026	Rastriya Madhyamik Siksha Abhiyan (RMSA) (State Share) [E	ES]			
	O 24,00.00 24,00.00	8,08.70	(-) 15,91.30		
63. SP029	Rastriya Madhyamik Shiksha Abhiyan (RMSA) (Central Share [ES]				
	O 2,00,00.00 2,00,00.00	12,13.05	(-) 1,87,86.95		
796	Tribal Areas Sub-Plan				
Plan	STATE PLAN (ANNUAL PLAN & XII TH PLAN)				
64. SP012	Improvement of Buildings of Secondary Schools [ES]				
	O 3,00.00 3,00.00	2,12.18	(-) 87.82		
65. SP030	Rastriya Madhyamik Siksha Abhiyan (RMSA) (State Share) (OCASPS) [ES]				
	O 6,00.00 6,00.00	1,06.45	(-) 4,93.55		
66. SP032	Rastriya Madhyamik Shiksha Abhiyan (RMSA) (Central Share (OCASPS) [ES]	*)			
	O 40,00.00 40,00.00	1,59.68	(-) 38,40.32		

Head			Total grant	Actual expenditure (₹ in lakh)	Excess (+) Saving (-)	
800	Other Exp	enditure		,		
Non Plan						
67. 013	The West	Bengal Board of Secon	ndary Education [ES]			
	O	39,49.06	39,49.06	31,50.11	(-) 7,98.95	
		•	AN & XII TH PLAN)			
68. SP029	Improvem	ent of Buildings of Jr.	High Schools [ES]			
	O	35,00.00	35,00.00	22,78.57	(-) 12,21.43	
69. SP048	IX to XII)		at Secondary & H S Level (Clas	S		
	O	12,00.00	12,00.00	1,24.16	(-) 10,75.84	
2551	II:II Amaa					
	Hill Areas					
60	Other Hill	! Areas				
191	Assistance	e to Darjeeling Gorkha	Autonomous Hill Council			
Plan	STATE P	LAN (ANNUAL PLA	AN & XII TH PLAN)			
70. SP046	School Ed	lucation Sector [ES]				
	O	3,00.00	3,00.00	26.30	(-) 2,73.70	
	Reasons	for saving in above sul	b-heads have not been intimated	(July 2017).		
2202	General E	Education				
01	Elementar	y Education				
789	789 Special Component Plan for Scheduled Castes					
Plan	STATE P	LAN (ANNUAL PLA	AN & XII TH PLAN)			
71. SP022	Developm	ent of Academic Infra	structure			
	O R	7,00.00 (-) 7,00.00	<b></b>			

Head			Total grant	Actual expenditure (₹ in lakh)	Excess (+) Saving (-)			
796	Tribal Area	s Sub-Plan						
Plan	STATE PL	STATE PLAN (ANNUAL PLAN & XII TH PLAN)						
72. SP022	Developme	nt of Academic	Infrastructure (ES)					
	O R	4,00.00		<del></del>				
	Reasons for (July 2017)		entire budget provision through re-a	ppropriation have n	ot been intimated			
	(iv) Exces	s occurred main	ly under :					
Head			Total grant	Actual expenditure (₹ in lakh)	Excess (+) Saving (-)			
2202	General E	ducation						
02	Secondary	Education						
106	Text Books	S						
Plan	STATE PI	AN (ANNUAL	, PLAN & XII TH PLAN)					
73. SP001	Printing an Stage [ES]	d Delivery of Te	ext Books for students at Secondary					
	R	56,08.62	56,08.62	56,08.62				

Reasons for creation of fund by way of re-appropriation based on actual expenditure have not been intimated (July 2017).

Head		Total grant	Actual expenditure (₹ in lakh)	Excess (+) Saving (-)			
2202	General Education						
01	Elementary Education						
112	National Programme of Mid Day Meals in Schools						
	STATE PLAN (ANNUAL PLAN & XII TH PLAN) Mid-Day Meal for Children (State Share) (OCASPS) [ES]						
	O 3,50,00.00 R (-) 2,32.81	3,47,67.19	4,62,23.53	+1,14,56.34			
789	Special Component Plan for Scheduled Castes						
	STATE PLAN (ANNUAL PLAN & XII TH PLAN)						
75. SP013	Mid-Day Meal for Children (State Share) (OCASPS) [ES]						
	O 1,20,00.00 R 69.88	1,20,69.88	1,95,65.94	+74,96.06			
	09.88						
76. SP038	Special Assistance to Programme of Mid-Day Meals in School						
	O 8,00.00 R 23,32.00	31,32.00	23,32.00	(-) 8,00.00			
	R 23,32.00 \int						
796	Tribal Areas Sub-Plan						
Plan	STATE PLAN (ANNUAL PLAN & XII TH PLAN)						
77. SP013	Mid-day Meal for Children (State Share) (OCASPS) [ES]						
	$ \begin{array}{ccc} O & & 30,00.00 \\ R & & 1,62.93 \end{array} $	31,62.93	51,27.28	+19,64.35			
	Other Expenditure						
<b>Non Plan</b> 78. 003	District Primary Schools Council/Board [ES]						
	O 35,01.31 R 7,38.43	42,39.74	40,21.98	(-) 2,17.76			
DI	-		,,	( ) =,			
	STATE PLAN (ANNUAL PLAN & XII TH PLAN) Provision for Incentive to the Development of Elementary						
77. 51 003	Education						
	O 1,70,00.00 R 2,15,78.76	3,85,78.76	3,88,13.75	+2,34.99			
	R 2,15,78.76						

Head		Total grant	Actual expenditure (₹ in lakh)	Excess (+) Saving (-)				
02	Secondary Education							
110	Assistance to Non-Government Secondary Schools							
Non Plan								
80. 001	11 Secondary Schools for Boys and Girls [ES]							
	O 87,24,62.70 R (-) 7.50	87,24,55.20	91,75,16.60	+4,50,61.40				
789	Special Component Plan for Scheduled Castes							
	STATE PLAN (ANNUAL PLAN & XII TH PLAN)							
81. SP018	8 Provision for Improvement of School Environment and Creation of Assets							
	$ \begin{array}{ccc} O & 2,40.00 \\ R & 20,10.30 \end{array} $	22,50.30	21,80.01	(-) 70.29				
	R 20,10.30 \int							
800	Other Expenditure							
Plan	STATE PLAN (ANNUAL PLAN & XII TH PLAN)							
82. SP003	3 Development of W.B. Board of Secondary Education [ES]							
	O 8,00.00 R 38,15.95	46,15.95	44,05.43	(-) 2,10.52				
	R 38,15.95							
83. SP023	West Bengal School Service Commission for the Recruitment of Teachers in Non-Government Secondary Schools [ES]							
	O 1,00.00 }	4,60.00	4,30.00	(-) 30.00				
	R 3,60.00 \int							

Reasons for enhancement/reduction of fund through re-appropriation and final saving/excess in above cases have not been intimated (July 2017).

### Grant No. 15 SCHOOL EDUCATION

Hea	d	Total gr	ant	Actual expenditure (₹ in lakh)	Excess (+) Saving (-)
220	)2	General Education			
0	)]	Elementary Education			
10	)2	Assistance to Non Government Primary School	ls		
Non Pla	ın				
84. 00	01	Schools for Boys and Girls [ES]			
		O 43,32,93.14 43,32	,93.14	46,35,24.53	+3,02,31.39
0	)2	Secondary Education			
11	0	Assistance to Non-Government Secondary Sch	ools		
Non Pla	ın				
85. 00	06	Assistance to Non-Government Higher Second	ary Institutions [ES]		
		O 19,85.30 19	,85.30	20,84.61	+99.31
0	02	General Education Secondary Education			
11	0	Assistance to Non-Government Secondary Sch	ools		
	27	STATE PLAN (ANNUAL PLAN & XII THE Scheme for setting up of 6000 Model Schools a Benchmark of Excellence (State Share) (OCAS)	at Block level as		
			••	38,54.00	+38,54.00
78	39	Special Component Plan for Scheduled Castes			
		STATE PLAN (ANNUAL PLAN & XII TH	<i>'</i>		
87. SP03		Scheme for setting up of 6000 Model Schools a Benchmark of Excellence (State Share) (OCAS		11.77.00	+11.77.00
79	96	Tribal Areas Sub-Plan	••	11,77.00	+11,77.00
		STATE PLAN (ANNUAL PLAN & XII TH	PLAN)		
	33	Scheme for setting up of 6000 Model Schools a Benchmark of Excellence (State Share) (OCAS	at Block level as	3,21.00	+3,21.00
		Reasons for incurring expenditure without any intimated (July 2017)	y budget provision	in above sub-heads h	nave not been

Reasons for incurring expenditure without any budget provision in above sub-heads have not beer intimated (July 2017).

# Capital (Voted)

- (i) The grant closed with a saving of ₹ 5,47,65.17 lakh (92.67 per cent of budget provision). No portion of saving was surrendered by department during the year.
- (ii) Similar saving of  $\ref{1}$ ,64,27.96 lakh (62.46 per cent of budget provision) and  $\ref{1}$  17,26,39.68 lakh (96.02 per cent of budget provision) was noticed in the grant during 2015-2016 and 2014-2015 respectively.

# **Grant No. 15 SCHOOL EDUCATION**

(iii) Saving occurred mainly under:

	Head		Total grant	Actual expenditure (₹ in lakh)	Excess (+) Saving (-)	
	4202	Capital Outlay on Edu	cation, Sports, Art and Culture			
	01	General Education				
	789	Special Component Plan	n for Scheduled Castes			
	Plan	STATE PLAN (ANNU	AL PLAN & XII TH PLAN)			
89.	SP001	Infrastructure Facilities Programme under RIDI	for Elementary/Secondary Education [ES]			
		O 7,00.00	7,00.00	••	(-) 7,00.00	
90.	SP006	Backward Region Gran	t (Special ) funded by the State [ES]			
		O 1,20,00.00	1,20,00.00	••	(-) 1,20,00.00	
	796	Tribal Areas Sub-Plan				
	Plan	STATE PLAN (ANNU	AL PLAN & XII TH PLAN)			
91.	SP001	Infrastructure Facilities Programme under RIDI	for Elementary/Secondary Education F (RIDF) (ES)			
		O 2,00.00	2,00.00	••	(-) 2,00.00	
92.	SP006	Backward Region Gran	t (Special ) funded by the State [ES]			
		O 40,00.00	40,00.00	••	(-) 40,00.00	
	800	Other Expenditure				
	Plan	STATE PLAN (ANNU	(AL PLAN & XII TH PLAN)			
93.	SP005	Infrastructure Facilities Programme under RIDI	for Elementary/Secondary Education [ES]			
		O 16,00.00	16,00.00	••	(-) 16,00.00	
		Reasons for non-utilisati 2017).	on of entire budgeted fund in above su	b-heads have not bee	en intimated (July	
	4202	Capital Outlay on Edu	cation, Sports, Art and Culture			
	01	General Education				
	201	Elementary Education				
	Plan	STATE PLAN (ANNU	(AL PLAN & XII TH PLAN)			
94.	SP001	Strengthening of Admir Accommodation, etc.) [	nistrative and Supervisory Staff (includin ES]	ng		
		O 40,00.00	40,00.00	1,01.80	(-) 38,98.20	
95.	SP002	Improvement of Teache	ers' Training Facilities [ES]			
		O 60,00.00	60,00.00	4,99.22	(-) 55,00.78	
	202	Secondary Education				
	Plan	STATE PLAN (ANNU	AL PLAN & XII TH PLAN)			
96.	SP002	Development of Govern	nment Secondary Schools [ES]			
		O 80,00.00	80,00.00	27,88.24	(-) 52,11.76	

## **Grant No. 15 SCHOOL EDUCATION**

Head		Т	otal grant	Actual expenditure (₹ in lakh)	Excess (+) Saving (-)
97. SP005	Girls Hoste	el (State Share) [ES] 6,00.00	6,00.00	47.79	(-) 5,52.21
98. SP007	O 2	Region Grant (Special ) funde ,20,00.00 For saving in above sub-heads	2,20,00.00		(-) 2,11,02.24

### **Grant No. 16 ENVIRONMENT (ALL Voted)**

Section and Major Head	Total grant	Actual expenditure (₹ in thousand)	Excess (+) Saving (-)
REVENUE -			
Major Head			
2215 Water Supply and Sanitation			
2251 Secretariat-Social Services			
3425 Other Scientific Research			
3435 Ecology and Environment			
Voted - Original Supplementary  62,23,79	62,23,79	40,87,94	(-) 21,35,85
Supplementary J Amount surrendered during the year (31 March 2017)			Nil

#### **Notes and Comments -**

### Revenue(Voted)

- (i) The grant closed with a saving of ₹21,35.85 lakh (34.32 per cent of budget provision).
- (ii) No portion of saving of ₹ 21,35.85 lakh was surrendered by the department during the year. Similar saving of ₹ 12,33.04 lakh (21.67 per cent of budget provision) and non-surrender of saving was noticed in the grant during 2015-16.
- (iii) Similar persistent saving was noticed in the grant during last five years as under:

	Saving	Ţ,
Year	Amount (₹in lakh)	Percentage
2015-2016	12,33.04	21.67
2014-2015	6,74.77	19.13
2013-2014	18,15.65	53.62
2012-2013	16,07.52	41.82
2011-2012	17,16.55	56.06

(iv) Saving occurred mainly under:

	Total amout	Actual	Excess (+)
Head	Total grant	expenditure	Saving (-)
		(₹ in lakh)	

#### 3435 Ecology and Environment

- 03 Environmental Research and Ecological Regeneration
- 101 Conservation Programmes

#### Plan STATE PLAN (ANNUAL PLAN & XII TH PLAN)

1. SP005 Integrated coastal Zone Management Project W.B.(State's Share)(EN)

O 4,32.00 4,32.00 .. (-) 4,32.00

Reasons for non-utilisation of entire budgeted fund have not been intimated (July 2017).

## **Grant No. 16 ENVIRONMENT**

	Head		To	otal grant	Actual expenditure (₹ in lakh)	Excess (+) Saving (-)
	3435	Ecology and	d Environment			
	03	Environmen	ntal Research and Ecological	Regeneration		
	003	Environmen	ntal Education/Training/ Exter	nsion		
	Plan	STATE PL	AN (ANNUAL PLAN & XII	I TH PLAN)		
2.	SP003	Climate Cha	ange Studies [EN]			
		O	10,00.00	10,00.00	7,50.00	(-) 2,50.00
	102	Environmen	ntal Planning and Coordination	n		
3			AN (ANNUAL PLAN & XII  ntal Research and Developmen	ŕ		
٥.	51 001		10,32.00	10,32.00	7,38.69	(-) 2,93.31
	103		d Ecological Regeneration		7,20.03	( ) =,> = 1
			AN (ANNUAL PLAN & XII	I TH PLAN)		
4.		Research, T	raining and Awareness for Ins Wetland Management [EN]	<i>'</i>		
		O	1,70.00	1,70.00	76.30	(-) 93.70
	04	Prevention of	and Control of Pollution			
	103	Prevention of	of Air and Water Pollution			
	Plan	STATE PL	AN (ANNUAL PLAN & XII	I TH PLAN)		
5.	SP005	Capacity Bu (State Share	nilding for Industrial Pollution () [EN]	Management Project		
		O	9,60.00	9,60.00	4,00.00	(-) 5,60.00
	800	Other Exper	nditure			
	Plan	STATE PL	AN (ANNUAL PLAN & XII	I TH PLAN)		
6.	SP004		or Govts Share to Hazardous Vical Waste Management Unit		s	
		O	1,10.00	1,10.00	24.20	(-) 85.80

119

Reasons for saving in the above sub-heads have not been intimated (July 2017).

# Grant No. 17 EXCISE (All Voted)

Section a  REVEN  Major  2039  2052  2059	Head State Excise	General Services s	Total grant	Actual expenditure (₹ in thousand)	Excess (+) Saving (-)
Amou			1,42,68,17	1,11,89,89	(-) 30,78,28 Nil
CAPITAL Major Head 4059 Capital Outlay on Public Works Voted -					
Origi Suppl Amou			11,65,00	3,84,43	(-) 7,80,57 Nil
Notes	and Commen	ts -			
Revenue ( Voted )  (i) The grant closed with saving of ₹ 30,78.28 lakh (21.57 per cent of budget provision). Similar saving was observed in the grant since 2010-2011.  (ii) No portion of saving of ₹ 30,78.28 lakh was surrendered by the department during the year.  (iii) Saving occurred mainly under:					
	Head		Total grant	Actual expenditure (₹ in lakh)	Excess (+) Saving (-)
	2039 State Ex 00 001 Direction on Plan 1. 001 Superinte O R	and Administration	31,64.57	23,17.28	(-) 8,47.29

Reasons for withdrawal of fund by way of re-appropriation in the sub-head and final saving have not been intimated (July 2017).

### **Grant No. 17 EXCISE**

Head		Total grant	Actual expenditure (₹ in lakh)	Excess (+) Saving (-)
	State Excise			
00 001	Direction and Administration			
Non Plan				
2. 002	District Charges [EX]			
		1 02 50 42	94.07.96	( ) 10 52 56
	O $1,02,41.09$ R $1,09.33$	1,03,50.42	84,97.86	(-) 18,52.56
		n of fund for ₹ 1,62.75 lakh vis on and final saving have been in		fund for ₹ 53.42
Plan	STATE PLAN (ANNUAL PI	LAN & XII TH PLAN)		
3. SP001	Superintendence			
	O 3,00.00	3,00.00	9.26	(-) 2,90.74
800	Other Expenditure			
Plan 4. SP005	STATE PLAN (ANNUAL PI Purchase of Machinery for Che Examination Laboratory and o	emical		
	O 1,50.00	1,50.00	4.00	(-) 1,46.00
	Reasons for saving in the abov	e sub-heads have not been intim	nated (July 2017).	
	(iv) Excess occurred mainly und	der :		
Head		Total grant	Actual expenditure	Excess (+) Saving (-)
2059	Public Works		(₹ in lakh)	
	Office Buildings			
01				
	Construction			
	Construction			
051 Non Plan	Construction  Stamps and Registration			

(i) The grant closed with a saving of ₹7,80.57 lakh (67 per cent of budget provision).

(ii) No portion of saving of  $\ref{7,80.57}$  lakh was surrendered by the department during the year. Similar saving and non-surrender was observed in the grant since 2010-2011.

# Grant No. 17 EXCISE

(iii) Saving occurred mainly under:

Head		Tot	al grant		Excess (+) Saving (-)
4059	Capital Outlay	on Public Works			
01	Office Buildings				
051	Construction				
Plan	STATE PLAN (	ANNUAL PLAN & XII	TH PLAN)		
6. SP005	State Excise [EX	]			
	O 11,63	5.00	11,65.00	3,84.43	(-) 7,80.57

Reasons for saving have not been intimated (July 2017).

122

Section and Major Head		Total grant or appropriation	Actual expenditure (₹ in thousand)	Excess (+) Saving (-)		
REVE	NUE -					
Major	Head					
2014	Administration of Justice					
2020	Collection of Taxes on Incom	me and Expenditure				
2029	Land Revenue					
2030	Stamps and Registration					
2035	Collection of Other Taxes on Property and Capital transactions					
2040	Taxes on Sales, Trade etc.					
2045	Other Taxes and Duties on Commodities and Services					
2047	Other Fiscal Services					
2048	Appropriation for reduction or avoidance of Debt					
2049	Interest Payments					
2051	Public Service Commission					
2052	Secretariat-General Services					
2054	Treasury and Accounts Ada	ministration				
2058	<b>Stationery and Printing</b>					
2059	<b>Public Works</b>					
2070	Other Administrative Servi	ces				
2071	Pensions and Other Retiren	nent benefits				
2075	Miscellaneous General Serv	rices				
2235	Social Security and Welfare	•				
2250	<b>Other Social Services</b>					
3454	Census Surveys and Statisti	cs				
3475	Other General Economic Se	ervices				
Voted	<u>-</u>					
Orig	1	1,56,96,04,68	1,56,89,02,23	(-) 7,02,45		
	Amount surrendered during 13,72 the year (31 March 2017)					
Charg	ed -					
Orig	(	2,80,42,62,30	2,59,35,39,56	(-) 21,07,22,74		
	plementary 15,91,67,43 J ount surrendered during			Nil		
	the year (21 March 2017)					

the year (31 March 2017)

Actual

expenditure

Excess (+)

Saving (-)

Total grant or

appropriation

(₹ in thousand) CAPITAL -**Major Head** 4059 **Capital Outlay on Public Works** 4216 **Capital Outlay on Housing** 4885 Other Capital Outlay on Industries and Minerals 5465 **Investments in General Financial and Trading Institutions** 6003 **Internal Debt of the State Government** 6004 Loans and Advances from the Central Government 7610 Loans to Government Servants, etc. Voted -93,35,36 Original 1,00,89,38 90,50,19 (-) 10,39,19 Supplementary Amount surrendered during Nil the year (31 March 2017) Charged -4,05,58,40,56 9,73,52,76 Original 4,15,31,93,32 1,22,20,48,53 (-) 2,93,11,44,79 Supplementary Amount surrendered during Nilthe year (31 March 2017) **Notes and Comments -**Revenue (Voted) (i) Though the grant closed with a saving of ₹ 7,02.45 lakh which was less than 5 per cent (actual 0.04 per cent) of total budget provision, remarkable variations between budget provision and actual expenditure were noticed in some sub-heads. (ii) Saving occurred mainly under: Head **Total grant Actual** Excess (+) expenditure Saving (-) (₹ in lakh) 2020 **Collection of Taxes on Income and Expenditure** 00 104 Collection Charges-Agricultural Income-tax Non Plan 1. 001 Collection of Charges on Agricultural Income Tax [FT] 5,45.62 \\ (-) 1.07 \} O 4,32.89 5,44.55 (-) 1,11.66 R

Head	Total	grant	Actual expenditure (₹ in lakh)	Excess (+) Saving (-)
<i>00</i> 001	Taxes on Sales, Trade etc.  Direction and Administration	II DI AND		
	STATE PLAN (ANNUAL PLAN & XII T Implementation of the Scheme under Nation (NeGP)  O 2,50.00 R (-) 2,45.28		1.72	(-) 3.00
00	Treasury and Accounts Administration  Directorate of Accounts and Treasuries			
Non Plan 3. 001	Directorate of Accounts and Treasuries [FA]  O 5,72.56  R (-) 30.20	5,42.36	4,03.94	(-) 1,38.42
Non Plan	Pay and Accounts Offices  Calcutta Pay and Acconts Office [FA]  O 18,70.00 R 18.39	18,88.39	15,52.32	(-) 3,36.07
Non Plan	Treasury Establishment  Other Treasuries [FA]  O 91,25.98  R 11.82	91,37.80	75,79.25	(-) 15,58.55

Reasons for enhancement/reduction of fund by way of surrender/re-appropriation and final saving in the above sub-heads have not been intimated (July 2017).

Head			Total grant	Actual expenditure (₹ in lakh)	Excess (+) Saving (-)
2014	Administ	tration of Justice			
00					
116	State Adr	ministrative Tribuna	ıls		
Plan	STATE I	PLAN (ANNUAL I	PLAN & XII TH PLAN)		
6. SP002	Compute Bidhanna		t Bengal Taxation Tribunal,		
	O	4,55.00	4,55.00		(-) 4,55.00
2030	Stamps a	and Registration			
01	Stamps-J	<i>Judicial</i>			
101	Cost of S	tamps			
Non Plan					
7. 001	Cost of S	stamps Supplied to C	Central Stamps Stores [FT]		
	O	1,77.42	1,77.42		(-) 1,77.42
2054	Treasury	y and Accounts Ad	ministration		
00					
098	Local Fu	nd Audit			
Non Plan		14 1			
8. 001		r and Assistant Exar			
9. 004	O Leave an	12,87.05 d Pension Contribut	12,87.05	••	(-) 12,87.05
9. 004	O	2,36.27	2,36.27		(-) 2,36.27
502		ure awaiting Transfe			(-) 2,50.27
Non Plan	L •		-		
	Banking	Cash Transaction Ta	ax [FA]		
	O	1,19.36	1,19.36	••	(-) 1,19.36

]	Head			Total grant	Actual expenditure (₹ in lakh)	Excess (+) Saving (-)
	2071	Pensions an	nd Other Retireme	nt benefits		
	01	Civil				
	111	Pensions to	Legislators			
Non	Plan					
11.	002	Legislative		Members of the West Bengal erstwhile West Bengal Legislative eceased Members		
		O	5,50.00	5,50.00	••	(-) 5,50.00
	2235	Social Secu	urity and Welfare			
	60		al Security and Welf	ara Programmas		
			, ,	are i rogrammes		
		Other Progr	rammes			
	Plan					
12.	071		mpensation Scheme	s Compensation under the West for affected persons under the		
		O 1	,10,25.00	1,10,25.00	••	(-) 1,10,25.00
	Reasons for non-utilisation of entire budgeted fund in the above sub-heads have not been intimate (July 2017).					
		Collection	of Taxes on Income	e and Expenditure		
	00					
	105	Collection C Employmen		rofessions, Trades, Callings and		
Non	Plan					
13.	001	Collection 6 Employmen		Professions, Trades, Callings and		
		0	16,98.29	16,98.29	12.13	(-) 16,86.16

]	Head			Total grant	Actual expenditure (₹ in lakh)	Excess (+) Saving (-)
	2030	Stamps and	I Registration			
	03	Registration	ı			
	001	Direction ar	nd Administration			
Nor	ı Plan					
14.	002	District Cha	arges [FT]			
		O	82,72.04	82,72.04	68,09.37	(-) 14,62.67
	2040	Taxes on Sa	ales,Trade etc.			
	00					
	001	Direction ar	nd Administration			
Nor	ı Plan					
15.	001		l Taxes Directorate [FT]			
		О	34,28.72	34,28.72	31,62.34	(-) 2,66.38
	101	Collection C	Charges			
	ı Plan					
16.	001		ablishment [FT]			
			66,83.02	1,66,83.02	1,49,57.00	(-) 17,26.02
	2045	Other Taxe	es and Duties on Commo	dities and Services		
	00					
	101	Collection C	Charges-Entertainment Ta	X		
Nor	ı Plan					
17.	001	Entertainme				
		О	3,45.59	3,45.59	2,63.86	(-) 81.73
		Collection C	Charges-Electricity Duty			
	Plan	CI C				
18.	004		nnected with the Adminis Outy Act, 1935 [FT]	stration of the Bengal		
		O	2,30.93	2,30.93	97.24	(-) 1,33.69

Head		Total grant	Actual expenditure (₹ in lakh)	Excess (+) Saving (-)
2047	Other Fiscal Services			
00				
103	Promotion of Small Savings			
Non Plan				
19. 001	Promotion of Small Savings [1	FA]		
	O 33,84.39	33,84.39	9,52.55	(-) 24,31.84
2052	Secretariat-General Services	S		
00				
	Secretariat			
Non Plan	Sociouriu			
	Finance Department [FA]			
	O 79,61.45	79,61.45	62,91.68	(-) 16,69.77
Plan	STATE PLAN (ANNUAL P	LAN & XII TH PLAN)		
21. SP004	Finance Department Data Prod	cessing Centre (FA)		
	O 1,50.00	1,50.00	53.28	(-) 96.72
091	Attached Offices			
Non Plan				
22. 006	Central Despatch Section [FA	]		
	O 2,91.44	2,91.44	1,57.43	(-) 1,34.01
2054	Treasury and Accounts Adm	ninistration		
00				
097	Treasury Establishment			
Plan	STATE PLAN (ANNUAL P	LAN & XII TH PLAN)		
	Computerisation of Treasuries			
	O 3,00.00	3,00.00	1,29.19	(-) 1,70.81

	Head		1	Fotal grant	Actual expenditure (₹ in lakh)	Excess (+) Saving (-)
	2058	Stationery	and Printing			
	00					
	101	Purchase an	nd Supply of Stationery Store	es		
Nor	ı Plan					
24.	002	Purchases o	of Stationery Stores [FA]			
		O	3,52.28	3,52.28	46.32	(-) 3,05.96
	2071	Pensions ar	nd Other Retirement benef	fits		
	01	Civil				
	110	Pensions of	Employees of Local Bodies	3		
Nor	ı Plan					
25.	002	Payment of	Pension to the Employees of	of Panchayat Bodies [FA]		
		O 2	,26,97.06	2,26,97.06	2,23,39.01	(-) 3,58.05
	111	Pensions to	legislators			
Nor	n Plan					
26.	001	Fund for Pa	syment for Pension to Legisl	ators [FA]		
		O	12,61.39	12,61.39	10,81.90	(-) 1,79.49
	115	Leave Enca	shment Benefits			
Nor	ı Plan					
27.	001	Fund Requi	red for Payment on Leave E	Encashment Benefits [FA]		
		O 7	,12,31.07	7,12,31.07	6,18,91.77	(-) 93,39.30
	800	Other Exper	nditure			
Nor	ı Plan					
28.	001	•	red for Meeting Other Expe	nditure [FA]		
		O	88,43.81	88,43.81	50,37.87	(-) 38,05.94

]	Head		Total grant	Actual expenditure (₹ in lakh)	Excess (+) Saving (-)
	2075	Miscellaneous General Service	es		
	00				
	103	State Lotteries			
Non	Plan				
29.	001	State Lotteries [FT]			
		O 71,89.37	71,89.37	38,61.82	(-) 33,27.55
	2235	Social Security and Welfare			
	60	Other Social Security and Welfa	re Programmes		
	200	Other Programmes			
Non	Plan				
30.	045	Payment of Monthly Allowance Fighters) of Swatantrata Sainik S			
		O 56,29.00	56,29.00	8,48.01	(-) 47,80.99
		Reasons for saving in the above	sub-heads have not been intima	ated (July 2017).	
	2071	Pensions and Other Retiremen	nt benefits		
	01				
	102	Commuted Value of Pensions			
Non	Plan				
31.	001	Fund Required for Payment of C	Commuted Value of Pension [F	[A]	
		O 9,14,04.59 S 24,40.50	9,38,45.09	6,56,47.98	(-) 2,81,97.11
		S 24,40.50 \int			
	104	Gratuities			
	Plan	Ondinom: Crotsities FFA1			
52.	001	Ordinary Gratuities [FA] O 99.39	1,02.04	14.76	(-) 87.28
		$\begin{bmatrix} 0 & 99.39 \\ S & 2.65 \end{bmatrix}$	1,02.07	17.70	(-) 67.26
		-			

Head			Total grant	Actual expenditure (₹ in lakh)	Excess (+) Saving (-)	
33.	003	Retiring Gratuity [FA] O 10,66,85.66 S 28,48.51	10,95,34.17	8,23,75.02	(-) 2,71,59.15	
34.	004	Death Gratuity [FA] O 90,76.90 S 2,42.35	93,19.25	84,13.47	(-) 9,05.78	
<b>Non</b> 35.	Plan	Family Pension  Requirement of Fund for Payme	nt of Family Pension [FA]			
		O 11,67,01.62 S 46,15.93	12,13,17.55	12,11,11.21	(-) 2,06.34	

109 Pensions to Employees of State aided Educational Institutions

#### Non Plan

36. 001 Pension to Employees of Primary, Secondary School, Other Edu.
Inst./Orga. Colleges - Pension, Comut. Value of Pen. to Empl. of
State-Aided Edu. Inst., Ad-hoc Relief [FA]

O 56,24,50.92
S 28,36.13

O 56,52,87.05
S 54,35,61.21
(-) 2,17,25.84

Supplementary provision in March 2017 was stated to be required for providing additional fund under respective schemes. Reasons for final saving in the above sub-heads have not been intimated (July 2017).

Head	Total gra	nnt Actual expenditure (₹ in lakh)	Excess (+) Saving (-)		
2071	Pensions and Other Retirement benefits				
01	Civil				
101	Superannuation and Retirement allowances				
Non Plan					
37. 001	Officers Appointed by the Secretary of State (Charged) [FA]				
	O 1,03,59.98 S 2,76.61 1,06,3	36.59	(-) 1,06,36.59		
3454	Census Surveys and Statistics				
02	Surveys and Statistics				
112	2 Economic Advice and Statistics				
Non Plan					
38. 002	Setting up of employees and Pensioners Database recommendation of the 13th Finance Commission				
	$ \begin{array}{ccc} O & & 3,26.73 \\ S & & 43.87 \end{array} $	70.60	(-) 3,70.60		

Supplementary provision obtained in March 2017 was stated to be required for providing additional fund under the above stated schemes. Reasons for non-utilisation of entire budgeted fund have not been intimated (July 2017).

(iii) Excess occurred mainly under:

Head		Total grant	Actual expenditure (₹ in lakh)	Excess (+) Saving (-)
2030	Stamps and Registration			
02	Stamps-Non-Judicial			
102	Expenses on Sale of Stamp	S		
Non Plan				
39. 002	Expenses on Sale of Stamp			
	O 44.67	44.67	22,14.28	+21,69.61
03	Registration			
	Other Expenditure			
	STATE PLAN (ANNUAL Computerisation of the Pro-	· · · · · · · · · · · · · · · · · · ·		
40. 50001	O 1,50.00	1,50.00	2,83.84	1 22 94
2040	Taxes on Sales, Trade etc.		2,03.04	+1,33.84
00	Taxes on Sales, Trade etc.	•		
	Direction and Administration	on		
	STATE PLAN (ANNUAL			
		Γax Complex at Beleghata, Calcu	ıtta [FT]	
	O 4,40.00	4,40.00	6,44.89	+2,04.89
			,	,
2071	Pensions and Other Retire	ement benefits		
01	Civil			
110	Pensions of Employees of I	Local Bodies		
Non Plan				
42. 001	Provision for Payment of P [FA]	ension to Employees of Local Bo	odies	
	O 1,33,67.60	1,33,67.60	2,24,76.80	+91,09.20
43. 003	Pension to the Employees of	of WBCADC[FA]		
	O 7,19.27	7,19.27	16,08.41	+8,89.14
117	Govt Contribution for Defin	ned Contribution Pension Scheme	e	
Non Plan		C. AIGNI. D. ' G.L. GM	OC) FPAI	
44. 001		For AIS New Pension Scheme(NF		
	O 96.11	96.11	2,02.55	+1,06.44

	Head			Total grant	Actual expenditure (₹ in lakh)	Excess (+) Saving (-)
	2075	Miscellan	eous General Ser	vices		
	00					
	797	Transfer to	o/from Reserve Fu	nd and Deposit Account		
Nor	n Plan					
45.	001	Contributi	on to Guarantee R	edemption Fund		
		O	50,00.00	50,00.00	1,00,00.00	+50,00.00
	800	Other Exp	enditure			
Nor	n Plan					
46.	004		o the Health Care G Serving Employe	Organisation for cashless medical ees		
		O	9,75.00	9,75.00	16,61.26	+6,86.26
	2235	Social Sec	urity and Welfar	e		
	60	Other Soci	ial Security and W	elfare Programmes		
	200	Other Prog	grammes			
Nor	n Plan					
47.	069	Assistance	e to Freedom fighte	er's scheme [FA]		
		O	86.27	86.27	3,73.31	+2,87.04
	2250	Other Soc	eial Services			
	00					
	800	Other Exp	enditure			
	Plan	-		PLAN & XII TH PLAN)		
48.				acilities Marketing Promotion [FT]		
		О	32,30.00	32,30.00	39,99.98	+7,69.98

Reasons for excess in the above sub-heads have not been intimated (July 2017).

Head	Total grant	Actual expenditure (₹ in lakh)	Excess (+) Saving (-)
2045	Other Taxes and Duties on Commodities and Services		
00			
797	Transfer to/from Reserve Fund and Deposit Account		
Non Plan			
49. 001	West Bengal Compensatory Entry Tax Fund (WBCETF)		
		9,34,31.70	+9,34,31.70

In pursuance of 'The West Bengal Tax on Entry of Goods into Local Areas Act, 2012' (hereinafter referred to as 'the Act'), the West Bengal Compensatory Entry Tax Fund Rules, 2012 has been framed vide Finance Department notification No. 766-F.B. dated 24.7.2012. As per provisions under sections 15 to 18 of the Act read with Rule 5 of the rules, the West Bengal Compensatory Entry Tax Fund has been created and its 'Accounting Procedure' have been prepared to maintain proper accounts and administration of the Fund. Book adjustment was made for creation of fund (WBCETF) as per Rule 5 of the above mentioned Rules. Details are given in note (iv) below.

### (iv) West Bengal Compensatory Entry Tax Fund

The West Bengal Compensatory Entry Tax Fund is a fund constituted under Section 15 of the West Bengal Tax on Entry of goods into Local Areas Act, 2012 (West Bengal Act 1 of 2012).

The accounting and financial procedures are provided in Rule 5 of the West Bengal Compensatory Entry Tax Fund Rules, 2012.

The proceeds of the levy under the Act shall be deposited under the Head of Account '0042 - Taxes on Goods and Passenger -00 - 106 Taxes on Entry of goods into local Areas -004 Tax collected under the West Bengal Taxes on Entry of goods into Local Areas Act, 2012'.

The total annual receipt of the entry tax under the aforesaid head of account shall be appropriated to the West Bengal Compensatory Entry Tax Fund in the Public Account under the Major Head of Account '8229 Development and Welfare Funds'.

The budget provision for the expenses from this fund shall be made under the budgets of the respective Departments as per decisions of the Committee.

The available amount in the fund shall be utilised for the purpose as provided under Section 18 of the Act.

The details of realisation during 2016-2017 is giving below:

An amount of ₹ 9,34.32 crore was realised under the head '0042 Taxes on Goods and Passenger - 00 - 106 Taxes on Entry of goods into local Areas – 004 Tax collected under the West Bengal Taxes on Entry of goods into Local Areas Act 2012'during 2016-2017.

Head			Total grant	Actual expenditure (₹ in lakh)	Excess (+) Saving (-)
2040 00 001 Plan 50. SP003	Direction as		AN & XII TH PLAN) de Project of Commercial Taxes		
	[MMPCT] O R	2,00.00 2,45.28	4,45.28	7,52.79	+3,07.51
2071 01 800 Non Plan	Pensions and Civil Other Expend	d Other Retirement	t benefits		
51. 002		13,94.74 13,18.50	enses to Pensioners [FA] 10,76.24	35,73.33	+24,97.09
52. 004		he Health Care Orga etired Employees 4,25.00 3,18.50	nisations for cashless medical 7,43.50	10,35.24	+2,91.74

Reasons for enhancement/reduction of fund by way of surrender/re-appropriation and final excess in the above sub-heads have not been intimated (July 2017).

Head			Total grant	Actual expenditure (₹ in lakh)	Excess (+) Saving (-)
2030	Stamps and	l Registration			
02	Stamps-Non	-Judicial			
101	Cost of Stan	nps			
Non Plan					
53. 001	Cost of Stan	nps Supplied by Centr	ral Stamps Stores [FT]		
	0	17.24.05)			
	O S	17,24.95 1,79.69	19,04.64	30,90.50	+11,85.86
2052	Secretaria	t-General Services			
00					
090	Secretariat				
Plan	STATE PI	LAN (ANNUAL PLA	AN & XII TH PLAN)		
54. SP00:		epartment-Data Proce Management System (	essing Centre (DPC)-Integrated (IFMS)		
	O S	6,55.00 2,21.94	8,76.94	16,87.62	+8,10.68

1	Head		Total grant	Actual expenditure (₹ in lakh)	Excess (+) Saving (-)
	2054	Treasury and Accounts Admir	nistration		
	00				
	098	Local Fund Audit			
Non	Plan				
55.	002	Establishment Charges Payable Cost of Local Fund Audit [FA]	to the Government of India for the	he	
		O 11,25.97 S 6,92.81	18,18.78	21,00.52	+2,81.74
		S $6,92.81$			
	01	Pensions and Other Retiremen			
	101	Superannuation and Retirement	allowances		
	Plan				
56.	005	Other Pensions [FA]			
		$ \begin{array}{ccc} O & 42,56,05.09 \\ S & 1,13,63.62 \end{array} $	43,69,68.71	45,61,77.81	+1,92,09.10
	106	Pensionary charges in respect of	High Court Judges		
Non	Plan				
57.	001	Provision for Pensionary Charge	es in Respect of Court Judges [Fa	A]	
		O 5,67.81 S 15.16	5,82.97	6,79.16	+96.19
		G 1	1 2017	1.0	. 10 1 1

Supplementary provision in March 2017 was stated to be required for providing additional fund under the above stated schemes. Reasons for final excess in the above sub-heads have not been intimated (July 2017).

### Revenue ( Charged )

- (i) As the expenditure was less than the original appropriation, supplementary provision of  $\ref{15,91,67.43}$  lakh was proved to be unjustified.
- (ii) No portion of saving of  $\stackrel{?}{\cancel{\sim}} 21,07,22.74$  lakh (7.51 per cent of total budget provision) of total appropriation was surrendered by the department during the year.

(iii) Saving occurred mainly under:

Head	Total appropriation	Actual expenditure	Excess (+) Saving (-)
neau	upproposition.	(₹ in lakh)	8(/
2049 Interest Payments			

- - 01 Interest on Internal Debt
- 101 Interest on Market Loans (Charged)

#### Non Plan

231 7.85 per cent West Bengal SDL 2026 received on 13.07.2016 58.

> S 58,88.00 58,88.00 (-) 58,88.00

Creation of fund through supplementary provision obtained in March 2017 was stated to be required for payment of Interest on Internal Debt. Reasons for non-utilisation of entire fund have not been intimated (July 2017).

#### 2049 Interest Payments

- 01 Interest on Internal Debt
- 101 Interest on Market Loans (Charged)

#### Non Plan

1101	I FIAII				
59.	050	8.00 per cent West Bengal Loan	(New Loan) [FA]		
		O 9,66,00.00	9,66,00.00	••	(-) 9,66,00.00
60.	165	8.66 per cent West Bengal Govt.	Stock 2023 received on 20.03.2013		
		O 1,29,90.00	1,29,90.00	••	(-) 1,29,90.00
61.	175	9.35 per cent West Bengal Govt.	Stock 2023 received on 23.10.2013 [FA]		
		O 52,96.03	52,96.03	••	(-) 52,96.03
62.	177	9.42 per cent West Bengal Govt.	Stock 2023 received on 20.11.2013 [FA]		
		O 94,20.00	94,20.00	••	(-) 94,20.00
63.	210	8.17 per cent West Bengal SDL 2	2025 received on 23.09.2015 [FA]		
		O 1,22,55.00	1,22,55.00	••	(-) 1,22,55.00
64.	225	8.30 per cent West Bengal Govt.	Stock, 2017 [FA]		
		O 78,35.20	78,35.20	••	(-) 78,35.20
65.	226	8.10 per cent West Bengal SDL 2	2025 received on 11.03.2015 [FA]		
		O 1,05,30.00	1,05,30.00	••	(-) 1,05,30.00
66.	227	8.40 per cent West Bengal SDL 2	2025 received on 27.01.2016 [FA]		
		O 1,26,00.00	1,26,00.00	••	(-) 1,26,00.00

	Head			Total appropriation	Actual expenditure (₹ in lakh)	Excess (+) Saving (-)
<b>3</b> .7	115	Interest of	on Ways and Means A	dvance from R.B.I.	(	
<b>Non</b> 67.	<b>Plan</b> 001	Means A	dvances from RBI	ans Advances-Interest on Ways an	d 	
	100	0	38,00.00	38,00.00		(-) 38,00.00
		Interest	on Special Securities is	ssued to NSSF of the Central Govt	t by the State Govt.	
	<b>Plan</b>		_			
68.	001		er cent Government of able) Special Securities	West Bengal (NSSF) (Non- s, 1999 [FA]		(-) 1,96,57.89
		O	1,96,57.89	1,96,57.89	••	(-) 1,70,57.67
69.	002		er cent Government of able) Special Securities	West Bengal (NSSF) (Non- s, 2000 [FA]		() 2 50 92 67
		O	2,59,83.67	2,59,83.67	••	(-) 2,59,83.67
70.	003		er cent Government of able) Special Securities	West Bengal (NSSF) (Non- s, 2001 [FA]		() 2 21 27 00
		O	3,31,27.98	3,31,27.98	••	(-) 3,31,27.98
71.	020	9.50 per	cent West Bengal N.S	S.S.F, 2012 [FA]		
		0	2,82,93.38	2,82,93.38	••	(-) 2,82,93.38
72.	025		cent Government of Vable) Special Securities	West Bengal (NSSF) (Non- es, 2015-16 [FA]		
		O	6,96,42.37	6,96,42.37	••	(-) 6,96,42.37
	03	Interest	on Small Savings, Pro	vident Funds etc.		()
	108	Interest	on Insurance and Pens	ion Fund (Charged)		
Nor	ı Plan					
73.			engal State Governmen of 1983: Interest on S	t Employees Group Insurance avings Fund [FA]		
		0	1,10.00	1,10.00		(-) 1,10.00
	04	Interest	on Loans and Advance	es from Central Government		
	104	Interest	on Loans for Non-Plar	Schemes		
Nor	ı Plan					
74.			Consolidated in terms o	f the recommendation of the 13th		
		0	1,07,60.59	1,07,60.59		(-) 1,07,60.59
	60	Interest	on Other Obligations			
	701	Miscella	neous			
Nor	ı Plan					
75.		8.5 per c	cent Tax Free Special I	Bonds (Power Bonds) [FA]		
,		0	60,00.00	60,00.00		(-) 60,00.00
			for non-utilisation of	entire budgeted fund in the abov	e sub-heads have no	

1	Head		Total appropriation	Actual expenditure (₹ in lakh)	Excess (+) Saving (-)
	2048	Appropriation for reduction or avo	idance of Debt		
	00				
	101	Sinking Funds			
Non	Plan				
76.	001	Consolidated Sinking Funds [FA]			
		O 4,00,00.00	4,00,00.00	3,50,00.00	(-) 50,00.00
	2049	Interest Payments			
	01	Interest on Internal Debt			
		Interest on Market Loans (Charged)			
Non	Plan	interest on warket Loans (Charged)			
77.		7.68 per cent West Bengal Govt. Stoc	ek, 2019 [FA]		
		O 16,12.80	16,12.80	6,36.35	(-) 9,76.45
78.	186	9.40 per cent West Bengal SDL 2024	received on 23.04.2014 [FA]	]	
		O 1,69,20.00	1,69,20.00	1,22,20.00	(-) 47,00.00
79.	187	9.23 per cent West Bengal SDL 2024	received on 15.05.2014 [FA]		
0.0	100	O 73,84.00	73,84.00	36,92.00	(-) 36,92.00
80.	189	9.00 per cent West Bengal SDL 2024  O 90.00.00			( ) 45 00 00
81.	202	O 90,00.00 8.08 per cent West Bengal SDL 2025	90,00.00 received in 25.02.2015 [FA]	45,00.00	(-) 45,00.00
01.		O 2,02,00.00	2,02,00.00	1,41,40.00	(-) 60,60.00
	115	Interest on Ways and Means Advance		-,,-,,	() 00,00.00
Non	Plan	,			
82.		Cash Credit and Ways and Means Ad Means Advance from R.B.I. [FA]	vance - Interest on Ways and	l	
		O 5,02.01	5,02.01	28.50	(-) 4,73.51
	123	Interest on Special Securities issued to the State Govt.	o NSSF of the Central Govt b	yy	
	Plan				
83.	004	10.50 per cent Government of West E transferable) Special Securities, 2002			
		O 4,93,42.86	4,93,42.86	4,53,63.91	(-) 39,78.95
84.	005	9.50 per cent Government of West Betransferable) Special Securities, 2003			
		O 5,49,77.38	5,49,77.38	4,03,77.52	(-) 1,45,99.86

Н	lead		Total appropriation	Actual expenditure (₹ in lakh)	Excess (+) Saving (-)
85.	006	6 9.5 per cent Government of West B Special Securities, 2004 [FA]	engal (NSSF) (Non-transfer	rable)	
		O 6,93,97.47	6,93,97.47	6,71,95.45	(-) 22,02.02
86.	007	<ul><li>9.5 per cent Government of West Be Special Securities, 2005 [FA]</li></ul>	ngal (NSSF) (Non-transfera	able)	
		O 7,79,01.33	7,79,01.33	7,38,50.91	(-) 40,50.42
87.	010	9.50 per cent Govt of West Bengal (Special Securities,2008 [FA]	NSSF) (Non-transferable)		
		O 1,41,39.48	1,41,39.48	88,18.33	(-) 53,21.15
88.	011	9.50 per cent Govt of West Bengal (Special Securities, 2009 [FA]	NSSF) (Non-transferable)		
		O 6,83,28.44	6,83,28.44	5,17,01.39	(-) 1,66,27.05
89.	022	2 9.50 per cent Government of West I transferable) Special Securities, 2013			
		O 4,09,18.35	4,09,18.35	3,93,97.12	(-) 15,21.23
90.	023	9.50 per cent Government of West I transferable) Special Securities, 2014			
		O 6,57,38.62	6,57,38.62	4,29,16.92	(-) 2,28,21.70
	02	Interest on External Debt			
	217	Interest on Loans from the Governm	ent of Japan		
Non	Plan				
91.	005	West Bengal Piped Water Supply Pr	oject (Purulia) [IDP 231] [F	[A]	
		O 1,00.00	1,00.00	89.48	(-) 10.52
	03	Interest on Small Savings, Provident	Funds etc.		
	104	Interest on State Provident Funds (C	harged)		
Non	Plan				
92.	001	Interest on General Provident Fund [	FA]		
		O 12,00,00.00	12,00,00.00	8,59,35.45	(-) 3,40,64.55
93.	004	Interest on All India Service Provide	nt Fund [FA]		
		O 7,30.00	7,30.00	5,19.64	(-) 2,10.36
	108	Interest on Insurance and Pension Fu	and (Charged)		
Non	Plan				
94.	002	West Bengal State Government Emp Scheme of 1987 : Interest on Saving			
		O 5,30.09	5,30.09	1,25.38	(-) 4,04.71
		Interest on Loans for State/Union Te (Charged)			
<b>Non</b> 95.		Block Loans - Int. on (1) Loan SP Sc Asst.IDA/IBRD Asstd. Sch. SP(C) (3 accl. Dev. H. Areas(C).(5)Adv. Pl. as O 2,85,00.00	3)Spl. adv. assit.Irr.Prj.(C),(	4)Loan 2,29,94.32	(-) 55,05.68

1	Head			Total appropriation	Actual expenditure (₹ in lakh)	Excess (+) Saving (-)
	104	Interest on	Loans for Non-Plan Scl	hemes		
Nor	Plan					
96.	003	Interest on	Loans for Share of Small	all Savings Collections [FA]		
		0	5,45,00.00	5,45,00.00	4,52,23.42	(-) 92,76.58
	60	Interest on	Other Obligations			
	101	Interest on	Deposits (Charged)			
Nor	Plan					
97.	012	[FA]	Fund Deposits of Unorg	ganised Workers (SASPFUW)		
		0	7,50.00	7,50.00	6,88.85	(-) 61.15
	701	Miscellane	eous			
Nor	l Plan					
98.	008	[FA]	tion Money Payable to	Claimants on Various Grounds	3	
		0	44,50.00	44,50.00	26,81.48	(-) 17,68.52
	2051	<b>Public Ser</b>	vice Commission			
	00					
	102	State Publi	c Service Commission			
Nor	l Plan					
99.	001		nent of State Public Serv	vice Commission [FA]		
		0	27,83.58	27,83.58	19,21.11	(-) 8,62.47
	2235	Social Seco	urity and Welfare			
	60	Other Soci	al Security and Welfare	e Programmes		
	200	Other Prog	grammes			
Nor	l Plan					
100.	068	Compensat	tion under the Victim C	Compensation Scheme		
		0	2,00.00	2,00.00	3.90	(-) 1,96.10

Reasons for saving in the above sub-heads have not been intimated (July 2017).

(iv) Saving mentioned above was partly counter-balanced by excess mainly under :

]	Head		Total appropriation	Actual expenditure (₹ in lakh)	Excess (+) Saving (-)
	2049	<b>Interest Payments</b>			
	01	Interest on Internal Debt			
	101	Interest on Market Loans (Charg	ged)		
Non	ı Plan				
101.	164	8.66 per cent West Bengal Govt.	Stock 2023 received on 06.03	5.2013	
102.	174	O 1,03,92.00 9.35 per cent West Bengal Govt.	<i>1,03,92.00</i> Stock 2023 received on 09.10	2,33,82.00 0.2013 [FA]	+1,29,90.00
		O 93,50.00	93,50.00	1,46,46.03	+52,96.03
103.	176	9.42 per cent West Bengal Govt.	Stock 2023 received on 06.11	.2013 [FA]	
		O 1,41,30.00	1,41,30.00	2,35,50.00	+94,20.00
104.	180	9.40 per cent West Bengal Govt.	Stock 2024 received on 01.01	.2014 [FA]	
	201	O 75,20.00	75,20.00	1,22,20.00	+47,00.00
105.	201	8.10 per cent West Bengal SDL		_	
106	202	O 2,43,00.00 8.17 per cent West Bengal SDL	2,43,00.00	3,48,30.00	+1,05,30.00
106.	203	O 1,22,55.00			. 1 22 55 00
107.	209	8.08 per cent West Bengal SDL	<i>1,22,55.00</i> 2025 received in 29.04.2015 [	2,45,10.00 [FA]	+1,22,55.00
		O 80,80.00	80,80.00	1,41,40.00	+60,60.00
108.	219	8.4 per cent West Bengal SDL 20	026 received on 10.02.2016 [F		,
		O 84,00.00	84,00.00	1,26,00.00	+42,00.00
	123	Interest on Special Securities issue the State Govt.	ued to NSSF of the Central Go	ovt by	
	ı Plan	0.50	A D. M. A JOSEP A J.		
109.	008	9.50 per cent Government of We transferable) Special Securities, 2			
		O 6,61,21.45	6,61,21.45	7,13,92.08	+52,70.63
110.	009	9.50 per cent Government of We transferable) Special Securities,	2007 [FA]	2.72.22.00	1546006
111	018	O 1,18,72.92 9.50 per cent West Bengal (N.S.	I,18,72.92 S.E.) (Non-transferable) Specia	2,73,32.98	+1,54,60.06
111.	010	Securities, 2010 [FA]	3.1 ) (Non-transferable) Specia	11	
		O 11,57,97.78	11,57,97.78	12,26,65.80	+68,68.02
112.	019	9.50 per cent West Bengal (N.S.) Securities, 2011 [FA]	· · ·		
		O 1,57,57.46	1,57,57.46	3,47,55.28	+1,89,97.82
	200	Interest on Other Internal Debts	(Charged)		
Non	ı Plan				
113.	020	Interest on Loans from Rural Inf	rastructure Development Fund	(RIDF) [FA]	
		O 4,29,93.05	4,29,93.05	4,99,16.72	+69,23.67

1	Head			Total appropriation	Actual expenditure (₹ in lakh)	Excess (+) Saving (-)
	305	Managemei	nt of Debt (Charged)			
Non	Plan					
114.	002	Managemen	t of Debt [FA]			
		0	36,13.00	36,13.00	38,73.82	+2,60.82
	02	Interest on E	External Debt			
	213	Interest on L	Loans from the Internation	onal Development Association	l	
Non	Plan					
115.	001	West Bengal [4758-IN]	l Institutional Strengthe	ning of Gram Panchayat Projec	ct	
		O	7,50.00	7,50.00	8,23.23	+73.23
116.	002	West Bengal (5014-IN)	l Accelerated Developm	nent of Minor Irrigation Projec	t	
		0	2,00.00	2,00.00	6,14.23	+4,14.23
	216	Interest on L and Develop		onal Bank for Reconstruction		
Non	Plan					
117.	001	Coal Fired C	Generation Rehabilitatio	n Project [7687-IN]		
		O	1,10.00	1,10.00	3,38.63	+2,28.63
	217	Interest on L	oans from the Governm	nent of Japan		
Non	Plan					
118.	001	Purulia Pum	ped Storage Project (III	(I) (IDP 167)		
		0	9,50.00	9,50.00	15,18.16	+5,68.16
119.	003	West Bengal [FA]	l Forest & Biodiversity	Conservation Project(IDP 223	)	
		O	48.65	48.65	67.11	+18.46
	249	Interest on L	oans from Asian Devel	opment Bank		
Non	Plan					
120.	001	Kolkata Env [2293-IND]	rironmental Improvemen	nt Project- Supplementary		
		0	4,60.85	4,60.85	5,99.72	+1,38.87
121.	002	West Bengal	-	Programme [2926-IND]	20.27.10	. 17.27.10
	60	Interest on O	12,00.00 Other Obligations	12,00.00	29,27.10	+17,27.10
	101		eposits (Charged)			
Non	Plan	Int on Dravie	dant Fund Danagit of Fr	mulus of 1 Universities 2 non		
122.	002	govt.Arts,Sc,	Com.Teachers trg.collegy.Sch.,5.Munc.corpn.,6		•	
		O 6,	35,00.00	6,35,00.00	7,57,89.14	+1,22,89.14
123.	011		ROFLAL) [FA]	of Landless Agricultural		
		O	10.00	10.00	22,71.99	+22,61.99

	Head	Tota appropri		Actual expenditure (₹ in lakh)	Excess (+) Saving (-)
	2071	Pensions and Other Retirement benefits			
	01	Civil			
	106	Pensionary charges in respect of High Court Ju	dges		
Noi	n Plan				
124.	002	Provision for Post-retiral benefits of retired Ch retired High Court Judges	ief Justices and		
		O 10.00	10.00	4,07.47	+3,97.47
		Reasons for excess in the above sub-heads have	ve not been intima	ted (July 2017).	
	2045	Other Taxes and Duties on Commodities and	d Services		
	00				
	103	Collection Charges-Electricity Duty			
Noi	n Plan				
125.	005	Payment of Excess Amount of Electricity Duty Previous Years to the Industrial Units [FT]	Deposited in		
				32.36	+32.36
	2049	Interest Payments			
		Interest on Internal Debt			
		Interest on Market Loans (Charged)			
Noi	n Plan				
126.		11.00 per cent W.B. Loan, 2001 [FA]			
107	005	9.20 mar cant. Wast Dangal Cart. Stock. 2019	 TE A 1	13.14	+13.14
127.	083	8.30 per cent West Bengal Govt. Stock, 2018	[FA]	78,35.20	179 25 20
128.	195	9.23 per cent WEST BENGAL SDL 2024(FA)	••	70,33.20	+78,35.20
129.	199	9 per cent West Bengal 2024 SDL (FA)		36,92.00	+36,92.00
130.	211	8.5 per cent TXFR West Bengal SB (APR) 20	<b></b> 16	45,00.00	+45,00.00
				4,17.30	+4,17.30

Head		арр	Total propriation	Actual expenditure (₹ in lakh)	Excess (+) Saving (-)
131.	229	7.86 per cent West Bengal SDL 2026		58,95.00	+58,95.00
	123	Interest on Special Securities issued to NS the State Govt.	SSF of the Central C	Govt by	
Non	Plan				
132.	013	10.50 per cent Government of West Beng transferable) Special Securities, 2003 [FA	- ' ' '		
133.	016	10.50 per cent West Bengal N.S.S.F 2000		87,73.76	+87,73.76
134.	017	10.50 per cent West Bengal N.S.S.F. 199		2,32,36.47	+2,32,36.47
135.		10.50 per cent West Bengal N.S.S.F 200		1,67,69.64	+1,67,69.64
136.		9.50 per cent Government of West Benga		3,39,63.62	+3,39,63.62
130.		transferable) Special Securities, 2015 [FA			
				6,62,63.67	+6,62,63.67
	02	Interest on External Debt			
	217	Interest on Loans from the Government o	f Japan		
Non	Plan				
137.	002	Kolkata Solid Waste Management Improv	vement Project [IDF	P-175]	
				12.12	+12.12
	249	Interest on Loans from Asian Developmen	nt Bank		
Non	Plan				
138.		Kolkata environment Improvement Invest IND]	tment Programme [	3053-	
		. 1		2,83.97	+2,83.97

Reasons for incurring expenditure without budget provision have not been intimated (July 2017).

### Capital (Voted)

- (i) In view of overall saving of  $\stackrel{?}{\stackrel{\checkmark}}$  10,39.19 lakh (10.30 per cent of total budget provision ) in the grant, supplementary provision of  $\stackrel{?}{\stackrel{\checkmark}}$  7,54.02 lakh proved to be unnecessary.
- (ii) No portion of saving of ₹ 10,39.19 lakh was surrendered by the department during the year.
- (iii) Similar saving was noticed and remained unsurrendered during the last five years as under:

#### **Savings**

<b>T</b> 7	Amount	Percentage	
Year	(₹ in lakh)		
2015-2016	52,75.58	50.22	
2014-2015	23,88.98	25.34	
2013-2014	36,37.64	53.49	
2012-2013	39,06.11	26.01	
2011-2012	87,89.65	93.10	

(iv) Saving occurred mainly under:

	Head			Total grant	Actual expenditure (₹ in lakh)	Excess (+) Saving (-)			
	5465	Investments in General Financial and Trading Institutions							
	01	Investment	ts in General Find	ancial Institutions					
	190	Investment	ts in Public Sector	r and Other Undertakings Banks, etc.					
139.		an STATE PLAN (ANNUAL PLAN & XII TH PLAN) 01 Rural Banks in West Bengal [IF]							
		О	5,00.00	5,00.00	••	(-) 5,00.00			
		Reasons fo (July 2017)		of entire budgeted fund in the above	e sub-head have n	ot been intimated			
	4059	Capital O	utlay on Public V	Works					
	01	Office Buil	Office Buildings						
	051	Construction							
140.		STATE PLAN (ANNUAL PLAN & XII TH PLAN) Sales Tax [FT]							
141.	O 16,00.00 16,00.00  1. SP076 Construction of Building under the Directorate of Reg Stamp Revenue				9,80.42	(-) 6,19.58			
		О	2,10.00	2,10.00	95.34	(-) 1,14.66			
	4885	Other Capital Outlay on Industries and Minerals							
	01	Investments in Industrial Financial Institutions							
	190	Investments in Public Sector and Other Undertakings							
	Plan	STATE PLAN (ANNUAL PLAN & XII TH PLAN)							
142.	SP003	P003 W. B. Infrastructure Development Finance Corpn. Ltd. [FA]							
		O	33,00.00	33,00.00	10,00.00	(-) 23,00.00			
		Reasons for saving in the above sub-heads have not been intimated (July 2017).							

	Head		Total grant	Actual expenditure (₹ in lakh)	Excess (+) Saving (-)			
	4059	Capital Outlay on Public Wor	ks					
	01	Office Buildings						
	051	Construction						
	Plan	STATE PLAN (ANNUAL PLA	AN & XII TH PLAN)					
143.	SP060	Extension of the Buildings of the Public Service Commission, West Bengal [FA]						
		$ \begin{array}{ccc} O & 10.00 \\ S & 1,40.00 \end{array} $	1,50.00		(-) 1,50.00			
		S $1,40.00$						
		Supplementary provision obtain fund under the scheme. Reason (July 2017).						
		(v) Excess occurred mainly under	er:					
	Head		Total grant	Actual expenditure (₹ in lakh)	Excess (+) Saving (-)			
	4885	Other Capital Outlay on Indu	stries and Minerals					
	01	Investments in Industrial Finance	cial Institutions					
	190	Investments in Public Sector and	d Other Undertakings					
	Plan	STATE PLAN (ANNUAL PLA	AN & XII TH PLAN)					
144.	SP004	West Bengal State Beverage Co	orporation					
				1,00.00	+1,00.00			
	5465	Investments in General Finance	cial and Trading Institutions					
	01	Investments in General Financia	al Institutions					
	190	Investments in Public Sector and Other Undertakings Banks, etc.						
		STATE PLAN (ANNUAL PLA	· · · · · · · · · · · · · · · · · · ·					
145.	SP002	Goods and Services Tax Network	rk					
			••	6,86.00	+6,86.00			

Reasons for incurring expenditure without budget provision have not been intimated (July 2017).

Total grant Actual Excess (+)
Head expenditure Saving (-)
(₹ in lakh)

#### 4885 Other Capital Outlay on Industries and Minerals

- 01 Investments in Industrial Financial Institutions
- 190 Investments in Public Sector and Other Undertakings

#### Plan STATE PLAN (ANNUAL PLAN & XII TH PLAN)

146. SP001 West Bengal Financial Corporation Ltd [IF]

O 
$$28,00.00$$
  
S  $6,14.02$   $34,14.02$   $54,14.02$   $+20,00.00$ 

Supplementary provision in March 2017 was stated to be required for providing additional fund under the scheme. Reasons for final excess have not been intimated (July 2017).

#### Capital ( Charged )

- (i) As the expenditure was less than the original grant, supplementary provision of ₹9,73,52.76 lakh proved unnecessary.
- (ii) No portion of saving of  $\stackrel{?}{\stackrel{?}{?}} 2,93,11,44.79$  lakh (70.58 per cent of total budget provision) in the appropriation was surrendered by the department during the year.
- (iii) Similar saving was noticed during last three years as under:

	Savi	ings
Year	Amount (₹in lakh)	Percentage
2015-2016	1,90,51,27.42	48.67
2014-2015	72,37,95.03	18.64
2013-2014	71,13,35.58	17.85

(iv) Saving occurred mainly under:

	Head			Total appropriation	Actual expenditure (₹ in lakh)	Excess (+) Saving (-)
	6003	Internal D	ebt of the State (	Government		
	00					
	106	Compensa	tion and other Bor	ads		
Nor	ı Plan					
147.	001	West Beng [FA]	gal Estate Acquisit	ion Compensation Bonds(Charged)		
		0	30.00	30.00	••	(-) 30.00
	110	Ways and	Means Advances	from the Reserve Bank of India		
Nor	ı Plan					
148.	001	Ways & M Normal [F.		om the Reserve Bank of India		
			0,00,00.00	40,00,00.00	••	(-) 40,00,00.00
149.	003	Ways & M fall [FA]	Ieans Advances fro	om the Reserve Bank of India Short		
		0	20,00.00	20,00.00	••	(-) 20,00.00
150.	004	Ways and Overdraft	Means Advances	from the Reserve Bank of India -		
		O 20	0,00,00.00	20,00,00.00	••	(-) 20,00,00.00
	6003	Internal D	ebt of the State (	Government		
	00					
	111	Special Securities issued to National Small Savings Fund of the Central Govt.				
Nor	n Plan					
151.	019			West Bengal (NSSF) (Non- ties, 2014-15 [FA]		
		0	7,71,19.60	7,71,19.60	••	(-) 7,71,19.60

Reasons for non-utilisation of entire budgeted fund in the above sub-heads have not been intimated (July 2017).

	Head			Total appropriation	Actual expenditure (₹ in lakh)	Excess (+) Saving (-)
	6003	Interr	nal Debt of the State G	overnment		
	00					
	110	Ways	and Means Advances fi	rom the Reserve Bank of India		
Nor	n Plan					
152.	002		& Means Advances fro al [FA]	m the Reserve Bank of India		
		0	2,39,80,00.00	2,39,80,00.00	12,07,70.00	(-) 2,27,72,30.00
	111		al Securities issued to N al Govt.	fational Small Savings Fund of the		
Nor	n Plan					
153.	006		per cent Government o ferable) Special Securit	f West Bengal (NSSF) (Non- ies, 2002 [FA]		
		O	3,91,61.00	3,91,61.00	3,63,49.05	(-) 28,11.95
154.	007		per cent Government o ferable) Special Securit	f West Bengal (NSSF) (Non- ies, 1999 [FA]		
		O	2,08,02.00	2,08,02.00	1,77,45.65	(-) 30,56.35
155.	008		per cent Government o ferable) Special Securit	f West Bengal (NSSF) (Non- ies, 2000 [FA]		
		O	2,47,46.35	2,47,46.35	2,24,35.60	(-) 23,10.75
156.	012		per cent Government of ferable) Special Securit	West Bengal (NSSF) (Non- ies, 2005 [FA]		
		O	5,46,67.60	5,46,67.60	5,26,67.40	(-) 20,00.20
157.	015	9.50 per cent Government of West Bengal (NSSF) (Non-Transferable) Special Securities, 2008 [FA]				
		O	82,68.70	82,68.70	51,61.10	(-) 31,07.60
158.	016		per cent Government of ferable) Special Securit	West Bengal (NSSF) (Non- ies, 2009 [FA]		
		0	3,99,58.15	3,99,58.15	2,88,10.95	(-) 1,11,47.20

Reasons for saving in the above sub-heads have not been intimated (July 2017).

Hea	ıd		Total opriation	Actual expenditure (₹ in lakh)	Excess (+) Saving (-)
60	03	Internal Debt of the State Government			
(	90				
1	11	Special Securities issued to National Small Central Govt.	l Savings Fund of the		
Non Pl	an				
159. 0	10	9.50 per cent Government of West Bengal Transferable) Special Securities, 2003 [FA			
		O 4,45,16.10	4,88,98.20	3,26,94.35	(-) 1,62,03.85
		$ \begin{array}{ccc} O & & 4,45,16.10 \\ S & & 43,82.10 \end{array} $			
160. 0	11	9.50 per cent Government of West Bengal Transferable) Special Securities, 2004 [FA			
		O = 5,21,78.55 S = 82,86.25	6,04,64.80	5,13,67.30	(-) 90,97.50
60	04	Loans and Advances from the Central G	Government		
(	91	Non-Plan Loans			
1	02	Share of Small Savings Collections			
Non Pl		Ç			
		Share of Small Savings Collections [FA]			
		$ \begin{array}{ccc} O & & 4,33,00.00 \\ S & & 1,00.00 \end{array} $	4,34,00.00	4,31,67.48	(-) 2,32.52

Supplementary provision in March 2017 was stated to be required for providing additional fund under the respective schemes. Reasons for final saving in the above sub-heads have not been intimated (July 2017).

(v) Excess occurred mainly under:

	Head		Total appropriation	Actual expenditure (₹ in lakh)	Excess (+) Saving (-)
	6003	Internal Debt of the State	e Government		
	00				
	111	Special Securities issued to Central Govt.	National Small Savings Fund of the	•	
Noi	n Plan				
162.	013	9.50 per cent Government Transferable) Special Secu	of West Bengal (NSSF) (Non- rities, 2006 [FA]		
		O 4,35,00.95	4,35,00.95	4,78,83.05	+43,82.10
163.	014	9.50 per cent Government Transferable) Special Secu	of West Bengal (NSSF) (Non- urities, 2007 [FA]		
		O 73,51.65	73,51.65	1,75,27.45	+1,01,75.80
164.	017	9.50 per cent Government Transferable) Special Secu	of West Bengal (NSSF) (Non- prities, 2010-11 [FA]		
		O 6,09,46.20	6,09,46.20	6,52,77.45	+43,31.25
165.	021	9.50 per cent Government Transferable) Special Secu	of West Bengal (NSSF) (Non- urities, 2015-16 [FA]		
		O 7,35,00.00	7,35,00.00	7,61,73.20	+26,73.20
	(002		above sub-heads have not been intim	nated (July 2017).	
		Internal Debt of the State	e Government		
	00				
	111	Special Securities issued to Central Govt.	National Small Savings Fund of the		
Noi	n Plan				
166.	009	10.50 per cent Govt of We Special Securities, 2003 [F	st Bengal (NSSF) (Non-Transferable [A]	)	
				69,63.30	+69,63.30
167.	018	9.50 per cent Government Transferable) Special Secu	of West Bengal (NSSF) (Non- prities, 2011 [FA]		
1.60	020	0.50	of West Densel (MOCE) (Mari	99,98.85	+99,98.85
168.	020	9.50 per cent Government Transferable) Special Secu	of West Bengal (NSSF) (Non- rities, 2014 [FA]		
				1,57,89.00	+1,57,89.00

Reasons for incurring expenditure without budget provision have not been intimated (July 2017).

Н	lead	ар	Total opropriation	Actual expenditure (₹ in lakh)	Excess (+) Saving (-)		
	6003	Internal Debt of the State Governmen	nt				
	00						
	109	Loans from other Institutions					
Non	Plan						
169.	013	Loans from the Rural Infrastructure Dev	velopment Fund [FA]				
		O 8,95,21.00 S 26.98	8,95,47.98	9,47,02.54	+51,54.56		
		S 26.98					
	<i>02</i> 101	4 Loans and Advances from the Central Government 2 Loans for State/Union Territory Plan Schemes Block Loans					
Non		Lagra for Chata Dlan Calamas [FA]					
170.	001	Loans for State Plan Schemes [FA] $O \qquad 2,25,00.00$ $S \qquad 7,00.00$	2,32,00.00	2,34,45.21	+2,45.21		
171.	005	Additional Central Assistance for Exter State Plan (FA)	nally Aided Project in the				
		$ \begin{array}{ccc} O & 50,00.00 \\ S & 1,01,00.00 \end{array} $	1,51,00.00	3,05,80.16	+1,54,80.16		
		C. I		6 11 114	10 1 1		

Supplementary provision in March 2017 was stated to be required for providing additional fund under the respective schemes. Reasons for final excess in the above sub-heads have not been intimated (July 2017).

#### **Grant No. 19 FIRE & EMERGENCY SERVICES**

Section and Major Head		Total grant or appropriation	Actual expenditure (₹ in thousand)	Excess (+) Saving (-)			
REVENUE - Major Head							
2049 Interest Paym	ients						
•	eneral Services						
2059 Public Works							
2009	istrative Services						
2070 Other Human	isti utive sei vices						
Voted - Original Supplementary	2,36,01,43	2,36,01,43	1,97,12,71	(-) 38,88,72			
Amount surrendered dur the year (31 March 2017	ring			Nil			
Charged -	2.00						
Original Supplementary	2,00	2,00	••	(-) 2,00			
Supplementary Amount surrendered du the year (31 March 201	ring			Nil			
	Major Head  4070 Capital Outlay on other Administrative Services						
Voted -							
Original	97,00,00	97,00,00	49,62,70	(-) 47,37,30			
Supplementary Amount surrendered dur the year (31 March 2017				Nil			
Charged -	40.00						
Original	40,00	40,00	••	(-) 40,00			
Supplementary Amount surrendered du the year (31 March 201				Nil			

#### **Notes and Comments -**

### Revenue (Voted)

⁽i) The grant closed with a saving of ₹ 38,88.72 lakh ( 16.48 per cent of budget provision ). No portion of saving was surrendered by the department during the year.

#### **Grant No. 19 FIRE & EMERGENCY SERVICES**

(ii) Similar persistent saving was noticed in the grant during the last five years as under:

			S	aving			
		Year	Amount	Percentage			
			(₹ in lakh )				
		2015-2016	33,02.89	15.10			
		2014-2015	33,89.85	15.38			
		2013-2014	19,67.81	9.47			
		2012-2013	37,06.77	17.15			
		2011-2012	15,20.18	8.09			
(	iii) Saving oc	curred mainly under:		Actual	Excess (+)		
Head			Total grant	expenditure	Saving (-)		
2070	Other Adm	inistrative Services		(₹ in lakh)			
00							
106	Civil Defend	ce					
Non Plan							
1. 001	Fire Fightin	ng [FE]					
	O	75,92.28	75,92.28	59,66.16	(-) 16,26.12		
108	Fire Protecti	ion and Control					
Non Plan							
2. 001	Direction an	nd Administration [FE]					
	O 1,	50,26.02	1,50,26.02	1,32,64.46	(-) 17,61.56		
Plan	STATE PL	AN (ANNUAL PLAN &	XII TH PLAN)				
3. SP002	3. SP002 Scheme for Setting up of a Training Centre and Upgradation of the Fire Services [FE]						
	O	5,00.00	5,00.00	1,63.71	(-) 3,36.29		
	Reasons for saving in the above sub-heads have not been intimated (July 2017)						

#### Revenue ( Charged )

- (i) Entire budget provision of  $\ref{2.00}$  lakh in the appropriation remained un-utilised. No portion of the un-utilised fund was surrendered by the department during the year.
- (ii) Similar non-utilisation of entire budget provision and non-surrender was noticed in the appropriation during the year 2015-2016.

#### Capital (Voted)

- (i) The grant closed with a saving of  $\stackrel{?}{\stackrel{\checkmark}}$  47,37.30 lakh (48.84 per cent of budget provision ). No portion of saving was surrendered by the department during the year.
- (ii) Similar persistent saving was noticed in the grant during the last five years as under:

	Savi	ng
Year	Amount (₹ in lakh )	Percentage
2015-2016	43,97.53	31.25
2014-2015	65,72.86	83.73
2013-2014	32,97.90	45.65
2012-2013	49,71.13	75.90
2011-2012	54,63.99	88.13

### **Grant No. 19 FIRE & EMERGENCY SERVICES**

(iii) Saving occurred mainly under:

Head		Total grant	Actual expenditure (₹ in lakh)	Excess (+) Saving (-)
4070	Capital Outlay on other Administrative S	Services		
00				
800	Other Expenditure			
Plan	STATE PLAN (ANNUAL PLAN & XII	ΓH PLAN)		
4. SP002	Infrastructure projects for Information Techunder RIDF (RIDF) (IT)			
	O 97,00.00	97,00.00	44,45.51	(-) 52,54.49
	Reasons for saving have not been intimated	(July 2017).		
Head		Total grant	Actual expenditure (₹ in lakh)	Excess (+) Saving (-)
	Capital Outlay on other Administrative	Services		
<i>00</i>	Other Expenditure			
	STATE PLAN (ANNUAL PLAN & XII	TH PLAN)		
	Grant from Finance Commission (FC) [FE			
J. 51 010	orant from r mance commission (i e) [i E		5,17.20	+5,17.20
	Reasons for incurring expenditure without a	ny budget provision h	ave not been intimate	ed (July 2017).
Capital ( Ch	arged)			
	(i) Entire budget provision of ₹40.00 lakh utilised fund was surrendered by department		emained un-utilised. I	No portion of un-
	(ii) similar non-utilisation of entire budge surrender of saving was noticed during the			oriation and non-
	(iii) Saving occurred mainly under:			

Head			Total appropriation	Actual expenditure (₹ in lakh)	Excess (+) Saving (-)
6003	Internal Debt	of the State Go	vernment		
00					
104 Non Plan	Loans from Go	eneral Insurance	Corporation of India		
6. 001	Loans from Go	eneral Insurance	Corporation of India		
	0	40.00	40.00	••	(-) 40.00
	Reasons for n	non- utilisation o	f entire budget provision have no	t been intimated (July 2	017).

Section	and Major Head		Total grant or appropriation	Actual expenditure (₹ in thousand)	Excess (+) Saving (-)
REVE	NUE -				
Major	Head				
2049	<b>Interest Payments</b>	8			
2235	Social Security an	d Welfare			
2401	<b>Crop Husbandry</b>				
2405	Fisheries				
2415	Agricultural Rese	arch and Ed	ucation		
2515	Other Rural Deve	elopment Pro	grammes		
2551	Hill Areas				
3451	Secretariat-Econo	mic Services	i		
Amo		2,94,90,78 } 35,12,90 }	3,30,03,68	2,20,82,80	(-) 1,09,20,88 38,49
Charge		0.00.00			
Orig Sun	anal plementary	9,00,00	9,00,00	2,36,30	(-) 6,63,70
Amo	ount surrendered during	,			Nil
CAPIT Major					
4401	Capital Outlay on	Crop Husba	andry		
4405	Capital Outlay on	Fisheries			
6003	Internal Debt of t	he State Gov	ernment		
6405	Loans for Fisheric	es			
Voted	_				
Orig		56,50,00 50,35,37	1,06,85,37	53,14,40	(-) 53,70,97
	lementary	50,35,37			
	ount surrendered during ear (31 March 2017)				Nil
Charge		,			
Orig		15,00,00	15,00,00	10,83,64	(-) 4,16,36
	ount surrendered during	Ј			Nil
	year (31 March 2017)				

#### **Notes and Comments -**

#### Revenue (Voted)

⁽i) The grant closed with a saving of  $\stackrel{?}{\stackrel{?}{\stackrel{}}{\stackrel{}}}$  1,09,20.88 lakh (33.09 per cent of budget provision). Out of total saving, department surrendered  $\stackrel{?}{\stackrel{?}{\stackrel{}}{\stackrel{}}}$  38.49 lakh during the year.

(ii) As the actual expenditure in the grant was less than original budget provision, supplementary provision of ₹ 35,12.90 lakh proved unnecessary.

(iii) Similar saving was noticed in the grant during last four years as under:

	Sav	rings
Year	Amount (₹ in lakh)	Percentage
2015-2016	59,17.67	21.50
2014-2015	40,27.92	16.30
2013-2014	80,49.54	33.81
2012-2013	90,49.41	41.27

(iv) Saving occurred mainly under:

Head	Total grant	Actual	Excess (+)
	_	expenditure	Saving (-)
		(₹ in lakh)	

#### 2405 Fisheries

00

103 Marine Fisheries

#### Plan STATE PLAN (ANNUAL PLAN & XII TH PLAN)

1. SP001 Development of Marine Fisheries, Infrastructure and Post Harvest Operations (Central Share)

O 1,80.00 
$$\left.\begin{array}{ccc} O & 1,80.00 \\ S & 5,42.95 \end{array}\right\}$$
 7,22.95 4,65.00 (-) 2,57.95

Augmentation of fund by supplementary provision was required for the purpose of Development of Marine Fisheries, Infrastructure and Post Harvest Operation. Reasons for saving have not been intimated (July 2017).

#### 2405 Fisheries

00

101 Inland Fisheries

#### Non Plan

2. 007 State Contribution as Grants to SFDC / WBFC for Piscicultural Operation

O 21,22.16 
$$\times$$
 88.73 22,10.89 21,22.16 (-) 88.73

3. 008 Development of Aquaculture (FFDA) (Formerly World Bank Project) and in Production of Aerators for Enhanced Fish Production

#### Plan STATE PLAN (ANNUAL PLAN & XII TH PLAN)

4. SP012 Scheme for State Construction as Grants to SFDC / WBFC for Piscicultural Operation

O 
$$5,00.00$$
  $S$   $1,00.00$   $S$   $5,00.00 (-) 1,00.00$ 

Augmentation of fund by supplementary provision was stated to be required for salary grant to SFDC/WBFC, FFDA etc. Reasons for the saving have not been intimated (July 2017).

Head			Total grant	Actual expenditure (₹ in lakh)	Excess (+) Saving (-)
2405	Fisheries				
00					
101	Inland Fisheri	es			
Plan	STATE PLA	N (ANNUAL PLAN &	XII TH PLAN)		
5. SP041		of Coastal Fishing with ance (NCDC) [FI]	Mechanised Boats throu	gh	
	S 1:	5,83.84	15,83.84	7,91.92	(-) 7,91.92
	Development		Mechaniced Boats throug	be required for giving sugh NCDC Assistance. Re	
	Fisheries				
Plan	Project on Bra	N (ANNUAL PLAN &	XII TH PLAN) g Through Brakish Wate	ır	
	S	1,50.00	1,50.00	••	(-) 1,50.00
			was stated to be required re fund have not been int	d for salary grant to SFDC imated (July 2017.)	C/WBFC,
7. SP044	Development Operation	of Marine Fisheries, Inf	rastructure & Post Harve	st	
	S	2,40.00	2,40.00	••	(-) 2,40.00
	for developme	ent of Marine Fisheries		or providing additional for Harvest Operation. Reason 2017.)	
8. SP010			ure (FFDA) (Formerly Werators for Enhanced Fish		
	O	1,50.00	1,50.00	••	(-) 1,50.00
9. SP042	Vendors and		Small Fish Farmers, Fish v. of Pisiciculture, Door tish Market, fis		
	O	1,00.00	1,00.00		(-) 1,00.00
789	Special Comp	onent Plan for Schedule	ed Castes		
Plan	STATE PLA	N (ANNUAL PLAN &	XII TH PLAN)		
10. SP021		l Welfare Fund (Old na	be Implemented with Some: Scheme for Contribute		
	0	3,00.00	3,00.00	••	(-) 3,00.00
	Reasons for	non-utilisation of entire	fund have not been intim	nated (July 2017).	

Head		Tot	al grant	Actual expenditure (₹ in lakh)	Excess (+) Saving (-)
2235	Social Secu	rity and Welfare			
60	Other Socia	l Security and Welfare Progra	mmes		
102	Pensions un	der Social Security Schemes			
Non Plan					
11. 004	Grant of Old	d-age Pension to Old and Infirm	m Fishermen		
	O	10,68.58	10,68.58	9,76.42	(-) 92.16
2401	Crop Husba	andry			
00	Crop Huss.	y			
	Other Exper	nditure			
	_	AN (ANNUAL PLAN & XII	TH PLAN)		
		Central Assistance Scheme und		h	
		28,00.00	28,00.00	17,81.00	(-) 10,19.00
13. SP021		Central Assistance Scheme und VY) (State Share) (OCASPS)[		n	
	O	28,00.00	28,00.00	11,77.00	(-) 16,23.00
2405	Fisheries				
00					
001	Direction an	nd Administration			
Non Plan					
14. 001	Directorate	of Fisheries [FI]			
	O	27,76.40	27,76.40	24,26.16	(-) 3,50.24
101	Inland Fishe	eries			
Plan	STATE PL	AN (ANNUAL PLAN & XII	TH PLAN)		
15. SP003		Distribution of Minikits, Wate nt of Social Fisheries	r Conditioner Etc. and		
16 CDAA		33,00.00	33,00.00	24,57.33	(-) 8,42.67
16. SP005	Inland Fishe	Subsidy for Fishing Nets and Feries Sector	rishery kequisites in		
	O	10,00.00	10,00.00	98.81	(-) 9,01.19

	Head		To	otal grant	Actual expenditure	Excess (+) Saving (-)
	109	Extension	and Training		(₹ in lakh)	
	Plan		-	II TII DI ANI		
17.	SP001	Scheme for	LAN (ANNUAL PLAN & X) r Training for Fish Farmers an Fish Farmer Field Day, Educ	d Unemployed Fishermer	n,	
		O	5,14.00	5,14.00	3,66.27	(-) 1,47.73
18.	SP002		Expansion of Extension Wing cluding Publication of Journal Units		n	
		O	2,70.00	2,70.00	1,81.30	(-) 88.70
	789	Special Con	mponent Plan for Scheduled C	astes		
	Plan	STATE PL	AN (ANNUAL PLAN & XII	TH PLAN)		
19.	SP003		Distribution of Minikits, Water nt of Social Fisheries and Inte			
		O	5,00.00	5,00.00	3,74.72	(-) 1,25.28
20.	SP007	Scheme for Fishing Vill	Development of Infrastructural lages	al Facilities in Inland		
		O	12,00.00	12,00.00	7,79.41	(-) 4,20.59
21.	SP017	Scheme for retail outlets	development of transit and tens	rminal market including		
		O	3,00.00	3,00.00	99.44	(-) 2,00.56
22.	SP027	Scheme for Fishing Vill	Development of Infrastructural lages	al Facilities in Marine		
		O	9,00.00	9,00.00	5,70.36	(-) 3,29.64
	796	Tribal Area	s Sub-Plan			
	Plan	STATE PL	AN (ANNUAL PLAN & XII	TH PLAN)		
23.	SP001		Jpliftment of Tribal People the I Development	rough Operation of		
		O	6,20.00	6,20.00	5,25.75	(-) 94.25
	2515	Other Rura	al Development Programmes	5		
	00					
	800	Other Exper	nditure			
No	n Plan					
24.	011	Intensive D	evelopment of Fisheries in C.l	O. Blocks [FI]		
		O	7,80.54	7,80.54	5,58.54	(-) 2,22.00
25.	012	Developmen [FI]	nt of Tank Fisheries in the Sel	· ·		(-) 2,22.00
		0	8,75.67	8,75.67	5,97.04	(-) 2,78.63

Reasons for saving in the above sub-heads have not been intimated (July 2017).

Head		Total grant	Actual expenditure (₹ in lakh)	Excess (+) Saving (-)
2405	Fisheries			
00				
789	Special Component Plan for Schedule	ed Castes		
	STATE PLAN (ANNUAL PLAN & Minor Fishing Harbour and Fish Lan	· · · · · · · · · · · · · · · · · · ·		
	O 12,00.00 R (-) 1,54.23	10,45.77	2,07.17	(-) 8,38.60
	Reduction of fund by re-appropriation 27. Reasons for final saving have not be (v) Excess occurred mainly under:		onal fund for the sub-h	ead at Sl. No.
Head		Total grant	Actual expenditure (₹ in lakh)	Excess (+) Saving (-)
2405	Fisheries			
00				
001	Direction and Administration			
Plan	STATE PLAN (ANNUAL PLAN &	XII TH PLAN)		

Enhancement of fund by re-appropriation was made by withdrawal of fund from the sub-head at Sl. No. 26.

2,54.23

2,54.23

#### Revenue ( Charged )

O

- (i) The appropriation closed with a saving of ₹6,63.70 lakh (73.74 per cent of total appropriation).
- (ii) No portion of saving of ₹6,63.70 lakh was surrendered by the department during the year.

27. SP002 Scheme for Acquisition and Management of Properties for

1,00.00

1,54.23

Administrative Unit

(iii) Similar type of saving of  $\stackrel{?}{\sim} 5,82.82$  lakh (64.76 per cent of total appropriation) and non-surrender of fund was noticed in the appropriation during 2015-2016.

(iv) Saving occurred mainly under:

Head			Total appropriation	Actual expenditure (₹ in lakh)	Excess (+) Saving (-)
2049	Interest Pa	yments			
01	Interest on I	Internal Debt			
200	Interest on (	Other Internal Debts	(Charged)		
Non Plan					
28. 009	Interest on I Corporation		l Co-operative Development		
	0	9,00.00	9,00.00	2,36.30	(-) 6,63.70
	Reasons fo	r saving have not be	een intimated (July 2017).		

Capital (Voted)

- (i) The grant closed with a saving of ₹ 53,70.97 lakh (50.26 per cent of budget provision). In view of saving of ₹ 53,70.97 lakh in the grant, supplementary provision of ₹ 50,35.37 lakh proved unjustified.
- (ii) No portion of saving was surrendered by the department during the year. Similar saving of  $\stackrel{?}{\stackrel{?}{\stackrel{?}{$\sim}}}$  22,73.44 lakh and  $\stackrel{?}{\stackrel{?}{\stackrel{?}{\stackrel{?}{$\sim}}}}$  15,39.43 lakh were noticed in the grant during the year 2014-2015 and 2015-2016 respectively.
- (iii) Saving occurred mainly under.

Head		Total grant	Actual expenditure (₹ in lakh)	Excess (+) Saving (-)	
4405	Capital Outlay on Fisheries				
00					
789	Special Component Plan for Scheduled Castes				
Plan	STATE PLAN (ANNUAL PLAN	N & XII TH PLAN)			
29. SP005	Infrastructure Facilities for Fisheri (RIDF)	es Programme under RIDF			
	O $30,00.00$ S $21,41.57$	51,41.57	19,67.47	(-) 31,74.10	
	S 21,41.57 \int				

Head		Total grant	Actual expenditure (₹ in lakh)	Excess (+) Saving (-)
796	Tribal Areas Sub-Plan			
<b>Plan</b> 30. SP001	STATE PLAN (ANNUAL PI Development of Infrastructural excavation of beel fisheries	LAN & XII TH PLAN) I facilities (including housing) and		
	O 15,00.00	25,70.78	9,91.78	(-) 15,79.00
	S 10,70.78	,	,	, ,
	facilities for Fisheries Program	oplementary provision was require nme under RIDF and development b-heads have not been intimated (J	of Infrastructural f	
640				
	<b>Loans for Fisheries</b>			
00				
789	1			
	STATE PLAN (ANNUAL PI Primary / Central Fishermens			
31. 31003	•	. , ,		( ) 2 00 00
	O 3,00.00	3,00.00	••	(-) 3,00.00
	Reasons for non-utilisation of e	entire fund have not been intimated	(July 2017).	
	Capital Outlay on Crop Hus	bandry		
00				
104	Agricultural Farms			
	STATE PLAN (ANNUAL PI	*		
32. SP006	Share) (RKVY) [FI]	Scheme under R K V Y (Central		
an GD010	O 2,00.00	2,00.00	99.98	(-) 1,00.02
33. SP012	Additional Central Assistance Yojana (RKVY) (State Share)	Scheme under Rastriya Krishi Vika	asn	
	O 2,00.00	2,00.00	61.73	(-) 1,38.27

Head		Total grant	Actual expenditure (₹ in lakh)	Excess (+) Saving (-)	
6405	<b>Loans for Fisheries</b>				
00					
796	Tribal Areas Sub-Plan	1			
Plan	STATE PLAN (ANN	NUAL PLAN & XII TH PLAN)			
34. SP001	Primary / Central Fish	nermens Co-operative (NCDC) [FI]			
	O 2,00.00	2,00.00	1,17.63	(-) 82.37	
	Reasons for saving in	the above cases have not been intimated (July	y 2017).		
Capital (Ca	harged)				
	(i) The appropriation closed with a saving of $\ref{4,16.36}$ lakh (27.76 per cent of budget provision). No portion of saving was surrendered by the department during the year.				
	(ii) Similar saving of ₹ 6,72.26 lakh (43.29 per cent of budget provision) and non-surrendered of saving was noticed in the appropriation during the year 2015-2016.				
	(iii) Saving occurred r	nainly under :			
Head		Total appropriation	Actual expenditure (₹ in lakh)	Excess (+) Saving (-)	
6003	Internal Debt of the	State Government			
00					
108	Loans from National	Co-operative Development Corporation			
Non Plan					
	Loans from National	Co-operative Development Corporation [FI]			
	O 15,00.00	15,00.00	10,83.64	(-) 4,16.36	
	Reasons for saving h	have not been intimated (July 2017).			

Section and Major Head	Total grant or appropriation	Actual expenditure (₹ in thousand)	Excess (+) Saving (-)
REVENUE - Major Head			
2052 Secretariat-General Services 2235 Social Security and Welfare 2408 Food, Storage and Warehousin 3456 Civil Supplies	ng		
Voted - Original 55,14,01,80 Supplementary 31,37,24,40 Amount surrendered during the year (31 March 2017)	86,51,26,20	80,75,30,12	(-) 5,75,96,08 6,78,71,99

#### **CAPITAL** -

#### **Major Head**

### 4408 Capital Outlay on Food Storage and Warehousing

Voted - Original Supplementary	1,89,91,64	1,89,91,64	81,22,08	(-) 1,08,69,56
Amount surrendered during the year (31 March 2017)				Nil
<b>Charged -</b> Original	17,00,00	17,00,00	46,70	(-) 16,53,30
Supplementary Amount surrendered during the year (31 March 2017)	Ј			Nil

#### **Notes and Comments -**

#### Revenue (Voted)

- (i) The grant closed with a saving of ₹ 5,75,96.08 lakh (6.7 per cent of total budget provision). In view of saving of ₹ 5,75,96.08 lakh, supplementary provision of ₹ 31,37,24.40 lakh obtained in March 2017 proved excessive.
- (ii) Out of total saving of  $\stackrel{?}{\stackrel{?}{$\sim}}$  5,75,96.08 lakh, surrender of  $\stackrel{?}{\stackrel{?}{$\sim}}$  6,78,71.99 lakh by the department proved injudicious.

(iii) Saving occurred mainly under:

Head	Total grant	Actual expenditure (₹ in lakh)	Excess (+) Saving (-)
2235 Social Security and Welfare			

#### 200 Other Programmes

#### Non Plan

1. 035 Supply of Rice to the A.P.L./B.P.L. Families in the T.P.D.S. at the Subsidised Rate

60 Other Social Security and Welfare Programmes

S 31,37,24.40 } 25,35,93.00 25,35,93.00 R (-) 6,01,31.40 }

Creation of fund through supplementary provision obtained in March 2017 was stated to be required for providing subsidies under Central Share for supply of rice to APL/BPL families in the TPDS at subsidised rate. Reasons for surrender of fund based on actual expenditure have not been intimated (July 2017).

#### 2235 Social Security and Welfare

- 60 Other Social Security and Welfare Programmes
- 200 Other Programmes

#### Non Plan

2. 050 Differential Cost in the form of subsidy for Procurement of Custom Milled Rice (CMR) by WBECSC Ltd and other agencies under PDS
 O 10,00.00 10,00.00 ... (-) 10,00.00

Reasons for non-utilisation of entire fund have not been intimated (July 2017).

Head	Tota	l grant	Actual expenditure (₹ in lakh)	Excess (+) Saving (-)
3456	Civil Supplies			
00				
102	Civil Supplies Scheme			
Plan	STATE PLAN (ANNUAL PLAN & XII 7	TH PLAN)		
3. SP002	Financial Assistance for Computerisation of Distribution System (State Share) (Central:			
	O 7,58.36 R (-) 2,84.26	4,74.10	4,24.69	(-) 49.41
	R (-) 2,84.26 J			
	intimated (July 2017).			
2235	Social Security and Welfare			
02	Social Welfare			
104	Welfare of Aged, Infirm and Destitute			
Plan	STATE PLAN (ANNUAL PLAN & XII T	TH PLAN)		
4. SP008	Implementation of Annapurna Scheme (AC	A)		
	O 1,50.00 R (-) 1,50.00	••	••	
	R $(-)$ 1,50.00 $\int$			
<b>=</b> 00				
	Special Component Plan for SC			
	STATE PLAN (ANNUAL PLAN & XII 7 Implementation of Annapurna Scheme (Cer	*	C1	
5. SPU34			J	
	O 1,76.00 R (-) 1,76.00	••	••	••
	( ) - ,, • •			

Reasons for surrender of entire fund in the above sub-heads have not been intimated (July 2017).

Head		Total grant	Actual expenditure (₹ in lakh)	Excess (+) Saving (-)
2052	Secretariat-General Services			
00				
090	Secretariat			
	STATE PLAN (ANNUAL PLAN			
6. SP002	2 Department of Food & Supplies Governance Programme	Implementation of e-		
	O 4,00.00	2,38.65	2,43.28	+4.63
	R $(-) 1,61.35$			
2408	Food, Storage and Warehousing			
01	Food			
001	Direction and Administration			
Non Plan				
7. 00	Directorate of District Distribution	, Procurement and Supply		
	O 10,69.94 R (-) 2,61.21	8,08.73	8,29.37	+20.64
	R (-) 2,61.21 J			
8. 00:	Kolkata (including Industrial Area)	) Rationing		
	O 49,90.24 \	43,81.11	45,28.84	+1,47.73
	$ \begin{array}{ccc} O & & 49,90.24 \\ R & & (-)6,09.13 \end{array} $			
9. 004	District Distribution[FS]			
9. 00		82,11.71	82,57.28	+45.57
	O 1,00,63.62 R (-) 18,51.91	02,11.71	62,37.26	143.37
10. 00:	Directorate of Transportation			
	O 7,45.20 R (-) 1,39.71	6,05.49	6,18.32	+12.83
	R (-) 1,39.71 ∫			
11. 000	5 Directorate of Storage			
	_	3,46.83	3,47.70	+0.87
	$ \begin{array}{ccc} O & & 4,40.01 \\ R & & (-) 93.18 \end{array} $	,	,	

Head	Total	grant	Actual expenditure (₹ in lakh)	Excess (+) Saving (-)
3456	Civil Supplies			
00				
001	Direction and Administration			
Non Plan				
12. 002	Directorate of Consumer Goods			
	O 7,42.56 \\ R (-) 2,06.45 \\	5,36.11	5,38.60	+ 2.49
<b>2052</b> 00	Reasons for surrender of fund and final excess  Secretariat-General Services  Secretariat	in the above sub-head	s have not been intime	ated (July 2017).
	STATE PLAN (ANNUAL PLAN & XII TH	I PLAN)		
	Department of Food & Supplies-Implementate Programme and Computerisation of TPDS			
	O 15,00.00 R (-) 4,17.19	0,82.81	10,45.77	(-) 37.04
2408	Food, Storage and Warehousing			
	Food			
	Other Expenditure			
	STATE PLAN (ANNUAL PLAN & XII TH	I PLAN)		
	Implementation of e-Governance Programme			
	O 2,00.00 R (-) 80.87	1,19.13	1,18.60	(-) 0.53

Reasons for surrender of fund and final saving in above cases have not been intimated (July 2017).

	Head	Total g	rant	Actual expenditure (₹ in lakh)	Excess (+) Saving (-)
	2235	Social Security and Welfare			
	60	Other Social Security and Welfare Programm	es		
	200	Other Programmes			
Nor	ı Plan				
15.	041	Antyodaya Anna Yojona - Cost towards - a) In Procurement b) Transport Subsidy including M Wholesellers and Retailers c) Printing of Anty	Margin for		
			7,81.00	17,81.00	••
		R $(-)$ 2,19.00 $\int$			
	2408	Food, Storage and Warehousing			
	01	Food			
	001	Direction and Administration			
Nor	ı Plan				
16.	008	Office of the Senior Accounts Officer CDO/C	RO		
		O 5,33.95 R (-) 1,34.01	3,99.94	3,99.94	
	3456	Civil Supplies			
	00				
	102	Civil Supplies Scheme			
	Plan	CENTRAL SECTOR ( NEW SCHEMES)			
17. 0		Financial Assistance for Computerisation of T	PDS		
		O 7,58.36 R (-) 1,60.60	5,97.76	5,97.76	

Reasons for surrender of fund on the basis of actual expenditure have not been intimated (July 2017).

(iv) Saving mentioned above partly counter-balanced by excess mainly under:

]	Head		<b>9</b>	Total grant	Actual expenditure	Excess (+) Saving (-)
					(₹ in lakh)	
	2235	Social S	ecurity and Welfare			
	60	Other S	ocial Security and Welfo	are Programmes		
	200	Other Pr	rogrammes			
	Plan	STATE	PLAN (ANNUAL PL	AN & XII TH PLAN)		
18.			· ·	Improvement of TPDS		
		O	6,00.00	7,12.40	8,90.32	+1,77.92
		R	1,12.40			
		Reason (July 2		fund through re-appropriation ar	nd final excess have	not been intimated
	2235	Social S	ecurity and Welfare			
	60	Other S	ocial Security and Welfo	are Programmes		
	200	Other Pr	rogrammes			
Non	n Plan					
19.	051		ntial Cost in the form of activities by W B E C S	Subsidy for Non-Procurement C Ltd under PDS		
		O		33,52.93	94,03.12	+60,50.19
		R	50,00.00 (-) 16,47.07			
20.	052		ubsidy for supply of Rice	e to the APL/BPL Families in the	;	
		TPDS O	50.20.00.00	50 15 24 10	50 20 10 00	+14.05.01
		R	50,20,00.00	50,15,24.19	50,30,10.00	+14,85.81
		TC .	(-) 4,73.01			
21.	053		ort Subsidy on Distributi milies at Subsidised Prio	ion of Rice and Wheat to APL an ce [FS]	d	
		O	1,45,00.00 ]	1,43,53.00	1,75,67.00	+32,14.00

Reasons for surrender of fund and final excess in the above sub-heads have not been intimated (July 2017).

### Capital (Voted)

R

- (i) The grant closed with a saving of ₹ 1,08,69.56 lakh (57.23 per cent of budget provision).
- (ii) No portion of saving of ₹ 1,08,69.56 lakh was surrender by the department during the year.

(iii) Similar saving and non-surrender was observed in the grant during 2015-2016.

(iv) Saving occurred mainly under:

	Head			Total grant	Actual expenditure (₹ in lakh)	Excess (+) Saving (-)	
	4408	Capital Outla	ay on Food Storage and	Warehousing			
	02	Storage and V	Varehousing				
	101	Rural Godow	n Programmes				
	Plan	STATE PLA	N (ANNUAL PLAN & 2	XII TH PLAN)			
22.	SP001		Enhancement of Storage Capacity with Technological Modernisation under RKVY				
		O 20	0,15.00	20,15.00	9,19.00	(-) 10,96.00	
23.	SP002		of Storage Capacity with under RKVY (State Sha				
		O 20	0,15.00	20,15.00	5,96.49	(-) 14,18.51	
	789	Special Comp	onent Plan for SC				
	Plan	STATE PLA	N (ANNUAL PLAN & 2	XII TH PLAN)			
24.	SP001	Construction and allied wor		of Food Storage Godowns			
		0	3,30.00	3,30.00	2,04.75	(-) 1,25.25	
25.	SP003		Re-construction/Renovati Allied Works (RIDF) [F				
		O 2	8,00.00	28,00.00	12,61.81	(-) 15,38.19	
	796	Tribal Areas S	Sub-Plan				
	Plan	STATE PLA	N (ANNUAL PLAN & 2	XII TH PLAN)			
26.	SP001		Re-construction / Repair on of Targeted P.D.S.	r of G.F.D. Godowns for			
		0	2,20.00	2,20.00	88.31	(-) 1,31.69	
	800	Other Expend	iture				
	Plan	STATE PLA	N (ANNUAL PLAN & 2	XII TH PLAN)			
27.	SP002	Construction/and allied wor		e. of Food Storage Godown	S		
		0	4,40.00	4,40.00	2,88.77	(-) 1,51.23	
28.	SP012	Construction/and allied wor		c. of Food Storage Godown	S		
		O 80	0,00.00	80,00.00	22,38.10	(-) 57,61.90	
		Reasons for sa	ving in the above cases ha	ave not been intimated (July	2017).		

Head		Total grant	Actual expenditure (₹ in lakh)	Excess (+) Saving (-)	
4408	Capital Outlay on Food Storage a	nd Warehousing			
02	Storage and Warehousing				
800	Other Expenditure				
Plan	STATE PLAN (ANNUAL PLAN	& XII TH PLAN)			
29. SP013	Infrastructure Upgradation & Creati Bengal Warehousing Corporation	on of Storage Capital by West			
	O 10,00.00 }	6,84.11	2,43.83	(-) 4,40.28	
	R $(-)$ 3,15.89				
	(v) Excess occurred mainly under :				
Head		Total grant	Actual expenditure (₹ in lakh)	Excess (+) Saving (-)	
4408	Capital Outlay on Food Storage a	nd Warehousing			
02	Storage and Warehousing				
800	Other Expenditure				
	Creation of accommodation for the Supplies Department [FS]  O 20,91.64 R 3,15.89	<b>,</b>	22,21.96	(-) 1,85.57	

Reasons for enhancement of fund by way of re-appropriation and final saving have not been intimated (July 2017).

### Capital ( Charged )

- (i) The charged appropriation closed with a saving of ₹16,53.30 lakh (97.25 per cent of budget provision).
- (ii) No portion of saving was surrendered by the department during the year.

(iii) Saving occurred mainly under

Head		Total appropriation	Actual expenditure (₹ in lakh)	Excess (+) Saving (-)	
4408	Capital Outlay on Food Stor	rage and Warehousing			
02	Storage and Warehousing				
800	Other Expenditure				
	STATE PLAN (ANNUAL P Acquisition of Land [FS]	LAN & XII TH PLAN)			
	O 17,00.00	17,00.00	46.70	(-) 16,53.30	

Reasons for saving have not been intimated (July 2017).

Section and Major He	ad	Total grant or appropriation	Actual expenditure	Excess (+) Saving (-)	
2551 Hill Areas 2851 Village and 2852 Industries	•		(₹ in thousand)		
Voted - Original Supplementary Amount surrendered the year (31 March 2)	•	1,47,82,97	80,29,01	(-) 67,53,96 Nil	
Charged - Original Supplementary Amount surrendere the year (31 March	20,00 } }	20,00		(-) 20,00 Nil	
CAPITAL - Major Head 4401 Capital Outlay on Crop Husbandry 4860 Capital Outlay on Consumer Industries 6003 Internal Debt of the State Government					
Voted - Original Supplementary Amount surrendered the year (31 March 2)		18,00,00	2,58,68	(-) 15,41,32 Nil	
Charged - Original Supplementary Amount surrendere the year (31 March	30,00 } }	30,00		(-) 30,00 Nil	

# Notes and Comments - Revenue ( Voted )

- (i) The grant closed with a saving of ₹ 67,53.96 lakh (45.69 per cent of total budget provision). No portion of the saving was surrendered by the department during the year.
- (ii) Similar persistent saving was noticed in the grant during last five years as under:

	Savir	ng
Year	Amount	Percentage
	(₹in lakh)	_
2015-2016	84,85.46	61.65
2014-2015	77,58.18	53.34
2013-2014	29,55.01	24.03
2012-2013	10,89.38	11.41
2011-2012	14,42.40	18.60

(iii) Saving occurred mainly under:

Head		Total grant	Actual expenditure (₹ in lakh)	Excess (+) Saving (-)
2852	Industries			
60 102	Others Food and Beverages			
Plan	STATE PLAN (ANNUAL PLA	AN & XII TH PLAN)		
1. SP001	Assistance for Promotion of Foo	d Processing Industries		
	O 3,00.00	1,32.50	60.05	(-) 72.45
	R (-) 1,67.50			

Reasons for reduction of fund through re-appropriation and final saving have not been intimated (July 2017).

#### 2401 Crop Husbandry

00

119 Horticulture and Vegetable Crops

#### Plan STATE PLAN (ANNUAL PLAN & XII TH PLAN)

2. SP042 National Horticulture Mission -- West Bengal State Horticulture Development Society (State Share)

O 24,00.00 24,00.00 10,67.33 (-) 13,32.67

3. SP046 National Horticulture Mission (Central Share)

O 36,00.00 36,00.00 19,61.00 (-) 16,39.00

Head	Total grant			Actual expenditure (₹ in lakh)	Excess (+) Saving (-)			
789	Special C	Special Component Plan for Scheduled Castes						
Plan	STATE I	STATE PLAN (ANNUAL PLAN & XII TH PLAN)						
4. SP077	National Horticulture Mission ( Central Share) [FP]							
	О	11,50.00	11,50.00	5,99.00	(-) 5,51.00			
5. SP078	National	Horticulture Missio	on ( State Share) (OCASPS) [FP]					
	O	7,66.00	7,66.00	5,52.67	(-) 2,13.33			
796	Tribal Ar	reas Sub-Plan						
Plan	STATE 1	PLAN (ANNUAL 1	PLAN & XII TH PLAN)					
6. SP061	National	Horticulture Missio	on ( Central Share) [FP]					
	O	2,50.00	2,50.00	40.00	(-) 2,10.00			
7. SP064	National	Horticulture Missio	on ( State Share) [FP]					
	O	1,67.00	1,67.00	60.00	(-) 1,07.00			
800	Other Ex	penditure						
Plan	STATE	- PLAN (ANNUAL )	PLAN & XII TH PLAN)					
8. SP013		al Central Assistace RKVY) [FP]	Scheme under Rastriya Krishi Vi	ikash				
	O	20,40.00	20,40.00	6,99.66	(-) 13,40.34			
9. SP020		al Central Assistanc RKVY) (OCASPS)	ee Scheme under Rashtriya Krishi (State Share) [FP]	Vikas				
	O Reasons t	13,60.00 for saving in the abo	13,60.00 ove sub-heads have not been intim	4,57.50 nated (July 2017).	(-) 9,02.50			
2401	Crop Hu	ısbandry						
00								
789	Special Component Plan for Scheduled Castes							
Plan	STATE PLAN (ANNUAL PLAN & XII TH PLAN)							
10. SP038	Marketin	g and Price Support	t Scheme [FP]					
	O	1,50.00	1,18.24		(-) 1,18.24			
	R	(-) 31.76						
	Reasons for reduction of fund by re-appropriation and non-utilisation of residual fund have not been intimated (July 2017).							

(iv) Excess occurred mainly under:

12. SP037 Assistance for Horticultural Project [FP]

	(,		
Head	Total grant	Actual expenditure (₹ in lakh)	Excess (+) Saving (-)
2401	Crop Husbandry		
00			
119	Horticulture and Vegetable Crops		
Plan	STATE PLAN (ANNUAL PLAN & XII TH PLAN)		
	Assistance for promotion of Horticultural Projects		
	O 65.37 2,35.65	2,48.06	+12.41
	$ \begin{array}{ccc} O & & 65.37 \\ R & & 1,70.28 \end{array} $ 2,35.65		
789	Special Component Plan for Scheduled Castes		
Plan	STATE PLAN (ANNUAL PLAN & XII TH PLAN)		

Reasons for enhancement of fund through re-appropriation and final excess have not been intimated (July 2017).

33.20

1,46.96

+1,13.76

### Revenue ( Charged )

O

R

11.

- (i) Entire budget provision in the appropriation remained un-utilised. No portion of the un-utilised provision was surrendered by the department during the year.
- (ii) Similar non-utilisatiion of entire provision was noticed in the appropriation since 2011-2012.

Head	(iii) Saving occurred mainly under :  Total appropriation				Actua expendit (₹ in lak	ure S	xcess (+) aving (-)		
2049	Interest Paym	Interest Payments							
01	Interest on Int	Interest on Internal Debt							
200	Interest on Oth	Interest on Other Internal Debts (Charged)							
Non Plan									
13. 039	Loans from NCDC [FP]								
	0	20.00	20	0.00		<b></b>	(-) 20.00		

Reasons for non-utilisation of entire budgeted fund in the above sub-head have not been intimated (July 2017).

#### Capital (Voted)

- (i) The grant closed with a saving of ₹ 15,41.32 lakh (85.63 per cent of total budget provision). No portion of saving was surrendered by the department during the year.
- (ii) Similar persistent saving was noticed in the grant during last five years as under:

	Savi	ng
Year	Amount	Percentage
	(₹ in lakh)	
2015-2016	18,98.63	76.33
2014-2015	29,72.95	74.32
2013-2014	38.48.79	85.06
2012-2013	18,83.79	42.57
2011-2012	22,72.71	55.76

(iii) Saving occurred mainly under:

Head		Total grant	Actual expenditure	Excess (+) Saving (-)
4401	Capital Outlay on Crop Husbandry		(₹ in lakh)	
00				
104	Agricultural Farms			
Plan	STATE PLAN (ANNUAL PLAN & 2	XII TH PLAN)		

14. SP015 Construction of Model House for Plantation Labourers [FP] O 3,00.00 3,00.00 (-)3,00.00

Head			Total grant	Actual expenditure (₹ in lakh)	Excess (+) Saving (-)
4860	Capital Ou	tlay on Consum	ner Industries		
60	Others				
102	Foods and E	Beverages			
Plan	STATE PL	AN (ANNUAL	PLAN & XII TH PLAN)		
15. SP003		of Radiation Proc h, Hoogly [FP]	cessing Plant for Food & Agro Produ	cts	
	O	4,00.00	4,00.00	••	(-) 4,00.00
	Reasons for (July 2017).	non-utilisation	of entire budgeted fund in the above	ve sub-heads have not	been intimated
4860	Capital Out	tlay on Consum	er Industries		
	<i>Others</i> Foods and B	Severages			
Plan	STATE PL	AN (ANNUAL	PLAN & XII TH PLAN)		
	Programme		ood Processing Industries Developm 10,40.00	ent 2,58.68	(-) 7,81.32
	Reasons for	saving in the abo	ove sub-head have not been intimated	d (July 2017).	
Capital ( Ch	narged)				
	(i) The entir year.	re provision in the	he appropriation remained un-utilise	ed and un-surrendered	at the close of the
	(ii) Saving o	ccurred mainly u	under:		
Head			Total appropriation	Actual expenditure (₹ in lakh)	Excess (+) Saving (-)
6003	Internal D	ebt of the State	Government		
00					
108	Loans from	n National Co-op	perative Development Corporation		
Non Plan.					
17. 005	Loans from	n National Co-op	perative Development Corporation [F	FP]	
	0	30.00	30.00	••	(-) 30.00
	Reasons for (July 2017		n of entire budgeted fund in the ab	pove sub-head have no	ot been intimated

#### **Grant No. 23 FOREST**

Section and Major Head		Total grant or appropriation	Actual expenditure (₹ in thousand)	Excess (+) Saving (-)	
REVEN	NUE -				
Major	Head				
2049	<b>Interest Paymen</b>	ts			
2401	Crop Husbandry	y			
2402	Soil and Water (	Conservation			
2406	Forestry and Wi	ld Life			
2415	Agricultural Res	search and Ed	lucation		
2551	Hill Areas				
3451	Secretariat-Ecor	nomic Service	s		
Voted -					
Origi	nal	6,60,62,60	6,60,80,09	5,48,89,33	(-) 1,11,90,76
Supplementary 17,49 Amount surrendered during the year (31 March 2017)				84,93,87	
Charge		٠)			
Origi		5,00 31,95	36,95	31,97	(-) 4,98
Amo	<i>lementary</i> unt surrendered during year (31 March 2017)	•			Nil
CAPITA Major I	AL -				
4406 4415	Capital Outlay o Capital Outlay o	n Forestry an n Agricultura	d Wild Life al Research and Edu	cation	
4702	Capital Outlay o	n Minor Irrig	gation		
Voted - Original 35,00,00		48,81,78	23,67,35	(-) 25,14,43	
Original 35,00,00 Supplementary 13,81,78 Amount surrendered during the year (31 March 2017)		,,,,,,,	20,00,00	22,54,34	

#### **Notes and Comments -**

#### Revenue(Voted)

- (i) In view of saving of ₹ 1,11,90.76 lakh (16.94 per cent of budget provision), supplementary provision of ₹ 17.49 lakh proved to be unnecessary.
- (ii) Out of total saving of ₹ 1,11,90.76 lakh, department surrendered ₹ 84,93.87 lakh during the year.
- (iii) Similar persistent saving was observed in the grant during last five years as under :

#### **Saving**

Year	Amount (₹in lakh)	Percentage
2015-2016	88,93.91	14.91
2014-2015	1,68,93.49	29.00
2013-2014	97,52.26	17.99
2012-2013	1,14,95.33	24.15
2011-2012	64,02.36	16.42

### **Grant No. 23 FOREST**

(iv) Saving occurr	ed mainly under:
--------------------	------------------

]	Head	(11) 5411112	Tot:	al grant	Actual expenditure (₹ in lakh)	Excess (+) Saving (-)
	2406	Forestry an	nd Wild Life			
	01	Forestry				
	003	Education a	nd Training			
Non	ı Plan					
1.	001		ministration and Direction: Cos st Services Probationers [FR]	et of Training in India of		
		О	2,22.27	2,22.27		(-) 2,22.27
			non-utilisation of entire budgeto ater Conservation	ed fund have not been in	timated (July 2017).	
	00					
	102	Soil Conser	vation			
Non	ı Plan					
2.			Afforestation and Erosion Contract etc. in Forest Areas [FR]	rol on Landslides, Slips,		
		O	4,07.69	4,07.69	2,89.80	(-) 1,17.89
		-	nd Wild Life			
		Forestry				
		Direction ar	nd Administration			
Non	Plan	Northern Ci	role [FR]			
3.	002		25,90.94	25,90.94	22,05.53	( ) 2 95 41
4.	003	Central Circ	*	23,90.94	22,03.33	(-) 3,85.41
		O	29,19.70	29,19.70	22,97.49	(-) 6,22.21
5.	004	Western Cir	rcle [FR]			
			33,78.44	33,78.44	27,69.97	(-) 6,08.47
6.	008	Hill Circle [				
7	010	O Soil Conser	16,69.04 vation (South) Circle [FR]	16,69.04	14,65.50	(-) 2,03.54
7.	010	O Conser	15,00.31	15,00.31	11,46.31	(-) 3,54.00

]	Head		Total grant	Actual expenditure (₹ in lakh)	Excess (+) Saving (-)
8.	012	Biosphere Reserve Wing [FR]			
9.	015	O 12,86.00 Working Plan and G. I. S. [FR]	12,86.00	12,05.30	(-) 80.70
10.	019	O 3,68.43 Social Forestry (South) Circle [FR]	3,68.43	2,53.47	(-) 1,14.96
		O 20,97.44	20,97.44	19,83.05	(-) 1,14.39
	102	Social and Farm Forestry			
	Plan				
11.	007	Social Forestry Project [FR]			
	02	O 23,18.79	23,18.79	20,24.93	(-) 2,93.86
	02	Environmental Forestry and Wild Life Wild Life Preservation			
Non	Plan	wild Life Preservation			
12.		Wild Life Unit Protection and Improv	rement of Wild Life [FR]		
		O 17,06.16	17,06.16	15,14.77	(-) 1,91.39
	112	Public Gardens			
Non	Plan				
13.	001	Parks and Gardens Wing [FR]			
		O 19,33.42	19,33.42	16,53.67	(-) 2,79.75
Reasons for saving in the above sub-heads have not been intimated (July 2017).					
	<b>2401</b> <i>00</i>	Crop Husbandry			
	800	Other Expenditure			
14. \$		STATE PLAN (ANNUAL PLAN & Additional Central Assistance Scheme Yojana (RKVY) [FP]	· · · · · · · · · · · · · · · · · · ·	ash	
		O 20,00.00 R (-) 15,67.00	4,33.00	5,09.00	+76.00

Head		Total grant	Actual expenditure (₹ in lakh)	Excess (+) Saving (-)
2406	Forestry and Wild Life			
01	Forestry			
102	Social and Farm Forestry			
Plan	STATE PLAN (ANNUAL PLA	AN & XII TH PLAN)		
15. SP025	Forestry Treatment			
	O 35,00.00 R (-) 3,50.00	31,50.00	30,37.12	(-) 1,12.88
16. SP03	Conservation of Natural Resour (OCASPS) [FR]	ces and Ecosystems (Central Sh	are)	
	O 5,00.00 R (-) 2,54.11	2,45.89	2,44.27	(-) 1.62
Plan	Special Component Plan for SC  STATE PLAN (ANNUAL PLA  Plantation of Quick Growing Sp  O 11,00.00  R (-) 1,03.56	AN & XII TH PLAN)	9,35.00	(-) 61.44
02	Environmental Forestry and Wi	ld Life		
110	Wild Life Preservation			
	STATE PLAN (ANNUAL PLA			
18. SP001	Nature Conservation Protection	_		
	O 8,50.00 R (-) 85.00	7,65.00	7,46.84	(-) 18.16
19. SP02	Project Tiger (Central Share) (O	OCASPS) [FP]		
	O 10,00.00 R (-) 4,63.86	5,36.14	5,12.78	(-) 23.36
20. SP023	Integrated Development of Wild (OCASPS) [FP]  O 10,00.00  R (-) 6,60.89	d Life Habitats (Central Share) 3,39.11	3,84.48	+45.37
	R $(-)6,60.89$			

Total grant Actu Head expendit (₹ in lal	ture Saving (-)
796 Tribal Areas Sub-Plan	<i>,</i>
Plan STATE PLAN (ANNUAL PLAN & XII TH PLAN)	
21. SP008 Elephant Conservation	
O 9,00.00 8,10.00 6,87. R (-) 90.00	82 (-) 1,22.18
R $(-)$ 90.00 $\int$	
800 Other Expenditure	
Non Plan	
22. 002 Rewards for Control of Wild Animals	
O 6,00.00 ] 1,98.00 1,94.	25 (-) 3.75
$ \begin{array}{ccc} O & 6,00.00 \\ R & (-) 4,02.00 \end{array} $ 1,98.00 1,94.	
Reasons for surrender of fund and final saving/ excess in the above sub heads (July 2017).	have not been intimated
2406 Forestry and Wild Life	
01 Forestry	
102 Social and Farm Forestry	
Plan STATE PLAN (ANNUAL PLAN & XII TH PLAN)	
23. SP029 Integrated Forestry and Bio-Diversity Conservation (EAP) [FR]	
O 45,00.00 \ 27,86.00 27,86.	
R (-) $17,14.00$	
789 Special Component Plan for SC	
789 Special Component Plan for SC  Plan STATE PLAN (ANNUAL PLAN & XII TH PLAN)	
•	
Plan STATE PLAN (ANNUAL PLAN & XII TH PLAN)	00

]	Head			Total grant	Actual expenditure (₹ in lakh)	Excess (+) Saving (-)	
,	796	Tribal Ar	reas Sub-Plan		(\ III IIIAII)		
	Plan	STATE 1	PLAN (ANNUAL PLA	AN & XII TH PLAN)			
25. S	SP023	Integrated	d Forestry & Bio-Diver	sity Conservation (EAP) [F	R]		
		O R	20,00.00	12,38.00	12,38.00		
			s for surrender of fund bed (July 2017).	pased on actual expenditure	in the above sub-heads	have not been	
		(v) Savin	g mentioned above was	partly counter-balanced by	excess mainly under:		
	Head	l		Total grant	Actual expenditure (₹ in lakh)	Excess (+) Saving (-)	
	2406	Forestry	and Wild Life		,		
	01	Forestry					
	001	Direction	and Administration				
Nor	n Plan						
26.	001	General I	Direction [FR]				
		O	11,72.36	11,72.36	12,59.54	+87.18	
	02	Environn	nental Forestry and Wil	d Life			
	110	Wild Life	e Preservation				
	Plan	STATE	PLAN (ANNUAL PLA	AN & XII TH PLAN)			
27. S	SP020	Project T	iger (State Share) (OCA	ASPS) [FP]			
		O	2,00.00	2,00.00	4,57.67	+2,57.67	
		Reasons for excess in the above sub-heads have not been intimated (July 2017).					
	2401	Crop Hu	sbandry				
	00						
	800	Other Ex	penditure				
	Plan	STATE	PLAN (ANNUAL PLA	AN & XII TH PLAN)			
28. 8	SP023		al Central Assistance So State Share) (RKVY) [F	cheme under Rashtriya Kris [R]	hi		
				••	3,37.00	+3,37.00	

Head	Total grant	Actual expenditur (₹ in lakh)	9 , ,
2406	Forestry and Wild Life		
01	Forestry		
003	Education and Training		
Non Plan	n		
29. 003	Cost of Training of Forest Range Officers		
		1,33.95	+1,33.95
102	Social and Farm Forestry		
Plan	STATE PLAN (ANNUAL PLAN & XII TH PLAN	N)	
30. SP030	Conservation of Natural Resources and Ecosystems (OCASPS) [FR]	State Share)	
789	Special Component Plan for SC	94.18	+94.18
Plan	STATE PLAN (ANNUAL PLAN & XII TH PLAN	N)	
31. SP007	Forestry Treatment [FR]		
		6,78.80	+6,78.80

Reasons for incurring expenditure without any budget provision in the above sub-heads have not been intimated (July 2017). Sub-head at Sl. No. 29 attracts the criteria of New Services.

#### Revenue ( Charged )

- (i) In view of saving of  $\overline{\xi}$  4.98 lakh (13.48 per cent of budget provision) in the appropriation, supplementary provision of  $\overline{\xi}$  31.95 lakh obtained in March 2017 proved to be excessive.
- (ii) No portion of saving was surrendered by the department during the year.

# Capital (Voted)

- (i) As the actual expenditure in the grant was less than the original budget provision, supplementary provision of ₹ 13,81.78 lakh obtained in March 2017 proved unnecessary.
- (ii) Out of total saving of  $\stackrel{?}{\stackrel{?}{\stackrel{?}{$\sim}}}$  25,14.43 lakh (51.51 per cent of budget provision) in the grant, department surrendered  $\stackrel{?}{\stackrel{?}{\stackrel{?}{\stackrel{?}{$\sim}}}}$  22,54.34 lakh during the year.
- (iii) Similar persistent saving was observed in the grant during last five years as under:

	Saving	g
Year	Amount (₹in lakh)	Percentage
2015-2016	4,46.62	17.86
2014-2015	3,09.67	19.72
2013-2014	10,34.74	51.74
2012-2013	32,16.85	91.91
2011-2012	14,17.24	47.24

(iv) Saving occurred mainly under: Actual Excess (+) **Total grant** expenditure Saving (-) Head (₹ in lakh) 4702 Capital Outlay on Minor Irrigation 00 101 Surface water Plan STATE PLAN (ANNUAL PLAN & XII TH PLAN) 32. SP040 Schemes under Jalatirtha [FR] S 13,39.89 13,39.89 9,49.73 (-)3,90.16Creation of fund through supplementary provision obtained in March 2017 was stated to be required for providing additional fund for scheme under Jalatirtha. Reasons for saving have not been intimated (July 2017). 4406 Capital Outlay on Forestry and Wild Life 01 Forestry 789 Special Component Plan for SC Plan STATE PLAN (ANNUAL PLAN & XII TH PLAN) 33. SP001 Infrastructural Facilities for Forestry Programmes under RIDF (RIDF) (FR) 15,55.00 O 5,53.07 4,66.32 (-)86.75796 Tribal Areas Sub-Plan Plan STATE PLAN (ANNUAL PLAN & XII TH PLAN) 34. SP001 Infrastructural Facilities for Forestry Programmes under RIDF (RIDF) (FR) O 4,20.00 } (-) 2,70.52 } 1,49.48 1.10.23 (-)39.25R 800 Other Expenditure Plan STATE PLAN (ANNUAL PLAN & XII TH PLAN) 35. SP001 Infrastructural Facilities for Forestry Programmes under RIDF (RIDF) (FR) O 5,43.10 3.68.60 (-) 1,74.50 R

2017).

Reasons for surrender of fund and final saving in the above sub-heads have not been intimated (July

(v) Excess occurred mainly under: Actual Excess (+) **Total grant** expenditure Saving (-) Head (₹ in lakh) 4702 Capital Outlay on Minor Irrigation 00 789 Special Component Plan for SC Plan STATE PLAN (ANNUAL PLAN & XII TH PLAN) 36. SP034 Schemes under Jalatirtha 3,27.94 +3,27.94796 Tribal Areas Sub-Plan Plan STATE PLAN (ANNUAL PLAN & XII TH PLAN) 37. SP047 Schemes under Jalatirtha (JLT) [FR] 1,02.65 +1,02.65 Reasons for incurring expenditure without any budget provision in the above sub-heads have not been intimated (July 2017).

Section and Major Head	Total grant or appropriation	Actual expenditure (₹ in thousand)	Excess (+) Saving (-)
REVENUE -			
Major Head			
2051 Public Service Commission			
2210 Medical and Public Health			
2211 Family Welfare			
2236 Nutrition			
2250 Other Social Services			
2251 Secretariat-Social Services			
2515 Other Rural Development Pro	ogrammes		
2551 Hill Areas			
Voted - Original 55,96,11,29 Supplementary 11,23,99,45 Amount surrendered during	67,20,10,74	68,87,67,48	+1,67,56,74 Nil
the year (31 March 2017)			
Charged - Original Supplementary 2,59 Amount surrendered during the year (31 March 2017)	2,59	2,59	·· Nil
CAPITAL -			
Major Head			

#### Major Head

#### Capital Outlay on Medical and Public Health 4210

#### **Loans for Medical and Public Health** 6210

### Voted -

Original	14,25,36,15	14,83,35,75	12,39,58,44	(-) 2,43,77,31
Supplementary	57,99,60	, , ,	, , ,	
Amount surrendered	during			Nil
the year (31 March 20	017)			

#### **Notes and Comments -**

# Revenue (Voted)

- (i) Expenditure exceeded the grant by ₹ 1,67,56.74 lakh (actual excess : ₹ 1,67,56,73,721) ; the excess requires regularization. Similar excess of ₹ 7,31,16.88 lakh (actual excess: ₹ 7,31,16,87,568) was noticed in the grant during 2015-2016.
- (ii) In view of excess of ₹ 1,67,56.74 lakh in the grant, supplementary provision of ₹ 11,23,99.45 lakh obtained in March 2017 proved insufficient.

(iii) Excess occurred mainly under:

	Total grant	Actual	Excess (+)
Head		expenditure	Saving (-)
		(₹ in lakh)	

#### 2210 Medical and Public Health

- 03 Rural Health Services-Allopathy
- 110 Hospitals and Dispensaries

#### Non Plan

1. 005 Establishment of super Speciality Hospitals (Located in Rural Areas)

$$\begin{array}{ccc}
O & 4.10 \\
S & 4,53.00 \\
R & 23,10.35
\end{array}$$

$$\begin{array}{ccc}
27,67.45 & 23,10.35 & (-) 4,57.10
\end{array}$$

Augmentation of fund by supplementary provision was stated to be required for establishment of Super-Speciality Hospitals in Rural Areas. Reasons for further enhancement of fund through reappropriation and final saving in the sub-head have not been intimated (July 2017).

#### 2210 Medical and Public Health

- 01 Urban Health Services-Allopathy
- 110 Hospital and Dispensaries

#### Non Plan

2. 002 Kolkata Hospitals and Dispensaries -- Medical Collage & Hospital, Kolkata [HF]

3. 005 Kolkata National Medical Collage and Hospital, Kolkata [HF]

4. 013 District and Sub-Divisional Hospitals [HF]

5. 033 Establishment of College of Medicine and Sagar Dutta Hospital

[HF]	Č			
O	10,01.62	12,56.43	15,61.54	+3,05.11
S	2,54.81			
		40-		

	Head		Total grant	Actual expenditure (₹ in lakh)	Excess (+) Saving (-)
	Plan	STATE PLAN (ANNUAL PLA	N & XII TH PLAN)		
6.	SP030	Improvement of Information Technology	nology in the Urban Health		
		Sector O 10 00 00	15,48.84	14,69.20	(-) 79.64
		O 10,00.00 R 5,48.84	10,10.01	11,05.20	, ,
7.	SP035	Medical Care Facilities for Urban	Population [HF]		
		O 1,36,00.00 S 60,00.00	1,96,00.00	2,17,46.37	+21,46.37
		S 60,00.00 ∫			
	03	Rural Health Services-Allopathy			
	796	Tribal Areas Sub-Plan			
	Plan	STATE PLAN (ANNUAL PLAN	N & XII TH PLAN)		
8.	SP010	Special Programme under Nationa - State Share (OCASPS)[HF]	l Rural Health Mission (NRHM	$\mathcal{M}$ )	
		O 1,60.00 }	10,00.80	30,63.70	+20,62.90
		S 8,40.80 J			
9.	SP012	National Health Mission including (OCASPS) [HF]	NRHM (Central Share)		
		O 51,93.00 }	52,44.00	65,38.27	+12,94.27
		S 51.00 J			
	000	Od. F. B			
		Other Expenditure	I O WILTH DI ANI		
10.		STATE PLAN (ANNUAL PLAN Special Programme under Nationa - State Share (OCASPS) [HF]	,	<i>M</i> )	
		` '	2,00,62.50	2,32,11.61	+31,49.11
		O 1,95.00 S 1,98,67.50			21,17.11
11.		National Health Mission including (OCASPS) [HF]	NRHM (Central Share)		
		O 87,67.50	3,62,00.70	3 72 38 27	+10,37.57
		O 87,67.50 S 2,74,33.20	5,02,00.70	5,12,50.21	. 10,57.57
		Augmentation of fund through sup	plementary provision was state	ed to be required for	(i) Establishment

Augmentation of fund through supplementary provision was stated to be required for (i) Establishment charges of Kolkata Medical College etc. (ii) Rastriya Swasthya Bima Yojana (iii) providing drug for medical care facilities for Rural Population (iv) Central & State Share under National Rural Health Mission (v) Other grant for Swasthya Sathi (vi) grant for creation of capital asset for Human Resource in Health and Medical Education. Reasons for final excess/saving under the above sub-heads have not been intimated (July 2017).

	Head			Total grant	Actual expenditure (₹ in lakh)	Excess (+) Saving (-)
	2210	Medica	al and Public Healt	h		
	05	Medica	ıl Education, Trainii	ng and Research		
	105	Allopathy				
	Plan	STATE PLAN (ANNUAL PLAN & XII TH PLAN)				
12.	SP033	Human Resource in Health & Medical Education (State Share) (OCASPS) [HF]				
		S	52,66.67	52,66.67	69,33.34	+16,66.67
	06	Public .	Health			
	800	O Other Expenditure				
	Plan	STATI	E PLAN (ANNUAI	L PLAN & XII TH PLAN)		
13.	SP006	Swasth	ya Sathi			
		S	2,60,17.34	2,60,17.34	5,51,30.00	+2,91,12.66

Reasons for creation of fund through supplementary provision was stated to be required for creation of capital asset for Human Resources in health and Medical Education and other grant for Swasthya Sathi. Reasons for excess in the sub-heads have not been intimated (July 2017).

Head			Total grant	Actual expenditure (₹ in lakh)	Excess (+) Saving (-)
2210	Medical an	nd Public Health			
06	Public Hea	lth			
101	Prevention	and Control of Diseases			
Plan	STATE PL	AN (ANNUAL PLAN &	& XII TH PLAN)		
14. SP018	Assistance	to State Blood Transfusio	on Council (State Share) [HF]		
	O R	2,72.00 23.88	2,95.88	3,85.88	+90.00
		enhancement of fund the ted (July 2017).	rough re-appropriation and fin	nal excess in the abo	eve case have not
2210	Medical an	d Public Health			
01	Urban Heal	th Services-Allopathy			
110	Hospital and	d Dispensaries			
<b>Non Plan</b> 15. 006	R.G.Kar Me	edical Collage and Hospit	al, Kolkata [HF]		
	O	89,26.55	89,26.55	91,97.73	+2,71.18
	O Rural Heal	ent of Malda Medical Co 27,91.68 th Services-Allopathy mponent Plan for Schedu	27,91.68	29,85.87	+1,94.19
Plan	STATE PL	AN (ANNUAL PLAN &	& XII TH PLAN)		
17. SP009	- State Shar	re (OCASPS) [HF]	Rural Health Mission (NRHM		
05	0	5,63.00	5,63.00	1,07,15.09	+1,01,52.09
05		lucation, Training and Re	esearcn		
105 Non Plan	Allopathy				
	National M	edical College[HF]			
10.	O	39,07.62	39,07.62	40,27.11	+1,19.49
200			,	- ,—	-,-/.1/
	-	AN (ANNUAL PLAN &	& XII TH PLAN)		
	National M	,	g Mission on Medicinal Plant	s	
	0	50.00	50.00	8,90.91	+8,40.91

Head	Total grant		Actual expenditure (₹ in lakh)	Excess (+) Saving (-)
2211	Family Welfare			
00				
001	Direction and Administration			
	STATE PLAN (ANNUAL PLAN of National Health Mission (NHM) (Co		IF]	
	O 4,13,03.65	4,13,03.65	4,87,92.03	+74,88.38
101	Rural Family Welfare Services			
Non Plan				
21. 004	Accredited Social Health Activist (A	ASHA) Scheme [HF]		
	O 84,66.32	84,66.32	86,34.41	+1,68.09
	Reasons for excess in the above sub-	heads have not been intima	ted (July 2017).	
2210	Medical and Public Health			
05	Medical Education, Training and Re	esearch		
105	Allopathy			
Plan	STATE PLAN (ANNUAL PLAN	& XII TH PLAN)		
22. SP034	Human Resource in Health & Medic (OCASPS) [HF]	cal Education (Central Shar	re)	
		••	1,04,00.00	+1,04,00.00

Reasons for incurring expenditure without budget prevision have not been intimated (July 2017).

(iv) Excess mentioned above was partly off-set by savings mainly under :

]	Head		Total grant	Actual expenditure (₹ in lakh)	Excess (+) Saving (-)
2	2210 01 110	Medical and Public Health  Urban Health Services-Allopath  Hospital and Dispensaries	'ny		
Non	Plan				
23.	010	Mental Hospitals O 31,90.93 S 2,09.00	33,99.93	31,46.60	(-) 2,53.33
24.	012	Other General Hospitals Ban Hospital [HF]	kura Sammilani Medical Colle	ege &	
		O 57,30.92 S 1,54.00	58,84.92	52,39.23	(-) 6,45.69
25.	014	District and Sub-Divisional Hos & Hospital [HF]	spitals Burdwan Medical Co	bllege	
		O 62,73.24 S 5,58.00	68,31.24	60,26.89	(-) 8,04.35

Head		Total grant	Actual expenditure (₹ in lakh)	Excess (+) Saving (-)
26. 024	District and Sub-Divisional Hospit College and Hospital [HF]	tal Midnapore Medical		
	O $37,24.17$ S $2,02.02$	39,26.19	36,24.19	(-) 3,02.00
200	Other Health Schemes			
	STATE PLAN (ANNUAL PLAN			
27. SP005	Rastriya Swasthya Bima Yojana (			
	O $1,07,05.59$ S $3,67.55$	1,10,73.14	38,41.41	(-) 72,31.73
03	Rural Health Services-Allopathy			
110	Hospitals and Dispensaries			
Non Plan				
28. 001	Mufassil Hoslpitals and Dispensar	ies [HF]		
	O 21,97.67 S 99.14	22,96.81	20,60.66	(-) 2,36.15
29. 002	Muffasil Hospitals and Dispensario College & Hospital [HF]	es (i) North Bengal Medical		()20121
	O $52,35.69$ S $4,50.00$	56,85.69	53,91.45	(-) 2,94.24
	STATE PLAN (ANNUAL PLAN Medical Care Facilities in Rural Po			
30. 51 003		2,82,64.20	2,69,46.79	(-) 13,17.41
	O 2,09,17.08 S 73,47.12	2,02,04.20	2,07,40.77	(-) 13,17.41
05	Medical Education, Training and I	Research		
105	Allopathy			
Non Plan				
31. 001	Medical College, Kolkata			
	$ \begin{array}{ccc} O & & 50,05.12 \\ S & & 2,97.02 \end{array} $	53,02.14	49,73.19	(-) 3,28.95

I	Head	Total	e	Actual xpenditure (₹ in lakh)	Excess (+) Saving (-)
32.	005	Nilratan Sirkar Medical College, Kolkata[HF	]		
		O 51,50.39 S 6,86.34	58,36.73	57,46.22	(-) 90.51
33.	007	Institute of P.G. Medical Education[HF]			
		O 49,49.76 S 23,23.64	72,73.40	69,37.79	(-) 3,35.61
34.	009	Other Post-Graduate Medical Institutions[HF	]		
		$ \begin{array}{ccc} O & & 8,32.86 \\ S & & 2,01.07 \end{array} $	0,33.93	9,18.15	(-) 1,15.78
35.	010	Burdwan Medical College[HF]			
			50,17.95	43,83.59	(-) 6,34.36
36.	011	Bankura Sammilani Medical College[HF]			
		$ \begin{array}{ccc} O & & 31,97.41 \\ S & & 3,09.00 \end{array} $	35,06.41	33,07.38	(-) 1,99.03
37.	019	Training of Nurses[HF]			
		$ \begin{array}{ccc} O & & 21,05.50 \\ S & & 3,20.01 \end{array} $	24,25.51	21,31.01	(-) 2,94.50
38.	029	Midnapore Medical College [HF]			
			28,29.06	27,33.57	(-) 95.49
39.	031	Malda Medical College			
		`	22,82.88	21,32.05	(-) 1,50.83

Head	Tota	ехр		Excess (+) Saving (-)	
40. 032 06	Murshidabad Medical College[HF] O 17,48.86 S 2,84.44 Public Health	20,33.30	7,92.37	(-) 2,40.93	
789	Special Component Plan for scheduled Cas	tes			
Plan	STATE PLAN (ANNUAL PLAN & XII	TH PLAN)			
41. SP008	Prevention and Control of Thalassaemia O 1,00.00 S 1,50.00	2,50.00	90.00	(-) 1,60.00	
796 <b>Plan</b>	Tribal Areas Sub Plan STATE PLAN (ANNUAL PLAN & XII	ГН PLAN)			
42. SP006	Programme for Control of other Diseases is O 1,00.00 S 1,00.00	n Tribal Areas [HF] 2,00.00	70.40	(-) 1,29.60	
43. SP008	Prevention & Control of Thalassaemia [HFO]  O 1,00.00  S 1,50.00	2,50.00	90.00	(-) 1,60.00	
	Augmentation of fund through supplementary provision was stated to be required for (i) Establishment charges of Kolkata Medical College etc. (ii) Rastriya Swasthya Bima Yojana (iii) providing drug for medical care facilities for Rural Population (iv) Central & State Share under National Rural Health Mission (v) Other grant for Swasthya Sathi (vi) Grant for creation of capital asset for Human Resource in Health and Medical Education. Reasons for final saving under the above sub-heads have not been intimated (July 2017)				

intimated (July 2017).

#### 2210 Medical and Public Health

Medical Education, Training and Research

105 Allopathy

# Non Plan

44. 002 School of Tropical Medicine, Kolkata[HF]

Augmentation of fund through supplementary provision was stated to be required for establishment charges of Kolkata Medical College & Hospital. Reasons for reduction of fund through reappropriation and final saving in the sub-head have not been intimated (July 2017).

Head	Т	otal grant	Actual expenditure (₹ in lakh)	Excess (+) Saving (-)
2210	Medical and Public Health			
01	Urban Health Services-Allopathy			
110	Hospital and Dispensaries			
Non Plan				
45. 025	Liability of Completed S.H.S.D.P-II Pro	ject [HF]		
	O 48,43.68 R (-) 10,71.78	37,71.90	37,46.66	(-) 25.24
03	Rural Health Services-Allopathy			
103	Primary Health Centers			
Non Plan				
46. 001	Health Units [HF]			
	O 6,48,34.58 R (-) 3,11.38	6,45,23.20	6,23,76.15	(-) 21,47.05
04	Rural Health Services - Other Systems o	f Medicine		
102	Homoeopathy			
Non Plan				
47. 002	Aid for Development of Homoeopathy[FO 2,72.90] R (-) 2,32.22	HF] 40.68	5.40	(-) 35.28
06	Public Health			
101	Prevention and Control of Diseases			
Non Pla	1			
48. 009	Provision for Bio-Medical Waste Mana	gement [HF]		
	O 11,00.00 R (-) 6,51.05	4,48.95	3,57.65	(-) 91.30

Reasons for reduction of fund through re-appropriation and final saving in the  $\,$  above cases have not been intimated (July 2017)

I	Head			Total grant Actual expenditure (₹ in lakh)		Excess (+) Saving (-)
	2210	Medical ar	nd Public Health			
	001		lth Services-Allopathy nd Administration			
<b>Non</b> 49.	<b>Plan</b> 002	Director of	Health Services			
			1,22,45.40	1,22,45.40	94,64.20	(-) 27,81.20
50.	007		the Organisations engitnerships (PPP) Consul			
		O	1,00.00	1,00.00	0.67	(-) 99.33
	104	Medical St	cores Depots			
Non	Plan					
51.	001	Medical St	tores Depots			
		O	86,03.53	86,03.53	77,85.64	(-) 8,17.89
	110	Hospital ar	nd Dispensaries			
Non	Plan		-			
52.	001	Kolkata Ho	ospitals and Dispensari	es [HF]		
		O	1,56,90.62	1,56,90.62	1,31,91.69	(-) 24,98.93
53.	003	N.R.S. Me	dical Collage and Hosp	oital, Kolkata [HF]		
		O	96,82.05	96,82.05	95,14.95	(-) 1,67.10
54.	004	S.S.K.M. I	Hospital, Kolkata [HF]			
55.	009	O T.B. Hospi	1,33,13.35 itals [HF]	1,33,13.35	1,26,76.00	(-) 6,37.35
		O	33,51.88	33,51.88	25,27.53	(-) 8,24.35
56.	011		eral Hospitals [HF]			
		О	1,80,98.73	1,80,98.73	1,67,13.03	(-) 13,85.70
57.	036	Bangur Ins	titute of Neurosciences	[HF]		
		O	14,65.56	14,65.56	13,73.67	(-) 91.89
58. \$			LAN (ANNUAL PLAN Ion-Govt. Medical Insti			
	200	O Other Heal	9,00.00 th Schemes	9,00.00	6,41.62	(-) 2,58.38
59. S			LAN (ANNUAL PLAN vasthya Bima Yojana (	· · · · · · · · · · · · · · · · · · ·		
Non		O <i>Urban Hea</i> Homoeopa	39,00.00 Ith Services-Other Syst thy	39,00.00 ems of Medicine	32,21.89	(-) 6,78.11
60.		Homoeopa	thic Institution in Urba	n Areas [HF]		
		0	11,80.10	11,80.10	8,10.94	(-) 3,69.16

Head	i		Total grant	Actual expenditure (₹ in lakh)	Excess (+) Saving (-)
61. 00		elopment of Kolkata Homoeop pital [HF]	pathic Medical College &		
		5,97.30 ATE PLAN (ANNUAL PLAN relopment of Colleges and Hos	, , , , , , , , , , , , , , , , , , ,	5,01.58 HF]	(-) 95.72
	O	4,37.37	4,37.37	3,12.67	(-) 1,24.70
0	3 Rur	al Health Services-Allopathy	ŕ	, , , , , , , , , , , , , , , , , , ,	( ) /
78	9 Spe	cial Component Plan for Sche	duled Castes		
Pla	n STA	ATE PLAN (ANNUAL PLAN	N & XII TH PLAN)		
63. SP01		ional Health Mission including (ASPS) [HF]	g NRHM (Central Share)		
	О	2,17,39.20	2,17,39.20	1,64,68.64	(-) 52,70.56
79	6 Trib	al Areas Sub-Plan			
Non Pla	n				
64. 00	Car	ablishment of General Hospital e Facilities in Tribal Areas [HF		lical	(-) 5,39.05
	О	8,56.42	8,56.42	3,17.37	( ) 3,37.03
80	0 Oth	er Expenditure			
Non Pla					
65. 00		notion of the Primary Health (	Care Services [HF]		
	О	24,69.83	24,69.83	22,31.72	(-) 2,38.11
0	4 Rur	al Health Services - Other Syst	tems of Medicine		
10	1 Ayı	rveda			
Non Pla					
66. 00	)1 Ayı	rvedic Institution in Rural Are	eas[HF]		
	О	44,41.00	44,41.00	31,73.70	(-) 12,67.30
10	2 Hor	noeopathy			
Non Pla	n				
67. 00	1 Hor	noeopathic Institution in Rural	Areas[HF]		
	O	40,48.50	40,48.50	28,38.25	(-) 12,10.25
0 10 <b>Non Pla</b>	5 Allo	dical Education, Training and I pathy	Research		
		e Blood Transfusion Service[H 6,28.51	[F] 6,28.51	5,11.77	(-) 1,16.74
69. 00	04 R.G. O	Kar Medical College, Kolkata 48,33.13	48,33.13	44,07.73	(-) 4,25.40

	Head		To	otal grant	Actual expenditure (₹ in lakh)	Excess (+) Saving (-)
70.	. 012	North Beng	gal Medical College[HF]		(( iii iiikii)	
		O	33,06.76	33,06.76	30,05.40	(-) 3,01.36
71.	014	Mobile Un O	it Set-up under Re-orientation 1,80.05	n of Medical Education [H 1,80.05	F] 96.78	(-) 83.27
72.	018	Institute of	Community Medical Services	s[HF]		
		O	6,08.62	6,08.62	4,90.78	(-) 1,17.84
			AN (ANNUAL PLAN & XI	ŕ		
73.	SP015		ent of the West Bengal Univer	rsity of Health Services		
		O	34,00.00	34,00.00	30,60.00	(-) 3,40.00
	200	Other System	ms			
	Plan	STATE PL	AN (ANNUAL PLAN & XI	I TH PLAN)		
74.	SP002		ission on Ayush including Mi are) (OCASPS) [HF]	ission on Medicinal Plants		(-) 11,63.64
		О	25,00.00	25,00.00	13,36.36	(-) 11,03.04
	06	Public Heal	lth			
	001	Direction ar	nd Administration			
No	n Plan					
75.	002	District Pub	lic Health Administration[HI	F]		
		O	34,05.82	34,05.82	24,78.32	(-) 9,27.50
	101	Prevention a	and Control of Diseases			
No	n Plan					
76.	001	Malaria C	Control and Eradication of Ma	alaria [HF]		
		O	70,11.27	70,11.27	44,74.38	(-) 25,36.89
77.	002	Tuberculosi	s Prevention and Control of	Γuberculosis[HF]		
		O	14,34.51	14,34.51	9,22.19	(-) 5,12.32
78.	003	Control of I	Leprosy[HF]			
		O	12,15.30	12,15.30	10,38.92	(-) 1,76.38
79.	005	Control of C	Other Epidemic Diseases[HF]			
		O	5,92.05	5,92.05	3,04.36	(-) 2,87.69
80.	006	Kolkata Me	tropolitan Urban Health Orga	nnisation[HF]		
			16,14.27	16,14.27	10,63.76	(-) 5,50.51
81.	008	Prevention a	& Control of Visual Impairm	ent & Blindness [HF]		
			23,05.81	23,05.81	20,40.11	(-) 2,65.70
0.0			AN (ANNUAL PLAN & XI	I TH PLAN)		
82.	5PU13	Other Disea		0.00.00	<b>=</b> 02.5=	/ ·
0.3	<b>CD010</b>	O Prevention	8,00.00 and Control of Thalassaemial	8,00.00	7,03.27	(-) 96.73
83.	SEUIY				4.50.00	( ) o -
		O	6,00.00	6,00.00	4,50.00	(-) 1,50.00

Head		Total grant	Actual expenditure (₹ in lakh)	Excess (+) Saving (-)
84. SP030	National AIDS & STD Control Pr	rogramme (Central Share)		
	(OCASPS) [HF] O 60,73.98	60,73.98	1,41.35	(-) 59,32.63
104	Drug Control			
Non Plan				
85. 001	Establishment of Drug Control[H	F]		
	O 17,10.16	17,10.16	13,23.48	(-) 3,86.68
106	Manufacture of Sera and Vaccine	;		
Non Plan				
86. 001	Pasteur Institute			
	O 2,87.32	2,87.32	1,24.88	(-) 1,62.44
789	Special Component Plan for Sch	eduled Castes		
	STATE PLAN (ANNUAL PLA Improvement of Urban Health Se	· · · · · · · · · · · · · · · · · · ·		
	O 8,00.00	8,00.00	6,00.00	(-) 2,00.00
800	Other Expenditure			
Plan	STATE PLAN (ANNUAL PLA	N & XII TH PLAN)		
88. SP003	Improvement of Urban Health Se	rvices [HF]		
	O 20,00.00	20,00.00	15,00.00	(-) 5,00.00
2211	Family Welfare			
00				
101	Rural Family Welfare Services			
Non Plan				
89. 002	Establishment and Maintenance of	of Rural Family Welfare [HF]		
	O 83,43.42	83,43.42	58,48.94	(-) 24,94.48
90. 003	Establishment of Post Partum Un	it [HF]		
Dlan	O 16,62.13 STATE PLAN (ANNUAL PLA	16,62.13	14,22.82	(-) 2,39.31
	Village Health Guide Scheme	N & All III FLAN)		
)1. ~1 000	O 8,75.00	8,75.00	7,50.58	(-) 1,24.42
92. SP009	Trained Dais	2,	.,	( ) -,- 1.12
	O 7,00.00	7,00.00	5,40.74	(-) 1,59.26

	Head			Total grant	Actual expenditure (₹ in lakh)	Excess (+) Saving (-)
	2251	Secretaria	t-Social Services			
	00					
	090	Secretariat				
No	n Plan					
93.	001	Departmen	t of Health and Fami	ily Welfare		
		O	14,51.53	14,51.53	10,63.82	(-) 3,87.71
	60	Hill Areas Other Hill Assistance		s/Notified Area Committees or 6	equivalent thereof	
	Plan	STATE P	LAN (ANNUAL PL	AN & XII TH PLAN)		
94.	SP002	Medical &	z Public Health Secto	or (Family Welfare) [HF]		
		O	2,00.00	2,00.00	66.00	(-) 1,34.00
		Reasons for	or saving in the above	re sub-heads have not been intim	nated (July 2017).	
95.	2210 01 110 <b>Plan</b> SP004	Urban Hea Hospital a STATE P		hy LAN & XII TH PLAN) National Cancer Institute [HF]		
		O	5,50.00	1.16		(-) 1.16
		R	(-) 5,48.84	1.10		(-) 1.10
		been intir	mated (July 2017).	through re-appropriation and no	on-utilisation of residu	ual fund have not
96.	SP033		ment of West Bengal Corporation Ltd. [HF			
		O	1,77.16	1,77.16		(-) 1,77.16
97.	200 <b>Plan</b> SP002	STATE P Special Pr	PLAN (ANNUAL PI rogramme under Nat (NUHM) (State Share 5,53.00			(-) 5,53.00
98.	789 <b>Plan</b> SP004	Special Co STATE I Special Pr Mission (1	omponent Plan for Sopher PLAN (ANNUAL Plan For Nath Number 1 Nath Number 1 Nath Number 1 Numb	cheduled Castes  LAN & XII TH PLAN)  ional Urban Health  O (OCASPS) [HF]		
		O	1,59.00	1,59.00		(-) 1,59.00
		Reasons	for non-utilisation	of entire budget provision in	the above sub-heads	have not been

Revenue ( *Charged* )

(i) Supplementary provision obtained in March 2017 was fully expended by the department during the year.

intimated (July 2017).

### Capital (Voted)

- (i) The grant closed with a saving of ₹ 2,43,77.31 lakh (16.43 per cent of budget provision). No portion of saving was surrendered by the department during the year.
- (ii) In view of saving of ₹ 2,43,77.31 lakh in the grant, supplementary provision obtained in March 2017 proved unnecessary.
- (iii) Saving occurred mainly under:

	Total grant	Actual	Excess (+)
Head		expenditure	Saving (-)
		(₹ in lakh)	

#### 4210 Capital Outlay on Medical and Public Health

- 01 Urban Health Services
- 789 Special Component Plan for Scheduled Castes

#### Plan STATE PLAN (ANNUAL PLAN & XII TH PLAN)

99. SP002 District, Sub-Divisional and Other Urban Hospitals [HF]

Augmentation of fund by supplementary prevision was stated to be required for construction work at District, Sub-Divisional and other Urban Hospitals. Reasons for final saving in the sub head have not been intimated (July 2017).

#### 4210 Capital Outlay on Medical and Public Health

- 01 Urban Health Services
- 800 Other Expenditure

#### Plan STATE PLAN (ANNUAL PLAN & XII TH PLAN)

100. SP037 Setting up of Second Campus of CNCI at New Town, Rajarhat [HF]

03 Medical Education, Training and Research

105 Allopathy

### Plan STATE PLAN (ANNUAL PLAN & XII TH PLAN)

101. SP016 Setting up of New Medical Colleges {HF]

Reasons for reduction of fund through re-appropriation and final saving in the above cases have not been intimated (July 2017).

Н	Iead	Total grant	Actual expenditure (₹ in lakh)	Excess (+) Saving (-)		
4	4210	Capital Outlay on Medical and Public Health				
	01	Urban Health Services				
	110	Hospital and Dispensaries (will include Pharmacy)				
	Plan	STATE PLAN (ANNUAL PLAN & XII TH PLAN)				
102. S	P005	Backward Region Grants (Special) funded by the State				
		O 3,34,14.50 3,34,14.50	2,98,94.50	(-) 35,20.00		
	796	Tribal Areas Sub-Plan				
		STATE PLAN (ANNUAL PLAN & XII TH PLAN)				
103. S	P006	Backward Region Grants (Special) funded by the State				
	000	O 1,33,65.80 1,33,65.80	26,00.24	(-) 1,07,65.56		
		Other Expenditure				
		STATE PLAN (ANNUAL PLAN & XII TH PLAN) Improvement of State Health Organisation [HF]				
104.	1001	O 3,55.00 3,55.00	2,36.17	(-) 1,18.83		
105. S	P021	Mental Hospitals [HF]	_,_ ,_ ,_ ,	()1,10.05		
		O 17,00.00 17,00.00	14,24.42	(-) 2,75.58		
106. S	P022	Improvement of District Level Health Administration [HF]				
0	D026	O 7,00.00 7,00.00	5,81.56	(-) 1,18.44		
107. S	P036	District Sub-Divisional and Other Urban Hospitals [HF]	1 0 1 5 0 0 0	() <b></b>		
	0.2	O 1,15,92.00 1,15,92.00	1,04,50.93	(-) 11,41.07		
		Medical Education, Training and Research				
		Allopathy				
		STATE PLAN (ANNUAL PLAN & XII TH PLAN)  Dental Education [HF]				
100.		O 8,03.32 8,03.32	5,17.78	(-) 2,85.54		
	789	Special Component Plan for Scheduled Castes	,	() ,		
-		STATE PLAN (ANNUAL PLAN & XII TH PLAN)				
		Medical Education [HF]				
		O 27,50.00 27,50.00	25,78.71	(-) 1,71.29		
	796	Tribal Areas Sub-Plan				
	Plan	STATE PLAN (ANNUAL PLAN & XII TH PLAN)				
110. S	P010	Medical Education [HF]				
		O 13,50.00 13,50.00	11,93.40	(-) 1,56.60		

	Head			Total grant	Actual expenditure (₹ in lakh)	Excess (+) Saving (-)
	06	Public H	ealth			
	200	Other Pr	ogrammes			
	Plan	STATE	PLAN (ANNUAL P	LAN & XII TH PLAN)		
111.	SP003	Improve	ment of Public Health	Laboratories [HF]		
		О	5,80.00	5,80.00	36.25	(-) 5,43.75
	800 801	Other Ex	penditure			
	Plan	STATE	PLAN (ANNUAL P	LAN & XII TH PLAN)		
112.	SP001	Improve	ement of Health Trans	port Organisation [HF]		
		О	1,20.00	1,20.00	11.42	(-) 1,08.58
	80 190			nd Other Undertakings		
113.	Plan SP001			AN & XII TH PLAN)  Medical Services Corporatio	n	
		Ltd[HF]	_	-		( ) 2 42 00
		O	4,42.90	4,42.90	2,00.00	(-) 2,42.90
		Reasons 1	for saving in the above	e sub-heads have not been in	timated (July 2017).	
	6210 80	Loans for General	Medical and Public H	Iealth		
	190	Loans to l	Public Sector and Other	er Undertakings		
Noi	n Plan					
114.	002	Loans to l	Electro Medical and A 3,13.45	allied Industries Ltd.[HF] 3,13.45		(-) 3,13.45
		Reasons f	for non-utilisation of e	ntire provision have not beer	n intimated (July 2017).	

(iv) Excess occurred mainly under:

Head		Total grant	Actual expenditure (₹ in lakh)	Excess (+) Saving (-)
4210	Capital Outlay on Medical and	Public Health		
03	Medical Education, Training and	d Research		
105	Allopathy			
	STATE PLAN (ANNUAL PLA Medical Education [HF]  O 1,27,00.00 R 60,00.00	1,87,00.00	1,73,15.64	(-) 13,84.36
116. SP014	Nursing Education [HF] O 9,79.50 R 60.00	10,39.50	11,88.02	+1,48.52

Reasons for enhancement of fund through re-appropriation and final excess / saving in the above cases have not been intimated (July 2017).

#### 4210 Capital Outlay on Medical and Public Health

- 03 Medical Education, Training and Research
- 789 Special Component Plan for Scheduled Castes

### Plan STATE PLAN (ANNUAL PLAN & XII TH PLAN)

117. SP011 Nursing Education [HF]

O 2,43.60 2,43.60 4,07.80 +1,64.20

Reasons for excess in the above sub-head have not been intimated (July 2017).

J		Total grant or appropriation	Actual expenditure (₹ in thousand)	Excess (+) Saving (-)
REVENUE -				
Major Head				
2052 Secretariat-General	l Services			
2059 Public Works				
2205 Art and Culture				
2216 Housing				
2250 Other Social Service	es			
3054 Roads and Bridges				
3451 Secretariat-Econom	nic Services			
Voted - Original 14,7 Supplementary Amount surrendered during the year (31 March 2017)	74,34,65	14,74,34,65	13,98,56,74	(-) 75,77,91 2,43,66
Charged -	10 20 55			
Original I Supplementary	10,29,55 32,70	10,62,25	9,00,00	(-) 1,62,25
Amount surrendered during the year (31 March 2017)	32,70			Nil
CAPITAL -				
Major Head				
4059 Capital Outlay on F	Public Work	KS		
4235 Capital Outlay on S	Social Secur	ity and Welfare		
4702 Capital Outlay on M	Minor Irriga	ation		
5054 Capital Outlay on F	Roads and B	Bridges		
7075 Loans for Other Tr	ansport Ser	vices		
Voted -				
Original 35,3	36,05,84	37,70,68,08	30,42,25,38	(-) 7,28,42,70
Supplementary 2,3	36,05,84 }	2.,,,	,,	() /,==, /=,/
Amount surrendered during the year (31 March 2017)				1,52,77,29
Charged -				
Original	. ]	18,62	17,53	(-) 1,09
Supplementary	18,62			Nil
Amount surrendered during the year (31st March 2017)	-			1411

# **Notes and Comments -**

# Revenue (Voted)

(i) Out of total saving of  $\ref{75,77.91}$  lakh (5.14 per cent of budget provision) in the grant, an amount of  $\ref{2,43.66}$  lakh was surrendered by the department during the year.

(ii) Similar saving was noticed in the grant during the last four years as under :

	Sa	ving
Year	Amount (₹ in lakh)	Percentage
2015-2016	3,05,57.01	20.42
2014-2015	1,74,85.84	10.45
2013-2014	1,79,35.99	11.39
2012-2013	7,00,25.83	34.29

(iii) Saving occurred mainly under:

Head		Total grant	Actual expenditure	Excess (+) Saving (-)
2052	Secretariat-General Services	<b>S</b>	(₹ in lakh)	
00				
090	Secretariat			
Non Pla	an			
1. 013	Public Works Department [PV	V]		
	O 8,43.25			
	O $8,43.25$ R $1.00$	8,44.25	7,53.12	(-) 91.13
2059	Public Works			
01	Office Buildings			
053	Maintenance and Repairs			
Non P	lan			
2. 003	Maintenance of other Government (Civil) [PW]	nent non-Residential Build	ings by	
	O 67,05.06			
	O 67,05.06 R (-) 28.00	66,77.06	66,03.08	(-) 73.98
80	General			
001	Direction and Administration			
Non Plan	1			
3. 00	1 Direction Construction Boa	rd [PW]		

# N

3. 001 Direction -- Construction Board [PW]

4. 004 Execution [PW]

]	Head		Total grant	Actual expenditure (₹ in lakh)	Excess (+) Saving (-)
	3054	Roads and Bridges			
	03	State Highways			
	337	Road Works			
Non	ı Plan				
5.	002	Road Works under P W Departme	ent Civil Wing [PW]		
		O 39,39.54	32,04.58	24,73.30	(-) 7,31.28
		O 39,39.54 R (-) 7,34.96			
	80	General			
	001	Direction and Administration			
Non	ı Plan				
6.	002	Public Works (Roads) Directorate	e [PR]		
		O 1,39,06.78 R 58.05	1,39,64.83	1,14,36.56	(-) 25,28.27
		R $58.05$			
7.	003	Development of State Roads (a) E State Roads (Other than Special R		nt of	
		O 22,08.58 R (-) 38.05	21,70.53	14,34.91	(-) 7,35.62
		R (-) 38.05 J			
	Plan	STATE PLAN (ANNUAL PLAN	N & XII TH PLAN)		
8.	SP001	Development of State Roads Estal State Roads (Other than Special R		of	
		O 2,00.00	1,80.00	51.93	(-) 1,28.07
		R $(-) 20.00$	-,00.00	31.50	( ) -,====

Reasons for enhancement/reduction of fund by way of re-appropriation/surrender and final saving in the above sub-heads have not been intimated (July 2017).

I	Head	Total grant		Total grant	Actual expenditure (₹ in lakh)	Excess (+) Saving (-)
	2059	Public We	orks			
	01	Office Bui	ildings			
	799	Suspense				
Non	Plan					
9.	001	Public Wo	orks Department (Const	truction Board) [PW]		
		0	4,57.75	4,57.75		(-) 4,57.75
10.	002		orks Directorate[PW]	1.10.50.00		() 4 40 <b>-</b> 0 00
		0	1,18,78.00	1,18,78.00	••	(-) 1,18,78.00
	3054	Roads and	d Bridges			
	80	General				
	797	Transfers	to/from Reserve Fund -	Deposit Account		
			LAN (DEVELOPMEN			
11. N	D001		o State Bridge Fund [PI			
		O	1,85.08	1,85.08	••	(-) 1,85.08
		Reasons for (July 2017		ntire budgeted fund in the above	ve sub-heads have n	ot been intimated
2	2059	Public Wo	orks			
	01	Office Buil	ldings			
	053	Maintenan	ace and Repairs			
No	n Plai	1				
12.	001	Maintenan	ice of Writer's Buildings	s, etc.[PW]		
		O	21,08.51	21,08.51	18,32.72	(-) 2,75.79
13.	030		of Electricity Charges A by PWD (Civil) [PW]	ssociated with Maintenance of		
		O	5,87.05	5,87.05	4,49.37	(-) 1,37.68
	80	General				
	001	Direction a	and Administration			
Non	Plan					
14.	003	Superinten	ndence [PW]			
		О	29,03.14	29,03.14	23,37.92	(-) 5,65.22

Head			Total grant	Actual expenditure (₹ in lakh)	Excess (+) Saving (-)
15. 005	Architectur	re [PW]			
	O	3,55.18	3,55.18	2,16.49	(-) 1,38.69
004	Planning an	nd Research			
Non Plan					
16. 001	Planning an	nd Research (PW)			
	O	4,71.33	4,71.33	3,73.71	(-) 97.62
052	Machinery	and Equipment			
Non Plan					
17. 004	PWD (Civi	il) Repairs [PW]			
	O	4,75.24	4,75.24	3,78.83	(-) 96.41
053	Maintenanc	ce & Repairs			
		AN (ANNUAL PLAN & X			
18. SP001		ged Establishment Cost of I			
10 SD002	O Work Char	4,00.00 ged Establishment Cost of I	4,00.00 PW (CR) Department (PW	2,79.63	(-) 1,20.37
19. 31002	O WORK CHAIS				() 1 20 50
2054		1,50.00	1,50.00	11.42	(-) 1,38.58
	Roads and	_			
01	National H				
	Road Work	T.S.			
Non Plan	Dravisian (	for Mosting Assended Costs	[DD]		
20. 002	O	for Meeting Awarded Costs		4.21	( ) 1 00 72
0.2		1,13.93	1,13.93	4.21	(-) 1,09.72
03	State Highv				
		ce and Repairs			
		LAN (ANNUAL PLAN & 2 ged Establishment - Road V			
21. SP001	Department		voiks under i w (ixoaus)		
	O	31,50.00	31,50.00	21,30.73	(-) 10,19.27
22. SP002	Work Charg (Civil)[PW]	ged Establishment - Road V ]	Vorks under PWD		
	О	3,00.00	3,00.00	2,02.43	(-) 97.57
337	Road Works				
Non Plan			-		
23. 001		s under P W (Roads) Depar			
	О	25,97.47	25,97.47	24,55.62	(-) 1,41.85

Head		Total grant	Actual expenditure (₹ in lakh)	Excess (+) Saving (-)	
04	District and Other Roa	ds			
105	Maintenance & Repairs	3			
Plan	STATE PLAN (ANNU	UAL PLAN & XII TH PLAN)			
24. SP001	Work Charged Establis	hment Road Works under PV	VD (Civil) (PW)		
	O 2,50.00	2,50.00	93.22	(-) 1,56.78	
800	Other Expenditure				
Non Plan					
25. 001	Other Expenditure und	er P W Department [PW]			
	O 62,96.93	62,96.93	61,21.86	(-) 1,75.07	
26. 002	Other Expenditure und	er P W (Roads) Department [PR	<b>c</b> ]		
	O 1,29,05.45	1,29,05.45	1,28,19.17	(-) 86.28	
80	General	, ,	, ,	( )	
707	T C /C	. F. al. Danid Assessed			
Non Pla		rve Fund - Deposit Account			
Non 1 ia					
27. 002	Transfer to W.B. Trans (WBTIDF) [PR]	port Infrastructure Developmen	t Fund		
	O 2,42,00.00	2,42,00.00	2,38,69.94	(-) 3,30.06	
<b>3451</b> 00	Secretariat-Economic	Services			
090	Secretariat				
Non Plan					
28. 011	Public Works (Roads)	Department [PR]			
		. Programme of the state of the			
	O 5,78.00	5,78.00	3,89.53	(-) 1,88.47	
	Reasons for saving in the above sub-heads have not been intimated (July 2017).				

Head		Total grant	Actual expenditure (₹ in lakh)	Excess (+) Saving (-)	
2250	Other Social Services				
00					
800	Other Expenditure				
Non Plan					
29. 034	Expenditure in connection with	Gangasagar Mela [PW]			
	O 3,13.66 R $(-)$ 2,20.00	93.66		(-) 93.66	
	R $(-) 2,20.00$				
(	Reasons for surrender of fund and non-utilisation of residual fund have not been intimated (July 2017).  (iv) Saving mentioned above was partly counter-balanced by excess mainly under:				
Head		Total grant	Actual expenditure (₹ in lakh)	Excess (+) Saving (-)	
3054	Roads and Bridges				
80	General				
800	Other Expenditure				
Non Plan					
30. 011	Decorative Arrangement for Im Construction of Rostum Barrica V.V.I.Ps [PW]				
	$ \begin{array}{ccc} O & & 13,17.81 \\ R & & 7,34.96 \end{array} $	20,52.77	20,35.01	(-) 17.76	
	R 7,34.96				

Reasons for enhancement of fund by way of re-appropriation and final saving have not been intimated (July 2017).

Head			Total	Total grant		tual diture	Excess (+) Saving (-)		
110					(₹ in ]	lakh)			
2250	Other Social	l Services							
00									
800	Other Expen	diture							
Non Plan									
31. 031	Expenditure in connection with Gangasagar Mela [PR]								
	O	7,94.54		7,94.54	8,9	94.57	+1,00.03		
	Reasons for excess in the above sub-head have not been intimated (July 2017).								
3054	Roads and B	ridges							
80	General								
797	Transfers to/f	from Reserve Fund	d - Deposit Ac	ecount					
Plan	STATE PLA	AN (ANNUAL PL	AN & XII T	H PLAN)					

32. SP003 Transfer to the Deposit Account for subventions from Central Road

Fund (CRF) [PR]

Expenditure under the above sub-head was transferred to Deposit Head "8449 – Other Deposit - Subvention from CRF". This is an annual Adjustment based on Government Order. The nature and accounting procedure of the transactions have been explained in the notes at (vi).

1,84,01.00

+1,84,01.00

(v) Suspense: The expenditure under Revenue (Voted) grant included + ₹ 0.00 lakh under the head "Suspense". The head accommodates interim transaction for purchase and supply of materials for construction and maintenance works of the Public Works Department. The nature and accounting procedure of "Suspense" transactions have been explained in note (v) under the Revenue (Voted) Grant No. 32 – IRRIGATION AND WATERWAYS.

Major Head and Detailed Units		Opening Balance	Debit	Credit	Net Actuals	Closing Balance
		Debit (+) Credit(-)		(₹in lakh)		Debit(+) Credit (-)
2059 01 799 Non Plan	Public Works Office Buildings Suspense	()				0.0000
001	Public Works Department (Construction Board)					
65	Cash Settlement Suspense	+5,00.50	+0.00	+0.00	+0.00	+5,00.50
75	Purchase	(-)19,17.70	+0.00	+0.00	+0.00	(-)19,17.70
89	Stock	+23,39.50	+0.00	+0.00	+0.00	+23,39.50
90	Miscellaneous Works	+41,70.16	+0.00	+0.00	+0.00	+41,70.16
Total		+50,92.46	+0.00	+0.00	+0.00	+50,92.46
002	Public Works Directorate					
65	Cash Settlement Suspense	+5,65,69.20	+0.00	+0.00	+0.00	+5,65,69.20
75	Purchase	(-)2,39,96.91	+0.00	+0.00	+0.00	(-)2,39,96.91
89	Stock	+6,68,92.19	+0.00	+0.00	+0.00	+6,68,92.19
90	Miscellaneous Works	+1,48,90.07	+0.00	+0.00	+0.00	+1,48,90.07
Total		+11,43,54.55	+0.00	+0.00	+0.00	+11,43,54.55
3054	Roads and Bridges					
80	General					
799	Suspense					
Non Plan						
001	Suspense [PR]					
89	Stock	+9.14	+0.00	+0.00	+0.00	+9.14
Total		+9.14	+0.00	+0.00	+0.00	+9.14

#### (vi) Subvention from Central Road Fund:

The fund is constituted by the Government of India and additional revenue realised from the increase in Excise and Import duties on motor spirit is credited to this fund. Subventions are made from this fund to the State for expenditure on Schemes of Road Development approved by the Government of India and an equal amount is transferred to a Deposit Account against which provision is made in this grant under "8449-Other Deposits-Subvention from CRF" in statement No.21 of the Finance Accounts.

The Grant received from Government of India for Local Development is credited to the Major Head "1601-Grants-in-Aid from Central Government" during 2016-2017 which has been exhibited in statement No.14 of the Finance Accounts.

The opening balance and yearly transactions of the fund are detailed in statement No. 21 of the Finance Accounts for 2016-2017.

### Revenue ( Charged )

- (i) In view of overall saving of  $\ref{1,62.25}$  lakh in the appropriation (15.27 per cent of budget provision), supplementary provision of  $\ref{32.70}$  lakh obtained in March 2017 proved to be unjustified.
- (ii) No portion of saving of  $\overline{\xi}$  1,62.25 lakh was surrendered by the department during the year.
- (iii) Similar persistent saving was noticed in the appropriation during the last five years as under:

	Savir	ıg
Year	Amount (₹ in lakh)	Percentage
2015-2016	1,16.36	12.59
2014-2015	5,36.72	55.55
2013-2014	2,45.06	25.34
2012-2013	2,52.89	26.66
2011-2012	1,06.12	12.54

(iv) Saving occurred mainly under:

35. 004 Execution [PW]

0

5,19.99

	Head		ар	Total propriation	Actual expenditure (₹ in lakh)	Excess (+) Saving (-)
	2059	Public Work	XS.			
	01	Office Buildin	ngs			
	053	Maintenance	and Repairs			
No	n Pla	n				
33.	003	Maintenance PWD (Civil)	of other Government n [PW]			
		0	3,28.52	3,28.52	3,08.90	(-) 19.62
34.	014	4 Maintenance of other Govt. non-Residential Buildings by PWD (Electrical) [PW]				
		0	1,66.94	1,66.94	1,32.49	(-) 34.45
	80	General				
	001	Direction and	l Administration			
	Non I	Plan				

Reasons for saving in the above sub-heads have not been intimated (July 2017).

5,19.99

4,19.34

(-) 1,00.65

#### Capital (Voted)

- (i) In view of overall saving of ₹ 7,28,42.70 lakh (19.32 per cent of budget provision) in the grant, supplementary provision of ₹ 2,34,62.24 lakh obtained in March 2017 proved to be unjustified.
- (ii) Out of total saving of  $\stackrel{?}{\stackrel{?}{?}}$  7,28,42.70 lakh, an amount of  $\stackrel{?}{\stackrel{?}{?}}$  1,52,77.29 lakh was surrendered by the department during the year.
- (iii) Similar saving of ₹ 8,99,04.95 lakh (28.55 per cent of budget provision) and ₹ 14,76,50.69 lakh (29.30 per cent of budget provision) was noticed during the year 2014-2015 and 2015-2016 respectively.
- (iv) Saving occurred mainly under:

		Actual	Excess (+)
Head	Total grant	expenditure	Saving (-)
		(₹ in lakh)	

#### 4059 Capital Outlay on Public Works

- 01 Office Buildings
- 051 Construction

#### Plan STATE PLAN (ANNUAL PLAN & XII TH PLAN)

36. SP012 Construction of Office Buildings of PWD Civil

Augmentation of fund through supplementary provision was stated to be required for Construction of Office Building. Reasons for reduction of fund by way of re-appropriation and final saving have not been intimated (July 2017).

#### 4235 Capital Outlay on Social Security and Welfare

- 01 Rehabilitation
- 201 Other Rehabilitation Schemes

#### Plan STATE PLAN (ANNUAL PLAN & XII TH PLAN)

37. SP009 Setting up of relief camp in the district of Coochbehar and in other Bangladeshi enclaves in India for rehabilitation of returnees from the Indian enclaves in Bangladesh

S 33,22.21 33,22.21 23,73.50 (-) 9,48.71

Creation of fund by supplementary provision was stated to be required for setting up of Relief Camp in the District of Coochbehar and in other Bangladeshi Enclaves in India for rehabilitation of returnees from the Indian enclaves in Bangladesh. Reasons for saving have not been intimated (July 2017).

I	Head		Total grant	Actual expenditure (₹ in lakh)	Excess (+) Saving (-)
	5054	Capital Outlay on Roads a	nd Bridges		
	03	State Highways			
	337	Road Works			
	Plan	STATE PLAN (ANNUAL	PLAN & XII TH PLAN)		
38. \$	SP012	Development of State Roads Compensatory Entry Tax Fu	s & Bridges by West Bengal and (WBCETF) (WBETF)[PW]		
		O 1,17,56.00 R (-) 36,00.00	81,56.00	68,64.20	(-) 12,91.80
	789	Special Component Plan for	Scheduled Castes		
	Plan	STATE PLAN (ANNUAL	PLAN & XII TH PLAN)		
39. \$	SP004		s and Bridges by West Bengal and (WBCETF) (WBETF) [PR]		
		O 2,10,00.00 R (-) 35,61.52	1,74,38.48	1,06,40.91	(-) 67,97.57
		R $(-)$ 35,61.52 $\int$			
40. \$	SP005		s and Bridges by West Bengal and (WBCETF) (WBETF) [PR]		
		O 1,17,56.00 R (-) 28,00.00	89,56.00	68,23.13	(-) 21,32.87
		R (-) 28,00.00 J			
	796	Tribal Areas Sub-Plan			
		STATE PLAN (ANNUAL	•		
41. \$	SP004		s and Bridges by West Bengal and (WBCETF) (WBETF) [PR]		
		O 1,60,00.00 R (-) 15,40.77	1,44,59.23	80,93.23	(-) 63,66.00
		R (-) 15,40.77			
42. \$	SP005	Development of State Roads Compensatory Entry Tax Fu	s & Bridges by West Bengal and (WBCETF) (WBTEF) [PW]		
		O 1,17,55.00 R (-) 28,00.00	89,55.00	68,28.22	(-) 21,26.78

	Head	Te	otal grant	Actual expenditure (₹ in lakh)	Excess (+) Saving (-)
	04	District and Other Roads			
	337	Road Works			
	Plan	STATE PLAN (ANNUAL PLAN & X	(II TH PLAN)		
43.	SP027	Backward Region Grant (Special) funder O 24,00.00 R (-) 4,68.00	ed by State [PR] 19,32.00	7,16.08	(-) 12,15.92
	789 <b>Plan</b>	Special Component Plan for Scheduled STATE PLAN (ANNUAL PLAN & X			
44.		Backward Region Grant (Special) funde			
		O 23,00.00 R (-) 4,48.50 Tribal Areas Sub-Plan  STATE PLAN (ANNUAL PLAN & X	18,51.50 III TH PLAN)	6,86.23	(-) 11,65.27
45.	SP020	Backward Region Grant (Special) funde	ed by State [PW]		
		O $3,00.00$ R $(-)58.50$	2,41.50	88.50	(-) 1,53.00
		Reasons for reduction of fund by way intimated (July 2017).	of re-appropriation/surre	ender and final saving	have not been
	4059	Capital Outlay on Public Works			
	01	Office Buildings			
	051	Construction			
	Plan	STATE PLAN (ANNUAL PLAN & X	(II TH PLAN)		
46.	SP068	Heritage Conservation Project-Governor (State Share)-One Time ACA (ACA) [P			
		O 1,00.00	1,00.00	••	(-) 1,00.00

Head			Total grant	Actual expenditure (₹ in lakh)	Excess (+) Saving (-)		
5054	Capital O	Outlay on Roads a	nd Bridges				
03	State High	hways					
796	Tribal Are	eas Sub-Plan					
		PLAN (ANNUAL nent of State Roads	PLAN & XII TH PLAN) s & Bridges [PW]				
	O	10,00.00	10,00.00		(-) 10,00.00		
797	Transfer 7	Γo /From Reserve	funds And Deposit Account				
		•	PLAN & XII TH PLAN) Entry Tax Fund (WBCETF) [PW]				
49. SP003	O West Ben	3,52,67.00 gal Compensatory	3,52,67.00 Entry Tax fund (WBCETF) [PR]	••	(-) 3,52,67.00		
	O	4,90,56.00	4,90,56.00		(-) 4,90,56.00		
800	Other Exp	enditure					
		•	PLAN & XII TH PLAN) or Land Acquisition [PW]				
	O	1,00.00	1,00.00		(-) 1,00.00		
7075	Loans for	Other Transpor	t Services				
01	Roads and	Roads and Bridges					
190	Loans to I	Public Sector and (	Other Undertakings				
		•	PLAN & XII TH PLAN)				
51. SP003		Britannia Engineer					
52 SD005	O Loans to V	2,00.00	2,00.00	••	(-) 2,00.00		
52. SP005	O O	2,00.00	by Farmer Ltd [PW] 2,00.00	<b></b>	(-) 2,00.00		

Reasons for non-utilisation of entire budgeted fund in the above sub-heads have not been intimated (July 2017).

	Head			Total grant	Actual expenditure (₹ in lakh)	Excess (+) Saving (-)
	5054	Capital (	Outlay on Roads and	l Bridges		
	04	District a	and Other Roads			
	337	Road Wo	orks			
	Plan	STATE I	PLAN (ANNUAL PI	LAN & XII TH PLAN)		
53.	SP020	Railway (	Safety Works under P	Public Works (Roads) Department		
		O R	20,00.00 }	13,82.50	13,82.50	
		Reasons fo	or reduction of fund b	ased on actual expenditure have no	ot been intimated (Ju	ıly 2017).
	4059	Capital (	Outlay on Public Wo	orks		
	01	Office Bu	uildings			
	051	Construct	tion			
54.			`	LAN & XII TH PLAN)  gs of PWD (Electrical) [PW]		
		O	14,00.00	14,00.00	11,67.96	(-) 2,32.04
	800	Other Ex	penditure			
	Plan	STATE I	PLAN (ANNUAL PI	LAN & XII TH PLAN)		
55.	SP001	Works re ICT Serv		ata, Voice, Internet connectivity an	d	() 1 02 15
		O	1,25.00	1,25.00	22.85	(-) 1,02.15
	4702	Capital (	Outlay on Minor Irri	igation		
	00					
	101	Surface V	Water			
	Plan	STATE I	PLAN (ANNUAL PI	LAN & XII TH PLAN)		
56.	SP041	Schemes	under Jalatirtha [PW]			
		O	17,50.00	17,50.00	14,59.98	(-) 2,90.02

Head	Total grant		Actual expenditure (₹ in lakh)	Excess (+) Saving (-)
5054	Capital Outlay on Roads and B	ridges		
03	State Highways			
052	Machinery and Equipment			
Plan	STATE PLAN (ANNUAL PLA	N & XII TH PLAN)		
57. SP001	Development of State Roads [PR	.]		
	O 3,50.00	3,50.00	2,60.54	(-) 89.46
337	Road Works			
Plan	STATE PLAN (ANNUAL PLA	N & XII TH PLAN)		
58. SP013	Development of State Roads & B Compensatory Entry Tax Fund (V			(-) 59,60.75
	O 1,20,56.00	1,20,56.00	60,95.25	(-) 39,00.73
789	Special Component Plan for Sch	eduled Castes		
Plan	STATE PLAN (ANNUAL PLA	N & XII TH PLAN)		
59. SP003	Improvement of State Roads & B	Bridges [PW]		
	O 25,00.00	25,00.00	7,71.95	(-) 17,28.05
800	Other Expenditure			
	STATE PLAN (ANNUAL PLA P R - I. T. Investment [PR]	N & XII TH PLAN)		
61. SP004	O 2,00.00 I. T. Investment [PW]	2,00.00	43.01	(-) 1,56.99
	O 5,60.00	5,60.00	2,18.10	(-) 3,41.90
04	District and Other Roads			
337	Road Works			
	STATE PLAN (ANNUAL PLA Development of State Roads R			
	O 65,00.00	65,00.00	63,14.06	(-) 1,85.94
789	Special Component Plan for Sch	eduled Castes		
	STATE PLAN (ANNUAL PLA	N & XII TH PLAN)		
63. SP001	Construction [PR]			
90	O 9,00.00 General	9,00.00	8,06.98	(-) 93.02
	Other Expenditure			
	STATE PLAN (ANNUAL PLA)	N & XII TH PLAN)		
	Programme for Roads and Bridge (Central Share) (CRF) [PR]	s under Central Road Fund		
	O 2,30,00.00	2,30,00.00	1,71,73.10	(-) 58,26.90
	Reasons for saving in the above s	ub-heads have not been intima	ted (July 2017).	

(v) Saving mentioned above was partly counter-balanced by excess mainly under: Actual Excess (+) Head **Total grant** expenditure Saving (-) (₹ in lakh) 5054 Capital Outlay on Roads and Bridges 03 State Highways 337 Road Works STATE PLAN (ANNUAL PLAN & XII TH PLAN) Plan 65. SP001 Development of State Roads (Construction) [PR] O 90,00.00 3,00.00 R 93,00.00 1,25,19.23 +32,19.23 04 District and Other Roads 337 Road Works Plan STATE PLAN (ANNUAL PLAN & XII TH PLAN) 66. SP002 Development of State Roads - District Roads [PR] O 3,52,17.50 3,75,97.93 +23,80.43R Reasons for enhancement of fund by way of re-appropriation and final excess have not been intimated (July 2017). 5054 Capital Outlay on Roads and Bridges 03 State Highways 337 Road Works Plan STATE PLAN (ANNUAL PLAN & XII TH PLAN) 67. SP011 Improvement of State Roads & Bridges [PW] 1,95,00.00 1,95,00.00 4,93,65.32 +2,98,65.32 68 SP014 Electrical Works on Roads & Bridges (Electrical) 50.00 50.00 2,16.14 +1,66.14 800 Other Expenditure Plan STATE PLAN (ANNUAL PLAN & XII TH PLAN) 69. SP001 Development of State Roads (other than BMS) [PR] 50,00.00 50,00.00 1,96,76.18 +1,46,76.18 04 District and Other Roads

74,80.00

1,22,43.76

+47,63.76

337 Road Works

O

Plan STATE PLAN (ANNUAL PLAN & XII TH PLAN)

70. SP006 Scheme under RIDF (Roads)(RIDF) [PR]

74,80.00

	Head			Total grant	Actual expenditure (₹ in lakh)	Excess (+) Saving (-)
71.	SP007	Scheme u	inder RIDF (RIDF)	[PW]		
		O	40,00.00	40,00.00	56,81.24	+16,81.24
	789	Special C	Component Plan for	Scheduled Castes		
	Plan	STATE I	PLAN (ANNUAL F	PLAN & XII TH PLAN)		
72.	SP003	Scheme u	ınder RIDF (Roads)	(RIDF)[PR]		
		O	28,60.00	28,60.00	46,73.78	+18,13.78
73.	SP004	Developn	nent of State Roads	- District Roads [PR]		
		O	1,36,00.00	1,36,00.00	1,70,79.46	+34,79.46
74.	SP011	Scheme u	inder RIDF (RIDF)	[PW]		
		O	28,00.00	28,00.00	39,78.61	+11,78.61
	796	Tribal Ar	eas Sub-Plan			
	Plan	STATE I	PLAN (ANNUAL F	PLAN & XII TH PLAN)		
75.	SP001	Developn	nent of State Roads	(Construction) [PR]		
		O	8,00.00	8,00.00	10,68.39	+2,68.39
76.	SP003	Schemes	under RIDF (Roads	)(RIDF) [PR]		
		O	6,60.00	6,60.00	10,77.31	+4,17.31
77.	SP004	Developn	nent of State Roads	District Roads [PR]		
		O	55,55.00	55,55.00	77,17.96	+21,62.96
78.	SP010	West Ben	ngal Corridor Develo	opment Project		
		О	12,00.00	12,00.00	17,01.80	+5,01.80
	80	General				
	797	Transfer t	to/from Reserve Fur	nds and Deposit Account		
	Plan	STATE I	PLAN (ANNUAL F	PLAN & XII TH PLAN)		
79.	SP001	West Ben [PR]	ngal Transport Infras	structure Development Fund(WB'	ΓIDF)	
		О	1,14,66.35	1,14,66.35	1,15,70.46	+1,04.11

Reasons for excess in the above sub-heads have not been intimated (July 2017).

Head	Total grant	Actual expenditure (₹ in lakh)	Excess (+) Saving (-)
5054	Capital Outlay on Roads and Bridges		
04	District and Other Roads		
337	Road Works		
Plan	STATE PLAN (ANNUAL PLAN & XII TH PLAN)		
80. SP026	Backward Region Grant (Special) funded by State (State Share	re)	
	<b></b>	3,55.02	+3,55.02
789	Special Component Plan for Scheduled Castes		
Plan	STATE PLAN (ANNUAL PLAN & XII TH PLAN)		
81. SP019	Backward Region Grant (Special) funded by State (BRGFSW [PW]	7)	
	··	4,32.79	+4,32.79

Reasons for incurring expenditure without budget provision in the above sub-heads have not been intimated (July 2017).

#### (vi) Suspense:

The expenditure under Capital (Voted) grant included +₹ 0.00 lakh under the head "Suspense". The head accommodates interim transaction for purchase and supply of materials for construction and maintenance works of the Public Works Department. The nature and accounting procedures of "Suspense" transactions have been explained in note (v) under the Revenue (Voted) of Grant No. 32 – IRRIGATION AND WATERWAYS.

The transactions under the various sub-heads of "Suspense" are given below:

Major Head and Detailed Units		Opening Balance Debit (+) Credit(-)	Debit	Credit (₹in lakh)	Net Actuals	Closing Balance Debit (+) Credit( -)
5054	Capital Outlay on					( )
	Roads and Bridges					
03	State Highway					
799	Suspense					
Plan						
SP001	Development of State Road	ls [PR]				
65	Cash Settlement Suspense	+1,96,62.24	+0.00	+0.00	+0.00	+1,96,62.24
75	Purchase	(-)61,51.63	+0.00	+0.00	+0.00	(-)61,51.63
89	Stock	+4,15,90.15	+0.00	+0.00	+0.00	+4,15,90.15
90	Miscellaneous Works	+1,55,06.42	+0.00	+0.00	+0.00	+1,55,06.42
Total		+7,06,07.18	+0.00	+0.00	+0.00	+7,06,07.18

#### Capital ( Charged )

- (i) The appropriation closed with a saving of ₹1.09 lakh (5.85 per cent of budget provision).
- (ii) No portion of saving was surrendered by the department during the year.

232

#### Grant No. 26 HILL AFFAIRS (All Voted)

Section and Major Head	Total grant	Actual expenditure	Excess (+) Saving (-)
REVENUE - Major Head 2551 Hill Areas 3451 Secretariat-Economic Services		(₹ in thousand)	
Voted - Original 6,92,06,62 Supplementary 32,72,31	7,24,78,93	6,60,44,25	(-) 64,34,68

#### **Notes and Comments -**

Amount surrendered during the year (31 March 2017)

#### Revenue (Voted)

(i) As the actual expenditure is less than the original provision, supplementary provision of ₹ 32,72.31 lakh proved to be unnecessary.

Nil

- (ii) The grant closed with a saving of ₹ 64,34.68 lakh (8.88 per cent of budget provision). No portion of saving was surrendered by the department during the year.
- (iii) Saving occurred mainly under:

Head	Total grant	Actual expenditure	Excess (+) Saving (-)
		(₹ in lakh)	

#### 2551 Hill Areas

- 60 Other Hill Areas
- 193 Assistance to Nagar Panchayats/Notified Area Committees or equivalent thereof

#### Non Plan

1. 024 Other Departmental Sector [HA]

O 
$$4,50,67.22$$
  
S  $10,04.24$   $4,50,67.22$  (-)  $10,04.24$ 

Augmentation of fund through supplementary provision was stated to be required for providing additional fund for Other Development Sector. Reasons for final saving in the sub-head have not been intimated (July 2017).

### **Grant No. 26 HILL AFFAIRS**

	Head			Total grant	Actual expenditure (₹ in lakh)	Excess (+) Saving (-)
	2551	Hill Areas	<b>;</b>			
	60	Other Hill	Areas			
		equivalent	thereof	ayats/Notified Area Committees or		
	Plan	STATE PI	LAN (ANNUAI	L PLAN & XII TH PLAN)		
2.	SP059	Infrastructor RIDF (RIE		the Hill Affairs Programmes under		
		O	20,00.00	40,00.00	19,27.10	(-) 20,72.90
		S	20,00.00 }	40,00.00	19,27.10	(-) 20,72.90
	2551	Enhancement of fund through supplementary provision was stated to be required for creation of capital assets for Infrastructural facilities for the Hill Affairs Programmes under RIDF. Reasons for final saving have not been intimated (July 2017).				
	60	Other Hill .	<i>Areas</i> to Nagar Pancha	ayats / Notified Area Committees or		
	Plan	STATE PI	LAN (ANNUAL	. PLAN & XII TH PLAN)		
3.	SP058	Hill Affairs	s Sector other tha	an HADP (HA) [HA]		
		O 1	,32,36.00	1,32,36.00	99,27.00	(-) 33,09.00
		Reasons fo	or saving in the s	sub-head have not been intimated (July 2	2017).	
4.	SP061		entral Assistance e (State Share) [	(S C A) for Hill Areas Development HADP]		
		O	39,22.56	39,22.56	••	(-) 39,22.56
	789	Special Co	omponent Plan fo	or SC		
	Plan	STATE PI	LAN (ANNUAI	L PLAN & XII TH PLAN)		
5.	SP012	Hill Affair	s Sector (State S	share) (HADP)		
		O	9,44.32	9,44.32	••	(-) 9,44.32
	796	Tribal Area	as Sub-Plan			
	Plan	STATE PI	LAN (ANNUAI	L PLAN & XII TH PLAN)		
6.	SP009	Hill Affair	s Sector (State S	hare) (HADP)		
		0	23,97.12	23,97.12		(-) 23,97.12

3.

Reasons for non-utilization of entire fund in the above sub-heads have not been intimated (July 2017).

#### **Grant No. 26 HILL AFFAIRS**

(iv) Excess occurred mainly under:

2,39.42

Head	Total grant	Actual expenditure (₹ in lakh)	Excess (+) Saving (-)
2551	Hill Areas		
60	Other Hill Areas		
193	Assistance to Nagar Panchayats/Notified Area Committees or equivalent thereof		
Plan	STATE PLAN (ANNUAL PLAN & XII TH PLAN)		
SP063	Development of areas of Gorkhaland Territorial Administration (GTA) (HADP) [HA]		

Creation of fund through supplementary provision was stated to be required for creation of Capital Assets for Development of areas of Gorkhaland Territorial Administration. Reasons for final excess have not been intimated (July 2017).

2,39.42

#### 2551 Hill Areas

S

7.

- 60 Other Hill Areas
- 789 Special Component Plan for SC

#### Plan STATE PLAN (ANNUAL PLAN & XII TH PLAN)

8. SP013 Development of areas of Gorkhaland Territorial Administration (GTA) (HADP) [HA]

**..** 9,75.00 + 9,75.00

40,50.00

+38,10.58

796 Tribal Areas Sub-Plan

#### Plan STATE PLAN (ANNUAL PLAN & XII TH PLAN)

9. SP010 Development of areas of Gorkhaland Territorial Administration (GTA) (HADP) [HA]

·· 24,75.00 + 24,75.00

Reasons for incurring expenditure without any budget provision in the above sub-heads have not been intimated (July 2017).

Section REVE	and Major Head	Total grant or appropriation	Actual expenditure (₹ in thousand)	Excess (+) Saving (-)	
Major					
2015	Elections				
2049	<b>Interest Payments</b>				
2051	<b>Public Service Commission</b>				
2052	Secretariat-General Services				
2055	Police				
2059	Public Works				
2070	Other Administrative Service	es			
2075	Miscellaneous General Service	ces			
2235	Social Security and Welfare				
2250	Other Social Services				
2575	Other Special Areas Program	imes			
3451	Secretariat-Economic Service	es			
3454	Census Surveys and Statistics	S			
Amo	plementary 57,84,90,37 blementary 3,01,28 bunt surrendered during	57,87,91,65	56,16,10,68	(-) 1,71,80,97 53,53,00	
<b>Charg</b> Orig	ginal 4,43,56	5,65,21	3,44,34	(-) 2,20,87	
Am	plementary 1,21,65 J ount surrendered during year (31 March 2017)			Nil	
CAPIT					
Major					
4055	Capital Outlay on Police	-1			
4059	Capital Outlay on Public Works				
4216					
4235					
4250	Capital Outlay on Other Soci		_		
4575	Capital Outlay on other Spec	<u> </u>			
6004	Loans and Advances from the Central Government				

		Total grant or appropriation	Actual expenditure (₹ in thousand)	Excess (+) Saving (-)
Voted - Original Supplementary Amount surrendered during the year (31 March 2017)	5,83,16,50 23,25,92	6,06,42,42	4,15,28,31	(-) 1,91,14,11 89,86,73
Charged - Original Supplementary Amount surrendered during the year (31 March 2017)	3,64,84 12,73	3,77,57	2,87,98	(-) 89,59 Nil

## **Notes and Comments -**

### Revenue (Voted)

(i) Though the grant closed with a saving of ₹ 1,71,80.97 lakh which is less than 5 per cent of total provision (actual: 2.97 per cent), some remarkable variations are noticed in some sub-heads.

(ii) Saving occurred mainly under:

Head	Total gi	expen	etual Excess (+) diture Saving (-) lakh)
2575	Other Special Areas Programmes		
60	Others		
800	Other Expenditure		
Plan	STATE PLAN (ANNUAL PLAN & XII TH	PLAN)	
1. SP008	Transport Sector (Central Share) (BADP) [PL]		
	O 5,00.00 R (-) 4,95.00	5.00	5.00
	R (-) 4,95.00		
2. SP009	Public Health Engineering Sector- Creation of Water (Central Share) (BADP) [PL]  O 28,00.00  R (-) 9,54.81		<b>4</b> 5.19
3. SP011	Health & Family Welfare Sector (Central Share	e) (BADP) [PL]	
	O 14,00.00 } R (-) 5,53.35 }	,46.65 8,4	46.65
	R $(-)$ 5,53.35		

Head	Т	otal grant	Actual expenditure (₹ in lakh)	Excess (+) Saving (-)
4. SP014	Education Sector- Renovation / Construct Schools (Central Share) (BADP)[PL] O 15.00.00	etion / Expansion of	8,11.45	
	O 15,00.00 R (-) 6,88.55	0,11.43	0,11.43	

No specific reason for surrender of fund based on actual expenditure in the above sub-heads has been intimated (July 2017).

#### 2015 Elections

00

102 Electoral Officers

#### Non Plan

- 5. 001 Election Establishment [CE]
  - O 25,49.05 R (-) 11,57.90
- 13,91.15
- 21,36.30
- +7,45.15

108 Issue of Photo Identity Cards to Voters

#### Non Plan

- 6. 001 Photo Identity Cards [CE]
  - O 19,78.35 R (-) 17,57.14
- 2,21.21
- 2,15.76
- (-)5.45

#### 2055 Police

00

001 Direction and Administration

#### Non Plan

- 7. 001 State Headquarters' Police [HP]
  - O 55,66.40 R (-) 12.00
- 55,54.40
- 51,77.43
- (-) 3,76.97

Н	lead		Total grant	Actual expenditure (₹ in lakh)	Excess (+) Saving (-)
8.	002	District Police [HP] O 42,55.76 R (-) 4,54.80	38,00.96	34,08.38	(-) 3,92.58
	003	Education and Training			
Non	Plan				
9.	002	District Police [HP] O 13,70.18 R (-) 6.00	13,64.18	11,36.60	(-) 2,27.58
10.	005	Swami Vivekananda State Police	Academy (SVSPA) [HP]		
10.		O 16,98.03 R 19.45	17,17.48	2,55.54	(-) 14,61.94
Non		Criminal Investigation and Vigilar	nce		
11.		Criminal investigation Departmen Laboratory) [HP]	t (Excluding Forensic Science		
		O 71,96.10 R (-) 1,05.28	70,90.82	68,85.93	(-) 2,04.89
		Special Police			
<b>Non</b> 12.		Eastern Frontier Rifles (West Ben	gal Battalion) [HP]		
12.	001	O 1,08,04.48 R (-) 6,87.00	1,01,17.48	94,42.37	(-) 6,75.11
13.	002	Raising of India Reserve Battalion	ı (I. R. Battalion) [HP]		
		O 11,10.43 R (-) 1,25.15	9,85.28	5,04.22	(-) 4,81.06

	Head	Total grant		Actual expenditure	Excess (+) Saving (-)
	108	State Headquarters Police		(₹ in lakh)	
Noi	ı Plan	•			
14.	001	Calcutta Police [HP]			
		O 12,04,83.50 R 12.00	12,04,95.50	10,60,12.84	(-) 1,44,82.66
	109	District Police			
No	n Plan				
15.	009	Howrah Police Commissionera	ite [HP]		
		O 1,31,84.30 R 1.27	1,31,85.57	1,13,82.47	(-) 18,03.10
16.	013	Siliguri Police Commissionera	te [HP]		
		O 68,76.89 R (-) 85.20	67,91.69	63,44.01	(-) 4,47.68
		R (-) 85.20 J			
1.7		STATE PLAN (ANNUAL PL	AN & XII TH PLAN)		
17.	SP002	District Police [HP] O 5.66.00	5.44.22	2.41.65	() 2.02.50
		O 5,66.00 R (-) 21.77	5,44.23	2,41.65	(-) 3,02.58
	111	Railway Police			
Noi	n Plan				
18.	002	Railway Police-Howrah G.R.P	.[HP]		
		O 60,78.19 R (-) 27.00	60,51.19	50,65.55	(-) 9,85.64
		R (-) 27.00 J			
19.	003	Railway Police-Sealdah G.R.P	. [HP]		
		O 50,15.74 R (-) 23.00	49,92.74	42,75.94	(-) 7,16.80
		R (-) 23.00 J			
20.	004	Railway Police-Siliguri G.R.P.	[HP]		
		O 24,81.08 R (-) 20.00	24,61.08	21,80.81	(-) 2,80.27
		R (-) 20.00			

	Head		To	otal grant	Actual expenditure (₹ in lakh)	Excess (+) Saving (-)
21.	005	Railway Po	olice-Kharagpur G.R.P. [HP]			
		O	26,19.90	26,09.90	24,78.23	(-) 1,31.67
		R	(-) 10.00			

#### 2059 Public Works

01 Office Buildings

051 Construction

#### Plan STATE PLAN (ANNUAL PLAN & XII TH PLAN)

22. SP003 Minor Schemes(HP)

O 5,00.00 R 4,82.07 2,77.17 (-) 2,04.90

#### 2575 Other Special Areas Programmes

60 Others

800 Other Expenditure

#### Plan STATE PLAN (ANNUAL PLAN & XII TH PLAN)

23. SP013 General Administration Sector- Creation of Infrastructure Facilities in Border Areas (Central Share) (BADP)[PL]

in Border Areas (Central Share) (BADP)[PL]

 $\begin{array}{ccc}
O & 14,00.00 \\
R & (-) 13,60.00
\end{array}$   $\begin{array}{cccc}
40.00 & 38.50 & (-) 1.50
\end{array}$ 

Reasons for enhancement/reduction of fund through re-appropriation/surrender and final saving/excess in the above sub-heads have not been intimated (July 2017).

]	Head			Total grant	Actual expenditure (₹ in lakh)	Excess (+) Saving (-)
	2055	Police				
	00					
	003	Education a	and Training			
Non	Plan					
24.	003	Detective 7	Training School			
		O	87.12	87.12		(-) 87.12
	102	Central Res	serve Police			
Non	Plan					
25.	001	Adjustmen	t for Deployment of	Central Reserve Police Force [H	P]	
		O	3,68.00	3,68.00		(-) 3,68.00
	109	District Pol	lice			
Non	Plan					
26.	014	Payment of	f Charges for hiring	of Aircrafts /Helicopter [HP]		
		O	1,00.00	1,00.00	••	(-) 1,00.00
	2235	Social Secu	urity and Welfare			
	01	Rehabilitation				
	202	Other Reha	abilitation Schemes			
Non	Plan					
27.	023	other Bang	ladeshi enclaves in	the District of Coochbehar and in India for rehabilitation of returned angladesh (OTHER)[PL]	es	
		O	14,57.00	14,57.00	••	(-) 14,57.00

Reasons for non-utilisation of entire budget provision in the above cases have not been intimated (July 2017).

	Head		Total grant	Actual expenditure (₹ in lakh)	Excess (+) Saving (-)
	2052	Secretariat-General Services			
	00				
	090	Secretariat			
No	n Plan				
28.	001	Home Department [PL]			
		O 23,44.46	23,44.46	20,09.20	(-) 3,35.26
	2055	Police			
	00	Tonce			
		Special Police			
No	n Plan	Special Folice			
1N0 29.		Reserve Battalion (IRBttn.)-Silig	puri (HP) [HP]		
2).	002	O 23,15.81	23,15.81	19,72.58	(-) 3,43.23
	108	State Headquarters Police	23,13.01	17,72.50	(-) 3,43.23
No	n Plan	State Headquarters Forice			
30.		Public Vehicles Department (Sei	rvice Depot)		
		O 8,01.82	8,01.82	6,66.90	(-) 1,34.92
31.	010	Agency Functions of Ministry of Registration and Surveillance of		,	
		O 27,44.50	27,44.50	24,16.85	(-) 3,27.65
	109	District Police			
No	n Plan				
32.	005	Security related expenditure in the Purulia and Midnapur [HP]	he Naxal affected districts Banl	kura,	( ) 4 60 04
	000	O 45,00.37	45,00.37	40,31.43	(-) 4,68.94
33.	008	Asansol Durgapur Police Comm			
2.4	010	O 1,00,04.62 Commissionerate at Barrackpore	1,00,04.62	87,70.84	(-) 12,33.78
34.	010	_		97.40.54	( ) 0 24 01
35.	011	O 95,74.55 Commissionerate at Bidhannaga	95,74.55 r[HP]	87,40.54	(-) 8,34.01
55.		O 70,67.03	70,67.03	64,26.49	(-) 6,40.54
	Plan	STATE PLAN (ANNUAL PLA		- ,	( ) 0,
36.	SP003	Directorate of Security[HP]			
		O 1,13.00	1,13.00	4.50	(-) 1,08.50

Head		Total grant		Total grant	Actual expenditure (₹ in lakh)	Excess (+) Saving (-)
	112	Harbour Po	lice		(4 m takn)	
Non	Plan					
37.	001	Port Police	[HP]			
		O	34,76.63	34,76.63	30,12.91	(-) 4,63.72
	113	Welfare of	Police Personnel			
Non	Plan					
38.	001	Hospitals fo	or State Headquarters' Po	olice [HP]		
		O	9,86.87	9,86.87	7,45.19	(-) 2,41.68
39.	002	Hospitals fo	or District Police [HP]			
		O	10,11.70	10,11.70	7,86.69	(-) 2,25.01
	800	Other Expe	enditure			
Non	Plan					
40.	001	Establishme	ent Charges payable to (	Other Governments [HP]		
		O	20,00.14	20,00.14	15,78.88	(-) 4,21.26
41.	004	Additional	Police Force for Enforce	ement Branch [HP]		
		0	34,27.07	34,27.07	27,24.46	(-) 7,02.61
42.	009		nctions of Ministry of Ea ad Emigration[HP]	xternal Affairs relating to		
		O	12,16.37	12,16.37	9,06.67	(-) 3,09.70
43.	010		of Home Affairs for Re	performance of Agency Funct egistration and Survillance of	tion	
		O	9,02.41	9,02.41	6,52.57	(-) 2,49.84
44.	012	Developme Jurisdiction	ent of Traffic in the area n [HP]	of West Bengal Police		
		O	5,70.64	5,70.64	1,88.32	(-) 3,82.32
		Reasons fo	or saving in the above su	ıb-heads have not been intima	ted (July 2017).	

#### 2052 Secretariat-General Services

00

091 Attached Offices

#### Plan STATE PLAN (ANNUAL PLAN & XII TH PLAN)

45. SP001 Modernization of West Bengal Sectt. Library

Reasons for withdrawal of fund through re-appropriation and non-utilisation of residual fund in the above sub-head have not been intimated (July 2017).

(iii) Saving mentioned above was partly counter-balanced by excess mainly under :

		(iii) Saving mentioned above was partly counter-balanced by excess mainly under:					
]	Head		Total grant	Actual expenditure (₹ in lakh)	Excess (+) Saving (-)		
	2015	Elections					
	00						
	105	Charges for conduct of elections	to Parliament				
Non	ı Plan						
46.	001	Lok Sabha Election [CE]					
		O 12,00.00 R $(-) 0.07$	11,99.93	13,99.70	+1,99.77		
Nor	106 1 <b>Plan</b>	Charges for conduct of election t	o State/Union Territory Legi	islature			
47.	001	Assembly Elections [CE]					
		O 1,50,00.00 R 17,00.00	1,67,00.00	1,76,75.02	+9,75.02		
	<b>2055</b> 00	Police					
	108	State Headquarters Police					
48.		STATE PLAN (ANNUAL PLA Kolkata Police [HP]	N & XII TH PLAN)				
		O 2,16.00 R 38.14	2,54.14	7,03.09	+4,48.95		
	109	District Police					
Non	ı Plan						
49.	001	West Bengal Police [HP]					
		O 28,45,28.59 R 16,14.51	28,61,43.10	29,46,43.77	+85,00.67		
	115	Modernisation of Police Force					
		STATE PLAN (ANNUAL PLA					
50.	SP001	Modernisation of Police Force (S	State Share) (OCASPS) [HP	]			

4,55.84

9,08.49

+4,52.65

O 5,00.00 R (-) 44.16

Н	Iead			Total grant	Actual expenditure (₹ in lakh)	Excess (+) Saving (-)
	800	Other Ex	penditure			
Non	Plan					
51.	015	Deployme [HP]				
		O	33,28.34	32,45.43	1,13,39.37	+80,93.94
		R	33,28.34 \\((-)\) 82.91 \}			

Reasons for enhancement/reduction of fund through re-appropriation/surrender and final excess in the above sub-heads have not been intimated (July 2017).

	2055	Police					
	00						
	104	Special Police	,				
No	n Plan						
52.	004	Raising of Spe	ecialised India Reserve Battal	ion (SIRB) [HP]			
		O	20.52	20.52	1,06.95	+86.43	
	109	District Police					
No	n Plan						
53.	006	Directorate of	Security [HP]				
		O 14	4,18.36	14,18.36	15,70.55	+1,52.19	
	Plan	STATE PLAN	N (ANNUAL PLAN & XII T	TH PLAN)			
54.	SP004	Project under (CCTNS) [HP	Crime and Criminal Tracking  P]	and Network Systems			
		O	22.00	22.00	11,34.65	+11,12.65	
	2235	Social Securit	ty and Welfare				
	60	Other Social S	Security and Welfare Progran	ımes			
	200	Other Program	Other Programmes				
No	n Plan						
55.	073	Zilla Sainik B	oard [DF][DF]				
		O	84.50	84.50	2,94.67	+2,10.17	

Head			Total grant	Actual expenditure (₹ in lakh)	Excess (+) Saving (-)				
3454	Census S	Surveys and Statisti	ics						
01	Census	Census							
800	Other Ex	Other Expenditure							
Non Plan									
56. 004	Honararia Enumerators/Supervisors								
	O	50.00	50.00	10,88.98	+10,38.98				

Reasons for excess in the above sub-heads have not been intimated (July 2017).

#### 2575 Other Special Areas Programmes

06 Border Area Development

800 Other Expenditure

#### Plan STATE PLAN (ANNUAL PLAN & XII TH PLAN)

57. SP001 Training Programme on Skill Development and Capacity Building and Employment Generation (Central Share) (BADP) [PL]

. 1,06.50 +1,06.50

Reasons for incurring expenditure without budget provision have not been intimated (July 2017). This attracts the criteria of New Services.

#### Revenue ( Charged )

- (i) The appropriation closed with a saving of  $\mathcal{F}2,20.87$  lakh (39.08 per cent of budget provision). No portion of saving was surrendered by the department during the year.
- (ii) In view of saving of  $\stackrel{?}{\stackrel{?}{\stackrel{?}{?}}} 2,20.87$  lakh in the appropriation, obtaining supplementary provision of  $\stackrel{?}{\stackrel{?}{\stackrel{?}{?}}} 1,21.65$  lakh in March 2017 proved injudicious.

(iii) Saving occurred mainly under:

Head		Total appropriation	Actual expenditure (₹ in lakh)	Excess (+) Saving (-)				
2049	Interest Payments							
04	Interest on Loans and Advances from Central Government							
104	Interest on Loans for Non-Plan Schemes							
Non Plan								
58. 004	Interest on loans for modernisa	tion of Police Force [HP]						
	O 4,35.24	5,41.68	3,33.04	(-) 2,08.64				
	$ \begin{array}{cc} O & 4,35.24 \\ S & 1,06.44 \end{array} $							

Augmentation of fund by supplementary provision obtained in March 2017 was stated to be required for payment of interest on loans for Modernisation of Police Force. Reasons for final saving have not been intimated (July 2017).

#### Capital (Voted)

- (i) The grant closed with a saving of ₹ 1,91,14.11 lakh (31.52 per cent of total budget provision). Out of this, department surrendered ₹ 89,86.73 lakh during the year.
- (ii) In view of saving of ₹ 1,91,14.11 lakh in the grant, supplementary provision of ₹ 23,25.92 lakh obtained in March 2017 proved unnecessary.
- (iii) Similar saving of ₹ 2,28,76.49 lakh (42.44 per cent of total budget provision) and ₹ 1,97,67.11 lakh (44.98 per cent of total budget provision) was noticed in the grant during 2015-2016 and 2014-2015 respectively.
- (iv) Saving occurred mainly under:

Head	Total grant	Actual expenditure (₹ in lakh)	Excess (+) Saving (-)
4575	Capital Outlay on other Special Areas Programmes		
60	Others		

800 Other Expenditure

#### Plan STATE PLAN (ANNUAL PLAN & XII TH PLAN)

59. SP007 P.W.(Roads) Sector (Central Share) (BADP)[PL]

No specific reason for surrender of entire budget provision has been intimated (July 2017).

Head		Total grant	Actual expenditure (₹ in lakh)	Excess (+) Saving (-)
4575	Capital Outlay on other Special A	reas Programmes		
60	Others			
800	Other Expenditure			
Plan	STATE PLAN (ANNUAL PLAN &	& XII TH PLAN)		
60. SP004	Social Welfare Sector (Central Share	e) (BADP)[PL]		
	O 60,00.00 R (-) 26,24.22	33,75.78	33,75.78	<b></b>
61. SP005	Irrigation and Flood Control Sector	(Central Share)		
	О 8,00.00	4,34.90	4,34.90	
	O 8,00.00 R (-) 3,65.10			
62. SP009	Road Sector Construction / Strength Jetty (Central Share) (BADP)[PL]	nening of Road, Bridge,	Culvert,	
	O 60,00.00 R (-) 8,81.67	51,18.33	51,18.33	••
	R (-) 8,81.67			
63. SP010	Power Sector- Creation of Energy Se [PL]	ervices (Central Share) (	BADP)	
	O 9,00.00 R (-) 8,02.90	97.10	97.10	••
	R $(-)$ 8,02.90 $\int$			
64. SP011	Health and Family Welfare Sector R (Central Share) (BADP) [PL]	tenovation of Health Cen	atres	
	O 20,00.00 R (-) 17,33.28	2,66.72	2,66.72	••
	R (-) $17,33.28$			

No specific reason for surrender of fund based on actual expenditure in the above sub-heads has been intimated (July 2017).

Head	То	tal grant	Actual expenditure (₹ in lakh)	Excess (+) Saving (-)			
4055	Capital Outlay on Police						
00							
207	State Police						
Plan	STATE PLAN (ANNUAL PLAN & XII	TH PLAN)					
65. SP008	Coastal Security Scheme for Management (Excluding Indo-Pak and Indo-Banglades Assistance Grant )						
	O 11,50.00 R (-) 8,08.66	3,41.34	2,55.31	(-) 86.03			
66. SP015	Raising of Specialized India Reserve Battalion (SIRB) [HP]						
	O 10,00.00 R (-) 17.67	9,82.33	7,50.00	(-) 2,32.33			
4050	·						
	Capital Outlay on Public Works						
	Office Buildings						
	Construction	THE DE AND					
	STATE PLAN (ANNUAL PLAN & XII TH PLAN) Police State Head Quarters Police [HP]						
	O 15,00.00	13,70.70	12,53.24	(-) 1,17.46			
	$ \begin{array}{ccc} O & & 15,00.00 \\ R & & (-) 1,29.30 \end{array} $						
4216	Capital Outlay on Housing						
01	Government Residential Buildings						
107	Police Housing						
	STATE PLAN (ANNUAL PLAN & XII TH PLAN)  Schemes of the Police Housing - Construction of Residential Buildings in respect of ongoing projects [HP]						
	O 46,89.31 R (-) 39,44.13	7,45.18	7,44.20	(-) 0.98			
	-						

Reasons for reduction of fund through re-appropriation/surrender and final saving in the above subheads have not been intimated (July 2017).

	Head	Total grant	Actual expenditure (₹ in lakh)	Excess (+) Saving (-)				
	4055	Capital Outlay on Police						
	00							
	207	State Police						
	Plan	STATE PLAN (ANNUAL PLAN & XII TH PLAN)						
69.		Forensic Science Laboratory under Modernisation of Police Force (State Share) (OCASPS) [HP]						
		O 2,00.00 2,00.00		(-) 2,00.00				
	Reasons for non-utilisation of entire budget provision in the above case have not been intimated (July 2017).							
	4055	Capital Outlay on Police						
	00							
	207	State Police						
	Plan	STATE PLAN (ANNUAL PLAN & XII TH PLAN)						
70.	SP009	Schemes for Modernisation of Police Force (Central Share) (OCASPS) [HP]						
		O 29,77.18 29,77.18	6,51.67	(-) 23,25.51				
71.	SP011	Policing the Megacity of Kolkata under Modernisation of Police Force (Central Share) (OCASPS) [HP]						
70	CD012	O 62,22.82 62,22.82	18,54.52	(-) 43,68.30				
12.	SP012	Policing the Megacity of Kolkata under Modernisation of Police Force (State Share) (OCASPS) [HP]						
		O 19,30.69 19,30.69	4,74.55	(-) 14,56.14				
73.	SP013	Forensic Science Laboratory under Modernisation of Police Force (Central Share) (OCASPS) [HP]						
		O 3,00.00 3,00.00	79.42	(-) 2,20.58				
	4235	Capital Outlay on Social Security and Welfare						
	01	Rehabilitation						
	201	Other Rehabilitation Schemes						
		STATE PLAN (ANNUAL PLAN & XII TH PLAN)						
74.	SP008	Construction of Housing in the District of Coochbehar and in othe Bangladeshi enclaves in India for rehabilitation of returnees from the Indian Enclaves in Bangladesh (OTHER)[PL]	r					
		O 60,00.00 60,00.00	22,47.42	(-) 37,52.58				
		Reasons for saving in the above sub-heads have not been intimated	(July 2017).					

Head		Total grant			Excess (+)			
4055	Capital (	Outlay on Police	expenditure (₹ in lakh)	Saving (-)				
<i>00</i> 207		ice						
<b>Plan</b> 75. SP003	3 Civil Cor	nstruction Work at Re ry, Jalpaiguri and For [HP]	LAN & XII TH PLAN) egional Forensic Science rensic Science Laboratory Head					
	R	1,00.00 (-) 71.97	28.03	••	(-) 28.03			
210		, Education & Traini	ng					
Plan	STATE 1	PLAN (ANNUAL P	LAN & XII TH PLAN)					
76. SP003	Counter 1	Insurgency and Anti	- Terrorism School (CIAT)					
	O	1,00.00						
	R	1,00.00 (-) 51.50	48.50	••	(-) 48.50			
4059	Capital (	Outlay on Public W	orks					
<i>01</i> 051	00	Office Buildings Construction						
<b>Plan</b> 77. SP059	9 Security	related expenditure in	PLAN & XII TH PLAN) In the Naxal affected districts of Paschim Midnapore (HP)					
	O	1,00.00	40.00	••	(-) 40.00			
	R	(-) 60.00 ∫			.,			
			nd through re-appropriation and intimated (July 2017).	non-utilisation of i	residual fund in the			
	(v) Excess occurred mainly under:							
Head			Total grant	Actual expenditure	Excess (+) Saving (-)			
		(₹ in lakh)						
4059	-	utlay on Public Wor	rks					
<i>01</i> 051	Office Buil Construction							
051	Construction	OII						
Plan		•	AN & XII TH PLAN)					
78. SP077	Incomplete (FC) [HP]		nce Commission funded by the S	tate				
	R	13,13.34	13,13.34	16,13.34	+3,00.00			
	excess have not be	en intimated (July						

	Head			Total grant	Actual expenditure (₹ in lakh)	Excess (+) Saving (-)	
	4055	Capital O	utlay on Police				
	00						
	207	State Polic	ee				
	Plan	STATE P	LAN (ANNUAL PI	LAN & XII TH PLAN)			
79.	SP001		on of different Polic tion of Police Force	ce Stations etc. under the scheme for e [HP]			
		O	50,50.00	69,85.91	69,12.72	(-) 73.19	
		R	19,35.91				
80.	SP007		on works under spec 3,00.00 89.42	cial Infrastructure Scheme [HP] 3,89.42	4,59.49	+70.07	
81.	81. SP010 Schemes for Modernisation of Police Force (State Share) (OCASPS) [HP]  O 20,00.00 R 19,99.44 24,31.53 +4,32						
		in the abov	r enhancement/redu e sub-heads have no	action of fund through re-appropriation to been intimated (July 2017).	on/surrender and f	inal saving/excess	
82.	SP016		e and Other Offices				
		S R	23,25.92 10,90.55	34,16.47	26,16.21	(-) 8,00.26	
	Creation of fund by supplementary provision was stated to be required for Establishment charges Directorate and Other offices. Reasons for further enhancement of fund through re-appropriation a final saving have not been intimated (July 2017).						
	4235	Capital O	utlay on Social Sec	eurity and Welfare			
	01	Rehabilita	tion				
	201	Other Reh	abilitation Schemes				
	Plan	STATE P	LAN (ANNUAL PI	LAN & XII TH PLAN)			
83.	SP007	other Bang	gladeshi enclaves in	e in the District of Coochbehar and in India for rehabilitation of returnees angladesh (OTHER)[PL]	1		
		O	40,00.00	40,00.00	62,99.40	+22,99.40	
		Reasons f	for excess in the sub	o-head have not been intimated (July	2017).		

Head	Total grant	Actual expenditure (₹ in lakh)	Excess (+) Saving (-)
4575	Capital Outlay on other Special Areas Programmes		
60	Others		
800	Other Expenditure		
Plan	STATE PLAN (ANNUAL PLAN & XII TH PLAN)		
84. SP029	Grant from Finance Commission (FC) [PL]		
	<b></b>	6,85.00	+6,85.00
	Reasons for incurring expenditure without budget provision l	have not been intimated (J	fuly 2017).
Capital ( Ch	arged)		
	<ul> <li>(i) The appropriation closed with a saving of ₹89.59 lakh (of saving was surrendered by the department during the year.</li> <li>(ii) In view of saving of ₹89.59 lakh in the appropriation, su</li> </ul>		•

Head	Total appropriation	Actual expenditure	Excess (+) Saving (-)
	(₹ in lakh)		

#### 6004 Loans and Advances from the Central Government

in March 2017 proved unnecessary. (iii) Saving occurred mainly under:

01 Non-Plan Loans

800 Other Loans

Non Plan

85. 006 Loans for other Administrative Services :Modernisation of Police Force [HP]

O 3,64.84 2,75.25 (-) 89.59

Reasons for saving in the sub-head have not been intimated (July 2017).

Section and Major Head	Total grant or appropriation	Actual expenditure (₹ in thousand)	Excess (+) Saving (-)
REVENUE -			
Major Head			
2049 Interest Payments			
2216 Housing			
2251 Secretariat-Social S	ervices		
2852 Industries			
Amount surrendered during the year (31 March 2017)	5,36,87	94,75,75	(-) 30,61,12 29,27,73
Charged - Original Supplementary Amount surrendered during the year (31 March 2017)	60,00	27,13	(-) <i>32,87 32,87</i>
CAPITAL -			
Major Head			
•	<b>Section 1 Iedical 2 Iedical 3 Iedical 3 Iedical 3 Iedical 4 Iedical 4 Iedical 4 Iedical 5 Iedical 5 Iedical 6 Iedical 6 Iedical 6 Iedical 6 Iedical 6 Iedical 7 Iedical 6 Iedical 6 Iedical 6 Iedical 6 Iedical 7 Iedical 6 Iedical 7 Iedical 7 Iedical 6 Iedical 7 Iedic</b>		
4216 Capital Outlay on H	lousing		
5452 Capital Outlay on T	ourism		
6003 Internal Debt of the			
Voted - Original 8,5	8,71,93 0,00,00 }	7,11,45,06	(-) 1,57,26,87 1,47,20,60
Charged - Original Supplementary Amount surrendered during the year (31 March 2017)	3,00,00	76,48	(-) 2,23,52 2,23,52
Notes and Comments - Revenue ( Voted )	d with a saving of₹ 30,61.12 lakh (24	.42 per cent of budget provi	sion). Out of the saving

- (i) The grant closed with a saving of ₹ 30,61.12 lakh (24.42 per cent of budget provision). Out of the saving, department surrendered ₹ 29,27.73 lakh during the year.
- (ii) Similar persistent saving was noticed in the grant during the last five years as under :

#### **Savings**

Year	Amount (₹in lakh)	Percentage
2015-2016	24,89.90	21.35
2014-2015	37,51.99	30.41
2013-2014	44,76.83	35.91
2012-2013	30,33.71	27.28
2011-2012	23,98.39	23.42

(iii) Saving occurred mainly under: Actual Excess (+) **Total grant** expenditure Saving (-) Head (₹ in lakh) 2216 Housing 01 Government Residential Buildings 700 Other Housing Non Plan 005 Estate Management Estate Directorate[HO] 1. 47,25.82 (-) 9,32.46 37,93.36 37,67.49 (-)25.87R 2251 Secretariat-Social Services 00 090 Secretariat Non Plan 014 Department of Housing [HO] 5,27.89 (-) 1,26.95 4,00.94 4,04.38 +3.44R Reasons for reduction of fund through re-appropriation/surrender and final saving/excess in the above sub-heads have not been intimated (July 2017). 2852 Industries 08 Consumer Industries 600 Others Plan STATE PLAN (ANNUAL PLAN & XII TH PLAN) 3. SP001 Improvement and Expansion of Mechanised Brick Factory at Palta[HO] O 1,00.00 4.96 4.96 (-) 95.04 R

Reasons for surrender of fund based on actual expenditure in the above sub-head have not been intimated (July 2017).

Head		Total grant	Actual expenditure (₹ in lakh)	Excess (+) Saving (-)
2216	Housing			
80	General			
001	Direction and Administration			
Non Plan				
4. 001	Housing Directorate [HO]			
	O 39,86.47 R (-) 9,71.73	30,14.74	28,65.44	(-) 1,49.30
Plan	Other Expenditure  STATE PLAN (ANNUAL PLAN & Work Charged Establishment[HO]	z XII TH PLAN)		
	O 10,50.00 R (-) 2,10.83	8,39.17	8,46.93	+7.76
2852	Industries			
08	Consumer Industries			
600	Others			
Non Plan				
6. 002	Development and Administration (i) Production [HO]	Directorate of Brick		111.02
	O 4,06.33 R (-) 1,50.57	2,55.76	2,67.58	+11.82
7. 004	Operation and Maintenance [HO] O 7,92.10 R (-) 2,41.53	5,50.57	5,48.57	(-) 2.00
		~ 1 . /	1 1 1 1	.1 1

Reasons for surrender of fund and final saving/excess in the above sub-heads have not been intimated (July 2017).

- Revenue ( *Charged* )

  (i) The appropriation closed with a saving of ₹ 32.87 lakh (54.78 per cent of total provision). Entire portion of saving was surrendered by the department during the year.
  - (ii) Similar persistent saving occurred in the appropriation during the last five years as under:

	Savin	ıg	
Year	Amount (₹in lakh)	Percentage	
2015-2016	57.16	59.54	
2014-2015	65.46	51.95	
2013-2014	94.57	69.54	
2012-2013	7.73	24.73	
2011-2012	64.59	25.33	

(iii) Saving occurred mainly under:

Total Actual Excess (+)
Head appropriation expenditure Saving (-)
(₹ in lakh)

#### 2049 Interest Payments

01 Interest on Internal Debt

200 Interest on Other Internal Debts (Charged)

#### Non Plan

8. 004 Other Items - Loans from Life Insurance Corporation of India [HO]

 $\begin{array}{ccc}
O & & 35.00 \\
R & & (-) 21.48
\end{array}$ 

13.52

13.52

 005 Other Items - Loans from the General Insurance Corporation of India [HO]

O = 25.00 R = (-) 11.39

13.61

13.61

Reasons for surrender of fund based on actual expenditure in the above sub-heads have not been intimated (July 2017).

#### Capital (Voted)

(i) In view of total saving of ₹ 1,57,26.87 lakh (18.10 per cent of budget provision), supplementary provision of ₹ 10,00.00 lakh obtained in March 2017 proved to be unjustified.

(ii) Out of total saving of ₹ 1,57,26.87 lakh, department surrendered ₹ 1,47,20.60 lakh during the year.

(iii) Similar persistent saving was noticed in the grant during the last five years as under:

#### Saving

Year	Amount (₹in lakh)	Percentage
2015-2016	97,51.38	12.58
2014-2015	45,24.55	6.53
2013-2014	1,01,91.13	15.27
2012-2013	2,58,33.49	40.27
2011-2012	4,81,38.55	81.10

(iv) Saving occurred mainly under:

Head

Total grant

Actual

expenditure

Saving (-)

(₹ in lakh)

#### 4216 Capital Outlay on Housing

01 Government Residential Buildings

700 Other Housing

#### Plan STATE PLAN (ANNUAL PLAN & XII TH PLAN)

10. SP001 Construction of Guest House [HO]

Creation of fund by supplementary provision was stated to be required for construction of Guest House. Reasons for enhancement of fund through re-appropriation and non-utilisation of entire supplementary provision in the sub-head have not been intimated (July 2017).

## Grant No. 28 HOUSING

Head	Total grant		Actual expenditure (₹ in lakh)	Excess (+) Saving (-)
4216	Capital Outlay on Housing			
02	Urban Housing			
105	Rental Housing Scheme			
Plan	STATE PLAN (ANNUAL PLAN & XI	I TH PLAN)		
11. SP001	Construction of Houses under Rental Hou Government Employees [HO]	using schemes for State		
	O 42,00.00 R (-) 15,75.25	26,24.75	26,19.90	(-) 4.85
	R $(-)$ 15,75.25 $\int$			
800	Other Expenditure			
Plan	STATE PLAN (ANNUAL PLAN & XI	I TH PLAN)		
12. SP006	Replacement and Renovation of Existing	Housing Estates [HO]		
	O 28,00.00 R (-) 10,68.43	17,31.57	17,31.22	(-) 0.35
	R $(-)$ 10,68.43			
	Reasons for reduction of fund through re		and final saving in t	he above sub-
	heads have not been intimated (July 2017)			
1010				
	Capital Outlay on Medical and Public	Health		
01	Urban Health Services			
200	Other Health Schemes			
	STATE PLAN (ANNUAL PLAN & XI	*		
13. SP001	Construction of Night Shelters within Ho Patient Parties [HO]	spital Compound for		
	$ \begin{array}{ccc} O & & 4,00.00 \\ R & & (-) 92.76 \end{array} $	3,07.24	3,07.24	••
	R $(-)$ 92.76 $\int$			

# Grant No. 28 HOUSING

Head	Tota	grant	Actual expenditure (₹ in lakh)	Excess (+) Saving (-)		
4216	Capital Outlay on Housing					
02	Urban Housing					
105	Rental Housing Scheme					
Plan	STATE PLAN (ANNUAL PLAN & XII T	H PLAN)				
14. SP002	Rental Housing Scheme for Working Wome [HO]	Rental Housing Scheme for Working Women-One room Apartment [HO]				
	O 13,00.00 R (-) 4,64.96	8,35.04	8,35.04			
	R $(-)$ 4,64.96 $\int$					
800	Other Expenditure					
Plan	STATE PLAN (ANNUAL PLAN & XII T	H PLAN)				
15. SP003	Administrative Improvement (a) Construction Residential Complex for Field Officers [HO					
	O 8,00.00 R (-) 4,50.52	3,49.48	3,49.48	••		
	R $(-)$ 4,50.52 $\int$					
5452	Capital Outlay on Tourism					
01	Tourist Infrastructure					
102	Tourist Accommodation					
Plan	STATE PLAN (ANNUAL PLAN & XII T	H PLAN)				
16. SP001	Construction of Motel [HO]					
	O 20,00.00 R (-) 2,62.81	17,37.19	17,37.19			
	R $(-)$ 2,62.81					

Reasons for surrender of fund based on actual expenditure in the above sub-heads have not been intimated (July 2017).

Total grant Actual Excess (+)
Head expenditure Saving (-)
(₹ in lakh)

#### 4216 Capital Outlay on Housing

- 03 Rural Housing
- 789 Special Component Plan for Schedule Caste

#### Plan STATE PLAN (ANNUAL PLAN & XII TH PLAN)

17. SP003 Housing Schemes for Economically Weaker Sections in rural areas for the community belonging to Scheduled Caste Population [RIDF] (RIDF) [HO]

The entire budget provision was surrendered due to non-availability of RIDF scheme under the department.

(v) Excess occurred mainly under:

Total grant Actual Excess (+)
Head expenditure Saving (-)
(₹ in lakh)

#### 4216 Capital Outlay on Housing

- 03 Rural Housing
- 103 Housing Scheme for Economically Weaker Sections of the Community

#### Plan STATE PLAN (ANNUAL PLAN & XII TH PLAN)

18. SP001 Housing Scheme for Economically Weaker Sections of the Community [HO]

4,52,96.33

4,52,95.63

(-)0.70

Reasons for enhancement of fund through re-appropriation and final saving in the sub-head have not been intimated (July 2017).

#### Capital (Charged)

- (i) The appropriation closed with a saving of  $\ref{2,23.52}$  lakh (74.51 per cent of total provision). Entire saving was surrendered by the department during the year.
- (ii) Similar saving was noticed in the appropriation during last three years as under :

	Savir	ng
Year	Amount ( <b>₹in lakh</b> )	Percentage
2015-2016	1,95.43	65.14
2014-2015	66.21	22.07
2013-2014	33.17	8.23

### Grant No. 28 HOUSING

(iii) Saving occurred mainly under:

	Total	Actual	Excess (+)
Head	appropriation	expenditure	Saving (-)
		(₹ in lakh)	

#### 6003 Internal Debt of the State Government

00

103 Loans from Life Insurance Corporation of India

#### Non Plan

19. 002 Loans from Life Insurance Corporation of India [HO]

$$O = 2,50.00$$
 R  $(-) 2,15.32$ 

34.68

34.68

Reasons for surrender of fund based on actual expenditure in the above sub-head have not been intimated (July 2017).

### Grant No. 29 INDUSTRIAL RECONSTRUCTION

Section and Major Head		Total grant or appropriation	Actual expenditure (₹ in thousand)	Excess (+) Saving (-)	
REVE	NUE -				
Major	Head				
2852	Industries				
3451	Secretariat-Economic Ser	vices			
Voted Orig		]		Nil	
•	lementary	•	••	1111	
	unt surrendered during ear (31 March 2017)			Nil	
<b>Charge</b> Orig		]		Nil	
Supp	olementary	}			
	ount surrendered during year (31 March 2017)			Nil	
CAPIT	AL -				
Major					
4858	Capital Outlay on Engin	eering Industries			
4860	Capital Outlay on Consur	ner Industries			
4875	Capital Outlay on Other l	Industries			
4885	Other Capital Outlay on 1	Industries and Minerals			
6004	<b>Loans and Advances from</b>	the Central Government			
6858	<b>Loans for Engineering Inc</b>	dustries			
6860	<b>Loans for Consumer Indu</b>	ıstries			
Voted	_				
Orig				Nil	
Supplementary }		$\int$			
	Amount surrendered during the year (31 March 2017)				
Charge		)			
Orig Sun	olementary	-	••	Nil	
	ount surrendered during	J		Nil	
the	year (31 March 2017)				

#### **Notes and Comments -**

(i)The Industrial Reconstruction Department (Grant no. 29) and The Public Enterprises Department (Grant No.44) have been merged and a new department bearing Grant No. 67 has been created under name and style Public Enterprises and Industrial Reconstruction vide notification No. 849-Home (Cons)-05/2014 dated 15.10.2014 following amendment in the West Bengal Rules of Business vide Notification No. 841-Home (Cons)/R2R (Cons)-05/14 dated 14.10.2014.

(ii) No budget provision either through original/ supplementary budget under Revenue (Voted)/(Charged) and Capital (Voted)/(Charged) was provided under the grant during 2016-17. Accordingly, no expenditure was incurred in the grant.

### Grant No. 30 INFORMATION AND CULTURAL AFFAIRS (All Voted)

Section and Major Head		Total grant	Actual expenditure (₹ in thousand)	Excess (+) Saving (-)
REVEN	NUE -		(X iii tilousaliu)	
Major	Head			
2059	Public Works			
2202	General Education			
2205	Art and Culture			
2220	Information and Publicity			
2235	Social Security and Welfare			
2250	Other Social Services			
2251	<b>Secretariat-Social Services</b>			
Amou		3,85,18,42	3,00,78,00	(-) 84,40,42 Nil

#### **CAPITAL** -

### **Major Head**

- 4059 Capital Outlay on Public Works
- 4202 Capital Outlay on Education, Sports, Art and Culture
- 4220 Capital Outlay on Information and Publicity
- 6220 Loans for Information and Publicity
- 6875 Loans for other Industries

#### Voted -

Original	70,20,75			
Original	70,20,73	70,20,75	18,06,15	(-) 52,14,60
Supplementary	<b></b> ]			
Amount surrendered during	-			Nil
the year (31 March 2017)				

### **Notes and Comments -**

### Revenue (Voted)

- (i) The grant closed with a saving of ₹84,40.42 lakh (21.91 per cent of total budget provision. No portion of saving was surrendered by the department during the year.
- (ii) In view of saving of ₹ 84,40.42 lakh in the grant, supplementary provision of ₹ 50.00 lakh proved unnecessary.

(iii) Saving occurred mainly under:

Head		Total grant	Actual expenditure (₹ in lakh)	Excess (+) Saving (-)
2220	Information and Publicity			
60	Others			
102	Information Centres			
Non Plan				
1. 002	District and Sub-Division Offices [I	[C]		
	O $24,45.72$ R $49.79$	24,95.51	19,47.25	(-) 5,48.26
	Reasons for enhancement of fund th (July 2017).	arough re-appropriation and	final saving have not	been intimated
<b>2205</b> 00	Art and Culture			

Plan STATE PLAN (ANNUAL PLAN & XII TH PLAN)

2. SP031 Setting up of a Kolkata Kala Kendra at Rawdon Square [IC]

Reasons for reduction of fund through re-appropriation and non-utilisation of residual fund have not been intimated (July 2017).

3. SP003 Construction and Renovation of Public Halls [IC]

4. SP057 Lok Prasar Prakalpa [IC]

800 Other Expenditure

Head			Total grant	Actual expenditure (₹ in lakh)	Excess (+) Saving (-)
2220	Informatio	on and Publicity			
01	Films				
800	Other Expe	enditure			
Plan	STATE PI	LAN (ANNUAL PL	AN & XII TH PLAN)		
5. SP003	Film Festiv	vals [IC]			
	O R	12,00.00 }	10,30.77	7,85.00	(-) 2,45.77
60	Others				
101	Advertising	g and Visual Publicit	у		
Non Plan					
6. 001	Advertising	g, Sales and Publicity	y Expenses [IC]		
	0	56.03.12			
	D (	56,03.12 }	52,75.64	45,28.05	(-) 7,47.59
	K (	(-) 3,27. <del>4</del> 0 J			
102	Information	n Centres			
Non Plan					
7. 001	Offices at l	Head Quarters [IC]			
	O	16,42.77 (-) 35.00	16 07 77	12 44 15	() 2.62.62
	R	(-) 35.00	16,07.77	12,44.15	(-) 3,63.62
		or reduction of fund attimated (July 2017).	through re-appropriation and fin	nal saving in the above	e sub-heads have
2205	Art and C	ulture			
00					
	Archaeolog				
			AN & XII TH PLAN)		
8. SP013			[IC]		() 1 00 00
800 <b>Plan</b>	O Other Expe		1,00.00 AN & XII TH PLAN)	<b></b>	(-) 1,00.00
		on of Folk Village			
	O	1,50.00	1,50.00		(-) 1,50.00

	Head			Total grant	Actual expenditure (₹ in lakh)	Excess (+) Saving (-)
	2220	Information	and Publicity			
	01	Films				
	800	Other Expen	nditure			
No	n Plan					
10.	010	Modernisation	on of Studios / Laboratories [I	C]		
		O	92.10	92.10		(-) 92.10
	60	Others				
	106	Field Public	ity			
No	n Plan					
11.	001	Field Inform	nations [IC]			
		O	1,29.93	1,29.93		(-) 1,29.93
		Reasons for non-utilisation of entire budgeted fund in the above cases have not been intimated (July 2017).				timated (July
	2205	Art and Cul	lture			
	00					
	102	Promotion o	f Arts and Culture			
	Plan	STATE PLA	AN (ANNUAL PLAN & XII	TH PLAN)		
12.			Renovation/Regeneration of Ra			( ) 1 72 65
		O	8,00.00	8,00.00	6,26.35	(-) 1,73.65
13.	SP019	[IC]	Renovation of Rathindra Manc		e)	(-) 2,63.00
	GD000	0	3,00.00	3,00.00	37.00	( ) =,05.00
14.	SP020		Documentation, Publication 6			
1.5	SP021	O Training W	1,20.00 orkshop, Seminar, symposium	1,20.00	9.00	(-) 1,11.00
13.	51 021	O	1,60.00	1,60.00	45.55	() 1 14 45
	107		1,00.00	1,00.00	43.33	(-) 1,14.45
		Museums	ARI (ARIRITIAT DE ARI O STEE	THE DE AND		
16			AN (ANNUAL PLAN & XII eological Museum [IC]	IH PLAN)		
10.	51 002	O	2,65.00	2,65.00	1,26.45	(-) 1,38.55

Head		Total grant		Actual expenditure (₹ in lakh)	Excess (+) Saving (-)	
800	Other Expe	enditure		(		
	6 Financial A	STATE PLAN (ANNUAL PLAN & XII TH PLAN)  Financial Assistance to cultural institutions for promotion of drama, music and other cultural activities				
	O	1,00.00	1,00.00	5.40	(-) 94.60	
18. SP007	Awards (fo	or drama, music etc.,) [IC]				
	O	5,00.00	5,00.00	2,50.36	(-) 2,49.64	
19. SP018	Construction	on and Development of Ra	bindra Cultural Instituti	on [IC]		
	O	6,00.00	6,00.00	1,01.80	(-) 4,98.20	
20. SP051	Fairs & Fes	stivals [IC]				
	O	45,00.00	45,00.00	33,77.54	(-) 11,22.46	
2220	Informatio	on and Publicity				
01	Films					
800	Other Expe	enditure				
		LAN (ANNUAL PLAN & tion of Studios/Laboratorie	*			
	O	1,00.00	1,00.00	8.96	(-) 91.04	
60	Others					
102	Information	n Centres				
		LAN (ANNUAL PLAN & sation of Information Network)				
	O	1,80.00	1,80.00	92.21	(-) 87.79	
Reasons for saving in the sub-heads have not been intimated (July 2017).						
2205	Art and Cu	ulture				
00						
102	Promotion	of Arts and Culture				
Non Plan						
23. 020	Rabindra C	Cultural Institutions [IC]				
	O R	3,80.00 (-) 54.83	3,25.17	37.06	(-) 2,88.11	

Reasons for withdrawal of fund through re-appropriation and final saving have not been intimated (July 2017).

### Capital (Voted)

- (i) The grant closed with a saving of ₹ 52,14.60 lakh (74.27 per cent of budget provision).
- (ii) No portion of saving of ₹ 52,14.60 lakh was surrendered by department during the year.
- (iii) Saving occurred mainly under:

()	Total grant	Actual	Excess (+)
Head		expenditure	Saving (-)
		(₹ in lakh)	

#### 4220 Capital Outlay on Information and Publicity

- 01 Films
- 190 Investments in Public Sector and Other Undertakings

#### Plan STATE PLAN (ANNUAL PLAN & XII TH PLAN)

24. SP003 Centenary Buildings [IC]

Reasons for withdrawal of fund through re-appropriation and final saving have not been intimated (July 2017).

### 4202 Capital Outlay on Education, Sports, Art and Culture

04 Art and Culture

800 Other Expenditure

### Plan STATE PLAN (ANNUAL PLAN & XII TH PLAN)

25. SP002 Setting up of West Bengal Tele Academy [IC]

O 9,00.00 9,00.00 .. (-) 9,00.00

Reasons for non-utilisation of entire budgeted fund have not been intimated (July 2017).

#### 4059 Capital Outlay on Public Works

- 01 Office Buildings
- 051 Construction

#### Plan STATE PLAN (ANNUAL PLAN & XII TH PLAN)

26. SP044 Construction of Buildings at Mahajati Sadan and Other Manchas

O 14,65.00 14,65.00 4,91.12 (-) 9,73.88

Head			Total grant	Actual expenditure (₹ in lakh)	Excess (+) Saving (-)
4220	Capital Out	tlay on Information	and Publicity		
60	Others				
101	Buildings				
Plan	STATE PLA	AN (ANNUAL PLAI	N & XII TH PLAN)		
27. SP005	Setting up o	f a New Office Buildi	ing in District [IC]		
	0	6,00.00	6,00.00	3,92.97	(-) 2,07.03
6875	Loans for o	ther Industries			
60	Other Indus	tries			
800	Other Loans	3			
Plan	STATE PLA	AN (ANNUAL PLAI	N & XII TH PLAN)		
28. SP001	Loans to Ba	sumati Corporation			
	O	3,50.00	3,50.00	65.26	(-) 2,84.74
	Reasons for	r saving in above sub-	heads have not been intimated	l (July 2017).	

### **Grant No. 31 INFORMATION TECHNOLOGY AND ELECTRONICS (All Voted)**

Section and Major Head	Total grant	Actual expenditure (₹ in thousand)	Excess (+) Saving (-)
REVENUE - Major Head 2251 Secretariat-Social Services			
Voted - Original 1,68,36,22 Supplementary 6,94,84 Amount surrendered during the year (31 March 2017)	1,75,31,06	1,49,86,12	(-) 25,44,94 12,38,25

#### **CAPITAL** -

### **Major Head**

- 4070 Capital Outlay on other Administrative Services
- 4859 Capital Outlay on Telecommunication and Electronic Industries
- 6859 Loans for Telecommunication and Electronic Industries

Original	14,10,00	14,10,00	12,10,00	(-) 2,00,00
Supplementary	\			
Amount surrendered during				1,80,00
the year (31 March 2017)				

#### **Notes and Comments -**

### Revenue (Voted)

- (i) As the expenditure was less than original grant, supplementary provision of ₹ 6,94.84 lakh proved to be injudicious.
- (ii) Out of total saving of ₹25,44.94 lakh (14.52 per cent of total grant) only an amount of ₹12,38.25 lakh was surrendered by the department during the year.

### **Grant No. 31 INFORMATION TECHNOLOGY AND ELECTRONICS**

(iii) Saving occurred mainly under:

Head			Total grant	Actual expenditure (₹ in lakh)	Excess (+) Saving (-)
2251	Secretariat	-Social Services			
00					
090	Secretariat				
Plan	STATE PL	AN (ANNUAL PLAN & XI	I TH PLAN)		
. SP008	E-Governan	ce and Citizen - Government	t interface (IT)		
	O	8,00.00			
	S	5,35.34 }	14,09.04	11,52.82	(-) 2,56.22
	R	73.70	,	,- · · • <del>-</del>	( ) ,= = !

Augmentation of fund through supplementary provision obtained in March 2017 was stated to be required for Training and Computerisation. Reasons for enhancement of fund by way of reappropriation and final saving have not been intimated (July 2017).

#### 2251 Secretariat-Social Services

00

1.

090 Secretariat

#### Plan STATE PLAN (ANNUAL PLAN & XII TH PLAN)

2. SP010 Arrangement for Video-conference with District Headquarters, Network connection with Districts [IT]

> O 38,39.86 38,39.86 (-) 3,60.14 R

Reasons for reduction of fund by way of surrender/re-appropriation based on actual expenditure have not been intimated (July 2017).

## **Grant No. 31 INFORMATION TECHNOLOGY AND ELECTRONICS**

Head		Total grant	Actual expenditure (₹ in lakh)	Excess (+) Saving (-)
2251	Secretariat-Social Services			
00				
090	Secretariat			
	STATE PLAN (ANNUAL PLAN & XII Promotion of Information Technology bas	ŕ		
	O 94,00.00 R (-) 5,61.66	88,38.34	80,78.34	(-) 7,60.00
4. SP007	Promotion of institutions imparting special Communication & Electronics	lized education in IT,		
	O 10,00.00 R (-) 6,19.98	3,80.02	2,80.02	(-) 1,00.00
092	Other Offices			
Plan	STATE PLAN (ANNUAL PLAN & XII	TH PLAN)		
5. SP001	Expenditure in respect of National Information	atics Centre [IT]		
	$ \begin{array}{ccc} O & & 1,10.00 \\ R & & (-)78.82 \end{array} $	31.18	20.18	(-) 11.00

Reasons for reduction of fund through surrender/re-appropriation and final saving in above sub-heads have not been intimated (July 2017).

## **Grant No. 31 INFORMATION TECHNOLOGY AND ELECTRONICS**

	(iv) Excess occurred mainly	under :		
Head		Total grant	Actual expenditure (₹ in lakh)	Excess (+) Saving (-)
2251	Secretariat-Social Services			
00				
090	Secretariat			
	STATE PLAN (ANNUAL P	· · · · · · · · · · · · · · · · · · ·		
6. SP013	Network connection with Del	lhi and other States [IT]		
	$ \begin{array}{ccc} O & 7,00.00 \\ R & 1,66.84 \end{array} $	8,66.84	8,66.84	<b></b>
Capital ( Vo	(i) In view of saving of ₹ 2,00	0.00 lakh (14.18 per cent of the to mount of ₹ 1,80.00 lakh during th		the grant, the
	(ii) Saving occurred mainly un	nder :		
Head		Total grant	Actual expenditure (₹ in lakh)	Excess (+) Saving (-)
4070	Capital Outlay on other Ad	ministrative Services		
00				
800	Other Expenditure			
	STATE PLAN (ANNUAL P	PLAN & XII TH PLAN)		
7. SP003	Venture Capital Fund [IT]			
	$ \begin{array}{ccc} O & & 2,00.00 \\ R & & (-) & 1,80.00 \end{array} $	20.00		(-) 20.00
		nd and non-utilisation of residual	fund have not been intim	nated (July 2017).

		Total grant or appropriation	Actual expenditure (₹ in thousand)	Excess (+) Saving (-)
REVE	NUE -			
Major				
2049	Interest Payments			
2250	Other Social Services			
2700	Major Irrigation			
2701	Medium Irrigation			
2711	Flood Control and Drainage			
3451	Secretariat-Economic Services	s		
Amore the year original Supple Amore	inal 6,65,09,19 lementary	rigation gation rol Projects	5,95,90,82 94,93,10	(-) 69,18,37 94,96,54 (-) 38,20 93,73,47
Amor the ye	inal $22,16,51,00$ lementary $2,04,75,00$ unt surrendered during ear $(31 \text{ March } 2017)$	24,21,26,00	10,29,65,06	(-) 13,91,60,94 14,18,85,18
Charged - Original Supplementary Amount surrendered during the year (31 March 2017)		1,35,58	89,98	(-) 45,60 45,28

The expenditure in the appropriation excludes  $\ref{20,00}$  thousand (actual  $\ref{20,00,000}$ ) met out of Contingency Fund sanctioned in March 2017 but remained un-recouped till the close of the year.

# Notes and Comments -

Revenue (Voted)

(i) In view of saving of ₹ 69,18.37 lakh (10.40 per cent of budget provision) in the grant, surrender of ₹ 94,96.54 lakh by the department during the year proved injudicious.

(ii) Similar saving was noticed during the last five years as under:

	Savii	ıg
Year	Amount (₹ in lakh)	Percentage
2015-2016	73,36.19	11.83
2014-2015	2,83,55.88	35.60
2013-2014	2,25,65.13	30.00
2012-2013	1,92,09.65	28.25
2011-2012	81,75.76	14.11

(iii) Saving occurred mainly under:

	(III) Saving occurred mainly under:		
Head	Total grant	Actual expenditure (₹ in lakh)	Excess (+) Saving (-)
2701	Medium Irrigation		
80	General		
799 <b>Non Plan</b>	Suspense		
1. 001	Cash Settlement Suspense Accounts [IW] O 5,12.30		
2711	R (-) 5,12.30 Flood Control and Drainage	<b></b>	
01 799	Flood Control Suspense		
<b>Non Plan</b> 2. 001	Cash Settlement Suspense Account[IW] O 1,58.05		
	R (-) 1,58.05		••
03	Drainage		
799 <b>Non Plan</b>	Suspense		
3. 001	Cash Settlement Suspense Accounts[IW]		
	Ο 2,50.28		
	R (-) 2,50.28 }		••

Reasons for surrender of entire budgeted fund in above cases have not been intimated (July 2017).

### 2700 Major Irrigation

01 Mayurakshi Reservoir Project

001 Direction and Administration

#### Non Plan

4. 001 Regular Establishment[IW]

02 Kangsabati Reservoir Project

001 Direction and administration

#### Non Plan

5. 001 Regular Establishment[IW]

I	Head		Total grant	Actual expenditure (₹ in lakh)	Excess (+) Saving (-)
	03	Damodar Valley Project		(\ III Iakii)	
	001	Direction and Administration			
Non	Plan				
6.	001	Direction & Administration[IW]			
		O 84,01.11	70,57.76	71,51.99	+ 94.23
		R (-) 13,43.35			
	04	Teesta Barrage Project (Commercia	ul)		
	001	Direction and Administration			
Non	Plan				
7.	001	Regular Establishment [IW]			
		O 53,06.21	39,68.70	40,54.00	+ 85.30
		R (-) 13,37.51			
	2701 80 001	Medium Irrigation  General  Direction and Administration			
Non	Plan				
8.	001	General Administration			
		O 30,18.75 R (-) 8,18.67	22,00.08	25,10.92	+ 3,10.84
		R $(-)$ 8,18.67			
	•=				
		Flood Control and Drainage			
	03	Drainage			
	001	Direction and Administration			
	Plan				
9.	001	Direction and Administration			

Reasons for reduction of fund by surrender/re-appropriation and final excess in above sub-heads have not been intimated (July 2017).

15,67.75

16,40.76

+73.01

O

R

Head		Total grant	Actual expenditure (₹ in lakh)	Excess (+) Saving (-)
2711	Flood Control and Drainag	ge		
80	General			
004	Research			
Plan	STATE PLAN (ANNUAL	PLAN & XII TH PLAN)		
10. SP003	Model Experiment and Study Damodar areas.[IW]	y of Flood Problems in Trams-		
	O 90.00	67.50	••	(-) 67.50
	O $90.00$ R $(-) 22.50$			
	Research Institute, W.B. O 1,00.00 R (-) 25.00	search and model studies under River 75.00 d and non-utilisation of residual fun		(-) 75.00 ds have not been
2701	<b>Medium Irrigation</b>			
80	General			
001	Direction and Administration	n		
Plan	STATE PLAN (ANNUAL )	PLAN & XII TH PLAN)		
12. SP010	Work Charged Establishmen Irrigation Sector[IW]	nt Cost of I&W Department under		
	O 22,04.00 }	18,73.89	18,73.89	••
	R (-) 3,30.11			

Reasons for surrender of fund based on actual expenditure have not been intimated (July 2017).

(iv) Excess occurred mainly under:

Head		Total grant	Actual expenditure (₹ in lakh)	Excess (+) Saving (-)
2250	Other Social Services			
00				

00

800 Other Expenditure

#### Non Plan

032 Expenditure in connection with Gangasagar Mela [IW] 13.

> O 8,39.99 8,39.99 14,90.18 +6,50.19

Reasons for excess have not been intimated (July 2017).

### 2701 Medium Irrigation

80 General

003 Training

#### Non Plan

001 In-service training, seminars and other programme [IW] 14.

#### 2711 Flood Control and Drainage

01 Flood Control

001 Direction and Administration

### Non Plan

001 General Administration [IW] 15.

Reasons for surrender of fund and final excess have not been intimated (July 2017).

(v) Suspense: The expenditure under Revenue(voted) section of the grant included ₹ (+) 0.00 lakh under the head "Suspense". The minor head "Suspense" is not a final head of account. It accommodates interim transactions for which further operations (generally of payment or adjustment of value) are necessary before the transaction can be considered complete and finally accounted for. The operations in 2016-2017 under the minor head were under the sub-heads (1) Cash Settlement Suspense Account (2) Purchase (3) Stock and (4) Miscellaneous Works Advance.

The transactions under each of the heads are explained below:

- (1) Cash Settlement Suspense Account: The present Cash Settlement Suspense Account embraces debits for which advance payment has been made to Resources Division/Procuring Organisations for procurement of materials. This sub-head is cleared (credited) on receipt of the materials from the concerned Division/ organisation.
- **Purchase:** When materials are received from a supplier or from another division or department either for a specific work or for stock, their value is credited to "Purchase". The cost may per contra be included at once in the accounts of the works or stock when materials are transferred from Suspense "Purchase". When payment is made, the head "Purchase" is debited. The head "Purchase", therefore, shows a negative (credit) balance which indicates that the stores were received but the value thereof was not paid for.
- (3) Stock: This head is debited with all expenditures connected with acquisition of stock of materials and with manufacturing operations relating thereof. It is credited with the value of materials issued to works or sold or otherwise disposed of and the balance represents the book value of materials in stock plus the unadjusted charges, etc. connected with the manufacture.
- (4) Miscellaneous Works Advances: Accommodate (a) sales on credit, (b) expenditure incurred on deposit works in excess of deposit received (c) losses, retrenchment, errors etc. and (d) other items. The balance under this head is cleared by debit to the concerned functional major head.

The transactions during 2016-2017 under the various sub-heads under "Suspense" operated in the grant are given below :

Major Head and Detailed Units		Opening Balance	Debit	Credit	Net Actuals	Closing Balance Debit +
		Debit + Credit (-)		(₹in lakh)	₹in lakh )	
2700	Major Irrigation					
01 799	Mayurakshi Reservoir Proje Suspense	ect				
Non Plan	1					
001	Settlement of Suspense					
40	Account	. 10.01	. 0.00			. 10.01
43 Total	Suspense	+ 19.81 + <b>19.81</b>	+ 0.00 + <b>0.00</b>	+ 0.00 + <b>0.00</b>	+ 0.00 + <b>0.00</b>	+ 19.81 + <b>19.81</b>
1 otai		+ 19.81	+ 0.00	+ 0.00	+ 0.00	+ 19.81
02	Kangsabati Reservoir Proje	pt .				
799	Suspense	J.				
Non Plan	Suspense					
001	Settlement of Suspense					
	Account					
43	Suspense	+ 9.28	+ 0.00	+ 0.00	+ 0.00	+ 9.28
Total		+ 9.28	+ 0.00	+ 0.00	+ 0.00	+ 9.28
Non Plan						
2701	Medium Irrigation					
80	General					
799	Suspense					
Non Plan						
001	Cash Settlement Suspense					
50	Accounts[IW]	+ 40.12	+ 0.00	+ 0.00	. 0.00	+40.12
50 65	Other Charge  Cash Settlement Suspense	(-) 13,42.63	+ 0.00	+ 0.00 + 0.00	+ 0.00 + 0.00	+40.12
75	Purchase	+ 2,13.52	+ 0.00	+ 0.00	+ 0.00	+2,13.52
89	Stock	+ 30,16.62	+ 0.00	+ 0.00	+ 0.00	+30,16.62
90	Miscellaneous Works	+ 85,77.09	+ 0.00	+ 0.00	+ 0.00	+85,77.09
Total	Tringernamed as 11 orns	+ 1,05,04.72	+ 0.00	+ 0.00	+ 0.00	+1,05,04.72
		, , , , ,				, - , - , -
2711	Flood Control and Drainage					
01	Flood Control					
799	Suspense					
Non Plan						
50	Cash Settlement Suspense A	+ 61.27	+ 0.00	+ 0.00	1.0.00	161.27
50 65	Other Charges  Cash Settlement Suspense		+ 0.00	+ 0.00 + 0.00	+ 0.00 + 0.00	+61.27
75	Purchase Purchase	(-) 10,04.97 (-) 57.30	+ 0.00	+ 0.00	+ 0.00	(-)10,04.97 (-)57.30
89	Stock	+ 21,68.12	+ 0.00	+ 0.00	+ 0.00	+21,68.12
90	Miscellaneous Works	+ 1,93.24	+ 0.00	+ 0.00	+ 0.00	+1,93.24
Total	THIS CHARLES OF THE STATE OF TH	+ 13,60.36	+ 0.00	+ 0.00	+ 0.00	+13,60.36
03	Drainage					
799	Suspense					
Non Plan 001	Cash Settlement Suspense Accounts					
50	Other Charges	+ 50.38	+ 0.00	+ 0.00	+ 0.00	+50.38
65	Cash Settlement Suspense	(-)4,35.67	+ 0.00	+ 0.00	+ 0.00	(-)4,35.67
75	Purchase	(-) 19,69.28	+ 0.00	+ 0.00	+ 0.00	(-)19,69.28
89	Stock	+10,75.48	+ 0.00	+ 0.00	+ 0.00	+10,75.48
90	Miscellaneous Works	+28,12.06	+ 0.00	+ 0.00	+ 0.00	+28,12.06
Total		+15,32.97	+ 0.00	+ 0.00	+ 0.00	+15,32.97

### Revenue ( Charged )

(i) Though the appropriation closed with a saving of  $\ref{38.20}$  lakh (0.40 per cent of budget provision) i.e. below 5.00 per cent of total budget provision some remarkable variations were noticed in between budget provision and expenditure in some sub-heads.

(ii) Saving occurred mainly under:

Total Actual Excess (+)
Head appropriation expenditure Saving (-)
(₹ in lakh)

#### 2049 Interest Payments

60 Interest on Other Obligations

701 Miscellaneous

#### Non Plan

16. 010 Interest on Capital Expenditure on Major Irrigation Schemes[IW]

$$\left. \begin{array}{ccc} O & 46,29.88 \\ R & (-) \ 46,29.88 \end{array} \right\} \qquad \qquad .. \qquad \qquad 38,66.82 \qquad \qquad + \ 38,66.82$$

Reasons for surrender of entire provision and final excess have not been intimated (July 2017).

17. 011 Interest on Capital Expenditure on Medium Irrigation Schemes[IW]

Reasons for surrender of fund and final excess have not been intimated (July 2017).

#### 2049 Interest Payments

04 Interest on Loans and Advances from Central Government

104 Interest on Loans for Non-Plan Schemes

#### Non Plan

18. 037 Interest on loans for Flood Control Projects : Loans for emergent Flood protection/Anti-erosion works [IW]

$$O = 1,05.00$$
 $R = (-) 74.56$ 
 $30.44$ 
 $30.44$ 

Reasons for surrender of fund based on actual expenditure have not been intimated (July 2017).

(iii) Excess occurred mainly under:

	Total	Actual	Excess (+)
Head	appropriation	expenditure	Saving (-)
		(₹ in lakh)	

### 2049 Interest Payments

60 Interest on Other Obligations

701 Miscellaneous

#### Non Plan

19. 012 Interest on Capital Expenditure on Flood Control Schemes[IW]

$$\begin{array}{ccc}
O & & 45,00.00 \\
S & & 96.42 \\
R & & (-) 45,00.00
\end{array}$$

Augmentation of fund by supplementary provision obtained in March 2017 was stated to be required for payment of interest on Capital Expenditure on Flood Control Scheme. Reasons for surrender and final excess have not been intimated (July 2017).

96.42

#### Capital (Voted)

- (i) In view of overall saving of ₹ 13,91,60.94 lakh (57.47 per cent of budget provision) in the grant supplementary provision ₹ 2,04,75.00 lakh obtained in March 2017 proved to be unnecessary.
- (ii) Against overall saving of ₹ 13,91,60.94 lakh in the grant, surrender of ₹ 14,18,85.18 lakh proved injudicious.
- (iii) Similar saving was noticed in the grant during last five years as under:

Percentage
58.05
48.00

**Saving** 

54,36.82

+ 53,40.40

 2015-2016
 12,02,98.03
 58.05

 2014-2015
 9,52,30.23
 48.00

 2013-2014
 15,15,46.23
 71.39

 2012-2013
 16,06,98.67
 74.47

 2011-2012
 19,20,74.19
 84.27

**Amount** 

(₹ in lakh)

(iv) Saving occurred mainly under:

Year

	Total grant	Actual	Excess (+)
Head		expenditure	Saving (-)
		(₹ in lakh)	

#### 4711 Capital Outlay on Flood Control Projects

01 Flood Control

103 Civil Works

#### Plan STATE PLAN (ANNUAL PLAN & XII TH PLAN)

20. SP573 Liabilities and committed works of centrally assisted Flood Management Schemes now brought under State Sector [IW]

789 Special Component Plan for Scheduled Castes

#### Plan STATE PLAN (ANNUAL PLAN & XII TH PLAN)

21. SP021 Liabilities and committed works of centrally assisted Flood Management Schemes now brought under State Sector [IW]

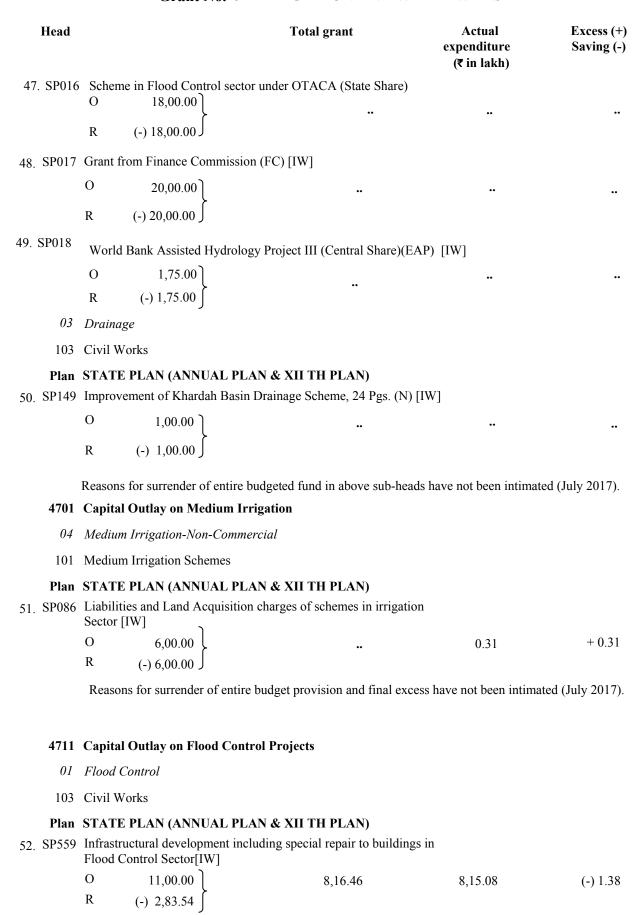
Creation of fund through supplementary provision was stated to be required for liabilities and committed works of centrally assisted Flood Management Schemes. Reasons for surrender of fund and final saving in above sub-heads have not been intimated (July 2017).

Head	Total grant	Actual expenditure (₹ in lakh)	Excess (+) Saving (-)
796	Tribal Areas Sub-Plan		
	STATE PLAN (ANNUAL PLAN & XII TH PLAN)		
22. SP021	Liabilities and committed works of centrally assisted Flood Management Schemes now brought under State Sector [IW]		
	S 22,60.00		
	S 22,60.00 R (-) 22,60.00 "	7,45.80	+ 7,45.80
	Creation of fund through supplementary provisions obtained in		
	for liabilities and committed works of centrally assisted Flood surrender of entire provision and final excess have not been intim		emes. Reasons for
4700	Capital Outlay on Major Irrigation		
06	Major Irrigation Project under Accelerated Irrigation Benefit Programme (AIBP		
001	Direction and Administration		
Plan	STATE PLAN (ANNUAL PLAN & XII TH PLAN)		
23. SP001	Major Irrigation Projects under AIBP (Central Share)		
	O 69,70.00 R (-) 69,70.00		
	R (-) 69,70.00 \\ \tag{"}		
24. SP002	Major Irrigation Projects under AIBP (State Share)		
	$ \begin{array}{ccc} O & 7,75.00 \\ R & (-)7,75.00 \end{array} $		
	R $(-)$ 7,75.00 $\int$		
789	Special Component Plan for Scheduled Castes		
	STATE PLAN (ANNUAL PLAN & XII TH PLAN)		
25. SP001	Major Irrigation Projects under AIBP (Central Share)[IW]		
	O $41,80.00$ R $(-)41,80.00$		
	R $(-)41,80.00$		••
26. SP002	Major Irrigation Projects under AIBP (State Share)[IW]		
	Ο 4,65.00		
	R (-) 4,65.00	••	••

Head	Total grant	Actual expenditure (₹ in lakh)	Excess (+) Saving (-)
796	Tribal Area Sub-Plan	(	
<b>Plan</b> 27. SP001	STATE PLAN (ANNUAL PLAN & XII TH PLAN) Major Irrigation Projects under AIBP (Central Share)[IW]		
	O 28,00.00		
	R (-) 28,00.00	••	••
28. SP002	Major Irrigation Projects under AIBP (State Share)		
	O 3,10.00		
	O $3,10.00$ R $(-)3,10.00$		
07	Irrigation Projects under One time Additional Central Assistance	(OTACA)	
001	Direction and Administration		
	STATE PLAN (ANNUAL PLAN & XII TH PLAN) Schemes in Irrigation sector under OTACA (State Share)(ACA)[	IW]	
	O 10,00.00		
	R $(-) 10,00.00$		
789	Special Component Plan for Scheduled Castes		
Plan	STATE PLAN (ANNUAL PLAN & XII TH PLAN)		
30. SP002	Schemes in Irrigation sector under OTACA (State Share)(ACA)[IO 8,00.00]	W]	
	R (-) 8,00.00	••	••
707	Tailed Area Cale Dlan		
796	Tribal Area Sub Plan		
Plan 31. SP002	STATE PLAN (ANNUAL PLAN & XII TH PLAN) Schemes in Irrigation sector under OTACA (Statel Share)(ACA)	[IW]	
	O 2,00.00 }	••	••
	R $(-)$ 2,00.00		
4701	Capital Outlay on Medium Irrigation		
	Medium Irrigation Projects under AIBP Direction and Administration		
Plan	STATE PLAN (ANNUAL PLAN & XII TH PLAN)		
32. SP001	Medium Irrigation Projects under AIBP (Central Share)(AIBP)[IV	V]	
	O 3,60.00		
	R (-) 3,60.00		

Head	Total grant	Actual expenditure	Excess (+) Saving (-)
789	Special Component Plan for Scheduled Castes	(₹ in lakh)	
<b>Plan</b> 33. SP001	STATE PLAN (ANNUAL PLAN & XII TH PLAN) Medium Irrigation Projects under AIBP (Central Share)(AIBP)[I	W]	
	O 2,70.00 $\mathbb{R}$ (-) 2,70.00	••	
796	Tribal Area Sub-Plan		
Plan	STATE PLAN (ANNUAL PLAN & XII TH PLAN)		
	Medium Irrigation Projects under AIBP (Central Share)(AIBP)[I	W1	
J 51 001		••	
	O $2,70.00$ R (-) $2,70.00$		
4702	Capital Outlay on Minor Irrigation		
00			
796	Tribal Areas Sub-Plan		
Plan	STATE PLAN (ANNUAL PLAN & XII TH PLAN)		
35. SP049	Schemes under Jalatirtha [IW]		
	O 3,06.00	••	
	O 3,06.00 R (-) 3,06.00 $\left.\begin{array}{c} \\ \\ \end{array}$		
4711	Capital Outlay on Flood Control Projects		
01	Flood Control		
001	Direction and Administration		
<b>Plan</b> 36. SP570	STATE PLAN (ANNUAL PLAN & XII TH PLAN) World Bank Assisted Hydrology Project III (Central Share) (EAI [IW]	P)	
	O 8,75.00		
	O $8,75.00$ R (-) $8,75.00$		<b></b>
37. SP571	World Bank Assisted Hydrology Project III (State Share) (EAP)	[IW]	
	O 3,75.00		••
	O 3,75.00 R (-) 3,75.00 $\left.\begin{array}{ccc} & & & & & & & & & & & & & \\ & & & & & $		

Head	Total	grant	Actual expenditure (₹ in lakh)	Excess (+) Saving (-)
103	Civil Works		(\ III IAKII)	
Plan	STATE PLAN (ANNUAL PLAN & XII T	H PLAN)		
38. SP564	Schemes under Flood Management Program (State Share) (AIBP) [IW]	me (FMP) of AI	BP	
	O 1,35,60.00 R (-) 1,35,60.00			
39. SP570	Grant from Finance Commission (FC) [IW]			
	O 70,00.00	••	••	••
	R (-) 70,00.00			
789	Special Component Plan for Scheduled Caste	es		
Plan	STATE PLAN (ANNUAL PLAN & XII TI	H PLAN)		
40. SP017	Grant from Finance Commission (FC) [IW]			
	O 50,00.00		••	
	R (-) 50,00.00	••		••
41. SP018	World Bank Assisted Hydrology Project III ( O 7,00.00	Central Share)(E	EAP) [IW]	••
	R (-) 7,00.00J	••		
42. SP019	World Bank Assisted Hydrology Project III ([IW]	(State Share)(EA	AP)	
	O 3,00.00 R (-) 3,00.00	<b></b>	·	
Plan	Tribal Areas Sub-Plan  STATE PLAN (ANNUAL PLAN & XII To Schemes under Flood Management Program		Share)	
	(AIBP) [IW]			
	O 22,60.00 }	••		••
	R $(-)$ 22,60.00 $\int$			
44. SP013	Schemes under Flood Management Programm O 60,00.00	ne (FMP)(Centr	al Share) (AIBP) [IW]	
	R (-) 60,00.00	••	••	••
45. SP014	Schemes in Flood Control Sector under Spec O 2,81.25	ial BRGF(Centra	al Share)(BRGFS) [IW]	
	R (-) 2,81.25	••		••
46. SP015	Scheme in Flood Control sector under OTAG O 2,00.00	CA (Central Shar	re)(ACA)[IW]	
	R (-) 2,00.00	••	<b></b>	••



<b>Head</b> 789	Special Component Plan for Schedul	Total grant	Actual expenditure (₹ in lakh)	Excess (+) Saving (-)		
	STATE PLAN (ANNUAL PLAN & Schemes sanctioned under NABARI Sector(RIDF)[IW]	· ·				
	O 56,00.00 R (-) 31,52.50	24,47.50	27,93.86	+ 3,46.36		
796	Tribal Areas Sub-Plan					
Plan	STATE PLAN (ANNUAL PLAN &	& XII TH PLAN)				
54. SP002	Schemes sanctioned under NABARI	D in Flood Control (RIDI	F)[IW]			
	O 14,00.00 }	7.31	6,99.90	+ 6,92.59		
	R (-) 13,92.69					
4700	have not been intimated (July 2017)  Capital Outlay on Major Irrigation					
01	Mayurakshi Reservoir Project					
800	Other Expenditure					
Plan	STATE PLAN (ANNUAL PLAN &	& XII TH PLAN)				
55. SP001	Special Repair to Mayurakshi Reserv	voir Project[IW]				
	$ \begin{array}{ccc} O & & 8,00.00 \\ R & & 5,21.17 \end{array} $	2,78.83	2,78.83			
800 <b>Plan</b>	Kangsabati Reservoir Project Other Expenditure STATE PLAN (ANNUAL PLAN & Special Repair to Kangsabati Reservo					
	O 7,00.00 }					
	R (-) 2,88.26	4,11.74	4,11.74			
	Damodar Valley Project Other Expenditure					
<b>Plan</b> 57. SP001	STATE PLAN (ANNUAL PLAN & Special Repair to Barrage & Irrigatio		alley Project[IW]			
	O 10,00.00					
	R (-) 3,97.98	6,02.02	6,02.02			

Head		Total grant	Actual expenditure (₹ in lakh)	Excess (+) Saving (-)
04	Teesta Barrage Project			
800	Other Expenditure			
Plan	STATE PLAN (ANNUAL PLAN &	XII TH PLAN)		
58. SP001	Works for Teesta Barrage Project[IW]			
	O 9,00.00 R (-) 3,76.59	5,23.41	5,23.41	
	General Other Expenditure			
	STATE PLAN (ANNUAL PLAN & Infrastructure development including s Irrigation Sector(ACA)[IW]  O 5,00.00			
	R (-) 1,36.13	3,63.87	3,63.87	
4701	Capital Outlay on Medium Irrigation	n		
04	Medium Irrigation-Non-Commercial			
101	Medium Irrigation Schemes			
Plan	STATE PLAN (ANNUAL PLAN &	XII TH PLAN)		
60. SP096	Special Repair to Completed Medium	Irrigation Schemes[IW]		
	O 5,00.00	53.35	53.35	••
	O 5,00.00 R (-) 4,46.65			
4702	Capital Outlay on Minor Irrigation			
00				
789	Special Component Plan for Schedule	ed Castes		
Plan	STATE PLAN (ANNUAL PLAN &	XII TH PLAN)		
61. SP036	Schemes under Jalatirtha [IW]			
	O 11,22.00	9,73.91	9,73.91	
	$ \begin{array}{ccc} O & & 11,22.00 \\ R & & (-) 1,48.09 \end{array} $			

Head		Total grant	Actual expenditure (₹ in lakh)	Excess (+) Saving (-)		
4711	Capital Outlay on Flood Control Projects					
01 001 <b>Plan</b> 62. SP568		UAL PLAN & XII TH PLAN) trol Sector under OTACA (Central Share)(Ao	CA)[IW]			
	R (-) 7,20.95	2,79.05	2,79.05	••		
63. SP569	Schemes in Flood Con O 90,00.00	trol Sector under OTACA (State Share)(ACA	A) [IW]			
	R (-) 22,12.44.	67,87.56	67,87.56	••		
103 <b>Plan</b> 64. CN002	Civil Works CENTRAL SECTOR River Management Ac O 90,00.00	tivities and Works related to Border Areas[I	W]			
	R (-) 64,65.35.	25,34.65	25,34.65	••		
	North Bengal Flood Co O 18,65.00	16,66.80	trol Schemes[IW]			
66 SP007	R (-) 1,98.20. Anti-erosion Schemes	) at different location in Sundarbans area,24- p	arganas(S)[IW]			
	O 4,00.00 R (-) 1,00.15.		2,99.85			
67. SP455	Liabilities and land ac sectors[IW]	quisition charges for schemes in flood contro	1			
	O 10,00.00 R (-) 4,91.37	5,08.63	5,08.63	••		
68. SP475	* * * *	der NABARD RIDF[IW]				
	O 70,00.00	51,52.41	51,52.41	••		
69. SP545	R (-) 18,47.59. Flood Control Scheme O 12,00.00	s on different rivers in Uttar & Dakshin Dina	njpur Districts			
	R (-) 3,02.45.		8,97.55	••		
70. SP546 Improvement of Mahananda / Fulhar Embankment including provision of inspection path and construction of sluices in Malda District[IW]			sion of			
	O 8,00.00	5,94.72	5,94.72	••		
71. SP548	R (-) 2,05.28. Raising, strengthening	and improvement of embankments on				
		shidabad and Nadia[IW] )				
	R (-) 3,57.92.	10,42.08	10,42.08	••		
	( ) 3,31.72.					

Head		Total grant	Actual expenditure (₹ in lakh)	Excess (+) Saving (-)		
72. SP553	Raising & Strengthening of embankment and other flood protection schemes in Burdwan and Hooghly under Damodar Irrigation Circle					
	O 2,50.0	0				
	O 2,50.0 R (-) 81.7	1,68.29	1,68.29			
73. SP554		ening of embankment and other flood prote & Howrah under Western Circle [IW]	ective			
	O 6,00.0	0 4,48.63	4,48.63	••		
	O 6,00.0 R (-) 1,51.3	7	,			
74. SP555	Raising, strengthening and Improvement of embankment along with other bank protection works in North & South 24-Parganas under Eastern Circle[IW]					
	O 5,00 R (-) 1,26.	3,73.72	3,73.72			
	R (-) 1,26.	28 ]				
75. SP561	Improvement of em	bankments through Tie-ups with NREGS				
	O 5,00	60.06	60.06	••		
	O 5,00 R (-) 4,39	94				
76. SP562		ood Damaged Infrastructures[IW]				
	O 1,00,00	88,05.07	88,05.07			
	R (-) 11,94.	00.03.07	00,03.07	••		
77. SP565	Schemes under Flood Management Programme (FMP) of AIBP (Central Share) (AIBP) [IW]					
	O 3,60,00		54,41.97	••		
	R (-) 3,05,58	.03				
78. SP566						
	O 15,00	00				
	R (-) 9,98.	5,01.09	5,01.09	••		

Head	Total grant	Actual expenditure (₹ in lakh)	Excess (+) Saving (-)		
789	Special Component Plan for Scheduled Castes				
Plan	STATE PLAN (ANNUAL PLAN & XII TH PLAN)				
79. SP001	1 Execution of Flood Control Schemes under NBFCC				
	O $7,17.00$ R $(-) 1,89.05$ 5,27.95	5,27.95			
80. SP012	Schemes under Flood Management Programme (FMP)(State Share) (AIBP) [IW]				
	O $67,80.00$ R $(-) 39,12.09$ $28,67.91$	28,67.91	••		
81. SP013	3 Schemes under Flood Management Programme (FMP)(Central Share) (AIBP) [IW]				
	O 1,80,00.00				
	O 1,80,00.00 R (-) 1,48,39.84 31,60.16	31,60.16			
82. SP014	Schemes in Flood Control Sector under Special BRGF (Central Share)(BRGFS)[I W]				
	O 7,18.75 R (-) 5,52.34	1,66.41			
83. SP016	Scheme in Flood Control sector under OTACA (State Share)(ACA)[IW]				
	O 72,00.00 R (-) 26,56.73 45,43.27	45,43.27			
796	Tribal Areas Sub-Plan				
Plan	STATE PLAN (ANNUAL PLAN & XII TH PLAN)				
84. SP001	1 Execution of Flood Control Schemes under NBFCC				
	O 3,29.00 $\left.\begin{array}{ccc} O & & & & & \\ C & & & & \\ C & & & & \\ C & & & &$	2,36.98	<b></b>		

Head	Total grant	Actual expenditure (₹ in lakh)	Excess (+) Saving (-)		
103 <b>Plan</b> 85. SP107	Drainage Civil Works STATE PLAN (ANNUAL PLAN & XII TH PLAN) Dredging of drainage channels including purchase of new machinery and equipment O 75,15.00 R (-) 18,99.41	56,15.59			
86. SP231	Re-excavation of Tolly Nullah including dredging & manual excavation and lining, Sourh 24-Parganas[IW]  O 15,00.00  12,75.00	12,75.00			
87. SP257	R (-) 2,25.00J  Scheme sanction under NABARD RIDF-IV[IW]				
88. SP282	4,00.00 R (-) 2,23.43 Replacement of Timber Bridges on Drainage Channel by RCC	1,76.57			
	Bridges in Howrah, Hooghly and Midnapore[IW] O 25,00.00 R (-) 7,11.64	17,88.36			
89. SP308	Construction of RCC Bridges at North & South 24-Parganas Districts under Greater Calcutta Drainage Circle [IW]  O 4,00.00 R (-) 2,07.19	1,92.81			
90. SP309	Reconstruction of RCC Steel Bridges in Kolkata, North & South 24-Parganas Districts under Metropolitan Drainage Circle [IW]  O 4,00.00 2,98.19 R (-) 1,01.81	2,98.19			
91. SP310	Drainage Schemes including Construction/ Remodelling of Sluices in North & South 24-Parganas Districts under Eastern Circle and Greater Calcutta Drainage Circle [IW]				
	R (-) 5,73.94 7,26.06	7,26.06			
92. SP318	Development of assets by architectural upliftment including beautification of canal banks and reiver embankments	5.60.70			
	O $7,50.00$ R $(-)1,87.50$ 5,62.50	5,62.50			
	Decrease for surrender of find board on actual expanditure in t	ha ahaya sub baada	have not been		

Reasons for surrender of fund based on actual expenditure in the above sub-heads have not been intimated (July 2017).

### Grant No. 32 IRRIGATION AND WATERWAYS

(v) Excess occurred mainly under:

Head	Total grant	Actual expenditure (₹ in lakh)	Excess (+) Saving (-)
4711	Capital Outlay on Flood Control Projects		
01	Flood Control		
103	Civil Works		
Plan	STATE PLAN (ANNUAL PLAN & XII TH PLAN)		
93. SP572	Scheme under the 13th Finance Commission funded by State	e [IW]	
		23,50.51	+23,50.51
03	Drainage		
103	Civil Works		
Plan	STATE PLAN (ANNUAL PLAN & XII TH PLAN)		
94. SP316	State Share of Schemes under JNNURM Funding (JNURM) [Central : State= 35:65]	[IW]	

Reasons for incurring expenditure without budget provision in above cases have not been intimated (July 2017). Sub-head at Sl. No. 93 attracts the criteria of New Services.

5,32.31

+5,32.31

#### Grant No. 32 IRRIGATION AND WATERWAYS

Head		Total grant	Actual expenditure (₹ in lakh)	Excess (+) Saving (-)
4700	Capital Outlay on Major Irrigat	tion		
80	General			
789	Special Component Plan for Sche	duled Castes		
Plan	STATE PLAN (ANNUAL PLAN	N & XII TH PLAN)		
95. SP001	Schemes under Rural Infrastructur	re Development Fund		
	O 38,40.00			
	R $10,38.95$	48,78.95	45,91.29	(-) 2,87.66

Reasons for enhancement of fund through re-appropriation and final saving have not been intimated (July 2017).

#### 4701 Capital Outlay on Medium Irrigation

- 04 Medium Irrigation-Non-Commercial
- 101 Medium Irrigation Schemes

#### Plan STATE PLAN (ANNUAL PLAN & XII TH PLAN)

96. SP097 Schemes under RKVY in Medium Irrigation Sector (RKVY) [IW]

Reasons for surrender of fund and final excess have not been intimated (July 2017).

(v) Suspense:

No expenditure was made in Capital (voted) grant under the head "Suspense" during the year. The head accommodates interim transaction for purchase and supply of materials for construction and maintenance works of the Public Works Department. The nature and accounting procedures of "Suspense" transactions have been explained in note (v) under the Revenue (voted) section of Grant No. 32 – IRRIGATION AND WATERWAYS.

The transactions under the various sub-heads of "Suspense" are given below:

Major Hea Detailed U		Opening Balance Debit + Credit (-)	Debit	Credit (₹ in lakh)	Net Actuals	Closing Balance Debit + Credit (-)
4700	Capital Outlay on					
0.4	Major Irrigation					
04	Teesta Barrage					
	Project					
799	Suspense					
Plan	State Plan (Annual					
	Plan and Eleventh					
	Plan)					
	Cash Settlement					
SP001	Suspense Accounts					
75	Purchase	+1,21.60	+ 0.00	+ 0.00	+0.00	+1,21.60
Total		+ 1,21.60	+ 0.00	+ 0.00	+ 0.00	+ 1,21.60

#### Grant No. 32 IRRIGATION AND WATERWAYS

#### Capital (Charged)

- (i) In view of overall saving of  $\overline{\checkmark}45.60$  lakh (33.63 per cent of total appropriation), supplementary provision of  $\overline{\checkmark}53.83$  lakh proved to be excessive.
- (ii) Out of total saving of  $\ref{45.60}$  lakh in the appropriation, department surrendered  $\ref{45.28}$  lakh during the year.
- (iii) Similar saving of ₹37.32 lakh (27.83 per cent of budget provision) and ₹38.87 lakh (48.53 per cent of budget provision) was noticed in the appropriation during 2014-2015 and 2015-2016 respectively.
- (iv) Saving occurred mainly under:

Head Total Actual Excess (+)
appropriation expenditure Saving (-)
(₹ in lakh)

6004 Loans and Advances from the Central Government

01 Non-Plan Loans

800 Other Loans

Non Plan

97. 011 Loans for Irrigation, Navigation, Flood control and Drainage Projects (i) Emergent Flood Protection/Anti Erosion Works (IW)

 $\begin{array}{ccc}
O & & & 81.75 \\
R & & & (-) & 45.28
\end{array}$ 

36.47

36.47

Reasons for surrender of fund based on actual expenditure have not been intimated (July 2017).

297

#### **Grant No. 33 CORRECTIONAL ADMINSTRATION (All Voted)**

	and Major Head	Total grant	Actual expenditure (₹ in thousand)	Excess (+) Saving (-)
REVE				
Major	Head			
2052	Secretariat-General Services			
2056	Jails			
2058	Stationery and Printing			
2059	Public Works			
Voted				
Origi	inal 2,22,06,81	2,28,88,44	2,14,76,69	(-) 14,11,75
Supp	elementary $6,81,63$	2,20,00,11	2,11,70,09	()11,11,70
	unt surrendered during ear (31 March 2017)			39,84,17

#### **CAPITAL**

#### **Major Head**

4059 Capital Outlay on Public Works

4216 Capital Outlay on Housing

#### Voted

Original	19,56,99	19,56,99	18,10,51	(-) 1,46,48
Supplementary	<b>.</b> ∫	17,50,77	10,10,51	( ) 1, 10, 10
Amount surrendered during				2,11,05
the year (31 March 2017)				

#### **Notes and Comments**

#### Revenue (Voted)

- (i) In view of saving of ₹ 14,11.75 lakh (6.17 per cent of total budget provision) in the grant, supplementary provision of ₹ 6,81.63 lakh proved to be unnecessary.
- (ii) The department surrendered an amount of ₹ 39,84.17 lakh which is greater than the saving amount of ₹ 14,11.75 lakh.

(iii) Saving occurred mainly under:

]	Head		Total grant	Actual expenditure (₹ in lakh)	Excess (+) Saving (-)
	2056	Jails			
	00				
	101	Jails			
Non	Plan				
1.	001	Presidency Correctional Home [JL]			
		O 20,04.91 R (-) 11,87.86	8,17.05	8,45.47	+ 28.42
		R (-) 11,87.86 J			
2.	003	District Correctional Homes [JL]			
		O 54,62.93			
		O 54,62.93 R (-) 7,88.50	46,74.43	53,65.66	+ 6,91.23
2	004	Culaidiana Camadianal Hana [H]			
3.	004	Subsidiary Correctional Home [JL]			
		O 33,88.70 R (-) 5,83.66	28,05.04	30,58.11	+ 2,53.07
		(-) 3,03.00			

Reasons for reduction of fund by way of re-appropriation/surrender and final excess in the above subheads have not been intimated (July 2017).

#### 2058 Stationery and Printing

00

102 Printing, Storage and Distribution of Forms

#### Non Plan

4. 001 Press and Forms Department

Reasons for reduction of fund through surrender and final excess have not been intimated (July 2017).

Head		Total grant	Actual expenditure (₹ in lakh)	Excess (+) Saving (-)
2056	Jails			
00				
101	Jails			
Non Plan				
5. 009	Wages to the convicts sentenced un	nder rigorous imprisonmen	t [JL]	
	O 7,10.33 R (-) 3,15.58	3,94.75	3,94.75	
800	Other Expenditure			
Non Plan				
6. 003	Charges for Police Custody			
	O 1,53.29 R (-) 81.07	72.22	72.22	
	Reasons for surrender based on act (July 2017).	ual expenditure in the abo	ove cases have not beer	n intimated

**2056** Jails

00

800 Other Expenditure

Plan STATE PLAN (ANNUAL PLAN & XII TH PLAN)

7. SP002 Miscellaneous Development Works [JL]

$$\begin{array}{ccc}
O & & 14,20.00 \\
R & & (-) 2,57.78
\end{array}$$
11,62.22

Reasons for surrender/re-appropriation of fund based on actual expenditure have not been intimated (July 2017).

(iv) Excess occurred mainly under:

(-) 2.34

Head		Total grant	Actual expenditure (₹ in lakh)	Excess (+) Saving (-)
2056	Jails			
00				
001	Direction and Administration			
Non Plan				
8. 001	Superintendence			
	O 2,89.62			
	S 6,81.47 }	9,68.75	13,00.07	+ 3,31.32

Augmentation of fund through supplementary provision obtained in March 2017 was stated to be required for establishment charges. Reasons for reduction of fund by way of surrender/reappropriation and final excess have not been intimated (July 2017).

**2056** Jails

R

00

101 Jails

Non Plan

9. 002 Central Correctional Homes [JL]

O 
$$66,15.70$$
 R  $(-)4,80.31$   $61,35.39$   $73,78.22$   $+12,42.83$ 

Reasons for reduction of fund by way of re-appropriation/surrender and final excess have not been intimated (July 2017).

#### Capital (Voted)

- (i) The grant closed with a saving of ₹ 1,46.48 lakh (7.48 per cent of budget provision).
- (ii) Against the saving amount of ₹ 1,46.48 lakh a sum of ₹ 2,11.05 lakh which is larger than the saving amount was surrendered by the department during the year.

(iii) Saving occurred mainly under:

Head		Total grant	Actual expenditure (₹ in lakh)	Excess (+) Saving (-)	
4216	<b>Capital Outlay on Housing</b>				
01	Government Residential Buildings				
106	General Pool Accommodation				
Plan	STATE PLAN (ANNUAL PLAN & X	(II TH PLAN)			
10. SP028	Construction of Quarters / Barracks for Different Jails [JL] $$	Officers and Staff in			
	$ \begin{array}{ccc} O & & 3,00.00 \\ R & & (-) 2,36.05 \end{array} $	63.95	63.95	••	
	Reasons for surrender/re-appropriation of fund based on actual expenditure have not been intimated (July 2017).  (iv) Excess occurred mainly under:				
Head		Total grant	Actual expenditure (₹ in lakh)	Excess (+) Saving (-)	
4059	Capital Outlay on Public Works				
60	Other Buildings				
051	Construction				
	STATE PLAN (ANNUAL PLAN & X Construction of Correctional Home	III TH PLAN)			
	O $10,00.00$ R $1,37.41$	11,37.41	12,01.99	+ 64.58	

Reasons for enhancement of fund by re-appropriation and final excess have not been intimated (July 2017).

302

Section :	and Major Head NUE -	Total grant or appropriation	Actual expenditure (₹ in thousand)	Excess (+) Saving (-)	
Major 1	Head				
2014	Administration of Justice				
2029 2052	Land Revenue Secretariat-General Services				
2059	Public Works				
2070	Other Administrative Services				
2216	Housing				
2235	Social Security and Welfare				
3454	<b>Census Surveys and Statistics</b>				
Voted -					
Orig	inal 4,64,12,67	4,64,79,97	4,42,10,19	(-) 22,69,78	
Supp	inal $4,64,12,67$ blementary $67,30$	4,04,77,77	7,72,10,17	(-) 22,03,70	
	ount surrendered during year (31 March 2017)			Nil	
Charg	red -				
Origin	nal 1,16,60,97	1,17,36,48	1,07,43,38	(-) 9,93,10	
Amo	olementary 75,51 sount surrendered during year (31 March 2017)			Nil	
Major	Head				
4059	Capital Outlay on Public Worl	ks			
4216	Capital Outlay on Housing				
Voted Orig		1,00,59,85	71,20,54	(-) 29,39,31	
Supp	Supplementary \int				
	ount surrendered during year (31 March 2017)			4,38,53	
TAT ↓	1.0				

### **Notes and Comments -**

- Revenue( Voted )

  (i) Though the grant closed with a saving of ₹ 22,69.78 lakh (4.88 per cent of budget provision) which is less than 5.00 per cent, some remarkable variation is noticed in some sub-heads during the year.
  - (ii) In view of overall saving of ₹ 22,69.78 lakh, supplementary provision of ₹ 67.30 lakh in March 2017 proved excessive.
  - (iii) Similar saving was observed in the grant during last five years as under:

	Savi	ing
Year	Amount (₹ in lakh)	Percentage
2015-2016	81,59.80	17.21
2014-2015	1,38,36.04	27.43
2013-2014	1,02,65.32	22.70
2012-2013	93,90.65	21.27
2011-2012	89,12.18	21.99

(iv) Saving occurred mainly under:

Head		Total grant	Actual expenditure (₹ in lakh)	Excess (+) Saving (-)
2014	Administration of Justice			
00				
114	Legal Advisers and Counse	els		
Non Plan				
1. 002	Legal Remembrancer [JD]			
	O 23,57.44	23,58.80	21,39.46	(-) 2,19.34
	R 1.36			

#### 2052 Secretariat-General Services

00

090 Secretariat

#### Non Plan

2. 009 Judicial Department [JD]

O 6,42.16
R 9.58

6,51.74 4,52.65 (-) 1,99.09

Reasons for enhancement of fund through re-appropriation and final saving have not been intimated (July 2017).

#### 2014 Administration of Justice

00

800 Other Expenditure

#### Non Plan

3. 009 West Bengal Advocates Welfare Corporation [JD]
 O 1,49.35 1,49.35 .. (-) 1,49.35

Reasons for non-utilisation of entire budgeted fund have not been intimated (July 2017).

]	Head		Total grant	Actual expenditure (₹ in lakh)	Excess (+) Saving (-)		
	2014	Administration of Justice					
	00						
	107	Presidency Magistrate's Courts					
Non	. Plan	, ,					
4.		Presidency Magistrates [JD]					
		O 7,73.13	7,72.42	6,46.80	(-) 1,25.62		
		R $(-) 0.71 \int$			,,,,		
		Reasons for reduction of fund by w (July 2017).  Administration of Justice	vay of re-appropriation and f	ĭnal saving have not	been intimated		
	00						
		Civil and Session Courts					
Nor	Plan	Civil and Session Courts					
5.		Civil and Sessions Courts[JD]					
		O 1,70,45.01	1,70,45.01	1,68,96.61	(-) 1,48.40		
6.	002	Process and Serving Establishment	[JD]				
		O 17,54.03	17,54.03	15,48.47	(-) 2,05.56		
7.	004	City Civil and Sessions Courts [JD]					
0	005	O 11,09.51  Judicial Magistrates' Courts[JD]	11,09.51	9,84.68	(-) 1,24.83		
8.	003	O 81,46.06	01.46.06	77.91.02	() 2 (5 04		
9.	006	Process serving Establishment of Ju	81,46.06 adicial Magistrates' Courts [JI	77,81.02 D]	(-) 3,65.04		
		O 4,99,44	4,99.44	1,69.97	(-) 3,29.47		
10.	015	Establishment of Fast Track Court[.	· ·	2,02.0	( ) 3,23		
		O 36,01.28	36,01.28	29,34.98	(-) 6,66.30		
11.	016	Establishment of Court Manager un Commission [JD]	nder the Grant from Finance				
		O 1,24.21	1,24.21	15.00	(-) 1,09.21		
	114	4 Legal Advisers and Counsels					
	Plan						
12.	003	Government Pleader and Public Pro					
		O 21,85.86	21,85.86	18,63.07	(-) 3,22.79		

Hea		ther Expend	liture	Total grant	Actual expenditure (₹ in lakh)	Excess (+) Saving (-)
Non Pl	lan					
13.	006 A					
	C	)	4,07.72	4,07.72	1,27.22	(-) 2,80.50
Pl	lan S'	TATE PLA	AN (ANNUAL PLAN &	& XII TH PLAN)		
14. SP007 Training of Judicial Officers / Public Prosecutors / Assistant Public Prosecutors [JD]						
	C	)	2,90.15	2,90.15	47.11	(-) 2,43.04

#### 2059 Public Works

01 Office Buildings

051 Construction

#### Plan STATE PLAN (ANNUAL PLAN & XII TH PLAN)

15. SP001 Administration of Justice (JD)

O 13,00.00 13,00.00 9,52.97 (-) 3,47.03

Reasons for saving in the above sub-heads have not been intimated (July 2017).

(v) Saving mentioned above was partly counter-balanced by excess mainly under :

Head	To	tal grant	Actual expenditure (₹ in lakh)	Excess (+) Saving (-)
2014	Administration of Justice			
00				
102	High Court			
Non Plan				
16. 003	Appellate Side[JD]			
	O 5.00	5.00	5,21.68	+5,16.68
800	Other Expenditure			
	STATE PLAN (ANNUAL PLAN & XII			
17. SP006	Computerisation in the Court Buildings un to Development of Infrastructural Facilities			
	O 2,50.00	2,50.00	3,37.58	+87.58
	easons for excess in the above sub-heads h	nave not been intim	nated (July 2017).	
	Administration of Justice			
00	W. L. C.			
	High Court	THE DY AND		
	e-Court project (Central Share) (OTHER)	· · · · · · · · · · · · · · · · · · ·		
16. 51 001	e court project (contait share) (0111210)		12,14.00	+12,14.00
			12,14.00	12,14.00
2059	Public Works			
01	Office Buildings			
	Machinery and Equipment			
	STATE PLAN (ANNUAL PLAN & XII	TH PLAN)		
	West Bengal Judicial Academy [JD]			
		••	2,20.00	+2,20.00

Total grant Actual Excess (+)
Head expenditure Saving (-)
(₹ in lakh)

#### 2235 Social Security and Welfare

60 Other Social Security and Welfare Programmes

200 Other Programmes

#### Non Plan

20. 078 Grant for Training of Mediators / Conciliators and Capacity Buildings

·· 3,04.50 +3,04.50

Reasons for incurring expenditure without budget provision in the above sub-heads have not been intimated (July 2017). The sub-head at Sl. No. 19 attracts the criteria of New Services.

#### Revenue ( Charged )

- (i) In view of saving of  $\stackrel{?}{\stackrel{?}{?}} 9.93.10$  lakh (8.46 per cent of budget provision) in the appropriation supplementary provision of  $\stackrel{?}{\stackrel{?}{?}} 75.51$  lakh proved unnecessary
- (ii) No portion of saving of ₹9,93.10 lakh was surrendered by the department during the year.
- (iii) Similar saving was noticed during the last three years as under:

	Sav	ing
Year	Amount (₹ in lakh)	Percentage
2015-2016	7,81.06	7.37
2014-2015	14,95.11	13.43
2013-2014	24,32.18	21.53

(iv) Saving occurred mainly under:

Hand	Total	Actual	Excess (+)
Head	appropriation	expenditure	Saving (-)
		(₹ in lakh)	

#### 2014 Administration of Justice

00

102 High Court

#### Non Plan

21. 001 Judges [JD]

Augmentation of fund through supplementary provision obtained in March 2017 was stated to be required for establishment charges. Reasons for final saving have not been intimated (July 2017).

Head	l		Total appropriation	Actual expenditure (₹ in lakh)	Excess (+) Saving (-)
201	4 Adn	ninistration of Justice			
00	)				
102	2 Higl	n Court			
Non Plan	n				
22. 00	2 Orig	ginal Side[JD]			
	0	24,44.67	24,44.67	23,53.94	(-) 90.73
23. 00	3 App	ellate Side[JD]			
	O	66,97.99	66,97.99	63,98.98	(-) 2,99.01
24. 00	4 Circ	uit Bench of Calcutta High (	Court at Jalpaiguri[JD]		
	O	3,99.85	3,99.85	25.87	(-) 3,73.98
113	3 She	riffs and Reporters			
Non Plan	n				
25. 00	2 Rep	orters (JD)			
	0	28.32	28.32	7.15	(-) 21.17

Reasons for saving in the above sub-heads have not been intimated (July 2017).

#### Capital (Voted)

- (i) The grant closed with a saving of ₹29,39.31 lakh (29.22 per cent of budget provision) during the year.
- (ii) Out of total saving of ₹ 29,39.31 lakh in the grant the department surrendered an amount of ₹ 4,38.53 lakh.
- (iii) Similar saving was noticed in the grant during the last five years as under:

#### **Saving**

Year	Amount (₹ in lakh)	Percentage
2015-2016	50,60.65	53.50
2014-2015	22,59.45	28.98
2013-2014	39,31.83	57.44
2012-2013	34,46.17	56.55
2011-2012	28,42.14	54.80

(iv) Saving occurred mainly under:

Total grant	Actual expenditure (₹ in lakh)	Excess (+) Saving (-)
	Total grant	Total grant expenditure

#### 4216 Capital Outlay on Housing

- 01 Government Residential Buildings
- 106 General Pool Accommodation

#### Plan STATE PLAN (ANNUAL PLAN & XII TH PLAN)

26. SP023 Infrastructural Facilities for Judiciary Construction of Quarters for Judicial Officers including High Court Judges [State Share) (OCASPS) [JD]

O 10,00.00 10,00.00 .. (-) 10,00.00

Reasons for non-utilisation of entire budgeted fund have not been intimated (July 2017).

Head			Total grant	Actual expenditure (₹ in lakh)	Excess (+) Saving (-)		
4059	Capital Outlay	on Public Work	cs.				
01	Office Buildings						
051	Construction						
Plan	STATE PLAN	ANNUAL PLA	N & XII TH PLAN)				
27. SP001	1 Administration of Justice High Courts						
	O 35,0 R (-) 5,1	0.00 7.76	29,82.24	7,59.64	(-) 22,22.60		
	Reasons for reduintimated (July 20)  Capital Outlay	017).	y way of re-appropriation/su	rrender and final saving	g have not been		
	Office Buildings	on rubile work					
	Construction						
		ANNHAL DIA	N & XII TH PLAN)				
		of Justice - Const	ruction of Buildings for Circu	uit			
	ŕ	0.00	11,00.00	65.70	(-) 10,34.30		
29. SP072			acilities for Judiciary including (OCASPS) [JD]	g			
	O 15,0	0.00	15,00.00	7,30.53	(-) 7,69.47		
4216	Capital Outlay	on Housing					
01	Government Res	idential Building	zs				
106	General Pool Ac	commodation					
Plan	STATE PLAN	ANNUAL PLA	N & XII TH PLAN)				
30. SP025			acilities for Judiciary including (OCASPS) [JD]	g			
	O 5,0	0.00	5,00.00	29.80	(-) 4,70.20		

(v) Excess occurred mainly under:

Head			Total grant	Actual expenditure (₹ in lakh)	Excess (+) Saving (-)		
4059	Capital Out	tlay on Public Works					
01	Office Buildings						
201	Acquisition of Land						
Plan	STATE PL	AN (ANNUAL PLAN & Y	XII TH PLAN)				
31. SP008		ion of Justice - Constructio omplex [JD]					
	O	15,00.00	15,00.00	45,93.66	+30,93.66		
	Reasons for e	excess have not been intima					

### **Grant No. 35 LABOUR (All Voted)**

Section and Major Head			Total grant	Actual expenditure	Excess (+) Saving (-)
REVENUE -	•			(₹ in thousand)	
Major Head					
2014 Adm	ninistration (	of Justice			
2210 Med	ical and Pub	olic Health			
2230 Lab	our and Emp	ployment			
2235 Socia	al Security a	nd Welfare			
2251 Secr	etariat-Socia	al Services			
	ary rendered during March 2017)	8,14,77,35	8,14,77,35	7,38,81,32	(-) 75,96,03 Nil
CAPITAL -					
Major Head 4250 Capi		on Other Social	Services		
Voted -					
Original		19,00,00 }	10.00.00	14.94.92	() 4 15 10
Supplementa	ary	<u>.</u> ∫	19,00,00	14,84,82	(-) 4,15,18
					Nil
	surrendered by	y the department du	uring the year.	budget provision) in the	grant, no amount was
	(ii) Saving occ	curred mainly unde	r:		
Head			Total grant	Actual expenditure (₹ in lakh)	Excess (+) Saving (-)
2230	Labour and H	Employment			
01	Labour				
101 Industrial Relations		ations			
			AN & XII TH PLAN)		
		rs' Welfare Scheme			
1. 5100					
	0	1,60.00	1,60.00		(-) 1,60.00

	Head		Total grant	Actual expenditure (₹ in lakh)	Excess (+) Saving (-)		
	2230	<b>Labour and Employment</b>					
	02	Employment					
	789	Special Component Plan for	SC				
	Plan	an STATE PLAN (ANNUAL PLAN & XII TH PLAN)					
2.	SP003	Extension of Employment S	ervices [LB]				
		O 1,00.00	1,00.00	••	(-) 1,00.00		
		Reasons for non utilisation of entire budgeted fund in the above sub-heads have not been intimate (July 2017).					
	2230	<b>Labour and Employment</b>					
	01	Labour					
	001	1 Direction and Administration					
	n Plan						
3.	002		Vages for Agricultural Labours [LB]				
		O 28,09.23 R 55.00	28,64.23	26,90.75	(-) 1,73.48		
		R 55.00 J					
		Reasons for enhancement o been intimated (July 2017).	f fund of ₹ 55.00 lakh by way of re	e-appropriation and	final saving have not		
	2210	Medical and Public Health					
	01	Urban Health Services-Allop	pathy				
	102	Employees State Insurance S	Scheme				
No	n Plan						
4.	001	Employees State Insurance S	Scheme (Medical Benefit)[LB]				
		O 27,03.81	27,03.81	20,54.19	(-) 6,49.62		
5.	002	Medical Benefit Scheme					
		0 10.29.25	10.29.25	9 61 07	( ) 1 77 20		
		O 10,38.35	10,38.35	8,61.07	(-) 1,77.28		
6.	004	Hospital cost for the Insured	l workers and their families				
		O 1,37,93.74	1,37,93.74	1,18,02.76	(-) 19,90.98		
7.	005	Opening of the Rajyabima C	Dusadhalayas				
		O 4,15.11	4,15.11	2,56.92	(-) 1,58.19		

Head			То	tal grant	Actual Excee expenditure Savin	
	2230	Labour and Employment			(₹ in lakh)	
	01	Labour				
	101	Industrial Re	lations			
No	n Plan					
8.	001	Administration	on of Trade Disputes Act.			
		O	4,53.63	4,53.63	2,84.24	(-) 1,69.39
	102	Working Cor	nditions and Safety			
No	n Plan					
9.	001 02	Inspection of O  Employment	Fractories 7,59.16	7,59.16	6,16.65	(-) 1,42.51
	001	Direction and	d Administration			
	n Plan	Directorete o	f National Employment Com	iaas		
10.	001		of National Employment Serv		2.24.10	/ \
11.			4,27.37 AN (ANNUAL PLAN & XII Employment Services	4,27.37 TH PLAN)	3,24.10	(-) 1,03.27
		O	6,50.00	6,50.00	3,65.49	(-) 2,84.51
12.	SP003	National e-G	overnance Action Plan [LB]			
		O	8,00.00	8,00.00	4,64.99	(-) 3,35.01
	004	Research, Su	rvey and Statistics			
No	n Plan					
13.	006	Udiyaman Sv	wanirbhar Karmasansthan Pr	akalpa(USKP)-2008		
		O	7,06.37	7,06.37	5,59.38	(-) 1,46.99
			AN (ANNUAL PLAN & XII	· · · · · · · · · · · · · · · · · · ·		
14.	SP003	-	wanirbhar Karmasansthan Pr	_		
		О	2,90.00	2,90.00	39.00	(-) 2,51.00
	101	Employment	Services			
No	n Plan					
15.	001	Employment	Exchange			
		O 1	17,83.34	17,83.34	13,24.14	(-) 4,59.20
	2235	<b>Social Secur</b>	ity and Welfare			
	02	Social Welfa	re			
	800	Other Expenditure				
No	n Plan					
16.	009	Social Welfa	are Scheme for the unemploy	yed persons [LB]		
		O 1,4	15,35.18	1,45,35.18	1,35,32.16	(-) 10,03.02

1	Head		Total grant	Actual expenditure (₹ in lakh)	Excess (+) Saving (-)		
	2251	Secretariat-Social Services					
	00						
	090	Secretariat					
Non	ı Plan						
17.	013	Department of Labour [LB]					
		O 8,27.27	8,27.27	6,80.45	(-) 1,46.82		
		Reasons for saving in the above	sub-heads have not been intimated	l (July 2017).			
	2235	Social Security and Welfare					
	60	Other Social Security and Welfa	are Programmes				
	200	Other Programmes					
Nor	ı Plan						
18.		Scheme for Financial Assistance Industrial Units (FAWLOI)	e to the Workers in Locked out				
		O 44,08.91					
		O 44,08.91 R (-) 1,54.74	42,54.17	32,64.55	(-) 9,89.62		
		Reasons for withdrawal of fund of ₹ 1,54.74 lakh through re-appropriation and final saving of ₹ 9,89.62 lakh have not been intimated (July 2017).					
2	2230	Labour and Employment					
	01	Labour					
	103	General Labour Welfare					
Non 1	Plan						
19.	006	Grant to the West Bengal Tea Pl	lantation Employees' Welfare				
		Board [LB]					
		O 52,50.00 R (-) 59.43	51,90.57		(-) 51,90.57		
			of ₹ 59.43 lakh through re-approp	riation and non-uti	lisation of the rest		

fund of ₹ 51,90.47 lakh have not been intimated (July 2017).

ss (+) ng (-)
5,80.72
4-

Reasons for enhancement of fund of ₹ 99.74 lakh by way of re-appropriation and final excess have not been intimated (July 2017).

#### Capital (Voted)

- (i) The grant closed with a saving of  $\stackrel{?}{\stackrel{\checkmark}{}}$  4,15.18 lakh (21.85 per cent of Budget Provision ). No portion of saving of  $\stackrel{?}{\stackrel{\checkmark}{}}$  4,15.18 lakh was surrendered by the department during the year.
- (ii) Similar saving of ₹ 2,48.08 lakh (17.66 per cent of budget provision) was noticed in the grant during 2015-2016.
- (iii) Saving occurred mainly under:

Head			Total grant	Actual expenditure (₹ in lakh)	Excess (+) Saving (-)	
4250	Capital Out	tlay on Other Social Services	S			
00						
201	Labour					
Plan	STATE PLAN (ANNUAL PLAN & XII TH PLAN)					
21. SP002	Model L. W	. Centres and Holiday Homes				
	O	3,00.00	3,00.00	65.47	(-) 2,34.53	
22. SP006	P006 Construction and Renovation of Buildings under Labour Department [LB]					
	O	16,00.00	16,00.00	14,19.35	(-) 1,80.65	

Reasons for saving in the above cases have not been intimated (July 2017).

Section and Major Head		Total grant or appropriation	Actual expenditure (₹ in thousand)	Excess (+) Saving (-)
REVE	NUE -		(1 1 1	
Major	Head			
2029	Land Revenue			
2049	<b>Interest Payments</b>			
2052	Secretariat-General Services			
2053	<b>District Administration</b>			
2059	Public Works			
2070	Other Administrative Services	S		
2216	Housing			
2250	Other Social Services			
2401	Crop Husbandry			
2402	<b>Soil and Water Conservation</b>			
2506	Land Reforms			
3604	Compensation and Assignmen Bodies and Panchayati Raj Ins			
Voted -				
Origi Supp	nal 9,60,58,37   lementary	9,60,58,37	8,22,82,58	(-) 1,37,75,79
Amo	unt surrendered during ear (31 March 2017)			5,05,01
<b>Charge</b> Origi	• • • • •	2,00,00	1,09	(-) 1,98,91
	)			Nil
	ount surrendered during year (31 March 2017)			T <b>vii</b>
CAPIT	AL -			
Major	Head			
4059	Capital Outlay on Public Wor	ks		
5475	Capital Outlay on other Gener	ral Economic Services	S	
Voted ·	- nal 49,25,67	49,25,67	34,94,19	(-) 14,31,48
•	nal 49,25,67 lementary }	49,23,07	J <del>1</del> ,74,17	(-) 14,31,48
	unt surrendered during ear (31 March 2017)			Nil
Notes	s and Comments -			

#### **Notes and Comments -**

### Revenue (Voted)

(i) The grant closed with a saving of  $\ref{1,37,75.79}$  lakh (14.34 per cent of budget provision). Out of the above saving , department surrendered  $\ref{5,05.01}$  lakh during the year.

(ii) Similar persistent saving was noticed in the grant during last five years as under:

Year

2015-2016

2014-2015

2013-2014

Amount

(₹in lakh)

1,14,66.00

3,19,47.48

1,84,19.01

Saving

Percentage

12.63

28.85

18.67

	2012-2013	2,46,34.97	23.80	
	2011-2012	2,00,68.08	20.44	
	(iii) Saving occurred mainly und	ler:		
Head	l	Total grant	Actual expenditure	Excess (+) Saving (-)
			(₹ in lakh)	
<b>2029</b> 00	Land Revenue			
001 <b>Non Plan</b>	Direction and Administration			
1. 001	Land Acquisition Establishment Corporation	-Excluding Damodar Valle	у	
		20 27 49	20.06.41	( ) 0.51.07
	O 39,72.08 R (-) 34.60	39,37.48	30,86.41	(-) 8,51.07
2. 009	Calcutta Thika Tenancy Establis	shment		
			1 (0.20	() 21 02
	O 2,50.21 R (-) 50.00	2,00.21	1,68.29	(-) 31.92
	-			
101	Collection Charges			
<b>Non Plan</b>	Establishment and other charges			
5. 001				
	O 9,10.01 R (-) 23.00	8,87.01	5,91.92	(-) 2,95.09
102		ng		
Non Plan	Survey and Settlement Operation	iis		
4. 003	Settlement Operation in Connec Land Reforms Schemes	tion with Estate Acquisition	n and	
	O 5,41,86.88	5,43,30.03	4,73,07.90	(-) 70,22.13
	R 1,43.15	ى.0.00	7,73,07.90	(-) 10,22.13

Head	To	otal grant	Actual expenditure (₹ in lakh)	Excess (+) Saving (-)			
105	Management of Ex-Zamindari Estates						
Non Plan	on Plan						
5. 002	Temporary establishment and other charge compensation/Final compensation[LR]	es for payment of					
	O 13,12.31 R (-) 10.00	13,02.31	9,56.64	(-) 3,45.67			
<b>2506</b> <i>00</i>	Land Reforms						
	Regulation of Land Holding and Tenancy	,					
<b>Non Plan</b> 6. 001	Integrated Scheme on Land Reforms						
0. 001	O 31,31.07 R (-) 15.00	31,16.07	25,98.48	(-) 5,17.59			
	Reasons for reduction/enhancement of fund through re-appropriation and final saving in the above cases have not been intimated (July 2017).						
2029	Land Revenue						
00							
103	Land Records						
	STATE PLAN (ANNUAL PLAN & XII						
7. SP001	Survey & Resurvey and Updating of Surv under NLRMP (State Share) [LR]	vey & Settlement Records					
	O 10,00.00	10,00.00	••	(-) 10,00.00			
8. SP002	Modern Records Rooms /Land Records N NLRMP (State Share) [LR]	Management Centres unde	r				
	O 10,00.00	10,00.00	<b></b>	(-) 10,00.00			

(July 2017).

Reasons for non-utilisation of entire budgeted fund in the above sub-heads have not been intimated

Head	Total	grant	Actual expenditure (₹ in lakh)	Excess (+) Saving (-)
2029	Land Revenue			
00				
800	Other Expenditure			
Plan	STATE PLAN (ANNUAL PLAN & XII TI	I PLAN)		
9. SP003	3 e-Governance in Land & Land Reforms Management [LR]			
	O 5,00.00 R (-) 1,50.00	3,50.00	••	(-) 3,50.00
	R $(-)$ 1,50.00			
102	Survey and Settlement Operations			
10. SP016	Introduction of new scheme 'Nijo Griho Nijo	Bhumi' [LR]		
	O 14,00.00 }	8,94.99	<b></b>	(-) 8,94.99
	R (-) 5,05.01 J		Allinedian of model of	1.0 - 1.1 - 4
2029	Reasons for reduction of fund through re-a above sub-heads have not been intimated (Jul Land Revenue	y 2017).	-utilisation of residua	i rund in the
00				
001	Direction and Administration			
Non Plan				
11. 003	Certificate Establishment [LR]			
	O 7,46.11	7,46.11	5,57.90	(-) 1,88.21
12. 004	Record-room Establishment [LR]			
	O 4,08.92	4,08.92	3,07.17	(-) 1,01.75
	Survey and Settlement Operations			
Non Plan	Controlling Office			
13. 001	Controlling Offices	0.50.01	. 10.05	() = =0 ==
14. 007	O 8,78.01  Demarcation of Boundary Between West Be	8,78.01 noal and Bangladesh	1,18.25	(-) 7,59.76
14. 007	O 1,26.05	1,26.05	10.51	(-) 1,15.54
Plan	STATE PLAN (ANNUAL PLAN & XII TH	,	10.51	(-) 1,13.34
15. SP013	Modernisation of ARTI, Salboni & RTCs at I Jalpaiguri [LR]	Baharampur &		
	O 2,00.00	2,00.00	1,06.38	(-) 93.62
16. SP014	Strengthening of Revenue Administration and Records including Computerisaion [LR]	l Updating of Land		
	O 1,88.60	1,88.60	93.18	(-) 95.42

	Head			Total grant	Actual expenditure (₹ in lakh)	Excess (+) Saving (-)
	2052	Secretariat	t-General Services			
	00					
	090	Secretariat				
No	n Plan					
17.	012	_	t of Land & Land Reforms	S		
		O	13,94.93	13,94.93	11,25.38	(-) 2,69.55
	2053	District Ad	lministration			
	00					
	094	Other Estab	olishments			
No	n Plan					
18.	001	Sub-Division	onal Establishment[LR]			
		O	56,05.74	56,05.74	53,87.40	(-) 2,18.34
	2059	Public Wo	rks			
	01	Office Build	dings			
	051	Construction	on			
	Plan	STATE PL	LAN (ANNUAL PLAN &	z XII TH PLAN)		
19.	SP002	Land Rever	nue (LR)			
		O	17,00.00	17,00.00	12,48.70	(-) 4,51.30

Head		Total grant	Actual expenditure (₹ in lakh)	Excess (+) Saving (-)				
2070	Other Administrative Services							
00								
112	Rent Control	Rent Control						
Non Plan								
20. 001	Headquarters and District Establi	shment						
	O 6,33.82	6,33.82	4,74.13	(-) 1,59.69				
	Reasons for saving in the above sub-heads have not been intimated (July 2017).  (iv) Excess occurred mainly under:							
Head		Total grant	Actual expenditure (₹ in lakh)	Excess (+) Saving (-)				
2029	Land Revenue							
00								
102	Survey and Settlement Operation	S						
Plan	STATE PLAN (ANNUAL PLA	N & XII TH PLAN)						
21. SP011	Computerisation of Land Records Control Office and Headquarters		ne Rent					
	R 1,50.00	1,50.00	1,24.73	(-) 25.27				

Reasons for creation of fund through re-appropriation and final saving have not been intimated (July 2017).

Head		Total grant	Actual expenditure (₹ in lakh)	Excess (+) Saving (-)	
2053	<b>District Administration</b>				
00					
093	District Establishments				
Non Plan					
22. 001	General Establishment				
	O 1,24,63.69 R (-)9.12	1,24,54.57	1,32,74.83	+8,20.26	
	Reasons for reduction of fund through re-appropriation and final excess have not been intimated (July 2017).				
2029	Land Revenue				
00					
103	Land Records				
Plan	STATE PLAN (ANNUAL PLA	AN & XII TH PLAN)			
23. SP003	National Land Record Managen Share) (OCASPS) [LR]	ment Programme (NRLMP) (Cen	tral		
	O 20,00.00	20,00.00	29,06.07	+9,06.07	
	Reasons for excess have not beer	n intimated (July 2017).			
2029	Land Revenue				
00					
800	Other Expenditure				
	STATE PLAN (ANNUAL PLA				
24. SP002	Implementation of the Project e- (PeMT)of capacity Building exe	-Governance Mission Team ercise under NeGP (NEGAP) [LF	<b>R</b> ]		
			1,74.75	+1,74.75	

Reasons for incurring expenditure without any budget provision have not been intimated (July 2017).

#### Revenue ( Charged )

- (i) The appropriation closed with a saving of  $\ref{1,98.91}$  lakh (99.46 per cent of budget provision). No portion of the saving was surrendered by the department during the year.
- (ii) Saving occurred mainly under:

Head		Total appropriation	Actual expenditure (₹ in lakh)	Excess (+) Saving (-)
2049	<b>Interest Payments</b>			
01	Interest on Internal Debt			
305	Management of Debt (Charged)			

#### Non Plan

25. 004 Payment of Management Charges of Compensation Bonds [LR]

O 1,50.00 .. (-) 1,50.00

Reasons for non-utilisation of entire budgeted fund have not been intimated (July 2017).

#### 2049 Interest Payments

60 Interest on Other Obligations

701 Miscellaneous

#### Non Plan

26. 001 Interest on Compensation Money Payable to Land-holders [LR]

O 50.00 50.00 1.09 (-) 48.91

Reasons for saving have not been intimated (July 2017).

#### Capital (Voted)

- (i) Out of total saving of ₹ 14,31.48 lakh (29.06 per cent of total provision) in the grant, nothing was surrendered by the department during the year.
- (ii) Similar saving of ₹ 17,65.44 lakh (37.53 per cent of total budget provision) and non-surrender was noticed in the grant during 2015-2016.

(iii) Saving occurred mainly under:

	Head		Total g	ex	Actual penditure ₹ in lakh)	Excess (+) Saving (-)
	4059	Capital Outlay on Pu	blic Works			
	01	Office Buildings				
	051	Construction				
	Plan	nn STATE PLAN (ANNUAL PLAN & XII TH PLAN)				
27.	SP004	Land Revenue - Other	s (State Share) [LR]			
		O 48,00.00	48	3,00.00	34,58.75	(-) 13,41.25

Reasons for saving have not been intimated (July 2017).

325

#### **Grant No. 37 LAW (All Voted)**

Section and Major Head		Total grant	t Actual expenditure		Excess (+) Saving (-)
				(₹ in thousand)	> <b>g</b> ()
REVENUE -					
Major Head					
2052 Secretariat-Gener	al Services				
Voted -					
Original	8,15,18		8,15,18	5,20,60	(-) 2,94,58
Supplementary					
Amount surrendered during the year (31 March 2017)					2,92,86

#### **Notes and Comments -**

### Revenue (Voted)

- (i) The grant closed with a saving of ₹2,94.58 lakh (36.14 per cent of budget provision).
- (ii) Out of total saving of ₹2,94.58 lakh, the department surrendered ₹2,92.86 lakh during the year.
- (iii) Saving occurred mainly under:

Head		Total grant	Actual expenditure (₹ in lakh)	Excess (+) Saving (-)
2052	Secretariat-General Services			
00				
090	Secretariat			
Non Plan				
1. 010	Law Department			
	O 8,15.18 R (-) 2,92.86	5,22.32	5,20.60	(-) 1.72
	R $(-)$ 2,92.86 $\int$			

Reasons for surrender of ₹2,92.86 lakh and final saving have not been intimated (July 2017).

#### Grant No. 38 MINORITY AFFAIRS AND MADRASAH EDUCATION (All Voted)

Section and Major Head		Total grant	Actual expenditure (₹ in thousand)	Excess (+) Saving (-)			
REVENUE -							
Major	Head						
2052	Secretariat-General Services						
2202	General Education						
2204	<b>Sports and Youth Services</b>						
2225	Welfare of Scheduled Castes, Scheduled Tribes, Other Backward Classes and Minorities						
2235	Social Security and Welfare						
2250	Other Social Services						
2251	Secretariat-Social Services						
2515	Other Rural Development Programme	es					
Voted - Original 14,82,11,06 Supplementary 4,09,61 Amount surrendered during the year (31 March 2017)		14,86,20,67	13,14,32,26	(-) 1,71,88,41 2,57,79,70			
CAPIT	AL -						
Major	Head						
4202	Capital Outlay on Education, Sports,	Art and Culture					
4235	Capital Outlay on Social Security and	Welfare					
4250	4250 Capital Outlay on Other Social Services						
Voted -							
Origi Supp	nal 16,31,50,00 } lementary	16,31,50,00	2,65,63,55	(-) 13,65,86,45			

# the year (31 March 2017) Notes and Comments -

Amount surrendered during

#### Revenue (Voted)

(i) In view of total saving of  $\stackrel{?}{\stackrel{?}{\stackrel{?}{?}}}$  1,71,88.41 lakh (11.57 per cent of budget provision) in the grant, supplementary provision of  $\stackrel{?}{\stackrel{?}{\stackrel{?}{?}}}$  4,09.61 lakh obtained in March 2017 proved unnecessary.

13,70,07,73

- (ii) Against the total saving of ₹ 1,71,88.41 lakh, department surrendered ₹ 2,57,79.70 lakh which proved injudicious.
- (iii) Similar saving of ₹ 1,56,34.62 lakh (10.22 per cent of total provision ) and ₹ 1,73,37.80 lakh (11.68 per cent of total provision ) was noticed in the grant during 2015-2016 and 2014-2015 respectively.

#### Grant No. 38 MINORITY AFFAIRS AND MADRASAH EDUCATION

(iv) Saving occurred mainly under: Actual Excess (+) **Total grant** expenditure Saving (-) Head (₹ in lakh) 2202 General Education 02 Secondary Education 001 Direction and Administration Non Plan 006 Payment of Service Charges to Banks [MD] 1. R 2204 Sports and Youth Services 00 101 Physical Education Plan STATE PLAN (ANNUAL PLAN & XII TH PLAN) 2. SP026 Refresher Course for Physical Education O (-) 1,30.00 R 3. SP027 Holding of Central Coaching Camp with talented Boys and Girls O 1,30.00 (-) 1,30.00 R 4. SP028 Establishment of Sports Schools 1,00.00 O (-) 1,00.00 R Reasons for surrender of entire budget provision in the above cases have not been intimated (July 2017). 2202 General Education 02 Secondary Education 110 Assistance to Non-Government Secondary Schools Non Plan 5. 013 Assistance to Non-Government Madrasah [MD] 3,86,68.70 O 3,86,54.65 3,75,84.22 (-) 10,70.43 R

### **Grant No. 38 MINORITY AFFAIRS AND MADRASAH EDUCATION**

	Head			Total grant	Actual expenditure (₹ in lakh)	Excess (+) Saving (-)		
	2235	Social Security a	nd Welfare					
	02	Social Welfare						
	200	Other Programme	es					
	Plan	STATE PLAN (A	ANNUAL PLAN & X	II TH PLAN)				
6.	SP016	Multi-Sectoral Development Scheme for Minorities (State Share) (OCASPS) [MD]						
		O 1,00,00	0.00	22.76.50				
		O 1,00,00 R (-) 67,23	3.50	32,76.50	60,54.06	+27,77.56		
		Reasons for surrer (July 2017).	nder of fund and final s	saving/excess in the abo	ove sub-heads have not	been intimated		
		General Educati						
		Elementary Educa						
		Scholarships and STATE PLAN (A	incentives ANNUAL PLAN & X	II TH PLAN)				
7.		,	Girl Students in Primar	*				
		O 13.00	0.00					
		R (-) 3,61	1.34	9,38.66	9,38.66	••		
	02	Secondary Educa	tion					
			n-Government Seconda	•				
0		`	ANNUAL PLAN & X	,				
8.	SP013	Schools [MD] O 15,00		Non-Government Second	lary			
		R (-) 3,75	5.00	11,25.00	11,25.00			
9.	SP015	Provision for Cor Water Facilities [ O 4,00		, Toilets and Drinking				
		R (-) 1,00	\ \ \ \ \ \ \ \ \ \ \ \ \ \ \ \ \ \ \	3,00.00	3,00.00	••		
10.	SP017		oment and Furniture [M	MD]				
		R (-) 1,50	).00	4,50.00	4,50.00			
	800	Other Expenditur	e					
	Plan	STATE PLAN (A	ANNUAL PLAN & X	II TH PLAN)				
11.	SP044	Improvement of	Buildings of Jr. High S	Schools [MD]				
		O 30,00	0.00					
		R (-) 7,50	0.00	22,50.00	22,50.00			

#### **Grant No. 38 MINORITY AFFAIRS AND MADRASAH EDUCATION**

Head		Total grant	Actual expenditure (₹ in lakh)	Excess (+) Saving (-)		
03	University and Higher Education					
	103 Government Colleges and Institutes					
	STATE PLAN (ANNUAL PLAN & XII Curriculum Support and Research and Train					
12. SFU11	O 2,00.00	ining of Teachers [MD]				
	}	1,07.82	1,07.82			
	R (-) 92.18	1,07.82	1,07.82	••		
05	Language Development					
	Promotion of Modern Indian Languages ar					
	STATE PLAN (ANNUAL PLAN & XII	TH PLAN)				
13. SP003	Promotion of Urdu					
	O 15,00.00	11,25.00	11,25.00			
	O 15,00.00 R (-) 3,75.00	,	,			
2225	Welfare of Scheduled Castes, Scheduled	Tribes, Other				
	<b>Backward Classes and Minorities</b>					
	Welfare of Minorities Education					
Plan	STATE PLAN (ANNUAL PLAN & XII	TH PLAN)				
14. SP001	Scheme for providing Quality Education in Share) [SPQEM] (OCASPS) [MD]	n Madrasahs(Central				
	O 5,00.00					
	}					
15 CD002		3,67.32	3,67.32	••		
15. SP003	Scheme for providing Maintenance Allow staying in Madrasah/School attached Host					
		[ ]				
	O 10,00.00 R (-) 4,77.90					
	R (-) 4,77.90	5,22.10	5,22.11	••		
$\frac{02}{200}$	Social Security and Welfare Social Welfare Other Programmes STATE PLAN (ANNUAL PLAN & XII	TH PLAN)				
16. SP009	Research Studies, Monitoring and Evaluat	ion of Schemes [MD]				
	O 2,50.00					
	R (-) 1,38.76	1,11.24	1,11.24	••		
17. SP012	Publicity and Publication [MD] O 5,00.00					
		3,75.00	3,75.00			
	R $(-)$ 1,25.00	-,	-,			
18. SP014	Skill Development and Employment of M	inorities (MD)				
	O 30,00.00 \					
	R (-) 7,50.00	22,50.00	22,50.00	••		
10 SD018	Schemes for Development and Welfare of	Minorities [MD]				
19. SFU18		minoriues [miD]				
	O 1,00,00.00 }	22,79.39	22,79.39			
	R (-) $77,20.61$	,	,.	••		

Head		Total grant	Actual expenditure (₹ in lakh)	Excess (+) Saving (-)
20. SP020	Scheme for empowerment of Minority Wo Minority Women Rehabilitation Programn			
	O 12,00.00 R (-) 3,00.00	9,00.00	9,00.00	
21. SP022	Integrated Minority Development Scheme	[MD]		
	O 90,00.00 R (-) 23,54.18	66,45.82	66,45.82	<b></b>
<b>2250</b> 00	Other Social Services			
Plan	Other Expenditure  STATE PLAN (ANNUAL PLAN & XII 7  Scheme for construction of Muslim Student Districts formulated by the Minorities Affai Education Department. [MD]	s' Hostels in the		
	O 12,00.00 R (-) 6,11.06	5,88.84	5,88.84	
00	Other Funal litera			
	Other Expenditure			
	STATE PLAN (ANNUAL PLAN & XII T Assistance to Panchayat Bodies for running Kendras [MD]			
	O 50,00.00 R (-) 14,18.54	35,81.46	35,81.46	<b></b>
24. SP033	Assistance for running Madrasah Shiksha K	endras (MD)		
	O 25,00.00			
	O 25,00.00 R (-) 7,35.95	17,64.05	17,64.05	<b></b>
25. SP034	Assistance for running Sishu Shiksha Kend	ras (MD)		
	O 6,00.00 R (-) 1,50.00	4,50.00	4,50.00	

Reasons for surrender of fund based on actual expenditure in the above sub-heads have not been intimated (July 2017).

		(v) Excess occurred mainly unde		A second	E(1)
	Head		Total grant	Actual expenditure (₹ in lakh)	Excess (+) Saving (-)
	2235	Social Security and Welfare			
	02	Social Welfare			
	200	Other Programmes			
	Plan	STATE PLAN (ANNUAL PLA	AN & XII TH PLAN)		
26.	SP027	Talent Support Programme for N	Meritorious Minority Student	s [MD]	
		O 1,30,00.00	1,30,00.00	1,68,00.00	+38,00.00
		Reasons for excess have not been	intimated (July 2017).		
	2225	Welfare of Scheduled Castes, S Backward Classes and Minorit			
	04	Welfare of Minorities			
	800	Other Expenditure			
Noi	n Plan				
27.	001	The West Bengal Pahadia Minor	rity Development Board		
			••	10,00.00	+10,00.00
	2235	Social Security and Welfare			
	02	Social Welfare			
	200	Other Programmes			
		STATE PLAN (ANNUAL PLA	AN & XII TH PLAN)		

Reasons for incurring expenditure without budget provision have not been intimated (July 2017). The sub-head at Sl No. 27 attracts the criteria of New Services.

2,13.12 +2,13.12

28. SP028 Multi-Sectoral Development Scheme for Minorities (Central Share)

(OCASPS) [MD]

I	Head			Total grant	Actual expenditure (₹ in lakh)	Excess (+) Saving (-)
	2202	General E	ducation			
	02	Secondary	Education			
	800	Other Expe	enditure			
	Plan	STATE PI	LAN (ANNUAL PLA	AN & XII TH PLAN)		
29. \$	SP047	Incentives to Class-X		of High Madrasahs (from class-X	ΚΙ	
		O	5,65.00	5,29.59	6,56.72	+1,27.13
		R	(-) 35.41			

### 2235 Social Security and Welfare

- 02 Social Welfare
- 200 Other Programmes

### Plan STATE PLAN (ANNUAL PLAN & XII TH PLAN)

30. SP002 Construction of Boundary Wall Surrounding Muslim/Christian Graveyards [MD]

O 1,00,00.00 R (-) 1.57.66

98,42.34

1,13,42.34

+15,00.00

Reasons for surrender of fund and final excess have not been intimated in the above cases (July 2017).

# Capital (Voted)

- (i) The grant closed with a saving of ₹ 13,65,86.45 lakh (83.72 per cent of budget provision).
- (ii) Against the saving of ₹13,65,86.45 lakh in the grant, surrender of ₹ 13,70,07.73 lakh by the department proved injudicious.
- (iii) Similar persistent saving was noticed in the grant during last five years as under:

	Savi	ng
Year	Amount	Domaontogo
1 ear	(₹in lakh)	Percentage
2015-2016	9,85,41.05	69.03
2014-2015	2,02,23.59	23.38
2013-2014	3,12,85.81	71.43
2012-2013	1,43,83.73	65.68
2011-2012	63,86.20	65.17

(iv) Saving occurred mainly under: Actual Total grant Excess (+) expenditure Saving (-) Head (₹ in lakh) 4235 Capital Outlay on Social Security and Welfare 02 Social Welfare 190 Investments in Public Sector and Other Undertaking Plan STATE PLAN (ANNUAL PLAN & XII TH PLAN) 31 SP001 Investment in Scheme of Share Capital of W.B. Minorities Dev. Finance Corporation [MD] 0 6,00.00 Reasons for surrender of entire budget provision in the above case have not been intimated (July 2017). 4202 Capital Outlay on Education, Sports, Art and Culture 01 General Education 201 Elementary Education Plan STATE PLAN (ANNUAL PLAN & XII TH PLAN) 50,00.00 31,79.05 31,79.05 (-) 18,20.95 R 4235 Capital Outlay on Social Security and Welfare 02 Social Welfare 800 Other Expenditure Plan STATE PLAN (ANNUAL PLAN & XII TH PLAN) Area (RIDF) (MD) 2,80,00.00 4,66.90 4,66.90 (-) 2,75,33.10  $\mathbf{O}$ 60,00.00 26,65.47 26,65.47 R (-) 33,34.53 O 9,47.39 9,47.39 R

32. SP004 Development of Aliah University [MD] 33. SP002 Provision for Rural Infrastructure Development in the Minorities 34. SP004 Setting up of new Educational Institutions for Minorities (MD) 35. SP005 Scheme for development and Welfare of Minorities [MD] 36. SP006 Multi-Sectoral Development scheme for Minorities (Central Share) (OCASPS) (OCASPS) [MD] 1,26,48.62 1,26,48.62

Head		Total grant	Actual expenditure (₹ in lakh)	Excess (+) Saving (-)	
4250	Capital Outlay on Other Social Serv	vices			
00					
800	Other Expenditure				
Plan	STATE PLAN (ANNUAL PLAN &	XII TH PLAN)			
37. SP001	Scheme for construction of hostels for districts O 70,00.00	r Minority Students in the	he		
	O 70,00.00 R (-) 40,95.32	29,04.68	29,04.68	••	
38. SP004	Construction of Minority Bhavan				
	O 4,00.00 R (-) 1,42.88	2,57.12	2,57.12	••	
39. SP005	Construction of 3rd Haj Tower in New	w Town , Kolkata [MD]			
	O 20,00.00 R (-) 15,99.47	4,00.53	4,00.53		
	Reasons for surrender of fund base intimated (July 2017).	ed on actual expenditu	re in the above sub-head	ds have not been	
	(v) Excess occurred mainly under:				
Head		Total grant	Actual expenditure (₹ in lakh)	Excess (+) Saving (-)	
4235	Capital Outlay on Social Security as	nd Welfare			
	Social Welfare				
	Other Expenditure STATE PLAN (ANNUAL PLAN &	XII TH PLAN)			
	Multi-Sectoral Development scheme (OCASPS) (OCASPS) [MD]		are)		
	O 20,00.00 R (-) 2,30.49	17,69.51	21,90.79	+4,21.28	
	•	al access has a model.	ingine of all in the calls	- (I-I 2017)	
	Reasons for surrender of fund and final excess have not been intimated in the above case (July 2017).				

Section and Major Head	Total grant or appropriation	Actual expenditure (₹ in thousand)	Excess (+) Saving (-)
REVENUE -			
Major Head			
2049 Interest Payments			
2052 Secretariat-General Services			
2215 Water Supply and Sanitation			
2217 Urban Development			
2235 Social Security and Welfare			
3604 Compensation and Assignmen Local Bodies and Panchayati I			
Voted -	ing institutions		
Original 54,75,13,06 Supplementary 3,39,05,26	58,14,18,32	56,52,81,95	(-) 1,61,36,37
, , , ,			
Amount surrendered during the year (31 March 2017)			2,04,41,34
Charged -			
Original       2,00,00         Supplementary       12,00,00	14,00,00	13,86,25	(-) 13,75
			13,75
Amount surrendered during the year (31 March 2017)			13,/3
CAPITAL -			
Major Head			

- **Capital Outlay on Public Works** 4059
- Capital Outlay on Water Supply and Sanitation 4215
- **Capital Outlay on Urban Development** 4217
- **Loans for Urban Development** 6217

### Voted -

Original	6,79,60,51	7,38,76,42	5,30,09,94	(-) 2,08,66,48
Supplementary	59,15,91	, , ,	, , ,	
Amount surrendered du	ring			1,38,74,92
the year (31 March 201)	7)			

# Notes and Comments -Revenue (Voted)

(i) Though the grant closed with a saving of ₹ 1,61,36.37 lakh which was less then 5 percent (actual 2.78 per cent) of total budget provision, remarkable variation between budget provision and actual expenditure were noticed in some sub heads.

(ii) Saving occurred mainly under:

	Total grant	Actual	Excess (+)
Head	C	expenditure	Saving (-)
		(₹ in lakh)	

#### 2217 Urban Development

- 05 Other Urban Development Schemes
- 192 Assistance to Municipalities / Municipal Councils

#### Plan STATE PLAN (ANNUAL PLAN & XII TH PLAN)

1. SP007 Grants to Municipalities for ongoing schemes of erstwhile BMS Programmes [MA]

O 70,00.00 90,00.00 S 20,00.00

Augmentation of fund by supplementary provision obtained in march 2017 was stated to be required for grants to Municipalities for ongoing schemes of erstwhile BMS. Reasons for final saving have not been intimated (July 2017).

70,00.00

(-) 20,00.00

### 2217 Urban Development

- 05 Other Urban Development Schemes
- 192 Assistance to Municipalities / Municipal Councils

#### Plan STATE PLAN (ANNUAL PLAN & XII TH PLAN)

2. SP009 Grants to Municipalities for UIDSSMT & IHSDP (State Share) (JNURM) [MA]

O  $\left.\begin{array}{c} 48,00.00 \\ S \\ 13,68.77 \\ R \end{array}\right\}$   $\left.\begin{array}{c} 61,62.47 \\ (-) 46,50.00 \\ \end{array}\right.$ 

Augmentation of fund by supplementary provision obtained in march 2017 was stated to be required for providing state share for creation of capital asset under UIDSSMT and IHSDP. Reasons for reappropriation and final saving have not been intimated (July 2017).

Head		Total grant	Actual expenditure (₹ in lakh)	Excess (+) Saving (-)
2052	Secretariat-General Services			
00				
090	Secretariat			
Non Plan				
3. 011	Department of Municipal Affairs [N	MA]		
	O 5,43.28	6,15.18	5,18.18	(-) 97.00
	S 79.90 }			
	R (-) 8.00			

Augmentation of fund through supplementary provision obtained in March, 2017 was stated to be required for establishment charges of Municipal Affairs. Reduction of fund by way of re-appropriation was stated for less requirement of fund towards Dearness Allowances, HRA, Wages, T.A. etc in respect of the employees. Reasons for final saving have not been intimated (July 2017).

#### 2217 Urban Development

05 Other Urban Development Schemes

192 Assistance to Municipalities / Municipal Councils

### Non Plan

4. 022 Urban Primary Health Care Service (MA)

$$\begin{array}{ccc}
O & 34,81.00 \\
S & 3,94.00 \\
R & (-) 0.57
\end{array}$$
38,74.43
25,84.74
(-) 12,89.69

Augmentation of fund was stated to be required for Salary Grants for Urban Primary Health Care Services. Reasons for reduction of fund by way of re-appropriation and final saving have not been intimated (July 2017).

Head		Total grant	Actual expenditure (₹ in lakh)	Excess (+) Saving (-)
2215	Water Supply and Sanitation			
02	Sewerage and Sanitation			
789	Special Component Plan for Schedul	ed Castes		
Plan	STATE PLAN (ANNUAL PLAN &	& XII TH PLAN)		
5. SP002	Swachh Bharat Mission (Urban) (Ce Assets (OCASPS)[MA][MA]	ntral Share) (OCASPS) 35-Gr	rants for creation of (	Capital
	O 1,50,00.00 R (-) 8.13	1,49,91.87	26,86.00	(-) 1,23,05.87
	R (-) 8.13	, ,	,	· · ·
2217	Urban Development			
	-			
	Other Urban Development Schemes			
Non Plan	Assistance to Municipal Corporation	S		
	Fixed Grant to the Municipal Corpor Bodies towards Salaries of their Emp			
	O 5,16,00.00	5,15,79.96	4,26,45.73	(-) 89,34.23
	R $(-) 20.04 \int$			
7. 023	Urban Primary Health Care Service [	[MA]		
	O 14,54.76	14,54.07	10,91.07	(-) 3,63.00
	R (-) 0.69			
8. 025	Assistance to the ULBs as General B the 14th Finance Commission (14-FG		у	
	O 3,53,89.00	3,53,88.18	2,73,04.18	(-) 80,84.00
	R (-) 0.82			
	STATE PLAN (ANNUAL PLAN &			
9. SP005	Development of Municipal areas-Wasources) to the Urban Local Bodies of			
	O 25,00.00	24,99.75	22,39.75	(-) 2,60.00
10 00050	R (-) 0.25 }	Grand Glama (OGA GRG) FISA	1	
	National Urban Livelihood Mission (	State Share) (OCASPS) [MA]		
	O 10,00.00 R (-) 7.04	9,92.96	2,92.96	(-) 7,00.00
	(-) /.04 J			

Head		Total grant	Actual expenditure (₹ in lakh)	Excess (+) Saving (-)
11. SP077	National Urban Livelihood Mission ([MA]	(Central Share) (OCASPS)		
	O 37,50.00 R (-) 1.89	37,48.11	1,98.11	(-) 35,50.00
12. SP080	Pradhan Mantri Awas Yojana [House Share) (OCASPS) [MA]	ing for All (Urban)] (Central		
	O 1,08,00.00 R (-) 6.89	1,07,93.11	20,74.71	(-) 87,18.40
13. SP081	Pradhan Mantri Awas Yojana [Hous: Share) (OCASPS) [MA]	ing for All (Urban)] (State		
	O 57,70.00 R (-) 29,78.07	27,91.93	27,94.42	+2.49
	Assistance to Municipalities / Munic	ipal Councils		
<b>Non Plan</b> 14. 007	Fixed Grant to the Municipalities tovemployees [MA]	vards Salaries of their		
	O 2,59,09.07 R (-) 0.24	2,59,08.83	2,29,16.83	(-) 29,92.00
No tangible reason for reduction of fund by way of surrender/ re-appropriation and final saving/ excess in the above sub-heads has been intimated (July 2017).				

### 2217 Urban Development

- 05 Other Urban Development Schemes
- 192 Assistance to Municipalities / Municipal Councils

# Non Plan

15. 025 Assistance to the ULBs as General Basic Grant as recommended by the 14th Finance Commission (14-FC) (14-FC) [MA]

O 5,25,70.00 R 5,25,69.35 4,05,60.35 (-) 1,20,09.00

	Head		Total grant	Actual expenditure (₹ in lakh)	Excess (+) Saving (-)
	Plan	STATE PLAN (ANNUAL I	PLAN & XII TH PLAN)		
16.	SP016	West Bengal Urban Employm	ent Scheme [MA]		
		O 96,52.00 R (-) 7.89	96,44.12	90,74.12	(-) 5,70.00
		R (-) 7.89			
17	SP024	National Urban Livelihood M	ission (State Share) (OCASPS) [MA	<b>4</b> 1	
1/.	51 02 1		18,62.21	5,47.23	(-) 13,14.98
		O 18,70.00 R (-) 7.79	10,02,21	5,47.25	(-) 13,14.70
18.	SP025		ission (Central Share) (OCASPS)		
		[MA] O 70 13 00 ]	45,36.13	3,70.50	(-) 41,65.63
		O 70,13.00 R (-) 24,76.87	13,50.13	3,70.50	() ,
19.	Plan	Assistance to Nagar Panchaya equivalent thereof  STATE PLAN (ANNUAL Pl Development of Notified Area  O 23,40.00  R (-) 0.41		16,71.59	(-) 6,68.00
20.	SP038		[Housing for All (Urban)] (Central		
		O 7,20.00 R (-) 0.56	7,19.44	5,18.44	(-) 2,01.00
	789	Special Component Plan for S	cheduled Castes		
		STATE PLAN (ANNUAL P	*		
21.	SP018	Grants for UIDSSMT & IHSE (JNURM) [MA]	OP under JNNURM (State Share)		
		O 16,50.00 R (-) 0.85	16,49.15	4,62.15	(-) 11,87.00
		•			
22.		West Bengal Urban Employme	ent Scheme [MA]		
		O 49,50.00 R (-) 0.82	49,49.18	47,16.18	(-) 2,33.00
		R $(-) 0.82$	12,77.10	17,10.10	( ) 2,33.00

Head		Total grant	Actual expenditure (₹ in lakh)	Excess (+) Saving (-)
23. SP029	National Urban Livelihood Mission	(State Share) (OCASPS) [M.	A]	
	O 8,80.00	8,79.58	3,05.58	(-) 5,74.00
	O 8,80.00 R (-) 0.42	,	,	()-,-
24. SP030	National Urban Livelihood Mission [MA]	(Central Share) (OCASPS)		
		27,37.02	2,46.02	(-) 24,91.00
	O 33,00.00 R (-) 5,62.98			
<b>Non Plan</b> 25. 002	General Direction and Administration  Directorate of Municipal Engineerin  O 28,66.90 R (-) 12.69  Planning, execution and supervision [MA]  O 3,77.43 R (-) 4.61	28,54.21	23,46.76	(-) 5,07.45 (-) 1,06.86
3604	Compensation and Assignments to Raj Institutions	Local Bodies and Panchay	ati	
00				
103	Entertainment Tax			
Non Plan				
27. 005	Grantsin-Aid to the Municipal Cor Bodies [MA]	poration and other Local		
	O 1,06,07.00 R (-) 0.78	1,06,06.22	1,04,36.22	(-) 1,70.00
	R $(-) 0.78 \int$			

]	Head			Total grant	Actual expenditure (₹ in lakh)	Excess (+) Saving (-)
•		6 Taxes on V	Vehicles			
	on Plar		id to Municipalitic	o [MA]		
28.	002		id to Municipalities		20.11.15	( ) <b></b>
		O R	(-) 0.96	30,85.17	29,11.17	(-) 1,74.00
				on of fund by way of surrender/ reintimated (July 2017).	-appropriation and	final saving in
	2217	Urban Dev	elopment			
	05	Other Urba	an Development Sch	hemes		
	191	Assistance	to Municipal Corpo	orations		
Nor	ı Plan					
29.	009	Grants to L	ocal Bodies in com	nection with their election [MA]		
		O	5,00.00	5,00.00	••	(-) 5,00.00
30.	026			eneral Performance Grant as nance Commission (14-FC) (14-FC)	) [MA]	
			,04,45.00	1,04,45.00	••	(-) 1,04,45.00
				LAN & XII TH PLAN)		
31.	SP055	(JNURM)		PP under JNNURM (State Share)		
		O	3,00.00	3,00.00		(-) 3,00.00
	192	Assistance	to Municipalities /	Municipal Councils		
Nor	ı Plan					
32.	003	Grants to 1	Municipalities to m	eet in connection with their election	ı [MA]	
		O	9,20.00	9,20.00	••	(-) 9,20.00
33.	026			eneral Performance Grant as nance Commission (14-FC) (14-FC)	[MA]	
		O 1	,55,16.00	1,55,16.00	••	(-) 1,55,16.00
	193	Assistance equivalent		ts/Notified Area Committees or		
Non	n Plan					
34.	003	Grants to N election [M		to meet in connection with their		
		0	84.00	84.00	••	(-) 84.00

	Head			Total grant	Actual expenditure (₹ in lakh)	Excess (+) Saving (-)
	Plan	STATE PI	LAN (ANNUAL PLAN &	XII TH PLAN)		
35.	SP010		e Notified Authorities for U ) (JNURM) [MA]	JIDSSMT & IHSDP		
		O	3,00.00	3,00.00	••	(-) 3,00.00
		Reasons for (July 2017).	non-utilisation of entire be	udgeted fund in the above	e sub-heads have not	been intimated
	2215	Water Supp	oly and Sanitation			
	01	Water Suppl	ly			
	101	Urban Water	r Supply			
No	n Plan					
36.	005	O & M of M	Iunicipal Water Supply Sch	nemes [MA]		
		0	20,91.06	20,91.06	19,86.05	(-) 1,05.01
	2217	Urban Deve	planment			
	05		n Development Schemes			
		Construction	_			
			AN (ANNUAL PLAN & X	(II TH PLAN)		
37.			n/Re-development of Housi		.]	
			36,00.00	36,00.00	32,40.00	(-) 3,60.00
		Reasons for	saving in the above sub-hea	ads have not been intimated	d (July 2017).	

Head		otal grant	Actual expenditure (₹ in lakh)	Excess (+) Saving (-)
221	7 Urban Development			
0	l State Capital Development			
10	1 Greater Calcutta Development Scheme			
Non Pla	n			
38. 00	OS Grants to Kolkata Municipal Corporation supply, sewerage and drainage account [N			
	O 1,07.00	1,07.00	••	(-) 1,07.00
	Reasons for non-utilisation of entire fund	have not been intimated (	July 2017).	
221	7 Urban Development			
0	5 Other Urban Development Schemes			
19	1 Assistance to Municipal Corporations			
	n STATE PLAN (ANNUAL PLAN & XI Construction of Sports Complex at Desh (State Share) [MA] O 1,00.00 R (-) 1,00.00		l 	
	Reasons for surrender of entire fund have	not been intimated (July	2017).	
221	7 Urban Development			
0	5 Other Urban Development Schemes			
78	9 Special Component Plan for Scheduled C	Castes		
	n STATE PLAN (ANNUAL PLAN & XI	· · · · · · · · · · · · · · · · · · ·		
40. SP02	23 Construction/Re-Development of Housing	ng of the Urban Poor [MA	.]	
	$ \begin{array}{ccc} O & & 11,00.00 \\ R & & (-) 1,10.00 \end{array} $	9,90.00	9,90.00	

Head		otal grant	Actual expenditure (₹ in lakh)	Excess (+) Saving (-)
796	Tribal Areas Sub-Plan			
Plan	STATE PLAN (ANNUAL PLAN & Y Grants for UIDSSMT & IHSDP under J	· ·		
41. SP009	(JNURM) [MA]	NNOKWI (State Share)		
	O 4,50.00 R (-) 3,23.96	1,26.04	1,26.04	••
	R $(-)$ 3,23.96			
42. SP016	National Urban Livelihood Mission (Sta	ate Share) (OCASPS) [N	MA]	
	O 2,40.00 R (-) 1,91.27	48.73	48.73	••
	R $(-)$ 1,91.27 $\int$			
43. SP017	National Urban Livelihood Mission (Cer [MA]	ntral Share) (OCASPS)		
		14.27	14.27	••
	O 9,00.00 R (-) 8,85.73			
80	General			
191	Assistance to Local Bodies, Corporation Improvement Boards etc.	ns, Urban Development	Authorities, Town	
	1			
Plan	STATE PLAN (ANNUAL PLAN & X	II TH PLAN)		
44. SP003	Grants to Urban Local Bodies as per Rec State Finance Commission (GLB) [MA]			
	O 1,12,65.00	75,47.62	75,47.62	••
	R (-) 37,17.38			
192	Assistance to Municipalities /Municipal	Councils		
	STATE PLAN (ANNUAL PLAN & X			
	Grants to Urban Local Bodies as per Rec	, and the second second		
43. 51 001	State Finance Commission (GLB) [MA]			
	O 1,60,16.00	1,18,63.40	1,18,63.40	••
	R (-) 41,52.60 J			
789	Special Component Plan for Scheduled	Castes		
	STATE PLAN (ANNUAL PLAN & X		<b>G</b>	
46. SP006	Grants to Urban Local Bodies as per rec Finance Commission (GLB) [MA]	commendation of Third	State	
	O 93,92.00 }	71,25.27	71,25.27	••
	R $(-)$ 22,66.73			

Head	Total		Actual expenditure (₹ in lakh)	Excess (+) Saving (-)
796	Tribal Areas Sub-Plan			
	STATE PLAN (ANNUAL PLAN & XII T	,		
47. SP003	Grants to Urban Local Bodies as per Recommendate Finance Commission (GLB) [MA]	nendation of Third		
	O 11,67.00 R (-) 2,09.44	9,57.56	9,57.56	••
	R (-) 2,09.44			
800	Other Expenditure			
Plan	STATE PLAN (ANNUAL PLAN & XII T	H PLAN)		
48. SP002	Construction of Municipal Buildings [MA]			
	O 10,00.00 R (-) 1,00.00	9,00.00	9,00.00	••
	R $(-) 1,00.00 \int$			
2217	Urban Development			
05	Other Urban Development Schemes			
192	Assistance to Municipalities / Municipal Cou	incils		
	STATE PLAN (ANNUAL PLAN & XII T) Urban Primary Health Care Service[MA]	H PLAN)		
47. 51 017	O 4,60.00 R (-) 98.06	3,61.95	3,61.95	••

Reasons for withdrawal of fund based on actual expenditure in the above sub-heads have not been intimated (July 2017).

(iii) Saving mentioned above was partly counter-balanced by excess mainly under:

Head		Total grant	Actual expenditure (₹ in lakh)	Excess (+) Saving (-)	
2217	<b>Urban Development</b>				
05	Other Urban Development Schemes				
192	Assistance to Municipalities / Municipal Councils				
Non Plan					
50. 008	Dearness concession to the employe	ees of Municipalities [MA	A]		
	O 1,68,00.00 S 21,43.26	1,89,43.26	1,91,25.88	+1,82.62	
	S 21,43.26				

Augmentation of fund by supplementary provision was stated to be required for Dearness Concession to the employees of Municipalities. Reasons for final excess have not been intimated (July 2017).

### 2235 Social Security and Welfare

02 Social Welfare

200 Other Programmes

### Plan STATE PLAN (ANNUAL PLAN & XII TH PLAN)

51. SP029 Somobyathi - Financial Assistance to Bereaved Family members of deceased person who are in extreme financial necessity [MA]

S 6,00.00 6,00.00 19,55.80 +13,55.80

Creation of fund through supplementary provision obtained for financial assistance to Bereaved Family Members of Deceased Person who are in Extreme Financial Necessity under Somobyathi. Reasons for excess have not been intimated (July 2017).

Total grant Actual Excess (+)
Head expenditure Saving (-)
(₹ in lakh)

#### 2217 Urban Development

- 05 Other Urban Development Schemes
- 192 Assistance to Municipalities / Municipal Councils

#### Non Plan

52. 023 Grants to other Urban Local Bodies except KMC & HMC for adjustment of electricity charges/dues payable to WBSEDCL/CESC Ltd. [MA]

Enhancement of fund by supplementary provision obtained was stated to be required for Grants to others Urban Local Bodies except KMC & HMC for adjustment of Electricity charges/dues payable to WBSEDCL/ CESC LTD. Reasons for reduction of fund and final excess have not been intimated (July 2017).

#### 2217 Urban Development

- 05 Other Urban Development Schemes
- 192 Assistance to Municipalities / Municipal Councils

### Plan STATE PLAN (ANNUAL PLAN & XII TH PLAN)

53. SP029 Pradhan Mantri Awas Yojana [Housing for All (Urban)] (State Share) (OCASPS) [MA]

Augmentation of fund through supplementary provisions obtained in March,2017 was stated to be required for providing Pradhan Mantri Awas Yojana. Reasons for final excess have not been intimated (July 2017).

Head			Total grant	Actual expenditure (₹ in lakh)	Excess (+) Saving (-)
2217	Urban De	velopment			
05	Other Urb	an Development Schemes			
789	Special Co	emponent Plan for Scheduled	l Castes		
Plan	STATE PI	LAN (ANNUAL PLAN & 2	XII TH PLAN)		
54. SP034		fantri Awas Yojana [Housing CASPS) [MA]	g for All] (Urban) (State		
	O	41,14.00 22,92.76	64,06.76	1,36,66.94	+72,60.18
	R	22,92.76			
796	Tribal Area	as Sub-Plan			
		LAN (ANNUAL PLAN & 2	VII TH DI AN)		
	Pradhan M	fantri Awas Yojana [Housing CASPS) [MA]	· · · · · · · · · · · · · · · · · · ·		
	O R	11,22.00 6,82.82	18,04.82	37,27.36	+19,22.54
No tangible reason for enhancement of fund by way of surrender/re-appropriation and final excess in the above sub-heads has been intimated (July 2017).  2217 Urban Development					
80	General				
800	Other Expe	enditure			
Non Plan					
56. 001	Grant to K [MA]	MC / HMC for adjustment of	of Energy Bills of CESC		
		1,26,00.00	94,50.00	4,76,00.00	+3,81,50.00
	R (-	1,26,00.00			

No tangible reason for reduction of fund by way of surrender and final excess in the above sub-head have been intimated (July 2017).

Head			Total grant	Actual expenditure (₹ in lakh)	Excess (+) Saving (-)
2215	Water Su	pply and Sanitation			
02	Sewerage	and Sanitation			
789	Special C	Component Plan for Schedu	uled Castes		
Plan	STATE P	LAN (ANNUAL PLAN &	& XII TH PLAN)		
57. SP003		harat Mission (Urban) (Stassets (OCASPS) [MA][MA	ate Share) (OCASPS) 35-Gran	ts for creation of	
	О	1,00,00.00	1,00,00.00	1,01,20.85	+1,20.85
2217	Urban De	evelopment			
05	Other Urb	oan Development Schemes			
191	Assistance	e to Municipal Corporation	1		
Non Plan					
58. 020		Concession to the employe .L. Bodies in KMD & Nor	ees of Municipal Corporations n-KMD Areas [MA]		
		3,37,79.49	3,37,79.49	3,62,05.70	+24,26.21
		LAN (ANNUAL PLAN &	, and the second se		
59. SP073			Kolkata Environmental KEIIP) (ADB) (Sate Share)		
	O	20,00.00	20,00.00	36,00.00	+16,00.00
193	Assistance equivalent	e to Nagar Panchayats/Noti	ified Area Committees or		
		LAN (ANNUAL PLAN &			
60. SP039	Share) (O	Mantri Awas Yojana [Hous CASPS) [MA]	ing for All (Urban)] (State		
	O	3,84.00	3,84.00	7,23.56	+3,39.56
789	Special Co	omponent Plan for Schedul	led Castes		
		LAN (ANNUAL PLAN &			
61. SP033		Mantri Awas Yojana [Hous CASPS) [MA]	ing for All (Urban)] (Central		
	О	77,00.00	77,00.00	97,33.09	+20,33.09
796	Tribal Are	eas Sub-Plan			
Plan	STATE P	LAN (ANNUAL PLAN &	& XII TH PLAN)		
62. SP020		Mantri Awas Yojana [Hous CASPS) [MA]	ing for All (Urban)] (Central		
	O	21,00.00	21,00.00	26,54.47	+5,54.47
	Reasons	for excess in the above sub	b-heads have not been intimate	ed (July 2017).	

Head

Total grant
Actual
expenditure
(₹ in lakh)

Excess (+)
Saving (-)

101

Integrated Development

Actual
expenditure
(₹ in lakh)

Integrated Development of Small and Medium Towns

191
Assistance to Municipal Corporation

Plan
FTATE PLAN (ANNUAL PLAN & XII TH PLAN)

63. SP006
Setting up/ Modernization of Abattoirs (State Share) [MA]

" 1,55.02 +1,55.02

Reasons for incurring expenditure without budget provision have not been intimated (July 2017). This attracts the criteria of New Services.

### Revenue ( Charged )

- (i) The charged appropriation closed with a saving of ₹13.75 lakh (0.98 per cent of budget provision).
- (ii) Saving occurred mainly under:

	Total	Actual	Excess (+)
Head	appropriation	expenditure	Saving (-)
		(₹ in lakh)	

#### 2049 Interest Payments

60 Interest on Other Obligations

101 Interest on Deposits (Charged)

#### Non Plan

64. 009 Interest on Finance Commission Grants relating to MA Deptt [MA]

$$O = 2,00.00$$
  
 $S = 12,00.00$   
 $R = (-) 13.75$ 

13,86.25

Enhancement of fund through supplementary provision was stated to be required for interest on Finance Commission Grants relating to M.A. Department. Reasons for reduction of fund through reappropriation/ surrender based on actual expenditure have not been intimated (July 2017).

13,86.25

### Capital (Voted)

- (i) As the capital portion of the grant closed with a saving of ₹ 2,08,66.48 lakh (28.25 per cent of budget provision), supplementary provision of ₹ 59,15.91 lakh proved to be unjustified.
- (ii) Out of total saving of ₹ 2,08,66.48 lakh, the department surrender an amount of ₹ 1,38,74.92 lakh during the year.

(iii) Saving occurred mainly under:

	Total grant	Actual	Excess (+)
Head	_	expenditure	Saving (-)
		(₹ in lakh)	

#### 6217 Loans for Urban Development

- 60 Other Urban Development Schemes
- 191 Loans to Local Bodies, Municipal Corporation, etc.

### Plan STATE PLAN (ANNUAL PLAN & XII TH PLAN)

65. SP017 Loans to Kolkata Municipal Corporation for Kolkata Environmental Improvement Investment Program (KEIIP) (ADB) [EAP] (EAP) [MA]

 $\begin{array}{ccc}
O & 70,00.00 \\
S & 20,00.00
\end{array}$   $\begin{array}{cccc}
90,00.00 & 81,57.00 & (-) 8,43.00 \\
\end{array}$ 

Augmentation of fund through supplementary provision was stated to be required for loans to KMC for ADB funded KEIP. Reasons for saving have not been intimated (July 2017).

### 4217 Capital Outlay on Urban Development

- 03 Integrated Development of Small and Medium Towns
- 191 Assistance to Municipal Corporations

### Plan STATE PLAN (ANNUAL PLAN & XII TH PLAN)

66. SP001 Atal Mission for Rejuvenation and Urban Transformation (AMRUT) (Central Share) (OCASPS) [MA]

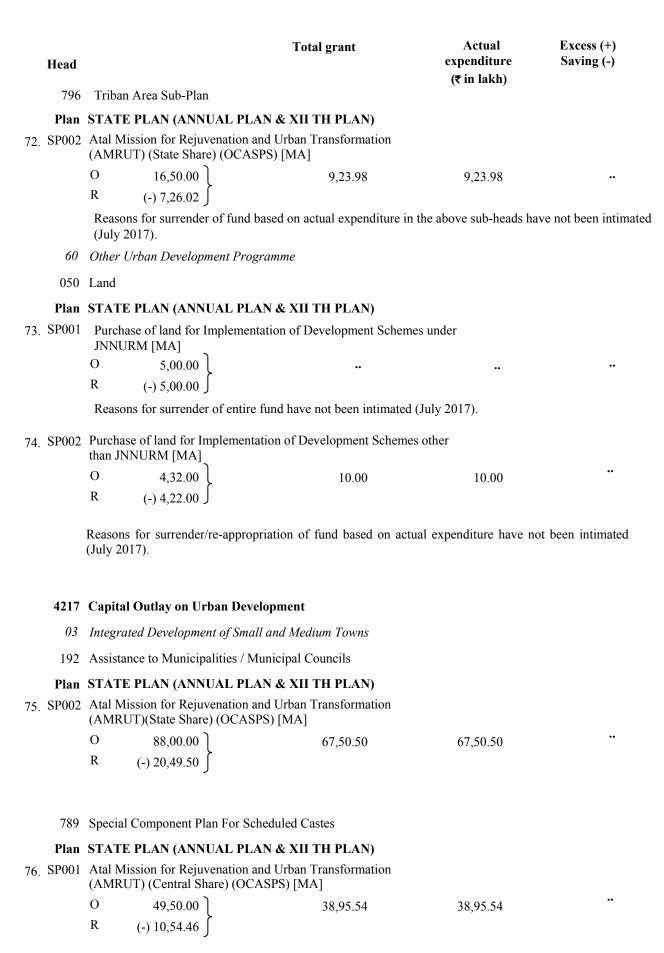
O 90,00.00 89,99.06 45,79.06 (-) 44,20.00

67. SP002 Atal Mission for Rejuvenation and Urban Transformation (AMRUT) (State Share) (OCASPS) [MA]

O 1,10,00.00 48,75.84 43,37.28 (-) 5,38.56 R (-) 61,24.16

No tangible reason for reduction of fund by way of surrender and final saving in the above sub-heads have been intimated (July 2017).

Head		Total grant	Actual expenditure (₹ in lakh)	Excess (+) Saving (-)
4215	Capital Outlay on W	ater Supply and Sanitation		
01	Water Supply			
796	Tribal Areas Sub-Plan			
Plan 68. SP012	,	UAL PLAN & XII TH PLA Scheme under BRGF (Central		
	O 3,00.00	3,00.0		(-) 3,00.00
	Reasons for non-utiliza	ation of entire budgeted fund	have not been intimated (July 20	017).
<b>4215</b> <i>01</i>	Capital Outlay on W  Water Supply	ater Supply and Sanitation		
101	Urban Water Supply			
	•	UAL PLAN & XII TH PLA		
69. SP003	O 36,00.00 R (-) 9.93	cheme under BRGF (Central 35,90.0		(-) 35,90.07
789	Special Component Pl	an for Scheduled Castes		
	· ·	UAL PLAN & XII TH PLA cheme under BRGF (Central	· ·	
		}	r and non-utilization of residual	(-) 10,90.65 fund in the above
4217	Capital Outlay on U	ban Development		
03	Integrated Developme	nt of Small and Medium Tow	vns	
789	Special Component Pl	an For Scheduled Castes		
	· ·	UAL PLAN & XII TH PLA		
71. SP002	Atal Mission for Reju (AMRUT) (State Shar	venation and Urban Transform e) (OCASPS) [MA]	nation	
	O 60,50.00 R (-) 26,62.07	33,87.9	33,87.93	••



Head	Total grant	Actual expenditure (₹ in lakh)	Excess (+) Saving (-)
796	Triban Area Sub-Plan		
Plan	STATE PLAN (ANNUAL PLAN & XII TH PLAN)		
77. SP001	Atal Mission for Rejuvenation and Urban Transformation (AMRUT) (Central Share) (OCASPS) [MA]		
	$ \begin{array}{ccc} O & & 13,50.00 \\ R & & (-) 2,87.68 \end{array} $	10,62.32	<b></b>
	Reasons for surrender of entire fund based on actual expendituintimated (July 2017).	are in the above sub-hear	ds have not been
	(iv) Excess occurred mainly under:		
Head	Total grant	Actual expenditure (₹ in lakh)	Excess (+) Saving (-)
4217	Capital Outlay on Urban Development		
03	Integrated Development of Small and Medium Towns		
192	Assistance to Municipalities / Municipal Councils		
Plan	STATE PLAN (ANNUAL PLAN & XII TH PLAN)		
78. SP001	Atal Mission for Rejuvenation and Urban Transformation (AMRUT)(Central Share) (OCASPS) [MA]		
	O 72,00.00 72,00.00	81,69.77	+9,69.77
60	Other Urban Development Programme		
192	Assistance to Municipalities / Municipal Councils		
Plan	STATE PLAN (ANNUAL PLAN & XII TH PLAN)		
79. SP001	Water Supply Schemes for Urban Local Bodies [MA]		
	O 50,00.00 50,00.00	78,20.65	+28,20.65
	Reasons for excess in the above sub-heads have not been intim	nated (July 2017).	

Section a	and Major Head		al grant or ropriation	Actual expenditure (₹ in thousand)	Excess (+) Saving (-)		
REVE	NUE -						
Major	Head						
2049	<b>Interest Payments</b>						
2217	Urban Developmen	nt					
2235	Social Security and Welfare						
2401	Crop Husbandry						
2501	Special Programmo	es for Rural Dev	velopment				
2505	Rural Employment	t					
2515	Other Rural Devel	opment Progran	nmes				
2575	Other Special Area	s Programmes					
3451	Secretariat-Econon	nic Services					
3604	Compensation and Bodies and Pancha	_					
Voted Original		65 93 30 ]					
_	elementary 35,	65,93,30 } 56,83,45 }	1,78,22,76,75	1,50,16,03,34	(-) 28,06,73,41		
Amo	unt surrendered during ear (31 March 2017)	20,02,12			29,26,81,31		
<b>Charge</b> Orig	e <b>d -</b> inal	17,30,00	17,30,00	4,01,88	(-) 13,28,12		
Amo	ount surrendered during	Ј			13,28,12		
the	year (31 March 2017)						
CAPIT							
Major							
4059	Capital Outlay on 1						
4515	Capital Outlay on		•	ammes			
4702	Capital Outlay on I	9					
6003	Internal Debt of the	e State Governn	nent				
Voted -	_						
Origi		9,19,50 3,91,00	13,10,50	13,43,79	+33,29		
	lementary	3,91,00					
the y	unt surrendered during ear (31 March 2017)				6,18,17		
<b>Charge</b> Orig	inal	2,00,00	2,00,00	12,02	(-) 1,87,98		
	plementary	Ј			1 07 00		
	Amount surrendered during the year (31 March 2017)						

# **Notes and Comments -**

# Revenue (Voted)

(i) In view of saving of ₹ 28,06,73.41 l	lakh (15.75 per cen	it of budget p	provision) in the	ne grant, s	upplementa	ary
provision of ₹ 35,56,83.45 lakh proved	excessive.					

- (ii) Out of final saving of ₹ 28,06,73.41 lakh, surrender of ₹ 29,26,81.31 lakh in March 2017 proved to be injudicious.

  (iii) Saving occurred mainly under:

(111)	Saving occurred mainly under:			
Head	Total gran	t	Actual expenditure	Excess (+) Saving (-)
			(₹ in lakh)	
2235	Social Security and Welfare			
<i>60</i> 110	Other Social Security and Welfare Programmes Other Insurance Schemes			
<b>Plan</b> 1. SP001	STATE PLAN (ANNUAL PLAN & XII TH PLA Aam Admi Bima Yojana for the PROFLAL Benefi			
	O $\{4,28.40\}$ R $\{-1,4,28.40\}$			
	R (-) 4,28.40 \int "		••	••
2515	Other Rural Development Programmes			
00				
101	Panchayati Raj			
Non Plan				
2. 017	Incentive Grant to Panchayati Raj Institutions for Fand Good Governance [PN]	Revenue Efforts		
	O 8,00.00	••		••
	R $(-)$ 8,00.00			
	STATE PLAN (ANNUAL PLAN & XII TH PLAN World Bank Assisted Project "Institutional Strengt Panchayats (ISGP) " in West Bengal (EAP) [PN]	*		
	O 1,12,50.00 R (-) 1,12,50.00	••		••
	R (-) $1,12,50.00$			
4. SP011	Rajiv Gandhi Panchayat Sashaktikaran Abhiyan (S (OCASPS) [PN] O 1,26.00	tate Share) 25%		
	R (-) 1,26.00 J			
789	Special Component Plan for Scheduled Castes			
Plan	STATE PLAN (ANNUAL PLAN & XII TH PLA	AN)		
5. SP005	World Bank Assisted Project "Institutional Strengt Panchayats (ISGP) "in West Bengal (EAP) [PN]	thening of Gram		
	O 37,50.00	••	••	
	R $(-)$ 37,50.00			

Head	Total	grant	Actual expenditure (₹ in lakh)	Excess (+) Saving (-)
800	Other Expenditure			
Non Plan				
6. 001	Production of Panchayati Raj Journal in Reg	ional Language		
	O $6,78.63$ R $(-) 6,78.63$			
	R (-) 6,78.63			
	STATE PLAN (ANNUAL PLAN & XII T	H PLAN)		
7. SP025	Grants to DGHC (GLB)[PN]			
	O 9,56.48 R (-) 9,56.48	••	••	••
	K (4) 2,30.48 J			
	Reasons for surrender of entire budgeted fund	in the above sub-heads	have not been intim	ated (July 2017).
2235	Social Security and Welfare			
60	Other Social Security and Welfare Programm	nes		
800	Other Expenditure			
Non Plan				
8. 002	Implementation of Sahay Programme [PN]			
	<b>&gt;</b>	11,00.00	11,01.47	+1.47
	R (-) 5,25.90 ]			
2505	Rural Employment			
01	National Programmes			
702	Jawahar Gram Samridhi Yojana			
Non Plan				
9. 001	Rural Works Programmes [PN]			
	O 39,73.62 R (-) 12,77.47	26,96.15	27,03.98	+7.83
	R (-) $12,77.47$			

Head		Total grant	Actual expenditure (₹ in lakh)	Excess (+) Saving (-)
2515	Other Rural Development Program	nmes		
00				
001	Direction and Administration			
Non Plan				
10. 002	District Establishment [PN] O	33,38.75	33,44.87	+6.12
102 <b>Non Plan</b>	Community Development			
	Block Headquarters [PN]			
	O 1,72,11.91 R (-) 26,33.70	1,45,78.21	1,51,32.95	+5,54.74
800 <b>Non Plan</b>	Other Expenditure			
	Panchayat Elections [PN]			
	O 27,63.77 R (-) 27,63.77		49.94	+49.94

Reasons for surrender of fund and final excess in the above sub-heads have not been intimated (July 2017).

### **2515 Other Rural Development Programmes**

00

101 Panchayati Raj

### Non Plan

13. 009 Grants-in-aid/Contribution to the Gram Panchayats for Meeting the Cost of TA, DA etc. of their Members & Remuneration of Office Bearers and other Contingent Expenditure [PN]

Head		Total grant	Actual expenditure (₹ in lakh)	Excess (+) Saving (-)
198 A	Assistance to Gram Panchayats			
Non	Plan			
14. 005	Assistance to RLBs as Basic Grant a Finance Commission (PN)  O 21,21,61.00 R (-) 1,37.41	21,20,23.59	7,47,48.69	(-) 13,72,74.90
F	R (-) 1,37.41 \int \text{Reasons for surrender of fund and final }	saving in the above sub-head	ds have not been in	ntimated (July 2017).
	Special Programmes for Rural Deve Self Employment Programme	elopment		
789	Special Component Plan for Schedule	ed Castes		
	STATE PLAN (ANNUAL PLAN & National Rural Livelihood Mission (N (OCASPS) (OCASPS) [PN]			
	O 76,32.30 R (-) 11,59.74	64,72.56	64,72.56	
2505	Rural Employment			
60	Other Programmes			
106	National Rural Employment Guarante	e Scheme		
	STATE PLAN (ANNUAL PLAN &	· · · · · · · · · · · · · · · · · · ·		
16. SP001	National Rural Employment Guarante (State Share) (OCASPS) [PN]	ee scheme (MONKEGA)		
	O 2,48,00.00 R (-) 45,16.95	2,02,83.05	2,02,83.05	••
17. SP004	National Rural Employment Guarante (Central SHare) (OSASPS) [PN]	e Scheme (MGNREGA)		
	O 22,32,00.00 R (-) 6,37,52.54	15,94,47.46	15,94,47.46	

Head		Total grant	Actual expenditure (₹ in lakh)	Excess (+) Saving (-)
789	Special Component Plan for Schedul	ed Castes		
Plan	STATE PLAN (ANNUAL PLAN &	& XII TH PLAN)		
18. SP002	National Rural Employment Guarat (State Share) (OCASPS) [PN]	ntee Scheme (MGNREGA)		
	O 2,48,00.00 R (-) 45,16.95	2,02,83.05	2,02,83.05	
19. SP006	National Rural Employment Guarant (Central Share) (OCASPS) [PN]	eee Scheme (MGNREGA)		
	0 22 22 00 00 )	18,44,47.46	18,44,47.46	
796	Tribal Areas Sub-Plan			
Plan	STATE PLAN (ANNUAL PLAN &	& XII TH PLAN)		
20. SP004	National Rural Employment Guaran (State	tee Scheme (MGNREGA)		
	O 1,24,00.00 R (-) 57,96.22	66,03.78	66,03.78	<b></b>
21. SP005	National Rural Employment Guaran (Central Share) (OCASPS) [PN]	tee Scheme (MGNREGA)		
	O 11,16,00.00 R (-) 5,09,65.94	6,06,34.06	6,06,34.06	••
2515	Other Rural Development Program	mmes		
00				
001	Direction and Administration			
Non Plan				
	Head Quarter-Supervision [PN]			
	O 4,16.64 R (-) 1,15.97	3,00.67	3,00.67	••

Head	Total grant	Actual expenditure (₹ in lakh)	Excess (+) Saving (-)
101	Panchayati Raj		
Non Plan			
23. 011	Grants-in-aid/Contribution to Panchayat Samities for Mee cost of TA, DA etc. of their Members and Remuneration of Bearers and other Contingent Expenditure [PN]		
	O 16,80.00 R (-) 1,31.52	15,48.48	
	R (-) $1,31.52$	,	
	Grants-in-aid/Contributions to the Zilla Parishad - Contribution Salaries of the Employees of the Zilla Parishads [		
	O 75,50.00 73,04.14 R (-) 2,45.86	73,04.14	••
	R (-) $2,45.86$ $\int$		
<b>Plan</b> 25. SP002	Assistance to Zilla Parishad/District Level Panchayat  STATE PLAN (ANNUAL PLAN & XII TH PLAN)  Assistance to Zilla Parishads for Meeting the Critical Gap Development Schemes and other Development Programm Backward Rural Areas [PN]  O 8,50.50  R (-) 85.05		
	Grants to Panchayat Bodies as per recommendation of thir Finance Commission (GLB) [PN]  O 1,05,21.28 39,30.37  R (-) 65,90.91	rd State 39,30.37	
197	Assistance to Block Panchayats		
Plan	STATE PLAN (ANNUAL PLAN & XII TH PLAN)		
	Grant to Panchayat Bodies as per recommendation of third Finance Commission (GLB) [PN]	State	
	$ \begin{array}{ccc} 0 & 1,05,21.28 \\ R & (-)65,90.91 \end{array} $ 39,30.37	39,30.37	

Н	ead	Tota	l grant	Actual expenditure (₹ in lakh)	Excess (+) Saving (-)
1	198	Assistance to Gram Panchayats			
N	lon P	-			
28.		General performance grant as recommended Commission (14th -FC) [PN]	by the 14th Finance		
		O $2,78,30.00$ R $(-)9,32.66$ $2,6$	68,97.34	2,68,97.34	
I	Plan	STATE PLAN (ANNUAL PLAN & XII T	H PLAN)		
29. SI	P001	Grant to Panchayat Bodies as per recommer Finance Commission (GLB) [PN]	ndation of third State		
		O 3,06,07.36 } R (-) 1,89,94.90 }	,16,12.46	1,16,12.46	
		R (-) $1,89,94.90$			
	789	Special Component Plan for Scheduled Cast	es		
		STATE PLAN (ANNUAL PLAN & XII T	*		
30. SI	P006	Grant to Panchayat Bodies as per recommer Finance Commission (GLB) [PN]	ndation of third State		
		O 3,73,02.72 1 R (-) 2,31,89.12	,41,13.60	1,41,13.60	••
		R (-) 2,31,89.12 J			
	796	Tribal Areas Sub-Plan			
		STATE PLAN (ANNUAL PLAN & XII T Scheme under RIDF (RIDF) [SH]	TH PLAN)		
		O 57,38.88 R (-) 35,95.04	21,43.84	21,43.84	
		R (-) 35,95.04			
	000	Other Europediture			
		Other Expenditure	WE DE AND		
		STATE PLAN (ANNUAL PLAN & XII T Assistance to Panchayati Raj Bodies for Imp Provident Fund Scheme for Landless Agricu	olementation of		
		_	15,08.27	15,08.27	
		$ \begin{array}{ccc} O & 20,66.40 \\ R & (-) 5,58.13 \end{array} $			7
33. SI	P013	Assistance to Panchayati Raj Bodies for run Kendra (CECs)	ning Sishu Siksha		
			93,28.00	93,28.00	
		O 94,50.00 R (-) 1,22.00			

Head		Total grant	Actual expenditure (₹ in lakh)	Excess (+) Saving (-)
3451	Secretariat-Economic Services			
00				
090	Secretariat			
Non Plan				
34. 021	Department of Panchayat and Con Community Development Branch			
	O 5,42.14	4,49.58	4,49.58	••
	O 5,42.14 R (-) 92.56			
00	Compensation and Assignments Raj Institutions	to Local Bodies and Panc	hayati	
103 <b>Non Plan</b>	Entertainment Tax			
	Grants-in-aid to the Panchayat fro	om Panchayat Fund [Pn]		
	O 29,73.00 R (-) 2,58.42	27,14.58	27,14.58	••
200	Other Miscellaneous Compensation	ons and Assignments		
Non Plan				
36. 041	Grants to Zilla Parishads in lieu of Cesses [PN]	f Landlords' Tenants' Share	of	
	$ \begin{array}{ccc} O & & 3,60.00 \\ R & & (-)2,72.63 \end{array} $	87.37	87.37	••
	R $(-)$ 2,72.63			

Reasons for surrender of fund based on actual expenditure in the above sub-heads have not been intimated (July 2017).

**Total grant** 

Actual

Excess (+)

Head		Total grant	expenditure (₹ in lakh)	Saving (-)
2515	Other Rural Developm	ent Programmes		
00				
101	Panchayati Raj			
Non Plan				
37. 010		ons to the Panchayat Samities - laries of the Employees of Panchayat		
	O 72,50.00	74,16.08	74,16.26	+0.18
	S 6,90.88 R (-) 5,24.80			
	R (-) 5,24.80 J			
	Salary Grant and other G	in March 2017 was stated to be requarant to the Employees of Panchayat Sar excess of ₹ 0.18 lakh have not been intin	nities. Reasons for sur	
2515	Other Rural Developm	ent Programmes		
00				
101	Panchayati Raj			

38. 004 Contribution towards Salaries of Employees of Gram Panchayats

Non Plan

Supplementary provision in March 2017 was stated to be required for providing additional fund for establishment charge towards Employees of Gram Panchayat. Reasons for surrender of Fund of ₹ 20,69.19 lakh and final saving of ₹ 1.55 lakh have not been intimated (July 2017).

Head			Total grant	Actual expenditure (₹ in lakh)	Excess (+) Saving (-)
2515	Other Rura	l Development Progra	ammes		
00					
196	Assistance to	o Zilla Parishad/Distric	t Level Panchayat		
Plan	STATE PLA	AN (ANNUAL PLAN	& XII TH PLAN)		
39. SP001		o Zilla Parishad for Imp X Yojana (PMGSY) Sch	olementation of Pradhan Meme [PN]	Mantri	
	O 2,	79,40.50	2,79,40.50	2,79,40.50	••
	O 2, S R (-)	41,94.50			
	R (-)	41,94.50			
	additional fur			was stated to be require entire supplementary pro	
40. SP004	(OCASPS) [	PN1	a (PMGSY) (Central Shar	re)	
	O 4,6 S 6,3 R (-) 2,	34,57.50	8,41,24.07	8,41,24.07	••
	R (-) 2,	63,01.43			
	Share and S			tated to be required for er of fund based on actual	
2515	Other Pure	al Development Progra	ammas		
2313	Omei Kula	Development i rogi			
	Panchayati I	Raj			
Non Pla	n				
41. 008	Contribution [PN]	n towards Allowance of	f Sarkars under Gram Pan	chayats	
	О	4,20.00	4,20.00	2,75.72	(-) 1,44.28

Reasons for saving have not been intimated (July 2017).

(iv) Saving mentioned above was partly counter-balanced by excess mainly under :

	Head			Total grant	Actual expenditure (₹ in lakh)	Excess (+) Saving (-)
	2235	Social Sec	curity and Welfare			
	60	Other Soc	cial Security and Welfare P	rogrammes		
	789	Special Co	omponent Plan for Schedul	ed Castes		
	Plan	STATE P	PLAN (ANNUAL PLAN &	& XII TH PLAN)		
42.	SP002		against ACA for National (Share) (NSAP) [PN]	Old Age Pension [NOAPS]		(0.51.41
		O	1,57,92.00	1,57,92.00	2,27,43.41	+69,51.41
43.	SP004	National ([PN]	Old Age Pension Scheme [1	NOAPS] (State Share) (NSAP)	1	
		О	1,57,92.00	1,57,92.00	2,27,43.41	+69,51.41
	2501	Special P	rogrammes for Rural Dev	velopment		
	06	Self Empl	oyment Programme	•		
	102		Rural Livelihood Mission			
	DI		DI ANIZANININA DI ANI	O WHITH DI AND		
	Plan	SIAIE	PLAN (ANNUAL PLAN	& XII 1H PLAN)		
44.	. SP002		Rural Livelihood Mission (1	NRLM) (Central Share)		
		(OCASPS	) [FN]			
		O	23,48.40	23,48.40	32,67.01	+9,18.61
	2515	Othon Du	ıral Development Prograr	mm os		
	00	Other Ku	irai Developinent i rograi	illies		
		Special Co	omponent Plan for Schedul	ed Castes		
		•	PLAN (ANNUAL PLAN &			
45.			under RIDF(RIDF) [PN]	• 144 1 1 1 1 1 1 1 1 1 1 1 1 1 1 1 1 1		
		O	62,48.00	62,48.00	1,18,96.10	+56,48.10
46.	SP009	Nirmal Bl	harat Abhiyan(NBA)(Centr	ral Share)75%(OCASPS) [PN]		
47.	SP010	O Nirmal Bl	82,19.40 harat Abhiyan(NBA)(State	82,19.40 Share) 25%(OCASPS)[PN]	2,80,13.43	+1,97,94.03
		О	12,60.00	12,60.00	1,86,75.62	+1,74,15.62
	796	Tribal Are	eas Sub-Plan			
	Plan	STATE P	PLAN (ANNUAL PLAN &	& XII TH PLAN)		
48.			under RIDF (RIDF) [PN]	,		
		O	14,20.00	14,20.00	27,72.80	+13,52.80

Head			Total grant	Actual expenditure (₹ in lakh)	Excess (+) Saving (-)
49. SP007	Nirmal Bha	rat Abhiyan (NBA)(Cen	ntral Share)75%(OCASPS	)[PN]	
	O	11,74.20	11,74.20	33,16.67	+21,42.47
50. SP008	Nirmal Bha	rat Abhiyan (NBA)(Stat	e Share)25%(OCASPS)[I	PN]	
	O	6,30.00	6,30.00	22,11.11	+15,81.11
	Reasons for	excess in the above sub	heads have not been inti	mated (July 2017).	
<b>2515</b> <i>00</i>	Other Rural	l Development Progran	nmes		
800	Other Expen	diture			
	Infrastructure	AN (ANNUAL PLAN & e Development in Rural ry Entry Tax Fund (WB	Areas by West Bengal		
				39,72.41	+39,72.41
	Reasons for ir	ncurring expenditure wit	thout budget provision hav	ve not been intimated (J	uly 2017).
<b>2515</b> 00	Other Rural	l Development Prograr	nmes		
	Other Expend	diture			
		AN (ANNUAL PLAN & er RIDF(RIDF) [PN]	& XII TH PLAN)		
	O R	65,32.00 (-) 28.40	65,03.60	1,21,51.70	+56,48.10

Reasons for surrender of fund and final excess have not been intimated (July 2017).

	Head		Total grant	Actual expenditure (₹ in lakh)	Excess (+) Saving (-)
	2235	Social Security and We	elfare		
	60	Other Social Security ar	nd Welfare Programmes		
	102	Pensions under Social S	ecurity Schemes		
		`	AL PLAN & XII TH PLAN)		
53.	SP001	National Old Age Pension Share)(NSAP)[PN]	on Scheme [NOAPS] (State		
		/ / /	4,82,35.00	7,23,65.38	+2,41,30.38
		$ \begin{array}{ccc} O & & 4,47,44.00 \\ S & & 34,91.00 \end{array} $			
54.	SP002	Provision against ACA: (Central Share) (NSAP)	for National Old Age Pension[NOAPS] [PN]		
		O 4,47,44.00 S 34,91.00		7,23,65.38	+2,41,30.38
		S $34,91.00$ $\int$			
55.	SP003	Provision against ACA: (Central Share)(NSAP)	for National Family Benefit Scheme[NFB: [PN]	S]	
		O 29,40.00 S 1,68.00		46,61.92	+15,53.92
		S $1,68.00$			
56.	SP007	National Family Benefit [PN] (NSAP) [PN]	t Scheme (NFBS) (State Share) (NSAP)		
		O 29,40.00 }	31,08.00	46,61.92	+15,53.92
		S 1,68.00 J			
	789	Special Component Plan	n for Scheduled Castes		
	Plan	STATE PLAN (ANNU	AL PLAN & XII TH PLAN)		
57.	SP005	Provision against ACA (Central Share) (NSAP)	for National Family Benefit Scheme [PN][URIF][PN]		
		O 9,24.00 S 53.00	9,77.00	14,65.17	+4,88.17
		S 53.00 \int			
58.	SP006	National Family Benefit [PN] (NSAP) [PN]	Scheme (NFBS) (State Share) (NSAP)		
		O 9,24.00 S 53.00	9,77.00	14,65.17	+4,88.17
		S 53.00 J			

Head	To	otal grant	Actual expenditure (₹ in lakh)	Excess (+) Saving (-)
796	Tribal Areas Sub-Plan		(	
Plan	STATE PLAN (ANNUAL PLAN & XI	II TH PLAN)		
59. SP002	Provision against ACA for National Old (Central Share) (NSAP) [PN]	Age Pension [NOAPS]		
	$ \begin{array}{ccc} O & & 52,64.00 \\ S & & 2,50.00 \end{array} $	55,14.00	82,70.33	+27,56.33
60. SP003	National Old Age Pension Scheme [NOA [PN]	APS] (State Share) (NSAI	2)	
	$ \begin{array}{ccc} O & & 52,64.00 \\ S & & 2,50.00 \end{array} $	55,14.00	84,47.93	+29,33.93
61. SP011	National Family Benefit Scheme (NFBS) [PN] (NSAP) [PN]	(State Share) (NSAP)		
	O 3,36.00 S 21.00	3,57.00	5,32.79	+1,75.79
2501	Special Programmes for Rural Develop	oment		
06	Self Employment Programme			
102	National Rural Livelihood Mission			
Plan	STATE PLAN (ANNUAL PLAN & XI	I TH PLAN)		
62. SP001	National Rural Livelihood Mission for W Share)(OCASPS) [PN]	omen(State		
	O 12,60.00 S 7,35.00	19,95.00	30,77.61	+10,82.61
789	Special Component Plan for Scheduled C	Castes		
	STATE PLAN (ANNUAL PLAN & XI			
63. SP006	National Rural Livelihood Mission (NRL (OCASPS) (OCASPS) [PN]	(State Share)		
	O 18,90.00 S 6,46.00	25,36.00	38,06.39	+12,70.39
796	Tribal Areas Sub-Plan			
Plan	STATE PLAN (ANNUAL PLAN & XI	II TH PLAN)		
	National Rural Livelihood Mission (NRL (OCASPS) (OCASPS) [PN]	ŕ		
	O $6,30.00$ S $8,70.00$	15,00.00	18,40.67	+3,40.67

	Head			Total grant	Actual expenditure (₹ in lakh)	Excess (+) Saving (-)
65. SP005			al Rural Livelihood Mis SPS) (OCASPS) [PN]	ssion (NRLM) (Central Share)		
		O	17,61.30	17,90.50	25,32.16	+7,41.66
		S	29.20	,	,	,

#### 2505 Rural Employment

01 National Programmes

796 Tribal Areas Sub-Plan

### Plan STATE PLAN (ANNUAL PLAN & XII TH PLAN)

66. SP003 Indira Awas Yojana (IAY) (Central Share) (OCASPS) [PN]

O 
$$35,22.60$$
  
S  $81,50.63$  1,16,73.23 1,22,18.11 +5,44.88

Augmentation of fund through supplementary provision in March 2017 was stated to be required for providing additional fund under the scheme. Reasons for final excess have not been intimated (July 2017).

#### 2515 Other Rural Development Programmes

00

196 Assistance to Zilla Parishad/District Level Panchayat

## Plan STATE PLAN (ANNUAL PLAN & XII TH PLAN)

67. SP007 Pradhan Mantri Gram Sadak Yojana (PMGSY) (State Share)

S 5,06,57.46 5,06,57.46 6,17,36.68 +1,10,79.22

Supplementary provision in March 2017 was stated to be required for providing additional fund under the scheme. Reasons for final excess have not been intimated (July 2017).

#### 2235 Social Security and Welfare

02 Social Welfare

200 Other Programmes

## Plan STATE PLAN (ANNUAL PLAN & XII TH PLAN)

68. SP030 Somobyathi - Financial Assistance to Bereaved family Members of Deceased Person who are in Extreme Financial Necessity [PN]

29,91.82 +29,91.82

Reasons for incurring expenditure without budget provision have not been intimated (July 2017). This attracts the criteria of New Services.

### Revenue ( Charged )

- (i) The appropriation closed with a saving of ₹13,28.12 lakh (76.77 per cent of appropriation).
- (ii) Entire saving of ₹13,28.12 lakh in the appropriation was surrendered by the department during the year.

(iii) Saving occurred mainly under:

Head Total Actual expenditure Saving (-)

(₹ in lakh)

Actual expenditure Saving (-)

#### 2049 Interest Payments

- 01 Interest on Internal Debt
- 200 Interest on Other Internal Debts (Charged)

#### Non Plan

69. 036 Loans from HUDCO (PN)

$$\begin{array}{ccc}
O & 25.00 \\
R & (-) 25.00
\end{array}$$
 ... ...

- 60 Interest on Other Obligations
- 101 Interest on Deposits (Charged)

#### Non Plan

70. 013 Penal Interest for late release of BRGF Funds [PN]

$$\begin{array}{ccc}
O & 2,00.00 \\
R & (-) 2,00.00
\end{array}$$
 ... ...

No specific reasons for surrender of entire budgeted fund have been intimated (July 2017).

#### 2049 Interest Payments

- 60 Interest on Other Obligations
- 101 Interest on Deposits (Charged)

#### Non Plan

71. 010 Interest on Finance Commission's Grants for PRIs

$$O = 15,00.00$$
 $R = (-) 10,98.57$ 
 $A,01.43 = 4,01.43 = ...$ 

Reasons for surrender of fund of  $\ref{10,98.57}$  lakh based on actual expenditure have not been intimated (July 2017).

### Capital (Voted)

- (i) Expenditure exceeded the grant by ₹ 33.29 lakh (actual excess ₹ 33,28,615); the excess requires regularisation.
- (ii) In view of excess in the grant, supplementary provision of ₹ 3,91.00 lakh in March 2017 proved insufficient.
- (iii) As the total expenditure under the grant exceeded the budget provision, surrender of fund of ₹ 6,18.17 lakh proved to be injudicious.

(iv) Excess occurred mainly under: Excess (+) Actual **Total grant** expenditure Saving (-) Head (₹ in lakh) 4702 Capital Outlay on Minor Irrigation 00 101 Surface Water Plan STATE PLAN (ANNUAL PLAN & XII TH PLAN) 72. SP043 Schemes under Jalatirtha [PN] 4,69.05 +4,69.05 789 Special Component Plan for Scheduled Castes Plan STATE PLAN (ANNUAL PLAN & XII TH PLAN) 73. SP037 Schemes under Jalatirtha 1,43.32 +1,43.32 Reasons for incurring expenditure without budget provision have not been intimated (July 2017). (v) Saving occurred mainly under: **Total grant** Actual Excess (+) expenditure Saving (-) Head (₹ in lakh) 4059 Capital Outlay on Public Works 01 Office Buildings 051 Construction Plan STATE PLAN (ANNUAL PLAN & XII TH PLAN) 74. SP070 Construction of Joint Administrative Buildings at Salt Lake (PN) 94.50 (-) 94.50 ( R 4515 Capital Outlay on other Rural Development Programmes 00 102 Community Development Plan STATE PLAN (ANNUAL PLAN & XII TH PLAN) 75. SP003 Construction of Administrative Buildings [PN] O 5,10.00 R Reasons for surrender of entire budgeted fund in the above sub-heads have not been intimated (July

2017).

(i) The appropriation closed with a saving of ₹ 1,87.98 lakh (94 per cent of budget provision). Entire portion

# Capital ( Charged )

	of teh saving was	surrendered by th	e department during th	e year.	
(	(ii) Similar persist	ent saving was no	ticed in the appropriati	ion since 2013-2014.	
(	(iii) Saving occurr	ed mainly under:			
Hea	ad		Total appropriation	Actual expenditure (₹ in lakh)	Excess (+) Saving (-)
6003	Internal Debt o	f the State Gover	nment		
00					
109	Loans from other	r Institutions			
Non Plan					
76. 021	Loans from the I	Housing and Urba	n Development Corpor	ration [PN]	
	O 1, R (-) 1,	50.00 50.00			
	No specific reason	ons for surrender	of entire budgeted fund	I have been intimated ( July 2017	).
77. 023	Loans from NAF	BARD from the W	atershed Developmen	t Fund [PN]	
	O	50.00 37.98	12.02	12.02	
	Reasons for surr 2017).	ender of <i>₹37.98</i>	lakh based on actual e	expenditure have not been intima	ted (July

## **Grant No. 41 PARLIAMENTARY AFFAIRS (All Voted)**

Section and Major Head	Total grant	Actual expenditure (₹ in thousand)	Excess (+) Saving (-)
REVENUE -			
Major Head 2052 Secretariat-General Services 2070 Other Administrative Service	es		
Voted - Original 12,75,92 Supplementary 11,86 Amount surrendered during the year (31 March 2017)	12,87,7	10,38,38	(-) 2,49,40 Nil

## **Notes and Comments -**

## Revenue (Voted)

- (i) The grant closed with a saving of ₹ 2,49.40 lakh (19.37 per cent of budget provision).
- (ii) No portion of saving of ₹ 2,49.40 lakh was surrendered by the department during the year.
- (iii) Saving occurred mainly under:

11.86

S

Head		Total grant	Actual expenditure (₹ in lakh)	Excess (+) Saving (-)		
2070	Other Administrative Services					
00						
800	Other Expenditure					
Plan	STATE PLAN (ANNUAL PLAN & XII TH PLAN)					
1. SP005	West Bengal Youth Parliament Competition Scheme in Educational Institutions [PA]					
	O 10,00.00	10,11.86	8,14.54	(-) 1,97.32		

Augmentation of fund through supplementary provision obtained in March 2017 was stated to be required for West Bengal Youth Parliament Competition Scheme in Educational Institutions. Reasons for final saving have not been intimated (July 2017).

# **Grant No. 41 PARLIAMENTARY AFFAIRS**

Head		Total			Excess (+) Saving (-)
2052	Secretariat-	General Services			
00					
090	Secretariat				
Non Plan					
2. 017	Department	of Parliamentary Affairs [PA]			
	О	2,75.92	2,75.92	2,23.84	(-) 52.08

Reasons for saving have not been intimated (July 2017).

377

		Total grant or appropriation	Actual expenditure (₹ in thousand)	Excess (+) Saving (-)			
REVE	NUE -						
Major	Head						
2049	<b>Interest Payments</b>	\$					
2051	<b>Public Service Co</b>	mmission					
2052	Secretariat-Gener	al Services					
2059	<b>Public Works</b>						
2070	Other Administra	tive Services	<b>1</b>				
2216	Housing						
Amo		69,17,17 1,14,18	70,31,35	55,86,97	(-) 14,44,38 Nil		
Charged - Original 50 Supplementary 50 Amount surrendered during the year (31 March 2017)		1,00	15,54	+14,54 Nil			
	4216 Capital Outlay on Housing						
Amo		76,00,00	76,00,00	70,44,64	(-) 5,55,36 Nil		
Charge Orig Supp Amo	ed -	1,14	1,14	38	(-) 76 Nil		

## Notes and Comments -

# Revenue (Voted)

- (i) In view of overall saving of ₹ 14,44.38 lakh (20.54 per cent of budget provision), supplementary provision of ₹ 1,14.18 lakh obtained in March 2017 proved to be unjustified.
- (ii) No portion of saving of ₹ 14,44.38 lakh was surrendered by the department during the year.

(iii) Similar saving occurred in the grant during the last five years as under:

	Savi	ng
Year	Amount (₹ in lakh)	Percentage
2015-2016	5,31.93	12.27
2014-2015	16,20.24	32.31
2013-2014	17,55.67	33.59
2012-2013	16,13.93	34.00
2011-2012	13,09.91	33.29

(iv) Saving occurred mainly under:

Head	Total grant	Actual expenditure	Excess (+) Saving (-)
		(₹ in lakh)	

#### 2052 Secretariat-General Services

00

090 Secretariat

#### Non Plan

1. 021 Personnel & Administrative Reforms Department (HR)

#### 2070 Other Administrative Services

00

003 Training

### Plan STATE PLAN (ANNUAL PLAN & XII TH PLAN)

2. SP005 Introduction of Computer in the Personnel & Administrative Reforms Department

O 1,50.00 R (-) 65.25 
$$84.75$$
  $31.10$  (-) 53.65

Reasons for reduction of fund by way of re-appropriation/surrender and final saving in the above subheads have not been intimated (July 2017).

#### 2051 Public Service Commission

00

103 Staff Selection Commission

#### Non Plan

3. 001 West Bengal Staff Selection Commission [HR]

O 19,13.05 19,13.05 14,72.29 (-) 4,40.76

H	Iead		Tota	l grant	Actual expenditure (₹ in lakh)	Excess (+) Saving (-)
	2070	Other Adm	inistrative Services			
	00					
	003	Training				
Non	Plan					
4.	005	Maintenance	e of A. T. I. Bidhan Nagar [HR]			
		O	5,02.02	5,02.02	4,21.89	(-) 80.13
	104	Vigilance				
Non	Plan					
5.	001	State Headq	uarters[HR]			
		O	9,49.24	9,49.24	7,88.65	(-) 1,60.59
6.	002	District Cha	rges[HR]			
		0	5,07.61	5,07.61	4,03.97	(-) 1,03.64

Reasons for saving in the above sub-heads have not been intimated (July 2017).

# Revenue ( Charged )

- (i) The expenditure exceeded the appropriation by  $\mathcal{T}$  14.54 lakh (actual excess  $\mathcal{T}$  14,53,626); excess requires regularisation.
- (ii) In view of excess in the appropriation, supplementary provision of ₹0.50 lakh proved to be insufficient.
- (iii) Excess occurred mainly under:

Н	lead	Total Actual Excess (+) appropriation expenditure Saving (-) (₹ in lakh)
:	2051	Public Service Commission
	00	
	103	Staff Selection Commission
Non	Plan	
7.	001	West Bengal Staff Selection Commission [HR]

Reasons for incurring expenditure without budget provision have not been intimated (July 2017).

15.33

+15.33

## Capital (Voted)

- (i) The grant closed with a saving of ₹ 5,55.36 lakh (7.31 per cent of budget provision).
- (ii) No portion of saving of ₹ 5,55.36 lakh was surrendered by the department during the year.
- (iii) Similar saving of ₹ 6,11.24 lakh (9.06 per cent of total budget provision) noticed in the appropriation during 2015-2016.
- (iv) Saving occurred mainly under:

Head		То	tal grant	Actual expenditure	Excess (+) Saving (-)
4059	Capital Out	tlay on Public Works		(₹ in lakh)	3()
01	Office Build	ings			
051	Construction	1			
Plan	STATE PL	AN (ANNUAL PLAN & XI	I TH PLAN)		
8. SP015	Other Admir	nistrative Services[HR]			
	0	62,00.00	62,00.00	60,42.59	(-) 1,57.41
4216	Capital Ou	tlay on Housing			
01	Governmen	t Residential Buildings			
106	General Poo	ol Accommodation			
Plan	STATE PL	AN (ANNUAL PLAN & XI	II TH PLAN)		
9. SP076		n of Residential Quarters' for Collectorate and Sub-Division.			
	O	11,00.00	11,00.00	8,11.04	(-) 2,88.96
789	Special Con	mponent Plan for Scheduled (	Castes		
Plan	STATE PL	AN (ANNUAL PLAN & XI	II TH PLAN)		
10. SP001		or the Areas of SC Dominand of Administrative Buildings			
	O	2,00.00	2,00.00	97.78	(-) 1,02.22

Reasons for saving in the above sub-heads have not been intimated (July 2017).

## Capital ( Charged )

- (i) The appropriation closed with a saving of  $\ref{0.76}$  lakh (66.67 per cent) in the appropriation.
- (ii) No portion of saving of  $\ref{0.76}$  lakh was surrendered by the department during the year.

Section and Major Head		Total grant or appropriation	Actual expenditure (₹ in thousand)	Excess (+) Saving (-)	
20.0		nodities and Services	(V in thousand)		
2575 Ot	ther Special Areas Programmes	i .			
2801 Po	ower				
2810 Ne	ew and Renewable Energy				
3451 Se	cretariat-Economic Services				
	surrendered during 31 March 2017)	27,17,30,62	46,27,22,81	+19,09,92,19 85,50,00	
Original	35,00,00	35,00,00	17,61,48	(-) 17,38,52	
	entary J surrendered during (31 March 2017)			Nil	
6003 In					
	13,48,38,00 entary 3,27,21,30 surrendered during 31 March 2017)	16,75,59,30	11,01,28,06	(-) 5,74,31,24 10,02,00,29	
	77,00,00	77,00,00	62,10,38	(-) 14,89,62 Nil	

## Notes and Comments -

## Revenue (Voted)

- (i) Expenditure exceeded the grant by  $\ref{19,09,92.19}$  lakh (actual excess :  $\ref{19,09,92,18,776}$ ); the excess requires regularisation.
- (ii) In view of excess supplementary provision of  $\ref{19,60,28.65}$  lakh was insufficient and surrender of  $\ref{85,50.00}$  lakh by the department was injudicious.

	(iii) Exces	ss occurred mainly unde	er:			
Head			Total grant	Actual expenditure (₹ in lakh)	Excess (+) Saving (-)	
2801	Power					
	General Other Expe	enditure				
1. 005		Grants to WBSEDCL/REDCL for adjustment of balance regulatory ssets and arrear power purchase cost				
	S	8,56,00.00	8,56,00.00	20,33,36.43	+11,77,36.43	
2. 006		VBSEDCL for adjustme power purchase cost	ent of balance regulatory	assets		
	S	6,44,00.00	6,44,00.00	15,29,79.57	+8,85,79.57	
	grants to W cost. Reaso	BSEDCL/REDCL for	adjustment of balance re ne above sub heads have	17 was stated to be requiregulatory assets and arrear not been intimated (July 2)	power purchase	
Hea	d	•	Total grant	Actual	Excess (+)	
Hea	u		i otai gi ant	expenditure	Saving (-)	
				(₹ in lakh)		
2801	Power					
02		ower Generation				
800	Other Expe	enditure				
Plan	STATE PLAN (ANNUAL PLAN & XII TH PLAN)					
	STATE PL	LAN (ANNUAL PLAN	,			
3. SP006	Grants to W	WBPDCL for prepara habilitation Project (Un	ation of Coal Fired Generative V of Bandel Thermal			
3. SP006	Grants to W Station Rel	WBPDCL for prepara habilitation Project (Un	ntion of Coal Fired Gener		(-) 1,09.37	
3. SP006	Grants to W Station Reh Station)(EA S Creation of grants to W	W B P D C L for prepara nabilitation Project (UnAP)[PO] 1,09.37	ation of Coal Fired General it-V of Bandel Thermal 1,09.37  y provision in March 20 Bandel Thermal Power 8	Power	ired for providing	
	Grants to W Station Rel Station)(EA S Creation of grants to W budgeted for	W B P D C L for prepara nabilitation Project (Un AP)[PO] 1,09.37 Fund by supplementar BPDCL for Unit V of	ation of Coal Fired General it-V of Bandel Thermal 1,09.37  y provision in March 20 Bandel Thermal Power 8	Power 017 was stated to be requi	ired for providing	
	Grants to W Station Reh Station)(EA S Creation of grants to W budgeted for Secretarian	W B P D C L for prepara nabilitation Project (Un AP)[PO] 1,09.37 Fund by supplementar BPDCL for Unit V of and have not been intim	ation of Coal Fired General it-V of Bandel Thermal 1,09.37  y provision in March 20 Bandel Thermal Power 8	Power 017 was stated to be requi	ired for providing	
3451 00 090	Grants to W Station Rel Station)(EA S Creation of grants to W budgeted fu Secretarian	W B P D C L for prepara nabilitation Project (Un AP)[PO] 1,09.37 Fund by supplementar BPDCL for Unit V of and have not been intim	1,09.37  y provision in March 20 Bandel Thermal Power Stated (July 2017).	Power 017 was stated to be requi	ired for providing	
3451 00 090 Plan	Grants to W Station Rel Station)(EA S Creation of grants to W budgeted fu Secretarian	W B P D C L for prepara nabilitation Project (Un AP)[PO]  1,09.37  Fund by supplementary BPDCL for Unit V of and have not been intimate.  Economic Services  LAN (ANNUAL PLAN	1,09.37  y provision in March 20 Bandel Thermal Power Stated (July 2017).	Power 017 was stated to be requi	ired for providing	
3451 00 090 Plan	Grants to W Station Reh Station)(EA S Creation of grants to W budgeted for Secretarian Secretarian	W B P D C L for prepara nabilitation Project (Un AP)[PO]  1,09.37  Fund by supplementary BPDCL for Unit V of and have not been intimate.  Economic Services  LAN (ANNUAL PLAN	1,09.37  y provision in March 20 Bandel Thermal Power Stated (July 2017).	Power 017 was stated to be requi	ired for providing	

	Head			Total grant	Actual expenditure (₹ in lakh)	Excess (+) Saving (-)
	2801	Power				
	06	Rural Elect	trification			
	789	Special Cor	mponent Plan for Sche	duled Castes		
	Plan	STATE PL	AN (ANNUAL PLAN	N & XII TH PLAN)		
5.	SP005	Grants to W [PO]	VBSEDCL under DDU	GJY (Central Share) (OCASPS)		
		O	24,96.00	24,96.00	••	(-) 24,96.00
	796	Tribal Area	s Sub-Plan			
	Plan	STATE PL	AN (ANNUAL PLA	N & XII TH PLAN)		
6.	SP005	Grants to W [PO]	BSEDCL under DDU	GJY (Central Share) (OCASPS)		
		O	2,34.00	2,34.00	••	(-) 2,34.00
	800	Other Expe	nditure			
	Plan	STATE PL	AN (ANNUAL PLAN	N & XII TH PLAN)		
7.	SP011	Grants to W [PO]	BSEDCL under DDU	GJY (Central Share) (OCASPS)		
		O	11,70.00	11,70.00	••	(-) 11,70.00
		Reasons fo	or non-utilisation of en	tire budgeted fund have not been	intimated (July 2017)	
	2810	New and R	enewable Energy			
	102	Solar Photo Volta STATE PL	ic AN (ANNUAL PLAN	N & XII TH PLAN)		
8. 5	SP002	Procuremen	t/Installation of P. V. S	Street Light/P. V. Pumps		
			10,80.00 2,93,00.00 ) 85,50.00	2,18,30.00	1,93,72.82	(-) 24,57.18
		additional fi	und under the scheme	3,00.00 lakh in March 2017 was Reasons for further surrender of been intimated (July 2017).		

## Revenue ( Charged )

- (i) The appropriation closed with a saving of ₹17,38.52 lakh (49.67 per cent of total provision). No portion of saving was surrendered by the department during the year.
- (ii) Similar saving was noticed in the appropriation during last three years as under:

	Savir	ng
Year	Amount ( ₹in lakh)	Percentage
2015-2016	8,61.66	24.62
2014-2015	4,90.48	14.01
2013-2014	4,96.90	14.20

(iii) Saving occurred mainly under:

Head		Total appropriation	Actual expenditure (₹ in lakh)	Excess (+) Saving (-)
2049	<b>Interest Payments</b>			
01	Interest on Internal Debt			
200	Interest on Other Internal Debts	s (Charged)		
Non Plan				
9. 014	Loans from Rural Electrification	on Corporation of India		
	O 35,00.00	35,00.00	17,61.48	(-) 17,38.52

Reasons for saving have not been intimated (July 2017).

## Capital (Voted)

- (i) In view of saving of  $\stackrel{?}{\stackrel{\checkmark}{=}} 5,74,31.24$  lakh (34.28 per cent of total provision) in the grant, supplementary provision of  $\stackrel{?}{\stackrel{\checkmark}{=}} 3,27,21.30$  lakh obtained in March 2017 proved to be unnecessary and surrender of  $\stackrel{?}{\stackrel{\checkmark}{=}} 10,02,00.29$  lakh proved injudicious.
- (ii) Saving occurred mainly under:

Head		Total grant	Actual expenditure (₹ in lakh)	Excess (+) Saving (-)
6801	<b>Loans for Power Projects</b>			
00				
202	Thermal Power Generation			
Non Plan				
10. 004	Loans to WBSEB			
		••	(-) 25,00.00	(-) 25,00.00

Minus expenditure attributed to book adjustment of Loan Balances on reconciliation pertaining to the year 2015-2016 in respect of the Schemes between 'Loans to WBSEB' (SL No.10) and 'Durgapur Project for Adjustment of Coal Dues' (SL No.31).

Head	Total grant	Actual expenditure (₹ in lakh)	Excess (+) Saving (-)
4801	Capital Outlay on Power Projects		
06	Rural Electrification		
789	Special Component Plan for Scheduled Castes		
Plan	STATE PLAN (ANNUAL PLAN & XII TH PLAN)		
11. SP001	"Sabar Ghare Alo" under BRGF (Central Share) (BRGFS) [BRGFS - Backward Regions Grant Fund (Special)] (BRGFS) [PO]	S	
	O 4,95,60.32 R (-) 4,95,60.32	••	••
	R $(-)4,95,60.32$		
796	Tribal Areas Sub-Plan		
Plan	STATE PLAN (ANNUAL PLAN & XII TH PLAN)		
12. SP001	"Sabar Ghare Alo" under BRGF (Central Share) (BRGFS) [BRGFS - Backward Regions Grant Fund (Special)] (BRGFS) [PO]	S	
	O 46,46.28 R (-) 46,46.28	••	••
	R (-) $46,46.28$		
800	Other Expenditure		
Plan	STATE PLAN (ANNUAL PLAN & XII TH PLAN)		
13. SP004	"Sabar Ghare Alo" under BRGF (Central Share) (BRGFS) [BRGFS - Backward Regions Grant Fund (Special)] (BRGFS) [PO]	S	
	O 2,32,31.40 R (-) 2,32,31.40	••	••
	R $(-)$ 2,32,31.40 $\int$		
	Reasons for surrender of entire budgeted fund have not been intim	nated (July 2017).	
4801	Capital Outlay on Power Projects		
02	Thermal Power Generation		
789	Special Component Plan for Scheduled Castes		
	STATE PLAN (ANNUAL PLAN & XII TH PLAN)		
14. SP009	Equity Participation of State Govt for implementation of DPL unit [PO]	8	
	O 11,70.00 11,70.00	••	(-) 11,70.00
796	Tribal Areas Sub Plan		
	STATE PLAN (ANNUAL PLAN & XII TH PLAN)		
15. SP009	Equity Participation of State Govt for implementation of DPL unit O 2,34.00 2,34.00	8 [PO]	(-) 2,34.00

Head	То		Actual expenditure (₹ in lakh)	Excess (+) Saving (-)
05	Transmission and Distribution			
190	Investments in Public Sector and Other Un	ndertakings		
	STATE PLAN (ANNUAL PLAN & XII			
16. SP002	Implementation of Integrated Power Deve (State Share)	Iopment Scheme (IPDS)		
	O 11,00.00	11,00.00	••	(-) 11,00.00
17. SP003	Implementation of Integrated Power Deve (IPDS)(Central Share)(OCASPS) [PO]	lopment Scheme		
	O 26,00.00	26,00.00	••	(-) 26,00.00
	Reasons for non-utilisation of entire budg	geted fund have not been in	timated (July 2017)	
4801	Capital Outlay on Power Projects			
02	Thermal Power Generation			
190	Investments in Public Sector and Other Un	ndertakings		
Plan	STATE PLAN (ANNUAL PLAN & XII	TH PLAN)		
18. SP014	Equity Participation of State Govt for Imp 8 [PO]	lementation of DPL Unit		
	O 24,96.00 R (-) 10,00.00	14,96.00		(-) 14,96.00
	Reasons for surrender of fund and non-2017).	utilisation of resultant fun	d have not been i	ntimated (July
6801	<b>Loans for Power Projects</b>			
00				
202	Thermal Power Generation			
Plan	STATE PLAN (ANNUAL PLAN & XII	TH PLAN)		
19. SP051	Loans to WBSEDCL on account of OECF Share)-(EAP)	Purulia Plant (State		
	O 8,40.00 R (-) 5,60.00	2,80.00	2,80.00	<b></b>

Head	7	Fotal grant	Actual expenditure (₹ in lakh)	Excess (+) Saving (-)
20. SP058	World Bank Project- Loans to WBPDC	L (EAP) [PO] 2,99.95	2,99.95	
	O 1,07,52.00 R (-) 1,04,52.05	2,79.93	2,99.93	
789	Special Component Plan for Scheduled	Castes		
Plan	STATE PLAN (ANNUAL PLAN & X	III TH PLAN)		
21. SP017	Loans to WBSEDCL on account of OE Share)-(EAP)	CF Purulia Plant (State		
	O 2,88.00 R (-) 1,92.00	96.00	96.00	••
22. SP022	R (-) 1,92.00 \int \text{World Bank Project - Loans to WBPDO}	CL (EAP) [PO]		
	·	1,40.60	1,40.60	
	O 50,40.00 R (-) 48,99.40	1,40.00	1,40.00	•
796	Tribal Areas Sub-Plan			
Plan	STATE PLAN (ANNUAL PLAN & X	III TH PLAN)		
23. SP022	World Bank Project - Loans to WBPDC	CL (EAP) [PO]		
	O 10,08.00 R (-) 9,79.88	28.12	28.12	••
	R (-) 9,79.88 ∫			

Reasons for surrender of fund based on actual expenditure have not been intimated in respect of above sub-heads (July 2017).

(iii) Excess occurred mainly under: Actual Excess (+) **Total grant** expenditure Saving (-) Head (₹ in lakh) 4801 Capital Outlay on Power Projects 02 Thermal Power Generation 190 Investments in Public Sector and Other Undertakings Plan STATE PLAN (ANNUAL PLAN & XII TH PLAN) 24. SP001 Assistance to West Bengal Power Development Corporation 85,50.00 +85,50.00 06 Rural Electrification 789 Special Component Plan for Scheduled Castes Plan STATE PLAN (ANNUAL PLAN & XII TH PLAN) 25. SP002 Backward Region Grant (Special) funded by the State (BRGFSW) [PO] 2,04,16.00 +2,04,16.00 796 Tribal Areas Sub-Plan Plan STATE PLAN (ANNUAL PLAN & XII TH PLAN) 26. SP002 Backward Region Grant (Special) funded by the State (BRGFSW) [PO] 19,14.00 +19,14.00 800 Other Expenditure Plan STATE PLAN (ANNUAL PLAN & XII TH PLAN) 27. SP006 Backward Region Grant (Special) funded by the State (BRGFSW) [PO] 95,70.00 +95,70.00 Reasons for incurring expenditure without budget provision in above sub-heads have not been intimated (July 2017). 4801 Capital Outlay on Power Projects 05 Transmission and Distribution 001 Direction and Administration

# (-) 29,03.77

Plan STATE PLAN (ANNUAL PLAN & XII TH PLAN)

28 SP001 Implementation of Schemes under RIDF

69,12.00

O

39,48.23

90,53.54

+51,05.31

Head		Total grant	Actual expenditure (₹ in lakh)	Excess (+) Saving (-)
789	Special Component Plan for Scho	eduled Castes		
Plan	STATE PLAN (ANNUAL PLA	AN & XII TH PLAN)		
29. SP001	Implementation of Schemes und	ler RIDF		
	O 32,40.00 R (-) 13,89.26	18,50.74	42,43.86	+23,93.12
796	Tribal Areas Sub-Plan			

## Plan STATE PLAN (ANNUAL PLAN & XII TH PLAN)

30. SP001 Implementation of Schemes under RIDF

Reasons for surrender of fund and final excess in the above sub-heads have not been intimated (July 2017).

#### 6801 Loans for Power Projects

00

202 Thermal Power Generation

#### Non Plan

31 008 Durgapur Projects for Adjustment of Coal dues

·· 35,00.00 +35,00.00

The expenditure of ₹ 35,00.00 lakh under the above sub-head included ₹ 10,00.00 lakh on account of disbursement of loan and the rest ₹ 25,00.00 lakh for book adjustment.

Reasons for incurring expenditure of ₹ 10,00.00 lakh without budget provision have not been intimated (July 2017). Further booking an amount of ₹ 25,00.00 lakh under the sub-head attributed to book adjustment of Loan Balances on reconciliation pertaining to the year 2015-2016 between the sub-heads' Loans to WBSEB' (SL No.10) and ' Durgapur Project for adjustment of Coal Dues'(SL No.31).

### Capital (Charged)

- (i) The appropriation closed with a saving of  $\ref{14,89.62}$  lakh (19.35 per cent of total provision). No portion of saving was surrendered by the department during the year.
- (ii) Similar saving of ₹5,10.53 lakh (7.29 per cent of budget provision) and non-surrender was noticed in the appropriation during 2015-2016.

(iii) Saving occurred mainly under:

		Total appropriation	Actual expenditure (₹ in lakh)	Excess (+) Saving (-)
Internal De	bt of the State Gover	nment		
Loans from	other Institutions			
Loans from	Rural Electrification C	Corporation of India [PO]		
0	77,00.00	77,00.00	62,10.38	(-) 14,89.62
	Loans from	Loans from other Institutions  Loans from Rural Electrification C	appropriation  Internal Debt of the State Government  Loans from other Institutions  Loans from Rural Electrification Corporation of India [PO]	appropriation expenditure (₹ in lakh)  Internal Debt of the State Government  Loans from other Institutions  Loans from Rural Electrification Corporation of India [PO]

Reasons for saving have not been intimated (July 2017).

391

## Grant No. 44 PUBLIC ENTERPRISES

Section	and Major Head	Total grant or appropriation	Actual expenditure (₹ in thousand)	Excess (+) Saving (-)
REVE	NUE -			
Major	Head			
2852	Industries			
3451	Secretariat-Economic Se	ervices		
Voted Orig				Nil
Supp	olementary	}		
the y	ount surrendered during year (31 March 2017)	•		Nil
<b>Charg</b> Orig		} "		Nil
	•	J		Nil
	ount surrendered during year (31 March 2017)			1,00
CAPIT	ΓΑΙ			
Major				
4857	Capital Outlay on Chem	icals and Pharmaceutica	al Industries	
4858	Capital Outlay on Engi			
5075	Capital Outlay on other	9		
6857	Loans for Chemical and	-	ies	
6858	Loans for Engineering In			
6860	Loans for Consumer Ind			
0000	Louis for Consumer the			
Voted		<u>)</u>		277
Orig	olementary	•	••	Nil
Amo	ount surrendered during year (31 March 2017)	J		Nil
Charg				
Orig				Nil
	plementary	J		Nil
	ount surrendered during year (31 March 2017)			1411

### **Notes and Comments -**

- (i) The Public Enterprises Department (Grant No.44) and The Industrial Reconstruction Department (Grant no. 29) have been merged and a new department bearing Grant No. 67 has been created under name and style Public Enterprises and Industrial Reconstruction vide notification No. 849-Home (Cons)-05/2014 dated 15.10.2014 following amendment in the West Bengal Rules of Business vide Notification No. 841-Home (Cons)/R2R (Cons)-05/14 dated 14.10.2014.
- (ii) No budget provision either through original/ supplementary budget under Revenue (Voted)/(Charged) and Capital (Voted)/(Charged) was provided under the grant during 2016-17. Accordingly, no expenditure was incurred in the grant.

392

Section an	d Major Head	Total grant or appropriation	Actual expenditure (₹ in thousand)	Excess (+) Saving (-)
REVEN				
Major H				
_	Interest Payments			
_005	Public Works			
	Water Supply and Sanitation			
	Other Social Services			
	Secretariat-Social Services			
2551	Hill Areas			
	mentary 1,66,52,88	19,34,25,55	18,59,03,12	(-) 75,22,43
	at surrendered during r (31 March 2017)			2,91,44,60
<b>Charged</b> Origina		72,24	51,15	(-) 21,09
Amou	ementary 50,24 J nt surrendered during ear (31 March 2017)			22,00
CAPITA Major H				
•	cau Capital Outlay on Public Wol	rks		
	Capital Outlay on Water Sup			
_	Internal Debt of the State Go			
0000	Loans and Advances from the			
Voted - Origina	al 3,05,00,00	2.05.05.00	07.42.72	() 2.17 (1.27
_	mentary 5,00	3,05,05,00	87,43,73	(-) 2,17,61,27
Amoun	nt surrendered during r (31 March 2017)			Nil
Charged				
Origin		1,25,00	41,14	(-) 83,86
Amou	ementary J nt surrendered during ear (31 March 2017)			Nil

# **Notes and Comments -**

Revenue(Voted)

⁽i) Though the grant closed with a saving of ₹ 75,22.43 lakh (3.89 per cent of budget provision) which is less than 5.00 per cent, some remarkable variation is noticed in some sub-heads during the year.

(ii) Saving occurred mainly under: Actual Excess (+) Total grant expenditure Saving (-) Head (₹ in lakh) 2215 Water Supply and Sanitation 01 Water Supply 005 Survey and Investigations Plan STATE PLAN (ANNUAL PLAN & XII TH PLAN) 1 SP001 Planning Circle and Division under the Public Health Engineering Directorate [PH] O 2.95 2.95 S R Augmentation of fund by supplementary provision was stated to be required for providing other charges for Planning Circle and Division. Reasons for saving have not been intimated (July 2017). 2215 Water Supply and Sanitation 01 Water Supply 102 Rural Water Supply Programme Plan STATE PLAN (ANNUAL PLAN & XII TH PLAN) 2. SP005 Piped Water Supply Schemes for Rural Areas (NRDWP) (State Share ) (OCASPS) [PH] O 2,16.30 R (-) 2,16.30 789 Special Component Plan for Scheduled Castes Plan STATE PLAN (ANNUAL PLAN & XII TH PLAN) 3. SP020 Piped Water Supply Schemes (NRDWP)(State Share)(OCASPS)[PH] O R 796 Tribal Areas Sub-Plan Plan STATE PLAN (ANNUAL PLAN & XII TH PLAN) 4. SP022 Piped Water Supply Scheme for Tribal Areas Sub Plan (NRDWP-) (State Share)(OCASPS) [PH] O R 799 Suspense Non Plan 001 Suspense under Rural Water Supply[PH] 5. O R

No specific reason for surrender of entire fund in the above sub-heads have been intimated (July 2017).

Head		Total grant	Actual expenditure (₹ in lakh)	Excess (+) Saving (-)
2215	Water Supply and Sanitation			
01	Water Supply			
001	Direction and Administration			
Non Plan				
6. 001	Public Health Engineering[PH]			
	O 1,84,58.22 R (-) 52,91.17	1,31,67.05	1,32,58.78	(-) 91.73
800	Other Expenditure			
Plan	STATE PLAN (ANNUAL PLA	N & XII TH PLAN)		
7. SP028	Water Supply Schemes for Arsen other works[PH]	ic-difficult areas - Arsenic and	i	
	O 7,08.87 R (-) 3,41.88	3,66.99	3,67.39	(-) 0.40
	R (-) 3,41.88 J			
8. SP029	Monitoring Cell and Investigation	ı Unit [PH]		
	O 3,17.90 R (-) 1,97.03	1,20.87	1,23.35	(-) 2.48
	(-) 1,97.03 J			
	Reasons for reduction of fund by intimated (July 2017).	way of surrender/re-appropr	riation and final savin	g have not been
2215	Water Supply and Sanitation			
01	Water Supply			
102	Rural Water Supply Programme			
Non Plan				
9. 002	Ranigunj Coalfields Area Water S	Supply Scheme-Phase [PH]		
	O 22,93.46 R (-) 1,63.92	21,29.54	21,29.54	••
	R (-) 1,63.92 J			
Plan	STATE PLAN (ANNUAL PLA)	N & XII TH PLAN)		
	JICA Assisted West Bengal Pipe (EAP) [PH]	,	u)	
	O 5,00.00	70.00	70.00	••
	R $(-)4,30.00$			

Head	Т	otal grant	Actual expenditure (₹ in lakh)	Excess (+) Saving (-)
789	Special Component Plan for Scheduled C	Castes	()	
Plan	STATE PLAN (ANNUAL PLAN & XI	II TH PLAN)		
11. SP024	Grants to PRIs for execution of Rural W Sources) (NRDWP- State Share) [PH]	ater Supply Schemes (Sp	pot	
	O 3,00.00	2,25.00	2,25.00	••
	S 1,91.37 R (-) 2,66.37			
	R (-) 2,66.37			
12. SP027	JICA Assisted West Bengal Pipe Water S	Supply Project (Purulia)	(EAP) [PH]	
	O 15,00.00 R (-) 12,90.00			
	R (-) 12,90.00	2,10.00	2,10.00	••
	Tribal Areas Sub-Plan			
	STATE PLAN (ANNUAL PLAN & XI Grants to PRIs for Execution of Rural W Sources) (NRDWP- State Share) [PH] O 8,00.00		oot	
	R $(-) 2,00.00$	6,00.00	6,00.00	••
14. SP026	National Rural Drinking Water Program (OCASPS)[PH]	me (Central Share)		
	O 54,54.00	45,62.87	45,62.87	••
15. SP028	R (-) 8,91.13 J JICA Assisted West Bengal Pipe Water S (Purulia) (EAP) [PH]	Supply Project		
	O 30,00.00 R (-) 25,80.00	4,20.00	4,20.00	<b></b>
	Reasons for surrender of fund based o intimated (July 2017).	n actual expenditure in	the above sub-heads	have not been
2215	Water Supply and Sanitation			
01	Water Supply			
102	Rural Water Supply Programme			
	11.7	H TH DI ANI		
	STATE PLAN (ANNUAL PLAN & XI Management Information System and Co Share-NRDWP) [PH]			
	O 10.00 )			
	S 3,90.00	7.50	7.50	
	S 3,90.00 R (-) 3,92.50			
17. SP006	Grants to PRIs for Execution of Rural W Sources) (State Share-NRDWP) [PH]	ater Supply Schemes (S	pot	
	O 18,00.00			
	S 13,03.00 }	13,50.00	13,50.00	••
	R (-) 17,53.00			

Head		Total grant	Actual expenditure (₹ in lakh)	Excess (+) Saving (-)
18. SP007	NRDWP) [PH]	hemes Rig Bored tubewells (State Share-		
	O 9,40.62			
	S $0.38$	5,35.24	5,35.24	••
	$ \begin{array}{ccc} O & & 9,40.62 \\ S & & 0.38 \\ R & & (-) 4,05.76 \end{array} $			
	National Rural Drinking (OCASPS)[PH]	g Water Programme (Central Share)		
	O 3,50,86.00 R (-) 1,04,51.50	2,46,34.50	2,46,34.50	••
		ly Arrangement in Different Occasions [PH]		
	S 19,00.47	1,00,86.58	1,00,86.58	••
	R (-) 19,28.42			
789	Special Component Pla	n for Scheduled Castes		
	-	JAL PLAN & XII TH PLAN)		
	,	on in Scheduled Castes Areas [PH]		
	•			
	S 2,25.61	2.51	2.51	••
	O 3.39 S 2,25.61 R (-) 2,26.49			
22. SP021	Spares/Implements for	Rig Bored Tubewells (NRDWP-State Share)	) [PH]	
	O 2,61.60			
	$S \qquad 0.40$	66.64	66.64	••
	R (-) 1,95.36			
	Supplementary provis	ion obtained in March 2017 was stated to	be required for prov	viding additional

Supplementary provision obtained in March 2017 was stated to be required for providing additional fund under the scheme. Reasons for reduction of fund by way of surrender/re-appropriation based on actual expenditure in the above sub-heads have not been intimated (July 2017).

(iii) Excess occurred mainly under:

Head	Total grant	Actual expenditure (₹ in lakh)	Excess (+) Saving (-)
2215	Water Supply and Sanitation		
01	Water Supply		
102	Rural Water Supply Programme		
Plan	STATE PLAN (ANNUAL PLAN & XII TH PLAN)		
23. SP014	National Rural Drinking Water Programme (State Share) (OCASPS) [PH]		

O 3,13,32.00 } 4,23,63.00 5,21,93.83 +98,30.83 S 1,10,31.00

Augmentation of fund by supplementary provision was stated to be required for providing State Share under National Rural Drinking Water Programme (NRDWP) Scheme. Reasons for final excess have not been intimated (July 2017).

#### 2215 Water Supply and Sanitation

01 Water Supply

789 Special Component Plan for Scheduled Castes

### Plan STATE PLAN (ANNUAL PLAN & XII TH PLAN)

24. SP025 National Rural Drinking Water Programme (Central Share) (OCASPS)[PH]

O 1,34,98.00 1,34,98.00 1,45,56.56 +10,58.56 25. SP026 National Rural Drinking Water Programme (State Share)

(OCASPS) [PH]

O 1,92,25.00 1,92,25.00 2,23,50.84 +31,25.84

796 Tribal Areas Sub-Plan

## Plan STATE PLAN (ANNUAL PLAN & XII TH PLAN)

26. SP024 Recurring Expenditure for Laboratories (ARDWP-State Share) [PH]

30.00 30.00 3,75.00 +3,45.00

27. SP027 National Rural Drinking Water Programme (State Share)

(OCASPS) [PH]

O 58,10.00 58,10.00 73,94.79 +15,84.79

Reasons for excess in the above sub-heads have not been intimated (July 2017).

#### 2215 Water Supply and Sanitation

01 Water Supply

102 Rural Water Supply Programme

#### Non Plan

28. 001 Piped Water Supply Scheme (for rural areas) [PH]

O 55,04.39 S 92.85 R (-) 28.66 \} 55,68.58 1,11,27.99 +55,59.41

Supplementary provision in March 2017 was stated to be required for providing additional fund under the scheme. Reasons for reduction of fund by way of surrender/re-appropriation and final excess in the above sub-head have not been intimated (July 2017).

#### (iv) Suspense:

The expenditure under Revenue (voted) grant included + ₹ 0.00 lakh under the head "Suspense". The head accommodates interim transaction for purchase and supply of materials for construction and maintenance of Public works under Public Health Engineering Department. The nature and accounting procedures of "Suspense" transactions have been explained in note (v) under the Revenue (Voted) of Grant No. 32 – IRRIGATION AND WATERWAYS.

The transactions under the various sub-heads of "Suspense" are given below:

Major Head an Detailed Units	nd	Opening Balance Debit (+) Credit (-)	Debit	Credit (₹in lakh)	Net Actuals	Closing Balance Debit (+) Credit (-)
2215 01	Water Supply and Sanitation Water Supply	31121()				,
799 Non Plan 001	Suspense					
	Suspense under Rural Water Supply					
43	Suspense	+6,47.92	+0.00	+0.00	+0.00	+6,47.92
75	Purchase	+16,56.39	+0.00	+0.00	+0.00	+16,56.39
89	Stock	+37,20.92	+0.00	+0.00	+0.00	+37,20.92
90	Miscellaneous Works	+54,24.22	+0.00	+0.00	+0.00	+54,24.22
Total		+1,14,49.45	+0.00	+0.00	+0.00	+1,14,49.45

### Revenue ( Charged )

- (i) In view of saving of  $\stackrel{?}{\stackrel{?}{\stackrel{?}{?}}}$  21.09 lakh (29.19 per cent of budget provision) in the appropriation, supplementary provision of  $\stackrel{?}{\stackrel{?}{\stackrel{?}{?}}}$  50.24 lakh proved to be unnecessary.
- (ii) In view of total saving of  $\stackrel{?}{\checkmark} 21.09$  lakh in the appropriation, surrender of an amount of  $\stackrel{?}{\checkmark} 22.00$  lakh during the year proved injudicious.
- (iii) Similar saving of  $\stackrel{?}{\sim} 34.12$  lakh (60.82 per cent of total budget provision) and  $\stackrel{?}{\sim} 51.23$  lakh (83.96 per cent of total budget provision) was noticed in the appropriation during 2014-2015 and 2015-2016 respectively.
- (iv) Saving occurred mainly under:

Head Total Actual Excess (+)
appropriation expenditure Saving (-)
(₹ in lakh)

### 2049 Interest Payments

- 04 Interest on Loans and Advances from Central Government
- 104 Interest on Loans for Non-Plan Schemes

#### Non Plan

29. 013 Interest on Loans for Public Health Sanitation and Water Supply:Neorakhola Water Supply Scheme [PH]

$$O = 20.00$$
 $R = (-) 20.00$ 
...  $6.15 + 6.15$ 

Reasons for withdrawal of entire fund by way of surrender and final excess have not been intimated (July 2017).

### Capital (Voted)

- (i) In view of overall saving of ₹ 2,17,61.27 lakh (71.34 per cent of budget provision), supplementary provision of ₹ 5.00 lakh obtained in March 2017 proved to be unjustified.
- (ii) No portion of saving of ₹ 2,17,61.27 lakh was surrendered by the department during the year.
- (iii) Similar persistent saving was noticed in the grant during last five years as under:

Year	Sav	rings
	Amount (₹ in lakh)	Percentage
2015-2016	2,41,56.93	58.41
2014-2015	78,29.71	41.21
2013-2014	93,47.22	21.99
2012-2013	1,65,74.85	40.95
2011-2012	1,77.91	29.49

(iv) Saving occurred mainly under:

Head			Total grant	Actual expenditure (₹ in lakh)	Excess (+) Saving (-)
4059	Capital	Outlay on Public W	orks		
01	Office B	uildings			
051	Constru	ction			
		`	LAN & XII TH PLAN) ngs of Public Health Engineerin	g [PH]	
	О	15,00.00	15,00.00	10,63.47	(-) 4,36.53
<i>01</i> 102	Water S Rural W	ater Supply Programm			
		· ·	ecial) funded by the State (BRG	FSW) [PH]	
	O	1,01,30.00	1,01,30.00	26,68.18	(-) 74,61.82
789	Special	Component Plan for	Scheduled Castes		
		•	LAN & XII TH PLAN) cial) funded by the State (BRGF	FSW) [PH]	
	O	1,33,33.00	1,33,33.00	35,48.63	(-) 97,84.37
796	Tribal A	reas Sub-Plan			
Plan		•	LAN & XII TH PLAN) cial) funded by the State (BRGF	FSW) [PH]	
	Dackwa	<i>U</i> (1			

## Capital ( Charged )

- (i) The appropriation closed with a saving of ₹83.86 lakh (67.09 per cent of budget provision).
- (ii) No portion of saving of ₹83.86 lakh was surrendered by the department during the year.
- (iii) Similar saving of  $\stackrel{?}{\sim} 35.42$  lakh (29.91 per cent of budget provision) and  $\stackrel{?}{\sim} 74.77$  lakh (59.82 per cent of budget provision) were noticed in the appropriation during 2014-2015 and 2015-2016 respectively.

	(iv) Saving occurred mainly	under :		
Head		Total appropriation	Actual expenditure (₹ in lakh)	Excess (+) Saving (-)
6003	Internal Debt of the State C	Government		
00				
103	Loans from Life Insurance Corporation of India			
Non Plan				
34. 001	Loans from Life Insurance Corporation of India [PH]			
	O 25.00	25.00	••	(-) 25.00
6004	Loans and Advances from	the Central Government		
01	Non-Plan Loans			
800	Other Loans			
Non Plan				
35. 009	Neorakhola Water Supply Scheme [PH]			
	O 1,00.00	1,00.00	41.14	(-) 58.86
	Reasons for saving in the al	pove sub-head have not been intir	nated (July 2017).	

Section and Major Head		Total grant or appropriation	Actual expenditure (₹ in thousand)	Excess (+) Saving (-)	
REVE	NUE -				
Major	Head				
2013	Council of Ministo	ers			
2235	Social Security an	d Welfare			
2251	Secretariat-Social	Services			
Voted Orig		44,55,57	11.55.57	20.00.22	() 14 65 24
_	olementary	44,55,57	44,55,57	29,90,23	(-) 14,65,34
Amo	ount surrendered during year (31 March 2017)	)			Nil
Charg		213			
Orig	•	94	94		(-) 94
	plementary	<b>.</b> J			Nil
	ount surrendered during year (31 March 2017)				1411
CAPIT	ΓAL -				
Major	Head				
4235	Capital Outlay on	Social Secui	rity and Welfare		
Voted	_				
Orig	ginal	72,00,00	72,00,00	30,20,92	(-) 41,79,08
Supp	olementary	\			
	ount surrendered during year (31 March 2017)				Nil
Charge	ed -	5 95 00 )			

### **Notes and Comments -**

Amount surrendered during the year (31 March 2017)

## Revenue (Voted)

Supplementary

Original

(i) The grant closed with a saving of ₹ 14,65.34 lakh (32.89 per cent of budget provision). No portion of saving of ₹ 14,65.34 lakh was surrendered by the department during the year

5,85,00

#### **Saving**

4,38,13

*(-)* 1,46,87

Nil

Year	Amount (₹ in lakh)	Percentage		
2015-2016	12,45.00	29.85		
2014-2015	18,76.69	38.92		
2013-2014	18,26.70	38.14		
2012-2013	30,21.43	50.28		
2011-2012	24,93.15	46.50		

(iii) Saving occurred mainly under:

I	Head			Total grant	Actual expenditure (₹ in lakh)	Excess (+) Saving (-)
	2235	Social Sec	urity and Welfare			
	01	Rehabilita	tion			
	202	Other Reha	abilitation Schemes			
Non	Plan					
1.	021	One Time	Payment of Compensation	for Rehabilitation (RE)		
		O	2,26.80	2,26.80	••	(-) 2,26.80
	800	Other Expe	enditure			
Non	Plan					
2.	004	Expenditu	re in connection with suppl	y of goods [RE]		
		О	4,68.70	4,68.70	••	(-) 4,68.70
		Reasons for	r non-utilisation of entire fo	und in the above sub-heads	have not been intimat	red (July 2017).
	2235	Social Sec	urity and Welfare			
	01	Rehabilita	tion			
	103	Displaced	Persons from former East I	Pakistan		
Non	Plan					
3.	001	Refugee R	elief and Rehabilitation Di	rectorate Establishment [RI	Ε]	
4.	003	O District and	10,83.35 d Sub-divisional Establishr	10,83.35 ments [RE]	9,72.63	(-) 1,10.72
		O	16,86.22	16,86.22	12,08.67	(-) 4,77.55
	202	Other Reha	abilitation Schemes			

Non Plan

5. 015 Advance to Industries-Government Production Centre [RE]

O 3,41.23 3,

3,41.23 2,55.69

(-)85.54

Reasons for saving in the above sub-heads have not been intimated (July 2017).

# Revenue ( Charged )

- (i) Entire budget provision of  $\ref{0.94}$  lakh in the appropriation was neither utilized nor surrendered by the department during the year.
- (ii) Similar non-utilisation and non-surrender of entire budget provision was observed in the appropriation since 2011-2012.

## Capital (Voted)

- (i) The grant closed with a saving of ₹ 41,79.08 lakh (58.04 per cent of total budget provision). No portion of saving of ₹ 41,79.08 lakh was surrendered by the department during the year.

**Total grant** 

Actual

2,44.51

3,22.30

(-)6,05.49

(-) 5,27.70

Excess (+)

(iii) Saving occurred mainly under:

	Head				expenditure (₹ in lakh)	Saving (-)
	4235	Capital O	utlay on Social Se	ecurity and Welfare		
	01	Rehabilita	tion			
	201	Other Reh	abilitation Scheme	es		
			` ·	PLAN & XII TH PLAN)		
6.	SP005	Acquisitio	n of Land for Refu	agee Colonies [RE]		
		O	10,00.00	10,00.00		(-) 10,00.00
	<b>4235</b>	Capital O Rehabilita	-	ecurity and Welfare		
			abilitation Scheme	ac		
7	SP001		•	PLAN & XII TH PLAN) in Refugee Colonies through other		
7.	SPUUI	agencies	turar development	in Refugee Colonies unough other		
		O	40,00.00	40,00.00	23,58.11	(-) 16,41.89
8.	SP004		on of new building he R.R.& R. Dte.	gs creation of State Level Archives an	nd	
		O	5,00.00	5,00.00	96.00	(-) 4,04.00
	789	Special Co	omponent Plan for	Scheduled Castes		

Reasons for saving in the above sub-heads have not been intimated (July 2017).

## Capital (Charged)

agencies[RE]

O

O

(i) The appropriation closed with a saving of  $\overline{\xi}$  1,46.87 lakh (25.11 per cent of budget provision). No portion of saving of  $\overline{\xi}$  1,46.87 lakh was surrendered by the department during the year.

8,50.00

8,50.00

(ii) Similar saving was noticed in the appropriation since 2013-2014.

Plan STATE PLAN (ANNUAL PLAN & XII TH PLAN)9 SP001 Infrastructure Development in Refugee Colonies through other

8,50.00

8,50.00

10. SP003 Infrastructural Development in Refugee Colonies

(iii) Saving occurred mainly under:

	Head			Total appropriation	Actual expenditure (₹ in lakh)	Excess (+) Saving (-)		
	4235	Capital Out	tlay on Social Securi	ty and Welfare				
	01	Rehabilitatio	on					
	201	Other Rehab	pilitation Schemes					
	Plan	lan STATE PLAN (ANNUAL PLAN & XII TH PLAN)						
11.	SP005	Acquisition	of Land for Refugee	Colonies [RE]				
		0	5,85.00	5,85.00	4,38.13	(-) 1,46.87		

Reasons for saving in the above sub-head have not been intimated (July 2017).

Section a	and Major Head	Total grant or appropriation	Actual expenditure (₹ in thousand)	Excess (+) Saving (-)
REVE	NUE -			
Major	Head			
2013	<b>Council of Ministers</b>			
2049	<b>Interest Payments</b>			
2059	Public Works			
2235	Social Security and Welfare			
2245	Relief on Account of Natural C	Calamities		
2251	Secretariat-Social Services			
Amon the year Charge Origin Supp Amon	nal 11,33,34,56 } lementary 3,62,52,04 } unt surrendered during ear (31 March 2017)  ed - inal 6,21,91 } olementary } elementary } elementary } elementary } AL -	14,95,86,60 6,21,91	18,52,83,68	+ 3,56,97,08 3,22,17,74 (-) 6,21,91 6,21,91
4059	Capital Outlay on Public Wor	ks		
Amo		1,99,49,97	1,82,66,58	(-) 16,83,39 21,19,63

# **Notes and Comments -**

# Revenue (Voted)

- (i) Expenditure exceeded the grant by  $\ref{3,56,97.08}$  lakh (actual excess  $\ref{3,56,97,07,553}$ ); the excess requires regularisation.
- (ii) In view of excess of  $\stackrel{?}{\stackrel{?}{\stackrel{?}{$\sim}}}$  3,56,97.08 lakh in the grant supplementary provision of  $\stackrel{?}{\stackrel{?}{\stackrel{?}{$\sim}}}$  3,62,52.04 lakh proved insufficient and surrender of  $\stackrel{?}{\stackrel{?}{\stackrel{?}{\stackrel{?}{$\sim}}}}$  3,22,17.74 lakh proved injudicious.

(iii) Excess occurred mainly under:

Total grant Actual Excess (+)
Head expenditure Saving (-)
(₹ in lakh)

### 2235 Social Security and Welfare

- 60 Other Social Security and Welfare Programmes
- 200 Other Programmes

#### Non Plan

1. 061 Exgratia payment to the families of indigent victims due to accident [RL]

Enhancement of fund by supplementary provision was stated to be required for Ex-gratia payment to the families of indigent victims due to accident. Reasons for final excess have not been intimated (July 2017).

#### 2245 Relief on Account of Natural Calamities

- 80 General
- 102 Management of Natural Disasters, Contingency Plans in disaster prone areas

### Plan STATE PLAN (ANNUAL PLAN & XII TH PLAN)

2. SP005 Project Management and Implementation Support (OCASPS) [RL]

O 1.00  
S 2,34.83  
R (-) 0.87 
$$\left.\begin{array}{c} 2,34.96 \\ \end{array}\right.$$
 3,66.03  $+$  1,31.07

Enhancement of fund by supplementary provision was stated to be required for establishment charges of Project Management and Implementation Support. Reasons for reduction of fund by way of reappropriation/surrender and final excess have not been intimated (July 2017).

]	Head		Total grant	Actual expenditure (₹ in lakh)	Excess (+) Saving (-)
	2245	Relief on Account of Natural	l Calamities		
	02	Floods, Cyclones etc.			
	101	Gratuitous Relief			
Non	l Plan				
3.	003	Food and Clothings - Clothing	gs [RL]		
		O 39,50.60 R 7,37.04	46,87.64	46,76.42	( ) 11 22
		R $7,37.04$	40,87.04	40,70.42	(-) 11.22
		Reasons for enhancement of fu (July 2017).	and by way of re-appropriation and	final saving have n	ot been intimated
	2245	Relief on Account of Natural	l Calamities		
	80	General			
	800	Other Expenditure			
Non	Plan				
4.	011	Other Items [RL]			
		O 1.32	1.32	1,88.00	+ 1,86.68
		Reasons for excess have not be	een intimated (July 2017).		
	2245	Relief on Account of Natural	l Calamities		
	80	General			
	103	Assistance to States from Nati	ional Calamity contingency fund		
Non	Plan				
5.	002	Transfer to Reserve Funds and Disaster Response Fund (NDF	d Deposit Accounts from National RF)		
				7,35,53.00	+ 7,35,53.00
		Reasons for incurring expendi	ture without budget provision have	not been intimated	(July 2017).

(iv) Excess mentioned about was partly off set by saving mainly under:

Total grant Actual Excess (+)
Head expenditure Saving (-)
(₹ in lakh)

#### 2245 Relief on Account of Natural Calamities

- 02 Floods, Cyclones etc.
- 122 Repairs and restoration of damaged Irrigation and flood control works

#### Non Plan

6. 002 Emergency Repair of Flood Protective Embankments [RL]

Augmentation of fund by Supplementary provision was stated to be required for Emergency Repair of Flood Protective Embankments. Reasons for reduction of fund through re-appropriation/surrender and final saving have not been intimated (July 2017).

#### 2245 Relief on Account of Natural Calamities

- 02 Floods, Cyclones etc.
- 106 Repairs and restoration of damaged roads and bridges

#### Non Plan

7. 001 Emergent Repair of Roads, Culverts, Bridges etc. Damaged/ Destroyed by Natural Calamities

O 34,88.00  
S 7,49.13  
R (-) 34,88.00 
$$\left.\begin{array}{c} 7,49.13 \\ 7,49.13 \end{array}\right.$$

Augmentation of fund by supplementary provision obtained in March 2017 was stated to be required for Emergent Repair of Roads, Culverts, and Bridges etc, which are Damaged / Destroyed by Natural Calamities. Reasons for surrender of fund based on actual expenditure have not been intimated (July 2017).

Head		Actual expenditure (₹ in lakh)	Excess (+) Saving (-)	
2245	Relief on Account of Natural Ca	lamities		
02	Floods, Cyclones etc.			
112	Evacuation of population			
<b>Non Plan</b> 8. 001	Evacuation of marooned people [I	RL]		
	O 5,33.00			
	s 9,99.00 }	32.78	32.78	••
	S 9,99.00 R (-) 14,99.22			

Augmentation of fund by supplementary provision obtained in March 2017 was stated to be required for Evacuation of marooned people. Reasons for reduction of fund through surrender based on actual expenditure have not been intimated (July 2017).

#### 2245 Relief on Account of Natural Calamities

- 02 Floods, Cyclones etc.
- 111 Ex-gratia payments to bereaved families

#### Non Plan

9. 001 Ex gratia payments to families of dead / missing persons to flood, cyclone etc. [RL]

Augmentation of fund by supplementary provision obtained in March 2017 was stated to be required for ex-gratia payments to families of dead / missing persons to flood, cyclone etc. Reasons for reduction of fund and final excess have not been intimated (July 2017).

]	Head			Total grant	Actual expenditure (₹ in lakh)	Excess (+) Saving (-)
	2245	Relief	on Account of Natura	l Calamities		
	02	Floods	, Cyclones etc.			
	114	Assista	ance to Farmers for pur	chase of Agricultural inputs		
Non	Plan					
10.	001		of Seeds/ Fertilisers et Cyclone Affected Are	tc. for Raising Alternative Crops in eas [RL]		
		O	42,53.70	42,53.70		(-) 42,53.70
		Reason	s for non-utilisation of	entire fund have not been intimated	(July 2017).	
	2235	Social	Security and Welfare			
	02	Social	Welfare			
	800	Other I	Expenditure			
	Plan	ъ	· c N long	1 1014 (D1: CD #) EDI	1	
11.	004			ood and Clothes (Relief Deptt.) [RL	]	
		O R	55,70.00	30,63.22	30,73.22	+ 10.00
12.	005	Provisi	ion for Starvation G.R.	[RL]		
		O	2,00.00	1.70.00	10.55	() 1.51.00
		R	2,00.00 (-) 30.00	1,70.00	18.77	(-) 1,51.23
	60	Other .	Social Security and We	elfare Programmes		
	200	Other I	Programmes			
Non	Plan					
13.	011		diture on account of dis nt persons through M.L.	stribution of clothing etc. among the a.As. [RL]		
		O R	47,46.40 (-) 5,84.30	41,62.10	46,06.88	+ 4,44.78

]	Head		Total grant	Actual expenditure (₹ in lakh)	Excess (+) Saving (-)
	2245	Relief on Account of Natural Calar	mities		
	02	Floods, Cyclones etc.			
	101	Gratuitous Relief			
Nor	Plan				
14.	001	Cash doles [RL]			
		O 2,10.00	50.50	<b>7</b> 0.64	. 7.06
		O 2,10.00 R $(-)$ 1,57.22	52.78	58.64	+ 5.86
		•			
15.	002	Food and Clothings - Food [RL]			
		0 52.00.00			
		O 52,00.00 R (-) 80.00	51,20.00	9,63.26	(-) 41,56.74
		K (-) 80.00 J			
16.	004	Housing [RL]			
		O 1,11,16.40			
		O 1,11,16.40 R (-) 1,00,02.30	11,14.10	22,86.20	+ 11,72.10
		<i>、、、、、</i>			
	80	General			
	800	Other Expenditure			
Non	Plan				
17.	008	Rescue of marooned people affected and set-up of Relief Camps/ Centres		o etc.	
		O 16,43.72			
		O 16,43.72 R (-) 6,38.04	10,05.68	10,90.59	+ 84.91
		(-) 0,30.07 2			

Reasons for reduction of fund by surrender / re-appropriation and final excess/saving in the above subheads have not been intimated (July 2017).

2235 Social Security and Welfare  02 Social Welfare  001 Direction and Administration  Non Plan  18. 004 Directorate of Relief and District Establishment (Relief) [RL]  O 45,44.82 R (-) 2,35.84  43,08.98  40,34.84								
001 Direction and Administration  Non Plan  18. 004 Directorate of Relief and District Establishment (Relief) [RL]								
Non Plan 18. 004 Directorate of Relief and District Establishment (Relief) [RL]								
18. 004 Directorate of Relief and District Establishment (Relief) [RL]								
O $45,44.82$ R $(-) 2,35.84$ $43,08.98$ $40,34.84$	04 Directorate of Relief and District Establishment (Relief) [RL]							
R (-) 2,35.84 J	(-) 2,74.14							
Reasons for reduction of fund by way of re-appropriation / surrender and final saving h intimated (July 2017).  2245 Relief on Account of Natural Calamities	nave not been							
<ul><li>62 Floods, Cyclones etc.</li><li>193 Assistance to Local Bodies and other non - Government</li></ul>								
Bodies/Institutions Non Plan								
19. 002 Emergency repair of Panchayat properties damaged/destroyed by natural calamities[RL]								
O 3,72.67 R (-) 3,72.67  " "	<b></b>							

Reasons for surrender of entire fund have not been intimated (July 2017).

#### (v) STATE DISASTER RESPONSE FUND (SDRF):

The State Disaster Response Fund (SDRF) is a fund constituted under section 48 (1) (a) of the Disaster Management Act.2005.

Similarly the Central Govt. has constituted the National Disaster Response Fund (NDRF) under section 46 Sub-section (1) of Disaster Management Act.2005 for meeting any threatening disaster situation or disaster. The Thirteenth Finance Commission (TFC) has made provision of fund for SDRF in its recommendation which has been accepted by GOI. In keeping with the above provision of TFC and Disaster Management Act.2005 the Govt. of India has framed guidelines for administration and constitution of NDRF at the National level and SDRF at the State level and guidelines in constitution and administration thereof were communicated vide Ministry of Home Affair's letter dated 28.09.2010.

The SDRF has been constituted by the Govt. of West Bengal from the year 2010-2011 in the Public Account under the Revenue Fund bearing interest. Balances under erstwhile Calamity relief fund has since been transferred to SDRF and has been reflected in statement No. 21 of Finance Accounts 2015-2016.

The year wise flow of fund from Centre and State is as per the table below:

(₹ in Crore)

Year	2010-11	2011-12	2012-13	2013-14	2014-15	2015-16	2016-17	Total
Central Share	228.62	240.05	252.05	264.65	277.88	387.00	406.50	2056.75
State Share	76.21	80.02	84.02	88.22	92.63	129.00	135.50	685.60
Total	304.83	320.07	336.07	352.87	370.51	516.00	542.00	2742.35

During the financial year 2016-2017, a sum of ₹ 5,42.00 crore has been credited to "8121-General and Other Reserve Fund-122-SDRF" by giving debit to Demand No. 47 under the Major head: 2245-Relief on Account of Natural Calamities-05-State Disaster Response Fund-101-Transfer to Reserve Fund and Deposit Accounts-SDRF. The details of the amount credited are given below:

States Contribution to SDRF ₹ 1,35,50,00 thousand

Centres Contribution to SDRF ₹ 4,06,50,00 thousand

At the end of the year 2016-2017, a sum of ₹ 4,22,15.26 thousand has been debited to the Fund under the major head "8121-General and Other Reserve Fund-122-SDRF" by giving Deduct debit to "2245-Relief on Account of Natural Calamities-05 SDRF-901-Transfer to Reserve Fund and Deposit Accounts".

Details of expenditure would be reflected in statement No. 15 of the Finance Accounts under the Major Head "2245-Relief on Account of Natural Calamities". Similarly details of Receipts and Disbursements to/from the Fund have been reflected in Statement No. 21 of the Finance Accounts.

### Revenue ( Charged )

- (i) The entire budget provision in the appropriation remained un-utilised and surrendered by the department during the year.
- (ii) Saving occurred mainly under:

Head Total Actual Excess (+)
appropriation expenditure Saving (-)
(₹ in lakh)

#### 2049 Interest Payments

- 05 Interest on Reserve Funds
- 105 Interest on General and other Reserve Funds

#### Non Plan

20. 002 Interest on State Disaster Response Fund [RL]

$$O = 6,21.91$$
 $R = (-) 6,21.91$ 

Reasons for surrender of entire fund have not been intimated (July 2017).

# Capital (Voted)

- (i) In view of overall saving of ₹ 16,83.39 lakh (8.44 per cent of total grant) supplementary provision of ₹ 79,21.97 lakh obtained in March 2017 proved to be excessive.
- (ii) Out of overall saving of ₹ 16,83.39 lakh in the grant surrender of ₹ 21,19.63 lakh proved injudicious.
- (iii) Similar saving of ₹ 27,95.89 lakh (25.59 per cent of total grant) and ₹ 2,65.85 lakh (9.08 per cent of total grant) was noticed in the grant during 2015-2016 and 2014-2015 respectively.
- (iv) Saving occurred mainly under:

Total grant Actual Excess (+)
Head expenditure Saving (-)
(₹ in lakh)

#### 4059 Capital Outlay on Public Works

- 60 Other Buildings
- 051 Construction

#### Plan STATE PLAN (ANNUAL PLAN & XII TH PLAN)

21 SP001 Relief and Welfare (Relief) [RL]

22. SP004 Construction of Relief Godowns / Stores at District Level [RL]

Reasons for surrender of fund and final excess have not been intimated (July 2017).

(v) Excess occurred mainly under:

Total grant Actual Excess (+)
Head expenditure Saving (-)
(₹ in lakh)

- 4059 Capital Outlay on Public Works
  - 60 Other Buildings
- 051 Construction

#### Plan STATE PLAN (ANNUAL PLAN & XII TH PLAN)

23. SP012 Construction of Multipurpose Cyclone Shelter (MPCS) (Central Share) (OCASPS) [RL]

O 60,00.00S 63,16.47 1,25,22.73 +2,06.26

Enhancement of fund by supplementary provision was stated to be required for Construction of Multipurpose Cyclone Shelter. Reasons for final excess have not been intimated (July 2017).

417

# **Grant No.48 SCIENCE AND TECHNOLOGY(All Voted)**

Section and Major Head	Total grant	Actual expenditure (₹ in thousand)	Excess (+) Saving (-)
REVENUE - Major Head			
3425 Other Scientific Research			
3451 Secretariat-Economic Services			
Voted - Original 25,81,99 Supplementary 70,00 Amount surrendered during the year (31 March 2017)	26,51,99	25,23,19	(-) 1,28,80 37,50

## **Notes and Comments -**

# Revenue (Voted)

- (i) Though the grant closed with a saving of  $\ref{1,28.80}$  lakh (4.86 per cent of budget provision) which is less than 5.00 per cent, some remarkable variation is noticed in some sub-heads during the year.
- (ii) Saving occurred mainly under:

Head		Total grant	Actual expenditure (₹ in lakh)	Excess (+) Saving (-)
3425	Other Scientific Research			
60	Others			
004	Research and Development			
Plan	STATE PLAN (ANNUAL PLAN &	& XII TH PLAN)		
1. SP001	Financial Assistance to Govt. Bodies projects/survey/training/science awa popularisation programme [ST]	reness & science		
	$ \begin{array}{ccc} O & & 2,00.00 \\ R & & (-)82.50 \end{array} $	1,17.50	1,17.32	(-) 0.18
200	Assistance to Other Scientific Bodie	S		
Plan	STATE PLAN (ANNUAL PLAN &	& XII TH PLAN)		
2. SP004	Construction of Bigyan Bhavan by V Science and Technology [ST]	Vest Bengal State Council	of	
	O $2,00.00$ R $(-) 99.50$	1,00.50	1,00.47	(-) 0.03

### **Grant No.48 SCIENCE AND TECHNOLOGY**

Head		Total grant	Actual expenditure (₹ in lakh)	Excess (+) Saving (-)
3451	Secretariat-Economic Services			
00				
090	Secretariat			
Non Plan				
3. 024	Science and Technology Department	t [ST]		
	O 4,59.99 R (-) 6.25	4,53.74	4,15.89	(-) 37.85
	R $(-) 6.25$			

Reasons for reduction of fund by way of re-appropriation and final saving in the above sub-heads have not been intimated (July 2017).

#### 3425 Other Scientific Research

60 Others

200 Assistance to Other Scientific Bodies

#### Plan STATE PLAN (ANNUAL PLAN & XII TH PLAN)

4.SP001 Financial Assistance to other Scientific Bodies for undertaking Scientific Projects/Surveys/Research/Training and Science Awareness & Science Popularisation programme (State Share) [ST]

O 6,50.00 R 45.00 6,95.00 7,32.49 +37.49

Reasons for enhancement of fund by way of re-appropriation and final excess have not been intimated (July 2017).

419

# Grant No. 49 SPORTS AND YOUTH SERVICES (All Voted)

Section and Major Head	Total grant	Actual expenditure	Excess (+) Saving (-)
		(₹ in thousand)	Saving (-)
REVENUE -			
Major Head			
2059 Public Works			
2204 Sports and Youth Services			
2251 Secretariat-Social Services			
Voted -			
Original 3,77,04,50 Supplementary 1,14,04	3,78,18,5	3,61,02,02	(-) 17,16,52
Supplementary 1,14,04			
Amount surrendered during			Nil
the year (31 March 2017)			

### **CAPITAL** -

### **Major Head**

# 4202 Capital Outlay on Education, Sports, Art and Culture

### Voted -

Original	85,00,00	90,00,00	99,47,97	+9,47,97
Supplementary	5,00,00	90,00,00	99,41,91	19,47,97
Amount surrendered du	ring			3,86,58
the year (31 March 201	7)			

## **Notes and Comments -**

## Revenue (Voted)

- (i) The grant closed with a saving of ₹ 17,16.52 lakh which is less than 5 per cent (actual 4.54 per cent) of the budget provision.
- (ii) Though the saving in the grant is less than 5 per cent some remarkable variations are observed in some sub-heads.

(iii) Saving occurred mainly under: **Total grant** Actual Excess (+) Head expenditure Saving (-) (₹ in lakh) 2204 Sports and Youth Services 00 102 Youth Welfare Programmes for Students Non Plan 1. 016 Youth Centre Schemes [YS] O 4,87.55 3,48.93 (-) 1,38.62 S Augmentation of fund by supplementary provision obtained in March 2017 was stated to be required for Development of Rural Sports. Reasons for final saving have not been intimated (July 2017). 104 Sports and Games Plan STATE PLAN (ANNUAL PLAN & XII TH PLAN) 2. SP002 Development and Maintenance of Khudiram Stadium and Ranji Stadium [SP] O 1,00.00 75.00 (-)75.00R Reasons for reduction of fund through re-appropriation and non-utilisation of residual fund have not been intimated (July 2017). 2204 Sports and Youth Services 00 102 Youth Welfare Programmes for Students Plan STATE PLAN (ANNUAL PLAN & XII TH PLAN) 3. SP008 Setting up of Youth Hostels outside and inside the State [YS] 30,00.00 O 25,87.98 23,33.64 (-) 2,54.34 (-) 4,12.02 R STATE PLAN (ANNUAL PLAN & XII TH PLAN) 4. SP013 Aid to the Coaching Centres for Civil Services Exam of all India level [YS] O 60.00 51.11 (-)8.89(-) 3,40.00 R 103 Youth Welfare Programmes for Non Students Plan STATE PLAN (ANNUAL PLAN & XII TH PLAN) 5. SP015 Mini Indoor Games / Recreation Complexes [YS] O

20,45.39

R

18,19.81

(-) 2,25.58

Head		Total grant	Actual expenditure	Excess (+) Saving (-)
<b>2204</b> 00	<b>Sports and Youth Services</b>		(₹ in lakh)	
104	Sports and Games			
Plan	STATE PLAN (ANNUAL PLAN	& XII TH PLAN)		
6. SP004	Expansion of Sports and Games for	Women [SP]		
	O 35,00.00	1.51.74	2.00	() 1 40 74
	O 35,00.00 R (-) 33,48.26	1,51.74	2.00	(-) 1,49.74
7. SP005	Scheme for Flood-Lighting System	in the Grounds [SP]		
	O 5,00.00	3,18.94	2,10.38	(-) 1,08.56
	O $5,00.00$ R $(-) 1,81.06$	-,	_,	( ) = , = = =
8. SP010	Sports Hostels [SP]			
	O 1,00.00			
	O 1,00.00 $\left.\begin{array}{ccc} R & & & & & \\ & & & & \\ \end{array}\right.$	94.25	2.02	(-) 92.23
	()			
	Reasons for reduction of fund throunot been intimated (July 2017).	ugh re-appropriation and fir	nal saving in the above	e sub-heads have
9. SP008	Swimming Pool at Subhas Sarobar	and Rabindra Sarobar Stadi	um[SP]	
	O 2,00.00	2,00.00	16.27	(-) 1,83.73

Reasons for saving have not been intimated (July 2017).

Head			Total grant	Actual expenditure (₹ in lakh)	Excess (+) Saving (-)
2204	4 Sports ar	nd Youth Services			
00	)				
001	Direction	and Administration	1		
Non Plan	l				
10. 001	Directora	te of Youth Services	s [YS]		
	O	25,40.51	25,40.51	21,43.26	(-) 3,97.25
102	Youth W	elfare Programmes	for Students		
Plan	STATE I	PLAN (ANNUAL I	PLAN & XII TH PLAN)		
11. SP006	Construction of Gymnasium and Distribution of Gymnastic Equipment [YS]				
	O	8,17.00	8,17.00	7,33.95	(-) 83.05
103	Youth W	elfare Programmes	for Non Students		
<b>Plan</b> 12. SP018	Bangla Y	uba Kendra [YS]	PLAN & XII TH PLAN) 7,60.00	6,59.87	(-) 1,00.13
	O Reasons t	7,60.00	ove cases have not been intima	•	(-) 1,00.13
		s occurred mainly ur		ned (July 2017).	
Head	. ,	Š	Total grant	Actual expenditure	Excess (+) Saving (-)
<b>2204</b> 00	Sports and	d Youth Services		(₹ in lakh)	
102	Youth Wel	Ifare Programmes fo	or Students		
Plan	STATE P	LAN (ANNUAL P	LAN & XII TH PLAN)		
13. SP003	Developm	ent of Rural Sports	[YS]		
	O S R	56,21.00 1,11.90 8,00.00	65,32.90	63,95.73	(-) 1,37.17

Augmentation of fund through supplementary provision obtained in March 2017 was stated to be required for Development of Rural Sports. Reasons for further enhancement of fund by way of reappropriation and final saving have not been intimated (July 2017).

Head		Total grant	Actual expenditure (₹ in lakh)	Excess (+) Saving (-)
2204	Sports and Youth Services			
00				
789	Special Component Plan for Schedul	ed Castes		
Plan	STATE PLAN (ANNUAL PLAN &	& XII TH PLAN)		
14. SP001	Development of Rural Sports [YS]			
	O 19,46.00 R 2,00.00	21,46.00	21,46.00	
	Reasons for enhancement of fund the intimated (July 2017).	hrough re-appropriation base	d on actual expenditu	re have not been
<b>2204</b> 00	Sports and Youth Services			
	Vouth Walfara Dragrammag for Stud	outo		
	Youth Welfare Programmes for Stud STATE PLAN (ANNUAL PLAN &			
	Annual Youth Festivals at State Leve			
	O 22,00.00 R 7,50.41	29,50.41	28,22.54	(-) 1,27.87
104	Sports and Games			
	STATE PLAN (ANNUAL PLAN & Improvement of Sports and Games [S			
	O 80,00.00 R 33,54.01	1,13,54.01	1,12,97.12	(-) 56.89
17. SP003	Campus Works, Stadium, Playground	d etc. ( State Share) [SP]		
	O 4,00.00 R (-) 87.50	3,12.50	4,94.55	+ 1,82.05
18. SP007	Stadium Complex at Bidhan Nagar [	SP]		
	O 5,00.00 R 1,81.13	6,81.13	11,52.01	+ 4,70.88

Head		Total grant	Actual expenditure (₹ in lakh)	Excess (+) Saving (-)
2251	Secretariat-Social Services			
00				
090	Secretariat			
Non Plan				
19. 017	Department of Sports and Youth S	ervices Sports Wing [SP]		
	O 2,55.42 R 7.87	2,63.29	5,81.11	+ 3,17.82
	R 7.87			

Reasons for enhancement/ reduction of fund through re-appropriation and final saving / excess in the above sub-heads have not been intimated (July 2017).

# Capital (Voted)

- (i) Expenditure exceeded the grant by ₹ 9,47.97 lakh (actual excess : ₹ 9,47,97,192); the excess requires regularisation.
- (ii) In view of excess expenditure of  $\stackrel{?}{\stackrel{?}{\stackrel{?}{?}}}$  9,47.97 lakh in the grant, supplementary provision of  $\stackrel{?}{\stackrel{?}{\stackrel{?}{?}}}$  5,00.00 lakh obtained in March 2017 proved insufficient and surrender of  $\stackrel{?}{\stackrel{?}{\stackrel{?}{?}}}$  3,86.58 lakh proved injudicious.
- (iii) Excess occurred mainly under:

Head	Total grant	Actual expenditure (₹ in lakh)	Saving (-)
4202	Capital Outlay on Education, Sports, Art and Culture		
03	Sports and Youth Services		
102	Sports Stadium		
Plan	STATE PLAN (ANNUAL PLAN & XII TH PLAN)		
CD001	G + + + 1 + G + G + 1 + + FGD1		

TC 4 1 4

20. SP001 Construction related to Sports Stadium etc. [SP]

O 35,00.00 S 5,00.00 R 40,63.53 
$$93,62.09 +12,98.56$$

Augmentation of fund through supplementary provision obtained in March 2017 was stated to be required for Construction related to Sports Stadium. Reasons for further enhancement of fund through re-appropriation and final excess have not been intimated (July 2017).

(iv) Saving occurred mainly under:

	Total grant	Actual	Excess (+)
Head	_	expenditure	Saving (-)
		(₹ in lakh)	

#### 4202 Capital Outlay on Education, Sports, Art and Culture

- 03 Sports and Youth Services
- 789 Special Component Plan for Scheduled Castes

#### Plan STATE PLAN (ANNUAL PLAN & XII TH PLAN)

21. SP001 Construction related to Sports Stadium etc. [SP]

Reasons for reduction of fund through re-appropriation and final excess have not been intimated (July 2017).

796 Tribal Area Sub Plan

### Plan STATE PLAN (ANNUAL PLAN & XII TH PLAN)

22. SP001 Construction related to Sports Stadium etc. [SP]

O 
$$25,00.00$$
 ... .. .. .. .. .. .. .. ..

Reasons for withdrawal of entire budgeted fund through surrender and re-appropriation have not been intimated (July 2017).

# Grant No. 50 SUNDERBAN AFFAIRS (All Voted)

Section and Major Head		Total grant	Actual expenditure (₹ in thousand)	Excess (+) Saving (-)
REVENUE - Major Head 2575 Other Special Area	as Programmo	es	( <b>V</b> in thousand)	
Voted - Original 3, Supplementary Amount surrendered during the year (31 March 2017)	}	3,36,46,7	74 1,67,15,7	(-) 1,69,30,96 1,20,85,91

## **CAPITAL** -

### **Major Head**

# 4575 Capital Outlay on other Special Areas Programmes

### Voted -

voicu -				
Original	1,10,00,00	2,15,21,84	1,33,75,16	(-) 81,46,68
Supplementary	1,05,21,84			
Amount surrendered	during			Nil
the year (31 March 2	2017)			

## **Notes and Comments -**

# Revenue (Voted)

- (i) Against final saving of ₹ 1,69,30.96 lakh (50.32 per cent of budget provision), only ₹ 1,20,85.91 lakh was surrendered in March 2017.
- (ii) Similar persistent saving was noticed in the grant during the last five years as under:

		Savings		
Yea	Amou (₹ in lal	Percentag	e	
2015-2	2016 59,64.4	19.97		
2014-2	2015 44,73.5	50 19.30		
2013-2	2014 9,29.2	26 5.44		
2012-2	2013 64,49.4	40 32.37		
2011-2	2012 75,21.2	29 43.33		

		(iii) Saving	occurred mainly und	der :		
I	Head			Total grant	Actual expenditure (₹ in lakh)	Excess (+) Saving (-)
	2575	Other Spec	cial Areas Program	nmes		
	80	General				
	799	Suspense				
Non	Plan					
1.	001	Sunderban	Development Board	1 [SA]		
		O	5,56.04	5,56.04		(-) 5,56.04
		Reasons fo	or non-utilization of	entire budgeted fund have not bed	en intimated (July 2017	).
	2575	Other Spec	cial Areas Program	mes		
	02	Backward	! Areas			
	10	l Area Deve	elopment			
No	n Plar	ı				
2.	001	Developm	nent of Sunderban [S	A]		
		O	25,15.70	25,15.70	21,37.43	(-) 3,78.27
		Reasons fo	or saving have not be	een intimated (July 2017).		
	2575	Other Spo	ecial Areas Progran	mmes		
	02	Backward	! Areas			
	101	Area Deve	elopment			
	Plan	STATE P	PLAN (ANNUAL PI	LAN & XII TH PLAN)		
3.	SP001	Developm	nent of Sunderban [S	A]		
		O 1,	34,00.00 34,00.00	82,92.26	65,77.87	(-) 17,14.39

	Head		Total grant	Actual expenditure (₹ in lakh)	Excess (+) Saving (-)
	789	Special Component Plan for SC			
	Plan	STATE PLAN (ANNUAL PLAN	& XII TH PLAN)		
4.	SP001	Development of Sunderban [SA]			
		O 1,57,37.94 R (-) 67,85.91	89,52.03	77,38.96	(-) 12,13.07
	796	Tribal Areas Sub-Plan			
5.		STATE PLAN (ANNUAL PLAN Development of Sunderban [SA]	& XII TH PLAN)		
		O 31,44.80 R (-) 19,00.00	12,44.80	2,61.52	(-) 9,83.28
		Reasons for surrender of fund and fi	inal saving in the above su	b-heads have not been in	ntimated (July

(iv) Suspense:

2017).

The expenditure under Revenue (Voted) grant included (+)  $\stackrel{?}{\stackrel{?}{?}} 0.00$  lakh under the head "Suspense". The head accommodates interim transaction for purchase and supply of materials for construction and maintenance works of the Public Works Department. The nature and accounting procedures of "Suspense" transactions have been explained in note (v) under the Revenue section of Grant No. 32-IRRIGATION AND WATERWAYS.

The transactions under the various sub-heads of "Suspense" are given below:

	Major Head and Detailed Units	Opening Balance Debit (+) Credit (-)	Debit	Credit (₹ in lakh)	Net Actuals	Closing Balance Debit (+) Credit (-)
2575	Other Special Areas Programmes					
80	General					
799	Suspense					
Non Plan						
001	Sunderban Development Board					
75	Purchase	(-) 20.58	+ 0.00	+ 0.00	+ 0.00	(-) 20.58
89	Stock	+ 1,38.61	+ 0.00	+ 0.00	+ 0.00	+ 1,38.61
90	Miscellaneous Works	+ 2,64.90	+ 0.00	+ 0.00	+ 0.00	+ 2,64.90
Total		+ 3,82.93	+ 0.00	+ 0.00	+ 0.00	+ 3,82.93

# Capital (Voted)

S

- (i) In view of savings of ₹81,46.68 lakh in the grant, supplementary provision of ₹1,05,21.84 lakh proved to be excessive.
- (ii) No portion of saving of ₹ 81,46.68 lakh (37.85 per cent of total budget provision) was surrendered by the department during the year.
- (iii) Similar saving was observed in the grant during the last four years as under :

	Sav	rings
Year	Amount (₹ in lakh)	Percentage
2015-2016	52,89.74	52.90
2014-2015	57,86.47	57.86
2013-2014	76,87.87	51.71
2012-2013	36,93.40	31.03

(iv) Saving occurred mainly under:

34,00.00

Head	Total grant	Actual expenditure (₹ in lakh)	Excess (+) Saving (-)
4575	Capital Outlay on other Special Areas Programmes		
02	Backward Areas		
800	Other expenditure		
Plan	STATE PLAN (ANNUAL PLAN & XII TH PLAN)		
6. SP006	Development of infrastructure facilities in Sunderban Areas [SA]		

34,00.00

25,23.79

(-) 8,76.21

	Head			Total grant	Actual expenditure (₹ in lakh)	Excess (+) Saving (-)			
	4575	Capital Ou	ıtlay on other Special A	reas Programmes					
	02	Backward .	Backward Areas						
	789	Special Co	mponent Plan for Schedu	iled Castes					
	Plan	STATE PI	LAN (ANNUAL PLAN	& XII TH PLAN)					
7.	SP008	Developme	ent of infrastructure facili	ties in Sunderban Areas [SA]					
		S	67,00.00	67,00.00	48,49.91	(-) 18,50.09			
	796	Tribal Area	as Sub-Plan						
	Plan	STATE PI	LAN (ANNUAL PLAN	& XII TH PLAN)					
8.	SP007	Developme	ent of infrastructure facili	ties in Sunderban Areas [SA]					
		S	3,61.92	3,61.92	1,70.93	(-) 1,90.99			
		of infrastruction of infrastruction of been int		provision in March 2017 was ban Areas. Reasons for final areas Programmes					
	02	Backward .	Areas						
	789	Special Co	mponent Plan for Schedu	iled Castes					
9.				& XII TH PLAN) oment of Sunderban Areas unc	ler				
		O	35,00.00	35,00.00	17,48.62	(-) 17,51.38			
	796	Tribal Area	as Sub-Plan						
	Plan	STATE PI	LAN (ANNUAL PLAN	& XII TH PLAN)					
10.	SP001	Infrastructu RIDF (RID		ment of Sunderban Areas und	ler				
		O	10,00.00	10,00.00	4,84.00	(-) 5,16.00			
	800	Other expe	nditure						
	Plan	STATE PI	LAN (ANNUAL PLAN	& XII TH PLAN)					
11.	SP001	RIDF (RII		ment of Sunderban Areas und	ler				
		O	65,00.00	65,00.00	35,97.90	(-) 29,02.10			
		Reasons for	r saving in the above sub-	-heads have not been intimate	d (July 2017).				

431

# Grant No. 51 TECHNICAL EDUCATION AND TRAINING (All Voted)

Section and Major Head		Total grant	Actual expenditure	Excess (+)	
			(₹ in thousand)	Saving (-)	
REVENUE -					
Major Head					
2203 Technical Edu	cation				
2230 Labour and E	mployment				
2251 Secretariat-So	cial Services				
Voted -	,				
Original	4,43,25,18 1,32,97,91	5,76,23,0	5,23,29,49	(-) 52,93,60	
Supplementary	1,32,97,91				
Amount surrendered dur	~			2,30,83	
the year (31 March 2017	)				

### **CAPITAL** -

#### **Major Head**

# 4202 Capital Outlay on Education, Sports, Art and Culture

# 4250 Capital Outlay on Other Social Services

### Voted -

Original	4,87,53,80	4,87,53,80	1,78,74,38	(-) 3,08,79,42
Supplementary	Ј			,,,,,,
Amount surrendered durin	g			62,98,36
the year (31 March 2017)				, ,

## **Notes and Comments -**

### Revenue (Voted)

- (i) The grant closed with a saving of  $\stackrel{?}{\stackrel{\checkmark}{=}} 52,93.60$  lakh ( 9.19 per cent of budget provision ). Out of total saving, the department surrendered  $\stackrel{?}{\stackrel{\checkmark}{=}} 2,30.83$  lakh during the year.
- (ii) In view of saving of ₹ 52,93.60 lakh in the grant, supplementary provision of ₹ 1,32,97.91 lakh obtained in March 2017 proved excessive.
- $\mbox{(iii)}$  Similar persistent saving was observed in the grant during last five years as under :

vin	

Year	Amount (₹ in lakh)	Percentage
2015-2016	1,30,46.86	29.50
2014-2015	84,73.16	19.26
2013-2014	76,10.23	19.54
2012-2013	63,08.73	17.33
2011-2012	85,67.51	24.71

(iv) Saving occurred mainly under:

Head		Tota	l grant	Actual expenditure (₹ in lakh)	Excess (+) Saving (-)
2230	Labour and Emp	loyment			
03	Training				
003	Training of Craftsmen & Supervisors				
Plan	STATE PLAN (ANNUAL PLAN & XII TH PLAN)				
SP009	Grants to Concessionaire to Operate the Govt. ITIs [ET]				
	S 5,45. R 5,45.	00 ]	10,90.00	99.81	(-) 9,90.19
	R 5,45.	00 ]			

Creation of fund by way of supplementary provision was stated to be required for providing additional fund towards grants to Concessionaire to Operate the Government ITIs. Reasons for enhancement of fund through re-appropriation and final saving have not been intimated (July 2017).

#### 2203 Technical Education

00

1.

003 Training

#### Plan STATE PLAN (ANNUAL PLAN & XII TH PLAN)

2. SP002 Grants to Paschim Banga Society for Skill Development for Implementation of Skill Development Mission (State Share) (OCASPS) [ET]

> S 45,63.36 45,63.36 26,39.17 (-) 19,24.19

> Creation of fund through supplementary provision was stated to be required for providing additional fund for Paschim Banga Society for Skill Development for Implementation of Skill Development Mission. Reasons for saving have not been intimated (July 2017).

Head		Total grant	Actual expenditure (₹ in lakh)	Excess (+) Saving (-)
2203	<b>Technical Education</b>			
00				
800	Other Expenditure			
Non Plan				
3. 002	The West Bengal State Council of			
4. 010	O 1,51.30  The West Bengal State Council of Training [ET]	1,51.30 of Vocational Education and	<b></b>	(-) 1,51.30
	O 84.15	84.15		(-) 84.15
03 796 <b>Plan</b> 5. SP001	Labour and Employment  Training  Tribal Areas Sub-Plan  STATE PLAN (ANNUAL PLA  Skill Development Mission (Cen O 3,50.90  Reasons for non- utilisation of en (July 2017).	tral Share) (OCASPS) [ET] 3,50.90	 sub-heads have not b	(-) 3,50.90 een intimated
2203	Technical Education			
00				
103	Technical Schools			
	STATE PLAN (ANNUAL PLA Junior Technical Schools [ET]	N & XII TH PLAN)		
	$ \begin{array}{ccc} O & & & 1,38.60 \\ R & & & (-) & 1,20.00 \end{array} $	18.60	13.91	(-) 4.69
	Other Expenditure			
	STATE PLAN (ANNUAL PLA) Strengthening of Technical Educa O 4,61.58			
	R (-) 1,38.00	3,23.58	2,72.42	(-) 51.16

Head		Total grant	Actual expenditure (₹ in lakh)	Excess (+) Saving (-)	
2230	Labour and Employment				
03	Training				
003	Training of Craftsmen & Supervisors				
	STATE PLAN (ANNUAL PLAN & Y Craftsmen Training [ET] O 11,21.60 R (-) 4,08.00	7,13.60	4,05.86	(-) 3,07.74	
9. SP002	National Apprenticeship Training [ET] O 2,61.80 R (-) 1,37.00	1,24.80	53.93	(-) 70.87	

Reasons for reduction of fund by way of re-appropriation and final saving in the above sub-heads have not been intimated (July 2017).

#### 2203 Technical Education

00

800 Other Expenditure

### Plan STATE PLAN (ANNUAL PLAN & XII TH PLAN)

10. SP013 Introduction of Vocational Education and Training under WBSCT and Vocational Education and Skill Development [ET]

Reasons for reduction of fund through surrender and re-appropriation and final saving have not been intimated (July 2017).

]	Head		Total grant	Actual expenditure (₹ in lakh)	Excess (+) Saving (-)	
	2203	<b>Technical Education</b>				
	00					
	103	Technical Schools				
Non	Plan					
11.	001	Grants to Non-Government Techni				
		O 7,98.64	7,98.64	3,12.46	(-) 4,86.18	
		Polytechnics				
	Plan	Polytechnics [ET]				
12.	001	O 1,12,17.50	1,12,17.50	1,01,86.06	(-) 10,31.44	
13.	003	Grants to Non-Government Polytec		1,01,80.00	(-) 10,31.44	
		O 6,66.67	6,66.67	5,75.43	(-) 91.24	
	789	Special Component Plan for SC				
	Plan	STATE PLAN (ANNUAL PLAN	& XII TH PLAN)			
14. \$	SP001	Polytechnics-Diploma Courses [ET	Γ]			
		O 9,85.00	9,85.00	2,82.59	(-) 7,02.41	
	2230	Labour and Employment				
	03	Training				
	003	Training of Craftsmen & Supervisors				
	Plan	V · · · · · · · · · · · · · · · · · · ·				
15.	001	Vocational Training Centres [ET]		40.05.22		
	Plan	O 51,71.39 STATE PLAN (ANNUAL PLAN	51,71.39 <b>&amp; XII TH PLAN</b> )	49,96.32	(-) 1,75.07	
16. \$		Skill Development Mission (Centra				
		O 32,00.21	32,00.21	1,68.79	(-) 30,31.42	
	102	Apprenticeship Training				
Non	Plan					
17.	001	National Apprenticeship Training [	[ET]			
		O 6,86.31	6,86.31	5,93.10	(-) 93.21	
	789	9 Special Component Plan for S C				
		STATE PLAN (ANNUAL PLAN & XII TH PLAN)				
18.	SP001	Skill Development Mission (Centra		22.21	() 0.66.76	
		O 9,90.00	9,90.00	23.21	(-) 9,66.79	
		Reasons for saving in the above so	ub-heads have not been intima	ted (July 2017).		

Head			Total grant	Actual expenditure (₹ in lakh)	Excess (+) Saving (-)
2203	Technical E	Education			
00					
105	Polytechnic	S			
		AN (ANNUAL PLAN of the courses [E7]			
	O R	31,00.00 (-) 13.91	30,86.09	20,12.24	(-) 10,73.85
		surrender of fund and find the surrender of fund and find the surrend mainly under :	nal saving have not been intir	nated (July 2017).	
Head			Total grant	Actual expenditure (₹ in lakh)	Excess (+) Saving (-)
2203	Technical E	Education			
00					
003	Training				
Plan	STATE PL	AN (ANNUAL PLAN	& XII TH PLAN)		
20. SP003	Grants to Paschim Banga Society for Skill Development for Implementation of Skill Development Mission (Central Share) (OCASPS) [ET]				
	R	4,76.30	4,76.30	59,76.30	+ 55,00.00

Reasons for creation of fund through re-appropriation and final excess have not been intimated (July 2017).

Head		Total grant	Actual expenditure (₹ in lakh)	Excess (+) Saving (-)
2203	<b>Technical Education</b>			
00				
105	Polytechnics			
Non Plan				
21. 005	Polytechnics Trade Course [ET]			
	O 7.89	7.89	3,32.60	+3,24.71
	Reasons for excess have not been inti	mated (July 2017).		
2203	<b>Technical Education</b>			
00 105	Polytechnics			
Plan	STATE PLAN (ANNUAL PLAN &	x XII TH PLAN)		
22. SP006	Government Sponsored Polytechnic [	ET]	2,16.92	+2,16.92
789	Special Component Plan for SC			
Plan	STATE PLAN (ANNUAL PLAN &	x XII TH PLAN)		
23. SP008	Grants to Paschim Banga Society for Skill Development for Implementation of Skill Development Mission (State Share) (OCASPS)[ET]			
		••	15,30.72	+15,30.72
796	Tribal Areas Sub-Plan			
Plan	STATE PLAN (ANNUAL PLAN &	x XII TH PLAN)		
24. SP007	Grants to Paschim Banga Society for Implementation of Skill Developmen		OCASPS) [ET]	
1	Reasons for incurring expenditure with	out budget provision in t	11,08.45	+11,08.45
i	intimated (July 2017). Sub-heads at Sl.			
Capital (Vo	,	2 00 70 40 1 11 (52 - 1		
(	(i) The grant closed with a saving of ₹	3 08 79 42 lakh (63 34 r	er cent of budget provisi	ion)

- Ca
  - (i) The grant closed with a saving of ₹ 3,08,79.42 lakh (63.34 per cent of budget provision).
  - (ii) Out of total saving of ₹ 3,08,79.42 lakh, department surrendered ₹ 62,98.36 lakh during the year.
  - (iii) Similar persistent saving was noticed in the grant during last five years as under:

	Saving	
Year	Amount (₹ in lakh)	Percentage
2015-2016	1,40,81.01	31.17
2014-2015	90,01.60	23.82
2013-2014	1,35,10.02	45.24
2012-2013	2,14,57.04	75.74
2011-2012	1,27,26.02	65.12
	438	

(iv) Saving occurred mainly under:

Head			Total grant	Actual expenditure (₹ in lakh)	Excess (+) Saving (-)			
4202	Capital Ou	apital Outlay on Education, Sports, Art and Culture						
02	Technical I	Technical Education						
103	Technical S	Schools						
Plan	STATE PI	LAN (ANNUAL PLA	AN & XII TH PLAN)					
25. SP002	Establishm	ent of S.D.Cs & I. T.	Is under BRGF (Central Share)	(BRGFS) [ET]				
	O	14,83.00	14,83.00	••	(-) 14,83.00			
789	Special cor	mponent plan for Sch	eduled Castes					
Plan	STATE PI	LAN (ANNUAL PLA	AN & XII TH PLAN)					
26. SP003	Establishme	ent of S.D.Cs & I. T.	Is under BRGF (Central Share) (	BRGFS) [ET]				
	O	4,53.40	4,53.40	••	(-) 4,53.40			
796	Tribal Area	a Sub-Plan						
Plan	STATE PI	LAN (ANNUAL PLA	AN & XII TH PLAN)					
27. SP003	Establishm	ent of S.D.Cs & I. T.	Is under BRGF (Central Share)	(BRGFS) [ET]				
	O	1,23.60	1,23.60	••	(-) 1,23.60			
	Reasons for (July 2017)		entire budgeted fund in the above	e sub-heads have not	been intimated			
4202	Capital Ou	utlay on Education,	Sports, Art and Culture					
02	Technical I	Education						
104	Polytechnic	cs						
Plan	STATE PI	LAN (ANNUAL PLA	AN & XII TH PLAN)					
28. SP004	Estt. of Ne	w Government Polite	chnics [ET]					
	O R	65,00.00 (-) 1,98.75	63,01.25	31,81.73	(-) 31,19.52			
	Reasons for	Reasons for reduction of fund by way of re-appropriation and final saving have not been intimated						

Reasons for reduction of fund by way of re-appropriation and final saving have not been intimated (July 2017).

Head		Total grant	Actual expenditure (₹ in lakh)	Excess (+) Saving (-)
4202	Capital Outlay on Education, S	ports, Art and Culture		
01	General Education			
800	Other Expenditure			
Plan	STATE PLAN (ANNUAL PLA	N & XII TH PLAN)		
29. SP006	Infrastructure Facilities for Techn Programme under RIDF (RIDF)			
	O 1,50,00.00	1,50,00.00	56,23.64	(-) 93,76.36
02	Technical Education			
104	Polytechnics			
	STATE PLAN (ANNUAL PLA			
30. SP001	Polytechnic Diploma Course (Teo	ch.) [ET]		
- CD000	O 35,00.00	35,00.00	21,51.77	(-) 13,48.23
31. SP009	Rastriya Ucchtar Shiksha Abhiya		-	
	O 19,92.04	19,92.04	11,59.26	(-) 8,32.78
	Special component plan for Scheo			
	STATE PLAN (ANNUAL PLA			
32. SP001	Construction of Vocational Train O 5 00 00		2 40 05	() <b></b>
33 SP005	O 5,00.00 Rastriya Ucchtar Shiksha Abhiya	5,00.00 n (Central Share) (OCASPS) [ET	2,48.07 1	(-) 2,51.93
33. 51 000	O 6,72.12	6,72.12	5.50	(-) 6,66.62
796	Tribal Area Sub-Plan	0,72.12	3.30	(-) 0,00.02
	STATE PLAN (ANNUAL PLA)	N & VII TH DI AN)		
	Rastriya Ucchtar Shiksha Abhiya		1	
	O 3,59.94	3,59.94	4.41	(-) 3,55.53
800	Other Expenditure	,		( ) - ,
	STATE PLAN (ANNUAL PLA	N & XII TH PLAN)		
	Construction of Vocational Train			
	O 2,00.00	2,00.00	63.11	(-) 1,36.89
4250	Capital Outlay on Other Social	Services		
<i>00</i> 201	Labour			
	STATE PLAN (ANNUAL PLAN			
36. SP003	National Apprenticeship Scheme O 4,62.00	[ET] 4,62.00	2,40.82	(-) 2,21.18
37. SP004	Craftsmen Training [ET] O 26,34.50	26,34.50	4,83.47	(-) 21,51.03

	Head			Total grant	Actual expenditure (₹ in lakh)	Excess (+) Saving (-)
38.	SP011	Upgrading o	of ITI' into Centre of Exce	llence [ET] [50:50] (State Sh	` /	
		O	3,95.00	3,95.00	10.83	(-) 3,84.17
39.	SP012		of new IITs/SDCs under that of youth in district affect	ne scheme for skill eted by LWE (State Share) [E	ET]	
		O	2,51.00	2,51.00	63.16	(-) 1,87.84
40.	SP013	Skill Develo	opment (Central Share) (C	OCASPS) [ET]		
		O	6,70.00	6,70.00	2,51.96	(-) 4,18.04
	203	Employmen	nt			
	Plan	STATE PL	AN (ANNUAL PLAN &	XII TH PLAN)		
41.	SP001	Craftsman 7	Training [ET]			
		O	22,00.00	22,00.00	13,39.21	(-) 8,60.79
	789	Special com	ponent plan for Schedule	d Castes		
	Plan	STATE PL	AN (ANNUAL PLAN &	XII TH PLAN)		
42.	SP003	Skill Develo	opment (Central Share) (C	OCASPS) (OCASPS) [ET]		
		O	1,90.00	1,90.00	56.01	(-) 1,33.99
		Reasons fo	or saving have not been in	timated (July 2017).		
	4202	2 Capital Outlay on Education, Sports, Art and Culture				
	02	Technical E	Education			
	104	Polytechnic	s			
	Plan	STATE PL	AN (ANNUAL PLAN &	XII TH PLAN)		
43.	SP007		of new Polytechnics, n trepreneurship			
			62,98.36 62,98.36	43,73.54	21,15.90	(-) 22,57.64

Reasons for surrender of fund and final saving have not been intimated (July 2017).

Head

Total grant

Actual expenditure (₹ in lakh)

Excess (+)
Saving (-)

Capital Outlay on Education, Sports, Art and Culture

102 Technical Education
103 Technical Schools

Plan STATE PLAN (ANNUAL PLAN & XII TH PLAN)

44. SP004 Schemes under Additional Central Assistance (State Share) [ACA]
(ET)

... 6,27.10 + 6,27.10

(v) Excess occurred mainly under:

Reasons for incurring expenditure without budget provision have not been intimated (July 2017).

### Grant No. 52 TOURISM (All Voted)

Section and Major Head	Total grant	Actual expenditure (₹ in thousand)	Excess (+) Saving (-)
REVENUE -			
Major Head			
2250 Other Social Services			
2551 Hill Areas			
3451 Secretariat-Economic Services			
3452 Tourism			
Voted - Original 1,19,91,28 Supplementary	1,19,91,28	83,94,37	(-) 35,96,91
Supplementary J Amount surrendered during			NT:1
the year (31 March 2017)			Nil

### **CAPITAL** -

### **Major Head**

### 5452 Capital Outlay on Tourism

#### Voted -

Original	2,50,75,00	2,50,75,00	50,80,08	(-)1,99,94,92
Supplementary	∫	,,		()-,,-
Amount surrendered during	g			5,00,00
the year (31 March 2017)				

### Notes and Comments -

### Revenue (Voted)

- (i) The grant closed with a saving of ₹ 35,96.91 lakh (30 per cent of budget provision). No portion of saving was surrendered by the department during the year.
- (ii) Similar saving was noticed in the grant during last three years as under :

	Savi	ing
Year	Amount (₹ in lakh)	Percentage
2015-2016	18,74.26	19.95
2014-2015	26,52.49	34.42
2013-2014	16,30.25	25.26

	(iii) Saving o	occurred mainly under:				
Head			Total grant	Actual expenditure (₹ in lakh)	Excess (+) Saving (-)	
3452	Tourism					
80	General					
800	Other Exper	nditure				
Plan	STATE PL	AN (ANNUAL PLAN &	XII TH PLAN)			
1. SP011	1 Incentives to Private Sector for Construction of Tourism Units as Defined under W.B. Incentive Scheme-2000 (for Large and Medium Industries) [TM]					
	O	1,00.00	1,00.00	••	(-) 1,00.00	
	Reasons fo	r non- utilisation of entire	e budgeted fund have not been	intimated (July 2017	).	
3452	Tourism					
01	Tourist Infra	astructure				
101	Tourist Cent	res				
	Incentive to Private Sector for Construction of Tourism Units as defined under W.B. Incentive Scheme, 2008 for Tourism Unit (for large & medium Industries) [TM]					
3. SP003	Improvemen	19,00.00 sidies to WBTDCL for m at of Tourist Facilities / Tourist Lodges [TM]	19,00.00 naintenance, expansion & ourist Spots including repair &	4,28.33	(-) 14,71.67	
	O	30,00.00	30,00.00	18,68.57	(-) 11,31.43	
80	General					
104	Promotion a	nd Publicity				
Plan	STATE PL	AN (ANNUAL PLAN &	XII TH PLAN)			
4. SP008	Grants to W	BTDCL for Publicity and	Promotion [TM]			
	O	10,00.00	10,00.00	7,50.00	(-) 2,50.00	
789	789 Special Component Plan for Scheduled Castes					
Plan	STATE PL	AN (ANNUAL PLAN &	XII TH PLAN)			
5. SP002	P002 Tourist Publicity (including Festival Advertising as Publicity) Expenses [TM]					
	O	9,00.00	9,00.00	6,71.44	(-) 2,28.56	
796	Tribal Areas	Sub-Plan				
Plan	STATE PL	AN (ANNUAL PLAN &	XII TH PLAN)			
6. SP007	Tourist Publ Expenses [T	icity (including Festival AM]	Advertising as Publicity)			
	O	5,00.00	5,00.00	3,73.65	(-) 1,26.35	

Reasons for saving in the above sub-heads have not been intimated (July 2017).

(iv) Excess occurred mainly under:

Head			Total grant	Actual expenditure (₹ in lakh)	Excess (+) Saving (-)			
3452	Tourism							
80	General							
800	Other Expend	diture						
Plan STATE PLAN (ANNUAL PLAN & XII TH PLAN)								
7. SP00	7. SP007 Tourist Publicity (including Festival Advertising as Publicity)  Expenses [TM]							
	O	26,00.00	26,00.00	27,89.47	+1,89.47			

Reasons for excess have not been intimated (July 2017).

# Capital (Voted)

- (i) The grant closed with a saving of ₹ 1,99,94.92 lakh (79.74 per cent of budget provision).
- (ii) Out of total saving of ₹ 1,99,94.92 lakh, department surrendered Rs. 5,00.00 lakh during the year.
- $\mbox{(iii)}$  Similar persistent saving was noticed in the grant during last five years as under :

	Savin	ıg
Year	Amount (₹ in lakh)	Percentage
2015-2016	1,85,43.99	78.58
2014-2015	1,02,84.73	51.17
2013-2014	25,81.86	36.88
2012-2013	26,71.33	51.84
2011-2012	7,88.15	38.45

		(iv) Saving	g occurred mainly un	nder :		
	Head			Total grant	Actual expenditure (₹ in lakh)	Excess (+) Saving (-)
	5452	Capital C	Outlay on Tourism			
	01	Tourist In	ıfrastructure			
	789	Special C	omponent Plan for S	Scheduled Castes		
	Plan	STATE P	PLAN (ANNUAL PI	LAN & XII TH PLAN)		
8.	SP002	Infrastruc (RIDF)	ture facilities for prof TM]	motion of tourism		
		O	12,00.00	12,00.00	••	(-) 12,00.00
	796	Tribal Are	eas Sub-Plan			
	Plan	STATE P	PLAN (ANNUAL PI	LAN & XII TH PLAN)		
9.	SP002	Infrastruc	ture facilities for pro-	motion of Tourism (RIDF) [TM]		
		O	12,00.00	12,00.00		(-) 12,00.00
	797	Trans to F	Reserve Funds / Depo	osit Account		
	Plan	STATE P	PLAN (ANNUAL PI	LAN & XII TH PLAN)		
10.	SP001	West Ben	gal Compensatory En	ntry Tax Fund (WBCETF) (WBCE	TF) [TM]	
		O	63,00.00	63,00.00	••	(-) 63,00.00
	800	Other Exp	penditure			
	Plan	STATE P	PLAN (ANNUAL PI	LAN & XII TH PLAN)		
11.	SP001	Infrastruc	ture facilities for pro-	motion of Tourism (RIDF) [TM]		
		O	21,00.00	21,00.00	••	(-) 21,00.00
		Reasons for non- utilisation of entire budgeted fund in the above sub-heads have not been int (July 2017).				
	5452	Capital C	Outlay on Tourism			
	01	Tourist In	frastructure			
	789	Special C	omponent Plan for S	Scheduled Castes		
	Plan	STATE P	PLAN (ANNUAL PI	LAN & XII TH PLAN)		
12.	SP001	Creation of projects [		tourism and development of new		
		O	17,50.00	17,50.00	11,10.49	(-) 6,39.51
13.	SP003	Compens	atory Entry Tax Fund	tourism under West Bengal d (WBCETF) [TM]		
		O	63,00.00	63,00.00	3,05.77	(-) 59,94.23
	796	Tribal Areas Sub-Plan				
				LAN & XII TH PLAN)		
14.	SP001	Creation of projects [		tourism and development of new		
		0	8,75.00	8,75.00	5,85.62	(-) 2,89.38

	Head		Total grant	Actual expenditure (₹ in lakh)	Saving (-)			
	<i>80</i> 800	General Other Expenditure						
	Plan	STATE PLAN (ANNUAL	PLAN & XII TH PLAN)					
15.	SP001	Provision to Zilla Parishads	s /Urban Local Bodies for Capital V	Vorks [TM]				
		O 1,00.00	1,00.00	19.23	(-) 80.77			
		Reasons for saving in the a	above sub-heads have not been intin	mated (July 2017).				
	5452	Capital Outlay on Tourism						
	01	Tourist Infrastructure						
	800	Other Expenditure						
	Plan	STATE PLAN (ANNUAL I	PLAN & XII TH PLAN)					
16.	SP002	Creation of new attraction for tourism and development of new projects [TM]						
			47,50.00	30,58.97	(-) 16,91.03			
		$ \begin{array}{ccc} O & & 52,50.00 \\ R & & (-) 5,00.00 \end{array} $						
		Reasons for surrender of fur	nd and final saving have not been in	ntimated (July 2017).				

# **Grant No. 53 TRANSPORT (All Voted)**

Section and Major Head		Total grant	Actual expenditure (₹ in thousand)	Excess (+) Saving (-)
REVE	NUE -			
Major				
2041	Taxes on Vehicles			
2070	Other Administrative Services			
2235	Social Security and Welfare			
2250	Other Social Services			
2251	Secretariat-Social Services			
3051	Ports and Light Houses			
3053	Civil Aviation			
3055	Road Transport			
3056	<b>Inland Water Transport</b>			
3075	<b>Other Transport Services</b>			
3451	Secretariat-Economic Services			
Voted - Original 8,47,87,55 Supplementary 2,46,30,31 Amount surrendered during the year (31 March 2017)  Name of the second of t				
CAPIT Major				
5053	Capital Outlay on Civil Aviation			
3033	Capital Outlay on Civil Aviation			
5055	Capital Outlay on Road Transport			
5056	Capital Outlay on Inland Water Tr	ansport		
5075	Capital Outlay on other Transport S	Services		
7055	Loans for Road Transport			
7056	Loans for Inland Water Transport			
7075	Loans for Other Transport Services			
Voted Orig Supp Amo	-	4,15,01,59	4,25,53,73	+10,52,14 18,25,29

## **Notes and Comments -**Revenue (Voted)

O

11,02.25

(i) Though the grant closed with a saving of ₹ 34,66.09 lakh (3.17 per cent of total budget provision) which is less than 5 per cent some remarkable variation was found in some sub-head.

(ii) Saving occurred mainly under:

	(ii) Saving occurred mai	nly under :		
Head	I	Total grant	Actual expenditure	Excess (+) Saving (-)
<i>00</i> 114		Services	(₹ in lakh)	
Non Plan		A. C. FEED.		
1. 002	Maintenance of Governm			
	O 64,45 S 39,97	} 1,04.42	••	(-) 1,04.42
	S 39,97			
		by supplementary provision was st n-utilisation for entire fund have not		
	Road Transport			
<i>00</i> 800	Other Expenditure			
	•	AL PLAN & XII TH PLAN)		
	Road Safety / Setting up	of Road Safety Division/Education of Necessary Equipment / Publicity		
	S 30,50.00	30,50.00	25,50.87	(-) 4,99.13
00		oplementary provision obtained in lor Road Safety Scheme. Reasons		
Non Plan				
3. 001	Public Vehicles Departn	nent [TR]		
	O 12,32.07	12,32.07	10,05.52	(-) 2,26.55
	Collection of Charges			
Non Plan				
4. 002	Cost of Laminated Card	Type Driving License [TR]		
	O 2,21.61	2,21.61	1,03.72	(-) 1,17.89
2070	Other Administrative S	Services		
00 114 <b>Non Pla</b>	Purchase and Maintenan	ce of Transport		
5. 003	Hire Charges of Helicop	ters [TR]		
				() • 00 • :

11,02.25

7,94.14

(-)3,08.11

Н	ead			Total grant	Actual expenditure (₹ in lakh)	Excess (+) Saving (-)
3	3 <b>055</b>	Road Trans	port			
	190	Assistance to	Public Sector and Ot	her Undertakings		
Non 1						
6.	003	-	=	nsport Corporation [TR]	66 16 01	( ) 6 19 26
			64.37 aving in the above su	72,64.37 b-heads have not been int	66,16.01 imated (July 2017).	(-) 6,48.36
	797 001		eserve Funds /Deposi est Bengal Transport		ent Fund (WBTIDF) [TR]	
		O 99	,00.00	99,00.00	••	(-) 99,00.00
3	3055	Reasons for no Road Transpo		e fund have not been intin	nated (July 2017).	
	<i>00</i> 800	Other Evnend	itura			
Non		Other Expend	itu16			
8.	006		B.C for Maintenance,73.35	of Vidyasagar Setu [TR] 3,73.35	••	(-) 3,73.35
9.	009	Reasons for re not been intim	ated (July 2017).		l non-utilisation of residual ough Vidyasagar Setu [TR]	
		O 5	5,50.65	5,50.65		(-) 5,50.65
			on-utilisation of entire	budgeted fund in the abo	ove sub-head have not been	intimated
10. S		Implementatio Parishad/ Urb O 3	an Local Bodies [TR] $6,00.00$	an Programme by Zilla		
		R (-)2	0,00.00	16,00.00	7,47.49	(-)8,52.51
			rrender of fund and f curred mainly under		, ,	
Н	ead			Total grant	Actual expenditure	Excess (+) Saving (-)
;	3055	Road Trans	port		(₹ in lakh)	~ <b>u</b> ·· <b>····g</b> ()
-	<i>00</i> 190	Assistance to	Public Sector and O	ther Undertakings		
Non	Plan					
11	. 001	0 1,5	52,57.55	sport Corporation [TR]		
		S 1,4 R (-)1	7,42.45 7,40.00	2,82,60.00	3,26,63.09	+44,03.09
12	2. 002	Subsidy to th	e Calcutta Tramways	Company (1978) Ltd [TI	R]	
		R (-) Augmentatio required for	subsidy to the CST		2,44,65.76  obtained in March 2017 for reduction of fund by 2017).	

Не	ead			Total grant	Actual expenditure (₹ in lakh)	Excess (+) Saving (-)
3	055	Road Trans	sport			
	00					
:	800	Other Exper	nditure			
Non P	Plan					
13.	005	Grants to C	ΓC for Adjustment	of Energy Bills of CESC [TR]		
		R	5,00.00	5,00.00	5,00.00	••
		Reasons to	r creation of fund t	pased on actual expenditure have no	r been miniated (30	iy 2017).
3	055	Road Trans	sport			
	00					
	190	Assistance t	o Public Sector and	d Other Undertakings		
Non P	Plan					
14	009	Subsidy to V	West Bengal Surfac	ce Transport Corporation Ltd. [TR]		
		O	2,00.00	2,00.00	2,83.27	+83.27
		Reasons fo	r excess have not b	peen intimated (July 2017).		

	Head		Total grant	Actual expenditure (₹ in lakh)	Excess (+) Saving (-)
	3056	Inland Water Transport			
	00				
	789	Special Component Plan for Scheduled	Castes		
	Plan	STATE PLAN (ANNUAL PLAN & XII	I TH PLAN)		
15.	SP001	Procurement /Purchasing of Boats for the Sundarban Areas in the district of North			
		O 1,00.00 \			
		O 1,00.00 $\left.\begin{array}{c} 1,00.00 \\ R \end{array}\right\}$	••		••
		Reasons for surrender of entire fund in t	he above sub-heads hav	ve not been intimated	(July 2017).
	3056	Inland Water Transport			
	00				
	796	Tribal Areas Sub-Plan			
	Plan	STATE PLAN (ANNUAL PLAN & X	(II TH PLAN)		
16.	SP00	Construction/ Purchasing of Boats for t Castes in Sundarban Areas in the district			
		O 1,75.00			() 00
		O 1,75.00 R (-) 1,50.00	25.00	••	(-) 25.00
		Reasons for surrender of fund and nor 2017).	n-utilisation of residual	fund have not been	intimated (July
17.	SP002	Construction / Development / Moderniza Areas in the District of North and South		Sundarban	
		O 2,00.00			
		R $(-) 2,00.00$	<b></b>	<b></b>	<del></del>
		Reasons for surrender of entire fund have	ve not been intimated (J	uly 2017).	

Head		Total grant	Actual expenditure (₹ in lakh)	Excess (+) Saving (-)
3055	Road Transport			
00				
190	Assistance to Public Sector and	Other Undertakings		
Non Plan				
18. 004	Subsidy to North Bengal State 7	Transport Corporation [TR]		
	O 1,25,23.58 R (-) 4,75.00	1,20,48.58	1,90,72.36	+70,23.78
	R $(-)4,75.00$			,

Reasons for surrender of fund and final excess have not been intimated (July 2017).

#### 3055 Road Transport

00

797 Transfer to Reserve Funds / Deposit Account

#### Plan STATE PLAN (ANNUAL PLAN & XII TH PLAN)

19. SP001 West Bengal Transport Infrastructure Development Fund (WBTIDF) [TR]

**..** 32,98.36 +32,98.36

Reasons for incurring expenditure based on Government Order No.425-FB dated 28.06.2017 of Finance Department, Budget Branch Government of West Bengal has been explained in Note (iii) below:

(iii) West Bengal Transport Infrastructure Development Fund:

West Bengal Transport Infrastructure Development Fund was established from the financial year 2002-2003 for financing creation, development, maintenance, improvement of transport infrastructure etc. with the levied and collected cess on sale of motor spirit commonly known as Petrol, high speed diesel oil and liquefied petroleum gas used for commercial and individual purposes. The fund has been constituted in the Public Account under '8225-Roads and Bridges Fund-02-State Roads and Bridges Fund-101-State Roads and Bridges Fund' in the State Government Account.

Transport Department and Public Works Department would appropriate their share in the ratio of 25:75 of the total yearly net proceeds of cess levied under the Act out of the Consolidated Fund.

Equivalent amount will be transferred to the Fund out of the net proceeds under the Act by making suitable Budget provision on the expenditure side of the Budget under '3055-Road Transport-00-797-Transfer to/from Reserve Fund- Deposit Account-Non Plan' state plan and '3054-Roads and Bridges-80-General-797-Transfer to/from Reserve Fund-Deposit Account-Non Plan' state plan for effecting the transfer to the Fund in the same financial year.

Details of Receipts and Disbursements from the Fund are available in Statement No. 21 of the Finance Accounts.

#### Capital (Voted)

- (i) The expenditure exceeded the grant by ₹ 10,52.14 lakh (actual excess ₹ 10,52,14,446); the excess requires regularisation.
- (ii) In view of excess in the grant supplementary provision of ₹ 10,45.41 lakh proved insufficient and surrender of ₹ 18,25.29 lakh proved injudicious.

(iii) Excess occurred mainly under:

Head		Total grant	Actual expenditure (₹ in lakh)	Excess (+) Saving (-)
5055	Capital Outlay on Road	Transport		
00				
800	Other Expenditure			
Plan	STATE PLAN (ANNUAI	L PLAN & XII TH PLAN)		
SP006	, , ,	road safety division/ rescue Aid posts, equisition of necessary equipment [TR]		
	O 15,51.00			
	S 5,62.50 }	28,63.50	28,12.97	(-) 50.53
	R 7,50.00			

Augmentation of fund through supplementary provision was stated to be required for Road Safety Scheme. Reasons for surrender, re-appropriation and final saving have not been intimated (July 2017).

### 5055 Capital Outlay on Road Transport

00

20.

797 Transfer to/from Reserve Funds / Deposits Account

### Plan STATE PLAN (ANNUAL PLAN & XII TH PLAN)

21. SP001 West Bengal Transport Infrastructure Development Fund(WBTIDF)

O 14,88.78 14,88.78 85,15.10 +70,26.32

Reasons for excess have not been intimated (July 2017).

	(iv) Exce	ess mentioned above was partly	off-set by saving ma	ninly under :	
Hea	d		Total grant	Actual expenditure (₹ in lakh)	Excess (+) Saving (-)
50:	55 Capital (	Outlay on Road Transport			
	00				
80	00 Other Ex	penditure			
Pla	an STATE I	- PLAN (ANNUAL PLAN & X	II TH PLAN)		
22. SP0		tation operation improvement I o of Check Posts [TR]	Programme, Road Sa	fety,	
	O R	70,00.00	60,00.00	51,17.56	(-) 8,82.44
	Reasons f	for reduction of fund by way 7).	of re-appropriation a	and final saving have not	been intimated
23. SP0	13 Capital C	ontribution to W.B. Transport	Infrastructure Develo	pment Corporation Ltd. [7	TR]
	O	3,00.00	3,00.00		(-) 3,00.00
		for non-utilisation of entire bu		been intimated (July 2013	
50:		Outlay on Road Transport		(0.000)	, ).
(	00				
80	00 Other Ex	penditure			
Pla	an STATE I	PLAN (ANNUAL PLAN & X	III TH PLAN)		
24. SP0	02 Re-organ	isation of P.V.D. [TR]			
	O	3,00.00	3,00.00	2,15.83	(-) 84.17
25. SP0	03 Setting up and Kolka	o of Transfer and Transit Depot ata [TR]	ts in District & Sub-d	ivisional Headquarters	(-) 1,39.71
		8,00.00	8,00.00	6,60.29	(-) 1,39./1
26. SP0	08 Compute	risation & maintenance of com	puters [TR]		
	O	4,00.00	4,00.00	3,03.05	(-) 96.95
27. SP0	09 Re-organi	sation and strengthening of poo	ol car Infrastructure [	ΓR]	
	O	1,00.00	1,00.00	10.00	(-) 90.00
28. SP0	12 Pollution	Control of Motor Vehicles and	l Purchase of Equipm	ents [TR]	
	O	2,00.00	2,00.00	60.76	(-) 139.24
50:	56 Capital (	Outlay on Inland Water Tran	sport		
	00 Other Ex	penditure			
		PLAN (ANNUAL PLAN & X		_	
29. SP0	04 Ferry ser	rvices across the river Hooghly 15,00.00	at selected sites [TR] 15,00.00	13,25.00	( ) 1.75.00
30. SP0	_	on of Ferry Vessels/LCTs [TR]		15,25.00	(-) 1,75.00
	O	15,00.00	15,00.00	10,75.50	(-) 4,24.50

Reasons for saving in the above sub-heads have not been intimated (July 2017).

	Head		Total grant	Actual expenditure (₹ in lakh)	Excess (+) Saving (-)
	5075	Capital Outlay on Other Transp	port Services		
	60	Others			
	797	Transfer to Reserve Funds /Depos	sit Account		
	Plan	STATE PLAN (ANNUAL PLA	N & XII TH PLAN)		
31.	SP001	West Bengal Transport Infrastruc	cture Development Fund (WB	ΓIDF) [TR]	
		O 5,00.00	5,00.00		(-) 5,00.00
		Reasons for non-utilisation of er	ntire budgeted fund have not be	een intimated (July 20	017).
	<b>7055</b>	Loans for Road Transport			
		Loans to Public Sector and Other	Undertakings		
		STATE PLAN (ANNUAL PLA	· · · · · · · · · · · · · · · · · · ·		
32.	SP002	Development of North Bengal States Corporation [TR]	tate Transport		
		O $30,00.00$	30,00.00	25,03.56	(-) 4,96.44
33.	SP003	Development of South Bengal S Corporation [TR]	tate Transport		
	<b>=</b> 00	O 30,00.00	30,00.00	27,95.65	(-) 2,04.35
		Special Component Plan for Scho STATE PLAN (ANNUAL PLA			
	rian	STATE I LAN (ANNOAL I LA	N & All III LAN		
34.	SP002	Development of North Bengal St	ate Transport Corporation [TR	.]	
		O 6,00.00	6,00.00	4,72.79	(-) 1,27.21
		Tribal Areas Sub-Plan	NI O WILTHI DI ANI		
35		STATE PLAN (ANNUAL PLA Development of North Bengal St	· · · · · · · · · · · · · · · · · · ·	1	
		O 5,00.00	5,00.00	3,98.24	(-) 1,01.76
		Reasons for saving have not bee	en intimated (July 2017).		
	7056	Loans for Inland Water Trans	sport		
	00				
	190	Loans to Public Sector and Othe	er Undertakings		
	Plan	STATE PLAN (ANNUAL PLA	AN & XII TH PLAN)		
36.	SP002	Loans to Shalimar Works (1980 O 14,00.00			
		R (-) 12,75.29	1,24.71		(-) 1,24.71

2017).

Reasons for surrender of fund and non-utilisation of residual fund have not been intimated (July

]	Head			Total grant	Actual expenditure (₹ in lakh)	Excess (+) Saving (-)
	7075	Loans i	for Other Transport S	ervices		
	01	Roads	and Bridges			
	800	Other 1	Loans			
	Plan	STATE	E PLAN (ANNUAL PI	LAN & XII TH PLAN)		
37.	SP001	Constru	action of Second Bridge	e over Hooghly River [TR]		
		О	3,00.00	<b></b>	3.24	+ 3.24
		R	(-) 3,00.00			
		Reaso	ns for surrender of enti	re fund and final excess have no	t been intimated (July ?	2017)

### **Grant No. 54 URBAN DEVELOPMENT (All Voted)**

Section and Major Head	Total grant	Actual expenditure (₹ in thousand)	Excess (+) Saving (-)

### **REVENUE -**

**Major Head** 

- 2059 Public Works
- 2215 Water Supply and Sanitation
- 2216 Housing
- 2217 Urban Development
- 3451 Secretariat-Economic Services
- 3475 Other General Economic Services
- 3604 Compensation and Assignments to Local Bodies and Panchayati Raj Institutions

#### Voted -

Original	7,52,62,03	8,90,85,04	7,35,68,45	(-) 1,55,16,59
Supplementary	1,38,23,01			
Amount surrendered during	ng			1,06,71,86
the year (31 March 2017)				, , ,

#### **CAPITAL** -

**Major Head** 

4216 Capital Outlay on Housing

### 4217 Capital Outlay on Urban Development

### 6217 Loans for Urban Development

### Voted -

Original	19,11,44,04	25,87,44,04	10,21,35,67	(-) 15,66,08,37
Supplementary	6,76,00,00	-,,	-, ,,	() -,,,-
Amount surrendered of the year (31 March 20	•			15,29,02,50

### Notes and Comments -

### Revenue (Voted)

- (i) In view of overall saving of ₹ 1,55,16.59 lakh (17.42 per cent of budget provision) supplementary provision of ₹ 1,38,23.01 lakh obtained in March 2017 proved to be unjustified.
- (ii) Out of total saving of  $\ref{1,55,16.59}$  lakh, the department surrender an amount of  $\ref{1,06,71.86}$  lakh during the year.
- (iii) Similar saving was noticed during the last five years as under:

### Saving

Year	Amount (₹in lakh )	Percentage
2015-2016	2,03,49.34	18.28
2014-2015	1,08,55.01	17.10
2013-2014	3,63,86.38	15.80
2012-2013	1,20,05.02	7.33
2011-2012	5,20,09.53	27.27

(iv) Saving occurred mainly under :

Total grant
Actual
Excess (+)
expenditure
Saving (-)

(₹ in lakh)

# 3604 Compensation and Assignments to Local Bodies and Panchayati Raj Institutions

00

200 Other Miscellaneous Compensations and Assignments

#### Plan STATE PLAN (ANNUAL PLAN & XII TH PLAN)

1. SP004 Grants-in-aid to Calcutta Metropolitan Development Authority for Development Schemes/Activities (State Share) [UD]

 $\begin{array}{ccc}
O & 23,76.00 \\
S & 48,24.00 \\
R & (-) 48,24.00
\end{array}$ 23,76.00
23,76.00

Augmentation of fund through supplementary provision was stated to be required for grants to Calcutta Metropolitan Development Authority. Reasons for surrender of fund based on actual expenditure have not been intimated (July 2017).

#### 2217 Urban Development

- 01 State Capital Development
- 193 Assistance to Nagar Panchayats/Notified Area Committees or equivalent thereof

#### Plan STATE PLAN (ANNUAL PLAN & XII TH PLAN)

2. SP008 Grants-in-aid to Kolkata Metropolitan Dev. Authority (KMDA) for Developmental Schemes/Activities [UD]

O 48,24.00 89,91.85 64,41.86 (-) 25,49.99 S 41,67.85

Augmentation of fund through supplementary provision was stated to be required for creation of capital assets under KMDA. Reasons for final saving have not been intimated (July 2017).

	Head	Total grant	Actual expenditure (₹ in lakh)	Excess (+) Saving (-)
	2217	Urban Development		
	05	Other Urban Development Schemes		
	192	Assistance to Municipalities / Municipal Councils		
	Plan	STATE PLAN (ANNUAL PLAN & XII TH PLAN)		
3.	SP004	Grants to KMDA for JBIC Assisted Municipal SWM Scheme (Sta Share) (EAP) [UD]	te	
		O $10,00.00$ R $(-)6,00.00$ $\left.\begin{array}{cccccccccccccccccccccccccccccccccccc$	4,00.00	
		Reasons for surrender of fund based on actual expenditure have not	been intimated (July 2	2017).
	2217	Urban Development		
	05	Other Urban Development Schemes		
	192	Assistance to Municipalities / Municipal Councils		
	Plan	STATE PLAN (ANNUAL PLAN & XII TH PLAN)		
4.	SP003	Grants to KMDA for JBIC Assisted Municipal SWM Scheme (EAP) [UD]		
		$ \begin{array}{ccc} O & 20,00.00 \\ R & (-) 20,00.00 \end{array} $		
	2217	Urban Development		
	04	Slum Area Improvement		
	193	Assistance to Nagar Panchayat / Notified Area Committees or equivalent thereof		
	Plan	STATE PLAN (ANNUAL PLAN & XII TH PLAN)		
5.	SP009	Assistance to KMDA for Repair of Roads in Salt Lake City (State Share) [UD]  O 1,00.00  R (-) 1,00.00		

Reasons for surrender of entire fund in the above sub-heads have not been intimated (July 2017).

Head		Total grant	Actual expenditure (₹ in lakh)	Excess (+) Saving (-)
2216	Housing			
02	Urban Housing			
111	Salt Lake Scheme			
Non Plan				
6. 001	Salt Lake Reclamation Scheme([U	D)		
	O 22,89.40	23,05.19	19,09.59	(-) 3,95.60
	O 22,89.40 $R$ 15.79			
3451	Secretariat-Economic Services			
00				
090	Secretariat			
Non Plan				
7. 009	Development and Planning Depart and Country Planning Branch	ment Urban Dev. Deptt. Town		
	$ \begin{pmatrix} O & 7,08.94 \\ R & 4.19 \end{pmatrix} $	7,13.13	5,82.72	(-) 1,30.41
	Reasons for enhancement of fund 2017).	by re-appropriation and final s	aving have not bee	en intimated (July
2217	Urban Development			
01	State Capital Development			
193	Assistance to Nagar Panchayats/No equivalent thereof	otified Area Committees or		
Non Plan				
8. 001	Assistance to KMDA for servicing Contribution of Housing Compone	ent of BSUP [UD]		
	O 2,29.24	2,29.24	••	(-) 2,29.24
05	Other Urban Development Scheme			
	Transfer To/ From Reserve Funds	_		
	Wast Bangal Companyatory Entry			
9. SP001	West Bengal Compensatory Entry O 67,00.00	, , , , , , , , , , , , , , , , , , , ,		( ) 67 00 00
	07,00.00	67,00.00	••	(-) 67,00.00

Reasons for non-utilisation of entire budgeted fund have not been intimated (July 2017).

]	Head		1	Γotal grant	Actual expenditure (₹ in lakh)	Excess (+) Saving (-)	
	2217	Urban Dev	elopment				
	05	Other Urba	n Development Schemes				
		Assistance to Nagar Panchayats/Notified Area Committees or equivalent thereof					
	ı Plan						
10.	001		igha Sankarpur Developmei	nt Authority [UD]			
		0	2,29.35	2,13.97	65.18	(-) 1,48.79	
		R	(-) 15.38				
		Reasons for 2017).	or reduction of fund by re	e-appropriation and final :	saving have not been	intimated (July	
		Housing					
	02	Urban Hous	_				
		Administrat	tion of Bidhan Nagar				
	ı Plan						
11.	001		tion of Bidhannagar [UD]				
		О	9,34.33	9,34.33	6,96.19	(-) 2,38.14	
	2217	Urban Dev	elopment				
	05	Other Urba	n Development Schemes				
	193	Assistance to Nagar Panchayats/Notified Area Committees or equivalent thereof					
Non	n Plan						
12.	014	Fixed Grant	to HIT in lieu of Additiona	ll Stamp Duty [UD]			
		O	10,52.27	10,52.27	9,63.29	(-) 88.98	

Head	Total	l grant	Actual expenditure (₹ in lakh)	Excess (+) Saving (-)
3475	Other General Economic Services			
00				
201	Land Ceilings (other than agricultural land)			
Non Plan				
13. 003	Administration of Urban Land Ceiling Law (Ceiling and Regulation) at 1976 [UD]	under the Urban Land		
	O 3,18.93	3,18.93	2,29.80	(-) 89.13
	Reasons for saving in the above sub-heads	have not been intimated	l (July 2017).	
2215	Water Supply and Sanitation			
	Sewerage and Sanitation			
106	Prevention of Air and Water Pollution			
Plan	STATE PLAN (ANNUAL PLAN & XII T	H PLAN)		
14. SP031	Implementation of schemes under National Authority (NGRBA) (State Share) [UD]	Ganga River Basin		
	O 40,00.00 R (-) 23,41.50	16,58.50	16,58.50	
2217	Urban Development			
01	State Capital Development			
191	Assistance to Local Bodies, Corporations, U Authorities, Town Improvement Bodies etc.			
Plan	STATE PLAN (ANNUAL PLAN & XII T			
15. SP006	Marketing Plan / Strategy for Townships on Creative and Marketing Agency [UD]	Government Land /		
	$ \begin{array}{ccc} O & & 4,50.00 \\ R & & (-) 1,50.00 \end{array} $	3,00.00	3,00.00	<b></b>

Reasons for surrender of fund based on actual expenditure have not been intimated (July 2017).

(v) Excess occurred mainly under :

Total grant Actual Excess (+)

Head expenditure Saving (-)

- 2217 Urban Development
  - 05 Other Urban Development Schemes
  - 193 Assistance to Nagar Panchayats/Notified Area Committees or equivalent thereof

#### Plan STATE PLAN (ANNUAL PLAN & XII TH PLAN)

16. SP034 Infrastructure Development under various Development authorities by West Bengal Compensatory Entry Tax Fund (WBCETF) (WBETF) [UD]

O 67,00.00 97,18.10 S 30,18.10

assets. Reasons for final excess have not been intimated (July 2017).

Augmentation of fund by supplementary provision was stated to be required for creation of capital

+48,81.90

1,46,00.00

#### 2217 Urban Development

- 05 Other Urban Development Schemes
- 193 Assistance to Nagar Panchayats/Notified Area Committees or equivalent thereof

#### Non Plan

17. 010 Grants to the HIT for salaries, dearness concession to its employees

O 23,09.01 23,09.01 25,59.01 +2,50.00

Reasons for excess have not been intimated (July 2017).

### 2217 Urban Development

- 05 Other Urban Development Schemes
- 193 Assistance to Nagar Panchayats/Notified Area Committees or equivalent thereof

#### Plan STATE PLAN (ANNUAL PLAN & XII TH PLAN)

18. SP037 Grants to SLNA (HIDCO) & Other Development Authority for Infrastructure & Preparatory Work for Six Townships Project [UD]

.. 3,73.89 +3,73.89

Reasons for incurring expenditure without budget provision have not been intimated (July 2017). This attracts the criteria of New Services.

### Capital (Voted)

- (i) As the expenditure was less than the original grant, supplementary provision of ₹ 6,76,00.00 lakh proved unnecessary.
- (iii) Similar saving was noticed during last three years as under:

	Sa	aving
Year	Amount (₹ in lakh)	Percentage
2015-2016	4,73,13.67	29.39
2014-2015	3,68,07.80	23.06
2013-2014	17,30.21	42.67

(iv) Saving occurred mainly under:

ш	Total grant	Actual	Excess (+)
Head		expenditure	Saving (-)
		(₹ in lakh)	

#### 4217 Capital Outlay on Urban Development

- 60 Other Urban Development Schemes
- 051 Construction

### Plan STATE PLAN (ANNUAL PLAN & XII TH PLAN)

19. SP013 HIDCO

S 
$$20,00.00$$
 R  $(-)2,00.00$  18,00.00 ..  $(-)18,00.00$ 

Creation of fund by supplementary provision obtained for construction work under HIDCO. Reasons for reduction of fund by re-appropriation/surrender and non-utilisation of residual fund have not been intimated (July 2017).

#### 4217 Capital Outlay on Urban Development

- 60 Other Urban Development Schemes
- 001 Direction and Administration

### Plan STATE PLAN (ANNUAL PLAN & XII TH PLAN)

20. SP004 Green City Mission [UD]

S 4,56,00.00 4,56,00.00 3,87,69.40 (-) 68,30.60

Creation of fund through supplementary provision obtained for construction work under Green City Mission. Reasons for final saving have not been intimated (July 2017).

Head		Total grant	Actual expenditure (₹ in lakh)	Excess (+) Saving (-)
4217	Capital Outlay on Urban Develop	ment		
01	State Capital Development			
101	Greater Calcutta Development Sche	mes		
	STATE PLAN (ANNUAL PLAN &	& XII TH PLAN)		
21. SP003	Rolkata Improvement Trust			
	S 50,00.00 R (-) 15,86.00	34,14.00	28,70.46	(-) 5,43.54
	K (-) 13,60.00 )			
	Creation of fund through supplement under K M D A. Reasons for surrend	3 1	•	
4217	Capital Outlay on Urban Develop	ment		
01	State Capital Development			
101	Greater Calcutta Development Sche	mes		
	STATE PLAN (ANNUAL PLAN &	& XII TH PLAN)		
22. SP00 ²	Howrah Improvement Trust			
	S 50,00.00 R (-) 43,94.00	6,06.00	5,53.46	(-) 52.54
	Creation of fund through supplement under Howrah Improvement Trust. R			
4216	Capital Outlay on Housing			
02	Urban Housing			
101	Salt Lake Scheme			
	STATE PLAN (ANNUAL PLAN &			
23. SP021	Development of Infrastructure in Sa			
	O 33,00.00 R $(-)$ 20,71.51	12,28.49	12,28.49	<b></b>

	Head	Total grant	Actual expenditure (₹ in lakh)	Excess (+) Saving (-)
	4217	Capital Outlay on Urban Development		
	01	State Capital Development		
	051	Construction		
24.		STATE PLAN (ANNUAL PLAN & XII TH PLAN)  Jawaharlal Nehru National Urban Renewal Mission for U.I.G.S (State Share)J.N.U.R.M (JNURM) [UD]		
		O 5,50,00.00 R (-) 4,00,00.63	1,49,99.37	
		Reasons for surrender of fund based an actual expenditure have no	t been intimated (Ju	ly 2017).
	4217	Capital Outlay on Urban Development		
	01	State Capital Development		
	051	Construction		
		STATE PLAN (ANNUAL PLAN & XII TH PLAN)		
25.	SP006	Assistance for Smart Cities (Central Share) [UD]  O 6.00.00.00 ]		
		O 6,00,00.00 R (-) 6,00,00.00	•	<b></b>
		Reasons for surrender of entire fund have not been intimated (Jul	ly 2017).	
	4217	Capital Outlay on Urban Development		
	01	State Capital Development		
	051	Construction		
		STATE PLAN (ANNUAL PLAN & XII TH PLAN)		
26.	SP007	Assistance for Smart Cities (State Share) [UD]		
		O 6,00,00.00 R (-) 4,56,00.00 1,44,00.00	••	(-) 1,44,00.00

Reasons for surrender of fund and non-utilisation of residual fund have not been intimated (July 2017).

Head		Total grant	Actual expenditure (₹ in lakh)	Excess (+) Saving (-)
4217	Capital Outlay on Urban Develo	ppment		
60	Other Urban Development Schem	es		
051	Construction			
	STATE PLAN (ANNUAL PLAN Construction of State Govt. Office			
	O 11,00.00 R (-) 3,74.07	7,25.93	7,25.93	
	Reasons for surrender of fund base	ed on actual expenditure ha	ve not been intimated (Ju	aly 2017).
	(v) Excess occurred mainly under	:		
Head		Total grant	Actual expenditure (₹ in lakh)	Excess (+) Saving (-)
4217	Capital Outlay on Urban Develo	ppment		
01	State Capital Development			
101	Greater Calcutta Development Sch	hemes		
	STATE PLAN (ANNUAL PLAN  Kolkata Metropolitan Developme			
	S 1,00,00.00 R 13,25.00	1,13,25.00	1,12,53.64	(-) 71.36
	Creation of fund through supple	mentary provision obtaine	ed for construction worl	c under KMDA,
	Reasons for enhancement of fund	by re-appropriation and fi	inal saving have not been	n intimated (July

2017).

Head		То	tal grant	Actual expenditure (₹ in lakh)	Excess (+) Saving (-)
4217	Capital O	utlay on Urban Development			
60	Other Urb	an Development Schemes			
051	Construction	on			
Plan	STATE PI	LAN (ANNUAL PLAN & XII	TH PLAN)		
29. SP008	Developme	ent of Gangsagar / Digha [UD]			
	O	10,00.00	10,00.00	69,72.83	+59,72.83
30. SP012		ent / Construction of Roads / B ent authority [UD]	uildings by SJDA & othe	er	
	O	42,00.00	42,00.00	1,42,52.09	+1,00,52.09
190	Investment	s in Public Sector and Other U	ndertakings		
Plan	STATE PI	LAN (ANNUAL PLAN & XII	TH PLAN)		
31. SP003	Investment	in Share Capital of WBHIDC	O [UD]		
	O	60,00.00	60,00.00	1,00,00.00	+40,00.00

Reasons for excess in the above sub-heads have not been intimated (July 2017).

469

				Actual	
Section and Major Head		Total grant or appropriation	expenditure	Excess (+)	
			appropriation	(₹ in thousand)	Saving (-)
REVE	NUE -				
Major	Head				
2401	Crop Husbandr	$\mathbf{y}$			
2402	Soil and Water	Conservation			
2408	Food, Storage an	nd Warehous	ing		
2415	Agricultural Res	search and Ed	lucation		
2551	Hill Areas				
2702	Minor Irrigation	n			
2705	<b>Command Area</b>	Development	t		
3451	Secretariat-Eco	nomic Service	es		
Voted					
Orig		5,15,81,33	5,15,81,33	4,05,17,55	(-) 1,10,63,78
Supp	lementary	J	, , ,	, , ,	() , -,,-
	ount surrendered during year (31 March 2017)	3			1,52,19
CAPIT					
Major					
4401	Capital Outlay o	n Cron Huch	andry		
4702	Capital Outlay of	-	·		
4705		`	Area Development		
Voted			rica Development		
Orig		6,42,31,00	7,66,20,16	5,57,81,92	(-) 2,08,38,24
Supp	olementary	1,23,89,16	, , ,	, , ,	
	ount surrendered during	g			6,51,60
Charg	year (31 March 2017)				
Orig		J			
	olementary	13,92	13,92	13,92	••
	ount surrendered during year (31 March 2017)	g			Nil
	year (31 March 2017)	z _			IVII

### **Notes and Comments -**

### Revenue (Voted)

- (i) Against final saving of  $\stackrel{>}{\scriptstyle <}$  1,10,63.78 lakh (21.45 per cent of budget provision), only  $\stackrel{>}{\scriptstyle <}$  1,52.19 lakh was surrendered from the grant in March 2017.
- (ii) Similar persistent saving was noticed in the grant during the last five years as under :

2011-2012

#### **Saving** Amount Year Percentage (₹in lakh) 2015-2016 78,31.86 15.89 2014-2015 1,50,54.29 23.76 2013-2014 91,28.25 15.74 27.32 2012-2013 1,58,46.00

1,56,40.23

28.84

(iii) Saving occurred mainly under:

Head		Total grant	Actual expenditure (₹ in lakh)	Excess (+) Saving (-)		
2702	Minor Irrigation					
03	Maintenance					
103	Tube Wells					
Non Plan						
1. 001	Deep Tubewell Irrigation [WI] [WI]					
	O 89,57.76 R 7,00.00	96,57.76	73,83.72	(-) 22,74.04		
	Additional provision of ₹ 7,00.00 lakh was made through re- appropriation. Reasons for final saving have not been intimated (July 2017).					
2402	<b>Soil and Water Conservation</b>					
00						
102	Soil Conservation					
Plan	STATE PLAN (ANNUAL PLAN	& XII TH PLAN)				
2. SP024	National Mission for Sustainable Agriculture (Central Share)					
	O 7,62.46	7,62.46	<b></b>	(-) 7,62.46		
2702	Minor Irrigation					
80	General General					
800	Other Expenditure					
<b>Non Plan</b> 3. 005	Provision for settlement of outstanding balances under PWR-Head (III) b for Water Investigation and Development Department [WI]					
	O 1,63.04	1,63.04	••	(-) 1,63.04		
	Reasons for non-utilisation of ent (July 2017).	ire budgeted fund in the abov	ve sub-heads have no	t been intimated		

]	Head		Total grant	Actual expenditure (₹ in lakh)	Excess (+) Saving (-)
	2702	Minor Irrigation			
	02	Ground Water			
	005	Investigation			
Non	Plan				
4.	001	Survey and Investigation of ground water and Surface water resources [WI]			
		O 17,20.93	17,20.93	13,75.95	(-) 3,44.98
	03	Maintenance			
	101	Water Tanks			
Non	Plan				
5.	001	Tank Irrigation [W]			
		O 3,66.93	3,66.93	2,61.08	(-) 1,05.85
	102	Lift Irrigation Schemes			
Non	Plan				
6.	001	River Lift Irrigation [WI]			
		O 1,45,81.62	1,45,81.62	1,22,49.51	(-) 23,32.11
	103	3 Tube Wells			
Non	Plan				
7.	002	Maintenance of State-owned Sha	allow Tubewells [WI]		
		O 2,92.37	2,92.37	81.64	(-) 2,10.73
	80	General			
	001	Direction and Administration			
Non	Plan	an			
8.	001	Scheme for Strengthening, Extension and Administration of the Directorate of Water Resources Development [WI]			
		O 74,19.96	74,19.96	62,71.77	(-) 11,48.19
	005	Investigation			
		CENTRAL SECTOR ( NEW SCHEMES)			
9. 0	CN001	5th Census of Minor Irrigation Scheme [WI]			
		O 91.47	91.47	1.14	(-) 90.33
		Assistance to Public Sector and Other Undertakings			
	Plan	West Developed No. 11.		·	
10.	002	West Bengal State Minor Irrigation Corporation Grants-in-aid for meeting administrative expenses (WI)			
		O 46,15.35	46,15.35	30,85.53	(-) 15,29.82

	Head			Total grant	Actual expenditure (₹ in lakh)	Excess (+) Saving (-)	
	789	Special	Component Plan for	SC			
	Plar	n STATE PLAN (ANNUAL PLAN & XII TH PLAN)					
11.	SP001	001 West Bengal State M.I. Corporation water rate subsidy					
		О	2,41.60	2,41.60	99.02	(-) 1,42.58	
	2705	Commai	nd Area Developmer	nt			
	00						
	001	Direction	n and Administration				
				LAN & XII TH PLAN)			
12.	SP001	Command Area Development and Water Management Programme (State Share) [WI]					
		O	9,79.05	9,79.05	8,22.19	(-) 1,56.86	
13.	SP002	2 Command Area Development and Water Management Programme (Central Share) [WI]					
		О	1,56.00	1,56.00	12.41	(-) 1,43.59	
	Reasons for saving in the above sub-heads have not been intimated (July 2017).						
	2702	Minor In	rrigation				
	02	Ground	Water				
	103	Tube We	ells				
		STATE PLAN (ANNUAL PLAN & XII TH PLAN)					
14.	SP005	05 Shallow Tubewells with Submersible Pumps [WI]					
		O R	2,70.92 (-) 84.73	1,86.19	1,81.96	(-) 4.23	
	Reasons for surrender of fund and final saving have not been intimated (July 2017).						

Head		Fotal grant	Actual expenditure (₹ in lakh)	Excess (+) Saving (-)		
2702	2 Minor Irrigation					
80	General					
800	Other Expenditure					
Non Plan						
15. 003	003 Purchase of Diesel Mobile from IOC for Minor Irrigation Schemes					
	[WI] O 37,21.53 R (-) 7,00.00	30,21.53	19,22.48	(-) 10,99.05		
	Withdrawal of fund by way of surrender/re-appropriation and final saving have not been intimated (July 2017)  (iv) Excess occurred mainly under:					
Head	•	Fotal grant	Actual expenditure (₹ in lakh)	Excess (+) Saving (-)		
2702	Minor Irrigation					
80	General					
800	Other Expenditure					
Plan	n STATE PLAN (ANNUAL PLAN & XII TH PLAN)					
16. SP018	Accelerated Development of Minor Irri West Bengal(EAP) [WI]	gation (ADMI) Project in				
		••	1,66.62	+1,66.62		

Reasons for incurring expenditure without budget provision have not been intimated (July 2017).

#### (v) Suspense:

The expenditure under Revenue (voted) grant included ₹ (+) 0.00 lakh under the head "Suspense". The head accommodates interim transaction for purchase and supply of materials for construction and maintenance works of the Public Works Department. The nature and accounting procedures of "Suspense" transactions have been explained in note (v) under the Revenue section of Grant No. 32 – IRRIGATION AND WATERWAYS.

The transactions under the various sub-heads of "Suspense" are given below :-

Major Head and Detailed Units		Opening Balance Debit + Credit (-)	Debit	Credit (₹in lakh )	Net Actuals	Closing Balance Debit + Credit (-)
2702	Minor Irrigation					
80	General					
799	Suspense					
Non Plan						
001	Agricultural Engineering Directorate					
90	Miscellaneous Works	+ 2,17.23	+ 0.00	+ 0.00	+ 0.00	+ 2,17.23
Total		+ 2,17.23	+ 0.00	+ 0.00	+ 0.00	+ 2,17.23

## Capital (Voted)

- (i) As the expenditure in the grant was less than original budget provision, supplementary provision of ₹ 1,23,89.16 lakh in March 2017 was proved to be unjustified.
- (ii) Against final saving of  $\stackrel{?}{\underset{?}{?}}$  2,08,38.24 lakh (27.20 per cent of budget provision), only  $\stackrel{?}{\underset{?}{?}}$  6,51.60 lakh was surrendered from the grant in March 2017.
- (iii) Similar persistent saving was noticed in the grant during the last five years as under :

	Savi	ng
Year	Amount (₹in lakh)	Percentage
2015-2016	3,66,23.57	37.07
2014-2015	2,33,65.14	38.54
2013-2014	2,84,23.48	71.27
2012-2013	2,59,35.30	71.90
2011-2012	4,08,74.01	86.91

(iv) Saving occurred mainly under:

Не	ead			Total grant	Actual expenditure (₹ in lakh)	Excess (+) Saving (-)
44	401	Capital Ou	ıtlay on Crop Husba	ndry		
	00					
8	800	Other Expe	enditure			
P	lan	STATE PI	LAN (ANNUAL PLA	N & XII TH PLAN)		
17. SP	800	Scheme un	der RKVY (Central Sl	hare) (RKVY) [WI]		
		O	15,00.00	15,00.00	9,40.02	(-) 5,59.98
18. SP	009		,	are) (RKVY) (OCASPS) [WI]		
		O	15,00.00	15,00.00	4,38.95	(-) 10,61.05
47	702	Capital Ou	ıtlay on Minor Irriga	tion		
	00		,			
		Surface wa	ter			
			LAN (ANNUAL PLA	N & XII TH PLAN)		
				Lift Irrigation Schemes into		
		_	Operated Schemes [V	-		() 2 (0 72
		O	8,40.00	8,40.00	4,79.27	(-) 3,60.73
		•	mponent Plan for Sch			
			LAN (ANNUAL PLA			
20. SP	003		of Diesel run River L  Operated Schemes [V	cift Irrigation Schemes into VI]		
		O	2,88.00	2,88.00	1,60.22	(-) 1,27.78
21. SP	025	ADMIP-Im (EAP)(WI)		opment and Improvement		
		O	63,99.83	63,99.83	38,28.26	(-) 25,71.57
22. SP	026			vices-Agriculture (EAP)(WI)		
aa CD	027	O ADMID A	1,74.51	1,74.51	93.87	(-) 80.64
23. SP	027	0		vices-Horticulture (EAP)(WI)	07.04	( ) 04.06
24 SP(	028		1,92.00 griculture Support Ser	1,92.00 vices-Fisheries (EAP)(WI)	97.04	(-) 94.96
24, 51	0_0	0	1,92.00	1,92.00	1,05.73	(-) 86.27
7	796	Tribal Area	,	1,72.00	1,00.10	(-) 00.27
			LAN (ANNUAL PLA	N & XII TH DI AN\		
				nd Improvement (EAP)(WI)		
25. 22		0	34,66.58	34,66.58	31,82.89	(-) 2,83.69
			- ,	2 .,00.20	21,02.09	( , 2,05.0)

Head		1	Total grant	Actual expenditure	Excess (+) Saving (-)
				(₹ in lakh)	
800	Other Expend	diture			
	Construction	AN (ANNUAL PLAN & X of Office Buildings at the I repartment of Agricul 2,19.00	District and Sub-Divisional	81.16	(-) 1,37.84
27. SP009	Irrigation by	Installations of Hydrum, Spate's Share) [WI]	, and the second		( ) -,,,
	O	4,00.00	4,00.00	76.90	(-) 3,23.10
28. SP010	Survey and l Resources	Investigation of Ground Wa	ter and Surface Water		
	O	1,68.00	1,68.00	73.60	(-) 94.40
29. SP030	ADMIP-Irrig (EAP)(WI)	gation System Development	t and Improvement		
	<i>'</i>	67,99.56	1,67,99.56	96,78.31	(-) 71,21.25
30. SP031	ADMIP-Agr	riculture Support Services-A	Agriculture (EAP)(WI)		
	O	4,58.07	4,58.07	2,55.89	(-) 2,02.18
31. SP032	ADMIP-Agi	riculture Support Services-H	Iorticulture (EAP)(WI)		
	O	5,04.00	5,04.00	2,95.18	(-) 2,08.82
32. SP033	ADMIP-Agi	riculture Support Services-F	isheries (EAP)(WI)		
	O	5,04.00	5,04.00	2,72.72	(-) 2,31.28
4705	Capital Out	day on Command Area De	evelopment		
00					
789	Special Com	ponent Plan for Scheduled	Castes		
Plan	STATE PLA	AN (ANNUAL PLAN & X	II TH PLAN)		
33. SP002	Command A (State Share)	area Development and Wate ) [WI]	r Management Programme		
	O	1,92.00	1,92.00	21.10	(-) 1,70.90
34. SP003	Command A (Central Sha	area Development and Wate are) [WI]	r Management Programme		
	O	1,92.00	1,92.00	54.08	(-) 1,37.92
800	Other Expen	nditure			
Plan	STATE PLA	AN (ANNUAL PLAN & X	II TH PLAN)		
35. SP002	Command A (State Share)	area Development and Wate ) [WI]	r Management Programme		
	O	4,80.00	4,80.00	2,53.56	(-) 2,26.44
36. SP003	Command A (Central Sha	area Development and Wate are) [WI	r Management Programme		
	O	5,60.00	5,60.00	2,11.81	(-) 3,48.19
	Reasons for s	saving in the above sub-head	ls have not been intimated (	July 2017).	

Head	Total	l grant	Actual expenditure (₹ in lakh)	Excess (+) Saving (-)
4702	Capital Outlay on Minor Irrigation			
00				
102	Ground Water			
Plan	CENTRAL SECTOR ( NEW SCHEMES	)		
37. CN001	World Bank Assistance National Hydrology [WI]	Project (Phase-III)		
	$ \begin{array}{ccc} O & & 1,80.00 \\ S & & 5,39.60 \end{array} $	7,19.60		(-) 7,19.60
	S 5,39.60 \int			
789	Special Component Plan for Scheduled Cast	es		
Plan	CENTRAL SECTOR ( NEW SCHEMES	)		
38. CN001	World Bank Assistance National Hydrology [WI]	Project (Phase-III)		
	O 55.00 S 1,91.72	2,46.72	••	(-) 2,46.72
	S 1,91.72 \int			
	Supplementary provision in March 2017 was the scheme. Reasons for non-utilisation of en			
4702	Capital Outlay on Minor Irrigation			
00				
101	Surface water			
Plan	STATE PLAN (ANNUAL PLAN & XII T	H PLAN)		
39. SP003	Surface Drainage And Irrigation Schemes [V	WI]		
	O 4,90.00 }	5,88.00	2,69.69	(-) 3,18.31
	S 98.00 J			
40. SP045	Schemes under Jalatirtha [WI]			
	O 84,00.00 ]	,06,00.00	91,67.11	(-) 14,32.89
	S 22,00.00		•	., ,-
102	Ground Water			
	STATE PLAN (ANNUAL PLAN & XII T Deep Tubewell Irrigation [WI]	H PLAN)		
	O 4,20.00			
	O $4,20.00$ S $1,65.00$	5,85.00	2,41.83	(-) 3,43.17

Head		Total grant	Actual expenditure (₹ in lakh)	Excess (+) Saving (-)
42. SP006	Drilling of New Tubewells in Pl	lace of Defunct Ones [WI]		
	O 9,80.00 S 95.20	10,75.20	6,90.44	(-) 3,84.76
789	Special Component Plan for Sc	heduled Castes		
Plan	STATE PLAN (ANNUAL PLA	AN & XII TH PLAN)		
43. SP001	River Lift Irrigation [WI]			
	O 3,60.00 S 18,78.44	22,38.44	3,58.96	(-) 18,79.48
	S 18,78.44 J			
44. SP002	Surface Drainage and Irrigation	Schemes [WI]		
	$ \begin{array}{ccc} O & & 1,68.00 \\ S & & 33.60 \end{array} $	2,01.60	90.35	(-) 1,11.25
	S 33.60 \int			
45. SP004	Deep Tubewell Irrigation [WI]			
	$ \begin{array}{ccc} O & & 1,44.00 \\ S & & 58.60 \end{array} $	2,02.60	85.69	(-) 1,16.91
	S 58.60 \int			
46. SP005	Drilling of New Tubewells in P	lace of Defunct ones[WI]		
	O 3,36.00	3,68.64	2,50.26	(-) 1,18.38
	S 32.64 \int			
47. SP023	Implementation of RIDF Projec	ts (RIDF) [WI]		
	O 10,80.00	48,00.00	35,07.62	(-) 12,92.38
	O $10,80.00$ S $37,20.00$			
48. SP024	ADMIP-Strengthening of Comm	nunity Based Institution (EAP)(	WI)	
	O 1,84.06	2,12.86	1,26.34	(-) 86.52
	O 1,84.06 $S$ 28.80			. ,
49. SP039	Schemes under Jalatirtha (JLT) [ O 28,80.00]	[WI]		
	O 28,80.00 S 3,20.00	32,00.00	25,74.32	(-) 6,25.68
	3,20.00 j			

Head			Total grant	Actual expenditure (₹ in lakh)	Excess (+) Saving (-)
796	Tribal Areas	Sub-Plan			
Plan	STATE PLA	AN (ANNUAL PLAN	& XII TH PLAN)		
50. SP002	River Lift Ir	rigation [WI]			
	O	90.00 }	5,52.86	86.75	(-) 4,66.11
	S	4,62.86			
51. SP036	Implementat	tion of RIDF Projects (R	EIDF) [WI]		
	O	2,70.00 9,30.00	12,00.00	9,07.92	(-) 2,92.08
	S	9,30.00			
52. SP042	ADMIP-Pro (EAP)(WI)	ject Management & Inst	titutional Development		
	O	8,11.20 4,98.63	13,09.83	3,52.08	(-) 9,57.75
	S	4,98.63			

Supplementary provision in March 2017 was stated to be required for providing additional fund under the scheme. Reasons for final saving have not been intimated (July 2017).

### 4702 Capital Outlay on Minor Irrigation

00

789 Special Component Plan for Scheduled Castes

### Plan STATE PLAN (ANNUAL PLAN & XII TH PLAN)

53. SP029 ADMIP-Project Management & Institutional Development (EAP)(WI)

Supplementary provision of Rs.10,16.83 lakh and further addition of fund of Rs.10,14.43 lakh by way of re-appropriation was made for providing additional fund under the scheme. Reasons for final saving have not been intimated (July 2017)

	Head	I		Total grant	Actual expenditure (₹ in lakh)	Excess (+) Saving (-)		
	4702	Capital	Outlay on Minor Ir	rigation				
	00							
	800	Other E	xpenditure					
54.			STATE PLAN (ANNUAL PLAN & XII TH PLAN) ADMIP-Strengthening of Community Based Institution (EAP)(WI)					
		O R	14,97.60 (-) 10,14.43	4,83.17	3,41.86	(-) 1,41.31		
55.	SP034	ADMIP (EAP)(		t & Institutional Development				
		O	39,31.20 (-) 6,51.60	32,79.60	18,21.36	(-) 14,58.24		
		R	(-) 6,51.60					
		Withdray (July 20)		of surrender/re-appropriation and f	inal saving have no	ot been intimated		
		(v) Exce	ess occurred mainly ur	nder:				
	Head			Total grant	Actual expenditure (₹ in lakh)	Excess (+) Saving (-)		
	4702	Capital	Outlay on Minor Ir	rigation				
	00							
	800	Other E	xpenditure					
	Plan	STATE	PLAN (ANNUAL P	PLAN & XII TH PLAN)				
56.	SP028		entation of RIDF Proj	jects (RIDF) [WI]				
		О	31,50.00	31,50.00	1,09,54.08	+78,04.08		
		Reasons	for excess have not b	peen intimated (July 2017).				

(vi) Suspense:

The transactions under the various sub-heads of "Suspense" are given below:

Major Head and Detailed Units		Opening Balance Debit (+) Credit (-)	Debit	Credit (₹in lakh)	Net Actuals	Closing Balance Debit (+) Credit (-)	
4705	Minor Irrigation						
00							
799	Suspense						
Plan	STATE PLAN (ANNUAL PLAN & XII TH PLAN)						
SP003	Command Area Development and Water management Programme (Central Share) [WI]						
90	Miscellaneous Works	(-) 15.95	+ 0.00	+ 0.00	+ 0.00	(-) 15.95	
Total		(-) 15.95	+ 0.00	+ 0.00	+ 0.00	(-) 15.95	

482

## Grant No. 56 WOMEN DEVELOPMEMT AND SOCIAL WELFARE (All Voted)

Section and Major Head	Total grant	Actual expenditure (₹ in thousand)	Excess (+) Saving (-)
REVENUE -			
Major Head			
2235 Social Security and Welfare			
2236 Nutrition			
2250 Other Social Services			
2251 Secretariat-Social Services			
Voted - Original 11,57,62,30 Supplementary 22,55,82	11,80,18,12	12,55,96,45	+75,78,33
Supplementary 22,55,82 J Amount surrendered during the year (31 March 2017)			11,75,75

### **CAPITAL** -

## **Major Head**

4059 Capital Outlay on Public Works

4235 Capital Outlay on Social Security and Welfare

#### Voted -

Original	30,00,00	30,00,00	5,74,11	(-) 24,25,89
Supplementary	J			
Amount surrendered durir	ng			8,50,00
the year (31 March 2017)				

## **Notes and Comments -**

## Revenue(Voted)

- (i) Expenditure exceeded the grant by ₹ 75,78.33 lakh (actual excess ₹ 75,78,33,054). Similar trend with an excess of ₹ 1,33,61.48 lakh was noticed during 2015-2016. The excess requires regularisation.
- (ii) In view of excess of  $\stackrel{?}{\sim}$  75,78.33 lakh in the grant, supplementary provision of  $\stackrel{?}{\sim}$  22,55.82 lakh obtained in March 2017 proved insufficient.

(iii) Excess occurred mainly under:

	Head		Total grant	Actual expenditure (₹ in lakh)	Excess (+) Saving (-)				
	2235	Social Security and W	elfare						
	02	Social Welfare							
	103	Women's Welfare							
1.		STATE PLAN (ANNU Implementation of Kany	AL PLAN & XII TH PLAN) yashree Prakalpa [SW]						
		O 4,20,77.86	4,20,77.86	5,35,82.77	+1,15,04.91				
	789	Special Component Plan	n for Scheduled Castes						
2.		STATE PLAN (ANNU Implementation of Kang	AL PLAN & XII TH PLAN) yashree Prakalpa [SW]						
		O 2,84,86.43	2,84,86.43	3,36,02.81	+51,16.38				
	796	Tribal Areas Sub-Plan							
	Plan	STATE PLAN (ANNU	(AL PLAN & XII TH PLAN)						
3.	SP049	Implementation of Kang	yashree Prakalpa [SW]						
		O 1,64,06.42	1,64,06.42	1,70,59.90	+6,53.48				
		Reasons for excess in th	Reasons for excess in the above sub-heads have not been intimated (July 2017).						

### 2235 Social Security and Welfare

- 02 Social Welfare
- 103 Women's Welfare

## Plan STATE PLAN (ANNUAL PLAN & XII TH PLAN)

4. SP024 Swadhar Greh- Scheme for Women in Difficult Circumstances(OCASPS)[SW]

**..** 1,18.69 +1,18.69

Reasons for incurring expenditure without budget provision have not been intimated (July 2017). This attracts the criteria of New Services.

(iv) Saving occurred mainly under: Actual Excess (+) **Total grant** expenditure Saving (-) Head (₹ in lakh) 2235 Social Security and Welfare 60 Other Social Security and Welfare Programmes 800 Other Expenditure Non Plan 001 Maintenance of Homes and Buildings [SW] 5. O 2,35.24 2,35.24 64.02 (-) 1,71.22 Reasons for non-utilisation of major portion of the budget provision and final saving have not been intimated (July 2017). 2235 Social Security and Welfare 02 Social Welfare 102 Child Welfare Plan STATE PLAN (ANNUAL PLAN & XII TH PLAN) 6. SP023 Rajiv Gandhi Scheme for Empowerment of Adolescent Girls(RGSEAG)-SABLA (State Share) (OCASPS) [SW] 7.15.19 7,15.19 (-) 7,15.19 789 Special Component Plan for Scheduled Castes Plan STATE PLAN (ANNUAL PLAN & XII TH PLAN) 7. SP039 Rajiv Gandhi Scheme for Empowerment of Adolescent Girls(RGSEAG)-SABLA (State Share) [SW] (OCASPS) 0 (-) 2,45.21 8. SP051 Rajiv Gandhi Scheme for Empowerment of Adolescent Girls (RGSEAG) (SABLA) (Central Share) [SW] (OCASPS) O 6,26.33 6,26.33 (-) 6,26.33 796 Tribal Areas Sub-Plan Plan STATE PLAN (ANNUAL PLAN & XII TH PLAN) 9. SP052 Rajiv Gandhi Scheme for Empowerment of Adolescent Girls (RGSEAG) (SABLA) (Central Share) (OCASPS) [SW] O 1,56.58 1,56.58 (-) 1,56.58 Reasons for non-utilisation of the entire fund in the above sub-heads have not been intimated (July

2017).

Head	,	Total grant	Actual expenditure (₹ in lakh)	Excess (+) Saving (-)
2235	Social Security and Welfare			
02	Social Welfare			
001	Direction and Administration			
Non Plan				
10. 007	Research, Training and Strengthening of Department and Directorate of Social V			
	O 10,53.64 R (-) 5.61	10,48.03	8,62.82	(-) 1,85.21
	Reasons for reduction of fund through 1 2017).  Social Security and Welfare	re-appropriation and final s	saving have not been i	ntimated (July
	Social Welfare			
	Special Component Plan for Scheduled			
	STATE PLAN (ANNUAL PLAN & Y Awareness Generating Programmes ag			
11. 31 030	O 2,59.63 R (-) 1,00.00	1,59.63	9.73	(-) 1,49.90
800	Other Expenditure			
Non Plan	•			
	Establishment for Implementation of K	anyashree Prakalpa [SW]		
	$ \begin{array}{ccc} O & & 2,70.32 \\ R & & (-) 1,51.00 \end{array} $	1,19.32	9.72	(-) 1,09.60
	STATE PLAN (ANNUAL PLAN & Y Awareness Generating Programmes ag	· · · · · · · · · · · · · · · · · · ·		
	$ \begin{array}{ccc} O & & 7,57.26 \\ R & & (-) 5,25.75 \end{array} $	2,31.51	1,67.82	(-) 63.69
	Reasons for reduction of fund throug been intimated (July 2017).	h surrender and final savir	g in the above sub-he	eads have not

Не	ead	Total grant	Actual expenditure (₹ in lakh)	Excess (+) Saving (-)			
	60	Other Social Security and Welfare Programmes					
20	00	Other Programmes					
Non Pla	ın						
14. 0	003	Zilla Sainik Board [SW]					
		O 3,25.44 \ 0.44					
		O 3,25.44 $\left.\begin{array}{c} 0.44 \\ R \end{array}\right.$ (-) 3,25.00 $\left.\begin{array}{c} 0.44 \\ \end{array}\right.$	••	(-) 0.44			
		Reasons for reduction of fund through surrender and r intimated (July 2017).	non-utilisation of residual	fund have not been			
22	235	Social Security and Welfare					
	02	Social Welfare					
1	101	Welfare of Handicapped					
Non P	lan						
15.	005	Assistance to Physically Handicapped in all Districts (D Pensions) [SW]	isability				
		O 37,97.16 37,97.16	35,15.66	(-) 2,81.50			
P	lan	STATE PLAN (ANNUAL PLAN & XII TH PLAN)					
16. SP	005	Assistance to Physically Handicapped in all Districts (Dersons) [SW]	Disability				
		O 2,75.00 2,75.00	1,90.06	(-) 84.94			
1	102	Child Welfare					
P	lan	STATE PLAN (ANNUAL PLAN & XII TH PLAN)					
17. SP	030	Rajiv Gandhi Scheme for Empowerment of Adolescent (RGSEAG) (SABLA) (Central Share) (OCASPS) [SW]					
		O 18,26.80 18,26.80	6,94.13	(-) 11,32.67			
1	103	Women's Welfare					
Non P	lan						
18.	006	Establishment of Border Area Projects under the West Bengal Social Welfare Advisory Board [SW]					
		O 4,30.43 4,30.43	2,90.67	(-) 1,39.76			
19.	007	Grant to Pension to the Destitute Widows [SW]					
		O 42,00.17 42,00.17	38,04.42	(-) 3,95.75			
		STATE PLAN (ANNUAL PLAN & XII TH PLAN)					
20. SP	012	Implementation of Swawlamban (NORAD) [SW]	1 22 01	(-) 1,45.34			
		O 2,69.25 2,69.25	1,23.91	(-) 1,43.34			

	Head		Total grant	Actual expenditure (₹ in lakh)	Excess (+) Saving (-)
21.	SP027		owerment for women including Indira Yojana (Central Share) (OCASPS) [SW]		
		O 19,57.29	19,57.29	74.45	(-) 18,82.84
22.	SP028	Muktir Alo - Scheme for roof sex trafficking [SW]	rehabilitation of sex workers and victims	\$	
		O 1,92.32	1,92.32	18.17	(-) 1,74.15
	104	Welfare of Aged, Infirm a	nd Destitute		
No	n Plan				
23.	001	Control of Vagrancy[SW]			
		O 12,06.54	12,06.54	9,59.52	(-) 2,47.02
24.	008		Centres for the Promotion of Tailoring te and Poor Girls and Women [SW]		· · ·
		O 6,51.71	6,51.71	3,52.76	(-) 2,98.95
		`	L PLAN & XII TH PLAN)		
25.	SP003	Pension to Destitute Old F	People[SW]		
		O 7,25.00	7,25.00	5,01.27	(-) 2,23.73
	789	Special Component Plan f	For Scheduled Castes		
	Plan	STATE PLAN (ANNUA	L PLAN & XII TH PLAN)		
26.	SP011	Pension to Destitute Old	People [SW]		
		O 2,75.00	2,75.00	1,66.12	(-) 1,08.88
Reasons for saving in the above sub-heads have not been intimated (July 2017).					
No		Other Social Security and Pensions under Social Sec	v e		
27.	001	Grant of Old-Age Pension	to the Old and Infirm[SW]		
		O $38,36.22$ S $22,55.82$	60,92.04	59,56.98	(-) 1,35.06

Augmentation of fund by supplementary provision was stated to be required for providing Old Age Pension to the Old & Infirm. Reasons for final saving have not been intimated (July 2017).

## Capital (Voted)

- (i) The grant closed with a saving of ₹ 24,25.89 lakh (80.86 per cent of the total grant). Out of the final saving of ₹ 24,25.89 lakh, surrender of a meagre amount of ₹ 8,50 lakh proved injudicious.
- (ii) Similar saving of ₹7,57.51 lakh (50.50 per cent of budget provision), ₹4,58.05 lakh (29.69 per cent of budget provision) and ₹ 21,55.92 lakh (71.86 per cent of budget provision) were noticed in the grant during the year 2013-2014, 2014-2015 and 2015-2016 respectively.

(iii) Saving occurred mainly under:

Head	Total grant	Actual expenditure (₹ in lakh)	Excess (+) Saving (-)
4235	Capital Outlay on Social Security and Welfare		
60	Other Social Security and Welfare Programmes		
789	Special Component Plan for Scheduled Castes		
	STATE PLAN (ANNUAL PLAN & XII TH PLAN)  Special Repair & Renovation of Govt. Homes & Buildings [SW]  O 7,20.00 6,20.00	70.98	(-) 5,49.02
	R (-) 1,00.00	70.70	() 3,47.02
796	Tribal Areas Sub-Plan		
	STATE PLAN (ANNUAL PLAN & XII TH PLAN) Special Repair & Renovation of Govt. Homes & Buildings [SW]		
	O 1,80.00 R 1,30.00	2.92	(-) 1,27.08
800	Other Expenditure		
	STATE PLAN (ANNUAL PLAN & XII TH PLAN) Special Repair & Renovation of Govt. Homes & Buildings [SW]		
	O 21,00.00 R (-) 7,00.00	4,82.51	(-) 9,17.49

Reasons for reduction of fund through surrender and final saving in the above sub-heads have not been intimated (July 2017).

489

## **Grant No. 57 BIO-TECHNOLOGY (All Voted)**

Section and Major Head	Total grant	Actual expenditure (₹ in thousand)	Excess (+) Saving (-)
REVENUE - Major Head 2052 Secretariat-General Services 3425 Other Scientific Research		(X iii thousanu)	
Voted - Original Supplementary Amount surrendered during the year (31 March 2017)	18,72,22	11,21,96	(-) 7,50,26 Nil

## **CAPITAL** -

## **Major Head**

# 5425 Capital Outlay on other Scientific & Environmental Research

### Voted -

Original	4,45,00	4,45,00	••	(-) 4,45,00
Supplementary	<b>.</b> ∫			
Amount surrendered during the year (31 March 2017)				Nil

## **Notes and Comments -**

## Revenue (Voted)

- (i) The grant closed with a saving of ₹7,50.26 lakh (40.07 per cent of total budget provision).
- (ii) No portion of saving of ₹ 7,50.26 lakh was surrendered by the department during the year.
- (iii) Similar saving was noticed in the grant during the last five years as under:

	Sav	vings
Year	Amount (₹ in lakh)	Percentage
2015-2016	11,68.49	71.21
2014-2015	4,55.30	29.70
2013-2014	2,97.88	29.89
2012-2013	5,54.47	57.66
2011-2012	6,13.87	69.19

### **Grant No. 57 BIO-TECHNOLOGY**

**Total grant** 

Actual

Excess (+)

(iv) Saving occurred mainly under:

Head		1000	. <b>g</b>	expenditure (₹ in lakh)	Saving (-)
3425	Other Scientific R	esearch			
60	Others				
004	Research and Deve	lopment			
	STATE PLAN (All Support to Professi	NNUAL PLAN & XII Tonal Bodies [BT]	'H PLAN)		
	O 68.0	00	68.00	••	(-) 68.00
	Reasons for non-u	tilisation of entire fund in	n the above case have	not been intimated (Ju	uly 2017)
3425	Other Scientific R	esearch			
60	Others				

# Plan STATE PLAN (ANNUAL PLAN & XII TH PLAN)

2. SP001 Promotion of Biotechnology [BT]

001 Direction and Administration

O 12,00.00 12,00.00 7,92.83 (-) 4,07.17

004 Research and Development

## Plan STATE PLAN (ANNUAL PLAN & XII TH PLAN)

3. SP007 Scientific Research in Biotechnology [BT]

O 5,00.00 5,00.00 2,42.76 (-) 2,57.24

Reasons for saving in the above cases have not been intimated (July 2017).

## Capital (Voted)

- (i) Entire budget provision of ₹ 4,45.00 lakh was untilised and un-surrendered by the department during the year.
- (ii) Similar non-utilisation and non-surrender of entire fund was also noticed during the year 2015-2016.

## **Grant No. 57 BIO-TECHNOLOGY**

(iii) Saving occurred mainly under:

Head			Total grant	Actual expenditure (₹ in lakh)	Excess (+) Saving (-)
5425	Capital Ou	ıtlay on other Sciei	ntific & Environmental Research	1	
00					
190	Investment in Public Sector and Other Undertakings				
Plan	STATE PL	AN (ANNUAL PL	LAN & XII TH PLAN)		
4. SP001	State Contr Corporation		ngal Biotech Development		
	O	4,45.00	4,45.00	••	(-) 4,45.00

Reasons for non-utilisation of entire fund in the above case have not been intimated (July 2017)

492

# Grant No. 58 PASCHIMANCHAL UNNAYAN AFFAIRS (All Voted)

Section and Major Head		Total grant	Actual expenditure (₹ in thousand)	Excess (+) Saving (-)
REVENUE - Major Head 2052 Secretariat-Gener 2575 Other Special Arc		es		
Voted - Original Supplementary Amount surrendered during the year (31 March 2017)	2,73,69,63 }	3,15,00,59	2,74,41,9	7 (-) 40,58,62 Nil

### **CAPITAL** -

## **Major Head**

## 4575 Capital Outlay on other Special Areas Programmes

Original	90,00,00	90,00,00	23,79,11	(-) 66,20,89
Supplementary	∫			
Amount surrendered during				Nil
the year (31 March 2017)				

### **Notes and Comments -**

## Revenue (Voted)

- (i) In view of saving of  $\ref{10}$  40,58.62 lakh (12.88 per cent of total budget provision) in the grant, supplementary provision of  $\ref{10}$  41,30.96 lakh in March 2017 proved to be excessive.
- (ii) No portion of saving of  $\ref{10}$  40,58.62 lakh was surrendered by the department during the year. Similar saving of  $\ref{10}$  41,84.80 lakh (14.79 per cent of budget provision) lakh was noticed in the grant during 2015-16.

#### Grant No. 58 PASCHIMANCHAL UNNAYAN AFFAIRS

(iii) Saving occurred mainly under:

Head		Total grant	Actual expenditure (₹ in lakh)	Excess (+) Saving (-)	
2575	Other Special Areas Programn	nes			
02	Backward Areas				
101	Area Development				
Plan	n STATE PLAN (ANNUAL PLAN & XII TH PLAN)				
1. SP029	Paschimanchal Unnayan Parshad	I [PM]			
	O 54,54.00	62,72.10	54,54.00	(-) 8,18.10	
	S 8,18.10				

789 Special Component Plan for Scheduled Castes

### Plan STATE PLAN (ANNUAL PLAN & XII TH PLAN)

2. SP013 Development of Paschimanchal Unnayan Parshad [PM]

O	1,07,92.00	1,24,10.80	1,07,92.00	(-) 16,18.80
S	16,18.80			

796 Tribal Areas Sub-Plan

## Plan STATE PLAN (ANNUAL PLAN & XII TH PLAN)

3. SP013 Development of Paschimanchal Unnayan Parshad [PM]

O	1,07,92.00	1,24,10.55	1,07,92.00	(-) 16,18.55
S	16,18.55			

Augmentation of fund through supplimentary provision in March 2017 was stated to be required for providing additional fund for Salary Grant & Other Grant to Paschimanchal Unnayan Parshad. Reasons for final saving in the above sub-heads have not been intimated (July 2017).

### Capital (Voted)

- (i) Against final saving of ₹ 66,20.89 lakh (73.57 per cent of budget provision), no amount was surrendered by the Department during the year.
- (ii) Similar saving was noticed in the grant during the last five years as under:

	Sav	ing
Year	Amount (₹ in lakh )	Percentage
2015-2016	6,68.76	7.43
2014-2015	69,64.49	97.51
2013-2014	45,78.88	99.13
2012-2013	39,99.43	97.49
2011-2012	12,45.54	83.04

# **Grant No. 58 PASCHIMANCHAL UNNAYAN AFFAIRS**

(iii) Saving occurred mainly under:

Head			Total grant	Actual expenditure (₹ in lakh)	Excess (+) Saving (-)		
4575	Capital Ou	ıtlay on other Special Aı	reas Programmes				
60	Others						
789	Special Co	mponent Plan for Schedul	ed Castes				
Plan	STATE PI	STATE PLAN (ANNUAL PLAN & XII TH PLAN)					
4. SP002	Infrastructu RIDF (RID		anchal Unnayan Parshad und	er			
	O	45,00.00	45,00.00	12,11.68	(-) 32,88.32		
796	Tribal Area	as Sub-Plan					
Plan	STATE PI	LAN (ANNUAL PLAN &	& XII TH PLAN)				
5. SP021	Infrastructu RIDF(RID		anchal Unnayan Parshad unde	er			
	O	22,50.00	22,50.00	5,83.72	(-) 16,66.28		
800	Other Expe	enditure					
Plan	STATE PI	LAN (ANNUAL PLAN &	& XII TH PLAN)				
6. SP021	Infrastructu RIDF [RII		anchal Unnayan Parshad unde	er			
	O	22,50.00	22,50.00	5,83.72	(-) 16,66.28		
	Reasons for	r saving in the above sub-l	neads have not been intimated	(July 2017).			

495

## Grant No. 59 SELF-HELP GROUPS & SELF-EMPLOYMENT (All Voted)

Section and Major Head	Total grant	Actual expenditure (₹ in thousand)	Excess (+) Saving (-)
REVENUE - Major Head 2052 Secretariat-General Services 2204 Sports and Youth Services 2235 Social Security and Welfare 2435 Other Agricultural Programmes 2515 Other Rural Development Programme	es		
Voted - Original 5,64,77,00 Supplementary  Amount surrendered during the year (31 March 2017)	5,64,77,00	3,94,63,58	(-) 1,70,13,42 1,23,50,89
CAPITAL -			

# 4435 Capital Outlay on other Agricultural Programmes

<b>Voted -</b> Original	35,00,00 }	35,00,00	55,59,90	+20,59,90
Supplementary	}	,,		,-,,,
Amount surrendered during the year (31 March 2017)				Nil

## **Notes and Comments -**

# Revenue (Voted)

**Major Head** 

- (i) The grant closed with a saving of ₹ 1,70,13.42 lakh (30.12 per cent of budget provision).
- (ii) Out of total saving of ₹ 1,70,13.42 lakh, department surrendered ₹ 1,23,50.89 lakh during the year.

# **Grant No. 59 SELF-HELP GROUPS & SELF-EMPLOYMENT**

(iii) Saving occurred mainly under:

	Head			Total grant	Actual expenditure (₹ in lakh)	Excess (+) Saving (-)
	2435	Other Agr	icultural Programn	nes		
	01	Marketing	and Quality Control			
	101	Marketing	Facilities			
	Plan	STATE PI	LAN (ANNUAL PL	AN & XII TH PLAN)		
1.	SP015	Infrastructu SHGs [SH]		aining & Marketing Support to		
		O	40,00.00	40,00.00	28,40.71	(-) 11,59.29
	789	Special Co	mponent Plan for Scl	neduled Castes		
	Plan	STATE PI	LAN (ANNUAL PL	AN & XII TH PLAN)		
2.	SP008	Infrastructi SHGs [SH]		aining & Marketing Support to		
		O	24,00.00	24,00.00	16,71.28	(-) 7,28.72
	796	Tribal Area	as Sub-Plan			
	Plan	STATE PI	LAN (ANNUAL PL	AN & XII TH PLAN)		
3.	SP006	Infrastructi SHGs [SH]	=	aining & Marketing Support to		
		O	16,00.00	16,00.00	11,72.24	(-) 4,27.76
		Reasons for	saving in the above	sub-heads have not been intimate	ed (July 2017).	
	2235	Social Seco	urity and Welfare			
	60	Other Soci	al Security and Welfd	are Programmes		
	101	Personal A	ccident Insurance Sc	heme for Poor Families		
No	n Plan					
4.	001	Insurance S	Scheme for all SHG N	Members [SH]		
		O R (-	92,00.00	••		<b></b>
		(-	, , 2, , , , , , ,			

Reasons for surrender of entire budgeted fund have not been intimated (July 2017).

# Grant No. 59 SELF-HELP GROUPS & SELF-EMPLOYMENT

Head	7	Cotal grant	Actual expenditure (₹ in lakh)	Excess (+) Saving (-)
2515	Other Rural Development Programmes			
00				
789	Special Component Plan for Scheduled Ca	istes		
	STATE PLAN (ANNUAL PLAN & XII Scheme under RIDF (RIDF) [SH]  O 18,00.00 R (-) 9,13.50	<b>TH PLAN)</b> 8,86.50	2,06.57	(-) 6,79.93
Plan	Tribal Areas Sub-Plan  STATE PLAN (ANNUAL PLAN & XII  Scheme under RIDF (RIDF) [SH]  O 9,00.00  R (-) 4,41.00	TH PLAN) 4,59.00	1,03.32	(-) 3,55.68
Plan	Other Expenditure  STATE PLAN (ANNUAL PLAN & XII  Schemes under RIDF (RIDF) [SH]  O 36,00.00  R (-) 17,95.50	TH PLAN) 18,04.50	5,38.15	(-) 12,66.35

Reasons for surrender of fund and final saving in the above cases have not been intimated (July 2017).

# Capital (Voted)

(i) The expenditure exceeded the grant by  $\ref{20,59.90}$  lakh (actual excess :  $\ref{20,59,89,652}$ ); excess requires regularisation.

# **Grant No. 59 SELF-HELP GROUPS & SELF-EMPLOYMENT**

	(ii) Excess	occurred mainly	under:		
Head			Total grant	Actual expenditure (₹ in lakh)	Excess (+) Saving (-)
4435	Capital O	utlay on other A	gricultural Programmes		
01	Marketing	and Quality Con	atrol		
101	Marketing	Facilities			
Plan	STATE P	LAN (ANNUAL	PLAN & II TH PLAN)		
8. SP008			Market Complex for the Sale of Pro under SEPs [SH]	ducts	
	O	10,00.00	10,00.00	18,00.87	+8,00.87
9. SP010	State Cont	ribution to Swarc	ojgar [SH]		
	O	20,00.00	20,00.00	36,72.55	+16,72.55
Head	iii) Saving o	occurred mainly t	ander :  Total grant	Actual expenditure (₹ in lakh)	Excess (+) Saving (-)
4435	Capital O	utlay on other A	gricultural Programmes		
01	Marketing	and Quality Con	atrol		
101	Marketing	Facilities			
Plan	STATE P	LAN (ANNUAL	PLAN & XII TH PLAN)		
10. SP009		of two Large Siz for Self-Help Gro	red Training Centres-cum-Markettin ups [SH]	g	
	O	5,00.00	5,00.00	86.48	(-) 4,13.52
	Reasons t	for saving have no	ot been intimated (July 2017).		

## Grant No. 60 CIVIL DEFENCE (All Voted)

Section and Major Head	Total grant	Actual expenditure	Excess (+) Saving (-)
		(₹ in thousand)	3 ( )
REVENUE -			
Major Head			
2052 Secretariat-General Services			
2070 Other Administrative Services			
2235 Social Security and Welfare			
Voted -			
Original 3,43,17,07 Supplementary	3,43,17,07	2,99,78,54	(-) 43,38,53
Amount surrendered during the year (31 March 2017)			Nil

## **CAPITAL** -

## **Major Head**

4059 Capital Outlay on Public Works

4216 Capital Outlay on Housing

### Voted -

Original	21,00,00	21,00,00	8,52,87	(-) 12,47,13
Supplementary	<b></b> J			
Amount surrendered during				21,59
the year (31 March 2017)				,

### **Notes and Comments -**

## Revenue (Voted)

- (i) An amount of  $\mathbb{Z}$  43,38.53 lakh (12.64 per cent of budget provision) remained unutilised in the grant as saving at the close of the year. No portion of the saving was surrendered by the department during the year.
- (ii) Similar saving of  $\stackrel{?}{\stackrel{\checkmark}}$  54,25.31 lakh (14.88 per cent of budget provision) and  $\stackrel{?}{\stackrel{\checkmark}}$  49,88.50 lakh (13.90 per cent of the provision) respectively were noticed in the grant during 2015-2016 and 2014-2015.

# **Grant No. 60 CIVIL DEFENCE**

(iii) Saving occurred mainly under:

]	Head	Total grant	Actual expenditure (₹ in lakh)	Excess (+) Saving (-)
	2070	Other Administrative Services		
	00			
	800	Other Expenditure		
Non	Plan			
1.	033	National Volunteer Force District Battalion Bangia Agragami Da 1st Biswakarma Battalion [CV]	l-	
			3,31.92	(-) 1,93.65
		O 5,20.07 $R$ 5,25.57 $R$		
		Reasons for enhancement of fund through re-appropriation and (July 2017).	final saving have no	ot been intimated
	2070	Other Administrative Services		
	00			
	106	Civil Defence		
	Plan			
2.	012	Air Raid Precaution - Direction and Organisation[CV]		
3.	015	O 28,18.44 28,18.44 Establishment of West Bengal Civil Emergency Force[CV]	24,78.01	(-) 3,40.43
3.	013	O 5,72.57 5,72.57	3,96.76	(-) 1,75.81
4.	016	Water Wing of Civil Defence [CV]	3,70.70	(-) 1,73.01
		O 14,28.38 14,28.38	10,22.06	(-) 4,06.32
	107	Home Guards		
Non	Plan			
5.	004	Headquarters-Home Guards Raised in Connection with Emerg	ency [CV]	
		O 62,56.27 62,56.27	58,86.15	(-) 3,70.12
6.	005	District Home Guard raised in Connection with Emergency [CV		
7	006	O 1,60,95.45 1,60,95.45 Border Wing, Home Guard Battalion [CV]	1,49,53.16	(-) 11,42.29
7.	000		24.05.37	()01051
	900	,	24,05.37	(-) 9,10.51
NI a	800 Plan	Other Expenditure		
8.		National Volunteer Force District Battalion Bangia Agragami Da	ıl -	
		2nd Biswakarma Battalion [CV]		
		O 6,21.88 6,21.88	3,43.61	(-) 2,78.27

# **Grant No. 60 CIVIL DEFENCE**

Head		Total grant	Actual expenditure (₹ in lakh)	Excess (+) Saving (-)
2235	Social Security and Welfare			
60	Other Social Security and Welfare	Programmes		
200	Other Programmes			
Non Plan				
9. 057	Payment of one time Ex-Gratia on I Volunteers of WBNVF[CV]	Demobilisation to the		
	O 3,60.22	3,60.22	88.42	(-) 2,71.80
	Reasons for saving in the above sub	-heads have not been int	imated (July 2017).	
Capital (V	oted )			
	(i) Out of final saving of ₹ 12,47.13 ₹ 21.59 lakh was surrendered by the			nal amount of
	(ii) Similar saving of ₹ 8,40.72 lakh during 2015-2016.	(46.06 per cent of total	budget provision) in the gr	ant was notice
	(iii) Saving occurred mainly under:			
Head		Total grant	Actual expenditure (₹ in lakh)	Excess (+) Saving (-)
4216	Capital Outlay on Housing			
01	Government Residential Buildings			
106	General Pool Accommodation			
Plan	STATE PLAN (ANNUAL PLAN	& XII TH PLAN)		
10. SP081	Construction of Guest Houses at dif & NVF (CV)	fferent Units /Centres of	CD,HG	
	O 6,99.90 R (-) 3,71.26	3,28.64	99.42	(-) 2,29.22
11. SP086	Construction of Boundary Wall, Ad WCD,WBCEF & Civil Defence Or			
	O 7,00.00 R (-) 2,65.10	4,34.90	80.08	(-) 3,54.82
	Reasons for reduction of fund throhave not been intimated (July 2017)		priation and final saving in	1 the above cases

# **Grant No. 61 CHIEF MINISTER'S OFFICE (All Voted)**

Section and Major Head	Total grant	Actual expenditure (₹ in thousand)	Excess (+) Saving (-)
REVENUE - Major Head 2052 Secretariat-General Service	es		
Voted - Original 3,36,59 Supplementary Amount surrendered during the year (31 March 2017)	3,36,59	3,13,65	(-) 22,94 Nil

## **Notes and Comments -**

## Revenue (Voted)

- (i) The grant closed with a saving of ₹ 22.94 lakh (6.82 per cent of budget provision).
- (ii) Against final saving of ₹22.94 lakh, no amount was surrendered by the department during the year.
- (iii) Similar saving occurred in the grant during the last five years as under:

	Savin	g
Year	Amount (₹ in lakh)	Percentage
2015-2016	1,38.42	33.85
2014-2015	1,06.22	29.18
2013-2014	43.26	14.27
2012-2013	28.85	10.58
2011-2012	19.27	9.64

## (iv) Saving occurred mainly under:

Head			Total grant	Actual expenditure (₹ in lakh)	Excess (+) Saving (-)
2052	Secretariat-	-General Services			
00					
090	Secretariat				
Non Plan					
1. 032	Department	of Chief Minister's (	Office [CH]		
	O	3,36.59	3,36.59	3,13.65	(-) 22.94
	Reasons for	saving have not been	n intimated (July 2017).		

## Grant No. 62 NORTH BENGAL DEVELOPMENT (All Voted)

Section and Major Head	Total g	rant	Actual expenditure	Excess (+) Saving (-)
REVENUE - Major Head 2052 Secretariat-Gener 2575 Other Special Are			(₹ in thousand)	
Voted - Original Supplementary Amount surrendered during the year (31 March 2017)	9,86,70 28,44,91	38,31,61	10,95,80	(-) 27,35,81 Nil

## **CAPITAL** -

## **Major Head**

# 4575 Capital Outlay on other Special Areas Programmes

### Voted -

Original	5,66,47,00	5,66,47,00	4,12,06,50	(-) 1,54,40,50
Supplementary	∫	3,00,47,00	4,12,00,50	(-) 1,34,40,30
Amount surrendered during the year (31 March 2017)	2			37,45,81

### **Notes and Comments -**

## Revenue (Voted)

- (i) In view of huge saving of  $\ref{27,35.81}$  lakh ( 71.40 per cent of total budget provision ) in the grant, supplementary provision of  $\ref{28,44.91}$  lakh proved to be excessive. No portion of saving was surrendered by the department during the year.
- (ii) Similar saving occurred in the grant during the last four years as under:

Year	Savin	g
rear	Amount (₹in lakh)	Percentage
2015-2016	94,35.01	89.81
2014-2015	2,03,59.64	95.60
2013-2014	1,77,54.28	56.75
2012-2013	39,61.37	25.30

(iii) Saving occurred mainly under:

Head		Total grant	Actual expenditure (₹ in lakh)	Excess (+) Saving (-)
2052	Secretariat-General Services			
00				
090	Secretariat			
Non Plan				
1. 033	Department of North Bengal Deve	lopment [NB]		
	O 9,86.70	12,53.38	10,91.48	(-) 1,61.90
	S 2,66.68 \int			

Augmentation of fund by supplementary provision in March 2017 was stated to be required for providing additional fund for establishment charges of North Bengal Development Department. Reasons for final saving have not been intimated (July 2017).

### 2575 Other Special Areas Programmes

- 02 Backward Areas
- 101 Area Development

#### Non Plan

2. 018 Maintenance of Roads, Bridges and Buildings

S 25,00.00 25,00.00 4.31 (-) 24,95.69

Creation of fund by supplementary provision in March 2017 was stated to be required for Tea Directorate. Reasons for saving of ₹24,95.69 lakh have not been intimated (July 2017).

### Capital (Voted)

- (i) Against final saving of ₹ 1,54,40.50 lakh in the grant, only ₹ 37,45.81 lakh was surrendered from the grant in March 2017. Similar saving of ₹ 1,09,79.74 lakh was noticed in the grant during 2015-2016.
- (ii) Saving occurred mainly under:

49,00.00

Head	Total grant	Actual expenditure (₹ in lakh)	Excess (+) Saving (-)
4575	Capital Outlay on other Special Areas Programme		
60	Others		
797	Transfer To Reserve Funds/Deposit Accounts		
Plan	STATE PLAN (ANNUAL PLAN & XII TH PLAN)		
3. SP001	West Bengal Compensatory Entry Tax Fund (WBCETF)		

49,00.00

In pursuance of 'The West Bengal Tax on Entry of Goods into Local Areas Act, 2012' (hereinafter referred to as 'the Act'), the West Bengal Compensatory Entry Tax Fund Rules, 2012 has been framed vide Finance Department notification No.766-F.B. dated 24.7.2012. As per provisions under sections 15 to 18 of the Act read with Rule 5 of the rules, the West Bengal Compensatory Entry Tax Fund has been created and its Accounting Procedure' have been prepared to maintain proper accounts and administration of the Fund. Reasons for non-utilisation of entire budgeted fund have not been intimated (July 2017).

(-)49,00.00

#### 4575 Capital Outlay on other Special Areas Programme

02 Backward Areas

O

101 Area Development

### Plan STATE PLAN (ANNUAL PLAN & XII TH PLAN)

4. SP001 Infrastructure Development in North Bengal by West Bengal Compensatory Entry Tax Fund (WBCETF)(WBETF) [NB]

O 40,00.00 40,00.00 18,60.69 (-) 21,39.31

789 Special Component Plan for Scheduled Castes

#### Plan STATE PLAN (ANNUAL PLAN & XII TH PLAN)

5. SP006 Infrastructure Development in North Bengal by West Bengal Compensatory Entry Tax Fund (WBCETF)(WBEFT)(WBETF)

[NB]

O 5,00.00 5,00.00 2,35.25 (-) 2,64.75

796 Tribal Areas Sub-Plan

#### Plan STATE PLAN (ANNUAL PLAN & XII TH PLAN)

6. SP006 Infrastructure Development in North Bengal by West Bengal Compensatory Entry Tax Fund (WBCETF) (WBEFT) (WBETF) [NB]

O 4,00.00 4,00.00 1,77.08 (-) 2,22.92

Reasons for saving have not been intimated (July 2017).

Head	Total grant	Actual expenditure (₹ in lakh)	Excess (+) Saving (-)		
	Capital Outlay on other Special Areas Programme Others				
Plan	Tribal Areas Sub-Plan  STATE PLAN (ANNUAL PLAN & XII TH PLAN)  Schemes for Development of North Bengal [NB]				
	O $18,47.00$ R $(-) 2,00.00$ $\left.\begin{array}{cccccccccccccccccccccccccccccccccccc$	16,15.76	(-) 31.24		
	Reasons for surrender of ₹ 2,00.00 lakh and final saving of ₹ 3 (July 2017).	1.24 lakh have not t	peen intimated		
4575	Capital Outlay on other Special Areas Programme				
60	Others				
789	Special Component Plan for Scheduled Castes				
	STATE PLAN (ANNUAL PLAN & XII TH PLAN) Development of North Bengal [RIDF] [NB]				
	O 15,00.00 R (-) 2,00.00	7,44.59	(-) 5,55.41		
	Reasons for surrender of ₹ 2,00.00 lakh and final saving of ₹ 5,55.41 lakh have not been intimated (July 2017).				
4575	Capital Outlay on other Special Areas Programme				
60	Others				
796	Tribal Areas Sub-Plan				
	STATE PLAN (ANNUAL PLAN & XII TH PLAN)  Development of North Rengel (PIDE) [NIP]				
9. SP022	Development of North Bengal (RIDF) [NB] O 15.00.00				
	O 15,00.00 R (-) 2,45.81	6,75.72	(-) 5,78.47		
	Reasons for surrender of ₹ 2,45.81 lakh and final saving of ₹ 5, (July 2017).	78.47 lakh have not	been intimated		

Head	Total grant	Actual expenditure (₹ in lakh)	Excess (+) Saving (-)			
4575	Capital Outlay on other Special Areas Programme					
60	Others					
001	Direction and Administration					
	STATE PLAN (ANNUAL PLAN & XII TH PLAN) Schemes for Development of North Bengal [NB]					
	O 3,00,00.00 R (-) 20,00.00	2,92,45.81	+ 12,45.81			
	Reasons for surrender of ₹ 20,00.00 lakh and final excess (July 2017).	s of ₹ 12,45.81 lakh have no	t been intimated			
4575	Capital Outlay on other Special Areas Programme					
60	Others					
789	Special Component Plan for Scheduled Castes					
	STATE PLAN (ANNUAL PLAN & XII TH PLAN) Solvers for Development of North Development					
11. SP005	Schemes for Development of North Bengal [NB]					
	O 20,00.00					
	O 20,00.00 R (-) 3,00.00	16,72.03	(-) 27.97			
	Reasons for surrender of ₹ 3,00.00 lakh and final saving of	₹ 27.97 lakh have not been i	ntimated (July 2017).			
4575	Capital Outlay on other Special Areas Programme		` <b>'</b>			
	Others					
	Other Expenditure					
Plan	STATE PLAN (ANNUAL PLAN & XII TH PLAN)					
12. SP026	Development of North Bengal (RIDF) [NB]					
	O 1,00,00.00 92,00.00	49,79.59	(-) 42,20.41			
	R (-) 8,00.00 J	,				
	Reasons for surrender of ₹ 8,00.00 lakh and final saving (July 2017).	of ₹ 42,20.41 lakh have not	been intimated			

## **Grant No. 63 STATISTICS AND PROGRAMME IMPLEMENTATION (All Voted)**

Section and Major Head	Total grant	Actual expenditure	Excess (+)
		(₹ in thousand)	Saving (-)
REVENUE -			
Major Head			
2401 Crop Husbandry			
3451 Secretariat-Economic Services	S		
3454 Census Surveys and Statistics			
Voted - Original 1,01,09,82 Supplementary	1,01,09,82	42,66,93	(-) 58,42,89
Amount surrendered during the year (31 March 2017)			55,00

## **CAPITAL** -

## **Major Head**

## 4059 Capital Outlay on Public Works

## Voted -

Original	7,46,00	7,46,00	4,88,47	(-) 2,57,53
Supplementary Amount surrendered duri	·· J ing			Nil
the year (31 March 2017	)			

## **Notes and Comments -**

## Revenue (Voted)

- (i) The grant closed with a saving of ₹ 58,42.89 lakh (57.79 per cent of budget provision).
- (ii) Out of total saving of  $\stackrel{?}{\stackrel{?}{$\sim}}$  58,42.89 lakh, only an amount of  $\stackrel{?}{\stackrel{?}{$\sim}}$  55.00 lakh was surrendered by the department during the year.
- (iii) Similar persistent saving was noticed in the grant during the last four years as under:

Saving	5
Amount (₹in lakh)	Percentage
60,02.45	60.13
56,02.60	51.18
64,43.95	48.49
74,02.36	65.06
	Amount (₹ in lakh) 60,02.45 56,02.60 64,43.95

# **Grant No. 63 STATISTICS AND PROGRAMME IMPLEMENTATION**

	(iv) Saving	occurred mainly unde	er:			
Head			Total grant	Actual expenditure (₹ in lakh)	Excess (+) Saving (-)	
3454	Census Su	rveys and Statistics				
02	Surveys an	nd Statistics				
112	Economic A	Advice and Statistics				
Plan	STATE PI	LAN (ANNUAL PLA	AN & XII TH PLAN)			
1. SP006	Rajiv Awas Yojana-Capacity Building /Preparatory Activities/IEC Activities (Central Share)(OCASPS)[SI]					
	O	1,54.00	1,54.00		(-) 1,54.00	
	Reasons for	non-utilisation of enti	ire budgeted fund have not been in	ntimated (July 2017).		
<b>2401</b> <i>00</i>	Crop Hust	oandry				
111	Agricultura	al Economics and Stat	istics			
<b>Non Plan</b> 2. 009	Crop Surve	ey [SI] [SI]				
	О	18,60.19	18,60.19	14,83.89	(-) 3,76.30	
3454	Census Su	rveys and Statistics				
02	Surveys an	nd Statistics				
112	Economic A	Advice and Statistics				
			AN & XII TH PLAN)			
3. SP005	[SI]	_	ning (Central Share) (OCASPS)			
	O	46,92.00	46,92.00	5,33.24	(-) 41,58.76	
	Other Expe	enditure				
Non Plan	Ruranu of	Annlied Economics or	ad Statistics [SI]			
4. 009	O Bureau of A	Applied Economics ar		17 25 00	( ) 2 42 00	
	J	20,78.80	20,78.80	17,35.90	(-) 3,42.90	
	Reasons for	saving in the above s	sub-heads have not been intimated	(July 2017).		

## **Grant No. 63 STATISTICS AND PROGRAMME IMPLEMENTATION**

Head		Total grant	Actual expenditure (₹ in lakh)	Excess (+) Saving (-)
3454	Census Surveys and Statistics	S		
02	Surveys and Statistics			
112	Economic Advice and Statistics	S		
	STATE PLAN (ANNUAL PL			
5. SP003	State Strategic Statistical Plan[S	SI]		
	O 6,00.00 R (-) 5.00	5,95.00	1,78.93	(-) 4,16.07
800	Other Expenditure			
	STATE PLAN (ANNUAL PL	· · · · · · · · · · · · · · · · · · ·		
	Strengthening of District Statist Economics and Statistics [SI] [S		lied	
	O 5,00.00	4,50.00	63.06	(-) 3,86.94
	R $(-) 50.00$			
Capital ( Vo	2017).	d and final saving in the above	e sub-heads have not be	een intimated (July
	(i) The grant closed with a savin (ii) No portion of saving of ₹ saving was noticed in the grant	2,57.53 lakh was surrendere		
	(iii) Saving occurred mainly und	der :		
Head	Total gra		ctual nditure	Excess (+) Saving (-)
4059	Capital Outlay on Public Wo		lakh)	
01	Office Buildings			
051	Construction			
Plan	STATE PLAN (ANNUAL P	LAN & XII TH PLAN)		
7. SP066	Construction of Civil Infrastru Plan[SI]	acture-State Strategic Statistica	1	
	O 7,46.00	7,46.00	4,88.47	(-) 2,57.53
	Reasons for saving in the sub-	head have not been intimated (	(July 2017).	

## Grant No. 64 CHILD DEVELOPMENT (All Voted)

Total grant	Actual expenditure	Excess (+) Saving (-)
	(₹ in thousand)	Saving (-)
32,04,49,94	26,11,96,98	(-) 5,92,52,96
		Nil
		expenditure (₹ in thousand)

### **CAPITAL** -

## **Major Head**

#### Capital Outlay on Social Security and Welfare 4235

## Voted -

Original	1,31,54,85	2,17,41,85	1,01,56,70	(-) 1,15,85,15
Supplementary	85,87,00			
Amount surrendered du	ring			Nil
the year (31 March 201)	7)			

# Notes and Comments -

Revenue (Voted)

- (i) The grant closed with a saving of ₹ 5,92,52.96 lakh (18.49 per cent of budget provision).
- (ii) No portion of saving was surrender by the department during the year.
- (iii) Similar saving was noticed in the grant during the last three years as under :

	Sav	ing
Year	Amount (₹ in lakh)	Percentage
2015-2016	3,85,13.99	13.52
2014-2015	3,05,97.53	11.84
2013-2014	3,16,58.28	12.65

(iv) Saving occurred mainly under: Total grant Actual Excess (+) expenditure Saving (-) Head (₹ in lakh) 2235 Social Security and Welfare 02 Social Welfare 102 Child Welfare Plan STATE PLAN (ANNUAL PLAN & XII TH PLAN) 1. SP031 ICDS Programme [I.E.C] (Central Share) (OCASPS) [CW] O 4,44,90 4,44.90 (-)4,44.90789 Special Component Plan for Scheduled Castes Plan STATE PLAN (ANNUAL PLAN & XII TH PLAN) 2. SP052 Integrated Child Development Services (ICDS) (Central Share) (OCASPS) [CW] 1,00,68.79 1.00.68.79 (-) 1,00,68.79 60 Other Social Security and Welfare Programmes 800 Other Expenditure Non Plan 005 Maintenance of Homes and Buildings [CW] 3. 2.35.24 2,35.24 (-) 2,35.24 Reasons for non-utilisation of entire budgeted fund in the above sub-heads have not been intimated (July 2017). 2235 Social Security and Welfare 02 Social Welfare 102 Child Welfare Non Plan 003 Family and Child Welfare Projects [CW] 4. 18.77.24 18.77.24 8,74.72 (-) 10,02.52 009 Grants-in-Aid to Voluntary Organisations for Services for Children 5. in Need of Care and Protection [CW] (-) 2,22.58 2,30.55 2,30.55 7.97 Plan STATE PLAN (ANNUAL PLAN & XII TH PLAN) 6. SP006 Grants-in-aid to Voluntary Organisations for Welfare of Children in need of Care and Protection [CW] 17,53.75 5,34.65 (-) 12,19.10 17,53.75 7. SP020 Establishment of I.C.D.S. Project [CW] 3.49.79.91 3,49,79.91 2,22,90.15 (-) 1,26,89.76 8 SP024 West Bengal Commission for Protection of Child Rights [CW] O 5,75.00 5,75.00 2,00.00 (-) 3,75.00 9. SP026 Integrated Child Development Services [ICDS] (Central Share) (OCASPS) [CW] 7,69,31.44 7,69,31.44 5,06,95.26 (-) 2,62,36.18

Head	Total grant	Actual expenditure (₹ in lakh)	Excess (+) Saving (-)
10. SP029	Integrated Child Protection Scheme [ICPS] (Central Share (OCASPS) [CW]	)	
	O 46,83.16 46,83.16	21,12.29	(-) 25,70.87
11. SP033	Assistance for Continuation of ICDS Training Programme Anganwadi Workers (Central share) (OCASPS) [CW]		
	O 15,22.02 15,22.02	2,43.40	(-) 12,78.62
106	Correctional Services		.,,
Non Plan			
	Establishment of Care and After-care Institution at Lilluah	[CW]	
	O 2,31.20 2,31.20	1,45.42	(-) 85.78
Plan	STATE PLAN (ANNUAL PLAN & XII TH PLAN)	,	
13. SP001	Scheme for Prevention and Control of Juvenile Social Mal Adjustment (State Share) [CW]		
	O 2,23.00 2,23.00	75.05	(-) 1,47.95
789	Special Component Plan for Scheduled Castes		
Plan	STATE PLAN (ANNUAL PLAN & XII TH PLAN)		
14. SP005	Grants-in-aid to Voluntary Organisations for Welfare of Cl Need of Care and Protection [CW]	hildren in	
	O 3,82.63 3,82.63	1,65.53	(-) 2,17.10
15. SP016	Establishment of I.C.D.S. Project [CW]		
	O 1,22,98.05 1,22,98.05	81,31.60	(-) 41,66.45
16. SP040	Awareness Generating Programmes against Social Evils [	CW]	
	O 1,50.00 1,50.00	64.01	(-) 85.99
17. SP049	Integrated Child Development Services (ICDS) (Central SI (OCASPS) [CW]	hare)	
	O 1,90,62.22 1,90,62.22	43,32.75	(-) 1,47,29.47
18. SP050	Integrated Child Protection Scheme (ICPS) (Central Share (OCASPS) [CW]	e)	() 2.52.62
ano	0 10,77.12 10,77.12	7,24.50	(-) 3,52.62
19. SP056	Integrated Child Development Scheme (ICDS) (State Shar (OCASPS) [CW]		
	O 31,76.04 31,76.04	3,75.07	(-) 28,00.97
796	Tribal Areas Sub-Plan		
Plan	STATE PLAN (ANNUAL PLAN & XII TH PLAN)		
20. SP050	Integrated Child Development Services [ICDS] (Central SI (OCASPS) [CW]	hare)	
	O 96,22.37 96,22.37	34,89.10	(-) 61,33.27
	Integrated Child Protection Scheme [ICPS] (Central Share O 3,93.38 3,93.38	1,80.32	(-) 2,13.06
22. SP054	Integrated Child Development Services (ICDS) (State Shar O 8,66.21 8,66.21	(OCASPS) [CW] 3,53.73	(-) 5,12.48

Head			Total grant	Actual expenditure (₹ in lakh)	Excess (+) Saving (-)
800	Other Expe	enditure			
	_		LAN & XII TH PLAN)		
23. SP011	Awareness	Generating Progra	mmes against Social Evils [CW]		
	O	4,50.00	4,50.00	27.49	(-) 4,22.51
2236	Nutrition				
02	Distributio	on of Nutritious Foo	od and Beverages		
101	Special Nu	trition programme			
Plan	STATE PI	LAN (ANNUAL P	PLAN & XII TH PLAN)		
24. SP007	Grants to P RIDF(RID		on of Anganwadi Centres under		
	O	21,00.00	21,00.00	10,49.13	(-) 10,50.87
25. SP009			gramme (SNP) for Children and Ex l Share) (OCASPS) [CW]	rpectant	
	O 2	4,85,45.03	4,85,45.03	3,84,89.85	(-) 1,00,55.18
789	Special Co	mponent Plan for	Scheduled Castes		
Plan	STATE PI	LAN (ANNUAL P	PLAN & XII TH PLAN)		
26. SP002			gramme for Children and Expectan Share) (OCASPS) [CW]	t	
		2,03,28.32	2,03,28.32	1,39,09.91	(-) 64,18.41
27. SP005		PRIs for Construction in Centres under RI			
	O	7,20.00	7,20.00	3,60.00	(-) 3,60.00
796	Tribal Area	as Sub-Plan			
Plan	STATE PI	LAN (ANNUAL P	PLAN & XII TH PLAN)		
28. SP005		PRIs for Construction in Centres under RI			
	0	1,80.00	1,80.00	90.00	(-) 90.00

Head		Total grant	Actual expenditure (₹ in lakh)	Excess (+) Saving (-)
2251	Secretariat-Social Services			
00				
090	Secretariat			
Non Plan				
29. 003	Department of Child Develop	oment [CW]		
	O 2,90.48	2,90.48	65.63	(-) 2,24.85
	Reasons for saving in the above	ve sub-heads have not been intim	nated (July 2017).	
	(v) Saving mentioned above w	vas partly counter-balanced by ex	xcess mainly under :	
Head		Total grant	Actual expenditure (₹ in lakh)	Excess (+) Saving (-)
2235	Social Security and Welfare	•		
02	Social Welfare			
102	Child Welfare			
Non Plan				
30. 001	Govt. of India's Crash Program	mme of Nutrition for Children [	CW]	
	O 1,49,27.32	1,49,27.32	1,59,85.62	+10,58.30
	STATE PLAN (ANNUAL P	PLAN & XII TH PLAN) S. Project [General] (State Share	<b>.</b>	
31. 31021	(OCASPS) [CW]	5. Project [General] (State Share	·)	
	O 1,04,25.42	1,04,25.42	2,51,38.59	+1,47,13.17
106	Correctional Services			
	STATE PLAN (ANNUAL P			
	Integrated Child Protection Se	cheme [ICPS] (State Share) (OC		
32. SP003	Integrated Child Protection Set O 10,04.74	cheme [ICPS] (State Share) (OC 10,04.74	ASPS) [CW] 16,80.75	+6,76.01
32. SP003	Integrated Child Protection Set O 10,04.74 Special Component Plan for Set	cheme [ICPS] (State Share) (OC 10,04.74 Scheduled Castes		+6,76.01
32. SP003 789 <b>Plan</b>	O 10,04.74  Special Component Plan for S  STATE PLAN (ANNUAL P	cheme [ICPS] (State Share) (OC 10,04.74 Scheduled Castes	16,80.75	+6,76.01

Head		Total grant	Actual expenditure (₹ in lakh)	Excess (+) Saving (-)
796	Tribal Areas Sub-Plan			
Plan	STATE PLAN (ANNUAI	L PLAN & XII TH PLAN)		
34. SP021	Establishment of I.C.D.S. I	Project (State Share) [CW]		
	O 34,33.10	34,33.10	44,21.92	+9,88.82
35. SP039	Integrated Child Protection	n Scheme [ICPS] (State Share) (OCA	SPS) [CW]	
	O 37.41	37.41	1,45.10	+1,07.69
2236	Nutrition			
02	Distribution of Nutritious F	ood and Beverages		
101	Special Nutrition programm	S		
Plan	STATE PLAN (ANNUAL	PLAN & XII TH PLAN)		
	· ·	ogramme for Children and Expectan	t	
	O 3,09,22.57	3,09,22.57	4,46,67.14	+1,37,44.57
	Reasons for excess in the a	bove sub-heads have not been intima	ated (July 2017).	
2236	Nutrition			
02	Distribution of Nutritious F	ood and Beverages		
789	Special Component Plan for	r Scheduled Castes		
Plan	STATE PLAN (ANNUAL	PLAN & XII TH PLAN)		
37. SP007		ogramme (SNP) for Children and hers (Central Share) (OCASPS) [CW	7]	
796	Tribal Areas Sub-Plan		1,08,01.88	+1,08,01.88
Plan	STATE PLAN (ANNUAL	PLAN & XII TH PLAN)		
38. SP007		ogramme (SNP) for Children and her (Central Share) (OCASPS) [CW]	]	
		<b></b>	35,75.28	+35,75.28

### Capital (Voted)

(i) As the expenditure was less than original grant, supplementary provision of ₹85,87.00 lakh proved to be injudicious.

(ii) No portion of saving of ₹ 1,15,85.15 lakh (53.29 per cent of budget provision) in the grant was surrendered by the department during the year.

(iii) Similar saving of ₹ 18,43.28 lakh (15.58 per cent of budget provision) and ₹ 1,19,65.47 lakh (97.84 per cent of budget provision) was noticed during the year 2014-2015 and 2015-2016 respectively.

(iv) Saving occurred mainly under:

Head		Total grant	Actual expenditure (₹ in lakh)	Excess (+) Saving (-)
4235	Capital Outlay on Social Secur	ity and Welfare		
02	Social Welfare			
102	Child Welfare			
39. SP005	Construction / Up-gradation of A ICDS Scheme (Central Share) (COO 29,27.00 S 45,27.40	AWC Buildings under APIP on	58,85.97	(-) 15,68.43
40. SP006	Construction / Up-gradation of A ICDS Scheme (State Share) (OCO 6,20.00 S 28,63.72		27,29.03	(-) 7,54.69

789 Special Component Plan for Scheduled Castes

#### Plan STATE PLAN (ANNUAL PLAN & XII TH PLAN)

41. SP005 Construction / Up-gradation of AWC Buildings under APIP on ICDS Scheme (State Share) (OCASPS) [CW]

O	2,20.00	11,49.16	8,61.54	(-) 2,87.62
S	9,29.16			

796 Tribal Areas Sub-Plan

#### Plan STATE PLAN (ANNUAL PLAN & XII TH PLAN)

42. SP005 Construction / Up-gradation of AWC Buildings under APIP on ICDS Scheme (Central Share) (OCASPS) [CW]

O 70.00 
$$\left.\begin{array}{ccc} 3,36.72 & 2,40.89 & (-) 95.83 \\ 2,66.72 & \end{array}\right.$$

Augmentation of fund through supplementary provision obtained in March 2017 was stated to be required for providing Central Share and State Share for Construction/Up gradation of AWC Buildings under APIP on ICDS Schemes. Reasons for final saving have not been intimated (July 2017).

	Head			Total grant	Actual expenditure (₹ in lakh)	Excess (+) Saving (-)	
	4235	Capital Ou	ıtlay on Social Securit	y and Welfare			
	02	Social Welj	fare				
	102	Child Welf	are				
	Plan	STATE PL	LAN (ANNUAL PLAN	N & XII TH PLAN)			
43.	SP009	Construction	on/Upgradation of AW	C Buildings [CW]			
		O	75,00.00	75,00.00		(-) 75,00.00	
	60	Other Socia	Other Social Security and Welfare Programmes				
	796	Tribal Area	ribal Areas Sub-Plan				
	Plan	STATE PL	LAN (ANNUAL PLAN	N & XII TH PLAN)			
44.	SP004	Special Rep	pair & Renovation of C	Govt. Homes & Buildings [CW]			
		О	1,26.65	1,26.65		(-) 1,26.65	
	800	Other Expe	enditure				
			LAN (ANNUAL PLAN	•			
45.	SP005	Construction	on of Office Buildings	of ICDS projects (Central Share	) (OCASPS) [CW]		
		О	1,17.08	1,17.08		(-) 1,17.08	
		Reasons for non-utilisation of entire budgeted fund in the above sub-heads have not been intimated (July 2017).					
	4235	Capital Ou	ıtlay on Social Securit	y and Welfare			
	60	Other Socia	al Security and Welfare	e Programmes			
	800	Other Expe	enditure				
	Plan	STATE PL	LAN (ANNUAL PLAN	N & XII TH PLAN)			
46.	SP004	Special Rep	pair & Renovation of C	Sovt. Homes & Buildings [CW]			
		O	12,27.54	12,27.54	1,62.73	(-) 10,64.81	

Reasons for saving have not been intimated (July 2017).

## Grant No. 65 TRIBAL DEVELOPMENT (All Voted)

Section and Major Head

Total grant

Actual
expenditure

Saving (-)

(₹ in thousand)

### **REVENUE -**

### **Major Head**

Welfare of Scheduled Castes, Scheduled Tribes, Other Backward Classes and Minorities

## 2251 Secretariat-Social Services

#### Voted -

Original	6,58,04,79	6,76,43,16	5,67,48,52	(-) 1,08,94,64
Supplementary	18,38,37			
Amount surrendered during the year (31 March 2017)	5			3,86,00

#### **CAPITAL** -

#### **Major Head**

# 4225 Capital Outlay on Welfare of Scheduled Castes, Scheduled Tribes, Other Backward Classes and Minorities

## Voted -

Original	59,84,20	62,24,20	21,98,52	(-) 40,25,68
Supplementary	2,40,00			
Amount surrendered during	,			12,27
the year (31 March 2017)				,

#### **Notes and Comments -**

### Revenue (Voted)

- (i) In view of saving of ₹ 1,08,94.64 lakh (16.11 per cent of budget provision), in the grant, supplementary provision of ₹ 18,38.37 lakh obtained in March 2017 proved to be unnecessary.
- (ii) Out of total saving of ₹ 1,08,94.64 lakh, department surrendered ₹ 3,86.00 lakh during the year.
- (iii) Similar saving of  $\stackrel{?}{\stackrel{\checkmark}{}}$  86,85.25 lakh (15.14 per cent of total budget provision ) was noticed in the grant during 2015-2016.

(iv) Saving occurred mainly under:

	Head	Т	otal grant	Actual expenditure (₹ in lakh)	Excess (+) Saving (-)
	2225	Welfare of Scheduled Castes, Schedule Backward Classes and Minorities	ed Tribes, Other		
	02	Welfare of Scheduled Tribes			
	277	Education			
No	n Plan				
1.	013	Hostel Charges [TW]			
		O 14,92.55	14,92.55	10,82.29	(-) 4,10.26
2.	014	Scholarship to students reading in post se	econdary stage etc[TW]		
		O 10,09.89	10,09.89	6,33.11	(-) 3,76.78
	796	Tribal Areas Sub-Plan			
	Plan	STATE PLAN (ANNUAL PLAN & XI	I TH PLAN)		
3.	SP056	Hostel Charges [TW]			
		O 27,00.00	27,00.00	20,63.29	(-) 6,36.71
4.	SP064	Modernisation of existing Training Centr	res [TW]		
		O 88.00	88.00	5.71	(-) 82.29
5.	SP067	Roads, Bridges & Culverts [TW]			
	GD051	O 3,25.00	3,25.00	2,42.55	(-) 82.45
6.	SP0/1	Provision against Grants-in-Aid received Constitution (Central Share) (A275I) [T			
		O 84,74.00	84,74.00	65,14.37	(-) 19,59.63
7.	SP072	Provision against SCA for TSP (Central	Share) (TSP) [TW]		
		O 1,23,44.00	1,23,44.00	72,90.73	(-) 50,53.27
8.	SP074	Stipend for Tribal Boys and Girls for Qu level as feeder to Eklabya Model Primary	=	у	
		O 4,00.00	4,00.00	2,05.01	(-) 1,94.99
9.	SP078	Grants to Tamang Development and Cul-	tural Board [TW]		
	an.=.	O 20,00.00	20,00.00	18,00.00	(-) 2,00.00
10.	SP079	Grants to Sherpa Cultural Board [TW]			
1.1	CDOOO	O 20,00.00 Grants to Bhutia Development Board [TV]	20,00.00	11,40.00	(-) 8,60.00
11.	SP080	-	-	10.00.20	() 0.01.70
	0.0	O 20,30.00	20,30.00	18,08.28	(-) 2,21.72
	80	General			
		Direction and Administration			
	n Plan				
12.	003	Headquarters Establishment [TW]			
1.2	004	O 2,31.92  District Organization [TW]	2,31.92	39.09	(-) 1,92.83
13.	004	District Organization [TW]	16.42.52	2.42.04	() (2 2 2
		O 16,43.52	16,43.52	3,42.94	(-) 13,00.58

Head 800	Other Expen	diture	Total grant	Actual expenditure (₹ in lakh)	Excess (+) Saving (-)
	_	AN (ANNUAL PLAN &	& XII TH PLAN)		
	Payment of		ites attached to Ashram type		
	O	6,50.00	6,50.00	5,48.89	(-) 1,01.11
15. SP025	Additional I	Financial Assistance to P	ost Matric Hostellers [TW]		
	O	5,60.00	5,60.00	3,69.45	(-) 1,90.55
00 090 <b>Non Plan</b>	Secretariat	Social Services  of Tribal Development	[TW]		
10. 023	0	2,51.62	2,51.62	1,46.42	(-) 1,05.20
2225	Welfare of	Saving have not been int  Scheduled Castes, Sche	timated (July 2017).	.,	( ) 1,00.20

02 Welfare of Scheduled Tribes

277 Education

## Plan STATE PLAN (ANNUAL PLAN & XII TH PLAN)

17. SP021 Sikhshashree [TW]

O 30,00.00 R 20,03.00 18,49.58 (-) 1,53.42

Reasons for reduction of fund through re-appropriation as well as surrender and final saving have not been intimated (July 2017).

	Head			Total grant	Actual expenditure (₹ in lakh)	Excess (+) Saving (-)
	2225		Scheduled Castes, Classes and Minor	, Scheduled Tribes, Other rities		
	02	Welfare of	Scheduled Tribes			
	796	Tribal Area	as Sub-Plan			
No	n Plan					
18.	019	Education I	Payment of Compul	Isory Charges [TW]		
		O	1,34.62	1,34.62	••	(-) 1,34.62
	80	General				
	800	Other Expe	enditure			
	Plan	STATE PL	LAN (ANNUAL PI	LAN & XII TH PLAN)		
19.	SP021	Maintenand	ce of Govt managed	Hostels [TW]		
		O	1,65.00	1,65.00	••	(-) 1,65.00
		Reasons fo	or non-utilisation of	fentire budgeted fund have not be	een intimated (July 201	7).
	2225		Scheduled Castes, Classes and Minor	, Scheduled Tribes, Other rities		
	02	Welfare of	Scheduled Tribes			
	796	Tribal Area	as Sub-Plan			
	Plan	STATE PL	LAN (ANNUAL PI	LAN & XII TH PLAN)		
20.	SP073	Old Age Pe	ension to Schedule	Tribes [TW]		
			1,72,00.00 -) 2,89.00	1,69,11.00	1,58,92.68	(-) 10,18.32

Reasons for surrender of fund and final saving have not been intimated (July 2017).

(v) Excess occurred mainly under:

Actual Excess (+) **Total grant** expenditure Saving (-) Head (₹ in lakh) 2225 Welfare of Scheduled Castes, Scheduled Tribes, Other **Backward Classes and Minorities** 02 Welfare of Scheduled Tribes 277 Education Plan STATE PLAN (ANNUAL PLAN & XII TH PLAN) 21. SP020 Umbrella Scheme for Education of Students (Central share) (OCASPS) [TW] O 2,00.00 +14,49.54 20,08.37 34,57.91 18,08.37 S

Augmentation of fund by supplementary provision obtained in March 2017 was stated to be required for providing Central Share for Scholarships & Stipends under Umbrella Schemes for Education of Students. Reasons for final excess have not been intimated (July 2017).

# 2225 Welfare of Scheduled Castes, Scheduled Tribes, Other Backward Classes and Minorities

02 Welfare of Scheduled Tribes

796 Tribal Areas Sub-Plan

#### Plan STATE PLAN (ANNUAL PLAN & XII TH PLAN)

22. SP070 Infrastructure Development Programme [TW]

O 12,00.00  $\left.\begin{array}{ccc} 21,00.00 & 20,96.11 & (-)3.89 \\ R & 9,00.00 \end{array}\right\}$ 

Reasons for enhancement of fund through re-appropriation and final saving have not been intimated (July 2017).

	Head			Total grant	Actual expenditure (₹ in lakh)	Excess (+) Saving (-)
	2225		Scheduled Castes Classes and Mino	s, Scheduled Tribes, Other rities		
	02	Welfare of S	Scheduled Tribes			
	796	Tribal Areas	s Sub-Plan			
Nor	ı Plan					
23.	079	Grants to Ta	amang Developme	ent and Cultural Board [TW]		
		O	1,05.00	1,05.00	6,73.20	+5,68.20
	80	General				
	800	Other Exper	nditure			
Nor	ı Plan					
24.	021		or Revision of Pay Department [TW]	scales of Employees of Co-operat	tives	
		O	3,76.05	3,76.05	7,74.32	+3,98.27
		Reasons fo	or excess in the abo	ove sub-heads have not been intim	ated (July 2017).	
	2225		Scheduled Castes Classes and Mino	s, Scheduled Tribes, Other crities		
	02	Welfare of S	Scheduled Tribes			
	796	Tribal Areas	s Sub-Plan			
	Plan	CENTRAL	SECTOR ( NEW	V SCHEMES)		
25. 0	CN003	Developmen	nt of Particularly V	/ulnerable Tribal Groups (TSP) [7	[W]	
26. 0	CN004			Education ,Tribal Festivals and Research Institutes) (OCASPS)[7]	5,74.00 ΓW]	+5,74.00
	DI		ANI /ANINITIAT PO		1,50.82	+1,50.82
27			· ·	LAN & XII TH PLAN)  mbu Development Board [TW]		
41.	51 001	Setting up 0	71 TOST Deligai Ell		6.00.00	16.00.00
				••	6,00.00	+6,00.00

Reasons for incurring expenditure without budget provision have not been intimated (July 2017).

## Capital (Voted)

- (i) As the Actual expenditure in the grant in less than the original budget provision, supplementary provision of ₹ 2,40.00 lakh obtained in March 2017 proved unjustified.
- (ii) Out of total saving of ₹ 40,25.68 lakh ( 64.68 per cent of budget provision ), department surrendered ₹ 12.27 lakh during the year.
- (iii) Similar saving of ₹ 43,55.06 lakh ( 84.57 per cent of total budget provision ) was noticed in the grant during the year 2015-2016.

(iv) Saving occurred mainly under: **Total grant** Actual Excess (+) expenditure Saving (-) Head (₹ in lakh) 4225 Capital Outlay on Welfare of Scheduled Castes, Scheduled **Tribes, Other Backward Classes and Minorities** 02 Welfare of Scheduled Tribes 800 Other Expenditure Plan STATE PLAN (ANNUAL PLAN & XII TH PLAN) 28. SP005 Construction of office in different districts [TW] O 12,00.00 12,00.00 9,98.93 (-) 2,01.07 Reasons for saving have not been intimated (July 2017). 4225 Capital Outlay on Welfare of Scheduled Castes, Scheduled **Tribes, Other Backward Classes and Minorities** 02 Welfare of Scheduled Tribes 796 Tribal Areas Sub-Plan Plan STATE PLAN (ANNUAL PLAN & XII TH PLAN) 29. SP005 Provision against Grants-in-Aid received under Art. 275(1) of the Constitution (Central Share)(A275I) [TW] 19,21.00 19,21.00 (-) 19,21.00 30. SP007 Provision against SCA for TSP [TW] O 16,63.20 16,63.20 (-) 16,63.20 Reasons for non-utilisation of entire budgeted fund have not been intimated (July 2017). 4225 Capital Outlay on Welfare of Scheduled Castes, Scheduled **Tribes, Other Backward Classes and Minorities** 02 Welfare of Scheduled Tribes 796 Tribal Areas Sub-Plan Plan STATE PLAN (ANNUAL PLAN & XII TH PLAN) 31 SP006 Construction, Maintenance and Improvement of Ashram Hostels and establishment of Ashram type school [TW] [TW] O 2.00.00

Reasons for surrender of fund and final saving have not been intimated (July 2017).

R

1,87.73

29.60

(-) 1,58.13

## Grant No. 66 SERICULTURE (All Voted)

Section and Major Head	Total grant	Actual expenditure	Excess (+)	
		(₹ in thousand)	Saving (-)	
REVENUE -				
Major Head				
2401 Crop Husbandry				
2851 Village and Small Industries				
3451 Secretariat-Economic Services				
Voted -				
Original 1,66,03,07	1,66,03,07	86,23,58	(-) 79,79,49	
Supplementary J				
Amount surrendered during			Nil	
the year (31 March 2017)				

### **CAPITAL** -

## **Major Head**

## 4851 Capital Outlay on Village and Small Industries

Voted -			
Original	1,00,00	1,00,00	
Supplementary	. (		

.. (-) 1,00,00

Amount surrendered during the year (31 March 2017)

## **Notes and Comments -**

## Revenue (Voted)

- (i) The grant closed with a saving of ₹ 79,79.49 lakh (48.06 per cent of budget provision). No amount out of final saving of ₹ 79,79.49 lakh was surrendered by the department during the year.
- (ii) Similar saving of ₹ 1,05,51.14 lakh (53.52 per cent of total budget provision) was noticed in the grant during 2015-2016.

#### Grant No. 66 SERICULTURE

(iii) Saving occurred mainly under: Actual Excess (+) **Total grant** expenditure Saving (-) Head (₹ in lakh) 2401 Crop Husbandry 00 119 Horticulture and Vegetable Crops Plan STATE PLAN (ANNUAL PLAN & XII TH PLAN) 1 SP047 National Fibre Mission under BRGF (Central Share) (BRGFS) [SR] 5,00.00 5,00.00 (-)5,00.00789 Special Component Plan for Scheduled Castes Plan STATE PLAN (ANNUAL PLAN & XII TH PLAN) 2. SP063 National Fibre Mission under BRGF (Central Share) (BRGFS) (OCASPS) [SR] O 1,60.00 1,60.00 (-) 1,60.00 2851 Village and Small Industries 00 107 Sericulture Industries Plan STATE PLAN (ANNUAL PLAN & XII TH PLAN) 3. SP034 Catalytic Development Programme under Sericulture (Central Share) (OCASPS) [SR] O 2,50.00 (-) 2,50.00 2,50.00 797 Transfer To Reserve Funds/Deposit Account Plan STATE PLAN (ANNUAL PLAN & XII TH PLAN) 4. SP002 West Bengal Compensatory Entry Tax Fund (WBCETF) (WBETF) (WBETF) [SR] O 28,00.00 (-) 28,00.00 28,00.00 3451 Secretariat-Economic Services 00 090 Secretariat Non Plan 044 Department of Sericulture [SR] 97.41 97.41 (-)97.41Reasons for non-utilisation entire budgeted fund in the above sub-heads have not been intimated (July

2017).

## Grant No. 66 SERICULTURE

	Head		Tot	tal grant	Actual expenditure (₹ in lakh)	Excess (+) Saving (-)
	2401	Crop Husb	oandry			
	00					
	800	Other Expe	nditure			
	Plan	STATE PL	AN (ANNUAL PLAN & XII	TH PLAN)		
6.	SP018		ds scheme for Sericulture undentral Share) (RKVY) (RKVY)	5	sh	
		O	5,00.00	5,00.00	62.79	(-) 4,37.21
7.	SP026	Sericulture (RKVY) [S	under Rashtriya Krishi Vikash R]	Yojona (State Share)		
		O	5,00.00	5,00.00	82.00	(-) 4,18.00
	2851	Village and	I Small Industries			
	00					
	107	Sericulture	Industries			
No	n Plan					
8.	024	Scheme for	Sericulture Industries [SR]			
		O	49,56.44	49,56.44	39,35.12	(-) 10,21.32
9.	028	Directorate	of Sericulture Industries [SR]			
		O	26,12.84	26,12.84	18,51.00	(-) 7,61.84
	Plan	STATE PL	AN (ANNUAL PLAN & XII	TH PLAN)		
10.	SP035		evelopment Programme under ory Entry Tax Fund (WBETF)			
		O	28,00.00	28,00.00	16,62.84	(-) 11,37.16

# Capital (Voted)

(i) Entire budget provision of  $\ref{1,00.00}$  lakh remained un-utilised during the year. The un-utilised fund was not surrendered by the department during the year.

Reasons for saving in the above sub-heads have not been intimated (July 2017).

(ii) Similar saving of ₹ 74.21 lakh (49.47 per cent of budget provision) was noticed in the grant during 2015-2016.

# Grant No. 66 SERICULTURE

(iii) Saving occurred mainly under:

Head			Total grant	Actual expenditure (₹ in lakh)	Excess (+) Saving (-)	
4851	Capital Ou	tlay on Village and	Small Industries			
00						
109	Composite '	Village and Small Inc	dustries Co-operatives			
Plan	STATE PLAN (ANNUAL PLAN & XII TH PLAN)					
11. SP073	3 Share Participation in Paschimbanga Resham Silpi Samabaya Mahasangha [SR]					
	O	1,00.00	1,00.00	••	(-) 1,00.00	

Reasons for non-utilisation of entire budgeted fund have not been intimated (July 2017).

530

## Grant No. 67 PUBLIC ENTERPRISES AND INDUSTRIAL RECONSTRUCTION (All Voted)

Section and Major Head		Total grant	Actual expenditure (₹ in thousand)	Excess (+) Saving (-)
REVENUE -				
Major Head				
2852 Industries				
3451 Secretariat-Econo	mic Services			
Voted -				
Original	8,82,80	18,06,89	15 46 50	() 2 (0 20
Supplementary	9,24,09	10,00,07	15,46,50	(-) 2,60,39
Amount surrendered during the year (31 March 2017)				Nil

## **CAPITAL** -

## **Major Head**

4857	Capital Outlay on Chemicals and Pharmaceutical Industries
4858	Capital Outlay on Engineering Industries
4860	Capital Outlay on Consumer Industries
4875	Capital Outlay on Other Industries
4885	Other Capital Outlay on Industries and Minerals
6857	Loans for Chemical and Pharmaceutical Industries
6858	Loans for Engineering Industries
6860	Loans for Consumer Industries

## Voted -



### **Notes and Comments -**

## Revenue (Voted)

- (i) In view of saving of ₹ 2,60.39 lakh in the grant, supplementary provision of ₹ 9,24.09 lakh proved excessive
- (ii) No portion of saving of ₹ 2,60.39 lakh (14.41 per cent of total budget provision) was surrendered by the department. Similar saving of ₹ 3,01.66 lakh (34.71 per cent of total budget provision) was noticed in the grant during 2015-2016.

# **Grant No. 67 PUBLIC ENTERPRISES AND INDUSTRIAL RECONSTRUCTION**

	(iii) Saving o	occurred mainly under:			
Head			Total grant	Actual expenditure (₹ in lakh)	Excess (+) Saving (-)
2852	Industries				
06	Engineering	g Industries			
001	Direction an	nd Administration			
Plan	STATE PL	AN (ANNUAL PLAN	& XII TH PLAN)		
1. SP006	Restructurin	ng of the Industrial Reco	onstruction Department [PI]		
	О	1,48.00	1,48.00	••	(-) 1,48.00
80	General				
800	Other Exper	nditure			
Plan	STATE PL	AN (ANNUAL PLAN	& XII TH PLAN)		
2. SP026		of the DFID Assisted R in West Bengal [EAP]	Restructuring of Public Sector [PI]		
	О	2,00.00	2,00.00	••	(-) 2,00.00
	Reasons for (July 2017).		ire budgeted fund in the above	e sub-heads have no	t been intimated
3451	Secretariat-	-Economic Services			
00					
090	Secretariat				
Non Plan					
3. 045	Department	of Public Enterprises a	nd Industrial Reconstruction [I	PI]	
	О	4,58.88	4,58.88	3,73.06	(-) 85.82
	Reasons for	saving have not been i	ntimated (July 2017).		

## **Grant No. 67 PUBLIC ENTERPRISES AND INDUSTRIAL RECONSTRUCTION**

(iv) Excess occurred mainly under:

Head		Total grant	Actual expenditure (₹ in lakh)	Excess (+) Saving (-)
2852	Industries			
06	Engineering Industries			
001 <b>Non Plan</b>	Direction and Administration			
	Revival of Closed and Sick Industrial U	Jnits [PI]		
	O $0.07$ S $9,24.09$	9,24.16	11,17.52	+ 1,93.36
	Supplementary provision of ₹ 9,24.09 Revival of Closed and Sick Industrial Uintimated (July 2017).			•
Capital ( Vo	ted )			
	(i) No portion of saving of ₹ 14,55.77 la the department during the year. Simila budget provision) was noticed in the gra-	er saving and non-surre		-
	(ii) Saving occurred mainly under:			
Head	5	Fotal grant	Actual expenditure (₹ in lakh)	Excess (+) Saving (-)
6857	Loans for Chemical and Pharmaceut	ical Industries		
	Drugs and Pharmaceutical Industries			
	-	et el l'en en		
	Loans to Public Sector and Other Under	гıакıngs		
Non Plan				
5. 006	Loans to Gluconate Health Ltd. [PI]			

Reasons for non-utilisation of entire budgeted fund have not been intimated (July 2017).

O

1,80.00

1,80.00

(-)1,80.00

# **Grant No. 67 PUBLIC ENTERPRISES AND INDUSTRIAL RECONSTRUCTION**

Head		Total grant	Actual expenditure	Excess (+) Saving (-)
			(₹ in lakh)	
4857	Capital Outlay on Chemicals and	d Pharmaceutical Industric	es	
01	Chemical and Pesticides Industrie	es		
190	Investments in Public Sector and C	Other Undertakings		
Plan	STATE PLAN (ANNUAL PLAN	N & XII TH PLAN)		
6. SP004	Durgapur Chemicals Ltd. [PI]			
	O 35,72.00	35,72.00	26,72.00	(-)9,00.00
	Reasons for saving have not been i	intimated (July 2017).		
6858	Loans for Engineering Industrie	es		
02	Other Industrial Machinery Indus	tries		
800	Other Loans			
Non Plan				
7. 013	National Iron and Steel Co. Ltd. [l	PI]		
	O 3,95.00	2 72 92	2 40 92	() 1 24 00
	R $(-)21.18$	3,73.82	2,49.82	(-) 1,24.00
	Reasons for withdrawal of fund of lakh have not been intimated (July		ppropriation and final s	aving of ₹ 1,24.00

	Number and name of grant or appropriation	Budget Estimates	Actuals	with budget estimates  More (+)/ Less (-)
		(₹	in thousand)	
1	LEGISLATIVE ASSEMBLY SECRETARIAT			
	Revenue			
	Voted	44	1,94	+1,50
2	GOVERNOR'S SECRETARIAT			
	Revenue			
	Charged	58	3	(-) 55
3	COUNCIL OF MINISTERS			
	Revenue			
	Voted	32,64	28	(-) 32,36
4	AGRICULTURAL MARKETING			
	Revenue			
	Voted	2,58	78,96	+76,38
5	AGRICULTURE			
	Revenue			
	Voted	12,28	14,92,49	+ 14,80,21
	Capital			
	Voted	••	1,13,17	+1,13,17
6	ANIMAL RESOURCES DEVELOPMENT			
	Revenue			
	Voted	2,66,24	14,75	(-) 2,51,49
7	BACKWARD CLASSES WELFARE			
	Revenue			
	Voted	48,33	2,03,49	+1,55,16

	Number and name of grant or appropriation	Budget Estimates	Actuals	Actuals compared with budget estimates More (+)/ Less (-)
		(₹	in thousand)	
8	CO-OPERATION			
	Revenue			
	Voted	10,47	18,87	+8,40
	Capital			
	Voted	1	84,25	+84,24
9	COMMERCE AND INDUSTRIES			
	Revenue			
	Voted	75,16,60	6,45,47	(-) 68,71,13
10	CONSUMER AFFAIRS			
	Revenue			
	Voted	1,65	3,04	+1,39
11	MICRO & SMALL SCALE ENTERPRISE	ES AND TEXTILES		
	Revenue			
	Voted	72,50,47	32,41,31	(-) 40,09,16
12	PLANNING			
	Revenue			
	Voted	2,11	49,94	+47,83
13	HIGHER EDUCATION			
	Revenue			
	Voted	24,50,73	3,25,92	(-) 21,24,81
	Capital			
	Voted	••	2	+ 2
14	MASS EDUCATION EXTENSION AND L	IBRARY SERVICES		
	Revenue			
	Voted	7,90	23,58	+15,68

	Number and name of grant or appropriation	Budget Estimates	Actuals	with budget estimates  More (+)/  Less (-)
		(₹	in thousand)	
15	SCHOOL EDUCATION			
	Revenue			
	Voted	12,74,37,37	16,47,37	(-) 12,57,90,00
	Capital			
	Voted		61,31	+61,31
16	ENVIRONMENT			
	Revenue			
	Voted	18	61	+ 43
17	EXCISE			
	Revenue			
	Voted	3,59	14,19	+10,60
18	FINANCE			
	Revenue			
	Voted	22,16,07	34,14,78	+ 11,98,71
	Charged	52,30	1,82,96	+1,30,66
	Capital			
	Voted	2	••	(-) 2
19	FIRE & EMERGENCY SERVICES			
	Revenue			
	Voted	6,63	11,05	+4,42
20	FISHERIES			
	Revenue			
	Voted	4,94	15,21	+10,27
21	FOOD AND SUPPLIES			
	Revenue			
	Voted	22	16,17	+15,95
	Capital			
	Voted	••	55,14	+55,14

	Number and name of grant or appropriation	Budget Estimates	Actuals	Actuals compared with budget estimates More (+)/ Less (-)
		(₹	in thousand)	
22	FOOD PROCESSING INDUSTRIES AND H	ORTICULTURE		
	Revenue			
	Voted	40	1,76	+1,36
23	FOREST			
	Revenue			
	Voted	13,56	12,04	(-) 1,52
	Charged	••	2	+ 2
24	HEALTH AND FAMILY WELFARE			
	Revenue			
	Voted	6,60,26	2,71,04	(-) 3,89,22
	Capital			
	Voted		33,13	+33,13
25	PUBLIC WORKS			
	Revenue			
	Voted	4,44,09,08	2,39,39,93	(-) 2,04,69,15
	Charged	5	••	(-) 5
	Capital			
	Voted	9,57,89,35	7,43,51,53	(-)2,14,37,82
26	HILL AFFAIRS			
	Revenue			
	Voted	2,74,55	66	(-) 2,73,89
27	НОМЕ			
	Revenue			
	Voted	9,50,66	58,29,84	+ 48,79,18
	Charged	2	1	(-) I
	Capital			
	Voted		1,36	+1,36

	Number and name of grant or appropriation	Budget Estimates	Actuals	with budget estimates  More (+)/ Less (-)
		(₹	in thousand)	
28	HOUSING			
	Revenue			
	Voted	3,59	5,63	+ 2,04
	Capital			
	Voted	29,34	23,89,40	+23,60,06
30	INFORMATION AND CULTURAL AFFAI	RS		
	Revenue			
	Voted	8,36	8,71	+ 35
	Capital			
	Voted	••	38	+ 38
31	INFORMATION TECHNOLOGY AND ELL	ECTRONICS		
	Revenue			
	Voted	25	••	(-) 25
32	IRRIGATION AND WATERWAYS			
	Revenue			
	Voted	9,67,44	17,36	(-) 9,50,08
	Charged	••	14	+14
	Capital			
	Voted	•	1,20,83	+1,20,83
33	CORRECTIONAL ADMINISTRATION			
	Revenue			
	Voted	18,58	13,78	(-) 4,80
	Capital			
	Voted	4	••	(-) 4
34	JUDICIAL			
	Revenue			
	Voted	68,65	63,65	(-) 5,00
	Charged	18,11	9,75	(-) 8,36

	Number and name of grant or appropriation	ry Appropriation Accour Budget Estimates		Actuals compared with budget estimates More (+)/ Less (-)
		(₹	in thousand)	
35	LABOUR			
	Revenue			
	Voted	51	16,09	+15,58
36	LAND AND LAND REFORMS			
	Revenue			
	Voted	59,98	61,94	+1,96
	Charged	••	4,64	+4,64
37	LAW			
	Revenue			
	Voted	64	1	(-) 63
38	MINORITY AFFAIRS AND MADRASAH	EDUCATION		
	Revenue			
	Voted	1,53,36	18,25	(-) 1,35,11
39	MUNICIPAL AFFAIRS			
	Revenue			
	Voted	4,68,07	7,90	(-) 4,60,17
40	PANCHAYAT AND RURAL DEVELOPMI	ENT		
	Revenue			
	Voted	4,62,82	44,65,18	+40,02,36
41	PARLIAMENTARY AFFAIRS			
	Revenue			
	Voted	27	43,50	+43,23
42	PERSONNEL AND ADMINISTRATIVE R	EFORMS		
	Revenue			
	Voted	2,86	2,89	+ 3
43	POWER AND NON-CONVENTIONAL EN	ERGY SOURCES		
	Revenue			
	Voted	17	7	(-) 10

	Number and name of grant or appropriation	Budget Estimates	Actuals	Actuals compared with budget estimates More (+)/ Less (-)
		(₹	in thousand)	
<b>45</b>	PUBLIC HEALTH ENGINEERING			
	Revenue			
	Voted	19,05	14,12	(-) 4,93
	Charged	••	8	+ 8
	Capital			
	Voted		9,40	+9,40
<b>1</b> 6	REFUGEE RELIEF AND REHABILITATION			
	Revenue			
	Voted	14,35	5,74	(-) 8,61
	Capital			
	Voted		1,71	+1,71
<b>1</b> 7	DISASTER MANAGEMENT			
	Revenue			
	Voted	5,72,64,61	4,31,56,66	(-) 1,41,07,95
	Capital			
	Voted		94	+ 94
<b>48</b>	SCIENCE AND TECHNOLOGY			
	Revenue			
	Voted	4,20	6,32	+2,12
19	SPORTS AND YOUTH SERVICES			
	Revenue			
	Voted	3,71,01	64,19	(-) 3,06,82
50	SUNDERBAN AFFAIRS			
	Revenue			
	Voted	1,80,23	10,96	(-) 1,69,27

	Number and name of grant or appropriation	Budget Estimates	Actuals	Actuals compared with budget estimates More (+)/ Less (-)
		(₹	in thousand)	
51	TECHNICAL EDUCATION AND TRAIN	ING		
	Revenue			
	Voted	1,54,45	33,31	(-) 1,21,14
	Capital			
	Voted		2,51,79	+2,51,79
52	TOURISM			
	Revenue			
	Voted	1,22	5,65	+4,43
	Capital			
	Voted	63,00,00	3,05,77	(-) 59,94,23
53	TRANSPORT			
	Revenue			
	Voted	99,02,47	33,02,95	(-) 65,99,52
	Capital			
	Voted	19,88,78	92,10,11	+72,21,33
54	URBAN DEVELOPMENT			
	Revenue			
	Voted	68,08,25	1,48,34,52	+80,26,27
	Capital			
	Voted	1	16	+ 15
55	WATER RESOURCES INVESTIGATION	& DEVELOPMENT		
	Revenue			
	Voted	75,99	63,05	(-) 12,94
	Capital			
	Voted	••	1,13	+1,13

	Number and name of grant or appropriation	Budget Estimates	Actuals	Actuals compared with budget estimates More (+)/ Less (-)			
		(₹	in thousand)				
56	WOMEN DEVELOPMENT AND SOCIAL	WOMEN DEVELOPMENT AND SOCIAL WELFARE					
	Revenue						
	Voted	6,01,35	8,39,39	+2,38,04			
57	BIO-TECHNOLOGY						
	Revenue						
	Voted	1	45	+ 44			
58	PASCHIMANCHAL UNNAYAN AFFAIRS						
	Revenue						
	Voted	1,67,06	4,35,88	+2,68,82			
59	SELF-HELP GROUPS & SELF-EMPLOY	MENT					
	Revenue						
	Voted	10	8,49	+8,39			
60	CIVIL DEFENCE						
	Revenue						
	Voted	47,16	42,27	(-) 4,89			
61	CHIEF MINISTER'S OFFICE						
	Revenue						
	Voted	33	57	+ 24			
62	NORTH BENGAL DEVELOPMENT						
	Revenue						
	Voted	1,48	2	(-) 1,46			
	Capital						
	Voted	49,00,00	23,28,01	(-) 25,71,99			
63	STATISTICS AND PROGRAMME IMPLI	EMENTATION					
	Revenue						
	Voted	4,21	16	(-) 4,05			

Grant-wise details of Recoveries adjusted in reduction of expenditure in Accounts for 2016-2017 (Referred to in the Summary Appropriation Accounts at page no. xxiii)

	Number and name of grant or appropriation	Budget Estimates	Actuals	Actuals compared with budget estimates More (+)/ Less (-)
		(₹	in thousand)	
64	CHILD DEVELOPMENT			
	Revenue			
	Voted	59,25	31,35	(-) 27,90
	Capital			
	Voted	•	14,23	+14,23
65	TRIBAL DEVELOPMENT			
	Revenue			
	Voted	5	79,65	+79,60
66	SERICULTURE			
	Revenue			
	Voted	28,00,00	16,63,78	(-) 11,36,22
Tot	al : -			
	REVENUE -			
	Voted	27,42,72,33	11,05,99,13	(-) 16,36,73,20
	Charged	71,06	1,97,63	+1,26,57
	CAPITAL -			
	Voted	10,90,07,55	8,93,33,77	(-) 1,96,73,78
	GRAND TOTAL	38,33,50,94	20,01,30,53	(-) 18,32,20,41

Notes and Comments

Reasons for significant variations in the above cases have not been intimated (July 2017).