

# **Appropriation Accounts 2015-16**



**Government of West Bengal** 

## **APPROPRIATION ACCOUNTS**

2015-16

## GOVERNMENT OF WEST BENGAL

#### TABLE OF CONTENTS

Introductory				Page(s)
Summary of Appropriation Accounts	••	••		v-xxiv
Certificate of the Comptroller and Auditor General of India		••		xxv-xxvii
•	••	••		XXV-XXVII
Appropriation Accounts – Number and name of Grant / Appropriation				
1. Legislative Assembly Secretariat				1-4
2. Governor's Secretariat				5-7
3. Council of Ministers				8-9
4. Agricultural Marketing				10-15
5. Agriculture				16-33
6. Animal Resources Development				34-41
7. Backward Classes Welfare				42-49
8. Co-operation			••	50-57
9. Commerce and Industries				58-69
10. Consumer Affairs				70-72
11. Micro & Small Scale Enterprises and Textiles				73-83
12. Planning				84-89
13. Higher Education				90-104
14. Mass Education Extension and Library Services				105-109
15. School Education				110-125
16. Environment				126-127
17. Excise				128-130
18. Finance				131-159
19. Fire & Emergency Services				160-162
20. Fisheries				163-171
21. Food and Supplies				172-179
22. Food Processing Industries and Horticulture				180-185
23. Forest				186-191
24. Health and Family Welfare				192-211
25. Public Works				212-238
26. Hill Affairs				239-241
27. Home				242-260
28. Housing				261-268
29. Industrial Reconstruction				269
30. Information and Cultural Affairs				270-278

Num	ber and name of Grant / Appropriation			Page(s)
31.	Information Technology and Electronics	••		 279-282
32.	Irrigation and Waterways			 283-304
33.	Correctional Administration			 305-309
34.	Judicial			 310-318
35.	Labour		••	 319-325
36.	Land and Land Reforms			 326-333
37.	Law			 334
38.	Minority Affairs and Madrasah Education			 335-342
39.	Municipal Affairs			 343-358
40.	Panchayat and Rural Development			 359-383
41.	Parliamentary Affairs			 384
42.	Personnel and Administrative Reforms		••	 385-388
43.	Power and Non-conventional Energy Sources			 389-397
44.	Public Enterprises			 398
45.	Public Health Engineering			 399-410
46.	Refugee Relief and Rehabilitation			 411-415
47.	Disaster Management		••	 416-426
48.	Science and Technology			 427-429
49.	Sports and Youth Services	••		 430-435
50.	Sunderban Affairs			 436-439
51.	Technical Education and Training			 440-448
52.	Tourism			 449-453
53.	Transport			 454-466
54.	Urban Development			 467-475
55.	Water Resources Investigation & Development		••	 476-493
56.	Women Development and Social Welfare			 494-499
57.	Bio-Technology	••		 500-502
58.	Paschimanchal Unnayan Affairs			 503-506
59.	Self-Help Groups & Self-Employment			 507-510
60.	Civil Defence	••		 511-515
61.	Chief Minister's Office			 516
62.	North Bengal Development			 517-520
63.	Statistics and Programme Implementation	••		 521-523
64.	Child Development			524-531
	•	••	••	
65.	Tribal Development			 532-538
66.	Sericulture	••		 539-544
67.	Public Enterprises and Industrial Reconstruction		••	 545-548
	Appendix			 549-558

#### INTRODUCTORY

This compilation containing the Appropriation Accounts of the Government of West Bengal for the year 2015-2016 presents the Accounts of sums expended in the year ended the 31 March 2016 compared with the sums specified in the Schedules appended to the Appropriation Act passed under Articles 204 and 205 of the Constitution of India.

In these Accounts -

- 'O' stands for original grant or appropriation.
- 'S' stands for supplementary grant or appropriation.
- 'R' stands for re-appropriations, withdrawals or surrenders sanctioned by a competent authority.

Charged appropriations and expenditure are shown in italics.

The following norms which have been approved by the Public Accounts Committee of West Bengal Legislature have been adopted for comments on the Appropriation Accounts.

#### **SAVING**

- (i) Comments are to be made for overall saving *exceeding 5* per cent of the total provisions (i.e. up to 5 per cent of the total provisions no comments).
- (ii) Comments are to be made *in individual sub-heads* for saving *exceeding ₹20 lakhs* in case of Grants *less than ₹20 crores*.
- (iii) Comments are to be made *in individual sub-heads* for saving *exceeding ₹40 lakhs* in case of Grants *between ₹20 crores and ₹50 crores*.
- (iv) Comments are to be made *in individual sub-heads* for saving *exceeding ₹80 lakhs* in case of Grants *exceeding ₹50 crores*.

#### **Charged Appropriation**:

Comments are to be made *in all sub-heads* where the variation is *more than ₹10 lakhs*.

#### **EXCESS**

- (i) General comments would be made for regularisation of excess over the provisions *in all cases where there is overall excess (any amount).*
- (ii) Comments are to be made *in individual sub-heads* for excess *exceeding ₹ 20 lakhs* in case of Grants *less than ₹ 20 crores*.
- (iii) Comments are to be made *in individual sub-heads* for excess *exceeding ₹ 40 lakhs* in case of Grants *between ₹ 20 crores and ₹ 50 crores*.
- (iv) Comments are to be made *in individual sub-heads* for excess *exceeding* ₹ 80 *lakhs* in case of grants *exceeding* ₹ 50 *crores*.

#### **Charged Appropriation:**

Comments are to be made *in all sub-heads* where the variation is *more than ₹ 10 lakhs*.

Number and name of grant or appropriation		or appropriation or		Expenditure	Expenditure compared with total grant or appropriation	
		appropriation		Saving	Excess (Actual Excess in ₹	
	(1)	(2)	(3)	(4)	(5)	
			(₹ in thousand)			
1	LEGISLATIVE ASSI	EMBLY SECRETARI	AT			
	Revenue -					
	Voted	61,04,50	42,87,64	18,16,86	• •	
	Charged	55,18	16,19	38,99	••	
	Capital -					
	Voted	13,50,00	••	13,50,00	••	
	Charged	••	••	• •		
2	GOVERNOR'S SECI	RETARIAT				
	Revenue -					
	Voted	••	••	••	••	
	Charged	10,31,52	8,03,09	2,28,43		
	Capital -					
	Voted	••	••		••	
	Charged	••	••	• •		
3	COUNCIL OF MINIS	STERS				
	Revenue -					
	Voted	31,52,01	22,70,84	8,81,17	••	
	Charged	• •	••	••		
	Capital -					
	Voted	••	••	••	••	
	Charged	• •	••		••	
4	AGRICULTURAL M	IARKETING				
	Revenue -					
	Voted	1,11,20,00	75,30,77	35,89,23	••	
	Charged	••	••	••		
	Capital -					
	Voted	2,13,00,00	84,06,30	1,28,93,70	••	
	Charged	••	••	• •	• •	

Nun	or appropriation  Total grant  Expenditure		Expenditure	Expenditure compared with total grant or appropriation	
	(1)	appropriation	(2)	Saving	Excess (Actual Excess in ₹
	(1)	(1) (2)	(3) (₹ in thousand)	(4)	(5)
5	AGRICULTURE				
	Revenue -				
	Voted	17,09,02,40	17,10,78,06	• •	1,75,66
					(1,75,66,477
	Charged	••	••	• •	••
	Capital -				
	Voted	8,02,00,00	4,02,77,79	3,99,22,21	• •
	Charged	••	• •	••	• •
6		ES DEVELOPMENT			
	Revenue -				
	Voted	8,66,85,17	5,66,03,79	3,00,81,38	••
	Charged	5,00	••	5,00	••
	Capital -				
	Voted	88,52,00	35,59,42	52,92,58	• •
	Charged	6,50	4,80	1,70	••
7	BACKWARD CLASS	SES WELFARE			
	Revenue -				
	Voted	12,57,53,63	14,69,91,86	••	2,12,38,23 (2,12,38,22,662
	Charged	5,00	••	5,00	
	Capital -				
	Voted	28,70,13	15,84,41	12,85,72	••
	Charged	5,00		5,00	
8	CO-OPERATION				
	Revenue -				
	Voted	3,52,61,65	2,83,37,89	69,23,76	••
	Charged	2,50,00	77,63	1,72,37	
	Capital -				
	Voted	1,25,89,85	1,13,14,21	12,75,64	• •
	Charged	5,50,00	2,22,67	3,27,33	••
	Chargea	2,20,00	=, <b>==</b> , = ,	2,2.,55	

Number and name of grant or appropriation		Total grant or	Expenditure		re compared with or appropriation
		appropriation		Saving	Excess (Actual Excess in ₹
	(1)	(2)	(3)	(4)	(5)
			(₹ in thousand)		
9	COMMERCE AND I	NDUSTRIES			
	Revenue -				
	Voted	7,96,53,31	5,40,90,90	2,55,62,41	••
	Charged	2,50,00	••	2,50,00	••
	Capital -				
	Voted	86,71,38	41,40,75	45,30,63	••
	Charged	6,00,00	••	6,00,00	
10	CONSUMER AFFAI	RS			
	Revenue -				
	Voted	79,78,79	71,26,93	8,51,86	••
	Charged	••	••	••	
	Capital -				
	Voted	••	••	••	••
	Charged	••	••	• •	• •
11		 SCALE ENTERPRISE		••	••
11	MICRO & SMALL S				
11	MICRO & SMALL S TEXTILES			2,16,05,01	
11	MICRO & SMALL S TEXTILES Revenue -	SCALE ENTERPRISE	ES AND		
11	MICRO & SMALL S TEXTILES Revenue - Voted	SCALE ENTERPRISE 6,44,70,96	<b>ES AND</b> 4,28,65,95	2,16,05,01	
11	MICRO & SMALL S TEXTILES Revenue - Voted Charged	SCALE ENTERPRISE 6,44,70,96	<b>ES AND</b> 4,28,65,95	2,16,05,01	
11	MICRO & SMALL STEXTILES  Revenue -  Voted  Charged  Capital -  Voted	6,44,70,96 1,88,49	4,28,65,95 1,88,48	2,16,05,01 I	
11	MICRO & SMALL STEXTILES  Revenue -  Voted  Charged  Capital -	6,44,70,96 1,88,49 2,70,13,95	4,28,65,95 1,88,48 1,28,61,10	2,16,05,01 <i>I</i> 1,41,52,85	
	MICRO & SMALL STEXTILES  Revenue -  Voted Charged  Capital -  Voted Charged  PLANNING	6,44,70,96 1,88,49 2,70,13,95	4,28,65,95 1,88,48 1,28,61,10	2,16,05,01 <i>I</i> 1,41,52,85	
	MICRO & SMALL STEXTILES  Revenue -  Voted  Charged  Capital -  Voted  Charged  PLANNING  Revenue -	6,44,70,96 1,88,49 2,70,13,95	4,28,65,95 1,88,48 1,28,61,10	2,16,05,01 <i>I</i> 1,41,52,85	
	MICRO & SMALL STEXTILES  Revenue -  Voted Charged  Capital -  Voted Charged  PLANNING	6,44,70,96 1,88,49 2,70,13,95 2,79,40	4,28,65,95 1,88,48 1,28,61,10 2,79,39	2,16,05,01  I 1,41,52,85  I	
	MICRO & SMALL STEXTILES  Revenue -  Voted  Charged  Capital -  Voted  Charged  PLANNING  Revenue -  Voted	6,44,70,96 1,88,49 2,70,13,95 2,79,40	4,28,65,95 1,88,48 1,28,61,10 2,79,39 2,28,53,70	2,16,05,01  I  1,41,52,85  I  4,04,08	
	MICRO & SMALL STEXTILES  Revenue -  Voted  Charged  Capital -  Voted  Charged  PLANNING  Revenue -  Voted  Charged	6,44,70,96 1,88,49 2,70,13,95 2,79,40	4,28,65,95 1,88,48 1,28,61,10 2,79,39 2,28,53,70	2,16,05,01  I  1,41,52,85  I  4,04,08	

Num	iber and name of grant or appropriation			Expenditure compared v total grant or appropria	
		appropriation	on Saving	Excess (Actual Excess in ₹	
	(1)	(2)	(3)	(4)	(5)
			(₹ in thousand)		
13	HIGHER EDUCATION	ON			
	Revenue -				
	Voted	27,34,58,56	25,45,26,53	1,89,32,03	••
	Charged	••	• •	• •	• •
	Capital -				
	Voted	1,15,75,35	88,45,65	27,29,70	••
	Charged	••			
14	MASS EDUCATION SERVICES	EXTENSION AND I	LIBRARY		
	Revenue -				
	Voted	2,57,56,72	2,35,50,70	22,06,02	••
	Charged	••	••	••	
	Capital -				
	Voted	6,96,24	6,26,07	70,17	• •
	Charged	••	••		••
5	SCHOOL EDUCATION	ON			
	Revenue -				
	Voted	2,09,93,30,90	1,69,71,25,85	40,22,05,05	••
	Charged	••	• •	• •	• •
	Capital -				
	Voted	2,63,00,00	98,72,04	1,64,27,96	••
	Charged	••	• •		• •
16	ENVIRONMENT				
	Revenue -				
	Voted	56,89,67	44,56,63	12,33,04	••
	Charged	••	••	••	
	Capital -				
	Voted	••	••	••	• •
	Charged	••	••		••

Nun	nber and name of grant or appropriation	Total grant or	or Expenditure total gra		re compared with or appropriation
		appropriation		Saving	Excess (Actual Excess in ₹)
	(1)	(2)	(3)	(4)	(5)
			(₹ in thousand)		
<b>17</b>	EXCISE				
	Revenue -				
	Voted	1,53,00,36	1,00,66,15	52,34,21	••
	Charged	••	••	••	••
	Capital -				
	Voted	10,25,00	5,55,01	4,69,99	••
	Charged	• •	••		
18	FINANCE				
	Revenue -				
	Voted	1,47,71,45,42	1,44,60,64,14	3,10,81,28	• •
	Charged	2,47,41,45,81	2,32,92,83,18	14,48,62,63	
	Capital -				
	Voted	1,05,04,05	52,28,47	52,75,58	••
	Charged	3,91,44,21,54	2,00,92,94,12	1,90,51,27,42	
19	FIRE & EMERGENO	CY SERVICES			
	Revenue -				
	Voted	2,18,74,05	1,85,71,16	33,02,89	••
	Charged	10,00	••	10,00	
	Capital -				
	Voted	1,40,74,00	96,76,47	43,97,53	••
	Charged	40,00		40,00	••
20	FISHERIES				
	Revenue -				
	Voted	2,75,27,66	2,16,09,99	59,17,67	••
	Charged	9,00,00	3,17,18	5,82,82	
	Capital -	•		, ,	
	Voted	71,46,70	56,07,27	15,39,43	
	Charged	15,52,93	8,80,67	6,72,26	••
	Cnargea	10,02,70	0,00,07	0,72,20	

Number and name of grant or appropriation		Total grant or	Expenditure		re compared with or appropriation
		appropriation		Saving	Excess
	(1)	(2)	(3)	(4)	(Actual Excess in ₹)
			(₹ in thousand)		
21	FOOD AND SUPPLIE	ES			
	Revenue -				
	Voted	31,72,88,35	38,63,95,62	••	6,91,07,27
					(6,91,07,27,342
	Charged	••	••	••	••
	Capital -				
	Voted	1,62,00,00	94,57,89	67,42,11	••
	Charged	43,00	32,00	11,00	••
22	FOOD PROCESSING HORTICULTURE	G INDUSTRIES AND			
	Revenue -				
	Voted	1,37,63,61	52,78,15	84,85,46	••
	Charged	20,00	••	20,00	
	Capital -				
	Voted	24,87,34	5,88,71	18,98,63	••
	Charged	30,00	26,17	3,83	
23	FOREST				
	Revenue -				
	Voted	5,96,52,72	5,07,58,81	88,93,91	••
	Charged	5,00	••	5,00	
	Capital -				
	Voted	25,00,00	20,53,38	4,46,62	••
	Charged	••	••	• •	
24	HEALTH AND FAM	ILY WELFARE			
	Revenue -				
	Voted	51,65,18,61	58,96,35,49		7,31,16,88
	Voted	, , ,	, , ,		(7,31,16,87,568
	Charged		••	••	••
	Capital -				
	Voted	18,40,56,03	18,34,82,10	5,73,93	••
	Charged	••			
	Chargea				

Number and name of grant or appropriation		Total grant or	Expenditure		re compared with or appropriation
		appropriation	Saving	Saving	Excess (Actual Excess in ₹)
	(1)	(2)	(3)	(4)	(Actual Excess III V)
			(₹ in thousand)		
25	<b>PUBLIC WORKS</b>				
	Revenue -				
	Voted	14,96,63,22	11,91,06,21	3,05,57,01	••
	Charged	9,24,08	8,07,72	1,16,36	••
	Capital -				
	Voted	50,86,80,83	36,10,30,14	14,76,50,69	• •
	Charged	46	60		1-
	v				(13,617
26	HILL AFFAIRS				
	Revenue -				
	Voted	6,36,81,71	6,18,65,30	18,16,41	••
	Charged	••	• •	••	••
	Capital -				
	Voted	••	••	••	••
	Charged	••	••	• •	• •
27	HOME				
	Revenue -				
	Voted	51,44,24,15	52,37,09,97	••	92,85,82
					(92,85,82,017)
	Charged	5,69,63	6,55,93	••	86,30
					(86,30,217)
	Capital -				
	Voted	5,39,06,16	3,10,29,67	2,28,76,49	••
	Charged	3,34,72	3,87,30	••	52,5
					(52,58,018
28	HOUSING				
	Revenue -				
	Voted	1,16,61,70	91,71,80	24,89,90	••
	Charged	96,00	38,84	57,16	••
	Capital -				
	Voted	7,75,41,93	6,77,90,55	97,51,38	••
	Charged	3,00,00	1,04,57	1,95,43	

Num	ber and name of grant or appropriation	Total grant or	Expenditure		re compared with or appropriation
		appropriation		Saving	Excess
	(1)	(2)	(3)	(4)	(Actual Excess in ₹
			(₹ in thousand)		,
29	INDUSTRIAL RECO	ONSTRUCTION			
	Revenue -				
	Voted	••	••	••	••
	Charged	••	••	• •	••
	Capital -				
	Voted	• •	• •	••	• •
	Charged	••	••	••	••
<b>30</b>	INFORMATION AND	D CULTURAL AFFA	IRS		
	Revenue -				
	Voted	2,72,39,04	2,59,22,54	13,16,50	••
	Charged	••	••	••	••
	Capital -				
	Voted	62,87,71	24,34,37	38,53,34	••
	Charged	••	••	• •	• •
<b>31</b>	INFORMATION TE	CHNOLOGY & ELEC	CTRONICS		
	Revenue -				
	Voted	1,72,94,41	1,70,69,30	2,25,11	••
	Charged	••	••	• •	••
	Capital -				
	Voted	13,00,00	11,00,00	2,00,00	••
	Charged	••	••		
32	IRRIGATION AND V	WATERWAYS			
	Revenue -				
	Voted	6,19,97,49	5,46,61,30	73,36,19	••
	Charged	94,39,44	87,83,29	6,56,15	
	Capital -				
	Voted	20,72,47,00	8,69,48,97	12,02,98,03	••
	Charged	80,10	41,23	38,87	
33	CORRECTIONAL A				
	Revenue -				
	Voted	2,01,79,30	1,93,34,10	8,45,20	••
	Charged	••	••	••	
	Capital -				
	Voted	13,21,42	8,13,00	5,08,42	••
	Charged	••			
	0				

Number and name of grant or appropriation		Total grant or	Expenditure		re compared with or appropriation
		appropriation		Saving	Excess (Actual Excess in ₹
	(1)	(2)	(3)	(4)	(5)
			(₹ in thousand)		
34	JUDICIAL				
	Revenue -				
	Voted	4,74,12,00	3,92,52,20	81,59,80	• •
	Charged	1,05,99,37	98,18,31	7,81,06	••
	Capital -				
	Voted	94,59,85	43,99,20	50,60,65	••
	Charged	••	• •		••
35	LABOUR				
	Revenue -				
	Voted	7,18,72,12	7,39,09,61		20,37,49 (20,37,48,800)
	Charged	1,00	1,00	••	• •
	Capital -				
	Voted	14,04,37	11,56,29	2,48,08	••
	Charged	••	••		
36	LAND AND LAND R	EFORMS			
	Revenue -				
	Voted	9,07,91,47	7,93,25,47	1,14,66,00	••
	Charged	2,50,00	••	2,50,00	
	Capital -	_,, ,, ,, ,		_,,	
	Voted	47,03,55	29,38,11	17,65,44	
		••	••	••	••
37	Charged <b>LAW</b>				
31	Revenue -				
		7,69,88	5,15,91	2,53,97	
	Voted <i>Charged</i>	1,09,00	••	2,33,77	••
	Capital -	••		••	• •
	Voted	• •	••		••
	Charged	••	••	••	••

Number and name of grant or appropriation		Total grant or	Expenditure		re compared with or appropriation	
		appropriation		Saving	Excess	
	(1)	(2)	(3)	(4)	(Actual Excess in ₹)	
			(₹ in thousand)			
38	MINORITY AFFAIR	S AND MADRASAH	EDUCATION			
	Revenue -					
	Voted	15,29,52,33	13,73,17,71	1,56,34,62	••	
	Charged	••	••	••	••	
	Capital -					
	Voted	14,27,50,00	4,42,08,95	9,85,41,05	••	
	Charged	••	••	••	••	
<b>39</b>	MUNICIPAL AFFAI	RS				
	Revenue -					
	Voted	58,26,78,88	49,20,03,61	9,06,75,27	••	
	Charged	2,00,00	••	2,00,00	••	
	Capital -					
	Voted	2,52,26,16	1,19,83,66	1,32,42,50	••	
	Charged	••	••	••	••	
<b>40</b>	PANCHAYAT AND	RURAL DEVELOPM	IENT			
	Revenue -					
	Voted	1,82,59,77,27	1,69,67,13,01	12,92,64,26	••	
	Charged	17,13,50	16,79,85	33,65	••	
	Capital -					
	Voted	31,46,53	39,25,02	••	7,78,49	
					(7,78,48,796)	
	Charged	2,15,00	1,28,25	86,75	••	
41	PARLIAMENTARY	AFFAIRS				
	Revenue -					
	Voted	11,45,02	10,09,38	1,35,64	••	
	Charged	••	••	••	••	
	Capital -					
	Voted	••	••	••	••	
	Charged	••	• •			

Number and name of grant or appropriation		Total grant or	Expenditure		re compared with or appropriation
		appropriation		Saving	Excess
	(1)	(2)	(3)	(4)	(Actual Excess in ₹
			(₹ in thousand)		
<b>42</b>	PERSONNEL AND A	ADMINISTRATIVE R	REFORMS		
	Revenue -				
	Voted	43,34,22	38,02,29	5,31,93	••
	Charged	17,73,51	8,13,48	9,60,03	••
	Capital -				
	Voted	67,50,00	61,38,76	6,11,24	• •
	Charged	1,05	38	67	
43	POWER AND NON-O	CONVENTIONAL EN	NERGY		
	Revenue -				
	Voted	11,27,32,94	10,73,33,72	53,99,22	••
	Charged	35,00,00	26,38,34	8,61,66	••
	Capital -				
	Voted	17,19,78,00	21,26,17,13	••	4,06,39,13 (4,06,39,13,000
	Charged	70,00,00	64,89,47	5,10,53	••
44	PUBLIC ENTERPRI	SES			
	Revenue -				
	Voted	••	••	••	••
	Charged	••	••	••	
	Capital -				
	Voted	••	••	••	••
	Charged	••			
<b>45</b>	PUBLIC HEALTH E	NGINEERING			
	Revenue -				
	Voted	15,86,72,82	17,06,66,79		1,19,93,97 (1,19,93,96,719
	Charged	61,02	9,79	51,23	
	Capital -				
	Voted	4,13,58,00	1,72,01,07	2,41,56,93	••

Number and name of grant or appropriation		Total grant or	Expenditure		re compared with or appropriation
		appropriation		Saving	Excess
	(1)	(2)	(3)	(4)	(Actual Excess in ₹
			(₹ in thousand)		
<b>46</b>	REFUGEE RELIEF	AND REHABILITAT	ION		
	Revenue -				
	Voted	41,71,04	29,26,04	12,45,00	••
	Charged	86	••	86	••
	Capital -				
	Voted	65,00,00	55,97,92	9,02,08	••
	Charged	5,20,00	1,24,69	3,95,31	
<b>47</b>	DISASTER MANAG	EMENT			
	Revenue -				
	Voted	22,71,58,27	16,46,43,60	6,25,14,67	• •
	Charged	21,25,46	3,58	21,21,88	••
	Capital -				
	Voted	1,09,27,18	81,31,29	27,95,89	••
	Charged	3,42,48	••	3,42,48	••
<b>18</b>	SCIENCE AND TEC	HNOLOGY			
	Revenue -				
	Voted	23,35,54	25,57,08	••	2,21,54
					(2,21,53,575
	Charged	••	••	••	••
	Capital -				
	Voted	••	••	••	••
	Charged	••	••	••	••
49	SPORTS AND YOUT	TH SERVICES			
	Revenue -				
	Voted	3,57,33,49	3,33,45,49	23,88,00	• •
	Charged	••	••	••	••
	Capital -				
	Voted	41,00,00	36,66,00	4,34,00	••
	Charged	••	••	• •	••

Number and name of grant or appropriation		Total grant or	Expenditure	Expenditure compared with total grant or appropriation	
		appropriation		Saving	Excess
	(1)	(2)	(3)	(4)	(Actual Excess in ₹
			(₹ in thousand)	,	(*)
<b>50</b>	SUNDERBAN AFFA	IRS			
	Revenue -				
	Voted	2,98,66,00	2,39,01,53	59,64,47	• •
	Charged	••	••	••	••
	Capital -				
	Voted	1,00,00,00	47,10,26	52,89,74	••
	Charged	••	••	••	••
51	TECHNICAL EDUC	ATION AND TRAINI	NG		
	Revenue -				
	Voted	4,42,22,71	3,11,75,85	1,30,46,86	••
	Charged	••	••	••	• •
	Capital -				
	Voted	4,51,78,65	3,10,97,64	1,40,81,01	••
	Charged	• •	••	••	••
52	TOURISM				
	Revenue -				
	Voted	93,94,72	75,20,46	18,74,26	••
	Charged	••	••	••	• •
	Capital -				
	Voted	2,36,00,00	50,56,01	1,85,43,99	••
	Charged	••	••	• •	• •
53	TRANSPORT				
	Revenue -				
	Voted	9,14,16,82	9,11,31,69	2,85,13	••
	Charged	••	••	••	••
	Capital -				
	Voted	4,25,22,73	3,53,09,32	72,13,41	• •
	Charged	••	••	••	• •
54	URBAN DEVELOPN	IENT			
	Revenue -				
	Voted	11,13,33,98	9,09,84,64	2,03,49,34	••
	Charged	••	••	• •	••
	Capital -	16 10 04 25	11.24.00	1 80 10 1=	
	Voted	16,10,04,21	11,36,90,54	4,73,13,67	• •
	Charged	••	••	••	••

Number and name of grant or appropriation		or appropriation or		Expenditure compared with total grant or appropriation	
		appropriation		Saving	Excess (Actual Excess in ₹
	(1)	(2)	(3)	(4)	(Actual Excess III \ (5)
			(₹ in thousand)		
55	WATER RESOURCE DEVELOPMENT	ES INVESTIGATION	&		
	Revenue -				
	Voted	4,92,85,67	4,14,53,81	78,31,86	••
	Charged	••	••	••	
	Capital -				
	Voted	9,87,84,53	6,21,60,96	3,66,23,57	• •
	Charged	• •	••		
56	WOMEN DEVELOP	MENT AND SOCIAL	L WELFARE		
	Revenue -				
	Voted	10,37,85,10	11,71,46,58		1,33,61,48 (1,33,61,48,207
	Charged	••		••	••
	Capital -				
	Voted	30,00,00	8,44,08	21,55,92	••
	Charged	• •			
57	BIO-TECHNOLOGY	•			
	Revenue -				
	Voted	16,40,54	4,72,05	11,68,49	••
	Charged	••	••		
	Capital -				
	Voted	4,40,00	••	4,40,00	••
	Charged	• •			
58	PASCHIMANCHAL	UNNAYAN AFFAIR	$\mathbf{S}$		
	Revenue -				
	Voted	2,82,99,74	2,41,14,94	41,84,80	
	Charged	••	••	••	
	Capital -				
	Voted	90,00,00	83,31,24	6,68,76	
	Charged			• •	••

	ber and name of grant or appropriation	Total grant or	Expenditure		e compared with or appropriation
		appropriation		Saving	Excess
	(1)	(2)	(3)	(4)	(Actual Excess in ₹
			(₹ in thousand)		, ,
<b>59</b>	SELF-HELP GROU	PS & SELF-EMPLOY	MENT		
	Revenue -				
	Voted	4,41,18,42	4,22,27,82	18,90,60	••
	Charged	••	• •	• •	••
	Capital -				
	Voted	40,00,00	32,91,20	7,08,80	••
	Charged	••	••	••	
60	CIVIL DEFENCE				
	Revenue -				
	Voted	3,64,70,50	3,10,45,19	54,25,31	••
	Charged	••	••	• •	••
	Capital -				
	Voted	18,25,10	9,84,38	8,40,72	••
	Charged	••			
61	CHIEF MINISTER'S	<b>OFFICE</b>			
	Revenue -				
	Voted	4,08,90	2,70,48	1,38,42	••
	Charged	••	••	••	••
	Capital -				
	Voted	••	••	••	••
	Charged		••		
62	NORTH BENGAL D	EVELOPMENT			
	Revenue -				
	Voted	1,05,05,46	10,70,45	94,35,01	
	Charged	••	••	••	
	Capital -				
	Voted	5,50,00,00	4,40,20,26	1,09,79,74	• •
	Charged	••	••	• •	
63		PROGRAMME IMPL	<b>EMENTATION</b>		
	Revenue -				
	Voted	99,81,66	39,79,21	60,02,45	••
	Charged	••	••		
	Capital -				
	Voted	3,10,00	2,23,62	86,38	• •

Number and name of grant or appropriation		Total grant or	Expenditure		re compared with or appropriation	
		appropriation		Saving	Excess (Actual Excess in ₹)	
	(1)	(2)	(3)	(4)	(5)	
			(₹ in thousand)			
64	CHILD DEVELOPM	ENT				
	Revenue -					
	Voted	28,49,63,25	24,64,49,26	3,85,13,99	••	
	Charged	• •	••	••	••	
	Capital -					
	Voted	1,22,29,80	2,64,33	1,19,65,47	••	
	Charged	••	••	••	••	
<b>65</b>	TRIBAL DEVELOPN	MENT				
	Revenue -					
	Voted	5,73,64,15	4,86,78,90	86,85,25	••	
	Charged	••	••	••	••	
	Capital -					
	Voted	51,49,93	7,94,87	43,55,06	••	
	Charged	••	••	••	••	
66	SERICULTURE					
	Revenue -					
	Voted	1,97,12,68	91,61,54	1,05,51,14	••	
	Charged	76	••	76	••	
	Capital -					
	Voted	1,50,00	75,79	74,21	••	
	Charged	••	••	••		
67	PUBLIC ENTERPRI RECONSTRUCTION		AL			
	Revenue -					
	Voted	8,69,06	5,67,40	3,01,66	••	
	Charged	••	••	••	••	
	Capital -					
	Voted	74,72,51	65,01,58	9,70,93	••	
	Charged		••			

mber and name of grant or appropriation	opriation or			re compared with or appropriation
(1)	appropriation	(2)	Saving	Excess (Actual Excess in ₹)
(1)	(2)	(3)	(4)	(5)
		(₹ in thousand)		
Total -				
Voted -				
Revenue:	10,58,61,64,50	9,69,95,91,78	1,08,71,11,06	20,05,38,34
				(20,05,38,33,367)
Capital :	2,22,41,57,17	1,52,01,11,04	74,54,63,75	4,14,17,62
				(4,14,17,61,796)
Total : Voted	12,81,03,21,67	11,21,97,02,82	1,83,25,74,81	24,19,55,96
				(24,19,55,95,163)
Charged -				
Revenue:	2,50,81,20,63	2,35,59,35,88	15,22,71,05	86,30
				(86,30,267)
Capital:	3,92,64,47,18	2,01,80,66,54	1,90,84,33,36	52,72
				(52,71,635)
Total : Charged	6,43,45,67,81	4,37,40,02,42	2,06,07,04,41	1,39,02
				(1,39,01,902)
Grand Total :	19,24,48,89,48	15,59,37,05,24	3,89,32,79,22	24,20,94,98
				(24,20,94,97,065)

#### 2015-2016

The excesses over the following voted grants require regularisation:-

#### **Revenue Portion**

Number and Name of the grant

- 5 AGRICULTURE
- 7 BACKWARD CLASSES WELFARE
- 21 FOOD AND SUPPLIES
- 24 HEALTH AND FAMILY WELFARE
- HOME
- 35 LABOUR
- 45 PUBLIC HEALTH ENGINEERING
- 48 SCIENCE AND TECHNOLOGY
- 56 WOMEN DEVELOPMENT AND SOCIAL WELFARE

#### **Capital Portion**

Number and Name of the grant

- 40 PANCHAYAT AND RURAL DEVELOPMENT
- 43 POWER AND NON-CONVENTIONAL ENERGY SOURCES

The excesses over the following charged appropriations require regularisation:-

#### **Revenue Portion**

Number and Name of the grant

- 12 PLANNING
- 27 HOME

#### **Capital Portion**

Number and Name of the grant

- 25 PUBLIC WORKS
- 27 HOME

#### 2015-2016

The expenditure shown in the summary of Appropriation Accounts does not include ₹ 17,16 thousand spent out of advances from the Contingency Fund which was not recouped to the Fund till the close of the year. Details of expenditure incurred are furnished below:-

Sl. No.	Major Head	Grant / Appropriation l	No.	Amount of advance sanctioned	Date of Sanction	Expenditure from the advance	Date of recoupment of advance in the subsequent year
					(₹ in thousand)		
1	5054 Capital Out and Bridges	lay on Roads	25	16,11	13.02.2015	16,11	Not yet recouped
2	5054 Capital Out and Bridges	lay on Roads	25	80	18.02.2016	80	Not yet recouped
		Total - 5	5054	16,91		16,91	
3	4700 Capital Outla Irrigation	lay on Major	32	25	18.03.2016	25	Not yet recouped
		Total - 4	4700	25		25	_
		Grand To	tal :	17,16		17,16 *	

<sup>\*</sup> Amounts of advances drawn from the Contingency Fund during the year 2014-2015 and 2015-2016 but remained un-recouped till the close of the year.

#### 2015-2016

As the grants and appropriations are for the gross amounts required for expenditure, the expenditure figures shown against them do not include recoveries which are adjusted in the accounts in reduction of expenditure. The net expenditure figures are shown in the Finance Accounts.

The reconciliation between total expenditure according to Appropriation Accounts for the year 2015-2016 and that shown in the Finance Accounts for the year is shown below:-

	Revenue		Ca	pital
			usand)	
Total expenditure according to the Appropriation Accounts	Voted 9,69,95,91,78	Charged 2,35,59,35,88	Voted 1,52,01,11,04	Charged 2,01,80,66,54
Deduct - Total of Recoveries shown in Appendix	17,27,72,57	28,89	19,21,75,16	
Net total expenditure as shown in Statement No. 11 of the Finance Accounts	9,52,68,19,21	2,35,59,06,99	1,32,79,35,88	2,01,80,66,54

The details of the recoveries referred to above are given in Appendix.

#### Certificate of the Comptroller and Auditor General of India

This compilation containing the Appropriation Accounts of the Government of West Bengal for the year ending 31 March 2016 presents the accounts of the sums expended in the year compared with the sums specified in the schedules appended to the Appropriation Acts passed under Articles 204 and 205 of the Constitution of India. The Finance Accounts of the Government for the year showing the financial position along with the accounts of the receipts and disbursements of the Government for the year are presented in a separate compilation.

The Appropriation Accounts have been prepared under my supervision in accordance with the requirements of the Comptroller and Auditor General's (Duties, Powers and Conditions of Service) Act, 1971 and have been compiled from the vouchers, challans and initial and subsidiary accounts rendered by the treasuries, offices, and departments responsible for the keeping of such accounts functioning under the control of the Government of West Bengal and the statements received from the Reserve Bank of India.

The treasuries, offices, and/or departments functioning under the control of the Government of West Bengal are primarily responsible for preparation and correctness of the initial and subsidiary accounts as well as ensuring the regularity of transactions in accordance with the applicable laws, standards, rules and regulations relating to such accounts and transactions. I am responsible for preparation and submission of Annual Accounts to the State Legislature. My responsibility for the preparation of accounts is discharged through the office of the **Accountant General (A&E)**, **West Bengal**. The audit of these accounts is independently conducted through the office of the **Principal Accountant General & Social Sector Audit)**, **West Bengal** in accordance with the requirements of Articles 149 and 151 of the Constitution of India and the Comptroller and Auditor General's (Duties, Powers and Conditions of Service) Act, 1971, for expressing an opinion on these Accounts based on the results of such audit. These offices are independent organizations with distinct cadres, separate reporting lines and management structure.

The audit was conducted in accordance with the Auditing Standards generally accepted in India. These Standards require that we plan and perform the audit to obtain reasonable assurance that the accounts are free from material misstatement. An audit includes examination, on a test basis, of evidence relevant to the amounts and disclosures in the financial statements.

On the basis of the information and explanations that my officers required and have obtained, and according to the best of my information as a result of test audit of the accounts and on consideration of explanations given, I certify that, to the

best of my knowledge and belief, the Appropriation Accounts read with observations in this compilation give a true and fair view of the accounts of the sums expended in the year ended 31 March 2016 compared with the sums specified in the schedules appended to the Appropriation Act passed by the State Legislature under Articles 204 and 205 of the Constitution of India.

Points of interest arising from study of these accounts as well as test audit conducted during the year or earlier years are contained in my Reports on the Government of West Bengal being presented separately for the year ended 31 March 2016.

( SHASHI KANT SHARMA )

**Comptroller and Auditor General of India** 

Date: 10 January 2017 Place: New Delhi

Section and Major Head		Total grant or appropriation	Actual expenditure (₹ in thousand)	Excess (+) Saving (-)
REVENUE -				
Major Head 2011 Parliament/ State/ U	nion Territory I	Legislatures		
2059 Public Works				
Voted - Original 61	,04,50	61,04,50	42,87,64	(-) 18,16,86
Supplementary Amount surrendered during the year (31 March 2016)	<b>.</b> J			18,26,48
<b>Charged -</b> Original	55,18	55,18	16,19	(-) 38,99
Supplementary Amount surrendered during the year (31 March 2016)	J			37,52
CAPITAL -				
Major Head 4059 Capital Outlay on Pu	ıblic Works			
Voted - Original 13 Supplementary	3,50,00	13,50,00		(-) 13,50,00

#### **Notes and Comments -**

Amount surrendered during

the year (31 March 2016)

#### Revenue (Voted)

- (i) The grant closed with a saving of ₹ 18,16.86 lakh (29.76 per cent of budget provision).
- (ii) Surrender of ₹ 18,26.48 lakh than the available saving of ₹ 18,16.86 lakh proved to be injudicious.

7,50,00

(iii) Similar saving was noticed in the grant during the last five years as under:

	Savin	ıg
Year	Amount	Percentage
	(₹in lakh)	
2014-2015	25,01.85	38.90
2013-2014	30,67.59	44.69
2012-2013	22,74.89	36.20
2011-2012	18,96.74	35.39
2010-2011	8,01.83	18.55

(iv) Saving occurred mainly under:

	Total grant	Actual	Excess (+)
Head	_	expenditure	Saving (-)
		(₹ in lakh)	

#### 2059 Public Works

- 01 Office Buildings
- 051 Construction

#### Non Plan

1. 022 Assembly Secretariat [LA]

O 4,62.00 R (-) 2,04.46 
$$\left.\begin{array}{c} 2,57.54 \end{array}\right.$$
 1,83.19 (-) 74.35

No specific reason for reduction of fund by way of surrender / re-appropriation and final saving have been intimated (July 2016). Similar saving occurred in the sub-head during 2014-2015.

#### 2011 Parliament/ State/ Union Territory Legislatures

- 02 State/Union Territory Legislatures
- 101 Legislative Assembly

#### Non Plan

2. 001 Establishment of the Members of Legislative Assembly [LA]

O 25,52.43 R (-) 9,08.12 
$$+75.83$$

103 Legislative Secretariat

#### Non Plan

3. 001 Assembly Secretariat [LA]

O 
$$30,56.92$$
 R  $(-)6,96.67$   $\left.\begin{array}{ccc} & 23,60.25 & 23,68.21 & +7.96 \end{array}\right.$ 

Though the surrender / re-appropriation of fund in the above sub-heads was anticipated on actual expenditure, no specific reasons have been intimated by the department. Reasons for final excess in the above sub-heads have not been intimated (July 2016). Similar excess occurred in the above sub-heads during 2014-2015.

#### Revenue (Charged)

- (i) The appropriation exhibited saving of ₹38.99 lakh (70.66 per cent of the appropriation) during the year.
- (ii) In view of overall saving of  $\stackrel{?}{\sim}$  38.99 lakh, an amount of  $\stackrel{?}{\sim}$  37.52 lakh was surrendered by the department during the year.
- (iii) Similar saving was exhibited persistently in the previous five years as under:

	Saving		
Year	Amount	Percentage	
	( <b>₹</b> in lakh)		
2014-2015	27.25	54.54	
2013-2014	28.26	66.78	
2012-2013	21.78	65.48	
2011-2012	22.05	68.44	
2010-2011	5.38	12.99	

(iv) Saving occurred mainly under:

	Total	Actual	Excess (+)
Head	appropriation	expenditure	Saving (-)
		(₹ in lakh)	

#### 2011 Parliament/ State/ Union Territory Legislatures

- 02 State/Union Territory Legislatures
- 101 Legislative Assembly

#### Non Plan

4. 001 Establishment of the Members of Legislative Assembly [LA]

$$O = 39.88$$
 R (-) 27.15 12.73 11.27 (-) 1.46

No specific reasons for reduction of fund by way of re-appropriation and final saving have been intimated (July 2016).

#### 2011 Parliament/ State/ Union Territory Legislatures

- 02 State/Union Territory Legislatures
- 103 Legislative Secretariat

#### Non Plan

5. 001 Assembly Secretariat [LA]

$$\left. \begin{array}{ccc} O & 15.30 \\ R & (-) 10.37 \end{array} \right\}$$
 4.93 4.93 ...

No tangible reasons for re-appropriation of fund based on actual expenditure have been intimated (July 2016).

#### Capital (Voted)

- (i) Entire budget provision of ₹ 13,50.00 lakh in the grant was un-utilised.
- (ii) Out of entire budget provision of  $\stackrel{?}{\stackrel{?}{?}}$  13,50.00 lakh, an amount of  $\stackrel{?}{\stackrel{?}{?}}$  7,50.00 lakh (55.56 per cent of total saving) was surrendered by the department during the year.
- (iii) Similar saving was occurred in the grant during last five years as under:

	Sav	ing
Year	Amount	Percentage
	(₹ in lakh)	
2014-2015	11,96.16	99.68
2013-2014	9,28.90	92.89
2012-2013	5,31.32	75.90
2011-2012	5,34.72	81.02
2010-2011	4,85.94	80.99

(iv) Saving occurred mainly under: Actual Excess (+) **Total grant** Saving (-) expenditure Head (₹ in lakh) 4059 Capital Outlay on Public Works 01 Office Buildings 051 Construction Plan STATE PLAN (ANNUAL PLAN & XII TH PLAN) 6. SP058 Legislative Assembly Secretariat [LA] O 13,50.00 6,00.00 (-)6,00.00(-) 7,50.00 R

Reasons for reduction of fund through surrender/ re-appropriation and non-utilisation of residual fund have not been intimated (July 2016).

4

#### Appropriation No. 2 GOVERNOR'S SECRETARIAT (All Charged)

Section and Major Head	Total appropriation	Actual expenditure (₹ in thousand)	Excess (+) Saving (-)
REVENUE -			
Major Head			

President, Vice-President/Governor/ 2012 **Administrator of Union Territories** 

Charged -

Original 10,31,52 8,03,09 (-) 2,28,43 Supplementary

Amount surrendered during the year (31 March 2016)

1,22,74

#### **Notes and Comments-**Revenue (Charged)

- (i) In view of overall saving of  $\stackrel{?}{\checkmark}$  2,28.43 lakh (22.14 per cent of appropriation), supplementary provision of ₹5.78 lakh obtained in March 2016 proved to be unjustified.
- (ii) Out of total saving of ₹ 2,28.43 lakh, an amount of ₹1,22.74 lakh was surrendered by the department during the year.
- (iii) Similar saving occurred persistently in the appropriation during the last five years as under:

	Savin	g
Year	Amount (₹ in lakh)	Percentage
2014-2015	3,40.51	30.98
2013-2014	2,34.01	21.91
2012-2013	2,15.89	22.69
2011-2012	1,75.17	21.99
2010-2011	68.82	10.34

(iv) Saving occurred mainly under:

Head	Total	Actual	Excess (+)
	appropriation	expenditure	Saving (-)
		(₹ in lakh)	

#### 2012 President, Vice-President/Governor/Administrator of Union **Territories**

- 03 Governor / Administrator of Union Territories
- 103 Household Establishment

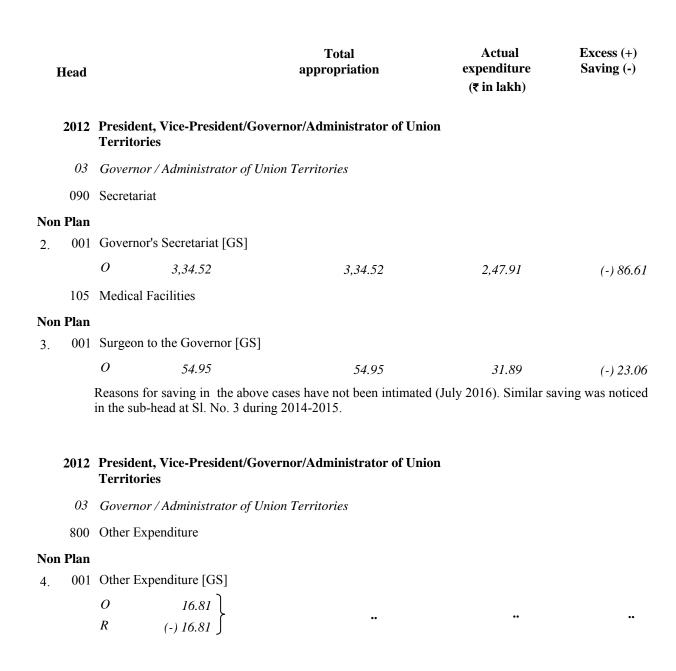
#### Non Plan

001 Governor's (Household) Secretariat [GS]

$$\begin{array}{ccc}
O & & 3,90.07 \\
S & & 5.78 \\
R & & (-)50.36
\end{array} \right\} \qquad 3,45.49 \qquad 3,47.94 \qquad +2.45$$

Augmentation of fund by supplementary provision obtained in March 2016 was stated to be required for payment of salaries. Reasons for surrender of fund and final excess have not been intimated (July 2016).

### Appropriation No. 2 GOVERNOR'S SECRETARIAT



Reasons for surrender of entire fund in the above sub-head have not been intimated (July 2016).

## Appropriation No. 2 GOVERNOR'S SECRETARIAT

Head		appropriation	Actual expenditure (₹ in lakh)	Saving (-)
2012	President, Vice-President/Gov Territories	vernor/Administrator of Unio	on	
03	Governor / Administrator of Ur	nion Territories		
108	Tour Expenses			
Non Plan				
5. 001	Tour Expenses [GS]			
	O = 66.00 $R = (-) 33.63$	32.37	35.31	+2.94

Reasons for withdrawal of fund by way of surrender /re-appropriation and final excess have not been intimated (July 2016).

7

### **Grant No. 3 COUNCIL OF MINISTERS (All Voted)**

Section and Major Head	Total grant	Actual expenditure	Excess (+)
		(₹ in thousand)	Saving (-)

### **REVENUE -**

### **Major Head**

### 2013 Council of Ministers

#### Voted -

Original 29,59,60 Supplementary 1,92,41 31,52,01 22,70,84 (-) 8,81,17 Amount surrendered during the year (31 March 2016)

### **Notes and Comments -**

### Revenue (Voted)

- (i) In view of overall saving of ₹ 8,81.17 lakh (27.96 per cent of budget provision ), supplementary provision of ₹ 1,92.41 lakh obtained in March 2016 proved to be unjustified.
- (ii) No portion of saving of ₹ 8,81.17 lakh was surrendered by the department during the year. Similar saving also noticed in the grant during the last five years as under:

	Savin	g
Year	Amount (₹in lakh)	Percentage
2014-2015	6,20.88	24.65
2013-2014	2,20.07	13.48
2012-2013	2,95.48	22.91
2011-2012	3,10.01	34.98
2010-2011	1,94.35	31.70

(iii) Saving occurred mainly under:

	Total grant	Actual	Excess (+)
Head		expenditure	Saving (-)
		(₹ in lakh)	

#### 2013 Council of Ministers

00

104 Entertainment and Hospitality Expenses

#### Non Plan

1. 001 Entertainment of Dignitaries [IC]

Augmentation of fund through supplementary provision obtained in March 2016 was stated to be required for entertainment of dignitaries. Reasons for non-utilisation of entire fund have not been intimated (July 2016).

## **Grant No. 3 COUNCIL OF MINISTERS**

I	Head	Total grant		otal grant	Actual expenditure (₹ in lakh)	Excess (+) Saving (-)
	2013	Council of 1	Ministers			
	00					
	102	Sumptuary a	and Other Allowances			
Non	Plan					
2.	001	Sumptuary a	and Other Allowances [CE]			
		O	2,50.00	2,50.00	1,71.06	(-) 78.94
	108	Tour Expen	ses			
Non	Plan					
3.	001	Tour Expen	ses [CE]			
		O	2,90.00	2,90.00	99.40	(-) 1,90.60
	800	Other Exper	nditure			
Non	Plan					
4.	001	Other Exper	nditure [CE]			
		O	5,15.60	5,15.60	1,62.72	(-) 3,52.88
			or saving in the above sub-heat the sub-head at Sl. No. 3 since			lar saving was

### Grant No. 4 AGRICULTURAL MARKETING (All Voted)

Section and Major Head	Total grant	Actual expenditure	Excess (+) Saving (-)
		(₹ in thousand)	Saving (-)
REVENUE -			
Major Head			
2401 Crop Husbandry			
2408 Food, Storage and Warehousin	g		
2435 Other Agricultural Programme	es		
3451 Secretariat-Economic Services			
Voted -			
Original 1,07,16,00 Supplementary 4,04,00	1,11,20,00	75,30,77	(-) 35,89,23
_			
Amount surrendered during the year (31 March 2016)			Nil

### **CAPITAL** -

### **Major Head**

- 4401 Capital Outlay on Crop Husbandry
- 4435 Capital Outlay on other Agricultural Programmes
- 6435 Loans for other Agricultural Programmes

### Voted -

Original	1,61,00,00	2,13,00,00	84,06,30	( ) 1 29 02 70
Supplementary	52,00,00	2,13,00,00	84,00,30	(-) 1,28,93,70
Amount surrendered du the year (31 March 2016	•			Nil

### **Notes and Comments -**

### Revenue (Voted)

- (i) In view of overall saving of ₹ 35,89.23 lakh in the grant (32.28 per cent of total saving), supplementary provision of ₹ 4,04.00 lakh obtained in March 2016 proved to be unjustified.
- (ii) No portion of saving of ₹ 35,89.23 lakh was surrendered by the department during the year.
- (iii) Similar persistent saving was noticed in grant during the last three years as under :

	Savi	ıng
Year	Amount (₹ in lakh)	Percentage
2014-2015	5,08.26	9.22
2013-2014	43,59.27	52.17
2012-2013	14,91.00	36.16

(iv) Saving occurred mainly under: Actual Excess (+) **Total grant** expenditure Saving (-) Head (₹ in lakh) 2435 Other Agricultural Programmes 01 Marketing and Quality Control 101 Marketing Facilities Plan STATE PLAN (ANNUAL PLAN & XII TH PLAN) 1 SP005 Scheme for Development of Farm to Market Link Roads [AM] O 6,50.00 7,50.00 5,07.32 (-) 2,42.68 R 1,00.00 Enhancement of fund by way of re-appropriation and final saving in the sub-head have not been intimated (July 2016). 2401 Crop Husbandry 00 800 Other Expenditure Plan STATE PLAN (ANNUAL PLAN & XII TH PLAN) 2 SP009 Additional Central Assistance Scheme under Rastriya Krishi Vikash Yojana (Central Share) (RKVY) [AM] 0 50,00.00 50,00.00 13,26.12 (-) 36,73.88 2435 Other Agricultural Programmes 01 Marketing and Quality Control 101 Marketing Facilities Non Plan 3. 001 Marketing Department [AM] 9,68.91 9,68.91 8,42.28 (-) 1,26.63 789 Special Component Plan for SC Plan STATE PLAN (ANNUAL PLAN & XII TH PLAN) 4. SP001 Scheme for Development of Farm to Market Link Roads [AM] O 3,00.00 3,00.00 1,46.03 (-) 1,53.97 5. SP002 Development of Rural and Primary Markets [AM] O 2,50.00 2,50.00 97.65 (-) 1,52.35 Reasons for saving in the above sub-heads have not been intimated (July 2016). Similar saving was observed in the sub-head at Sl. No. 2 since 2011-2012 and in the sub-head at Sl. No. 3 since 2012-

2013.

]	Head		Total grant	Actual expenditure (₹ in lakh)	Excess (+) Saving (-)
	2435	Other Agricultural Pro	grammes		
	01	Marketing and Quality (	Control		
	101	Marketing Facilities			
	Plan	STATE PLAN (ANNU	AL PLAN & XII TH PLAN)		
6.	SP006	Development of Rural	and Primary Markets [AM]		
		O 6,50.00 R (-) 3,73.71	2,76.29	2,15.22	(-) 61.07
	800	Other Expenditure			
	Plan	STATE PLAN (ANN	UAL PLAN & XII TH PLAN)		
7.	SP008	Agricultural Marketing Farm Produces Market	Information, Publicity and Exhibitioning [AM]		
		O 2,00.00 R (-) 1,00.00	1,00.00	90.39	(-) 9.61
		R (-) 1,00.00	] 1,00.00	70.39	(-) 9.01

Reasons for withdrawal of fund by way of re-appropriation/surrender and final saving in the above sub-heads have not been intimated (July 2016).

(v) Saving mentioned above was partly counter-balanced by excess mainly under:

Head		Total grant	Actual expenditure (₹ in lakh)	Excess (+) Saving (-)
2435	Other Agricultural Prog	rammes		
01	Marketing and Quality Co	ontrol		
800	Other Expenditure			
Plan	STATE PLAN (ANNUA	L PLAN & XII TH PLAN)		
8. SP002	Scheme for Export Promo	tion of Agricultural Commodities [AM	]	
	$\left. \begin{array}{ccc} O & & & 10.00 \\ R & & 4,00.00 \end{array} \right\}$	4,10.00	11,96.38	+ 7,86.38

2408 Food, Storage and Warehousing

02 Storage and Warehousing

800 Other Expenditure

### Plan STATE PLAN (ANNUAL PLAN & XII TH PLAN)

9. SP011 Strengthening and Supervision of Cold Storages [AM]

O 1,00.00 1,00.00 7,19.93 + 6,19.93

Enhancement of fund by way of re-appropriation and final excess have not been intimated (July 2016).

Reasons for excess have not been intimated (July 2016). Similar excess was occurred in the sub-head during 2014-2015.

### Capital (Voted)

(i) In view of overall saving of ₹ 1,28,93.70 lakh in the grant (60.53 per cent of total saving), supplementary provision of ₹ 52,00.00 lakh obtained in March 2016 proved to be unjustified.

(ii) No portion of saving of ₹ 1,28,93.70 lakh was surrendered by the department during the year.

		(iii) Savir	ng occurred mainly	y under :		
	Head			Total grant	Actual expenditure (₹ in lakh)	Excess (+) Saving (-)
	4401	Capital O	utlay on Crop Hu	usbandry		
	00					
	104	Agricultur	al Farms			
	Plan	STATE P	LAN (ANNUAL	PLAN & XII TH PLAN)		
10.	SP013	Scheme ui	nder Rastriya Krisi	hi Vikash Yojana (State Share) RKVY	Y	
		S	25,00.00	25,00.00	24,07.50	(-) 92.50
		providing a		supplementary provision in March 2 state share of Rastriya Krishi Vikasled (July 2016).		
		Capital O	utlay on Crop Hu	ısbandry		
	00 104	Agricultura	al Farms			
	Plan	STATE P	LAN (ANNUAL 1	PLAN & XII TH PLAN)		
11.	SP003	Schemes u	nder RKVY(Centi	ral Share) (RKVY) [AM]		
		О	50,00.00	50,00.00	21,76.01	(-) 28,23.99
	4435	Capital O	utlay on other Ag	gricultural Programmes		
	01	Marketing	and Quality Contr	rol		
	101	Marketing	facilities			
	Plan	STATE P	LAN (ANNUAL 1	PLAN & XII TH PLAN)		
12.	SP005	Developme	ent of Regulated M	Markets [AM]		
		O	5,50.00	5,50.00	3,41.71	(-) 2,08.29

# 14. SP004 Infrastructural Facilities for Agricultural Marketing Programme

Plan STATE PLAN (ANNUAL PLAN & XII TH PLAN)

13. SP007 Infrastructural Facilities for Agricultural Marketing Programme

under RIDF (RIDF) [AM]

789 Special component plan for SC

60,00.00

O

under RIDF (RIDF) [AM]

O 30,00.00 30,00.00 1,27.26 (-) 28,72.74

60,00.00

2,54.53

(-) 57,45.47

Actual

Excess (+)

**Total grant** expenditure Saving (-) Head (₹ in lakh) 796 Tribal Areas Sub-Plan Plan STATE PLAN (ANNUAL PLAN & XII TH PLAN) 15. SP005 Infrastructural Facilities for Agricultural Marketing Programme under RIDF (RIDF) [AM] 10,00.00 O 10,00.00 42.42 (-)9,57.58

> Reasons for saving in the above sub-heads have not been intimated (July 2016). Similar saving was noticed in the sub-head at Sl. No. 11 since 2009-2010 and in Sl. Nos. 13, 14 and 15 during 2014-2015.

### **Grant No. 5 AGRICULTURE (All Voted)**

Section and Major Head	Total grant	Actual expenditure (₹ in thousand)	Excess (+) Saving (-)
REVENUE- Major Head  2235 Social Security and Welfare  2236 Nutrition  2401 Crop Husbandry  2402 Soil and Water Conservation  2415 Agricultural Research and Education  2551 Hill Areas  3451 Secretariat-Economic Services			
Voted - Original 14,26,38,44 Supplementary 2,82,63,96 Amount surrendered during the year (31 March 2016)	17,09,02,40	17,10,78,06	+1,75,66 Nil

### **CAPITAL** -

### **Major Head**

## 4401 Capital Outlay on Crop Husbandry

### 4415 Capital Outlay on Agricultural Research and Education

### Voted -

8 02 00 00	4,02,77,79 (-) 3,99,22,21
	7,02,77,77 (-) 3,77,22,21
	Nil
	,00 } 8,02,00,00

### **Notes and Comments -**

### Revenue (Voted )

- (i) Expenditure exceeded the grant by  $\ref{1,75.66}$  lakh (actual excess :  $\ref{1,75,66,477}$ ); the excess requires regularisation.
- (ii) In view of excess of ₹ 1,75.66 lakh in the grant supplementary provision of ₹ 2,82,63.96 lakh proved insufficient.

(iii) Excess occurred mainly under:

	<b>Total grant</b>	Actual	Excess (+)
Head		expenditure	Saving (-)
		(₹ in lakh)	

#### 2401 Crop Husbandry

00

110 Crop Insurance

#### Plan STATE PLAN (ANNUAL PLAN & XII TH PLAN)

1. SP001 Crop Insurance Scheme [AG]

Augmentation of fund by supplementary provision obtained in March 2016 was stated to be required for providing fund for implementation of Crops Insurance Scheme. Further enhancement of fund was made by way of re-appropriation by reduction of fund under the sub-heads at Sl. Nos. 84 & 85. Reasons for final excess have not been intimated (July 2016).

### 2401 Crop Husbandry

00

111 Agricultural Economics and Statistics

### Plan CENTRAL SECTOR ( NEW SCHEMES)

2. CN002 Improvement of Agricultural Statistics (IAS)

S	1,55.00	1,55.00	2,41.74	+86.74

Creation of fund by supplementary provision obtained in March 2016 was stated to be required for providing additional fund for improvement of Agricultural Statistics. Reasons for final excess in the above sub-head have not been intimated (July 2016).

I	Head			Total grant	Actual expenditure (₹ in lakh)	Excess (+) Saving (-)	
	2401	Crop Husba	ndry				
	00						
	108	Commercial	Crops				
Non	Plan						
3.	003	Jute Develop	oment [AG]				
		O	2,73.96	2,73.96	3,83.54	+1,09.58	
	109	Extension an	d Farmer's Training				
Non	Plan						
4.	004	Intensive Ag	ricultural Programme [AG]				
		O	5,70.14	5,70.14	8,87.56	+3,17.42	
			AN (ANNUAL PLAN & XII				
5. \$	SP015	_	Information Publicity-Cum D	1 -	-		
			10,00.00	10,00.00	11,05.19	+1,05.19	
	800	Other Expen	diture				
			AN (ANNUAL PLAN & XII	•			
6. \$	SP008		Farmers in Case of Natural				
		O	3,00.00	3,00.00	5,00,00.00	+4,97,00.00	
	2415	Agricultural	Agricultural Research and Education				
	01	Crop Husbar	ndry				
	004	Research					
Non	Plan						
7.	008	Assistance to Council [AG	Research Projects Adopted b	by Adaptive Research			
		O	21.78	21.78	1,34.02	+1,12.24	

Reasons for excess in the above sub-heads have not been intimated (July 2016).

Head	Total g	rant Actual expenditure (₹ in lakh)	Excess (+) Saving (-)
2401	Crop Husbandry		
00			
105	Manures and Fertilizers		
Plan	STATE PLAN (ANNUAL PLAN & XII TH PLA	ΔN)	
	National Mission on Sustainable Agriculture (State (OCASPS) [AG]	Share)	
		3,57.45	+3,57.45
9. SP018	National e-Governance Plan in Agriculture (NeGP-Share) (OCASPS) [AG]	A) (Central	
GP010	N. C.	• 1,39.04	+1,39.04
10. SP019	National e-Governance Plan in Agriculture (NeGP-Share)	A) (State	
	•	. 1,39.04	+1,39.04
108	Commercial Crops		
	STATE PLAN (ANNUAL PLAN & XII TH PLA		
11. SP034	National Food Security Mission (State Share) (OCA	ASPS) [AG]	
		. 21,17.64	+21,17.64
109	Extension and Farmer's Training		
Plan	STATE PLAN (ANNUAL PLAN & XII TH PLA	AN)	
12. SP032	Central Assistance to Scheme under Stream-II of R Vikash Yojana (State Share) (OCASPS) (RKVY) [	-	
		• 57,90.83	+57,90.83
113	Agricultural Engineering		
Plan	CENTRAL SECTOR ( NEW SCHEMES)		
13. CN003	Sub-Mission on Agricultural Mechanization (SMA	M) (OCASPS)	
	[AG]	3,81.48	+3,81.48
Plan	STATE PLAN (ANNUAL PLAN & XII TH PLA	AN)	
14. SP005	National Mission on Agriculture Extension and Tec Share)	chnology (State 17,15.03	+17,15.03
15. SP007	Sub-Mission on Agricultural Mechanization (SMA (State Share) [AG]	M) (OCASPS) . 2,95.10	+2,95.10
789	Special Component Plan for SC	,	,
	CENTRAL SECTOR ( NEW SCHEMES) Special Programme for Food Grain Production	. 1,27.56	+1,27.56
Plan	STATE PLAN (ANNUAL PLAN & XII TH PLA		,
17. SP059	National Food Security Mission (State Share) (OCA	ASPS) [AG] 10,13.64	+10,13.64
18. SP062	National Mission for Sustainable Agriculture (Cent (OCASPS) [AG]	ral Share)	
		1,63.76	+1,63.76

	Head	7	Total grant	Actual expenditure (₹ in lakh)	Excess (+) Saving (-)
19.	SP065	National Mission on Agriculture Extension a Share) (OCASPS) [AG]	and Technology (State		
20.	SP066	National Mission on Agriculture Extension a (Central Share) (OCASPS) [AG]	and Technology	5,06.49	+5,06.49
	796	Tribal Areas Sub-Plan		6,15.35	+6,15.35
21		STATE PLAN (ANNUAL PLAN & XII T National Food Security Mission (State Share			
21.	51 0 15	Thursday Francisco (State Share	••	1,82.25	+1,82.25
	2402	<b>Soil and Water Conservation</b>			
	00				
	102	Soil Conservation			
	Plan	STATE PLAN (ANNUAL PLAN & XII T	H PLAN)		
22.		Integrated Watershed Management Program Share)			
			••	7,69.85	+7,69.85
	789	Special Component Plan for SC			
	Plan	STATE PLAN (ANNUAL PLAN & XII T	H PLAN)		
23.	SP005	Integrated Watershed Management Program Share) ( OCASPS) [AG]	me (IWMP) (Central		
			••	2,30.15	+2,30.15
		Reasons for incurring expenditure without bu (July 2016). Items at Sl. No. 8, 9, 10, 11, 17 a			en intimated
	2415	<b>Agricultural Research and Education</b>			
	01	Crop Husbandry			
	277	Education			
No	n Plan				
24.	001	Bidhan Chandra Krishi Viswavidyalaya [AC	<del>3</del> ]		
		O 94,68.40 R (-) 92.93	93,75.47	1,02,12.21	+8,36.74

Reduction of fund through re-appropriation was required to provide additional fund in the sub-head at Sl. No. 25. Reasons for final excess have not been intimated (July 2016).

Head		Total grant	Actual expenditure (₹ in lakh)	Excess (+) Saving (-)	
25. 005	Uttar Banga Krishi Viswavidyalaya [AG]				
	O 21,03.27 R 92.93	21,96.20	33,71.75	+11,75.55	
	Enhancement of fund by way of re-appropriation was made by reduction of fund from the sub-head at Sl. No 24. Reasons for final excess have not been intimated (July 2016).				
Head	(iv) Saving occurred mainly under:	Total grant	Actual expenditure (₹ in lakh)	Excess (+) Saving (-)	
2401	Crop Husbandry				
00					
	Extension and Farmer's Training				
	an STATE PLAN (ANNUAL PLAN & XII TH PLAN)  31 Additional Central Assistance Scheme under Stream-II of Rashtriya Krishi Bikash Yojana (Central Share) (OCASPS) (RKVY) [AG]				
	O 2,30,00.00 S 1,20,00.00	3,50,00.00	59,33.29	(-) 2,90,66.71	

Augmentation of fund by supplementary provision obtained in March 2016 was stated to be required for providing additional fund for Central and State Share under Central Assistance Scheme under Stream-II of Rashtriya Krishi Bikash Yojana. Reasons for saving in the above case have not been intimated (July 2016).

	Head		Total grant	Actual expenditure (₹ in lakh)	Excess (+) Saving (-)
	2401	Crop Husbandry			
	00				
	108	Commercial Crops			
	Plan	STATE PLAN (ANNUAL PLAN	& XII TH PLAN)		
27.	SP039	Paramparagat Krishi Vikas Yojana Share)	(PKVY) under NMSA (State		
		S 4,00.00	4,00.00	59.58	(-) 3,40.42
28.	SP040	Paramparagat Krishi Vikas Yojana Share)	(PKVY) under NMSA (Central		
		S 6,00.00	6,00.00	74.13	(-) 5,25.87
	789	Special Component Plan for SC			
	Plan	STATE PLAN (ANNUAL PLAN	& XII TH PLAN)		
29.	SP067	Central Assistance to Scheme unde Vikash Yojana (Central Share) (OC			
		S 1,00,00.00	1,00,00.00	4,89.30	(-) 95,10.70
30.	SP075	National Mission for Sustainable A (OCASPS) [AG]	griculture (State Share)		
		S 3,33.00	3,33.00	1,06.50	(-) 2,26.50
	796	Tribal Areas Sub-Plan			
	Plan	STATE PLAN (ANNUAL PLAN	& XII TH PLAN)		
31.	SP059	National Mission for Sustainable A (OCASPS) [AG]	griculture (State Share)		
		S 3,34.00	3,34.00	24.56	(-) 3,09.44
32.	SP062	National Mission on Agriculture Ex (NMAET) (State Share)	xtension & Technology		
		S 8,21.00	8,21.00	1,21.12	(-) 6,99.88
33.	SP063	National Mission on Agriculture Ex (NMAET) (Central Share)	xtension & Technology		
		S 12,30.00	12,30.00	1,47.16	(-) 10,82.84

Creation of fund by supplementary provision obtained in March 2016 was stated to be required for providing additional fund for (i) Central & State share under Paramparagat Krishi Vikas Yojona (PKVY) under NMSA, (ii) Central & State share under Central Assistance Scheme under Stream-II of Rashtriya Krishi Bikash Yojana, (iii) State share under National Mission on Sustainable Agriculture & (iv) Central & State Share under National Mission on Agriculture Extension & Technology (NMAET). Reasons for final saving in the above cases have not been intimated (July 2016).

Head		Total grant	Actual expenditure (₹ in lakh)	Excess (+) Saving (-)
2402	Soil and Water Conservation			
00				
789	Special Component Plan for SC			
Plan	STATE PLAN (ANNUAL PLAN & X	II TH PLAN)		
34. SP006	Integrated Watershed Management Prog Share) ( OCASPS) [AG]	gramme (IWMP) (State		
	S 10,00.00	10,00.00	2,30.15	(-) 7,69.85
	Creation of fund by supplementary proproviding additional fund towards S Programme (JWMP). Reasons for saving	State share for implem	entation of Waters	shed Management
	Crop Husbandry			
00	ni , n , , , ;			
	Plant Protection			
	STATE PLAN (ANNUAL PLAN & X) Biocontrol Laboratory [AG]	II TH PLAN)		
JJ. BI 003	O 1,50.00	1,50.00		(-) 1,50.00
109	Extension and Farmer's Training	1,50.00		( ) 1,50.00
	STATE PLAN (ANNUAL PLAN & X	II TH PLAN)		
	Distribution of Improved High Yielding and Other Inputs through Demonstration	/Hybrid Varieties of Seed	S	
	O 1,00.00	1,00.00	••	(-) 1,00.00
37. SP027		for Extension Reforms [A	G]	
	O 50,00.00	50,00.00	••	(-) 50,00.00
113	Agricultural Engineering			
	STATE PLAN (ANNUAL PLAN & X			
38. SP003	Integrated Sub-Mission Agricultural Me	, , , , ,	G]	
	O 25,00.00	25,00.00	••	(-) 25,00.00
789	Special Component Plan for SC			
	STATE PLAN (ANNUAL PLAN & X			
39. SP021	Distribution of Improved High Yeilding and Other Inputs through Demonstration		S	
	O 1,00.00	1,00.00	••	(-) 1,00.00

Head			Total grant	Actual expenditure (₹ in lakh)	Excess (+) Saving (-)
796	Tribal Area	as Sub-Plan			
Plan	STATE P	LAN (ANNUAL PLAN & X	(II TH PLAN)		
40. SP023		n of Improved High Yielding, nputs through Demonstration		s	
	O	1,00.00	1,00.00	••	(-) 1,00.00
2415	Agricultura	al Research and Education			
01	Crop Husba	andry			
004	Research				
Non Plan					
41. 010	Potato Rese	earch and Development [AG]			
	O	1,34.40	1,34.40	••	(-) 1,34.40
		AN (ANNUAL PLAN & XI			
42. SP001		Survey of Micro-Nutrient St			
0.2	0	3,00.00	3,00.00	••	(-) 3,00.00
02		uter Conservation			
004	Research				
		AN (ANNUAL PLAN & XI			
43. SP001	Scheme for [AG]	Establishment of Soil Conse	rvation Research Station		
	О	1,50.00	1,50.00	••	(-) 1,50.00
2551	Hill Areas				
60	Other Hill A	Areas			
191	Assistance t	to Darjeeling Gorkha Autono	mous Hill Council		
		AN (ANNUAL PLAN & XI			
		Sector [AG]			
	O	1,00.00	1,00.00		(-) 1,00.00
	Reasons for	non-utilisation of entire buc	lgeted fund in the above	sub-heads have not be	een intimated

(July 2016).

]	Head		Total grant	Actual expenditure (₹ in lakh)	Excess (+) Saving (-)
	2235	Social Security and Welfare			
	60	Other Social Security and Welfare Pro	ogrammes		
	102	Pensions under Social Security Schem	nes		
Non	Plan				
45.	002	Grant of Old-Age Pension to Margina Agricultural Labourers [AG]	l Farmers, Sharecroppers an	nd	
		O 68,71.61	68,71.61	55,16.68	(-) 13,54.93
	• • • • • • • • • • • • • • • • • • • •				
		Crop Husbandry			
	00				
		Direction and Administration			
	Plan	Superintendence [AG]			
46.	002		21 44 07	20.45.00	() 2 00 00
47.	005	O 31,44.87 World Bank Project on Agricultural E of Agricultural Extension and Research		28,45.99 t	(-) 2,98.88
		O 1,05,70.06	1,05,70.06	67,64.47	(-) 38,05.59
	103	Seeds		•	.,
Non	Plan				
48.	002	Establishment of Jute Seed Multiplica Goaltore [AG]	tion Farms at Bhajanghat a	nd	
		O 5,27.79	5,27.79	4,46.78	(-) 81.01
		STATE PLAN (ANNUAL PLAN &		1	
49.	SP001	Modernisation and Development of A		-	
50	SP002	O 1,50.00 Strengthening of a State Seed Certific	1,50.00 ation Agencies [AG]	50.62	(-) 99.38
30.	31 002	O 1,50.00	1,50.00	37.69	(-) 1,12.31
51.	SP003	Development of Seed Testing Laborat		31.07	(-) 1,12.31
		O 1,50.00	1,50.00	14.06	(-) 1,35.94
	104	Agricultural Farms			
Non	Plan				
52.	001	Experimental Farms [AG]			
		O 71,22.86	71,22.86	64,63.80	(-) 6,59.06

Head		Total grant	Actual expenditure (₹ in lakh)	Excess (+) Saving (-)
105	Manures and Fertilizers		,	
Plan	STATE PLAN (ANNUAL PLAN	N & XII TH PLAN)		
53. SP012	Infrastructure Development of Soil [AG]	and Fertiliser Testing Facility		
	O 2,00.00	2,00.00	10.25	(-) 1,89.75
54. SP015	Soil Testing and Universalisation of	f Soil Health Card [AG]		
	O 7,00.00	7,00.00	11.10	(-) 6,88.90
55. SP017	National Mission on Sustainable Ag (OCASPS) [AG]	griculture (Central Share)		
	O 50,00.00	50,00.00	7,92.59	(-) 42,07.41
107	Plant Protection			
Non Plan				
56. 001	Plant Protection including Control of Quality Control of Pesticides [AG]	of Wild Animals as well as		
	O 11,79.98	11,79.98	7,56.55	(-) 4,23.43
	STATE PLAN (ANNUAL PLAN			
57. SP008	Bio-Village Demonstration Camp [	AG]		
	O 2,00.00	2,00.00	97.33	(-) 1,02.67
108	Commercial Crops			
Plan	STATE PLAN (ANNUAL PLAN	& XII TH PLAN)		
58. SP031	Integrated Scheme for Oilseeds, Pu (ISOPOM) [C:S-75:25] (State Share			
	O 10,00.00	10,00.00	4,41.92	(-) 5,58.08
59. SP035	National Food Security Mission (Co	entral Share) (OCASPS) [AG]		
	O 35,00.00	35,00.00	21,21.33	(-) 13,78.67
60. SP036	National Oilseed and oil Palm Miss [AG]			
	O 20,00.00	20,00.00	4,88.22	(-) 15,11.78
109	Extension and Farmer's Training			
Non Plan				
61. 006	Agricultural Training Centres Inclu	ding Farmer's Training [AG]		
	O 8,51.49	8,51.49	7,70.51	(-) 80.98
111	Agricultural Economics and Statisti	ics		
Non Plan				
62. 008	West Bengal Agricultural Extension Creation of a Monitoring and Evalu			
	O 2,99.26	2,99.26	1,96.90	(-) 1,02.36
	STATE PLAN (ANNUAL PLAN Schome for Development of Agricu			
63. SP013	Scheme for Development of Agriculation of the State [AG]	-		/> <del>-</del>
	O 3,00.00	3,00.00	23.42	(-) 2,76.58

]	Head		Total grant	Actual expenditure (₹ in lakh)	Excess (+) Saving (-)
	113	Agricultural Engineering			
	Plan	STATE PLAN (ANNUAL PLAN & X	XII TH PLAN)		
64.	SP006	National Mission on Agriculture Exten (Central Share)(OCASPS) [AG]	sion and Technology		
		O 50,00.00	50,00.00	27,30.35	(-) 22,69.65
	789	Special Component Plan for SC			
	Plan	STATE PLAN (ANNUAL PLAN & X	XII TH PLAN)		
65.	SP043	Integrated Scheme for Oilseeds, Pulses	, Oil Palm and Maize [AG]		
		O 8,00.00	8,00.00	1,78.21	(-) 6,21.79
66.	SP045	Bio-Village Demonstration Camp [AG	]		
		O 2,00.00	2,00.00	1,02.67	(-) 97.33
67.	SP060	National Food Security Mission (Centr	al Share) (OCASPS) [AG]		
		O 15,00.00	15,00.00	10,14.78	(-) 4,85.22
68.	SP061	National Oil Seed and Oil Palm Missio (OCASPA) [AG]	on (Central Share)		
		O 10,00.00	10,00.00	1,82.10	(-) 8,17.90
69.	SP064	Sub-Mission on Agricultural Mechaniz (OCASPS) [AG]	cation (SMAM) (State Share	e)	
		O 15,00.00	15,00.00	1,39.34	(-) 13,60.66
	796	Tribal Areas Sub-Plan			
	Plan	STATE PLAN (ANNUAL PLAN & Y	XII TH PLAN)		
70.	SP034	Integrated Scheme for Oilseeds, Pulses	, Oilpalm and Maize [AG]		
		O 7,00.00	7,00.00	32.47	(-) 6,67.53
71.	SP046	National Food Security Mission (Centr	al Share) (OCASPS) [AG]		
		O 15,00.00	15,00.00	1,82.61	(-) 13,17.39
72.	SP047	National Oilseed and Oil Palm Mission [AG]	(Central Share) (OCASPS	)	
		O 10,00.00	10,00.00	30.94	(-) 9,69.06
73.	SP050	Sub-Mission on Agricultural Mechaniz (OCASPS) [AG]	cation (SMAM) (State Share	e)	
		O 15,00.00	15,00.00	27.66	(-) 14,72.34
	2402	<b>Soil and Water Conservation</b>			
	00				
	101	Soil Survey and Testing			
	Plan	STATE PLAN (ANNUAL PLAN & Y	XII TH PLAN)		
74.	SP003	Establishment of Central Remote Sensi Introducing Remote Sensing Technique		]	
		O 5,00.00	5,00.00	3,55.27	(-) 1,44.73

Head			Total grant	Actual expenditure (₹ in lakh)	Excess (+) Saving (-)
102	Soil Conse	rvation			
Plan	STATE PI	LAN (ANNUAL PLAN & XI	II TH PLAN)		
/5. SF014		ation of Integrated Watershed e (IWMP) (State Share 90:10)			
	O	50,00.00	50,00.00	8,80.39	(-) 41,19.61
2415	Agricultur	ral Research and Education			
01	Crop Husb	andry			
004	Research				
Non Plan					
76. 001	_	al Experiments and Research [	[AG]		
701	0	8,43.86	8,43.86	7,32.49	(-) 1,11.37
		LAN (ANNUAL PLAN & XI to Research Projects Adopted	ŕ	arah	
//. SF000	Council [A		T by Adaptive Resea	aicii	
	O	3,00.00	3,00.00	4.25	(-) 2,95.75
277	Education				
Plan	STATE PL	LAN (ANNUAL PLAN & XI	II TH PLAN)		
78. SP001		ent of Agricultural Education a alaya and Other Universities [		Krishi	
	O	20,00.00	20,00.00	1,58.03	(-) 18,41.97
79. SP003	Uttar Bang	a Krishi Viswavidyalaya [AG	]		
	O	12,00.00	12,00.00	36.33	(-) 11,63.67
789	Special Con	mponent Plan for SC			
Plan	STATE PL	LAN (ANNUAL PLAN & XI	II TH PLAN)		
80. SP001		ent of Agricultural Education a alaya and other Universities [A		Krishi	
	O	15,00.00	15,00.00	78.25	(-) 14,21.75
81. SP002	Uttar Bang	a Krishi Viswavidyalaya [AG	]		
	O	8,00.00	8,00.00	11.44	(-) 7,88.56

Head			Total grant	Actual expenditure (₹ in lakh)	Excess (+) Saving (-)
796	Tribal Area	as Sub-Plan			
Pla	n STATE PI	LAN (ANNUAL PLAN &	XII TH PLAN)		
82. SP00		ent of Agricultural Educatio alaya and other Universities		Crishi	
	O	15,00.00	15,00.00	78.25	(-) 14,21.75
83. SP002	O	Krishi Viswavidyalaya [A07,00.00 saving in the above cases ha	7,00.00	7.62 (July 2016).	(-) 6,92.38
00 113 <b>Plan</b>	Farm Mecha electrification		· ·	for	
Withdrawal of entire budgeted fund form the above sub-head by way of re-appropriation was required for enhancement of fund in the sub-head at Sl No.1.					
<b>2401</b> <i>00</i>	Crop Husba	andry			
800	Other Exper	nditure			
		AN (ANNUAL PLAN & X) ce in Agriculture [AG]	(II TH PLAN)		
		7,00.00 ) 5,00.00	2,00.00	88.57	(-) 1,11.43

29

Withdrawal of fund from the sub-head by way of re-appropriation was required for enhancement of fund in the sub-head at Sl No.1. Reasons for final saving have not been intimated (July 2016).

### Capital (Voted)

- (i) In view of overall saving of ₹ 3,99,22.21 lakh (49.78 per cent of total budget provision) in the grant, supplementary provision of ₹ 2,04,00.00 lakh proved injudicious.
- (ii) No portion of saving was surrendered by the department during the year.
- (iii) Similar persistent saving was noticed in the grant during the last five years as under:

	Sa	aving
Year	Amount (₹ in lakh)	Percentage
2014-2015	2,85,19.63	39.18
2013-2014	1,84,08.88	43.82
2012-2013	1,68,88.89	91.66
2011-2012	1,05,17.92	91.25
2010-2011	62,39.86	78.24

(iv) Saving occurred mainly under:

Head		Total grant	Actual expenditure (₹ in lakh)	Excess (+) Saving (-)
<b>4401</b> 00	Capital Outlay on Crop Husband	dry		
104	Agricultural Farms STATE PLAN (ANNUAL PLAN	I & XII TH PLAN)		
86. SP002	Modernisation and Development of	of Agriculture Seed Farms		
	$ \begin{array}{ccc} O & & 3,00.00 \\ S & & 1,00.00 \end{array} $	4,00.00	2,97.79	(-) 1,02.21
87. SP004	Schemes under RKVY (Central Sh	nare) (RKVY) [AG]		
	O 1,50,00.00 S 15,00.00	1,65,00.00	45,60.05	(-) 1,19,39.95
789	Special Component Plan for SC			
	STATE PLAN (ANNUAL PLAN			
	Infrastructural Facilities on Agricu [AG]	ıltural Programmes under RII	OF	
	$ \begin{array}{ccc}     & & & & \\     & & & & \\     & & & &$	1,38,00.00	79,95.56	(-) 58,04.44

800 Other Expenditure

### Plan STATE PLAN (ANNUAL PLAN & XII TH PLAN)

89. SP005 Construction of Office Buildings in Districts [AG]

Augmentation of fund by supplementary provision obtained in March 2016 was stated to be required for (i) Modernization and Development of Agricultural Seed Farms (ii) Central and State Share under RKVY, (iii) Infrastructural Facilities on Agricultural Programme under RIDF and (iv) Construction of Office Buildings in the Districts. Reasons for final saving have not been intimated (July 2016).

Head		Total grant	Actual expenditure (₹ in lakh)	Excess (+) Saving (-)
4415	Capital Outlay on Agricultural Re	esearch and Education		
01	Crop Husbandry			
277	Education			
	STATE PLAN (ANNUAL PLAN Agriculture College [AG]	& XII TH PLAN)		
91. SP002	S 10,00.00 Uttar Banga Krishi Viswavidyalaya	10,00.00 a (UBKV)	1,38.10	(-) 8,61.90
	S 10,00.00	10,00.00	2,13.66	(-) 7,86.34
789	Special Component Plan for Schedu	uled Castes		
	STATE PLAN (ANNUAL PLAN Bidhan Chandra Krishi Viswavidya			
93. SP002	S 10,00.00 Uttar Banga Krishi Viswavidyalaya	10,00.00 a (UBKV)	1,38.18	(-) 8,61.82
	S 8,00.00	8,00.00	3,56.46	(-) 4,43.54
796	Tribal Areas Sub-Plan			
	STATE PLAN (ANNUAL PLAN			
94. SP001	Bidhan Chandra Krishi Viswavidya	ılaya (BCKV)		
05 SP002	S 10,00.00 Uttar Banga Krishi Viswavidyalaya	10,00.00	1,38.18	(-) 8,61.82
95. 51 002	S 6,00.00	6,00.00	3,56.46	(-) 2,43.54
	,			
	Creation of fund by supplementary provision obtained in March 2016 was stated to be required for construction of (i) Agricultural College, (ii) Uttar Banga Krishi Viswavidyalaya (UBKV) and (iii) Bidhan Chandra Krishi Viswavidyalaya (BCKV). Reasons for saving in the above cases have not been intimated (July 2016).			
4401	Capital Outlay on Crop Husband	ry		
00				

Creation of fund by supplementary provision obtained in March 2016 was stated to be required for providing additional fund towards State Share under RKVY. Reasons for final saving have not been intimated (July 2016).

42,49.65

(-)67,50.35

1,10,00.00

104 Agricultural Farms

S

Plan STATE PLAN (ANNUAL PLAN & XII TH PLAN)

96. SP014 Scheme under RKVY (State Share) (RKVY)

1,10,00.00

	Head			Total grant	Actual expenditure (₹ in lakh)	Excess (+) Saving (-)
	4401	Capital O	utlay on Crop Husbandry			
	00					
	796	Tribal Area	as Sub-Plan			
	Plan	STATE PI	LAN (ANNUAL PLAN & XI	I TH PLAN)		
97.	SP001	Infrastructural Facilities on Agricultural Programmes under RIDF [AG]				
		0	1,20,00.00	1,20,00.00	79,95.57	(-) 40,04.43
	800	Other Expe	enditure			
	Plan	nn STATE PLAN (ANNUAL PLAN & XII TH PLAN)				
98.	SP007	Infrastructural Facilities on Agricultural Programmes under RIDF [AG]				
		0	1,60,00.00	1,60,00.00	1,08,39.73	(-) 51,60.27
	4415	Capital O	utlay on Agricultural Resear	ch and Education		
	01	Crop Husb	pandry			
	004	Research				
	Plan	nn STATE PLAN (ANNUAL PLAN & XII TH PLAN)				
99.	SP002	Developme	ent of Commodity Research St	tation [AG]		
		O	5,00.00	5,00.00	65.54	(-) 4,34.46

Reasons for saving in the above cases have not been intimated (July 2016).

(v) Excess occurred mainly under:

100.

Head	Total grant	Actual expenditure (₹ in lakh)	Excess (+) Saving (-)
4401	Capital Outlay on Crop Husbandry		
00			
103	Seeds		
Plan	CENTRAL SECTOR (NEW SCHEMES)		
CD 1001			
. CN001	Development and Strengthening of Seed Infrastructure Facilities for Production and Distribution of Quality Seeds [AG]	8	

Reasons for incurring expenditure without budget provision in the above cases have not been intimated (July 2016). This attracts the criteria of New Services.

6,00.00

+6,00.00

33

Section :  REVEL  Major			Total grant or appropriation	Actual expenditure (₹ in thousand)	Excess (+) Saving (-)
2049	Interest Payments	<b>S</b>			
2235	Social Security an				
2401	Crop Husbandry				
2403	Animal Husbandr	·y			
2404	Dairy Developmen	nt			
2415	Agricultural Rese	arch and Edu	cation		
2515	Other Rural Deve				
2551	Hill Areas				
3451	Secretariat-Econo	mic Services			
Voted Origin	- inal	8,42,63,17	8,66,85,17	5,66,03,79	(-) 3,00,81,38
Supp	lementary	8,42,63,17 24,22,00	, , ,	, , ,	( ) - , , - ,
	unt surrendered during ear (31 March 2016)	-			Nil
<b>Charge</b> Orig		5,00	5,00		(-) 5,00
Supplementary } Amount surrendered during the year (31 March 2016)					Nil
CAPIT Major					
4403	Capital Outlay on	Animal Husl	bandry		
4404	Capital Outlay on	Dairy Develo	pment		
6003	Internal Debt of the	he State Gove	ernment		
Voted Origi	inal	88,52,00	88,52,00	35,59,42	(-) 52,92,58
Supplementary J  Amount surrendered during the year (31 March 2016)					Nil
Charged -		6,50	4,80	(-) 1,70	
Amo	polementary ount surrendered during year (31 March 2016)	5,00 1,50	,		Nil

### **Notes and Comments -**

### Revenue (Voted)

- (i) As the expenditure was less than original grant, supplementary provision of ₹ 24,22.00 lakh proved to be injudicious.
- (ii) No portion of saving of ₹ 3,00,81.38 lakh (34.70 per cent of total budget provision) was surrendered by the department during the year.

[AD]

	(iii) Similar saving and non-surrende	er was observed in the grant of Savin		ars as under :
	Year	Amount	Percentage	
		(₹in lakh)		
	2014-2015	5 2,34,59.80	28.41	
	2013-2014	4 2,40,80.31	32.94	
	2012-2013	3 1,79,06.08	25.00	
	2011-2012	, ,	20.35	
	2010-2011	· · · · · · · · · · · · · · · · · · ·	9.83	
	(iv) Saving occurred mainly under	:	A otmol	E
Head		Total grant	Actual expenditure	Excess (+) Saving (-)
			(₹ in lakh)	
2403	Animal Husbandry			
00				
001	Direction and Administration			
Non Plan				
1. 006	Common Services at Haringhata-Ka Directorate of Animal Husbandry [A			
	O 5,06.60			
	R 14.56	5,21.16	3,72.04	(-) 1,49.12
	Enhancement of fund by ₹ 14.56 withdrawing the same amount from intimated (July 2016).	6 lakh through re-appropria n sub-head at Sl. No. 26. Ro	ation was made in the easons for final savir	the sub-head by
2403	Animal Husbandry			
00	•			
001	Direction and Administration			
Plan	STATE PLAN (ANNUAL PLAN	& XII TH PLAN)		
2. SP007	19th Quinquennial Livestock Censu	ıs		
	O 4,60.00	4,60.00	••	(-) 4,60.00
101	Veterinary Services and Animal He	alth		
Non Plan				
	National Livestock Managemment	Programme [AD]		
	O 90.00	90.00	••	(-) 90.00
Plan	${\bf STATE\ PLAN\ (ANNUAL\ PLAN\ }$	& XII TH PLAN)		
4. SP030	National Livestock Management Pr (OCASPS) [AD]	rogramme (State Share)		
	O 8,00.00	8,00.00	••	(-) 8,00.00
2404	Dairy Development			
00				
	Dairy Development Projects			
	STATE PLAN (ANNUAL PLAN			
5. SP004	National Plan for Dairy Developme [AD]	ent (Central Share) (OCASPS	)	

38,00.00 38,00.00 (-) 38,00.00

	Head			Total grant	Actual expenditure (₹ in lakh)	Excess (+) Saving (-)	
	2401	Crop Husb	andry				
	00						
	800	Other Expen	nditure				
	Plan STATE PLAN (ANNUAL PLAN & XII TH PLAN)						
6.		Additional ( Yojana [AD		under Rastriya Krishi Vikas	h		
		O	1,00,00.00	1,00,00.00	31,97.00	(-) 68,03.00	
	2403	Animal Hu	sbandry				
	00						
	101	Veterinary S	Services and Animal Healt	h			
No	n Plan						
7.	002	Veterinary I	Hospitals [AD]				
		О	27,95.15	27,95.15	24,28.80	(-) 3,66.35	
8.	006	Aid Centres	s and Clinics [AD]				
		O	17,02.73	17,02.73	14,61.26	(-) 2,41.47	
	Plan STATE PLAN (ANNUAL PLAN & XII TH PLAN)						
9.		National Li	vestock Health and Diseas	e Control Programme (State			
			ASPS) [AD]				
		О	5,00.00	5,00.00	4,16.76	(-) 83.24	
10.	SP029		vestock Health and Diseas ASPS) [AD]	ee Control Programme (Centr	al		
		О	52,50.00	52,50.00	7,71.91	(-) 44,78.09	

	Head		Total grant	Actual expenditure (₹ in lakh)	Excess (+) Saving (-)
11.	SP031	National Livestock Manageme (OCASPS) [AD]	ent Programme (Central Share)		
		O 69,49.99	69,49.99	4,00.00	(-) 65,49.99
12.	SP033	Establishment of Regional Dis	ease Diagnostic Laboratory		
		O 2,00.00	2,00.00	19.75	(-) 1,80.25
	102	Cattle and Buffalo Developme	nt		
No	n Plan				
13.	007	Assistance to Small/Marginal I for Rearing of Cross-bred Heif	Farmers and Agricultural Labourers [ad]		
		O 5,14.72	5,14.72	4,22.73	(-) 91.99
	107	Fodder and Feed Development	t		
No	n Plan				
14.	003	Fodder Farms - Haringhata-Ka	ılyani Complex [AD]		
		O 6,98.18	6,98.18	5,35.65	(-) 1,62.53
	800	Other Expenditure			
No	n Plan				
15.	001	New Veterinary Dispensaries [	[AD]		
		O 13,50.39	13,50.39	12,52.10	(-) 98.29
16.	005	Maintenance of Assets Created Sectors under I. T. D. P. [AD]	d through the Scheme on Veterinary		
		O 5,43.28	5,43.28	4,35.49	(-) 1,07.79
	2404	Dairy Development			
	00				
	192	Greater Calcutta Milk Supply S	Scheme		
No	n Plan				
17.	001	Administration [AD]			
		O 11,52.34	11,52.34	7,81.42	(-) 3,70.92
18.	002	Procurement [AD]			
		O 63,86.98	63,86.98	37,37.47	(-) 26,49.51
19.	003	Processing [AD]			
		O 24,23.34	24,23.34	18,01.72	(-) 6,21.62
20.	004	Distribution [AD]			
		O 23,53.69	23,53.69	15,70.06	(-) 7,83.63
Nα	193 <b>n Plan</b>	Durgapur Milk Supply Scheme	e		
21.		Procurement [AD] O 1,27.30	1,27.30	17.24	(-) 1,10.06

I	Head			Total grant	Actual expenditure (₹ in lakh)	Excess (+) Saving (-)
22.	003	Processing [	[AD] 2,35.39	2,35.39	78.74	(-) 1,56.65
	194	Burdwan M	ilk Supply Scheme	2,50.59	,	( ) 1,50.05
Non	Plan					
23.	003	Processing [	[AD]			
		O	1,43.65	1,43.65	59.78	(-) 83.87

#### 2515 Other Rural Development Programmes

00

102 Community Development

#### Non Plan

24. 012 Block Establishment for A. R. D. Department [AD]

O 50,85.99 50,85.99 47,34.55 (-) 3,51.44

Reasons for saving in the above sub-heads have not been intimated (July 2016). Similar saving was noticed in the sub-heads at Sl. Nos. 6, 7, 8, 10, 11, 13 to 24 during 2014-2015.

#### 2403 Animal Husbandry

00

102 Cattle and Buffalo Development

#### Non Plan

25. 001 Cattle Development Scheme [AD]

26. 003 Intensive Cattle Development Project [AD]

O 
$$36,66.97$$
 R  $(-) 14.56$   $36,52.41$   $29,90.69$   $(-) 6,61.72$ 

Reasons for withdrawal of funds through re-appropriation and final saving in the above sub-heads have not been intimated (July 2016).

(v) Excess occurred mainly under:

Head		Tota	l grant	Actual expenditure (₹ in lakh)	Excess (+) Saving (-)			
2403	Animal Hus	sbandry						
00								
001	Direction and Administration							
Plan	Plan STATE PLAN (ANNUAL PLAN & XII TH PLAN)							
27. SP003	Extension &	Communication Campaign [A	D]					
	O	1,00.00	1,00.00	3,22.11	+2,22.11			
103	Poultry Development							
Plan	an STATE PLAN (ANNUAL PLAN & XII TH PLAN)							
28. SP009	Poultry Development in West Bengal (State Share) [AD]							
	O	3,30.00	3,30.00	13,19.77	+9,89.77			
800	Other Expenditure							
Non Plan								
29. 015	West Bengal University of Animal and Fishery Sciences [AD]							
		28,68.39 excess in the above sub-heads no	28,68.39 ot been intimated (July 2	34,15.83 016).	+5,47.44			

## Revenue ( Charged )

(i) Entire budget provision of  $\ref{0.50}$  lakh in the appropriation was un-utilised and un-surrendered during the year.

### Capital (Voted)

- (i) The grant closed with a saving of ₹ 52,92.58 lakh (59.79 per cent of budget provision).
- (ii) No portion of saving of ₹ 52,92.58 lakh was surrendered by the department during the year.
- (iii) Similar saving occurred in the grant during the last five years as under:

	Saving		
Year	Amount (₹in lakh)	Percentage	
2014-2015	55,66.00	69.92	
2013-2014	52,29.68	68.32	
2012-2013	41,37.13	74.06	
2011-2012	42,50.17	69.67	
2010-2011	39,01.79	72.44	

(iv) Saving occurred mainly under:

Head			Total grant	Actual expenditure (₹ in lakh)	Excess (+) Saving (-)			
4403	3 Capital Ou	ıtlay on Animal Husl	oandry					
00	)							
103	B Poultry Dev	velopment						
Pla	n STATE PL	AN (ANNUAL PLA	N & XII TH PLAN)					
30. SP02		Share Capital of Livestock and Poultry Development Co-operative Societies for Providing Input Services etc. [AD]						
	O	2,00.00	2,00.00	••	(-) 2,00.00			
440	4 Capital Ou	ıtlay on Dairy Develo	ppment					
00	)							
789	Special Cor	mponent Plan for SC						
		LAN (ANNUAL PLA	N & XII TH PLAN)					
31. SP00	_	Extension [AD]						
	О	1,10.00	1,10.00	••	(-) 1,10.00			
790	5 Tribal Area	s Sub-Plan						
		AN (ANNUAL PLA	N & XII TH PLAN)					
32. SP00	-	Extension [AD]	1.10.00		() 1 10 00			
	O 1,10.00 1,10.00 (-) 1,10.0 Reasons for non-utilisation of entire budgeted fund in the above sub-heads have not been intimate (July 2016).							
	3 Capital Outlay on Animal Husbandry							
00								
	2 Cattle and Buffalo Development							
	STATE PLAN (ANNUAL PLAN & XII TH PLAN)  Strengthening of A I Center (State Share) [AD]							
33. SP00	O Strengtneni			4 42 52	() 1.56.45			
34 SP01	-	6,00.00 are Facilities for Anim	6,00.00 al Husbandry Programmes under	4,43.53	(-) 1,56.47			
J 1. 3-31	RIDF (RID	DF) [AD]	, -		() 6 =			
10:	O 3 Poultry Dev	15,00.00 velopment	15,00.00	5,29.65	(-) 9,70.35			
Plan STATE PLAN (ANNUAL PLAN & XII TH PLAN)  35. SP028 Establishment/ Repair & Maintenance/ Strengthening of Poultry Farms (State Share) [AD]								
	O	2,00.00	2,00.00	1,00.38	(-) 99.62			

	Head			Total grant	Actual expenditure (₹ in lakh)	Excess (+) Saving (-)	
	789	Special co	mponent plan for S	(₹ III Iakii)			
	Plan	STATE P	LAN (ANNUAL P	PLAN & XII TH PLAN)			
36.	SP011	Rural Infra	astructure Developi	ment Fund (RIDF) (RIDF) [AD]			
		O	20,00.00	20,00.00	6,02.02	(-) 13,97.98	
	796	6 Tribal Areas Sub-Plan					
	Plan	STATE PLAN (ANNUAL PLAN & XII TH PLAN)					
37.	SP008	Rural Infra	astructure Developi	ment Fund (RIDF) [AD]			
		O	10,00.00	10,00.00	3,99.28	(-) 6,00.72	
	800	Other Exp	enditure				
	Plan STATE PLAN (ANNUAL PLAN & XII TH PLAN)						
38.	SP003	Assistance to West Bengal University of Animal and Fishery Sciences [AD]					
		O	10,10.00	10,10.00	4,79.80	(-) 5,30.20	
	4404	Capital Outlay on Dairy Development					
	00						
	190	Investments in Public Sector and Other Undertakings					
	Plan	STATE PLAN (ANNUAL PLAN & XII TH PLAN)					
39.	SP001	001 Investment in Share Capital [AD]					
		O	1,00.00	1,00.00	15.07	(-) 84.93	
	796	Tribal Are	eas Sub-Plan				
	Plan STATE PLAN (ANNUAL PLAN & XII TH PLAN)						
40.	SP002	Infrastructure Facilities for Dairy Development Programme under R.I.D.F. (RIDF) [AD]					
		O	13,00.00	13,00.00	5,07.17	(-) 7,92.83	
		Reasons for saving in the above sub-heads have not been intimated (July 2016). Similar saving was					

## Capital ( Charged )

- (i) In view of saving of  $\ref{1.70}$  lakh (26.15 per cent of total budget provision) in the appropriation. Supplementary provision of  $\ref{1.50}$  lakh proved to be un-justified.
- (ii) No portion of saving of ₹1.70 lakh was surrendered by the department during the year.

noticed in the sub-head at Sl. No. 40 during 2014-2015.

Section ar	nd Major Head		Total grant or appropriation	Actual expenditure (₹ in thousand)	Excess (+) Saving (-)
REVEN	IUE -				
Major l	Head				
2049	Interest Payments				
	Welfare of Schedu Other Backward (				
2251	Secretariat-Social	Services			
		6,16,66,08	12,57,53,63	14,69,91,86	+2,12,38,23
	nt surrendered during ar (31 March 2016)				Nil
Charged Origin		5,00	5,00		(-) 5,00
	ant surrendered during ear (31 March 2016)				Nil
CAPITA Major H					
	Capital Outlay on Backward Classes Internal Debt of tl	and Minori	ties	cheduled Tribes, Oth	er
Voted -					
Origin	al	26,45,00	28,70,13	15,84,41	(-) 12,85,72
Amoui	ementary nt surrendered during ar (31 March 2016)	2,25,13			Nil
<b>Charged</b> Origin		5,00	5,00		(-) 5,00
Amou	ementary ant surrendered during ear (31 March 2016)	<b>.</b> ∫			Nil
Notes a	and Comments -				

## Revenue (Voted)

<sup>(</sup>i) Expenditure exceeded the grant by ₹ 2,12,38.23 lakh (actual excess : ₹ 2,12,38,22,662); the excess requires regularisation.

(ii) Excess occurred mainly under: Actual Excess (+) **Total grant** expenditure Saving (-) Head (₹ in lakh) 2225 Welfare of Scheduled Castes, Scheduled Tribes, Other **Backward Classes and Minorities** 01 Welfare of Scheduled Castes 277 Education Plan STATE PLAN (ANNUAL PLAN & XII TH PLAN) 1 SP015 Scheme for Development of Scheduled Castes (Central Share) (OCASPS) [SC] O 1,33,73.55 1,89,47.77 +55,74.22 23,73.55 S Augmentation of fund through supplementary provision obtained in March 2016 was stated to be required for providing Central share for Development of Schedule Castes. Reasons for final excess have not been intimated (July 2016). 2225 Welfare of Scheduled Castes, Scheduled Tribes, Other **Backward Classes and Minorities** 80 General 800 Other Expenditure Plan STATE PLAN (ANNUAL PLAN & XII TH PLAN) 2. SP032 Setting up of Mangar Development Board for the Mangar people of West Bengal R 5,00.00 5,00.00 5,00.00 Creation of fund through re-appropriation have not been intimated (July 2016). 2225 Welfare of Scheduled Castes, Scheduled Tribes, Other **Backward Classes and Minorities** 80 General 800 Other Expenditure Plan STATE PLAN (ANNUAL PLAN & XII TH PLAN) 3. SP031 Procurement and distribution of Bi-cycle to Scheduled Castes/Scheduled Tribes/Other Backward Classes/Minority and General Category Students 6,03,50.00 S 6,03,50.00 8,18,19.10 +2,14,69.10 Creation of fund through supplementary provision obtained in March 2016 was stated to be required

for procurement and distribution of Bi-cycle to SC/ST/OBC/Minority and General category students.

Reasons for excess have not been intimated (July 2016).

Head		Total grant	Actual expenditure (₹ in lakh)	Excess (+) Saving (-)
2225	Welfare of Scheduled Castes, Scho Backward Classes and Minorities	eduled Tribes, Other		
03	Welfare of Backward Classes			
	Education			
	STATE PLAN (ANNUAL PLAN	•		
4. SP003	Pre-Matric Scholarship to OBC Stud	dents [SC]		
	O 11,00.00 R 15,29.05	26,29.05	71,15.15	+44,86.10
	Reasons for enhancement of fund to (July 2016).	hrough re-appropriation a	nd final excess have not	been intimated
2225	Welfare of Scheduled Castes, Sche Backward Classes and Minorities	•		
02	Welfare of Scheduled Tribes			
796	Tribal Areas Sub-Plan			
Plan	STATE PLAN (ANNUAL PLAN	& XII TH PLAN)		
5. SP050	Provision Against SCA for Tribal S	ub-Plan (Central Share) (T	SP) [SC]	
			1,26.93	+1,26.93
80	General			
800	Other Expenditure			
Plan	STATE PLAN (ANNUAL PLAN	& XII TH PLAN)		
6. SP034	Setting up of West Bengal Khambu	Rai Development Board [	SC]	
			5,00.00	+5,00.00
	Reasons for incurring expenditure w sub-head at Sl. No. 6 attract the crite		ave not been intimated (	July 2016). The
	(iii) Saving occurred mainly under :			
Head	I	Total grant	Actual expenditure (₹ in lakh)	Excess (+) Saving (-)
	Velfare of Scheduled Castes, Schedu ackward Classes and Minorities	lled Tribes, Other		
80	General			
001	Direction and Administration			
Non Plan				
7. 001	Headquarters Establishment [SC]			
	O 4,20.02			
	S 12.81	4,41.23	3,15.47	(-) 1,25.76
	R 8.40			
	Augmentation of fund through sur	onlementary provision ob	tained in March 2016 w	vas stated to be

Augmentation of fund through supplementary provision obtained in March 2016 was stated to be required for establishment charges. No specific reasons for further augmentation of fund of  $\stackrel{>}{\sim}$  8.40 lakh by way of re-appropriation and final saving have been intimated (July 2016).

Head		Total grant	Actual expenditure (₹ in lakh)	Excess (+) Saving (-)
222	5 Welfare of Scheduled Castes, Sche Backward Classes and Minorities	eduled Tribes, Other		
80	) General			
00	1 Direction and Administration			
Non Plan	1			
8. 00	2 District Organisation [SC]			
	O 37,54.65 S 7,67.27 R (-) 38.82	44,83.10	35,96.94	(-) 8,86.16
	R (-) 38.82			
222	Augmentation of fund through super required for payment of wages, saving have not been intimated (July  Welfare of Scheduled Castes, Scheduled Castes, Scheduled Castes and Minorities	Reasons for reduction of fu 2016).		
0.	Welfare of Scheduled Castes			
	7 Education			
Non Pla	1			
	4 Scholarships to Students Reading in	Post-Secondary Stage etc. [	[SC]	
	$ \begin{array}{ccc} O & & 90,00.00 \\ S & & 1,00.00 \end{array} $	91,00.00	77,02.16	(-) 13,97.84
	Augmentation of fund through sur	nnlementary provision obt	ained in March 201	6 was stated to

Augmentation of fund through supplementary provision obtained in March 2016 was stated to be required for scholarships to students reading in Post-Secondary Stage. Reasons for final saving have not been intimated (July 2016).

	Head			Total grant	Actual expenditure (₹ in lakh)	Excess (+) Saving (-)
	2225		f Scheduled Castes, Sc l Classes and Minoritio	heduled Tribes, Other		
	03	Welfare of	Backward Classes			
	277	Education				
	Plan	STATE P	LAN (ANNUAL PLAN	N & XII TH PLAN)		
10.	SP007		or development of Econo Central Share) (OCASPS	omically backward Classes (5) [SC]		
		O	32,50.00	32,50.00	••	(-) 32,50.00
	80	General				
	800	Other Exp	enditure			
	Plan	STATE P	LAN (ANNUAL PLAN	N & XII TH PLAN)		
11.	SP014		- Additional Benefit for XI & XII [SC]	Post-Matric Hosteller Readin	ng	
		O	2,24.40	2,24.40	••	(-) 2,24.40
		Backward	Classes and Minoritie	heduled Tribes, Other es		
			Scheduled Castes			
		Education				
			LAN (ANNUAL PLAN	N & XII TH PLAN)		
12.	SP002	O R	28,60.00 }	25,74.00	22,37.18	(-) 3,36.82
13.	SP016	Sikhshashi	ree [SC]			
		O R	1,00,00.00 }	91,00.00	86,82.32	(-) 4,17.68
	800	Other Exp	enditure			
	Plan	STATE P	LAN (ANNUAL PLAN	N & XII TH PLAN)		
14.	SP012	Infrastruct	ure Development Progr	amme [SC]		
		O R	15,09.70 (-) 2,72.00	12,37.70	10,84.86	(-) 1,52.84

Head		Total grant	Actual expenditure	Excess (+) Saving (-)
<b>222</b> 5	<b>Backward Classes and Minorities</b>		(₹ in lakh)	
277	7 Education			
15. SP002	STATE PLAN (ANNUAL PLAN & Construction of Central Hostels for CO 5,00.00 R (-) 2,00.00 General	,	1,80.68	(-) 1,19.32
800	Other Expenditure			
	STATE PLAN (ANNUAL PLAN &			
16. SP004	Education Maintenance of Govt. N	Managed Hostels [SC]		
	O 2,75.00 R $(-)$ 2,28.00	47.00	46.91	(-) 0.09
17. SP030	Ambedkar Centre of Excellence (AC	EE) (SC)		
	$ \begin{array}{ccc} O & & 5,00.00 \\ R & & (-) 2,00.00 \end{array} $	3,00.00	1,99.99	(-) 1,00.01
	Reasons for reduction of fund thourgl	n re-appropriation and fina	l saving have not been	intimated (July 2016).
2225	Welfare of Scheduled Castes, Sche Backward Classes and Minorities	duled Tribes, Other		
01	Welfare of Scheduled Castes			
277	Education			
Non Plan	l			
18. 003	B Hostel Charges [SC]			
	O 16,91.68	16,91.68	10,70.92	(-) 6,20.76
19. 007	7 Maintenance of Ashram Hostels [SC	]		
Dlaw	O 23,08.90 STATE PLAN (ANNUAL PLAN &	23,08.90	2,92.01	(-) 20,16.89
	3 Improvement of Working Conditions in Areas Having Scheduled Castes C	s of School Buildings Loca	nted	
	O 2,50.00	2,50.00	4.09	(-) 2,45.91

Head			Total grant	Actual expenditure (₹ in lakh)	Excess (+) Saving (-)
800	Other Expendit	ture			
Pla	an STATE PL	AN (ANNUAL PL	AN & XII TH PLAN)		
21. SP004	Scheme for Gi	ving Relief to the V	victims of Atrocities [SC]		
	O 1	,65.00	1,65.00	30.79	(-) 1,34.21
03	Welfare of Bac	kward Classes			
277	Education				
Non Plan					
22. 001	Post Matric Sc	holarship to OBC S	Students		
	O 10	,19.00	10,19.00	6,63.25	(-) 3,55.75
	Reasons for sav	ing in the above ca	ses have not been intimated (	(July 2016).	
	• /	provision of $\mathcal{F}$ 5.	$\it 00$ lakh in the appropriation $ m v$	was un-utilised and un-s	surrendered during
Capital (Vo	ted)				
		aving of ₹ 12,85.72 oved unjustified.	2 lakh in the grant, suppleme	ntary provision of ₹ 2,2	25.13 lakh obtained in
	(ii) No portion the department		85.72 lakh (44.80 per cent o	of total budget provision	n) was surrendered by
	(iii) Similar sav 2014-2015 resp		lakh and ₹ 21,50.45 lakh wa	is noticed in the grant of	luring 2013-2014 and
	(iv) Saving occ	urred mainly under	:		
Head			Total grant	Actual expenditure (₹ in lakh)	Excess (+) Saving (-)
4225		y on Welfare of So Backward Classe	cheduled Castes, Scheduled s and Minorities		
01	Welfare of Sch	eduled Castes			
283	Housing				
Plan	STATE PLAN	I (ANNUAL PLAI	N & XII TH PLAN)		
23. SP001	Construction o Yojana	f Hostels under Ba	bu Jagjivan Ram Chhatravas		
	-	,20.00 }	15,45.13	3,09.27	(-) 12,35.86

Augmentation of fund by supplementary provision obtained in March 2016 was stated to be required for providing state share under construction of SC hostels under Babu Jagjivan Ram Chhatravas Yojana (BJRCY). Reasons for final saving have not been intimated (July 2016).

Head		Total grant	Actual expenditure (₹ in lakh)	Excess (+) Saving (-)
4225	Capital Outlay on Welfard Tribes, Other Backward O	e of Scheduled Castes, Scheduled Classes and Minorities		
03	Welfare of Backward Class	ses		
277	Education			
Plan	STATE PLAN (ANNUAL	PLAN & XII TH PLAN)		
24. SP001	Construction of Hostels for	OBC for Boys and Girls (State Share	) [SC]	
	O 2,75.00	2,75.00		(-) 2,75.00
	Reasons for non-utilisation of (v) Excess occurred mainly	of entire fund in the above sub-head has	ave not been intimate	ed (July 2016).
Head		Total grant	Actual expenditure (₹ in lakh)	Excess (+) Saving (-)
4225	Capital Outlay on Welfard Tribes, Other Backward O	e of Scheduled Castes, Scheduled Classes and Minorities		
01	Welfare of Scheduled Caste	es		
283	Housing			
Plan	STATE PLAN (ANNUAL	PLAN & XII TH PLAN)		
25. SP002	Construction of Hostels und Yojana (State Share)	der Babu Jagjivan Ram Chhatravas		
		••	2,25.13	+2,25.13
	Reasons for incurring expend	diture without budget provision have	not been intimated (J	July 2016).
Capital (Cha	urged)			
		₹ 5.00 lakh in the appropriation was budget provision was un-utilised and		

		Grant	o. o co or Electron	` 	
				Actual	<b>-</b>
Section :	and Major Head		Total grant or appropriation	expenditure	Excess (+) Saving (-)
REVE	NITIE			(₹ in thousand)	Suving ( )
Major					
2049	Interest Payments				
2216	Housing				
2250	Other Social Servi	ces			
2401	Crop Husbandry				
2404	Dairy Developmen	nt			
2425	Co-operation				
2515	Other Rural Devel	_	ammes		
3451	Secretariat-Econo	mic Services			
Voted	_				
Orig	inal 3	7,90,00	3,52,61,65	2,83,37,89	(-) 69,23,76
		7,90,00			277
	unt surrendered during ear (31 March 2016)				Nil
Charge		)			
Orig		2,50,00	2,50,00	77,63	(-) 1,72,37
	olementary ount surrendered during	<b></b> J			Nil
	year (31 March 2016)				
CAPIT	CAL -				
Major	Head				
4216	Capital Outlay on	Housing			
4250	Capital Outlay on	Other Social S	ervices		
4425	Capital Outlay on	<b>Co-operation</b>			
6003	Internal Debt of th	ne State Govern	nment		
6250	Loans for Other S	ocial Services			
6425	Loans for Co-oper	ation			
<b>X</b> 7 . 4 . <b>J</b>					
Voted Orig		ر 19,82,35	1,25,89,85	1,13,14,21	(-) 12,75,64
Supp	lementary 1	19,82,35	1,25,07,05	1,13,11,21	( ) 12,73,04
	unt surrendered during	,			Nil
Charge	ear (31 March 2016)				
Orig		5,50,00	5,50,00	2,22,67	(-) 3,27,33
	plementary	<b>.</b> . J			
	ount surrendered during year (31 March 2016)				Nil
J	(51 1.12.011 2010)				

#### **Notes and Comments -**

### Revenue (Voted)

- (i) In view of overall saving of ₹ 69,23.76 lakh in the grant (19.64 per cent total budget provision), supplementary provision of ₹7,90.00 lakh obtained in March 2016 proved to be unjustified.
- (ii) No portion of saving of ₹ 69,23.76 lakh was surrendered by the department during the year.
- (iii) Similar saving occurred and remained un-surrendered to the grant during the last five years as under:

	Sav	ing
Year	Amount	Percentage
	(₹ in lakh)	
2014-2015	1,55,22.80	44.07
2013-2014	1,39,84.95	46.18
2012-2013	138,39.42	43.99
2011-2012	99,06.54	43.69
2010-2011	41,59.87	16.90

(iv) Saving occurred mainly under:

Head			Total grant	Actual expenditure (₹ in lakh)	Excess (+) Saving (-)
2425	Co-operation	1			
00					
106	Assistance to	Multipurpose Rural Co-oper	ratives		
Plan	STATE PLA	N (ANNUAL PLAN & XII	TH PLAN)		
1. SP022	Development [CO]	of Apex Agricultural Marke	eting Society (NCDC)		
	O	5,50.00	5,50.00	••	(-) 5,50.00
107	Assistance to	Credit Co-operatives			
Non Plan					
2. 045		ention to Co-operative Banks o Farmers [CO]	s relating to Financing to		
	O	3,46.50	3,46.50	••	(-) 3,46.50
108	Assistance to o	other Co-operatives			
Non Plan					
3. 011		Processing and Supply of Paiety by Other Organisations			
	O	3,25.00	3,25.00	••	(-) 3,25.00
	Reasons for n	non-utilisation of entire budg	geted fund in the above	cases have not been in	ntimated (July

2016).

#### 2425 Co-operation

00

Assistance to Multipurpose Rural Co-operatives

### Plan STATE PLAN (ANNUAL PLAN & XII TH PLAN)

4. SP026 Assistance for Revival of Urban Co-op Banks [CO]

$$\begin{array}{ccc}
O & 3,00.00 \\
R & (-)2,95.00
\end{array}$$
5.00
3.60
(-) 1.40

Reasons for reduction of fund by way of re-appropriation and final saving have not been intimated (July 2016).

Head		Total grant	Actual expenditur (₹ in lakh)	Excess (+) Saving (-)
2401	Crop Husbandry			
00				
800	Other Expenditure			
Plan	STATE PLAN (ANNU	AL PLAN & XII TH PLAN)		
5. SP011	Additional Central Ass Yojana [CO]	stance Scheme under Rastriya	Krishi Vikash	
	O 1,16,00.00	1,16,00.00	10,42.50	(-) 1,05,57.50
2425	Co-operation			
00				
001	Direction and Administ	ration		
Non Plan				
6. 001	Direction and Administ	ration [CO]		
	O 40,30.17	40,30.17	34,58.37	(-) 5,71.80
101	Audit of Co-operatives			
Non Plan				
7. 001	Audit of Co-operatives	[CO]		
	O 28,47.15	28,47.15	23,11.40	(-) 5,35.75
108	Assistance to other Co-	operatives		
Non Plan				
8. 007	Grants to Co-operative of their Employees [CC	Societies for Enhancement of I	Emoluments	
	O 30,99.83	30,99.83	8,02.82	(-) 22,97.01

Reasons for saving in the above cases have not been intimated (July 2016).

**Total grant** 

Excess (+)

Actual

Head			Total grant	Actual expenditure (₹ in lakh)	Excess (+) Saving (-)
2425	Co-operation	1			
00					
107	Assistance to	Credit Co-operatives			
		N (ANNUAL PLAN & ng Term Credit [CO]	XII TH PLAN)		
	O R (-	3,99.00	3,67.50	3,13.46	(-) 54.04
	Reasons for w (July 2016).	rithdrawal of fund by wa	ay of re-appropriation	and final saving have not	been intimated
	(v) Excess of	ccurred mainly under:			
Head			Total grant	Actual expenditure (₹ in lakh)	Excess (+) Saving (-)
2425	Co-operation	1			
00					
107	Assistance to	Credit Co-operatives			
		N (ANNUAL PLAN & Debt Reserve (Risk Fund		ciety	
	O R	9,80.00 2,37.71	12,17.71	12,17.71	••

No specific reason for enhancement of fund by way of re-appropriation have been intimated (July 2016).

	Head			Total grant	Actual expenditure (₹ in lakh)	Excess (+) Saving (-)		
	2425	Co-operation	on					
	00							
	107	107 Assistance to Credit Co-operatives						
	Plan	STATE PLA	AN (ANNUAL PLAN & 2	XII TH PLAN)				
11.	SP001	Special Bad Banks [CO]	Debt Reserve (Risk Fund)	of Central Co-operative				
		O	4,90.00 1,18.86	( 00 0 (	( 00 0 (			
		R	1,18.86	6,08.86	6,08.86	••		
	<b>2425</b> <i>00</i>	Co-operatio	on					
	106	Assistance to	o Multipurpose Rural Co-o	peratives				
	Plan	STATE PLA	AN (ANNUAL PLAN & 2	XII TH PLAN)				
12.	SP002		g and Marketing Co-operatultural Marketing Society [					
		O	20.00	20.00	37,21.88	+37,01.88		
107 Assistance to Credit Co-operatives  Plan STATE PLAN (ANNUAL PLAN & XII TH PLAN)  13. SP004 Strengthening of Central Co-operative Banks [CO]								
		0	7,00.00	7,00.00	26,15.82	+19,15.82		

Reasons for excess in the above cases have not been intimated (July 2016).

Head			Total grant	Actual expenditure (₹ in lakh)	Excess (+) Saving (-)			
	5 Co-oper	ation						
00								
		ce to Credit Co-operativ						
Plan STATE PLAN (ANNUAL PLAN & XII TH PLAN)  14. SP047 State Share to unlicenced State/Central Co-operative Frevival in excess of 25 per cent of paid up Share Capit								
			••	33,57.62	+33,57.62			
	Reasons f	for incurring expenditur	e without budget provision have	e not been intimated (J	uly 2016).			
Revenue (C	harged)							
	(i) No portion of saving of ₹1,72.37 lakh (68.95 per cent of budget provision) in the appropriation was surrendered by the department during the year. Similar non-surrender of fund was noticed in the appropriation since 2010-2011.							
	(11) Savin	(ii) Saving occurred mainly under:						
Head			Total appropriation	Actual expenditure (₹ in lakh)	Excess (+) Saving (-)			
2049	) Interest	Payments						
01	Interest	on Internal Debt						
200	) Interest of	Interest on Other Internal Debts (Charged)						
Non Plan	1							
15. 02	9 Loans fr	om NCDC [CO]						
	0	2,00.00	2,00.00	67.02	(-) 1,32.98			
16. 03		om National Bank for ARD) [CO]	Agriculture & Rural Developmen	nt				
	0	50.00	50.00	10.60	(-) 39.40			

Reasons for saving in the above cases have not been intimated (July 2016).

### Capital (Voted)

O

O

7,00.00

Plan STATE PLAN (ANNUAL PLAN & XII TH PLAN)
20. SP001 Investment in Shares of Co-operative Organisation [CO]

107 Investments in Credit Co-operatives

(i) In view of overall saving of ₹ 12,75.64 lakh (10.13 per cent of total grant), supplementary provision of ₹ 1,06,07.50 lakh obtained in March 2016 proved to be excessive.

**Saving** 

Percentage

Amount

- (ii) No portion of saving of ₹ 12,75.64 lakh was surrendered by the department during the year.
- (iii) Similar saving was noticed in the grant during the last five years as under :

Year

		<b>ч</b> еаг	(₹ in lakh)	Percenta	ge
		2014-2015	5,52.05	27.94	
		2013-2014	4,38.55	16.18	
		2012-2013	33,55.38	36.38	
		2011-2012	49,89.82	71.63	
		2010-2011	19,73.55	64.96	
	(iv) Saving occurred mainly	y under :			
		Total gra	int	Actual	Excess (+)
Head	1	5		expenditure (₹ in lakh)	Saving (-)
				(	
	5 Capital Outlay on Co-oper	ration			
0					
	6 Investments in multi-purpos	•			
	n STATE PLAN (ANNUAL		*		
17. SP03	32 Processing Co-operatives operatives and Cold Storage	es [CO]	-		
	O 1,12.00	1,12.	.00	••	(-) 1,12.00
642	5 Loans for Co-operation				
0	0				
10	6 Loans to Multipurpose Rura	al Cooperatives			
Pla	n STATE PLAN (ANNUAL	PLAN & XII TH PLA	AN)		
18. SP01	6 Processing Co-operatives	Loans for Developmen	nt of Processing		
	Co-operatives and Cold Sto	rages [CO]	00		( ) 1 12 00
	O 1,12.00	1,12.	.00	••	(-) 1,12.00
	Reasons for non-utilisation (2016).	of entire budgeted fund	d in the above ca	ses have not been i	intimated (July
442	5 Capital Outlay on Co-oper	ration			
0	0				
00	1 Direction and Administration	on			
Pla	n STATE PLAN (ANNUAL	PLAN & XII TH PL	AN)		
	11 Construction of Office Buil		. <b></b>		
17. ~- 00					

56

Reasons for saving in the above cases have not been intimated (July 2016).

7,00.00

5,00.00

2,08.78

1,00.00

(-)4,91.22

(-)4,00.00

### Capital (Charged)

- (i) No portion of saving of  $\stackrel{?}{\stackrel{?}{\stackrel{?}{?}}}$  3,27.33 lakh (59.51 per cent of budget provision) was surrendered by the department during the year.
- (ii) Similar non-surrender of funds was noticed in the appropriation since 2010-2011.
- (iii) Saving occurred mainly under:

	Total	Actual	Excess (+)
Head	appropriation	expenditure	Saving (-)
		(₹ in lakh)	

#### 6003 Internal Debt of the State Government

00

105 Loans from the National Bank for Agricultural and Rural Development

#### Non Plan

21. 002 Loans from the National Agricultural Credit Fund of the Reserve Bank of India [CO]

O 50.00 50.00 22.45 (-) 27.55

108 Loans from National Co-operative Development Corporation

#### Non Plan

22. 003 Loans from National Co-operative Development Corporation [CO]

O 5,00.00 5,00.00 2,00.22 (-) 2,99.78

Reasons for saving in the above cases have not been intimated (July 2016).

57

Section and Major Head		Total grant or appropriation	Actual expenditure (₹ in thousand)	Excess (+) Saving (-)		
REVE	NUE -		,			
Major	Head					
2049	<b>Interest Payments</b>					
2058	<b>Stationery and Printing</b>					
2551	Hill Areas					
2852	Industries					
2853	Non-ferrous Mining and Met	tallurgical Industries				
3451	Secretariat-Economic Service	es				
3475	Other General Economic Ser	vices				
	inal 7,96,53,31   blementary	7,96,53,31	5,40,90,90	(-) 2,55,62,41		
	ount surrendered during year (31 March 2016)			1,68,42,06		
Charge	ed -					
Orig Sun	}	2,50,00	••	(-) 2,50,00		
Supplementary Amount surrendered during the year (31 March 2016)						
CAPIT	Γ <b>AL</b> -					
Major	Head					
4059	Capital Outlay on Public Wo	orks				
4407	Capital Outlay on Plantation					
4551	Capital Outlay on Hill Areas					
4857	Capital Outlay on Chemicals		Industries			
4860	Capital Outlay on Consumer					
4885	Other Capital Outlay on Industries and Minerals					
6003	Internal Debt of the State Government					
6407	Loans for Plantations					
6551	Loans for Hill Areas					
6857	Loans for Chemical and Pharmaceutical Industries					
6860	<b>Loans for Consumer Industr</b>					
6885	Other Loans to Industries an					
7465	Loans for General Financial and Trading Institutions					

Section and Major Head		Total grant or appropriation	Actual expenditure	Excess (+) Saving (-)
			(₹ in thousand)	
Voted - Original Supplementary Amount surrendered during the year (31 March 2016)	86,71,37	86,71,38	41,40,75	(-) 45,30,63 49,24,58
Charged - Original Supplementary Amount surrendered during the year (31 March 2016)	6,00,00	6,00,00		(-) 6,00,00 6,00,00

#### **Notes and Comments -**

#### Revenue (Voted)

- (i) The grant closed with a saving of ₹ 2,55,62.41 lakh (32.09 per cent of the budget provision) during the year.
- (ii) Out of total saving of ₹ 2,55,62.41 lakh in the grant the department surrendered anmo amount of ₹ 1,68,42.06 lakh during the year.
- (iii) Similar saving was noticed in the grant during the last five years as under :

	Sav	ing
Year	Amount (₹ in lakh)	Percentage
2014-2015	2,52,85.77	35.10
2013-2014	1,75,59.18	28.74
2012-2013	1,08,43.96	20.19
2011-2012	1,07,23.35	26.10
2010-2011	96,84.45	23.73

(iv) Saving occurred mainly under:

Head	Total grant	Actual	Excess (+)
		expenditure	Saving (-)
2852 Industries		(₹ in lakh)	

2852 Industries

80 General

800 Other Expenditure

#### Plan STATE PLAN (ANNUAL PLAN & XII TH PLAN)

1. SP025 Incentive Scheme for setting up new Industrial Unit by West Bengal Compensatory Entry Tax Fund (WBCETE) (WBETF) [CI]

O 1,53,50.00 1,53,50.00 .. (-) 1,53,50.00

Reasons for non-utilisation of entire budgeted fund have not been intimated (July 2016).

Hea	ad	Total grant expe	Actual enditure in lakh)	<del>)</del>		xcess (+) aving (-)
28	352	Industries				
	80	General				
1	02	Industrial Productivity				
Pl	lan	STATE PLAN (ANNUAL PLAN & XII TH PLAN)				
2. SP0	006	Infrastructure Development for Trade, Commerce and Industries				
		O 30,00.00 R (-) 30,00.00	••			••
7	189	Special Component Plan for SC				
Pl	lan	STATE PLAN (ANNUAL PLAN & XII TH PLAN)				
3. SP0	002	State Government Grants to W.B.I.I.D.C. for Development in Infrastructure Facilities in the "No Industry District" [CI]				
		O 1,00.00	••			••
		R $(-) 1,00.00$				
7	96	Tribal Areas Sub-Plan				
		STATE PLAN (ANNUAL PLAN & XII TH PLAN)				
4. SP0	002	State Government Grants to W.B.I.I.D.C. for Development in Infrastructure Facilities in the "No Industry District" [CI]				
		O 1,00.00	••			••
		R $(-)$ 1,00.00 $\int$				
7	97	Transfer To/Form Reserve Funds and Deposit Account				
		STATE PLAN (ANNUAL PLAN & XII TH PLAN)				
5. SP(	001	West Bengal Compensatory Entry Tax Fund (WBCETF) [CI]				
		O 1,53,50.00 R (-) 1,53,50.00	••			••
		()1,55,50.00 )				
8	800	Other Expenditure				
		STATE PLAN (ANNUAL PLAN & XII TH PLAN)  Cronts to WDIDC for Development of Infrastructure for Industrial				
6. SP(	)23	Grants to WBIDC for Development of Infrastructure for Industrial Growth [CI] O 7 00 00				
		O 7,00.00 R (-) 7,00.00	••			••
		Reasons for reduction of entire fund through re-appropriation/surrer	nder in	the	above	sub-head
		have not been intimated (July 2016).		-		

Head	Т	otal grant	Actual expenditure (₹ in lakh)	Excess (+) Saving (-)
2852	Industries			
80	General			
800	Other Expenditure			
Plan	STATE PLAN (ANNUAL PLAN & X	II TH PLAN)		
7. SP022	Incentive to Industrial Units in Lieu of F	Power Tariff Concession [C	CI]	
	O 25,00.00 R (-) 23,71.18	1,28.82		(-) 1,28.82
	Reasons for reduction of fund and non-ut	ilisation of residual fund ha	ave not been intimate	d (July 2016).
2058	Stationery and Printing			
00				
103	Government Presses			
Non Plan				
8. 001	West Bengal Government Press Alipore	[CI]		
	O 23,44.44 $R$ 16.69	23,61.13	19,00.86	(-) 4,60.27

Нє	ead		Total grant	Actual expenditure (₹ in lakh)	Excess (+) Saving (-)		
P	Plan S	STATE PLAN (ANNUA)	L PLAN & XII TH PLAN)				
9. SP		_	ery of W. B. Govt. Press, Alipore [CI]				
	C R	1,50.00 R (-) 1,21.04	28.96	20.89	(-) 8.07		
10. SP		Office [CI]	ation of Paper Store Godown at Static	onary			
	C R	,,,,,,,	21.69	7.57	(-) 14.12		
11. SP	C	1,07.00 }	ra Press [CI]	7.94	(-) 0.04		
2		(-) 99.62 J Industries General	7.96	7.7 <del>4</del>	(-) 0.04		
	800 (	Other Expenditure					
P	Plan S	STATE PLAN (ANNUA)	L PLAN & XII TH PLAN)				
12. SP			dustrial Promotional Activities				
	C R	$\begin{array}{ccc} 3,16.00 \\ 3,16.00 \end{array}$ $\begin{array}{ccc} (-) 2,91.92 \end{array}$	24.08	10.25	(-) 13.83		
13. SP	2008 \$	Scheme for Modernisation	and Computerisation of the Departm	nent [CI]			
	O R	}	95.64	15.71	(-) 79.93		
14. SP	14. SP009 New Incentive Scheme for Encouraging the Setting up of New Industrial Units [CI]						
	C	3,25,00.00 R (-) 74,52.13	2,50,47.87	3,13,75.00	+63,27.13		
	R	R (-) 74,52.13	2,00,11.07	2,12,72.00	03,27.13		
15. SP	I		emises of Commerce and Industries ranath Tagore Sarani (Camac Street),				
	(	O 5,50.00	A 67 01	91.26	() 2 96 55		
	1	O 5,50.00 R $(-)$ 82.19	4,67.81	81.26	(-) 3,86.55		

Reasons for reduction / enhancement of fund by way of re-appropriation / surrender and final saving / excess in the above cases have not been intimated (July 2016).

Head			Total grant	Actual expenditure (₹ in lakh)	Excess (+) Saving (-)		
<b>2058</b> <i>00</i>	Stationery	and Printing		( m mm)			
101	Purchase and Supply of Stationery Stores						
Non Plan							
16. 001	Stationery	Offices and Stores [Cl	[]				
	O	2,38.55	2,38.55	1,10.36	(-) 1,28.19		
	Reasons for saving have not been intimated (July 2016).						
	(v) Excess	occurred mainly unde	r:				
Head			Total grant	Actual expenditure	Excess (+) Saving (-)		
				(₹ in lakh)	0 ( )		
80 800 <b>Plan</b>							
	R	31,69.53	31,69.53	25,00.00	(-) 6,69.53		
	Reasons for	creation of fund by re	-appropriation and final saving	g have not been intima	ted (July 2016).		
06		g Industries neering Industries					
	Allocation	CAN (ANNUAL PLA of fund for implement infrastructure Upgrada	tation of the projects under				
	R	19,82.60	19,82.60	19,82.60	••		
	Reasons for (July 2016).		19,82.60 lakh based on actua	al expenditure have no	ot been intimated		
2852	Industries						
80	General						
003	Industrial I	Education-Research an	nd Training				
Plan	STATE PI	LAN (ANNUAL PLA	N & XII TH PLAN)				
19. SP004	Grants for	```	Fair Industrial Exhibition etc.	[CI]			
	O R	2,00.00	12,46.00	38,16.00	+25,70.00		

Reasons for enhancement of fund by way of re-appropriation and final excess in the above case have not been intimated (July 2016).

Head			Total grant	Actual expenditure (₹ in lakh)	Excess (+) Saving (-)
2852	Industries				
06	Engineering	g Industries			
103	Other Engin	neering Industri	es		
Plan	STATE PL	AN (ANNUAI	L PLAN & XII TH PLAN)		
20. SP002			Export Infrastructure & other allied DE) (State Share) [CI]	d	
	O	15,00.00	74.02.04	74.02.04	
	R	15,00.00 59,83.04	74,83.04	74,83.04	••
08	Consumer l	Industries			
600	Others				
Plan	STATE PL	AN (ANNUAI	L PLAN & XII TH PLAN)		
21. SP006	W.B. Indus	trial Developme	ent Corporation Ltd. [CI]		
	O	13,75.00			
		13,75.00 5,00.00	18,75.00	18,75.00	••
	R	5,00.00			
80	General				
800	Other Expe	enditure			
Plan	STATE PL	AN (ANNUAI	L PLAN & XII TH PLAN)		
22. SP001			IDC for Development in Infrastrury District". [CI]	cture	
	О	2,00.00 }	6,81.29	6,81.29	
	R	4,81.29			
	Reasons fo (July 2016).		t of fund based on actual of	expenditure have r	not been intimated

## Revenue ( Charged )

- (i) The appropriation closed with a saving of ₹2,50.00 lakh (100 per cent of budget provision).
- (ii) The entire saving amount of ₹2,50.00 lakh was surrendered by the department during the year.

(iii) Saving occurred mainly under:

Total Actual Excess (+)
Head appropriation expenditure Saving (-)
(₹ in lakh)

#### 2049 Interest Payments

- 01 Interest on Internal Debt
- 200 Interest on Other Internal Debts (Charged)

#### Non Plan

23. 038 Loans from WBIDFC Taken by C & I Department for Installation of CETP at Kolkata Leather Complex [CI]

$$O = 2,50.00$$
 $R = (-) 2,50.00$ 

Reasons for reduction of entire fund through re-appropriation/surrender in the above sub-head have not been intimated (July 2016).

### Capital (Voted)

- (i) The grant closed with a saving of ₹ 45,30.63 lakh (52.25 per cent of the budget provision). Out of total saving of ₹ 45,30.63 lakh, surrender of ₹ 49,24.58 lakh by the department proved injudicious.
- (ii) Similar saving was noticed in the grant during the last five years as under:

	Savir	ng
Year	Amount (₹ in lakh )	Percentage
2014-2015	45,61.83	25.97
2013-2014	60,86.80	33.58
2012-2013	26,27.84	64.13
2011-2012	79,49.23	79.15
2010-2011	32,53.03	59.37

(iii) Saving occurred mainly under:

** 1	Total grant	Actual	Excess (+)
Head	_	expenditure	Saving (-)
		(₹ in lakh)	

#### 4885 Other Capital Outlay on Industries and Minerals

- 01 Investments in Industrial Financial Institutions
- 190 Investments in Public Sector and Other Undertakings

### Plan STATE PLAN (ANNUAL PLAN & XII TH PLAN)

24. SP002 W. B. Industrial Development Corporation Ltd. [CI]

O 
$$25,00.00$$
  
R  $(-) 25,00.00$ 

Head	Total grant	Actual expenditure (₹ in lakh)	Excess (+) Saving (-)
6407	<b>Loans for Plantations</b>		
01	Tea		
190	Loans to Public Sector and Other Undertakings		
Non Plan			
25. 001	Loans to West Bengal Tea Development Corporation Ltd. [CI]		
	O 3,85.88 R (-) 3,85.88		
6551	Loans for Hill Areas		
60	Other Hill Areas		
101	Development of Hill Areas		
Non Plan	1		
	Loans to West Bengal Tea Development Corporation [CI]		
	O 8,82.00		
	O $= 8,82.00$ R $= (-)8,82.00$	••	••
6885	Other Loans to Industries and Minerals		
60	Others		
800	Other Loans		
Plan	STATE PLAN (ANNUAL PLAN & XII TH PLAN)		
27. SP001	Loans to West Bengal Industrial Infrastructure Development Corporation [CI]		
	O 1,00.00		
	R (-) 1,00.00	••	••

Head		Total grant	Actual expenditure (₹ in lakh)	Excess (+) Saving (-)
7465	Loans for General Financial and Tra	ading Institutions		
00				
102	Trading Institutions			
Non Plan				
28. 001	Loans to West Bengal Mineral Develo Corporation [CI] O 5,50.00 R (-) 5,50.00	pment and Trading		
	R (-) 5,50.00	<b></b>	<del>.</del>	<del></del>
	Reasons for withdrawal of entire fun have not been intimated (July 2016).	nd through re-appropriat	ion/surrender in the al	bove sub-heads
7465	Loans for General Financial and Tra	ading Institutions		
00				
102	Trading Institutions			
Plan	STATE PLAN (ANNUAL PLAN &	XII TH PLAN)		
29. SP001	Loans to W. B. Mineral Development	and Trading Corporation	[CI]	
	O 30,00.00 R (-) 10,00.00	20,00.00	20,00.00	<b></b>
	Reasons for reduction of fund July 2016).	based on actual exp	enditure have not b	peen intimated

(iv) Excess occurred mainly under: Actual Excess (+) **Total grant** expenditure Saving (-) Head (₹ in lakh) 4860 Capital Outlay on Consumer Industries 03 Leather 800 Other Expenditure Plan STATE PLAN (ANNUAL PLAN & XII TH PLAN) 30. SP001 Setting up of Leather Complex [CI] O 1,00.00 1,00.00 4,94.08 +3,94.08 Reasons for excess have not been intimated (July 2016). 6885 Other Loans to Industries and Minerals 60 Others 800 Other Loans Plan STATE PLAN (ANNUAL PLAN & XII TH PLAN) 31. SP006 Loans to West Bengal Industrial Development Corporation Ltd [CI] O 6,40.76 6,40.76

Reasons for enhancement of fund based on actual expenditure have not been intimated (July 2016).

### Capital (Charged)

(i) The amount of  $\stackrel{?}{\stackrel{?}{?}}$  6,00.00 lakh (100 per cent of the appropriation) was un-utilised by the department during the year.

(ii) Saving occurred mainly under:

Total Actual Excess (+)
Head appropriation expenditure Saving (-)
(₹ in lakh)

#### 6003 Internal Debt of the State Government

00

109 Loans from other Institutions

#### Non Plan

32. 019 Loans from W.B. Infrastructure Dev. Fin. Corpn. Ltd. Taken by C & I Department for Installation of CETP at Kolkata Leather Complex [CI]

O = 6,00.00 R = (-) 6,00.00

Reasons for withdrawal of entire fund through re-appropriation/surrender in the above sub-head have not been intimated (July 2016).

69

### **Grant No. 10 CONSUMER AFFAIRS (All Voted)**

Section	and Major Head	Total grant	Actual expenditure	Excess (+) Saving (-)
REVE	NITIE		(₹ in thousand)	
KE VE	NUE -			
Major	Head			
2052	Secretariat-General Service	es		
3456	Civil Supplies			
3475	Other General Economic S	Services		
Voted	-			

#### Voted -

Original	73,39,29	79,78,79	71,26,93	(-) 8,51,86
Supplementary	6,39,50			
Amount surrendered du	iring			Nil
the year (31 March 201	6)			

### **Notes and Comments -**Revenue (Voted)

- (i) In view of saving of ₹8,51.86 lakh (10.68 per cent of total budget provision) in the grant, supplementary provision of ₹ 6,39.50 lakh proved to be unnecessary.
- (ii) No portion of saving of ₹8,51.86 lakh was surrendered by the department during the year.
- (iii) Similar persistent saving occurred in the grant during the last five years as under:

	Savin	g
Year	Amount (₹ in lakh)	Percentage
2014-2015	16,73.38	23.27
2013-2014	11,04.87	16.90
2012-2013	18,01.93	27.92
2011-2012	13,26.84	27.06
2010-2011	10,21.04	25.22

(iv) Saving occurred mainly under:

Head	Total grant	Actual expenditure	Excess (+) Saving (-)
		(₹ in lakh)	

### 3456 Civil Supplies

00

104 Consumer Welfare Fund

### Non Plan

1. 001 State Matching Liability towards Consumer Welfare Fund [CA]

O 4,60.03 4,60.03 (-)4,60.03

Reasons for non-utilisation of entire budgeted fund have not been intimated (July 2016).

## **Grant No. 10 CONSUMER AFFAIRS**

1	Head			Total grant	Actual expenditure (₹ in lakh)	Excess (+) Saving (-)
	3475	Other Gen	neral Economic Services			
	00					
	106	Regulation	of Weights and Measures	3		
Non	Plan					
2.	001	Adoption o	of Metric System of Weigh	nts and Measures [CA]		
		O R	10,69.01 (-) 1.50	10,67.51	9,67.22	(-) 1,00.29
		Reasons for intimated (J		ay of re-appropriation/surre	ender and final saving	g have not been
	3456	Civil Supp	llies			
	00					
	001	Direction a	and Administration			
Non	Plan					
3.	004	Directorate	e of Consumers Affairs [C	A]		
		O	15,86.69	15,86.69	13,43.15	(-) 2,43.54

Reasons for saving in the sub-head have not been intimated (July 2016).

## **Grant No. 10 CONSUMER AFFAIRS**

(v) Excess occurred mainly under:

Head	Tota	l grant	Actual expenditure (₹ in lakh)	Excess (+) Saving (-)
3456	Civil Supplies			
00				
800	Other Expenditure			
Plan	CENTRAL SECTOR ( NEW SCHEMES	)		
4. CN001	Strengthening of Consumer Disputes Redre	ssal Commission	[CA]	
5. CN003	Consumer Awareness Programme [CA]		82.88	+ 82.88
		••	1,12.59	+ 1,12.59

Reasons for incurring expenditure without budget provision in the above sub-heads have not been intimated (July 2016).

Section and Major Head		Total grant or appropriation	Actual expenditure (₹ in thousand)	Excess (+) Saving (-)
REVE	NUE -			
Major	Head			
2049	<b>Interest Payments</b>			
2401	Crop Husbandry			
2551	Hill Areas			
2851	Village and Small Industries			
3451	Secretariat-Economic Services			
Voted				
Orig		6,44,70,96	4,28,65,95	(-) 2,16,05,01
Original $6,44,63,96$ Supplementary $7,00$		-,,, -	.,, ,	( ) =,= =,== ,= =
	ount surrendered during year (31 March 2016)			Nil
Charge	ed -			
Orig		1,88,49	1,88,48	(-) 1
,				Nil
	ount surrendered during year (31 March 2016)			TVII
CAPIT	ΓAL -			
Major				
4851	Capital Outlay on Village and Sm	all Industries		
6003	<b>Internal Debt of the State Govern</b>	ment		
6851	Loans for Village and Small Indu	stries		
6860	Loans for Consumer Industries			
Voted Orig				
_	inal 2,70,13,95 }	2,70,13,95	1,28,61,10	(-) 1,41,52,85
Amo	ount surrendered during year (31 March 2016)			Nil
Charge	ed -		_	
Č	nlementary 70.40	2,79,40	2,79,39	(-) 1
Amo	ount surrendered during year (31 March 2016)			Nil
Charge Orig Sup <sub>j</sub> Ame	ed - inal 2,00,00 plementary 79,40 ount surrendered during	2,79,40	2,79,39	(-) 1 <i>Nil</i>

### **Notes and Comments -**

### Revenue (Voted)

- (i) In view of overall saving of  $\stackrel{?}{\underset{?}{?}}$  2,16,05.01 lakh (33.51 per cent of budget provision), in the grant, supplementary provision of  $\stackrel{?}{\underset{?}{?}}$  7.00 lakh proved to be unjustified. No portion of saving of  $\stackrel{?}{\underset{?}{?}}$  2,16,05.01 lakh was surrendered by the department during the year.
- (ii) Similar saving of  $\stackrel{?}{\stackrel{?}{$\sim}}$  3,55,89.26 lakh (46.52 per cent of budget provision) and  $\stackrel{?}{\stackrel{?}{$\sim}}$  67,85.52 lakh (16.24 per cent budget provision) was noticed in the grant during the year 2014-2015 and 2013-2014 respectively.

(iii) Saving occurred mainly under:

Head		Total grant	Actual expenditure (₹ in lakh)	Excess (+) Saving (-)			
2851	Village and Small Industries						
00							
102	Small Scale Industries						
Plan	1 STATE PLAN (ANNUAL PLAN & XII TH PLAN)						
1. SP014	14 Micro and Small Enterprises Cluster Development Programme [CS]						
	O 15,60.00 R 13.49	15,73.49	11,48.40	(-) 4,25.09			
	R 13.49 \int	.,	,	(),			
2. SP017	Scheme for Development of SSI [CS]						
	O 10,00.00 R 0.31	10,00.31	8,67.49	(-) 1,32.82			
	K 0.51						
Augmentation of fund by way of re-appropriation and final saving have not been intimated (July 2016). Similar saving occurred in the sub-head at Sl. No. 2 during 2014-2015.							
2401	Crop Husbandry						
00							
119	Horticulture and Vegetable Crops						
	Plan STATE PLAN (ANNUAL PLAN & XII TH PLAN)						
3. SP043	National Fibre Mission under BRGF (CO) 11.90.00			( ) 11 00 00			
780	,2 0000	11,90.00	<b></b>	(-) 11,90.00			
	789 Special Component Plan for SC						
	an STATE PLAN (ANNUAL PLAN & XII TH PLAN)  157 National Fibre Mission under BRGF (BRGFS) [CS]						
	O 4,00.00	4,00.00	••	(-) 4,00.00			
796	Tribal Areas Sub-Plan						
Plan	n STATE PLAN (ANNUAL PLAN & XII TH PLAN)						
5. SP043	National Fibre Mission under BRGF (	BRGFS) [CS]					
	O 1,10.00	1,10.00		(-) 1,10.00			

	Head			Total grant	Actual expenditure (₹ in lakh)	Excess (+) Saving (-)
	2851	Village ar	nd Small Industries			
	00					
	103	Handloon	n Industries			
	Plan	STATE PLAN (ANNUAL PLAN & XII TH PLAN)				
6.	SP012	Development of Handloom Industries under BRGF(BRGFS) [CS]				
		O	3,95.00	3,95.00	••	(-) 3,95.00
	110	Composite	e Village and Small Industries	and Co-operatives		
No	n Plan					
7.	006	Scheme for Reimbursement of Special Rebate 10 per cent of the Value of Handloom Products Sold out of the Accumulative Stock [CS]				
		O	4,32.26	4,32.26	••	(-) 4,32.26
	Plan	STATE PLAN (ANNUAL PLAN & XII TH PLAN)				
8.	SP064	National Handloom Development Programme (Central Share) (OCASPS) [CS]				
		O	36,00.00	36,00.00	••	(-) 36,00.00
	789	Special Co	omponent Plan for SC			
	Plan	STATE PLAN (ANNUAL PLAN & XII TH PLAN)				
9.	SP055	National Handloom Development Programme ( Central Share)				
		O	11,00.00	11,00.00	••	(-) 11,00.00
	796	Tribal Areas Sub-Plan				
	Plan	STATE PLAN (ANNUAL PLAN & XII TH PLAN)				
10.	SP047	National I	Handloom Development Progra	amme ( Central Share)		
		O	3,00.00	3,00.00		(-) 3,00.00
	797	Transfer To Reserve Funds/Deposits Accounts SP-State Plan (Annual Plan & XIIth Plan)				
	Plan	STATE PLAN (ANNUAL PLAN & XII TH PLAN)				
11.	SP001	West Bengal Compensatory Entry Tax Fund (WBCETF) (WBETF) [CS]				
		O	1,30,00.00	1,30,00.00	••	(-) 1,30,00.00

Reasons for non-utilisation of entire budgeted fund in the above sub-heads have not been intimated (July 2016).

Head		Total grant	Actual expenditure (₹ in lakh)	Excess (+) Saving (-)		
2851	Village and Small Industries					
00						
103	Handloom Industries					
Plan	1 STATE PLAN (ANNUAL PLAN & XII TH PLAN)					
12. SP014	Industrial Infrastructure Development of Handloom Industries under West Bengal Entry Tax Fund (WBETF) [CS]					
	O 14,00.00 R (-) 2.81	13,97.19	6,33.63	(-) 7,63.56		
	R (-) 2.81	15,27.17	0,55.05	() 1,02.20		
110	110 Composite Village and Small Industries and Co-operatives					
Non Plan						
13. 008	Scheme for Extension of Pension Facilities to Weavers under Co- operative Fold [CS]					
	O 6,64.17 R (-) 34.38	6,29.79	5 51 71	( ) 79 09		
	R $(-)$ 34.38 $\int$	0,29.79	5,51.71	(-) 78.08		
Plan STATE PLAN (ANNUAL PLAN & XII TH PLAN)						
14. SP044	Handloom Cluster Development (State S	hare) [CS]				
	O 7,00.00 R (-) 5,11.32	1,88.68	1,06.25	(-) 82.43		
789	·	,	,	ν,		
	Plan STATE PLAN (ANNUAL PLAN & XII TH PLAN)					
	5. SP039 Scheme for Development of S S I [CS]					
	O 5,50.00	5.01.01	4.12.00	()0001		
	O 5,50.00 R (-) 48.09	5,01.91	4,12.00	(-) 89.91		

Reasons for reduction of fund by way of re-appropriation and final saving in the above sub-heads have not been intimated (July 2016).

	Head		Total grant	Actual expenditure (₹ in lakh)	Excess (+) Saving (-)	
	2851	Village and Small Industries				
	00					
	001	Direction and Administration				
Noi	n Plan					
16.	004	Directorate of Micro & Small Scale Ente				
		O 24,75.24	24,75.24	21,58.53	(-) 3,16.71	
	102	Small Scale Industries				
Non Plan						
17.	008	Scheme for S.S.I. [CS]				
		O 17,12.12	17,12.12	14,25.28	(-) 2,86.84	
	103	Handloom Industries				
Noi	n Plan					
18.	008	Schemes for Handloom Industries [CS]				
		O 12,71.85	12,71.85	10,00.71	(-) 2,71.14	
	105	Khadi and Village Industries				
	Plan	STATE PLAN (ANNUAL PLAN & XI	I TH PLAN)			
19.	SP006	Marketing assistance programme for K &	k VI			
		O 5,00.00	5,00.00	3,90.60	(-) 1,09.40	
20.	SP008	Industrial Infrastructure Development of under West Bengal Entry Tax Fund (WB				
		O 30,00.00	30,00.00	20,80.48	(-) 9,19.52	
	110	Composite Village and Small Industries and Co-operatives				
	Plan	STATE PLAN (ANNUAL PLAN & XII TH PLAN)				
21.		63 National Handloom Development Programme (State Share) (OCASPS) [CS]				
		O 13,00.00	13,00.00	6,26.69	(-) 6,73.31	
	789	Special Component Plan for SC				
	Plan	STATE PLAN (ANNUAL PLAN & XII TH PLAN)				
22.	SP032	32 Micro & Small Enterprises Cluster Development Programme [CS]				
		O 6,25.00	6,25.00	3,32.85	(-) 2,92.15	
	796	Tribal Areas Sub-Plan				
	Plan	STATE PLAN (ANNUAL PLAN & XII TH PLAN)				
23.	SP025	5 Micro & Small Enterprises Cluster Development Programme [CS]				
		O 3,15.00	3,15.00	1,91.50	(-) 1,23.50	
		Reasons for saving in the above sub-heads have not been intimated (July 2016).				

	Head	Total grant	Actual expenditure (₹ in lakh)	Excess (+) Saving (-)
	2851	Village and Small Industries		
	00			
	110	Composite Village and Small Industries and Co-operative	S	
24.		STATE PLAN (ANNUAL PLAN & XII TH PLAN) Handloom Export Cluster Development (State Share) [CS	8]	
		O 1,00.00 R (-) 1,00.00	••	••
25.	SP052	Health Insurance Scheme for Handloom Weavers [CS] O 3,40.00 \[ \]		
		$ \begin{array}{ccc} O & & 3,40.00 \\ R & & (-) 3,40.00 \end{array} $		
	789	Special Component Plan for SC		
		STATE PLAN (ANNUAL PLAN & XII TH PLAN)		
26.	SP017	Scheme for Development of Handloom Industries through Expansion & Promotional Activities [CS]	1	
		O $2,00.00$ R $(-) 2,00.00$	<b></b>	
27.	SP026	Handloom Cluster Development (State Share) [CS]		
		O 1,50.00 R (-) 1,50.00 $\right\}$	<b></b>	••
28.	SP038	Health Insurance Scheme for Handloom Weavers [CS]		
		$ \begin{array}{ccc} O & & 1,30.00 \\ R & & (-) & 1,30.00 \end{array} $		

Reasons for withdrawal of entire budgeted fund by way of re-appropriation have not been intimated (July 2016).

(iv) Saving mentioned above was partly counter-balanced by excess mainly under:

	Head		Total grant	Actual expenditure (₹ in lakh)	Excess (+) Saving (-)
	2851	Village and Small Industries			
	00				
	103	Handloom Industries			
	Plan	STATE PLAN (ANNUAL PLAN & XII T	H PLAN)		
29.	SP008	Scheme for Development of Handloom Indu Expansion and Promotional Activities [CS]	stries through		
		$ \begin{array}{ccc} O & & 14,35.00 \\ R & & 17,43.23 \end{array} $	31,78.23	61,45.29	+29,67.06
		Augmentation of fund by way of re-approgap	priation and final exce	ss have not been inti	mated (July
	2851	Village and Small Industries			
	00				
	102	Small Scale Industries			
	Plan	STATE PLAN (ANNUAL PLAN & XII T	H PLAN)		
30.	SP013	Incentive for Encouraging the Setting up of Expansion of Existing Enterprises [CS]	New Enterprises &		
		O 1,12,00.00 1,	12,00.00	1,19,56.65	+7,56.65
	789	Special Component Plan for SC			
	Plan	STATE PLAN (ANNUAL PLAN & XII T	H PLAN)		
31.	SP016	Incentive Scheme for Encouraging the Settin Units & Expansion of existing enterprises in			
		O 24,00.00	24,00.00	34,56.27	+10,56.27
	796	Tribal Areas Sub-Plan			
	Plan	STATE PLAN (ANNUAL PLAN & XII T	H PLAN)		
32.	SP010	Incentive for Encouraging the Setting up of expansion of existing enterprises [CS]	new enterprises &		
		O 10,00.00	10,00.00	12,54.89	+2,54.89
		Reasons for excess in the above sub-heads ha	we not been intimated (J	July 2016).	

# Capital(Voted)

- (i) The grant closed with a saving of ₹ 1,41,52.85 lakh (52.39 per cent of budget provision).
- (ii) No portion of saving of ₹ 1,41,52.85 lakh was surrendered by the department during the year.

(iii) Saving occurred mainly under: Excess (+) **Total grant** Actual expenditure Saving (-) Head (₹ in lakh) 4851 Capital Outlay on Village and Small Industries 00 102 Small Scale Industries Plan STATE PLAN (ANNUAL PLAN & XII TH PLAN) 33 SP019 Industrial Infrastructure Development Scheme (RIDF) [CS] 57,00.00 57,00.00 (-) 57,00.00 34. SP020 Cost of Agency Charges for Land and Construction of Buildings for the project under BRGF(Special) O 12,25.00 12,25.00 (-) 12,25.00 789 Special Component Plan for SC Plan STATE PLAN (ANNUAL PLAN & XII TH PLAN) 35. SP004 Industrial Infrastructure Development Scheme (RIDF) [CS] O 18,00.00 18,00.00 (-) 18,00.00 36. SP015 Cost of Agency Charges for Land and Construction of Buildings for the project under BRGF(Special) 0 4.50.00 4,50.00 (-)4,50.00796 Tribal Areas Sub-Plan Plan STATE PLAN (ANNUAL PLAN & XII TH PLAN) 37. SP004 Industrial Infrastructure Development Scheme (RIDF) [CS] 0 5,00.00 5.00.00 (-)5,00.0038. SP018 Cost of Agency Charges for Land and Construction of Buildings for the project under BRGF(Special) O 1,25.00 1,25.00 (-) 1,25.00 6851 Loans for Village and Small Industries 00 195 Loans to Composite Village and Small Industries Non Plan 010 Loans to Handloom Industries (W. B. State Handloom weavers Co-39. op. Society Ltd.)

Reasons for non-utilisation of entire budgeted fund in the above sub-heads have not been intimated (July 2016).

(-) 2,99.72

2,99.72

O

2,99.72

	Head			Total grant	Actual expenditure (₹ in lakh)	Excess (+) Saving (-)
	4851	Capital Ou	tlay on Village and Small Indu	ustries		
	00					
	102	Small Scale	e Industries			
	Plan	STATE PL	AN (ANNUAL PLAN & XII T	ΓH PLAN)		
40.	SP022	Scheme for	Development of SSI [CS]			
		О	2,64.00	2,64.00	1,48.11	(-) 1,15.89
41.	SP023	Infrastructu WBCETF	re Development and Cluster De	velopment out of		
		О	80,00.00	80,00.00	45,17.84	(-) 34,82.16
	109	Composite	Village and Small Industries Co	o-operatives		
	Plan	STATE PL	AN (ANNUAL PLAN & XII T	TH PLAN)		
42.	SP067	Equity Part	icipation for Kangsabati Co-ope	rative Spinning Mill [	CS]	
		О	5,00.00	5,00.00	40.00	(-) 4,60.00
	6860	Loans for C	Consumer Industries			
	01	Textiles				
	101	Loans to Co	o-operative Spinning Mills			
No	n Plan					
43.	001	Loans to W	est Bengal Co-operative Spinning	ng Mills Ltd. [CS]		
		О	10,50.00	10,50.00	8,21.91	(-) 2,28.09
		Reasons for saving in the sub-heads have not been intimated (July 2016).				

Head	I		Total grant	Actual expenditure	Excess (+) Saving (-)	
				(₹ in lakh)		
6851	Loans for	· Village and Small Industr	ries			
00						
195	195 Loans to Composite Village and Small Industries					
Non Plan	1					
44. 019	44. 019 Loans to West Bengal State Handloom Weavers Co-operative Limited for Payment of Outstanding Bank Dues (Tantuja) [CS]					
	O R	6,45.28 (-) 2,16.83	4,28.45		(-) 4,28.45	
		of fund by way of re-app July 2016).	propriation and non-uti	ilisation of residual fund	have not been	
	(iv) Excess	occurred mainly under:				
Head			Total grant	Actual expenditure (₹ in lakh)	Excess (+) Saving (-)	
				( ,		
6860	Loans for	Consumer Industries				
01	Textiles					
190	Loans to I	Public Sector and Other Und	lertakings			
Non Plan	1					
45. 003	3 West Dina	ajpur Spinning Mill [CS]				
	О	15,75.00	15,75.00	18,70.66	+2,95.66	
46. 019	9 Kalyani S	pinning Mill [CS]				
	О	25,20.00	25,20.00	27,36.83	+2,16.83	

Reasons for excess in the above sub-heads have not been intimated (July 2016).

Head		Total grant	Actual expenditure	Excess (+) Saving (-)
			(₹ in lakh)	
6860	<b>Loans for Consumer Industries</b>			
01	Textiles			
190	Loans to Public Sector and Other Underta	akings		
Plan	STATE PLAN (ANNUAL PLAN & XI	I TH PLAN)		
47. SP019	Rehabilitation of Kangsabati Co-operativ	e Spinning Mills Ltd	I	
			4,71.00	+4,71.00
	Reasons for incurring expenditure without	budget provision ha	ve not been intimated (Jul	y 2016).

### **Grant No. 12 PLANNING (All Voted)**

Section and Major Head  REVENUE -  Major Head	Total grant	Actual expenditure (₹ in thousand)	Excess (+) Saving (-)
2059 Public Works 2075 Miscellaneous General Services 2505 Rural Employment 2575 Other Special Areas Programmes 3451 Secretariat-Economic Services			
Voted - Original 2,32,57,78 Supplementary Amount surrendered during the year (31 March 2016)	2,32,57,78	2,28,53,70	(-) 4,04,08 12,44,11

#### **CAPITAL** -

### **Major Head**

- 4210 Capital Outlay on Medical and Public Health
- 4235 Capital Outlay on Social Security and Welfare
- 4575 Capital Outlay on other Special Areas Programmes

#### Voted -

Original	94,89,00	<b>.</b>	2,04,89,00	1,15,07,82	(-) 89,81,18
Supplementary	1,10,00,00		_, 0 ., 0 > , 0 0	1,10,07,02	( ) 0>,01,10
Amount surrendered during	g				1,08,26,74
the year (31 March 2016)					

#### **Notes and Comments -**

### Revenue (Voted )

- (i) In view of saving of ₹ 4,04.08 lakh (1.74 per cent of total budget provision) in the grant, surrender of ₹ 12,44.11 lakh by the department during the year proved injudicious.
- (ii) Similar saving was noticed in the grant during last two years as under:

Year		Savings	
	Amount		Percentage
	(₹ in lakh)		
2014-2015	14,13.21		5.69
2013-2014	26,58.41		11.32

(iii) Saving occurred mainly under:

Head		Total grant	Actual expenditure (₹ in lakh)	Excess (+) Saving (-)
2505	<b>Rural Employment</b>			
60	Other Programmes			
800	Other Expenditure			
Non Plan				
1. 001	District Plan Scheme [DP]			
	O 37,27.13 R (-) 5,53.27	31,73.86	21 72 90	10.02
	R (-) 5,53.27	31,/3.00	31,73.89	+0.03

No specific reason for withdrawal of fund by way of re-appropriation/surrender and final excess in the above case have been intimated (July 2016).

### 2505 Rural Employment

60 Other Programmes

800 Other Expenditure

### Plan STATE PLAN (ANNUAL PLAN & XII TH PLAN)

2. SP001 District Plan Scheme [DP]

#### 3451 Secretariat-Economic Services

00

090 Secretariat

#### Non Plan

038 Department of Planning [DP]

$$\begin{array}{ccc}
O & 6,76.97 \\
R & (-) 1,27.58
\end{array} \qquad 5,49.39 \qquad 5,49.39$$

	Head		Total grant	Actual expenditure (₹ in lakh)	Excess (+) Saving (-)
4.	101 <b>Plan</b> SP002	Planning Commission-Planning Board  STATE PLAN (ANNUAL PLAN & XI  Planning Organisation - Setting up of State			
		[DP]  O 2,00.00  R (-) 1,27.18	72.82	72.82	<u>.</u>
		Reasons for surrender of fund based on ac (July 2016.)  (iv) Excess occurred mainly under:	tual expenditure in the a  Total grant	bove cases have not l  Actual	Excess (+)
	Head			expenditure (₹ in lakh)	Saving (-)
5.	60 789 <b>Plan</b>	Other Special Areas Programmes  Others  Special Component Plan for SC  STATE PLAN (ANNUAL PLAN & XII  Bidhayak Elaka Unnayan Prakalpa [DP]  O 40,80.00  R (-) 90.00	TH PLAN) 39,90.00	42,30.00	+2,40.00
6.		Tribal Areas Sub-Plan  STATE PLAN (ANNUAL PLAN & XII  Bidhayak Elaka Unnayan Prakalpa [DP]  O 9,70.00  R (-) 1,20.00	TH PLAN) 8,50.00	10,80.00	+2,30.00

Reduction of fund by way of re-appropriation from the above sub-heads was required for providing additional fund under the sub-head at Sl. No. 7. Reasons for final excess in the above cases have not been intimated (July 2016).

Head		Total grant	Actual expenditure (₹ in lakh)	Excess (+) Saving (-)		
800	Other Expenditure					
Plan	STATE PLAN (ANNUAL PLAN &	XII TH PLAN)				
7. SP017	SP017 Bidhayak Elaka Unnayan Prakalpa [DP]					
	O 1,26,50.00 R 2,10.00 $\left.\begin{array}{cc} C & C & C & C & C \\ C & C & C & C & C \\ C & C &$	1,28,60.00	1,32,30.00	+3,70.00		
	Enhancement of fund through re-applied from sub-heads at Sl. Nos. 5 a have been intimated (July 2016).					
Capital ( Vo	ted)					
	(i) The grant closed with a saving of ₹	89,81.18 lakh (43.83 per	cent of total budget prov	vision).		
	(ii) In view of saving of ₹ 89,81.18 layear proved unjustified.	akh, surrender of ₹ 1,08,2	6.74 lakh by the departi	ment during the		
	(iii) Similar saving of ₹ 34,89.00 lak grant during 2014-2015.	ch (36.77 per cent of tota	al budget provision) was	s noticed in the		
Head	(iv) Saving occurred mainly under :	Total grant	Actual expenditure (₹ in lakh)	Excess (+) Saving (-)		
4575	Capital Outlay on other Special Are	eas Programmes				
02	Backward Areas					
001	Backward Regions Grant Fund (BRG	F)				
	Plan STATE PLAN (ANNUAL PLAN & XII TH PLAN)  8. SP002 Jangal Mahal Action Plan Funded by the State (BRGF)					
	S 1,10,00.00 R (-) 15,80.00	94,20.00	79,20.00	(-) 15,00.00		

Creation of fund by supplementary provision obtained in March 2016 was stated to be required for implementation of Jangal Mahal Action Plan by the State (BRGF). Reasons for surrender of fund and final saving have not been intimated (July 2016).

Head		Total grant	Actual expenditure (₹ in lakh)	Excess (+) Saving (-)
4575	Capital Outlay on other Special Areas I	Programmes		
60	Others			
800	Other Expenditure			
	STATE PLAN (ANNUAL PLAN & XII Land and Building of the Department of F			
	O 4,39.00 R (-) 1,96.74	2,42.26	2,42.26	<b></b>
	Reasons for surrender of fund based on ac (July 2016).	tual expenditure in	the above case have not	been intimated
4575	Capital Outlay on other Special Areas l	Programmes		
02	Backward Areas			
001	Backward Regions Grant Fund (BRGF)			
Plan	STATE PLAN (ANNUAL PLAN & XII	TH PLAN)		
10. SP001	Implementation of Integrated Action Plan [DP]	( Central Share) (E	BRGF)	
	O 90,00.00 R (-) 90,00.00			

Reasons for withdrawal of entire fund by way of re-appropriation/surrender have not been intimated (July 2016).

(v) Excess occurred mainly under: Actual Excess (+) **Total grant** expenditure Saving (-) Head (₹ in lakh) 4210 Capital Outlay on Medical and Public Health 03 Medical Education, Training and Research 105 Allopathy Plan STATE PLAN (ANNUAL PLAN & XII TH PLAN) 11. SP019 Implementation of Medical Facilities at Different Medical Colleges & Research Institutes 2,65.56 +2,65.56Expenditure incurred without budget provision attracts the criteria of New Services. 4575 Capital Outlay on other Special Areas Programmes 60 Others 789 Special Component Plan for SC Plan STATE PLAN (ANNUAL PLAN & XII TH PLAN) 12. SP007 Jangal Mahal Action Plan funded by the State (BRGF) [DP] 24,20.00 +24,20.00796 Tribal Areas Sub-Plan Plan STATE PLAN (ANNUAL PLAN & XII TH PLAN)

Reasons for incurring expenditure without budget provision in the above cases have not been intimated (July 2016).

6,60.00

+6,60.00

13. SP025 Jangal Mahal Action Plan funded by the State (BRGF) [DP]

### **Grant No. 13 HIGHER EDUCATION (All Voted)**

Section and Major Head  REVENUE -  Major Head	Total grant	Actual expenditure (₹ in thousand)	Excess (+) Saving (-)
<ul> <li>2202 General Education</li> <li>2203 Technical Education</li> <li>2204 Sports and Youth Services</li> <li>2205 Art and Culture</li> <li>2251 Secretariat-Social Services</li> <li>3454 Census Surveys and Statistics</li> </ul>			
Voted - Original 25,83,24,27 Supplementary 1,51,34,29 Amount surrendered during the year (31 March 2016)	27,34,58,56	25,45,26,53	(-) 1,89,32,03 Nil

#### CAPITAL -

### **Major Head**

### 4202 Capital Outlay on Education, Sports, Art and Culture

### 5054 Capital Outlay on Roads and Bridges

#### Voted -

Original	1,04,96,19	1,15,75,35	88,45,65	( ) 27 20 70	
Supplementary	10,79,16	1,13,73,33	88,43,03	(-) 27,29,70	
Amount surrendered during the year (31 March 2016)	9			Nil	

### **Notes and Comments -**

### Revenue (Voted)

- (i) In view of saving of  $\ref{1,89,32.03}$  lakh in the grant, supplementary provision of  $\ref{1,51,34.29}$  lakh obtained in March 2016 proved unjustified.
- (ii) No portion of saving of ₹ 1,89,32.03 lakh (6.92 per cent of total budget provision) was surrendered by the department during the year.
- (iii) Similar saving of ₹ 64,72.58 lakh (2.65 per cent ) was observed in the grant during 2014-2015.

(iv) Saving occurred mainly under:

Head	Total grant	Actual expenditure (₹ in lakh)	Excess (+) Saving (-)
2202	<b>General Education</b>		
03	University and Higher Education		
104	Assistance to Non-Government Colleges and Institutes		

Plan STATE PLAN (ANNUAL PLAN & XII TH PLAN)

1. SP002 Development of Non-Government Colleges [EH]

O 
$$28,20.00$$
 R  $28,47.35$   $26,94.00$  (-) 1,53.35

Augmentation of fund by way of re-appropriation was stated to be required to meet up the expenditure incurred on infrastructure development of Government Sponsored / Aided Colleges under various plan schemes. Reasons for final saving have not been intimated (July 2016).

#### 2202 General Education

03 University and Higher Education

102 Assistance to Universities

Non Plan

2. 022 West Bengal University of Teachers' Training, Education Planning and Administration

S 1,20.00 1,20.00 .. (-) 1,20.00

3. 023 Raiganj University

S 3,97.00 .. (-) 3,97.00

Creation of fund by supplementary provision obtained in March 2016 in the above sub heads was stated to be required for providing assistance to different Universities in West Bengal. Reasons for non-utilisation of entire budget provision in the above cases have not been intimated (July 2016).

Hea	d	Tota	l grant	Actual expenditure (₹ in lakh)	Excess (+) Saving (-)		
220	3 Technical	Education					
0	0						
11	2 Engineering	Engineering/Technical Colleges and Institutes					
Non Pla	n						
4. 0	15 New Engin	eering College at Purulia					
	S	3,35.71	3,35.71	••	(-) 3,35.71		
5. 0	16 New Engin	eering College at Cooch Behar					
	S	3,35.71	3,35.71	••	(-) 3,35.71		

Creation of fund by supplementary provision obtained in March 2016 was stated to be required for meeting additional requirement for establishment charges of Engineering Colleges. Reasons for non-utilisation of entire budget provision have not been intimated (July 2016).

#### 2202 General Education

- 03 University and Higher Education
- 103 Government Colleges and Institutes

#### Plan STATE PLAN (ANNUAL PLAN & XII TH PLAN)

6. SP005 Establishment of New Government College [EH]

2	17 52 38	17,52.38	15,05.09	(-) 2,47.29
3	17,52.38	17,32.38	13,03.09	(-) 2,47.29

Creation of fund by supplementary provision obtained in March 2016 was stated to be required for providing assistance to different Universities in West Bengal. Reasons for final saving have not been intimated (July 2016).

]	Head		Total grant	Actual expenditure (₹ in lakh)	Excess (+) Saving (-)	
	2202 Gener	al Education				
	03 Univer	rsity and Higher Educatio	on			
	102 Assista	ance to Universities				
Non	Plan					
7.	009 Develo	opment of Universities [E	H]			
	O	32,00.00				
	S	41,57.78 15,22.63	88,80.41	45,92.22	(-) 42,88.19	
	R	15,22.63				
	103 Govern	nment Colleges and Instit	utes			
Non	Plan					
8.	009 Govern	nment Colleges and Instit	tutes [EH]			
	O	1,64,65.66				
	S	13,18.02 (-) 2,30.00	1,75,53.68	1,40,75.79	(-) 34,77.89	
	R	(-) 2,30.00				
	Enhancement of fund by supplementary provision in March 2016 was stated to be required for providing assistance to difference Universities in West Bengal. Reasons for enhancement / withdrawal of fund by way of re-appropriation and final saving have not been intimated (July 2016).					

#### 2204 Sports and Youth Services

00

102 Youth Welfare Programmes for Students

#### Non Plan

9. 001 National Cadet Corps

Enhancement of fund by supplementary provision in March 2016 was stated to be required for Establishment Charges and conducting training camp of NCC (State Share). Reasons for final saving have not been intimated (July 2016).

	Head		Total grant	Actual expenditure (₹ in lakh)	Excess (+) Saving (-)
	2202 General	Education			
	03 Universi	ity and Higher Educatio	n		
	102 Assistan	ce to Universities			
Nor	ı Plan				
10.	001 Calcutta	University [EH]			
	O S	1,99,14.04 20,72.56	2,19,86.60	1,96,44.50	(-) 23,42.10
11.	003 Kalyani O S	University [EH] 51,08.25 19,71.79	70,80.04	54,97.94	(-) 15,82.10
12.	015 Establish	nment of a New Univers	sity at Malda [EH]		
	O S	4,05.69 1,95.43	6,01.12	3,71.26	(-) 2,29.86
13.	017 Sidho K O S	anho Birsha University  4,42.46  99.05	[EH] 5,41.51	4,42.46	(-) 99.05
14.	018 Establisl	hment of a new Univers	ity at Cooch Behar		
	O S	56.18 1,13.90	1,70.08	56.18	(-) 1,13.90

Enhancement of fund by supplementary provision in March 2016 in the above sub-heads was stated to be required for providing assistance to different Universities in West Bengal. Reasons for final saving in the above sub heads have not been intimated (July 2016).

	Head			Total grant	Actual expenditure (₹ in lakh)	Excess (+) Saving (-)	
	2202	General Ed	ucation				
	03	University a	nd Higher Education				
	103	Government	t Colleges and Institutes				
Noi	ı Plan		C				
15.			nt of other Government	Colleges [EH]			
		O R	1,17.62 2,30.00	3,47.62	30.13	(-) 3,17.49	
	Reasons for enhancement of fund by way of re-appropriation and final saving have not been intimated (July 2016).						
	2203	Technical E	Education				
	00						
	102	Assistance to	o Universities for Techr	nical Education			
	Plan	STATE PL	AN (ANNUAL PLAN	& XII TH PLAN)			
16.			f Technical University [				
		O	1,10.00	1,10.00		(-) 1,10.00	
		Reasons for (July 2016).	non-utilisation of entire	e budgeted fund in the abo	ove sub-head have not	been intimated	
	2202	General Ed	ucation				
	03	University a	and Higher Education				
	001		d Administration				
	ı Plan						
17.	001		of Education [EH]				
		O	12,50.72	12,50.72	10,98.88	(-) 1,51.84	
	102	Assistance to	o Universities				
Nor	ı Plan						
18.	004		niversity [EH]				
			,11,86.62	1,11,86.62	91,88.98	(-) 19,97.64	
19.	006	Rabindra Bl	narati University [EH]				
		O	49,05.50	49,05.50	41,82.13	(-) 7,23.37	

	Head		•	Total grant	Actual expenditure (₹ in lakh)	Excess (+) Saving (-)
20.	014	Establishme	ent of a New University at E	Barasat [EH]		
		О	9,82.49	9,82.49	8,16.81	(-) 1,65.68
	103	Governmen	t Colleges and Institutes			
No	n Plan					
21.	010	Bidhan Na	gar Government College [E	H]		
		O	10,01.91	10,01.91	8,79.44	(-) 1,22.47
	104	Assistance	to Non-Government College	es and Institutes		
No	n Plan					
22.	007	Salary Defi	cit Schemes for Non-Govern	nment Colleges [EH]		
		0	13,70.90	13,70.90	6,25.07	(-) 7,45.83
			AN (ANNUAL PLAN & X			
23.	SP006		Non-Government Colleges Scheme [EH]	s under State Level		
		O	3,56.95	3,56.95	2,67.91	(-) 89.04
	800	Other Expe	nditure			
	Plan	STATE PL	AN (ANNUAL PLAN & X	XII TH PLAN)		
24.	SP001	National Se	rvices Scheme (State Share)	) [EH]		
		O	3,63.00	3,63.00	1,79.02	(-) 1,83.98
25.	SP015		rvice Scheme (Central Shar	, , , , , , , , , , , , , , , , , , ,		
		О	4,23.50	4,23.50	2,50.80	(-) 1,72.70
	80	General				
	107	Scholarship	S			
	n Plan					
26.	008	•	al Government Merit-cum-N	1.2		
		О	42,73.24	42,73.24	35,18.14	(-) 7,55.10
	800	Other Expe	nditure			
	n Plan					
27.	024		to Messes and Hostels Attac nment Institutions for Stude			
		O	9,99.87	9,99.87	76.49	(-) 9,23.38

]	Head			Total grant	Actual expenditure (₹ in lakh)	Excess (+) Saving (-)
	2203	Technic	cal Education			
	00					
	112	Enginee	ering/Technical College	es and Institutes		
Nor	ı Plan					
28.	013	Enginee	ering College at Kalyar	ni [EH]		
		O	10,70.78	10,70.78	7,85.31	(-) 2,85.47
	800	Other E	xpenditure			
Nor	ı Plan					
29.	004		nce to Messes and Host ering and Technical Ins	tels Attached to Govt. and Non-C stitutions [EH]	Govt.	
		O	1,96.19	1,96.19	11.18	(-) 1,85.01
		Reasons	for saving in the above	e sub-heads have not been intima	ted (July 2016).	
	2202	Genera	l Education			
	03	Univers	ity and Higher Educat	ion		
	102	Assistar	nce to Universities			
30.	SP012	Establis	hment of a new Univer	LAN & XII TH PLAN) rsity at Cooch Behar		
		O R	7,00.00 (-) 1,89.33	5,10.67	5,10.67	••
31.	SP015	Constru	ction of a new Univers	sity at Bankura [EH]		
		O R	8,00.00 } (-) 1,75.00 }	6,25.00	6,25.00	<b></b>

Reasons for reduction of fund by way of re-appropriation based on actual expenditure in the above sub-heads have not been intimated (July 2016).

]	Head	Total grant	Actual expenditure (₹ in lakh)	Excess (+) Saving (-)
	2202 General Education			
	03 University and Higher Educati	ion		
	102 Assistance to Universities			
Non	ı Plan			
32.	002 Jadavpur University [EH]			
	O 1,88,04.87 R (-) 6,30.48	1 81 74.39	1,81,14.09	(-) 60.30
33.	016 Presidency University [EH]			
	O 21,39.00 R $(-)$ 8,63.19	12,75.81	12,27.56	(-) 48.25
34.	020 Diamond Harbour Women's U	niversity		
	O 1,50.00 R $(-)$ 28.96	1,21.04	63.67	(-) 57.37
	104 Assistance to Non-Governmen	t Colleges and Institutes		
	n Plan			
35.	001 Assistance to Non-Govt. Colle	ge and Institutes [EH]		
	O 11,63,57.41 $\left.\begin{array}{c} O \\ R \end{array}\right.$ (-) 2,00.00	11,61,57.41	10,93,10.17	(-) 68,47.24
	2203 Technical Education			
	00			
•	112 Engineering/Technical College	es and Institutes		
Non 36.	n Plan 003 College of Ceramic Technolog	ny Calcutta [FH]		
50.		y, Calcula [LII]		
	O $6,08.72$ R $(-) 17.59$	5,91.13	3,99.33	(-) 1,91.80
37.	005 College of Textile Technology	, Serampur [EH]		
	O 5,87.84 R (-) 19.70	5,68.14	4,72.87	(-) 95.27

Reasons for withdrawal of funds by way of re-appropriation and final saving in the above subheads have not been intimated (July 2016).

Actual

Excess (+)

**Total grant** 

(v) Saving mentioned above was partly counter-balanced by excess mainly under  $\,:\,$ 

Head	Tomi gran		enditure S	aving (-)
		(₹ i	in lakh)	
2202	General Education			
03	University and Higher Education			
104	Assistance to Non-Government Colleges and Ins	titutes		
Plan	STATE PLAN (ANNUAL PLAN & XII TH P	LAN)		
38. SP016	Rashtriya Uchchtar Shiksha Abhiyan (State Shan	e) (OCASPS) [EH]		
	$ \begin{array}{ccc} O & & 11,18.11 \\ S & & 10,83.55 \end{array} $ 22,01.6	6 39	,15.57	+17,13.91
	Enhancement of fund by supplementary provision be required for providing assistance to different in the above sub-head have not been intimated (J	Universities in West I		
	Technical Education			
00				
	Engineering/Technical Colleges and Institutes CENTRALLY SPONSORED (NEW SCHEMI	<b>(25)</b>		
	State Project Facilitation Programme (TEQIP-II)	•		
		23	3,53.00	+23,53.00
Dlon	CTATE DI ANI/ANNIHAI DI ANI 9. VII TII DI	A INT		
	STATE PLAN (ANNUAL PLAN & XII TH PI Establishment of a new Engineering College at K			
21 007	Zomonomine or wine w Zingmeeting Conege us ra		1,19.76	+1,19.76
41. SP008	Development of the College of Leather Technolo	gy, Calcutta [EH]		
40 GD010			1,23.54	+1,23.54
42. SP010	State Project Facilitation Unit under Technical Ed Improvement Programme (TEQIP) [State Share]			
			3,81.00	+13,81.00
	Expenditure incurred in the above sub-heads supplementary budget. The sub-heads attract the c			original or
2202	General Education			
	University and Higher Education			
	Assistance to Universities STATE PLAN (ANNUAL PLAN & XII TH PI	.AN)		
	Diamond Harbour Women's University			
	-			
	O $7,00.00$ R $3,64.33$ $10,64$	1.33	0,64.33	••
2203	Technical Education			
00				
112	Engineering/Technical Colleges and Institutes			
Non Plan				
44. 014	Contributions to Govt engineering Colleges towa	rds Block Grant		
	$ \begin{array}{ccc} O & 4,26.89 \\ R & 90.05 \end{array} $ 5,10	5.94	5,16.94	
	R 90.05 $\int$	,,, <del>,,</del> ,	J,1U.J <del>T</del>	••
1	Reasons for augmentation of fund by way of re-ap	propriation have not be	een intimated (July	2016).

Head		Total grant	Actual expenditure (₹ in lakh)	Excess (+) Saving (-)		
2202	<b>General Education</b>	eneral Education				
03	University and Higher Education	niversity and Higher Education				
102	Assistance to Universities					
Plan	STATE PLAN (ANNUAL PLAN &	STATE PLAN (ANNUAL PLAN & XII TH PLAN)				
45. SP001	Development of Universities [EH]					
	O 1,27,00.00	1,27,00.00	1,31,78.14	+4,78.14		
104	Assistance to Non-Government College	eges and Institutes				
Plan	STATE PLAN (ANNUAL PLAN &	& XII TH PLAN)				
46. SP017	Rashtriya Uchchtar Shiksha Abhiyar [EH]	n (Central Share) (OCASPS)				
	O 20,76.50	20,76.50	62,36.35	+41,59.85		
2204	<b>Sports and Youth Services</b>					
00						
101	Physical Education					
Non Plan						
47. 004	Improvement and Expansion of Teac	cher's Training Facilities [EH]				
	O 2,19.29	2,19.29	3,66.39	+1,47.10		
<b>2205</b> <i>00</i>	Art and Culture					
	Promotion of Arts and Culture					
	STATE PLAN (ANNUAL PLAN & Improvement and Development of C	·				
46. 51 001	Cultural, Aesthetic and Educational					
	O 9,00.00	9,00.00	10,11.36	+1,11.36		
	Reasons for final excess in the above	cases have not been intimated	d (July 2016).			

# Capital (Voted)

- (i) In view of saving of ₹ 27,29.70 lakh in the grant supplementary provision of ₹ 10,79.16 lakh obtained in March 2016 proved injudicious.
- (ii) No portion of saving of ₹ 27,29.70 lakh (23.58 per cent of total budget provision) was surrendered by the department during the year.
- (iii) Similar saving was noticed in the grant during the last two years as under:

	Savin	ıg
Year	Amount (₹in lakh)	Percentage
2014-2015	24,57.92	17.59
2013-2014	37,97.51	41.40

(iv) Saving occurred mainly under:

Head			Total grant	Actual expenditure (₹ in lakh)	Excess (+) Saving (-)
4202	Capital Ou	ıtlay on Education,	Sports, Art and Culture		
01	General Ed	lucation			
203	University a	and Higher Educatio	on		
Plan	STATE PL	LAN (ANNUAL PL	AN & XII TH PLAN)		
49. SP011	Developme	ent of Presidency Uni	iversity [EH]		
	O R	5,50.00 1,36.35	6,86.35	4,64.34	(-) 2,22.01
	Reasons for (July 2016).	enhancement of fund	d by way of re-appropriation and	final saving have not	been intimated
<b>5054</b>	-	ntlay on Roads and i	Bridges		
337	Road Work	cs			
Plan	STATE PL	LAN (ANNUAL PL	AN & XII TH PLAN)		
50. SP025	Establishme	ent of new Governm	nent Engineering College		
	O	10,00.00	10,00.00	••	(-) 10,00.00
789	Special Cor	mponent Plan for SC	C		
Plan	STATE PL	LAN (ANNUAL PL	AN & XII TH PLAN)		
51. SP018	Establishme	ent of new Governm	nent Engineering College		
	O	4,00.00	4,00.00	••	(-) 4,00.00
796	Tribal Area	s Sub-Plan			
Plan	STATE PL	LAN (ANNUAL PL	AN & XII TH PLAN)		
52. SP018	Establishme	ent of new Governm	nent Engineering College		
	O	2,00.00	2,00.00	••	(-) 2,00.00
	Reasons for (July 2016).		entire budgeted fund in the above	ve sub heads have no	t been intimated

	Head			Total grant	Actual expenditure (₹ in lakh)	Excess (+) Saving (-)		
	4202	Capital O	apital Outlay on Education, Sports, Art and Culture					
	01	General E	ducation					
	203	University	and Higher Educatio	on				
	Plan	STATE PI	LAN (ANNUAL PL	AN & XII TH PLAN)				
53.	SP002		Development of Darjeeling Government College, Darjeeling (Higher) [EH]					
		O	1,00.00	1,00.00	6.83	(-) 93.17		
54.	SP005	Establishm	nent of New Governm	nent Colleges (Higher) [EH]				
		O	43,67.91	43,67.91	39,04.63	(-) 4,63.28		
	02	Technical .	Education					
	105	Engineerin	g/Technical Colleges	s and Institutions				
	Plan	STATE PI	LAN (ANNUAL PL	AN & XII TH PLAN)				
55.	SP003	Development of the College of Leather Technology, Calcutta (Higher) [EH]						
		O	1,81.50	1,81.50	60.01	(-) 1,21.49		
	03	Sports and	Youth Services					
	800	Other Expe	enditure					
	Plan	STATE PI	LAN (ANNUAL PL	AN & XII TH PLAN)				
56.	SP001	Teachers T	Training Facilities in I	Physical Education Higher [EH	[]			
		O	2,65.00	2,65.00	44.89	(-) 2,20.11		
		Reasons for saving in the above cases have not been intimated (July 2016).						
	4202	Capital Outlay on Education, Sports, Art and Culture						
	01	General E	ducation					
	203	University	and Higher Educatio	on				
	Plan	STATE PI	LAN (ANNUAL PL	AN & XII TH PLAN)				
57.	SP006	Developme	ent of Govt. B. Ed. C	olleges (Higher) [EH]				
		O R	4,00.00 (-) 2,50.00	1,50.00	20.10	(-) 1,29.90		

Head		Total grant	Actual expenditure (₹ in lakh)	Excess (+) Saving (-)
4202	2 Capital Outlay on Ed	lucation, Sports, Art and Culture		
02	? Technical Education			
105	5 Engineering/Technical	Colleges and Institutions		
Plan	STATE PLAN (ANNU	JAL PLAN & XII TH PLAN)		
58. SP004	(Higher) [EH]	ege of Textile Technology, Berhampor	e	
	O 1,65.00 R (-) 1.13	1,63.87	72.81	(-) 91.06
59. SP005	Development of the Coll (Higher) [EH]	ege of Textile Technology, Serampore		
	O 1,92.50 R $(-)$ 95.11	97.39	69.32	(-) 28.07
04	Art and Culture			
104	Archives			
	STATE PLAN (ANNUA Development of State An	AL PLAN & XII TH PLAN) rchives - (Higher) [EH]		
	O 4,50.00 R (-) 1,36.35	3,13.65	3,05.65	(-) 8.00
	R (-) 1,36.35			
]	Reasons for withdrawal of have not been intimated (a) Excess occurred mainly	- ,	nd final saving in the	above sub-heads
				_
Head		Total grant	Actual expenditure	Excess (+) Saving (-)
	Canital Outless on Book	la and Duldana	(₹ in lakh)	
04	Capital Outlay on Road District and Other Road Road Works	_		
		AL PLAN & XII TH PLAN) t (Special) funded by State		
789	S 6,74.53 Special Component Plan	6,74.53 for SC	9,92.17	+3,17.64
		AL PLAN & XII TH PLAN) (Special) funded by State		
	S 2,69.75	2,69.75	3,50.45	+80.70

Creation of fund in the above sub heads by supplementary provision obtained in March 2016 was stated to be required for providing State Fund for the schemes under Backward Region Grant (Special) Fund. Reasons for final excess have not been intimated (July 2016).

Head	Total grant	Actual expenditure (₹ in lakh)	Excess (+) Saving (-)
4202	Capital Outlay on Education, Sports, Art and Culture		
02	Technical Education		
105	Engineering/Technical Colleges and Institutions		
	STATE PLAN (ANNUAL PLAN & XII TH PLAN) Establishment of a new Engineering College at Cooch Behar		
	••	6,00.00	+6,00.00

Expenditure incurred in the above sub head without budget provision either in original or supplementary budget attracts the criteria of New Services.

104

Section and Major Head	Total grant	Actual expenditure (₹ in thousand)	Excess (+) Saving (-)
REVENUE - Major Head		( <b>x</b> in thousand)	
2202 General Education 2205 Art and Culture 2235 Social Security and Welfare 2251 Secretariat-Social Services 2515 Other Rural Development Programm	nes		
Voted - Original 2,52,21,66 Supplementary 5,35,06 Amount surrendered during the year (31 March 2016)	2,57,56,72	2,35,50,70	(-) 22,06,02 Nil

#### **CAPITAL** -

### **Major Head**

- 4202 Capital Outlay on Education, Sports, Art and Culture
- 4235 Capital Outlay on Social Security and Welfare

### Voted -

Original	6,96,24	6,96,24	6,26,07	(-) 70,17
Supplementary	]			. , ,
Amount surrendered during the year (31 March 2016)				Nil

#### **Notes and Comments -**

### Revenue (Voted)

- (i) In view of overall saving of ₹ 22,06.02 lakh (8.56 per cent of total budget provision), supplementary provision of ₹ 5,35.06 lakh obtained in March 2016 proved to be unjustified.
- (ii) No portion of saving of  $\stackrel{?}{\stackrel{\checkmark}}$  22,06.02 lakh was surrendered by the department during the year. Similar saving was noticed in the grant during the last five years as under:

Covinge

Year	Sav	ings
	Amount (₹ in lakh)	Percentage
2014-2015	57,50.26	20.61
2013-2014	50,52.69	20.46
2012-2013	75,77.71	27.48
2011-2012	1,23,52.51	50.10
2010-2011	37,60.63	17.93

(iii) Saving occurred mainly under:

	Head			Total grant	Actual expenditure (₹ in lakh)	Excess (+) Saving (-)
	2235	Social Secu	urity and Welfare			
	02	Social Wel	fare			
	789	Special cor	mponent plan for S	C		
	Plan	STATE PI	LAN (ANNUAL PI	LAN & XII TH PLAN)		
1.	SP033	Developme	ent and Expansion of	of Social Welfare Homes [EM]		
		O	2,70.00	2,70.00	••	(-) 2,70.00
	796	Tribal Area	as Sub-Plan			
		STATE PLAN (ANNUAL PLAN & XII TH PLAN)				
2.	SP035	-	-	of Social Welfare Homes [EM]		
		0	1,02.00	1,02.00	••	(-) 1,02.00
	Reasons for non-utilisation of entire fund in the above sub-heads have not been intimated (July 2016).					
	2202	General E	ducation			
	04	Adult Educ	cation			
	200	Other Adul	It Education Progra	mmes		
			·	LAN & XII TH PLAN)		
3.	SP005		lucational Develops cation (Central Shar	ment including Teacher Training an re)	d	
	anoo (	0	8,51.00	8,51.00	5,40.54	(-) 3,10.46
4.	SP006		ducational Develops cation (State Share)	ment including Teacher Training an	d	
		O	2,84.00	2,84.00	1,80.18	(-) 1,03.82
	789	Special Co	mponent Plan for S	C		
	Plan	STATE PI	LAN (ANNUAL P	LAN & XII TH PLAN)		
5.	SP003		lucational Develops cation (Central Shar	ment including Teacher Training an re)	d	
		O	2,47.00	2,47.00	1,56.00	(-) 91.00
	05	Language	Development			
	800	Other Expe	enditure			
No	n Plan					
6.	002	Developme	ent of Institutions fo	or Education of the Handicapped [E	M]	
		O	15,03.19	15,03.19	14,04.28	(-) 98.91

Head		Total grant	Actual expenditure (₹ in lakh)	Excess (+) Saving (-)	
2235	Social Security and Welfare				
02	Social Welfare				
104	Welfare of Aged, Infirm and Destitute				
Plan	STATE PLAN (ANNUAL PLAN & Y	XII TH PLAN)			
7. SP004	Development and Expansion of Social Welfare Homes [EM]				
	O 8,68.00	8,68.00	7,47.83	(-) 1,20.17	
	Other Rural Development Programm	nes			
00					
102	Community Development				
<b>Non Plan</b> 8. 013	Block Establishments for M.E.E. Depa	rtment [EM]			
6. 01 <i>5</i>	O 5,67.23	5,67.23	3,87.33	(-) 1,79.90	
	5,67.25	3,07.23	2,07.22	( ) 1,77.50	
	Reasons for saving in the above sub-h	eads have not been intin	nated (July 2016).		
2202	General Education				
04	Adult Education				
	Other Adult Education Programmes				
Non Plan	Other Adult Education Frogrammes				
	Literacy Programme [EM]				
	O 1,93.99 R $(-)$ 7.40	1,86.59	1,08.89	(-) 77.70	

Head		Total grant	Actual expenditure (₹ in lakh)	Excess (+) Saving (-)
	General Other Expenditure			
Non Plan				

#### N

10. 001 Strengthening of School Education Service [EM]

Reasons for withdrawal of fund by way of re-appropriation/surrender in the above sub-heads and final saving have not been intimated (July 2016).

#### 2202 General Education

80 General

001 Direction and Administration

#### Non Plan

006 Directorate of Library Services [EM] 11.

Supplementary provision in March 2016 was stated to be required for providing additional provision towards establishment charges of Directorate of Library Services. Reasons for final saving have not been intimated (July 2016).

(iv) Excess occurred mainly under:

Head			Total grant	Actual expenditure (₹ in lakh)	Excess (+) Saving (-)
2202	General E	ducation			
80	General				
789	Special Con	mponent Plan for SC			
Plan	STATE PL	AN (ANNUAL PLAN	& XII TH PLAN)		
12. SP001	Developme	ent and Expansion of Lib	ary Services [EM]		
	O	2,58.88	2,58.88	4,72.26	+2,13.38
800	Other Expe	enditure			
Plan	STATE PL	LAN (ANNUAL PLAN	& XII TH PLAN)		
13. SP001	Development and Expansion of Library Services [EM]				
	О	32,48.50	32,48.50	34,36.19	+1,87.69

Reasons for excess in the above sub-heads have not been intimated (July 2016).

### Capital (Voted)

- (i) The grant closed with a saving of ₹ 70.17 lakh (10.08 per cent of budget provision).
- (ii) No portion of saving of ₹ 70.17 lakh was surrendered by the department during the year.
- (iii) Similar saving was noticed in the grant during the last five years as under :

Year	Sav	vings
	Amount (₹ in lakh)	Percentage
2014-2015	4,59.04	57.38
2013-2014	6,28.79	71.45
2012-2013	8,41.89	76.54
2011-2012	11,39.42	74.73
2010-2011	12,34.57	91.53

### **Grant No. 15 SCHOOL EDUCATION (All Voted)**

Section a	nd Major Head	Total grant	Actual expenditure (₹ in thousand)	Excess (+) Saving (-)
REVEN	NUE -			
Major l	Head			
2202	<b>General Education</b>			
2204	<b>Sports and Youth Services</b>			
2251	Secretariat-Social Services			
2551	Hill Areas			
Voted - Origin		2,09,93,30,90	1,69,71,25,85	(-) 40,22,05,05
Amou	ant surrendered during ear (31 March 2016)			Nil

#### **CAPITAL** -

### **Major Head**

### 4202 Capital Outlay on Education, Sports, Art and Culture

<b>T</b> 7	^	ta	А	
v	()	æ	Œ	-

Original	1,63,00,00	2,63,00,00	98,72,04	(-) 1,64,27,96
Supplementary	1,00,00,00			,,,,,,,,,,,,,,,,,,,,,,,,,,,,,,,,,,,,,,,
Amount surrendered durin	g			Nil
the year (31 March 2016)				

#### **Notes and Comments -**

### Revenue (Voted)

- (i) The grant closed with a saving of ₹ 40,22,05.05 lakh (19.16 per cent of total budget provision).
- (ii) No portion of saving of ₹ 40,22,05.05 lakh was surrendered by the department during the year.
- (iii) Similar saving of ₹ 10,58,49.77 lakh (5.90 per cent of budget provision) and ₹ 21,18,46.86 lakh (12.45 per cent of budget provision) was observed in the grant during 2014-2015 and 2013-2014 respectively.

### **Grant No. 15 SCHOOL EDUCATION**

(iv) Saving occurred mainly under:

Head	Total grant	Actual expenditure	Excess (+) Saving (-)
12000		(₹ in lakh)	

#### 2202 General Education

- 01 Elementary Education
- 112 National Programme of Mid Day Meals in Schools

#### Non Plan

1. 001 Mid-Day Meal for Children [ES]

O 
$$3,17.02$$
 R  $0.31$ 

3,17.33

1,99.79

(-) 1,17.54

Augmentation of fund through re-appropriation in the above sub-head was made by reducing the budget provision from sub-head at Sl. No. 62. Reasons for final saving have not been intimated (July 2016).

#### 2202 General Education

- 01 Elementary Education
- 112 National Programme of Mid Day Meals in Schools

#### Plan STATE PLAN (ANNUAL PLAN & XII TH PLAN)

2. SP008 National Programme Nutritional Support to Primary Education (Mid-Day Meal) (Central Share) (OCASPS)

7,78,68.35

4,37,82.84

(-) 3,40,85.51

800 Other Expenditure

#### Plan STATE PLAN (ANNUAL PLAN & XII TH PLAN)

3. SP003 Provision for Incentive to the Development of Elementary Education

2,73,75.78

2,27,80.89

(-) 45,94.89

4. SP031 Development of Academic Infrastructure

(-) 14,88.10

# **Grant No. 15 SCHOOL EDUCATION**

Н	ead	Total grant	Actual expenditure (₹ in lakh)	Excess (+) Saving (-)		
2	202	General Education				
	02	Secondary Education				
	001	Direction and Administration				
Non l	Plan					
5.	005	Payment of Service Charges to Banks [ES]				
		O 32,51.69 R (-) 23.76 }	1,43.57	(-) 30,84.36		
		Reasons for reduction of fund through re-appropriation and final saving in the above sub-heads have not been intimated (July 2016).				
2	2202	General Education				
	01	Elementary Education				
	107	Teachers Training				
Non l						
6.	001	Primary Teachers' Training Institute (Government, Gover Sponsored and Non-Govt. Aided) [ES]	nment			
		O 13,88.46	11 25 04	( ) 2 12 42		
		R 50.00 } 14,38.46	11,25.04	(-) 3,13.42		
	02	Secondary Education				
	101	Inspection				
Non l	Plan					
7.	001	Men's Branch [ES]				
		O $44,90.24$ R $3.00$ $44,93.24$	38,15.74	(-) 6,77.50		

Reasons for enhancement of fund through re-appropriation and final saving in the above sub-heads have not been intimated (July 2016).

# **Grant No. 15 SCHOOL EDUCATION**

Head	Total grant	Actual expenditure (₹ in lakh)	Excess (+) Saving (-)		
2202	General Education				
01	Elementary Education				
053	Maintenance of Buildings				
Non Plan					
8. 001	Maintenance and Repairs of Primary School Buildings [ES]				
	O 3,14.74 3,14.74	••	(-) 3,14.74		
111	Sarva Shiksha Abhiyan				
Plan	STATE PLAN (ANNUAL PLAN & XII TH PLAN)				
9. SP006	Grant from Finance Commission (FC) [ES]				
	O 3,92,00.00 3,92,00.00	••	(-) 3,92,00.00		
789	Special Component Plan for SC				
	STATE PLAN (ANNUAL PLAN & XII TH PLAN)				
10. SP029	Strengthening of PTTIs as per NCTE Norms [ES]				
11 CD020	O 2,40.00 2,40.00	••	(-) 2,40.00		
11. SP039	Grant from Finance Commission (FC) [ES] O 1 34 40 00 1 34 40 00		() 1 24 40 00		
706	1,5 1,10.00	••	(-) 1,34,40.00		
	Tribal Areas Sub-Plan				
	STATE PLAN (ANNUAL PLAN & XII TH PLAN) Grant form Finance Commission (FC) [ES]				
12. 31 039	O 33,60.00 33,60.00		( ) 22 60 00		
02	Secondary Education	••	(-) 33,60.00		
	Assistance to Non-Government Secondary Schools				
	STATE PLAN (ANNUAL PLAN & XII TH PLAN)				
	Scheme for setting up of 6000 Model Schools at Block level as Benchmark of Excellence (Central Share) (OCASPS) [ES]				
	O 87,50.00 87,50.00	••	(-) 87,50.00		
789	Special Component Plan for SC				
<b>Non Plan</b> 14. 005	Assistance to Non-Government Higher Secondary Institution and Non-teaching Staff Cost [ES] [ES]	d			
	O 9,85.81 9,85.81	••	(-) 9,85.81		
	STATE PLAN (ANNUAL PLAN & XII TH PLAN)				
15. SP030	Scheme for setting up of 6000 Model Schools at Block level as Benchmark of Excellence (State Share) (OCASPS) [ES]				
17 CD021	O 8,40.00 8,40.00 Schools at Block level as	••	(-) 8,40.00		
16. SP031	Scheme for setting up of 6000 Model Schools at Block level as Benchmark of Excellence (Central Share) (OCASPS) [ES]				
	O 30,00.00 30,00.00	••	(-) 30,00.00		

Head			Total grant	Actual expenditure (₹ in lakh)	Excess (+) Saving (-)
796	Tribal Areas	Sub-Plan		(	
	Scheme for se	N (ANNUAL PLAN & etting up of 6000 Model f Excellence (State Share	Schools at Block level as		
	O	2,10.00	2,10.00	••	(-) 2,10.00
18. SP034		etting up of 6000 Model f Excellence (Central Sh	Schools at Block level as are) (OCASPS) [ES]		
	O	7,50.00	7,50.00	••	(-) 7,50.00
800	Other Expend	liture			
Plan	STATE PLA	N (ANNUAL PLAN &	XII TH PLAN)		
		of West Bengal Council			
	O	5,00.00	5,00.00	••	(-) 5,00.00
80	General				
001	Direction and	l Administration			
Plan	STATE PLA	N (ANNUAL PLAN &	XII TH PLAN)		
20. SP005	Development	of School Management	System [ES]		
	О	1,00.00	1,00.00	••	(-) 1,00.00
789	Special Comp	ponent Plan for SC			
Plan	STATE PLA	N (ANNUAL PLAN &	XII TH PLAN)		
		on of e-Governance [ES]			
	O	2,40.00	2,40.00	••	(-) 2,40.00
	Reasons for n	non-utilisation of entire b	udgeted fund in the above c	eases have not been inti	mated (July 2016).
2202	General Edu	cation			
01	Elementary E	Education			
101	Government 1	Primary Schools			
Non Plan					
		Primary Schools [ES]			
	O	5,36.23	5,36.23	4,30.22	(-) 1,06.01
102	Assistance to	Non Government Prima	ry Schools		
Non Plan					
	Schools for B	Boys and Girls [ES] 29,74.57	41,29,74.57	41,09,63.59	(-) 20,10.98
104	Inspection				
Non Plan	-				
24. 001	Primary Scho	ools [ES]			
	O 7	2,60.91	72,60.91	59,82.51	(-) 12,78.40
			114		

Head	Total grant	Actual expenditure (₹ in lakh)	Excess (+) Saving (-)
108	Text Books		
Non Plan			
25. 001	Provision of Free Books etc. for Children of Primary Schools	[ES]	
	O 10,54.83 10,54.83	9,28.41	(-) 1,26.42
111	Sarva Shiksha Abhiyan		
Plan	STATE PLAN (ANNUAL PLAN & XII TH PLAN)		
26. SP001	Provision for Sarba Siksha Abhijan (State Share) [ES]		
	O 7,20,00.00 7,20,00.00	6,98,67.39	(-) 21,32.61
27. SP005	Sarbasiksha Abhijan (Central Share) (OCASPS) [ES]		
	O 14,05,00.00 14,05,00.00	6,92,64.74	(-) 7,12,35.26
789	Special Component Plan for SC		
Plan	STATE PLAN (ANNUAL PLAN & XII TH PLAN)		
28. SP001	Improvement of Buildings of Existing Primary School(ES)		
	O 16,70.00 16,70.00	10,96.74	(-) 5,73.26
29. SP021	Provision for Sarbasiksha Abhijan (State Share) [ES]		
GD026	O 2,50,00.00 2,50,00.00	2,48,70.46	(-) 1,29.54
30. SP036	National Programme Nutritional Support to Primary Education (Mid-day Meal) (Central Share) (OCASPS) [ES]	n	
	O 3,24,00.00 3,24,00.00	2,51,96.66	(-) 72,03.34
31. SP037	Sarbasiksha Abhijan (Central Share) (OCASPS) [ES]		
	O 6,16,00.00 6,16,00.00	2,69,36.48	(-) 3,46,63.52
796	Tribal Areas Sub-Plan		
Plan	STATE PLAN (ANNUAL PLAN & XII TH PLAN)		
32. SP036	National Programme Nutritional Support to Primary Education (Mid-day Meal)(Central Share)(OCASPS)[ES]	n	
	O 81,00.00 81,00.00	66,02.83	(-) 14,97.17
33. SP037	Sarbasiksha Abhijan (Central Share) (OCASPS) [ES]		
	O 1,29,00.00 1,29,00.00	54,02.70	(-) 74,97.30
800	Other Expenditure		
Non Plan			
34. 003	District Primary Schools Council/Board [ES]		
	O 33,19.68 33,19.68	31,35.06	(-) 1,84.62
	STATE PLAN (ANNUAL PLAN & XII TH PLAN)  Development of District Primary School Council (ES)		
33. SPU24		2.70.14	( ) 2 20 00
	O 5,00.00 5,00.00	2,70.14	(-) 2,29.86

	Head		Total grant	Actual expenditure	Excess (+) Saving (-)
	02	Secondary Education		(₹ in lakh)	
No	001 <b>n Plan</b>	Direction and Administrat	tion		
36.	003	Directorate of School Edu	acation [ES]		
		O 7,19.49	7,19.49	6,25.30	(-) 94.19
	101	Inspection			
	Plan	STATE PLAN (ANNUA	L PLAN & XII TH PLAN)		
37.	SP001	Strengthening of Adminis	strative and Supervisory Staff [ES]		
	105	O 1,50.00 Teachers Training	1,50.00	3.34	(-) 1,46.66
38.		,	L PLAN & XII TH PLAN) Development including Teachers Training nare) (OCASPS) [ES]	ng &	
		O 2,50.00	2,50.00	80.11	(-) 1,69.89
39.	SP008	Adult Education (Central			
		O 7,50.00	7,50.00	4,58.26	(-) 2,91.74
	107	Scholarships			
			L PLAN & XII TH PLAN)		
40.	SP001	Provision for award of Prisecondary school	ize to the meritorious students in		
		O 8,00.00	8,00.00	21.90	(-) 7,78.10
	109	Government Secondary S	chools		
No	n Plan				
41.	004	Government Secondary S	chools [ES]		
		O 85,51.06	85,51.06	81,77.14	(-) 3,73.92
			L PLAN & XII TH PLAN)		
42.	SP001	_	nent Secondary School [ES]		
		O 6,00.00	6,00.00	1,65.53	(-) 4,34.47
		Assistance to Non-Govern	nment Secondary Schools		
	n Plan		(A 1 7 1' ) FDG1		
43.	002	School for Boys and Girls			
4.4	006	O 14,85.45	14,85.45 nment Higher Secondary Institutions [E	7,21.77	(-) 7,63.68
44.	000				( ) 12 22 21
	Plan	21,00.27	31,68.27 L PLAN & XII TH PLAN)	19,35.06	(-) 12,33.21
45.			ksha Abhiyan (RMSA) (State Share) [ES	S]	
		O 2,45,00.00	2,45,00.00	12,60.73	(-) 2,32,39.27
46.	SP026	Rastriya Madhyamik Shik	ksha Abhiyan (RMSA) (Central Share) (	(OCASPS) [ES]	·
		O 6,08,85.00	6,08,85.00	18,91.10	(-) 5,89,93.90

Head			Total grant	Actual expenditure (₹ in lakh)	Excess (+) Saving (-)
47. SP027		setting up of 6000 Model of Excellence (State Shar	Schools at Block level as e) (OCASPS) [ES]		
	O	24,50.00	24,50.00	5,35.00	(-) 19,15.00
789	Special Con	nponent Plan for SC			
Plan	STATE PL	AN (ANNUAL PLAN &	XII TH PLAN)		
48. SP013	Provision fo	or Incentive to the Develop	pment of Secondary Educa	ation [ES]	
49 SP026	O Rastriya Ma	76,00.00 adhyamik Siksha Abhiyan	76,00.00 (RMSA) (State Share) [E	20,89.93 S1	(-) 55,10.07
.,,	0	84,00.00	84,00.00	5,23.69	(-) 78,76.31
50. SP029		•	n (RMSA) (Central Share)	· ·	( ) 70,70.31
	O 4	77 22 00	4 77 22 00	7.05.54	( ) 4 60 46 46
<b>7</b> 0.0		,77,32.00	4,77,32.00	7,85.54	(-) 4,69,46.46
796					
		AN (ANNUAL PLAN &			
51. SP030	(OCASPS)				
CD022		21,00.00	21,00.00	1,55.17	(-) 19,44.83
52. SP032	(OCASPS)	[ES]	n (RMSA) (Central Share)	)	
	О	69,33.00	69,33.00	2,32.75	(-) 67,00.25
800	Other Exper	nditure			
Non Plan					
53. 013	The West B	engal Board of Secondary	Education [ES]		
	О	37,53.32	37,53.32	30,38.69	(-) 7,14.63
54. 021	_	al School Service Commis Non-Government Second	sion for the Recruitment of lary Schools [ES]	of	
	0	3,94.91	3,94.91	3,09.95	(-) 84.96
05	Language L	•			
103	Sanskrit Ed	ucation			
Non Plan	N C	4 C 1 1 4 T 1 (C 1	1) [EQ]		
55. 003		nment Sanskrit Tols (Scho		2.02.77	() 1.57.50
0.0	0	5,40.27	5,40.27	3,82.77	(-) 1,57.50
80	General	. A. A. dunimintunction			
001		nd Administration	WII THE DE AND		
		AN (ANNUAL PLAN &			
56. SP007	Implementa O	tion of e-Governance [ES 6,00.00	6,00.00	4,20.97	(-) 1,79.03
	Reasons for	saving in the above sub-h	neads have not been intima	ated (July 2016).	

Head	I	Total grant	Actual expenditure (₹ in lakh)	Excess (+) Saving (-)
220	2 General Education			
0				
Non Pla	0 Examinations			
	Examination Expenses [ES]			
37. 00				
	O 3,72.05 R (-) 1,90.80	1,81.25	••	(-) 1,81.25
0.	2 Secondary Education			
11	O Assistance to Non-Government Secon	dary Schools		
Non Pla	n			
58. 01	1 Strengthening of Science Laboratories	in Secondary Schools [ES]		
	O 1,80.11 R (-) 1,13.00	67.11		(-) 67.11
	R $(-) 1,13.00$	07.11	••	(-) 07.11
80	Other Expenditure			
Non Pla	n			
59. 00	3 Selection for Central Scholarships in I	Residential Secondary School	ols [ES]	
	O 1,25.90 R (-) 9.88	1,16.02	••	(-) 1,16.02
	R (-) 9.88 J			
	Reasons for withdrawal of fund by wa above cases have not been intimated (Ju		on-utilisation of resid	ual fund in the
220	2 General Education			
0.	2 Secondary Education			
80	1			
	n STATE PLAN (ANNUAL PLAN &			
60. SP04	8 Incentive for Poor Girl students at Sec. IX to XII) [ES]	ondary & H S Level (Class		
	O 12,00.00 R (-) 8,04.00	3,96.00	3,96.00	••
	Withdrawal of fund by way of re-app was made to enhance the budget provi			ual expenditure
	2 General Education 1 Elementary Education			
10	•			
<b>Pla</b> 61. SP00	n STATE PLAN (ANNUAL PLAN &			
	O 7,00.00	C 44.00	1 51 44	() 402.56
	R $(-) 56.00$	6,44.00	1,51.44	(-) 4,92.56

Head		Total grant	Actual expenditure (₹ in lakh)	Excess (+) Saving (-)			
2202	<b>General Education</b>		(\ III IAKII)				
<i>0</i> 2 110	Secondary Education Assistance to Non-Government Seco	ndary Schools					
Non Plan							
62. 001	Secondary Schools for Boys and Girl	s [ES]					
	O 84,92,11.51 R (-) 0.31	84,92,11.20	84,34,40.36	(-) 57,70.84			
789	Special Component Plan for SC						
Plan	STATE PLAN (ANNUAL PLAN &	XII TH PLAN)					
63. SP028	Incentive to Poor Girl Students at Sec Level (Class IX-XII) [ES]	condary and Higher Sec	condary				
	O 28,00.00 R (-) 6,96.00	21,04.00	20,63.76	(-) 40.24			
	Withdrawal of fund from the above sub-heads through re-appropriation was made for enhancement of provision in the sub-heads at Sl. No. 1 and 65. Reasons for final saving in the above cases have not been intimated (July 2016).  (v) Saving mentioned above was partly counter-balanced by excess under:						
		•		T (.)			
Head		Total grant	Actual expenditure (₹ in lakh)	Excess (+) Saving (-)			
	General Education	Total grant	expenditure				
2202	General Education  Elementary Education	Total grant	expenditure				
<b>2202</b> <i>01</i>	Elementary Education	Total grant	expenditure				
2202 01 107 Plan	Elementary Education Teachers Training STATE PLAN (ANNUAL PLAN & Strengthening of Teachers Training I	z <b>XII TH PLAN</b> ) nstitute (State Share) [1	expenditure (₹ in lakh) ES]	Saving (-)			
2202 01 107 Plan	Elementary Education Teachers Training STATE PLAN (ANNUAL PLAN & Strengthening of Teachers Training I	z XII TH PLAN)	expenditure (₹ in lakh)				
2202 01 107 Plan	Elementary Education Teachers Training STATE PLAN (ANNUAL PLAN & Strengthening of Teachers Training I	z <b>XII TH PLAN</b> ) nstitute (State Share) [1	expenditure (₹ in lakh) ES]	Saving (-)			
2202 01 107 Plan 64. SP005	Elementary Education Teachers Training  STATE PLAN (ANNUAL PLAN & Strengthening of Teachers Training I O 7,00.00 R 56.00	z <b>XII TH PLAN</b> ) nstitute (State Share) [1	expenditure (₹ in lakh) ES]	Saving (-)			
2202 01 107 Plan 64. SP005	Elementary Education Teachers Training  STATE PLAN (ANNUAL PLAN & Strengthening of Teachers Training I O 7,00.00 R 56.00 Secondary Education	x XII TH PLAN)  nstitute (State Share) [1  7,56.00	expenditure (₹ in lakh) ES]	Saving (-)			
2202 01 107 Plan 64. SP005 02 789 Plan	Elementary Education Teachers Training  STATE PLAN (ANNUAL PLAN & Strengthening of Teachers Training I O 7,00.00 R 56.00 Secondary Education Special Component Plan for SC  STATE PLAN (ANNUAL PLAN & Provision for Computer Education in Schools [ES]	x XII TH PLAN) nstitute (State Share) [I 7,56.00	expenditure (₹ in lakh)  ES]  7,83.81	Saving (-)			
2202 01 107 Plan 64. SP005 02 789 Plan	Elementary Education Teachers Training  STATE PLAN (ANNUAL PLAN & Strengthening of Teachers Training I O 7,00.00 R 56.00 Secondary Education Special Component Plan for SC  STATE PLAN (ANNUAL PLAN & Provision for Computer Education in	x XII TH PLAN) nstitute (State Share) [I 7,56.00	expenditure (₹ in lakh)  ES]  7,83.81	Saving (-)			

have not been intimated (July 2016).

	Head		Tot	al grant	Actual expenditure (₹ in lakh)	Excess (+) Saving (-)
	2202	General E	ducation			
	01	Elementary	v Education			
	112	National Pr	rogramme of Mid Day Meals in	Schools		
	Plan	STATE PL	AN (ANNUAL PLAN & XII	TH PLAN)		
66.	SP009	Special Ass	sistance to Programme of Mid-I	Day Meals in School		
		R	46,83.23	46,83.23	46,83.23	
	789	Special Con	mponent Plan for SC			
	Plan	STATE PL	LAN (ANNUAL PLAN & XII	TH PLAN)		
67.	SP038	Special Ass	sistance to Programme of Mid-I	Day Meals in School		
		R	28,09.94	28,09.94	28,09.94	<u></u>
	796	Tribal Area	as Sub-Plan			
	Plan	STATE PL	AN (ANNUAL PLAN & XII	TH PLAN)		
68.	SP038	Special Ass	sistance to Programme of Mid-I	Day Meals in School		
		R	18,73.29	18,73.29	18,73.29	
			creation of fund by way of re	-appropriation on the b	asis of actual expendi	iture have not

been intimated (July 2016).

Head	Т	otal grant	Actual expenditure (₹ in lakh)	Excess (+) Saving (-)
2202	General Education			
01	Elementary Education			
112	National Programme of Mid Day Meals	in Schools		
Plan	STATE PLAN (ANNUAL PLAN & XI	I TH PLAN)		
69. SP001	Mid-Day Meal for Children (State Share	) [ES]		
	O 1,92,50.00 R 35,84.83	2 28 34 83	2,50,24.12	+21,89.29
	R 35,84.83	2,28,34.83	2,50,24.12	121,07.27
789	Special Component Plan for SC			
	STATE PLAN (ANNUAL PLAN & XI	I TH PLAN)		
70. SP013	Mid-Day Meal for Children (State Share	) [ES]		
	O 66,00.00 R 1,08,90.60	1,74,90.60	2,01,98.51	+27,07.91
	R 1,08,90.60	1,74,90.00	2,01,98.31	127,07.91
	Tribal Areas Sub-Plan  STATE PLAN (ANNUAL PLAN & XI	T TH PLAN		
	Mid-day Meal for Children (State Share)			
	O 16,50.00			
	O 16,50.00 R 28,56.22	45,06.22	52,92.98	+7,86.76
800 <b>Non Plan</b>	Other Expenditure			
	State Board of Primary Education [ES]			
	O 1,96.28			
	O 1,96.28 R 1,42.28	3,38.56	3,27.21	(-) 11.35
02	Secondary Education			
	Other Expenditure			
	STATE PLAN (ANNUAL PLAN & XI	I TH PLAN)		
	Development of W.B. Board of Seconda			
	O 5,00.00	a.ca.a.	50656	() 1 71 00
	O $5,00.00$ R $2,57.76$	7,57.76	5,86.76	(-) 1,71.00
	Reasons for enhancement of fund througheads have not been intimated (July 2016)		inal saving/excess in t	the above sub-
		101		

Head			Total grant	Actual expenditure (₹ in lakh)	Excess (+) Saving (-)
2202	General Ed	ucation			
01	Elementary	Education			
796	Tribal Areas	s Sub-Plan			
Plan	STATE PL	AN (ANNUAL	PLAN & XII TH PLAN)		
74. SP021	Provision fo	or Sarbasiksha A	Abhijan (State Share) [ES]		
	O	60,00.00	60,00.00	64,38.98	+4,38.98
02	Secondary B	Education			
106	Text Books				
Plan	STATE PL	AN (ANNUAL	PLAN & XII TH PLAN)		
75. SP001	Printing and Stages [ES]	delivery of Tex	xt books for students at Secondary		
				33,60.42	+33,60.42
110	Assistance t	o Non-Governn	nent Secondary Schools		
Non Plan					
76. 004	Teaching an	nd Educational F	Facilities for Children of Age Group 1	1-14 Years [ES]	
	O	20,44.26	20,44.26	23,06.65	+2,62.39
Plan	STATE PL	AN (ANNUAL	PLAN & XII TH PLAN)		
77. SP002	Strengthenin	ng of Science La	aboratories in Secondary School [ES]		
	O	2,80.00	2,80.00	4,73.97	+1,93.97
			heads at Sl. Nos. 74, 76 and 77 and Sl. No. 75 have not been intimated (	<b>C</b> 1	are without budget
2202	General Ed	lucation			
02	Secondary E	Education			
110	Assistance t	o Non-Governn	nent Secondary Schools		
Plan	STATE PL	AN (ANNUAL	PLAN & XII TH PLAN)		
78. SP010	Assistance f Schools [ES	•	ducation in Non-Government Seconda	ary	
	O	8,40.00			
	R	8,40.00 }	16,44.00	16,44.00	••
			way of re-appropriation in the sub-holget provision in the sub-head at Sl. N		actual expenditure

#### Capital (Voted)

- (i) In view of overall saving of ₹ 1,64,27.96 lakh (62.46 per cent of total budget provision) in the grant, supplementary provision of ₹ 1,00,00.00 lakh proved unnecessary.
- (ii) No portion of saving of ₹ 1,64,27.96 lakh was surrendered by the department during the year.
- (iii) Similar saving of ₹ 17,26,39.68 lakh (96.02 per cent of the total budget provision) was noticed in the grant during 2014-2015.

(iv) Saving occurred mainly under:

	Head			Total grant	Actual expenditure (₹ in lakh)	Excess (+) Saving (-)		
	4202	Capital Ou	ıtlay on Education	, Sports, Art and Culture				
	01	General Ea	lucation					
	202	Secondary	Education					
	Plan	STATE PL	LAN (ANNUAL PL	LAN & XII TH PLAN)				
79.	SP007	Backward I	Region Grant (Spec	ial) funded by the State [ES]				
		S	70,00.00	70,00.00	56,60.54	(-) 13,39.46		
	789	Special Con	mponent Plan for So	C				
				LAN & XII TH PLAN)				
80.	SP006			ial) funded by the State [ES]				
		S	24,00.00	24,00.00	22,92.42	(-) 1,07.58		
	796	Tribal Area	as Sub-Plan					
				LAN & XII TH PLAN)				
81.	SP006			ial ) funded by the State [ES]				
		S	6,00.00	6,00.00	4,71.20	(-) 1,28.80		
	Creation of fund by supplementary provision obtained in March 2016 was stated to be required for providing additional State Fund for the Schemes under Backward Region Grant (Special) Fund. Reasons for saving in the above cases have not been intimated (July 2016).							
	4202	-		, Sports, Art and Culture				
	01	General Ea	ducation					
	202	Secondary	Education					
	Plan	STATE PL	LAN (ANNUAL PI	LAN & XII TH PLAN)				
82.	SP002	Developme	ent of Government S	Secondary Schools [ES]				
		O R	20,00.00	20,15.96	11,86.53	(-) 8,29.43		

Enhancement of fund through re-appropriation was made in the sub-head by withdrawal of fund from the sub-head at Sl. No. 92. Reasons for final saving have not been intimated (July 2016).

	Head			Total grant	Actual expenditure (₹ in lakh)	Excess (+) Saving (-)
	4202	Capital O	utlay on Education, Sports	s, Art and Culture		
	01	General E	ducation			
	202	Secondary	Education			
	Plan	STATE PI	LAN (ANNUAL PLAN &	XII TH PLAN)		
83.	SP006	Developm	ent of Schools and Hostels	under BRGF		
		O	70,00.00	70,00.00	••	(-) 70,00.00
	789	Special Co	emponent Plan for SC			
	Plan	STATE P	LAN (ANNUAL PLAN &	XII TH PLAN)		
84.	SP001		ure Facilities for Elementary e under RIDF [ES]	y/Secondary Education		
		O	6,00.00	6,00.00	••	(-) 6,00.00
85.	SP003	Developm	ent of Schools and Hostels u	under BRGF		
		О	24,00.00	24,00.00	••	(-) 24,00.00
	796	Tribal Are	as Sub-Plan			
	Plan	STATE P	LAN (ANNUAL PLAN &	XII TH PLAN)		
86.	SP001		ure Facilities for Elementary e under RIDF (RIDF) (ES)	y/Secondary Education		
		O	2,00.00	2,00.00	••	(-) 2,00.00
87.	SP003	Developm	ent of Schools and Hostels u	under BRGF		
		O	6,00.00	6,00.00	••	(-) 6,00.00
	800	Other Expo	enditure			
	Plan	STATE P	LAN (ANNUAL PLAN &	XII TH PLAN)		
88.	SP005		ure Facilities for Elementary e under RIDF [ES]	y/Secondary Education		
		O	17,00.00	17,00.00	••	(-) 17,00.00
		Reasons fo (July 2016)	r non-utilisation of entire	budgeted fund in the	above cases have	not been intimated

Head	Total grant		Total grant	Actual expenditure (₹ in lakh)	Excess (+) Saving (-)
4202	Capital Ou	tlay on Education, S <sub>l</sub>	ports, Art and Culture		
01	General Edi	ucation			
201	Elementary	Education			
Plan	STATE PL	AN (ANNUAL PLA	N & XII TH PLAN)		
89. SP001		ng of Administrative a ation, etc.) [ES]	and Supervisory Staff (including	g	
	О	6,00.00	6,00.00	68.54	(-) 5,31.46
90. SP002	•	nt of Teachers' Training	ng Facilities [ES]		
	О	4,00.00	4,00.00	1,18.10	(-) 2,81.90
202	Secondary I	Education			
Plan	STATE PL	AN (ANNUAL PLAN	N & XII TH PLAN)		
91. SP005	Girls Hostel	l (State Share) [ES]			
	O	6,00.00	6,00.00	74.71	(-) 5,25.29
	Reasons for	saving in the above so	ub-heads have not been intimat	red (July 2016).	
4202	Capital Out	tlay on Education, S <sub>l</sub>	ports, Art and Culture		
01	General Edi	ucation			
202	Secondary I	Education			
Plan	STATE PL	AN (ANNUAL PLAN	N & XII TH PLAN)		
92. SP003	Developmen	nt of School Sports [E	S]		
	O R	2,00.00 (-) 15.96	1,84.04	<b></b>	(-) 1,84.04

Reduction of fund by way of re-appropriation was made in the sub-head for enhancement of budget provision in the sub-head at Sl. No. 82. No specific reason for non-utilisation of residual fund have been intimated (July 2016).

125

#### **Grant No. 16 ENVIRONMENT (All Voted)**

Section and Major Head	Total grant	Actual expenditure (₹ in thousand)	Excess (+) Saving (-)
REVENUE -			
Major Head			
2215 Water Supply and Sanitation			
2251 Secretariat-Social Services			
3425 Other Scientific Research			
3435 Ecology and Environment			
Voted - Original 56,89,67 Supplementary	56,89,67	44,56,63	(-) 12,33,04
Amount surrendered during the year (31 March 2016)			Nil

#### **Notes and Comments -**

#### Revenue (Voted )

- (i) The grant closed with a saving of ₹ 12,33.04 lakh (21.67 per cent of budget provision). No portion of saving was surrendered by the department during the year.
- (ii) Similar saving was noticed in the grant during the last four years as under:

	Saving	5
Year	Amount (₹in lakh)	Percentage
2014-2015	6,74.77	19.13
2013-2014	18,15.65	53.62
2012-2013	16,07.52	41.82
2011-2012	17,16.55	56.06

(iii) Saving occurred mainly under:

Head			Total grant	Actual expenditure (₹ in lakh)	Excess (+) Saving (-)
3435	Ecology and Environment				
03	Environmental Research and Ecological Regeneration				
	Conservation Programmes  STATE PLAN (ANNUAL PLAN & XII TH PLAN)				
1. SP005	5 Integrated coastal Zone Management Project W.B.(State's Share)(EN)				
	O	19,79.00	19,79.00	18,61.11	(-) 1,17.89

Reasons for saving have not been intimated (July 2016). Similar saving occurred in the sub-head during 2014-2015.

# **Grant No. 16 ENVIRONMENT**

Head

**Total grant** 

Excess (+)

Saving (-)

Actual

expenditure

(₹ in lakh)

343	35 Ecology and Environment	Ecology and Environment					
04	4 Prevention and Control of Pollution						
10	O3 Prevention of Air and Water Pollution						
Pla	an STATE PLAN (ANNUAL PLAN & X	III TH PLAN)					
2. SP00	05 Capacity Building for Industrial Pollution (State Share) [EN]	on Management Pro	oject				
	$ \begin{array}{ccc} O & & 16,85.00 \\ R & & (-)6,80.67 \end{array} $	10,04.33	1,76.47	(-) 8,27.86			
	Withdrawal of fund of ₹ 6,80.67 lakh providing additional fund of ₹ 6,50.6′ SP-003' and '3435-04-103-SP-004' res (July 2016).	7 lakh and ₹ 30.	00 lakh under the scheme	s '3435-03-003-			
	(iv) Saving mentioned above was partly	counter-balanced	by excess mainly under:				
Head	ad	Total grant	Actual expenditure (₹ in lakh)	Excess (+) Saving (-)			
343	35 Ecology and Environment						
0.	3 Environmental Research and Ecologica	ıl Regeneration					
00	3 Environmental Education/Training/ Exte	ension					
Pla	an STATE PLAN (ANNUAL PLAN & X	III TH PLAN)					
	03 Climate Change Studies [EN]	, in the second second					
	O $50.00$ R $6,50.67$	7,00.67	7,00.67				
	Enhancement of fund of ₹ 6,50.67 lal	lkh in the suh_hes	d was made through re-a	naropriation by			

### Grant No. 17 EXCISE (All Voted)

Section and Major Head	Total grant	Actual expenditure (₹ in thousand)	Excess (+) Saving (-)
REVENUE - Major Head  2039 State Excise  2052 Secretariat-General	Services		
Voted -	3,00,36 	1,00,66,15	(-) 52,34,21 Nil
CAPITAL - Major Head 4059 Capital Outlay on Provided - Original 10 Supplementary Amount surrendered during the year (31 March 2016)	ublic Works 0,25,00	00 5,55,01	(-) 4,69,99 Nil

#### **Notes and Comments -**

### Revenue (Voted)

- (i) The grant closed with a saving of ₹ 52,34.21 lakh ( 34.21 per cent of budget provision).
- (ii) No portion of saving of  $\leq 52,34.21$  lakh was surrendered by the department during the year. Similar saving was also observed in the grant since 2010-2011.

#### **Grant No. 17 EXCISE**

(iii) Saving occurred mainly under:

	Total grant	Actual	Excess (+)
Head		expenditure	Saving (-)
		(₹ in lakh)	

2039 State Excise

00

001 Direction and Administration

#### Non Plan

1. 001 Superintendence [EX]

46,46.28

24,59.38

(-) 21,86.90

Reasons for withdrawal of fund by way of re-appropriation and final saving have not been intimated (July 2016).

#### 2039 State Excise

00

001 Direction and Administration

#### Non Plan

2. 002 District Charges [EX]

99,07.87

72,11.40

(-) 26,96.47

Augmentation of fund by way of re-appropriation and final saving have not been intimated (July 2016).

2039 State Excise

00

001 Direction and Administration

Plan STATE PLAN (ANNUAL PLAN & XII TH PLAN)

3. SP001 Superintendence

O 3,30.00 3,30.00 1,17.28 (-) 2,12.72

Reasons for saving have not been intimated (July 2016).

#### **Grant No. 17 EXCISE**

### Capital (Voted)

- (i) The grant closed with a saving of ₹4,69.99 lakh (45.85 per cent of budget provision).
- (ii) No portion of saving of  $\mathbf{\xi}$  4,69.99 lakh was surrendered by the department during the year. Similar saving and non-surrender was observed in the grant since 2010-2011.
- (iii) Saving occurred mainly under:

Head			Total grant	Actual expenditure (₹ in lakh)	Excess (+) Saving (-)	
4059	Capital Outlay on Public Works					
01	Office Buildings					
051	Construction					
Plan	STATE PLAN (ANNUAL PLAN & XII TH PLAN)					
4. SP005	State Excis	e [EX]				
	О	10,25.00	10,25.00	5,55.00	(-) 4,70.00	

Reasons for saving have not been intimated (July 2016).

Section and Major Head  REVENUE -		Total grant or appropriation	Actual expenditure (₹ in thousand)	Excess (+) Saving (-)			
Major							
2014	Administration of Justic						
2020		Collection of Taxes on Income and Expenditure					
2029	Land Revenue						
2030	Stamps and Registration						
2035		es on Property and Capit	al transactions				
2040	Taxes on Sales, Trade et	tc.					
2045	Other Taxes and Duties	on Commodities and Ser	rvices				
2047	Other Fiscal Services						
2048	Appropriation for reduc	ction or avoidance of Deb	t				
2049	<b>Interest Payments</b>						
2051	<b>Public Service Commiss</b>	ion					
2052	Secretariat-General Ser	vices					
2054	<b>Treasury and Accounts</b>	Administration					
2058	<b>Stationery and Printing</b>						
2059	<b>Public Works</b>						
2070	Other Administrative Se	ervices					
2071	Pensions and Other Ret	irement benefits					
2075	Miscellaneous General S	Services					
2235	Social Security and Wel	fare					
2250	<b>Other Social Services</b>						
3454	Census Surveys and Sta	tistics					
3475	Other General Economi	c Services					
Voted	_						
Orig		37 ] 1,47,71,45,42	2 1,44,60,64,14	(-) 3,10,81,28			
	ginal 1,47,20,93, plementary 50,52,	05		(, , , , ,			
	ount surrendered during year (31 March 2016)	,		Nil			
Charg	ed -	50 J					
	ginal 2,39,25,43, pplementary 8,16,02,	2,47,41,45,81	2,32,92,83,18	(-) 14,48,62,63			
Am	pplementary 8,16,02,2 ount surrendered during year (31 March 2016)	23 J		Nil			

Actual Total grant or Excess (+) expenditure **Section and Major Head** appropriation Saving (-) (₹ in thousand) **CAPITAL** -**Major Head** 4059 **Capital Outlay on Public Works** 4216 **Capital Outlay on Housing** 4885 Other Capital Outlay on Industries and Minerals 5465 **Investments in General Financial and Trading Institutions** 6003 **Internal Debt of the State Government** 6004 Loans and Advances from the Central Government 7610 Loans to Government Servants, etc. Voted -85,21,05 Original 1,05,04,05 52,28,47 (-) 52,75,58 19,83,00 Supplementary Amount surrendered during Nil the year (31 March 2016) Charged -Original 3,91,44,21,54 2,00,92,94,12 (-) 1,90,51,27,42 3,39,22,08 Supplementary Amount surrendered during Nilthe year (31 March 2016) **Notes and Comments -**Revenue (Voted) (i) Though the grant closed with a saving of ₹ 3,10,81.28 lakh which was less than 5 per cent (actual 2.10 per cent) of the total budget provision, remarkable variation between budget provision and actual expenditure were noticed in some sub-heads. (ii) Saving occurred mainly under: Head **Total grant** Actual Excess (+) expenditure Saving (-) (₹ in lakh) 2054 Treasury and Accounts Administration 00 096 Pay and Accounts Offices Non Plan 001 Calcutta Pay and Accounts Office [FA] 1.

18,16.78

14,90.52

(-) 3,26.26

O

R

	Head		Total grant		Excess (+) Saving (-)		
	097	Treasury Establishment					
	No	n Plan					
2	2. 001	Other Treasuries [FA]					
		O 90,59.81					
		O 90,59.81 R (-) 23.01	90,36.80	75,10.08	(-) 15,26.72		
		No specific reasons for enhathe above sub-heads have be	uncement/reduction of funds by ween intimated (July 2016).	ay of re-appropriation	and final saving in		
	2054	Treasury and Accounts Admi	inistration				
	00						
	098	Local Fund Audit					
Nor	ı Plan						
3.	001	Examiner and Assistant Exami	ner [FA]				
4.	004	O 11,80.78 Leave and Pension Contributio	11,80.78 ons [FA]		(-) 11,80.78		
		O 2,16.76	2,16.76	••	(-) 2,16.76		
	502	Expenditure awaiting Transfer					
Nor	n Plan						
5.	001	Banking Cash Transaction Tax	z [FA]				
		O 1,09.50	1,09.50	••	(-) 1,09.50		
	2071	Pensions and Other Retireme	ent benefits				
	01	Civil					
	101	01 Superannuation and Retirement allowances					
	Plan	December 1 C + 1 C +	The state of the s				
6.	001	Payments to Central Govt. on a Officers Appointed by the Secr					
		O 94,35.04	94,35.04	••	(-) 94,35.04		

]	Head			Total grant	Actual expenditure (₹ in lakh)	Excess (+) Saving (-)
	2235	Social Secu	ırity and Welfare			
	60	Other Socia	al Security and Wel	fare Programmes		
	200	Other Prog	rammes			
Non	l Plan					
7.	071		mpensation Scheme	ds Compensation under the West e for affected persons under the		
		0 1	1,05,00.00	1,05,00.00	••	(-) 1,05,00.00
		(July 2016).		entire budgeted fund in the above	sub-heads have n	ot been intimated
		Collection	of Taxes on Incom	ne and Expenditure		
	00	G 11	ot t	17		
<b>N</b> T		Collection	Charges-Agricultur	al Income-tax		
8.	<b>Plan</b> 001	Collection	of Charges on Agri	cultural Income Tax [FT]		
0.		O	5,48.60	5,48.60	4,08.27	(-) 1,40.33
	105	Collection Employmen		Professions, Trades, Callings and	ŕ	, ,
Non	n Plan					
9.	001	Employmen		Professions, Trades, Callings and		(-) 7,87.89
		О	17,00.54	17,00.54	9,12.65	( ) 1,01.03
	2030	Stamps and	d Registration			
	01	Stamps-Jud	licial			
	101	Cost of Sta	mps			
	Plan			. 10. 0. [DT]		
10.	001			entral Stamps Stores [FT]	5.05	
	0.2	0	1,62.77	1,62.77	5.95	(-) 1,56.82
	03	Registratio				
<b>3.</b> 7	001	Direction a	nd Administration			
<b>Non</b> 11.	<b>Plan</b> 002	District Ch	arges [FT]			
11.	002	O	73,80.65	73,80.65	64,14.13	(-) 9,66.52
		Č	75,00.05	73,80.03	07,14.13	(-) 5,00.32

Н	ead			Total grant	Actual expenditure (₹ in lakh)	Excess (+) Saving (-)
2	2040	Taxes on Sa	lles, Trade etc.			
	00					
	001	Direction an	d Administration			
Non I	Plan					
12.	001	Commercial	Taxes Directorate [FT]			
			31,49.15	31,49.15	28,53.60	(-) 2,95.55
13.	002	Bureau of Ir	vestigation [FT]			
		O	5,27.02	5,27.02	4,28.00	(-) 99.02
			AN (ANNUAL PLAN &	•		
14. SF	2001	-	•	lex at Beleghata, Calcutta [F	-	
15 CT	2002	O	4,40.00	4,40.00	1,66.50	(-) 2,73.50
15. 51	2002	(NeGP)	don of the scheme under	National e-Goverance Plan		
		O	1,00.00	1,00.00	9.02	(-) 90.98
16. SF	2003	Implementate [MMPCT]	tion of Mission Mode Pro	ject of Commercial Taxes		
		O	8,00.00	8,00.00	4,56.16	(-) 3,43.84
17. SF	2004	-	tion of Mission Mode Pro (Central Share)	ject of Commercial Taxes		
		О	10,00.00	10,00.00	2,02.30	(-) 7,97.70
	101	Collection C	Charges			
Non I	Plan					
18.	001	General Esta	ablishment [FT]			
		O 1,	56,24.26	1,56,24.26	1,37,58.56	(-) 18,65.70
2	2045	Other Taxes and Duties on Commodities and Services				
	00					
	103	Collection C	Charges-Electricity Duty			
Non I	Plan					
19.		-	nnected with the Administrate Act, 1935 [FT]	tration of the Bengal		
		0	1,99.95	1,99.95	1,09.85	(-) 90.10

	Head			Total grant	Actual expenditure (₹ in lakh)	Excess (+) Saving (-)
	2047	Other Fisc	al Services			
	00					
	103	Promotion	of Small Savings			
No	n Plan					
20.	001	Promotion	of Small Savings [FA]			
		O	33,73.27	33,73.27	5,66.68	(-) 28,06.59
	2052	Secretaria	t-General Services			
	00					
	090	Secretariat				
No	n Plan					
21.	007	Finance De	epartment [FA]			
		O	67,48.75	67,48.75	54,90.19	(-) 12,58.56
	091	Attached O	Offices			
	n Plan					
22.	006		spatch Section [FA]			
		0	3,17.12	3,17.12	1,51.51	(-) 1,65.61
		Treasury a	and Accounts Administra	ntion		
	00	<b></b>	. 11:1			
	097		stablishment	TANK MILI DI ANI		
23			LAN (ANNUAL PLAN & sation of Treasuries [FA]	z XII TH PLAN)		
23.	2200	0	3,00.00	3,00.00	1,57.60	(-) 1,42.40
	800	Other Expe		,	•	
No	n Plan	1				
24.		Directorate	of Pension, Provident Fur	nd and Group Insurance [F	A]	
		O	5,69.91	5,69.91	4,80.92	(-) 88.99

]	Head		Total grant	Actual expenditure (₹ in lakh)	Excess (+) Saving (-)
	2071	Pensions and Other Retiremen	t benefits		
	01	Civil			
	102	Commuted Value of Pensions			
Non	ı Plan				
25.	001	Fund Required for Payment of C	Commuted Value of Pension [FA]	]	
		O 9,02,47.01	9,02,47.01	6,99,85.75	(-) 2,02,61.26
	104	Gratuities			
Non	ı Plan				
26.	001	Ordinary Gratuities [FA]			
		O 13,10.75	13,10.75	1,17.20	(-) 11,93.55
27.	003	Retiring Gratuity [FA]			
	004	O 9,98,70.28	9,98,70.28	8,47,82.91	(-) 1,50,87.37
28.	004	Death Gratuity [FA]	4 04 00 00	0445.05	
	40-	O 1,04,23.56	1,04,23.56	84,15.37	(-) 20,08.19
		Family Pension			
	Plan	Requirement of Fund for Payme	nt of Family Pension [FA]		
29.	001	O 10,77,83.68		10 60 74 00	( ) 0 00 (0
	100	-,,	10,77,83.68	10,69,74.00	(-) 8,09.68
<b>N</b> .7		Pensions to Employees of State	Aided Educational Institutions		
30.	<b>Plan</b> 001	Pension to Employees of Primar Inst./Orga. Colleges - Pension, C State-Aided Edu. Inst., Ad-hoc F	Comut. Value of Pen. to Empl. of		
		O 57,91,01.79	57,91,01.79	51,10,38.15	(-) 6,80,63.64
	111	Pensions to Legislators			
Non	n Plan				
31.	001	Fund for Payment for Pension to	Legislators [FA]		
		O 12,81.61	12,81.61	10,21.80	(-) 2,59.81
	115	Leave Encashment Benefits			
Non	n Plan				
32.	001	Fund Required for Payment on I	Leave Encashment Benefits [FA]		
		O 6,99,79.85	6,99,79.85	6,09,17.33	(-) 90,62.52
	800	Other Expenditure			
	Plan	D 10 112 27 11 27	P 15 (F2.2)		
33.	001	Fund Required for Meeting Other			
		O 57,05.90	57,05.90 137	47,71.65	(-) 9,34.25

	Head			Total grant	Actual expenditure (₹ in lakh)	Excess (+) Saving (-)
	2075	Miscellan	eous General Servi	ices		
	00					
	103	State Lotte	eries			
Nor	n Plan					
34.	001	State Lotte	eries [FT]			
		O	65,95.76	65,95.76	35,81.68	(-) 30,14.08
	2235	Social Sec	urity and Welfare			
	60	Other Soc	ial Security and Wel	lfare Programmes		
	200	Other Prog	grammes			
Nor	ı Plan					
35.	045			ce to the Recipients (Freedom k Samman Pension [FA]		
		O	50,88.15	50,88.15	9,09.44	(-) 41,78.71
			rveys and Statistic	es		
	02		nd Statistics			
	112	Economic	Advice and Statistic	cs		
<b>Nor</b> 36.	002			Pensioners Database under the Finance Commission (13th FC) [FA	<b>A</b> ]	
		O	2,99.75	2,99.75	1,71.01	(-) 1,28.74
		Reasons	for saving in the abo	ove sub-heads have not been intima	nted (July 2016).	

Reasons for saving in the above sub-heads have not been intimated (July 2016).

(iii) Excess occurred mainly under:

	Head			Total grant	Actual expenditure (₹ in lakh)	Excess (+) Saving (-)
	2030	Stamps and	l Registration			
	02	Stamps-Non	a-Judicial			
	102	Expenses or	n Sale of Stamps			
No	n Plan					
37.	002	Expenses or	n Sale of Stamps [FT]			
		O	31.94	31.94	20,66.89	+20,34.95
	03	Registration	ı			
	001	Direction ar	nd Administration			
No	n Plan					
38.	001	Superintend				
		О	3,51.17	3,51.17	5,07.75	+1,56.58
	800	Other Exper	nditure			
			AN (ANNUAL PLAN &			
39.	SP001	_	ation of the Process of Re			
		О	1,50.00	1,50.00	6,08.49	+4,58.49
		Secretariat	-General Services			
	00					
	090	Secretariat				
40.		n STATE PLAN (ANNUAL PLAN & XII TH PLAN)  5 Finance Department-Data Processing Centre (DPC)-Integrated Financial Management System (IFMS)				
		О	6,50.43	6,50.43	15,78.20	+9,27.77
		Treasury a	nd Accounts Administra	tion		
	00					
	098	Local Fund	Audit			
No	n Plan					
41.	002	Cost of Loc	ent Charges Payable to the al Fund Audit [FA]	Government of India for th	e	
		O	10,33.00	10,33.00	15,85.04	+5,52.04

	Head		Total grant	Actual expenditure (₹ in lakh)	Excess (+) Saving (-)
	2071	Pensions and Other Retireme	ent benefits		
	01	Civil			
	101	Superannuation and Retirement	t allowances		
Noi	n Plan				
42.	005	Other Pensions [FA]			
		O 37,09,24.25	37,09,24.25	39,57,74.49	+2,48,50.24
	106	Pensionary charges in respect of	of High Court Judges		
Noi	n Plan				
43.	001	Provision for Pensionary Charg	ges in Respect of Court Judges [1	FA]	
		O 5,65.57	5,65.57	11,32.28	+5,66.71
	110	Pensions of Employees of Loca	al Bodies		
Noi	n Plan				
44.	001	Provision for Payment of Pensi [FA]	on to Employees of Local Bodie	es	100 54 14
		O 1,63,16.38	1,63,16.38	1,86,70.52	+23,54.14
45.	002	Payment of Pension to the Emp	ployees of Panchayat Bodies [FA	A]	
		O 1,96,97.57	1,96,97.57	2,10,39.35	+13,41.78
46.	003	Pension to the Employees of W			
		O 2,22.96	2,22.96	11,77.59	+9,54.63
	800	Other Expenditure			
Noi	n Plan				
47.	002	Re-imbursement of Medical Ex			
		O 14,65.20	14,65.20	31,12.09	+16,46.89
	2235	Social Security and Welfare			
	60	Other Social Security and Welf	fare Programmes		
	200	Other Programmes			
Noi	n Plan				
48.	069	Assistance to Freedom fighter's	s scheme [FA]		
		O 82.15	82.15	3,62.59	+2,80.44

Head	Total	grant expe		Excess (+) Saving (-)
<b>2250</b> 00	Other Social Services			
	Other Expenditure STATE PLAN (ANNUAL PLAN & XII TH	I PLAN)		
49. SP004	Grants towards Marketing Facilities Marketin	g Promotion [FT]		
	O 20,00.00	0,00.00 91,	59.99	+71,59.99
	Reasons for excess in the above sub-heads have	e not been intimated (July 2	016).	
2045	Other Taxes and Duties on Commodities a	nd Services		
00 797 <b>Non Plan</b>	Transfer to/from Reserve Fund and Deposit A	.ccount		

In pursuance of 'The West Bengal Tax on Entry of Goods into Local Areas Act, 2012' (hereinafter referred to as 'the Act'), the West Bengal Compensatory Entry Tax Fund Rules, 2012 has been framed vide Finance Department notification No. 766-F.B. dated 24.7.2012. As per provisions under sections 15 to 18 of the Act read with Rule 5 of the rules, the West Bengal Compensatory Entry Tax Fund has been created and its 'Accounting Procedure' have been prepared to maintain proper accounts and administration of the Fund. Book adjustment was made for creation of fund (WBCETF) as per Rule 5 of the above mentioned Rules. Details are given in note (iv) below.

8,37,72.24

+8,37,72.24

#### (iv) West Bengal Compensatory Entry Tax Fund

001 West Bengal Compensatory Entry Tax Fund (WBCETF)

The West Bengal Compensatory Entry Tax Fund is a fund constituted under Section 15 of the West Bengal Tax on Entry of goods into Local Areas Act, 2012 (West Bengal Act 1 of 2012).

The accounting and financial procedures are provided in Rule 5 of the West Bengal Compensatory Entry Tax Fund Rules, 2012.

The proceeds of the levy under the Act shall be deposited under the Head of Account '0042 - Taxes on Goods and Passenger -00 - 106 Taxes on Entry of goods into local Areas -004 Tax collected under the West Bengal Taxes on Entry of goods into Local Areas Act, 2012'.

The total annual receipt of the entry tax under the aforesaid head of account shall be appropriated to the West Bengal Compensatory Entry Tax Fund in the Public Account under the Major Head of Account '8229 Development and Welfare Funds'.

The budget provision for the expenses from this fund shall be made under the budgets of the respective Departments as per decisions of the Committee.

The available amount in the fund shall be utilised for the purpose as provided under Section 18 of the Act.

The details of realisation during 2015-2016 is giving below:

An amount of ₹ 8,37.72 crore was realised under the head '0042 Taxes on Goods and Passenger - 00 - 106 Taxes on Entry of goods into local Areas – 004 Tax collected under the West Bengal Taxes on Entry of goods into Local Areas Act 2012'during 2015-2016.

#### 2054 Treasury and Accounts Administration

00

50.

097 Treasury Establishment

Plan

51. SP005 Implementation of the Scheme for e-Governance [FA]

93.95 +93.95

Head	Total grant	Actual expenditure (₹ in lakh)	Excess (+) Saving (-)
2071	Pensions and Other Retirement benefits		
01	Civil		
800	Other Expenditure		
Non Plan			
52. 004	Payment to the Health Care Organisations for cashless medic facility for Retired Employees	al	
	••	4,18.95	+4,18.95
2075	Miscellaneous General Services		
	Miscenaneous General Services		
00			
800	Other Expenditure		
Non Plan			
53. 004	Payment to the Health Care Organisation for cashless medica facility for Serving employees	1	
	••	7,73.93	+7,73.93

Reasons for incurring expenditure without budget provision in the above sub-heads have not been intimated (July 2016).

### Revenue ( Charged )

- (i) In view of overall saving of  $\ref{14,48,62.63}$  lakh in the appropriation (5.86 per cent of total budget provision), supplementary provision of  $\ref{8,16,02.23}$  lakh obtained in March 2016 proved to be unjustified.
- (ii) No portion of saving of ₹14,48,62.63 lakh was surrendered by the department during the year.

Total

Actual

Excess (+)

(-) 61,27.50

(iii) Saving occurred mainly under:

61,27.50

]	Head	appropriation	expenditure (₹ in lakh)	Saving (-)			
	2049	Interest Payments					
	02	Interest on External Debt					
	217	Interest on Loans from the Government of Japan					
Nor	Plan						
54.	001	Purulia Pumped Storage Project (III) (IDP 167)					
		$ \begin{array}{ccc} O & & 6,52.45 \\ S & & 2,47.55 \end{array} $ 9,00.00	7,86.77	(-) 1,13.23			
55.	005	West Bengal Piped Water Supply Project (Purulia) [IDP 231] $O \qquad 15.22 \\ S \qquad 84.78$ $1,00.00$	76.08	(-) 23.92			
N	104	Interest on Small Savings, Provident Funds etc.  Interest on State Provident Funds (Charged)					
Nor 56.	<b>Plan</b>	Interest on General Provident Fund [FA]					
30.	001	$ \begin{array}{ccc} O & 8,40,00.00 \\ S & 1,35,47.49 \end{array} \} 9,75,47.49 $	8,26,68.13	(-) 1,48,79.36			
		Augmentation of fund through supplementary provision obtained in March 2016 in the above subheads was stated to be required for payment of Interest on Internal Debt, External Debt and General Provident Fund. Reasons for final saving in the sub-heads have not been intimated (July 2016).					
	2049	Interest Payments					
	01	Interest on Internal Debt					
	101	Interest on Market Loans (Charged)					
Nor	Plan						
57.	209	8.08 per cent West Bengal SDL 2025 received in 29.04.2015					
58.	210	S 40,40.00 40,40.00 8.17 per cent West Bengal SDL 2025 received on 23.09.2015 [	 FA]	(-) 40,40.00			

61,27.50

	Head			Total appropriation	Actual expenditure (₹ in lakh)	Excess (+) Saving (-)
	123		est on Special Securiti tate Govt.	es issued to NSSF of the Central Go	ovt by	
	Non F	Plan				
59.	025		cent Government of rable) Special Securit	West Bengal (NSSF) (Non- ies 2015-16 [FA]		
		S	18,26.28	18,26.28		(-) 18,26.28
		require	ed for payment of Inns for non-utilisation of	supplementary provision obtained nterest on Internal Debt, External of entire budgeted fund in the above	Debt and General	Provident Fund.
	2049	Interes	t Payments			
	01	Interest	t on Internal Debt			
	101	Interest	on Market Loans (Ch	arged)		
Noi	n Plan					
60.	050	8.00 per	r cent West Bengal Lo	oan (New Loan) [FA]		
		O	9,66,93.00	9,66,93.00		(-) 9,66,93.00
	123		on Special Securities State Govt.	issued to NSSF of the Central Govt		
	n Plan	12.50		AW . D . LAIGGE) AL		
61.	001	Transfe	er cent Government o erable) Special Securit	of West Bengal (NSSF) (Non- ties, 1999 [FA]		
	0.00	0	2,18,42.10	2,18,42.10	••	(-) 2,18,42.10
62.	002		er cent Government of rable) Special Securit	f West Bengal (NSSF) (Non- ties, 2000 [FA]		
		0	2,85,82.03	2,85,82.03		(-) 2,85,82.03
63.	003		er cent Government of rable) Special Securiti	f West Bengal (NSSF) (Non- ies, 2001[FA]		
	000	0	3,61,34.15	3,61,34.15		(-) 3,61,34.15
64.	020	-	r cent West Bengal N.			
		0	2,82,93.38	2,82,93.38	••	(-) 2,82,93.38
	04	Interest	t on Loans and Advanc	ces from Central Government		
		Interest	on Loans for Non-Pla	in Schemes (Charged)		
	n Plan	т -	3 111 4 11 4	0.1 1.2 0.4 10.4		
65.	007		Consolidated in terms (e Commission [FA]	of the recommendation of the 13th		
		0	1,07,60.59	1,07,60.59	••	(-) 1,07,60.59

	Head		Total appropriation	Actual expenditure (₹ in lakh)	Excess (+) Saving (-)
	60	Interest on Other Obligations		( m mm)	
	101	Interest on Deposits (Charged)			
Nor	n Plan				
66.	004	Interest on Deposits of Co-opera	atives [FA]		
		O 1,80.00	1,80.00		(-) 1,80.00
67.	005	Interest on Deposits of WBIDFO	C[FA]		
		O 2,00.00	2,00.00		(-) 2,00.00
68.	014	Provident Fund Deposits for Em Community Centres and Volunta Education [FA]	ployees of Audio Visual Units & ary Organisations under Social		
		O 58.51	58.51	••	(-) 58.51
		Reasons for non-utilisation of er (July 2016).	ntire budgeted fund in the above	sub-heads have no	ot been intimated
	2048	Appropriation for reduction or	r avoidance of Debt		
	00				
	101	Sinking Funds			
Nor	ı Plan				
69.	001	Consolidated Sinking Funds [FA	$\Lambda$ ]		
		O 4,00,00.00	4,00,00.00	3,00,00.00	(-) 1,00,00.00
		<b>Interest Payments</b>			
	01	Interest on Internal Debt			
	101	Interest on Market Loans (Charg	ged)		
	n Plan				
70.	076	7.77 per cent West Bengal State	Development Loan, 2015 [FA]		
		O 24,53.49	24,53.49	24,41.72	(-) 11.77
71.	107	7.70 per cent West Bengal Govt			
72	100	O 31,64.70 7.68 per cent West Bengal Govt.	31,64.70 Stock 2019 [FA]	29,72.20	(-) 1,92.50
72.	109	O 23,04.00		11 24 57	( ) 11 70 42
73.	161	9.03 per cent W.B.Govt. Stock 2	23,04.00	11,24.57	(-) 11,79.43
13.	101	O 1,80,60.00	1,80,60.00	90,30.00	(-) 90,30.00

]	Head		Total appropriation	Actual expenditure	Excess (+) Saving (-)
74.	165	8.66 per cent West Bengal Govt.	Stock 2023 received on 20.03	.2013 (₹ in lakh)	
		O 1,29,90.00	1,29,90.00	1,16,91.00	(-) 12,99.00
75.	171	9.72 per cent West Bengal Govt.	, ,		, ,
		O 97,20.00	97,20.00	48,60.00	(-) 48,60.00
76.	177	9.42 per cent West Bengal Govt.	Stock 2023 received on 20.11	1.2013 [FA]	
		O 94,20.00	94,20.00	47,10.00	(-) 47,10.00
77.	182	9.42 per cent West Bengal Govt.	Stock 2023 received on 30.01	1.2014 [FA]	
		O 94,20.00	94,20.00	47,10.00	(-) 47,10.00
78.	186	9.40 per cent West Bengal SDL 2	2024 received on 23.04.2014		
		O 1,69,20.00	1,69,20.00	37,60.00	(-) 1,31,60.00
	115	Interest on Ways and Means Adv	rance from R.B.I.		
Non	Plan				
79.	002	Cash Credit and Ways and Mean Means Advance from R.B.I. [FA		and	
		O 38,00.00	38,00.00	10,66.50	(-) 27,33.50
80.	003	Cash Credit and Ways and Mean and Overdraft [FA]	s Advance - Interest on Short	Fall	
		O 5,02.01	5,02.01	22.61	(-) 4,79.40
	123	Interest on Special Securities issue the State Govt.	ned to NSSF of the Central Go	ovt by	
Non	Plan				
81.	004	10.50 per cent Government of W transferable) Special Securities,			
		O 5,34,54.77	5,34,54.77	4,91,80.56	(-) 42,74.21
82.	005	9.50 per cent Government of Westransferable) Special Securities,			
	005	O 5,92,06.41	5,92,06.41	4,34,83.49	(-) 1,57,22.92
83.	006	9.50 per cent Government of We transferable) Special Securities, 2			
	0.07	0 7,43,54.43	7,43,54.43	7,20,75.34	(-) 22,79.09
84.	007	9.50 per cent Government of transferable) Special Securities, 2	2005 [FA]	(Non-	
0.5	010	O 8,30,94.75	8,30,94.75	7,88,54.31	(-) 42,40.44
85.	010	9.50 per cent Govt of West Beng Special Securities,2008 [FA]			
	011	O 1,49,25.00	1,49,25.00	93,08.63	(-) 56,16.37
86.	011	9.50 per cent Govt of West Beng Special Securities,2009 [FA]	al (NSSF) (Non-transferable)		
_	0.55	O 7,21,24.46	7,21,24.46	5,44,38.43	(-) 1,76,86.03
87.	022	9.50 per cent Government of We transferable) Special Securities, 2	<b>-</b>		
		O 4,09,18.35	4,09,18.35	3,93,97.12	(-) 15,21.23

I	lead			Total appropriation	Actual expenditure (₹ in lakh)	Excess (+) Saving (-)
	200	Interest on Other Internal Debts (Charged)				
No	n Plaı	1				
88.	020	Interest on (RIDF) [FA		rastructure Development Fund		
		0	3,68,63.00	3,68,63.00	2,63,78.96	(-) 1,04,84.04
89.	022	Interest on	Loans from W.B.I.D.	F.C. [FA]		( , =,= :,= ::= :
		0	6,75.00	6,75.00	6,37.50	(-) 37.50
	02	Interest on	External Debt			
	249	Interest on	Loans from Asian De	evelopment Bank		
Non	Plan					
90.	001	Kolkata Er [2293-IND		ment Project- Supplementary		
		O	7,41.25	7,41.25	3,79.86	(-) 3,61.39
	03	Interest on	Small Savings, Provid	dent Funds etc.		
	104	Interest on	State Provident Funds	s (Charged)		
Non	Plan					
91.	005	Interest on	Contributory Provides	nt Fund [FA]		
		0	50.00	50.00	0.19	(-) 49.81
	108	Interest on	Insurance and Pension	n Fund (Charged)		
Non	Plan					
92.	001	-	gal State Government l 1983 : Interest on Sav	Employees Group Insurance vings Fund [FA]		
		0	57.22	57.22	31.46	(-) 25.76
93.	002		gal State Government I 1987 : Interest on Sav	Employees Group Insurance vings Fund [FA]		
		0	5,30.09	5,30.09	1,30.96	(-) 3,99.13
	04	Interest on	Loans and Advances	from Central Government		
	101	Interest or (Charged)	Loans for State/Unio	on Territory Plan Schemes		
Non	Plan					
94.	001	Asst.IDA/I (3)Spl.adv.	ns - Int.on (1) Loan SI IBRD Asstd. Sch. SP(6 .assit.Irr.Prj.(C),(4)Loa I.Areas(C).(5)Adv.Pl.a	an		
		0 8	8,72,02.58	8,72,02.58	2,50,60.08	(-) 6,21,42.50
	60	Interest on	Other Obligations			
		Interest on	Deposits (Charged)			
<b>Non</b> 95.	<b>Plan</b> 002	govt.Arts,S Sec.Sch.,4.	c,Com.Teachers trg.co	f Emplys. of 1.Universities,2.non olle.,3.non-govt.g-i-a/sp n.,6.Munc,7. Panch.Bodies (C) [1 6,05,00.00		(-) 25,91.43

j	Head			Total appropriation	Actual expenditure (₹ in lakh)	Excess (+) Saving (-)
96.	011		on Provident Fund Dors (PROFLAL) [FA]	eposit of Landless Agricultural		
		0	9,34.08	9,34.08	8,99.03	(-) 35.05
97.	012	Providen [FA]	nt Fund Deposits of U	Inorganised Workers (SASPFUW)		
		0	7,50.00	7,50.00	6,33.43	(-) 1,16.57
	701	Miscella	neous			
Nor	ı Plan					
98.	007	8.5 per c	ent Tax Free Special	Bonds (Power Bonds)		
		0	57,25.00	57,25.00	20,86.51	(-) 36,38.49
99.	800	Compens [FA]	sation Money Payabl	e to Claimants on Various Grounds		
		0	42,70.00	42,70.00	26,34.79	(-) 16,35.21
	2051	Public S	ervice Commission			
	00					
	102	State Pul	blic Service Commiss	sion		
Nor	ı Plan					
100.	001	Establish	nment of State Public	Service Commission [FA]		
		0	24,96.15	24,96.15	20,42.64	(-) 4,53.51

Reasons for saving in the above sub-heads have not been intimated (July 2016).

(iv) Excess occurred mainly under:

		(iv) Excess occurred mainly under			
]	Head		Total appropriation	Actual expenditure (₹ in lakh)	Excess (+) Saving (-)
	2049	<b>Interest Payments</b>			
	02	Interest on External Debt			
	213	Interest on Loans from the International Development Association			
Nor	ı Plan				
101.	001	West Bengal Institutional Strengthening of Gram Panchayat Project [4758-IN]			
		$ \begin{array}{cc} O & 6,21.76 \\ S & 78.24 \end{array} $	7,00.00	8,31.96	+1,31.96
102.	002	2 West Bengal Accelerated Development of Minor Irrigation Project (5014-IN)			
		$ \begin{array}{cc} O & 1,07.32 \\ S & 92.68 \end{array} $	2,00.00	2,90.97	+90.97
	216 Interest on Loans from the International Bank for Reconstruction and Development				
	Non Plan  On Coal Fired Congretion Robebilitation Project [7687 IN]				
103.	001	Coal Fired Generation Rehabilitation Project [7687-IN]			
		O 14.89 S 85.11	1,00.00	1,61.97	+61.97

Augmentation of fund through supplementary provision obtained in March 2016 in the above subheads was stated to be required for payment of Interest on Internal Debt, External Debt and General Provident Fund. Reasons for final excess in the above sub-heads have not been intimated (July 2016).

#### 2049 Interest Payments

01 Interest on Internal Debt

101 Interest on Market Loans (Charged)

Non Plan

104. 202 8.08 per cent West Bengal SDL 2025 received in 25.02.2015

S 2,02,00.00 2,02,00.00 2,42,40.00 +40,40.00 105. 203 8.17 per cent West Bengal SDL 2025 received on 27.05.2015 [FA] S 61,27.50 61,27.50 1,22,55.00 +61,27.50

Creation of fund through supplementary provision obtained in March 2016 in the above sub-heads was stated to be required for payment of Interest on Internal Debt, External Debt and General Provident Fund. Reasons for excess have not been intimated (July 2016).

•	Head		Total appropriation	Actual expenditure (₹ in lakh)	Excess (+) Saving (-)
	2049	Interest Payments			
	01	Interest on Internal Debt			
	101	Interest on Market Loans (Charg	ed)		
Nor	n Plan				
106.	164	8.66 per cent West Bengal Govt.	Stock 2023 received on 06.0	03.2013	
		O 1,03,92.00	1,03,92.00	1,16,91.00	+12,99.00
107.	180	9.40 per cent West Bengal Govt.	Stock 2024 received on 01.0	01.2014 [FA]	
		O 75,20.00	75,20.00	2,06,80.00	+1,31,60.00
	123	Interest on Special Securities issue the State Govt.	ued to NSSF of the Central C	Govt by	
Nor	n Plan				
108.	008	9.50 per cent Government of We transferable) Special Securities,			
		O 7,02,54.03	7,02,54.03	7,59,40.97	+56,86.94
109.	009	9.50 per cent Government of We transferable) Special Securities,			
		0 1,25,71.32	1,25,71.32	2,89,98.09	+1,64,26.77
110.	018	9.50 per cent West Bengal N.S.S			
111	010	0 11,57,97.78	11,57,97.78	12,40,27.16	+82,29.38
111.	019	9.50 per cent West Bengal N.S.S			
112.	023	O 1,57,57.46  9.50 per cent Government of We transferable) Special Securities,		3,47,55.28	+1,89,97.82
		O 4,27,50.00	4,27,50.00	4,44,16.88	+16,66.88
	305	Management of Debt (Charged)	, ,		
Nor	n Plan				
113.		Management of Debt [FA]			
		O 32,22.00	32,22.00	32,37.55	+15.55
	02	Interest on External Debt			
	249	Interest on Loans from Asian De	velopment Bank		
Nor	n Plan				
114.	002	West Bengal Development Finar	nce Programme [2926-IND]		
		O 9,17.31	9,17.31	16,81.76	+7,64.45
	03	Interest on Small Savings, Providence	dent Funds etc.		
	104	1 Interest on State Provident Funds (Charged)			
Nor	n Plan				
115.	004	Interest on All India Service Prov	vident Fund [FA]		
		O 4,20.00	4,20.00 150	5,24.60	+1,04.60

·	Head	apj	Total propriation	Actual expenditure (₹ in lakh)	Excess (+) Saving (-)
	04	Interest on Loans and Advances from Ce	entral Government		
	104	Interest on Loans for Non-Plan Schemes	(Charged)		
Nor	ı Plan				
116.	003	Interest on Loans for Share of Small Sav	rings Collections [FA]	]	
		O 90,00.00	90,00.00	4,84,60.98	+3,94,60.98
		Reasons for excess in the above sub-hea	ads have not been inti	mated (July 2016).	
	2049	Interest Payments			
	01	Interest on Internal Debt			
	101	Interest on Market Loans (Charged)			
Nor	ı Plan				
117.	147	10.50 per cent W.B. Loan,2001			
118.	204	9.42 per cent West Bengal SDL 2024		90,30.00	+90,30.00
110	207	9.72 per cent West Bengal SDL 2024		94,20.00	+94,20.00
119.	207	9.72 per cent west bengal SDL 2024		48,60.00	+48,60.00
	123	Interest on Special Securities issued to N the State Govt.	ISSF of the Central G		140,00.00
Nor	n Plan				
120.	013	10.50 per cent Government of West Ber transferable) Special Securities, 2003 (F			
121.	016	10.50 per cent West Bengal N.S.S.F 200		95,04.90	+95,04.90
122.	017	10.50 per cent West Bengal N.S.S.F. 19	<b></b> 99	2,55,92.21	+2,55,92.21
123.	021	10.50 per cent West Bengal N.S.S.F 200	<b></b> 01	1,86,32.94	+1,86,32.94
124.	024	9.50 per cent Government of West Beng transferable) Special Securities, 2015 [F		3,71,02.45	+3,71,02.45
		, 1		6,00,90.35	+6,00,90.35

Head Total Actual Excess (+)
appropriation expenditure Saving (-)
(₹ in lakh)

02 Interest on External Debt

249 Interest on Loans from Asian Development Bank

Non Plan

125. 003 Kolkata environment Improvement Investment Programme [3053-IND]

1,30.77

+1,30.77

Reasons for incurring expenditure without budget provision in the above sub-heads have not been intimated (July 2016).

#### Capital (Voted)

- (i) In view of overall saving of  $\stackrel{?}{\stackrel{?}{\stackrel{?}{?}}}$  52,75.58 lakh (50.22 per cent of budget provision) in the grant, supplementary provision of  $\stackrel{?}{\stackrel{?}{\stackrel{?}{?}}}$  19,83.00 lakh proved to be unnecessary.
- (ii) No portion of saving of ₹ 52,75.58 lakh was surrendered by the department during the year.
- (iii) Similar saving was noticed and remained un-surrendered during the last five years as under:

	Sav	rings
Year	Amount (₹ in lakh)	Percentage
2014-2015	23,88.98	25.34
2013-2014	36,37.64	53.49
2012-2013	39,06.11	26.01
2011-2012	87,89.65	93.10
2010-2011	88,47.69	96.38

(iv) Saving occurred mainly under:

	Total grant	Actual	Excess (+)
Head	-	expenditure	Saving (-)
		(₹ in lakh)	

#### 4059 Capital Outlay on Public Works

01 Office Buildings

051 Construction

#### Plan STATE PLAN (ANNUAL PLAN & XII TH PLAN)

126. SP006 Sales Tax [FT]

O 14,40.00 
$$S$$
 5,60.00 20,00.00 15,89.66 (-) 4,10.34

127. SP007 Treasuries and Accounts -- Treasury Construction [FA]

$$\begin{array}{ccc}
O & 3,00.00 \\
S & 13,23.00
\end{array} = 16,23.00 & 8,69.35 & (-) 7,53.65$$

Augmentation of fund by supplementary provision obtained in March 2016 in the above sub-heads was stated to be required for renovation and remodeling of Treasuries and offices under Directorate of Registration and Stamp Revenue. Reasons for final saving have not been intimated (July 2016).

	Head			Total grant	Actual expenditure (₹ in lakh)	Excess (+) Saving (-)
	4059	Capital O	outlay on Public W	orks		
	01	Office But	ildings			
	051	Construct	ion			
	Plan	STATE P	LAN (ANNUAL P	PLAN & XII TH PLAN)		
128.	SP076	Construct Stamp Re		er the Directorate of Registration and	d	
		S	1,00.00	1,00.00	10.50	(-) 89.50
	01	Other Ca  Investment	Reasons for final sav pital Outlay on Industrial Final			and and saming
	190	Investmen	nts in Public Sector	and Other Undertakings		
129.				PLAN & XII TH PLAN) ment Finance Corpn. Ltd. [FA]		
		О	30,00.00	30,00.00	••	(-) 30,00.00
130.	01 190 <b>Plan</b>	Investments in General Financial and Trading Institutions  Investments in General Financial Institutions  Investments in Public Sector and Other Undertakings Banks, etc.  STATE PLAN (ANNUAL PLAN & XII TH PLAN)  Rural Banks in West Bengal [IF]				
		O	5,00.00	5,00.00	••	(-) 5,00.00
		Reasons fo		of entire budgeted funds in the above	e sub-heads have n	ot been intimated

(July 2016).

	Head		Total grant	Actual expenditure (₹ in lakh)	Excess (+) Saving (-)	
	7610	Loans to Government Servar	nts, etc.			
	00					
	202	Advances for purchase of Motor	or Conveyances			
No	n Plan					
131.	002	Advances for Purchase of Mot State Govt. Employees [FA]	or Cycles / Scooters / Auto-Cycl	es to		
		O 5,69.53	5,69.53	2,55.44	(-) 3,14.09	
	204	Advances for purchase of Com	puters			
No	n Plan					
132.	001	Purchase of Computers [FA]				
		O 1,01.92	1,01.92	2.31	(-) 99.61	
		Reasons for saving in the above	e sub-heads have not been intima	nted (July 2016).		
Capita	<ul> <li>(i) In view of total saving of ₹1,90,51,27.42 lakh (48.67 per cent of budget provision) in the appropriation, supplementary provision of ₹3,39,22.08 lakh proved to be unnecessary.</li> <li>(ii) No portion of saving of ₹1,90,51,27.42 lakh was surrendered by the department during the year.</li> <li>(iii) Similar saving of ₹71,13,35.58 lakh (17.85 per cent of budget provision) and ₹72,37,95.03 lakh (18.64)</li> </ul>					
	respe	cent of budget provision) we extively.  Saving occurred mainly under:	ere noticed in the appropriation	on during 2013-2014	and 2014-2013	
	Head		Total appropriation	Actual expenditure (₹ in lakh)	Excess (+) Saving (-)	
	6003	Internal Debt of the State Go	overnment			
	00					
	109	Loans from other Institutions				
No	n Plan					
133.	016	Loans from W.B. Infrastructur	e Development Finance Corpora	tion		
		$ \begin{array}{ccc} O & & 1,00,00.00 \\ S & & 50,00.00 \end{array} $	1,50,00.00		(-) 1,50,00.00	

Head		otal opriation	Actual expenditure (₹ in lakh)	Excess (+) Saving (-)
111	Special Securities issued to National Small (Central Govt.	Savings Fund of the		
Non Plan				
134. 019	9.50 per cent Government of West Bengal (Transferable) Special Securities, 2014-15 [F			
		1		
	O = 4,50,00.00 S = 2,89,22.08	7,39,22.08		(-) 7,39,22.08
	Enhancement of fund by supplementary pro repayment of Small saving loan from W B in the sub-heads have not been intimated (Julia)	DFC. Reasons for r		
6003	<b>Internal Debt of the State Government</b>			
00				
101	Market Loans			
Non Plan	NOT-BEARING INTEREST			
135. N024	11.00 per cent West Bengal Loan, 2002			
136. N025	13.50 per cent West Bengal Loan, 2003		(-) 2,73.74	(-) 2,73.74
		••	(-) 3,00,47.31	(-) 3,00,47.31
	Minus expenditure in the above sub-hea and Credit in the process of adjustment fro	m the sub-head codes	s 'N024' and 'N025'	

codes '506' and '507' respectively. The fact has been depicted in the Statement 17(a).

I	Head		٤	Total appropriation	Actual expenditure (₹ in lakh)	Excess (+) Saving (-)
	6003	Internal D	ebt of the State Governme	ent		
	00					
Non	Plan	NOT-BEA	RING INTEREST			
	106	Compensat	ion and other Bonds			
Non	Plan					
137.	001	West Benga [FA]	al Estate Acquisition Comp	ensation Bonds(Charged)		
		0	30.00	30.00	••	(-) 30.00
	110	Ways and M	Means Advances from the R	Reserve Bank of India		
Non	Plan					
138.		Ways & Mofall [FA]	eans Advances from the Re	serve Bank of India Short		
		0	20,00.00	20,00.00		(-) 20,00.00
	111	Special Sec Central Go	curities issued to National S vt.	mall Savings Fund of the		
Non	Plan					
139.	002		ent Government of West Be le) Special Securities, 2000			
		0	2,08,02.00	2,08,02.00		(-) 2,08,02.00
140.	004	Government Securities	nt of West Bengal (NSSF) (	Non-transferrable) Special		
		0	2,47,46.35	2,47,46.35	••	(-) 2,47,46.35
		Reasons fo (July 2016)		budgeted fund in the above	e sub-heads have n	ot been intimated

]	Head		Total appropriation	Actual expenditure (₹ in lakh)	Excess (+) Saving (-)
	6003	Internal Debt of the State Govern	ment		
	00				
	109	Loans from other Institutions			
Non	Plan				
141.	013	Loans from the Rural Infrasturcture	Development Fund [FA]		
		O 6,57,58.00	6,57,58.00	5,12,06.77	(-) 1,45,51.23
	110	Ways and Means Advances from the	e Reserve Bank of India		
Non	Plan				
142.	001	Ways & Means Advances from the Normal [FA]	Reserve Bank of India		
		O 40,00,00.00	40,00,00.00	22,79,66.00	(-) 17,20,34.00
143.	002	Ways & Means Advances from the Special [FA]	Reserve Bank of India		
		O 2,39,80,00.00	2,39,80,00.00	83,66,64.00	(-) 1,56,13,36.00
144.	004	Ways and Means Advances from the Overdraft			
		O 20,00,00.00	20,00,00.00	4,93,10.68	(-) 15,06,89.32
		Special Securities issued to National Central Govt.	l Small Savings Fund of the		
Non	Plan				
145.	006	10.50 per cent Government of West Transferable) Special Securities, 200			
		0 3,91,61.00	3,91,61.00	3,63,49.05	(-) 28,11.95
146.	007	10.50 per cent Government of West Transferable) Special Securities, 19			
	0.00	O 4,45,16.10	4,45,16.10	1,77,45.65	(-) 2,67,70.45
147.	008	10.50 per cent Government of West Transferable) Special Securities, 200	00 [FA]		
148.	009	O 5,21,78.55 10.50 per cent Govt of West Benga Transferable),Special Securities, 20		2,24,35.60	(-) 2,97,42.95
		O 5,46,67.60	5,46,67.60	69,63.30	(-) 4,77,04.30
149.	010	9.50 per cent Government of West I Transferable) Special Securities, 200			
		O 4,35,00.95	4,35,00.95	3,26,94.35	(-) 1,08,06.60
150.	016	9.50 per cent Government of West I Transferable) Special Securities, 20	- ' '		
		O 3,99,58.15	3,99,58.15	2,88,10.95	(-) 1,11,47.20

	Head		Total appropriation	Actual expenditure (₹ in lakh)	Excess (+) Saving (-)			
	6004	Loans and Advances from the Central Government						
	02	Loans for State/Union Territory Pi	lan Schemes					
	101	Block Loans						
Noi	n Plan							
151.	001	Loans for State Plan Schemes [FA	]					
		O 6,21,17.27	6,21,17.27	2,29,52.96	(-) 3,91,64.31			
		Reasons for saving in the above sul	b-heads have not been intima	ted (July 2016).				
		(v) Excess occurred mainly under :						
	Head		Total appropriation	Actual expenditure (₹ in lakh)	Excess (+) Saving (-)			
	6003	Internal Debt of the State Govern	nment					
	00							
	111	Special Securities issued to Nation	al Small Savings Fund of the					
Noi	n Plan	Central Govt.						
152.	005	10.50 per cent Government of Wes Transferable) Special Securities, 2	- ' '					
		O 2,86,77.90	2,86,77.90	2,98,93.65	+12,15.75			
153.	011	9.50 per cent Government of West Transferable) Special Securities, 20						
		O 73,51.65	73,51.65	5,13,67.30	+4,40,15.65			
	6004	Loans and Advances from the Central Government						
	01	Non-Plan Loans						
	102	Share of Small Savings Collections	s					
Noi	ı Plan							
154.		Share of Small Savings Collection	s [FA]					
		O 91,99.25	91,99.25	4,31,67.48	+3,39,68.23			
		Reasons for excess in the above sub-heads have not been intimated (July 2016).						

Head		Total appropriation	Actual expenditure (₹ in lakh)	Excess (+) Saving (-)
6	5003	<b>Internal Debt of the State Government</b>	()	
	00			
	101	Market Loans		
Non	Plan			
155.	101	7.68 per cent W B G S-2019		
			1,27,14.20	+1,27,14.20
		Loans from other Institutions		
	Plan			
156.	014	Loans from W.B. Infrastructure Development Finance [FA]	Corporation	
			1,50,00.00	+1,50,00.00
	111	Special Securities issued to National Small Savings Fu Central Govt.	nd of the	
Non	Plan	2		
157	012	9.50 per cent Government of West Bengal (NSSF) (No	200	
157.	012	Transferable) Special Securities, 2005 [FA]	)II-	
		••	5,26,67.40	+5,26,67.40
158.	013	9.50 per cent Government of West Bengal (NSSF) (No Transferable) Special Securities, 2006 [FA]	n-	
		O 82,68.70 82,68.7	70 4,78,83.05	+3,96,14.35
159.	014	9.50 per cent Government of West Bengal (NSSF) (No Transferable) Special Securities, 2007 [FA]	n-	
			1,75,27.45	+1,75,27.45
160.	015	9.50 per cent Government of West Bengal (NSSF) (No	on-	
		Transferable) Special Securities, 2008 [FA]	51.61.10	. 51 61 10
		a sa a s	51,61.10	+51,61.10
161.	017	9.50 per cent Government of West Bengal (NSSF) (No Transferable) Special Securities, 2010 [FA]		
		<b></b>	1,43,30.10	+1,43,30.10
162.	020	9.50 per cent Government of West Bengal (NSSF) (No Transferable) Special Securities, 2014 [FA]	on-	
		•	1,57,89.00	+1,57,89.00
163.	021	9.50 per cent Government of West Bengal (NSSF) (No Transferable) Special Securities, 2015 [FA]	n-	
			6,13,30.60	+6,13,30.60
6	5004	Loans and Advances from the Central Government	•	
Non	02 101 <b>Plan</b>	Loans for State/Union Territory Plan Schemes Block Loans		
164.		Additional Central Assistance for Externally Aided Pro State Plan (FA)	oject in the	
			1,50,95.56	+1,50,95.56

Reasons for incurring expenditure in excess of budget provision (Sl. No. 158) / without budget provision in the above sub-heads have not been intimated (July 2016).

159

### **Grant No. 19 FIRE & EMERGENCY SERVICES**

Section and Major Head		Total grant	Actual expenditure (₹ in thousand)	Excess (+) Saving (-)
REVENUE -				
Major Head				
2049 Interest Paymen	ts			
2052 Secretariat-Gene	eral Services			
2059 Public Works				
2070 Other Administr	rative Services			
Voted - Original Supplementary Amount surrendered during the year (31 March 2016)  Charged - Original	2,18,74,05 } }	2,18,74,05 10,00	1,85,71,16	(-) 33,02,89 Nil (-) 10,00
Supplementary Amount surrendered during the year (31 March 2016)	••			Nil
-	on other Administ the State Govern			
Voted -				
Original Supplementary Amount surrendered during the year (31 March 2016)	86,60,00 54,14,00 }	1,40,74,00	96,76,47	(-) 43,97,53 Nil
Charged - Original Supplementary Amount surrendered during the year (31 March 2016)	40,00 } }	40,00		(-) 40,00 Nil
Notes and Comments- Revenue (Voted)				

# Revenue (Voted)

- (i) The grant closed with a saving of ₹ 33,02.89 lakh (15.10 per cent of budget provision).
- (ii) No portion of saving of  $\ref{33,02.89}$  lakh was surrendered by the department during the year.
- (iii) Similar persistent saving was noticed in the grant during the last four years as under :

### **Saving**

Year	Amount (₹ in lakh )	Percentage
2014-2015	33,89.85	15.38
2013-2014	19,67.81	9.47
2012-2013	37,06.77	17.15
2011-2012	15,20.18	8.09

#### **Grant No. 19 FIRE & EMERGENCY SERVICES**

(iv) Saving occurred mainly under:

Head			Total grant	Actual expenditure (₹ in lakh)	Excess (+) Saving (-)
2070	Other Admi	inistrative Services			
00					
106	Civil Defend	ee			
Non Plan					
1. 001	Fire Fightin	g [FE]			
	0	71,45.20	71,45.20	59,02.10	(-) 12,43.10
108	Fire Protecti	on and Control			
Non Plan					
2. 001	Direction an	d Administration [FE]			
	O 1,	39,05.17	1,39,05.17	1,22,64.83	(-) 16,40.34
Plan	STATE PLA	AN (ANNUAL PLAN & XII	TH PLAN)		
3. SP002	Scheme for S Fire Services	Setting up of a Training Centi s [FE]	re and Upgradation of the		
	O	4,00.00	4,00.00	1,84.02	(-) 2,15.98

Reasons for saving in the above sub-heads have not been intimated (July 2016). Similar saving occurred in the sub-head at Sl. No.1 since 2013-2014 and in the sub-head at Sl. No.3 since 2009-2010.

#### Revenue (Charged)

- (i) Entire budget provision of ₹10.00 lakh in the appropriation remained un-utilisded.
- (ii) No portion of un-utilised fund of ₹10.00 lakh was surrendered by the department during the year.

#### Capital (Voted)

- (i) In view of saving of ₹ 43,97.53 lakh (31.25 per cent of total budget provision) in the grant, supplementary provision of ₹ 54,14.00 lakh proved to be excessive.
- (ii) No portion of saving of ₹ 43,97.53 lakh was surrendered by the department during the year.
- (iii) Persistent saving was noticed in the grant during last five years as under:

#### Saving

A otuol

Year	Amount (₹ in lakh )	Percentage
2014-2015	65,72.86	83.73
2013-2014	32,97.90	45.65
2012-2013	49,71.13	75.90
2011-2012	54,63.99	88.13
2010-2011	11,59.34	42.94

(iv) Saving occurred mainly under:

Head	Total grant	expenditure	Excess (+)
4070 Capital Outlay on othe	8	(₹ in lakh)	Saving (-)

00

800 Other Expenditure

#### Plan STATE PLAN (ANNUAL PLAN & XII TH PLAN)

4. SP005 Construction and Upgradation of Fire Stations (FE)

O 49,10.00 49,10.00 26,27.38 (-) 22,82.62

Reasons for saving in the sub-head have not been intimated (July 2016). Similar saving occurred in the sub-head since 2004-2005.

# **Grant No. 19 FIRE & EMERGENCY SERVICES**

Head		Total grant	Actual expenditure (₹ in lakh)	Excess (+) Saving (-)
4070	Capital Outlay on other Administrative	Services		
00				
800	Other Expenditure			
Plan	STATE PLAN (ANNUAL PLAN & XII	TH PLAN)		
5. SP016	Grant from Finance Commission (FC) [FF	Ε]		
	O 37,50.00 S 54,14.00	91,64.00	70,49.09	(-) 21,14.91
	Supplementary provision in March 2016 various expenditure under Grant from Finantimated (July 2016).			
Capital ( Ch	arged)			
	<ul> <li>(i) Entire budget provision of ₹40.00 lakh</li> <li>(ii) No portion of saving of ₹40.00 lakh w</li> <li>(iii) Similar non-utilisation of entire budgeduring 2014-2015.</li> </ul>	as surrendered by the d	epartment during the y	
	(iv) Saving occurred mainly under:			
Head		Total appropriation	Actual expenditure (₹ in lakh)	Excess (+) Saving (-)
6003	<b>Internal Debt of the State Government</b>			
00				
104	Loans from General Insurance Corporatio	n of India		
Non Plan				
6. 001	Loans from General Insurance Corporation	n of India		
	O 40.00	40.00	•	(-) 40.00
	Reasons for non-utilisation of entire bud saving occurred in the sub-head during 201		been intimated (July	2016). Similar

Section and Major Head		Total grant or appropriation	Actual expenditure (₹ in thousand)	Excess (+) Saving (-)				
REVE	NUE-							
Major	Head							
2049	Interest Payments	S						
2235	Social Security an	nd Welfare						
2401	<b>Crop Husbandry</b>							
2405	Fisheries	Fisheries						
2415	Agricultural Research and Education							
2515	Other Rural Deve	elopment Prograi	mmes					
2551	Hill Areas							
3451	Secretariat-Economic Services							
<b>X</b> 7.4.1								
Voted Orig		2,45,35,06		• 4 6 00 00	() -0.1			
•	Original 2,45,35,06 Supplementary 29,92,60		2,75,27,66	2,16,09,99	(-) 59,17,67			
Amount surrendered during				Nil				
Charge	vear (31 March 2016)							
Orig		9,00,00	9,00,00	2 17 10	( ) 5 92 92			
Sup	plementary	9,00,00	9,00,00	3,17,18	(-) 5,82,82			
	ount surrendered during year (31 March 2016)	-			Nil			
CAPIT Major								
4401	Capital Outlay or	. Cron Husbandr	·v					
4405	Capital Outlay or	_	J					
6003	Internal Debt of t		nant					
	Loans for Fisheric		пси					
6405	Loans for Fisher	es						
Voted		(0.04.00.)						
Orig		68,04,00 3,42,70	71,46,70	56,07,27	(-) 15,39,43			
Supplementary 3,42,70 \int Amount surrendered during				Nil				
	year (31 March 2016)				INII			
Charge		15 50 00 )						
Orig		15,50,00 2,93	15,52,93	8,80,67	(-) 6,72,26			
	plementary ount surrendered during	2,93 J			Nil			
	year (31 March 2016)							

#### **Notes and Comments -**

#### Revenue (Voted)

- (i) As the actual expenditure in the grant was even less than original budget provision, supplementary provision of ₹29,92.60 lakh was proved un-necessary.
- (ii) No portion of saving of ₹ 59,17.67 lakh (21.50 per cent of total budget provision) was surrendered by the department during the year.
- (iii) Similar saving was noticed in the grant during the last three years as under:

	Sav	ring
Year	Amount (₹ in lakh)	Percentage
2014-2015	40,27.92	16.30
2013-2014	80,49.54	33.81
2012-2013	90,49.41	41.27

(iv) Saving occurred mainly under:

Head	Total grant	Actual	Excess (+)
Ticau	Total grant	expenditure	Saving (-)
		(₹ in lakh)	

2405 Fisheries

00

101 Inland Fisheries

#### Plan STATE PLAN (ANNUAL PLAN & XII TH PLAN)

1. SP012 Scheme for State Construction as Grants to SFDC / WBFC for Piscicultural Operation

O 2,00.00 
$$\left.\begin{array}{c} 0 \\ S \end{array}\right.$$
 4,00.00 2,00.00 (-) 4,00.00

Augmentation of fund of  $\mathbf{\xi}$  4,00.00 lakh under the sub-head by supplementary grant in March, 2016 remained fully un-utilised. Reasons for non-utilisation of the fund and final saving have not been intimated (July 2016).

#### 2405 Fisheries

00

103 Marine Fisheries

#### Plan STATE PLAN (ANNUAL PLAN & XII TH PLAN)

2. SP001 Development of Marine Fisheries, Infrastructure and Post Harvest Operations (Central Share)

S 1,50.00 1,50.00 .. (-) 1,50.00

Creation of fund by Supplementary provision in March 2016 was stated to be required for development of Marine fisheries. Reasons for non-utilisation of entire budgeted fund have not been intimated (July 2016).

Не	ead			Total grant	Actual expenditure (₹ in lakh)	Excess (+) Saving (-)
2	235	Social Secu	rity and Welfare			
	60	Other Socia	ıl Security and Welf	fare Programmes		
	102	Pensions un	nder Social Security	Schemes		
Non F	Plan					
3.	004	Grant of Ol	d-age Pension to Ol	ld and Infirm Fishermen		
		O	10,55.21	10,55.21	9,29.18	(-) 1,26.03
2		Fisheries				
	00	G : 1 G	. DI . C C.			
		-	nponent Plan for SC			
			development of tra	AN & XII TH PLAN)  nsit and terminal market including	g	
		O	3,00.00	3,00.00	51.14	(-) 2,48.86
5. SP	P021	from Nation		neme to be Implemented with Sup Old name : Scheme for Contribution		
		O	3,00.00	3,00.00	99.00	(-) 2,01.00
6. SF	P027	Scheme for Fishing Vil		frastructural Facilities in Marine		
		O	7,50.00	7,50.00	5,90.55	(-) 1,59.45

Head			Total grant	Actual expenditure (₹ in lakh)	Excess (+) Saving (-)
2401	Crop Hush	oandry			
00					
800	Other Expe	enditure			
Plan	STATE PL	AN (ANNUAL PLAN & XII	TH PLAN)		
7. SP012	Additional Yojana (RK	Central Assistance Scheme und CVY) [FI]	der Rastriya Krishi Vikash	1	
	O	50,00.00	50,00.00	25,23.32	(-) 24,76.68
2405	Fisheries				
00	risheries				
	Direction a	nd Administration			
Non Plan	Direction a	na / taninistration			
	Directorate	of Fisheries [FI]			
	O	25,33.24	25,33.24	22,55.45	(-) 2,77.79
101	Inland Fish	eries			
Non Plan					
9. 007	State Contr Operation	ibution as Grants to SFDC / W	BFC for Piscicultural		
	O	22,49.31	22,49.31	19,91.79	(-) 2,57.52
Plan	STATE PL	AN (ANNUAL PLAN & XII	TH PLAN)		
10. SP010		Development of Aquaculture (ct) and in Production of Aerato			
	O	1,50.00	1,50.00	49.50	(-) 1,00.50

Reasons for saving in the above cases have not been intimated (July 2016).

Head			Total grant	Actual expenditure (₹ in lakh)	Excess (+) Saving (-)
2405	Fisheries				
00					
789	Special Con	mponent Plan for SC			
Plan	STATE PL	AN (ANNUAL PLA	N & XII TH PLAN)		
11. SP010	Project for	reclamation of beels for	or enhanced fish production		
	O	1,00.00	1,00.00		(-) 1,00.00
00		al Development Prog	rammes		
800	Other Expe	enaiture			
Non Plan	ı				
12. 011	Intensive D	Development of Fisheri	es in C.D. Blocks [FI]		
10 010	O Davidania	6,59.55	6,59.55	••	(-) 6,59.55
13. 012	[FI]	ent of Tank Fisheries in	n the Selected C.D. Blocks in Sta	ite	
	O	7,60.32	7,60.32		(-) 7,60.32
	Reasons for 2016).	non-utilisation of ent	ire budgeted fund in the above	cases have not been	intimated (July
2405	Fisheries				
00					
109	Extension a	and Training			
Plan	STATE PL	AN (ANNUAL PLA	N & XII TH PLAN)		
14. SP001			mers and Unemployed Fisherme y, Educational Tour etc.	n,	
	O	2,12.00	3,12.00	2,07.39	(-) 1,04.61
	S	1,00.00	•	,	· / /

Supplementary provision obtained in March 2016 was stated to be required for different schemes related to inland fisheries, extension and training minor fishing harbor & fish landing centre, introduction of cold chain system, assistance to seed collectors etc. Reasons for final saving in the subhead have not been intimated (July 2016).

(v) Excess occurred mainly under: Actual Excess (+) Total grant expenditure Saving (-) Head (₹ in lakh) 2405 Fisheries 00 101 Inland Fisheries Plan STATE PLAN (ANNUAL PLAN & XII TH PLAN) 15. SP045 Development of Inland Fisheries and Aquaculture (Central Share) 1,59.76 +1,59.76Expenditure of ₹ 1,59.76 lakh incurred in the sub-head without any budget provision either through original or supplementary budget during the year. This attracts the criteria of New Services. 2405 Fisheries 00 789 Special Component Plan for SC Plan STATE PLAN (ANNUAL PLAN & XII TH PLAN) 16. SP012 Introduction of a cold chain system for preservation of fish and improvement of transport supply 1.00.00 1,00.00 (-) 1,00.00 S Creation of fund through supplementary provision obtained in March 2016 was stated to be required for introduction of cold chain system for preservation of fish. Reasons for non-utilisation of fund have not been intimated (July 2016). 17. SP028 Minor Fishing Harbour and Fish Landing Centres O 13,02.22 3,02.22 17,57.93 +4,55.71S Augmentation of fund by supplementary provision obtained in March 2016 was stated to be required for development of marine fisheries. Reasons for final excess have not been intimated (July 2016). 3451 Secretariat-Economic Services 00 090 Secretariat Non Plan 001 Fisheries Department [FI] 18. O 4,43.72 4,43.72 5,24.19 +80.47

Reasons for excess in the above case have not been intimated (July 2016).

#### Revenue (Charged)

- (i) The appropriation closed with a saving of ₹5,82.82 lakh (64.76 per cent of total appropriation).
- (ii) No portion of saving of ₹5,82.82 lakh was surrendered by the department during the year.

(iii) Saving occurred mainly under:

	Total	Actual	Excess (+)
Head	appropriation	expenditure	Saving (-)
		(₹ in lakh)	

#### 2049 Interest Payments

- 01 Interest on Internal Debt
- 200 Interest on Other Internal Debts (Charged)

#### Non Plan

19. 009 Interest on Loans from National Co-operative Development

Corporation [FI]

*O* 9,00.00 9,00.00 3,17.18 (-) 5,82.82

Reasons for saving have not been intimated (July 2016).

### Capital (Voted )

- (i) The grant closed with a saving of ₹ 15,39.43 lakh (21.54 per cent of total budget provision). In view of saving of ₹ 15,39.43 lakh in the grant, supplementary provision of ₹ 3,42.70 lakh proved to be unjustified.
- (ii) No portion of saving of ₹ 15,39.43 lakh was surrendered by the department during the year. Similar saving of ₹ 22,73.44 lakh was noticed in the grant during 2014-2015.
- (iii) Saving occurred mainly under:

	Total grant	Actual	Excess (+)
Head		expenditure	Saving (-)
		(₹ in lakh)	

#### 4405 Capital Outlay on Fisheries

00

101 Inland Fisheries

#### Plan STATE PLAN (ANNUAL PLAN & XII TH PLAN)

20. SP003 Contribution to Fishermens Co-operative Societies for Exploitation of Marine Resources by Mechanisation and Improvement of Fishing Crafts (NCDC)

O 3,00.00 3,00.00 .. (-) 3,00.00

	Head			Total grant	Actual expenditure (₹ in lakh)	Excess (+) Saving (-)
	6405	Loans for	Fisheries			
	00					
	789	Special Co	omponent Plan for SC			
	Plan	STATE PI	LAN (ANNUAL PLAN &	XII TH PLAN)		
21.	SP002	Primary / O NCDC Ass	Central Fishermen's Co-ope sistance	erative Societies to Avail		
		O	2,60.00	2,60.00	••	(-) 2,60.00
	796	Tribal Are	as Sub-Plan			
	Plan	STATE PI	LAN (ANNUAL PLAN &	XII TH PLAN)		
22.	SP001	Primary / C	Central Fishermens Co-ope	erative (NCDC) [FI]		
		O	1,40.00	1,40.00	••	(-) 1,40.00
	<b>4401</b> <i>00</i>	2016).  Capital O	r non-utilisation of entire		ve cases have not been	intiliated (July
	104	Agricultur	al Farms			
23.			LAN (ANNUAL PLAN & Central Assistance Schem VY) [FI]			
		O	10,00.00	10,00.00	2,25.58	(-) 7,74.42
	<i>00</i> 796	Tribal Area	<b>utlay on Fisheries</b> as Sub-Plan			
			LAN (ANNUAL PLAN &			
24.	SP001	excavation	ent of Infrastructural facilit of beel fisheries	ties (including housing) an	d	
		О	20,00.00	20,00.00	13,97.52	(-) 6,02.48

Reasons for saving in the above cases have not been intimated (July 2016).

(iv) Excess occurred mainly under:

Head			Total grant	Actual expenditure (₹ in lakh)	Excess (+) Saving (-)
4405	Capital Ou	tlay on Fisheries			
00					
789	Special Cor	nponent plan for SC			
Plan	STATE PL	AN (ANNUAL PLAN &	XII TH PLAN)		
SP005	Infrastructu (RIDF)	re Facilities for Fisheries P	Programme under RIDF		
	O	31,00.00	31,00.00	36,53.45	+5,53.45

Reasons for excess have not been intimated (July 2016).

### Capital (Charged)

25.

- (i) In view of saving of  $\stackrel{?}{\stackrel{?}{?}}$  6,72.26 lakh in the appropriation (43.29 per cent of budget provision), supplementary provision of  $\stackrel{?}{\stackrel{?}{?}}$ 2.93 lakh proved un-necessary.
- (ii) No portion of saving of ₹6,72.26 lakh was surrendered by the department during the year.
- (iii) Saving occurred mainly under:

Head		Total appropriation	Actual expenditure (₹ in lakh)	Excess (+) Saving (-)				
6003	Internal Debt of the State Govern	ment						
00								
108	Loans from National Co-operative I	Loans from National Co-operative Development Corporation						
Non Plan								
26. 004	4 Loans from National Co-operative Development Corporation [FI]							
	O 15,50.00	15,50.00	8,80.29	(-) 6,69.71				

Reasons for saving have not been intimated (July 2016).

\_\_\_\_

Section and Major Head	Total grant or appropriation	Actual expenditure (₹ in thousand)	Excess (+) Saving (-)
REVENUE- Major Head 2052 Secretariat-General Services 2235 Social Security and Welfare 2408 Food, Storage and Warehousin 3456 Civil Supplies	ng		
Voted - Original 12,90,38,28 Supplementary 18,82,50,07 Amount surrendered during the year (31 March 2016)	31,72,88,35	38,63,95,62	+6,91,07,27 Nil

### **CAPITAL** -

### **Major Head**

# 4408 Capital Outlay on Food Storage and Warehousing

Voted -	`			
Original	1,62,00,00	1,62,00,00	94,57,89	(-) 67,42,11
Supplementary	<b>.</b> .	1,02,00,00	,,,,,,,	( ) 0 / , 12,11
Amount surrendered during the year (31 March 2016)	9			Nil
<b>Charged -</b> Original	43,00	43,00	32.00	(-) 11,00
Supplementary	<b>.</b> . J	72,00	22,00	
Amount surrendered during the year (31 March 2016)	_			Nil

### **Notes and Comments -**

### Revenue (Voted)

- (i) Expenditure exceeded the grant by ₹ 6,91,07.27 lakh (actual excess: 6,91,07,27,342) the excess requires regularisation.
- (ii) In view of excess of ₹ 6,91,07.27 lakh in the grant, supplementary provision of ₹ 18,82,50.07 lakh proved to be insufficient.

(iii) Excess occurred mainly under: Actual Excess (+) **Total grant** expenditure Saving (-) Head (₹ in lakh) 2235 Social Security and Welfare 60 Other Social Security and Welfare Programmes 200 Other Programmes Non Plan 052 State Subsidy for supply of Rice to the APL/BPL Families in the TPDS 1. O 25,52,83.07 +7,19,99.33 32,72,82.40 Augmentation of fund through supplementary provision obtained in March 2016 was stated to be required for supply of Rice to the APL/BPL Families in the TPDS. Reasons for final excess have not been intimated (July 2016). 2235 Social Security and Welfare 60 Other Social Security and Welfare Programmes 200 Other Programmes Plan STATE PLAN (ANNUAL PLAN & XII TH PLAN) 2. SP010 Mass Awareness Campaign for Improvement of TPDS 2,00.00 11,68.21 +9,68.21 O 2,00.00 3456 Civil Supplies 00 102 Civil Supplies Scheme Plan STATE PLAN (ANNUAL PLAN & XII TH PLAN) 3. SP002 Financial Assistance for Computerisation of Targeted Public Distribution System (State Share) (Central:State::50:50) O 7,07.00 9,53.73 +2,46.737,07.00

Reasons for excess in the above sub-heads have not been intimated (July 2016).

Head		Total grant	Actual expenditure (₹ in lakh)	Excess (+) Saving (-)
2235	Social Security and Welfare			
60	Other Social Security and Welfare Pro	grammes		
200	Other Programmes			
Non Plan				
4. 035	Supply of Rice to the A.P.L./B.P.L. Fa Subsidised Rate	milies in the T.P.D.S. at the		
			1,59,71.00	+1,59,71.00
	Reasons for incurring expenditure with	nout budget provision have n	ot been intimated (Ju	ly 2016).
	(iv) Saving occurred mainly under:			
Head		Total grant	Actual expenditure (₹ in lakh)	Excess (+) Saving (-)
2235	Social Security and Welfare			
02	Social Welfare			
104	Welfare of Aged, Infirm and Destitute			
Plan	STATE PLAN (ANNUAL PLAN & 2	XII TH PLAN)		
5. SP008	Implementation of Annapurna Scheme	(ACA)		
	O 1,50.00	1,50.00	••	(-) 1,50.00
789	Special Component Plan for SC			
Plan	STATE PLAN (ANNUAL PLAN &	XII TH PLAN)		
6. SP034	Implementation of Annapurna Scheme	(NSAP) [FS]		
	O 1,76.00	1,76.00	••	(-) 1,76.00
60	Other Social Security and Welfare Pro	grammes		
200	Other Programmes			
<b>Non Plan</b> 7. 050	Differential Cost in the form of subside Milled Rice (CMR) by WBECSC Ltd			
	O 15,75.00	15,75.00	••	(-) 15,75.00
8. 066	Printing of Ration Cards and Other Chissuance of Ration Cards	•		· · · ·
	O 98.02	98.02	••	(-) 98.02
	Reasons for non-utilisation of entire bu utilisation of entire fund also occurred i			

]	Head		Total grant	Actual expenditure (₹ in lakh)	Excess (+) Saving (-)
	2052	Secretariat-General S	ervices		
	00				
	090	Secretariat			
Non	n Plan				
9.	015	Department of Food &	Supplies		
		O 12,07.21	12,07.21	6,61.03	(-) 5,46.18
	2235	Social Security and W	velfare		
	60	Other Social Security of	und Welfare Programmes		
	200	Other Programmes			
Non	n Plan				
10.	041	Procurement b) Transp	na - Cost towards - a) Initial Foodgrain ort Subsidy including Margin for lers c) Printing of Antyo. Ration Cards		
		O 60,09.00	60,09.00	31,37.00	(-) 28,72.00
11.	051		form of Subsidy for Non-Procurement B E C S C Ltd under PDS		
		O 1,00,50.00	1,00,50.00	7,69.60	(-) 92,80.40
12.	053	Transport Subsidy on I BPL Families	Distribution of Rice and Wheat to APL ar	nd	
		O 1,90,75.00	1,90,75.00	1,76,30.00	(-) 14,45.00
	2408	Food, Storage and Wa	arehousing		
	01	Food			
	001	Direction and Adminis	tration		
Non	l Plan				
13.	001	Directorate of District	Distribution, Procurement and Supply		
	0.02	O 9,97.42	9,97.42	6,88.33	(-) 3,09.09
14.	003	Kolkata (including Ind	·		
15.	004	O 49,16.59 District Distribution[FS	49,16.59 S]	41,63.04	(-) 7,53.55
		O 96,69.24	96,69.24	81,66.61	(-) 15,02.63
16.	005	Directorate of Transpo		•	., , ,
		O 7,27.69	7,27.69	5,72.32	(-) 1,55.37

]	Head		Tota	l grant	Actual expenditure (₹ in lakh)	Excess (+) Saving (-)
17.	006	Directorate of	of Storage			
		O	4,59.21	4,59.21	3,37.98	(-) 1,21.23
18.	007	Office of the	e Controller of Finance			
		О	8,14.49	8,14.49	7,13.28	(-) 1,01.21
19.	008	Office of the	e Senior Accounts Officer CDO	/CRO		
		О	8,90.56	8,90.56	4,04.19	(-) 4,86.37
	3456	Civil Suppli	ies			
	00					
	001	Direction an	d Administration			
Non	Plan					
20.	002	Directorate of	of Consumer Goods			
		O	7,06.39	7,06.39	5,66.32	(-) 1,40.07

Reasons for saving in the sub-heads have not been intimated (July 2016). Similar saving occurred in the sub-heads at Sl. Nos. 9, 10, 16 and 18 since 2013-2014 and Sl. Nos. 13, 14, 15, 17, 19 and 20 during 2014-2015.

### Capital (Voted)

- (i) The grant closed with a saving of ₹ 67,42.11 lakh (41.62 per cent of budget provision).
- (ii) No portion of saving of ₹ 67,42.11 lakh was surrendered by the department during the year.
- (iii) Similar saving of  $\overline{\xi}$  5,41.92 lakh (3.64 per cent of budget provision) was noticed in the grant during 2014-2015.

(iv) Saving occurred mainly under:

	Head	Total grant		Actual expenditure (₹ in lakh)	Excess (+) Saving (-)	
	4408	Capital Ou	ıtlay on Food Storage an	d Warehousing		
	02	Storage and	d Warehousing			
	101	Rural Godo	own Programmes			
	Plan	STATE PL	AN (ANNUAL PLAN &	x XII TH PLAN)		
21.	SP001		ent of Storage Capacity wi	th Technological		
		O	18,00.00	18,00.00	7,80.24	(-) 10,19.76
	789	Special Con	mponent Plan for SC			
	Plan	STATE PL	AN (ANNUAL PLAN &	x XII TH PLAN)		
22.	SP003		on/Re-construction/Renovand Allied Works (RIDF) [			
		O	30,00.00	30,00.00	18,33.84	(-) 11,66.16
	796	Tribal Area	s Sub-Plan			
	Plan	STATE PL	AN (ANNUAL PLAN &	x XII TH PLAN)		
23.	SP001		on / Re-construction / Repartion of Targeted P.D.S.	air of G.F.D. Godowns fo	or	
		O	2,00.00	2,00.00	95.10	(-) 1,04.90
	800	Other Expe	nditure			
	Plan	STATE PL	AN (ANNUAL PLAN &	x XII TH PLAN)		
24.	SP004	Creation of Supplies De	accommodation for the department	ifferent offices of Food an	nd	
		O	23,00.00	23,00.00	20,57.00	(-) 2,43.00
25.	SP012		on/Reconstruction/Repair e vorks(RIDF)	etc. of Food Storage Godo	owns	
		O	80,00.00	80,00.00	25,75.25	(-) 54,24.75
26.	SP013		re Upgradation & Creatio rehousing Corporation	n of Storage Capital by V	Vest	
		О	1,50.00	1,50.00	61.90	(-) 88.10

Reasons for saving in the sub-heads have not been intimated (July 2016).

(v) <b>Head</b>	Excess occurred mainly under :  Total grant	Actual expenditure (₹ in lakh)	Excess (+) Saving (-)
4408	Capital Outlay on Food Storage and Warehousing		
	Storage and Warehousing		
101	Rural Godown Programmes		
Plan	STATE PLAN (ANNUAL PLAN & XII TH PLAN)		
27. SP002	Enhancement of Storage Capacity with Technological Modernisation under RKVY (State Share) (OCASPS) [FS]		
	<b></b>	6,72.77	+6,72.77
4408	Capital Outlay on Food Storage and Warehousing		
02	Storage and Warehousing		
800	Other Expenditure		
	STATE PLAN (ANNUAL PLAN & XII TH PLAN) Acquisition of Land [FS]		
	••	7,42.74	+7,42.74
	Reasons for incurring expenditure without budget provision has	ave not been intimated (J	July 2016).
Capital ( Ch	arged)		
	(i) The appropriation closed with a saving of ₹11.00 lakh (25.3	58 per cent of budget pro	ovision).

(ii) No portion of saving of ₹11.00 lakh was surrendered by the department during the year.

(i	ii) Saving occi	arred mainly under:					
Head			Total appropriation	Actual expenditure (₹ in lakh)	Excess (+) Saving (-)		
4408	Capital Outl	Capital Outlay on Food Storage and Warehousing					
02	Storage and	Warehousing					
800	Other Expend	Other Expenditure					
Plan	nn STATE PLAN (ANNUAL PLAN & XII TH PLAN)						
29. SP001	Acquisition of	of Land [FS]					
	0	43.00	43.00	32.00	(-) 11.00		

Reasons for saving in the above sub-head have not been intimated (July 2016).

179

Section and Major Head	Total grant or appropriation	Actual expenditure (₹ in thousand)	Excess (+) Saving (-)
REVENUE -			
Major Head			
2049 Interest Payments			
2401 Crop Husbandry			
2408 Food Storage and Warehousing			
2551 Hill Areas			
2851 Village and Small Industries			
2852 Industries			
3451 Secretariat-Economic Services			
5451 Secretariat Decisionic Services			
Voted -			
Original $1,27,12,61$ Supplementary $10,51,00$	1,37,63,61	52,78,15	(-) 84,85,46
Amount surrendered during			Nil
the year (31 March 2016)			1111
Charged -			
Original 20,00	20,00	••	(-) 20,00
Supplementary J Amount surrendered during			Nil
the year (31 March 2016)			
CAPITAL -			
Major Head			
4401 Capital Outlay on Crop Husbandry			
4860 Capital Outlay on Consumer Indust	tries		
6003 Internal Debt of the State Governm	ent		
***			
Voted - Original 21,58,34			
Original $21,58,34$ Supplementary $3,29,00$	24,87,34	5,88,71	(-) 18,98,63
Amount surrendered during			Nil
the year (31 March 2016)			
Charged - Original 30,00			
Original 30,00 Supplementary	30,00	26,17	(-)3 ,83
Amount surrendered during			Nil
the year (31 March 2016)			
Notes and Comments -			

#### **Notes and Comments -**

### Revenue (Voted)

- (i) The grant closed with a saving of  $\stackrel{?}{\stackrel{?}{\stackrel{}{$\sim}}}$  84,85.46 lakh (61.65 per cent of the budget provision). No portion of the saving was surrendered by the department during the year.
- (ii) In view of saving of ₹ 84,85.46 lakh in the grant, supplementary provision of ₹ 10,51.00 lakh proved to be unnecessary.

Amount

(₹in lakh)

77,58.18

29,55.01

**Saving** 

Percentage

53.34

24.03

(iii) Similar saving was noticed in the grant during last four years as under:

Year

2014-2015

2013-2014

			2013-2014	29,55.01	24.03	
			2012-2013	10,89.38	11.41	
			2011-2012	14,42.40	18.60	
		(iv) Saving o	occurred mainly under:			
]	Head			Total grant	Actual expenditure (₹ in lakh)	Excess (+) Saving (-)
	2551	Hill Areas				
	60	Other Hill A	Areas			
	101	Developme	nt of Hill Areas			
		_	AN (ANNUAL PLAN	& XII TH PLAN)		
1.	SP049	Expansion of	of Ipecac Cultivation, P	hase-I and Phase-II [FP]		
		O	1,05.00	1,05.00	••	(-) 1,05.00
			,	,		( ) ,
2.	SP054	Project for 1	Development of Plantat	ion Road		
		O	1,00.00	1,00.00	••	(-) 1,00.00
3.	SP058	B Diversification of Activities of the Directorate of Cinchona & Other Medicinal Plants				
		O	5,05.37	5,05.37	••	(-) 5,05.37
	2852	Industries				
	08	Consumer I	ndustries			
	600	Others				
	Plan	STATE PL	AN (ANNUAL PLAN	& XII TH PLAN)		
4.	SP007	National M	ission on Food Processi	ing (State Share) [FP]		
		O	6,60.00	6,60.00	••	(-) 6,60.00
5.	SP008	National M [FP]	ission on Food Processi	ing (Central Share) (OCASPS)	)	
		O	18,50.00	18,50.00	••	(-) 18,50.00
	60	Others				
			nponent plan for SC			
		-	AN (ANNUAL PLAN	& XII TH PLAN		
6.			re for Food Processing	· ·		
٠.	_1 002		_			( ) 1 50 00
		O	1,50.00	1,50.00	••	(-) 1,50.00
		Reasons for (July 2016).	non-utilisation of ent	ire budgeted provision in abo	ove cases have not	been intimated

Н	[ead			Total grant	Actual expenditure (₹ in lakh)	Excess (+) Saving (-)
2	2551	Hill Areas				
	60	Other Hill	Areas			
	101	Developme	ent of Hill Areas			
]	Plan	STATE PI	LAN (ANNUAL P	PLAN & XII TH PLAN)		
7. S	P052	Construction	on of Model House	e for Plantation Labourers [FP]		
		O R	3,18.00 (-) 15.37	3,02.63		(-) 3,02.63
2	00	Crop Hush	<b>bandry</b> re and Vegetable C	rops		
				PLAN & XII TH PLAN)		
8. 5.	PU40	O National H	Iorticulture Missior 42,50.00		7.20.00	( ) 25 20 00
		Other Expo	enditure	42,50.00	7,20.00	(-) 35,30.00
]	Plan	STATE PI	LAN (ANNUAL P	PLAN & XII TH PLAN)		
9. S	P013	3 Additional Central Assistance Scheme under Rastriya Krishi Vikash Yojana (RKVY) [FP]				
		O	20,00.00	20,00.00	9,74.00	(-) 10,26.00

Reasons for saving in the above sub-heads have not been intimated (July 2016).

(v) Excess occurred mainly under:

	Total grant	Actual	Excess (+)
Head	g	expenditure	Saving (-)
		(₹ in lakh)	

#### 2401 Crop Husbandry

00

119 Horticulture and Vegetable Crops

#### Non Plan

10. 001 Coconut Development

O 64.63 1,63.43 +98.80

Reasons for excess have not been intimated (July 2016).

#### Revenue (Charged)

- (i) The entire budget provision in the appropriation remained un-utilised and no portion of the un-utilised provision was surrendered by the department during the year.
- (ii) Similar non-utilisation of entire fund was observed in the appropriation since 2011-2012.
- (iii) Saving occurred mainly under:

Total appropriation	Actual expenditure (₹ in lakh)	Excess (+) Saving (-)
		Total expenditure

#### 2049 Interest Payments

- 01 Interest on Internal Debt
- 200 Interest on Other Internal Debts (Charged)

#### Non Plan

11. 039 Loans from NCDC [FP]

O 20.00 20.00 .. (-) 20.00

Reasons for non-utilisation of entire budgeted provision in above case have not been intimated (July 2016).

#### Capital (Voted)

- (i) In view of overall saving of ₹ 18,98.63 lakh (76.33 per cent of the budget provision), supplementary provision of ₹ 3,29.00 lakh obtained in March 2016 proved to be unjustified.
- (ii) No portion of the saving of ₹ 18,98.63 lakh was surrendered by the department during the year.
- (iii) Similar persistent saving was noticed in the grant during last five years as under:

	Saving		
Year	Amount	Percentage	
	(₹ in lakh)		
2014-2015	29,72.95	74.32	
2013-2014	38,48.79	85.06	
2012-2013	18,83.79	42.57	
2011-2012	22,72.71	55.76	
2010-2011	29,83.14	80.08	

	(iv) Saving	g occurred mainly under	:		
Head			Total grant	Actual expenditure (₹ in lakh)	Excess (+) Saving (-)
4401	Capital Out	tlay on Crop Husband	ry		
00					
104	Agricultural	l Farms			
Plan	STATE PL	AN (ANNUAL PLAN	& XII TH PLAN)		
12. SP007	Schemes un	der RKVY (RKVY) [FF	P]		
	O	7,00.00	7,00.00	••	(-) 7,00.00
4860	Capital Out	tlay on Consumer Indu	ıstries		
60	Others				
102	Foods and E	Beverages			
Plan	STATE PL	AN (ANNUAL PLAN	& XII TH PLAN)		
13. SP003	Setting up of Radiation Processing Plant for Food & Agro Products at Chinsurah, Hoogly [FP]				
	O	4,00.00	4,00.00	••	(-) 4,00.00
		non-utilisation of entire	budgeted provision in abov	e cases have not been	intimated (July
	2016).				
4860	Capital Out	tlay on Consumer Indu	ıstries		
60	Others				
102	Foods and E	Beverages			
	STATE PLAN (ANNUAL PLAN & XII TH PLAN)				
14. SP001	Infrastructure facilities for Food Processing Industries Development Programme under RIDF				
	O	9,98.34	9,98.34	1,54.36	(-) 8,43.98
	Reasons for s	saving in the above sub-	head have not been intimated	d (July 2016).	

(v) Excess occurred mainly under:

3,29.00

Total grant	Actual expenditure (₹ in lakh)	Excess (+) Saving (-)
Capital Outlay on Crop Husbandry		
Agricultural Farms		
, , , , , , , , , , , , , , , , , , ,		
	Capital Outlay on Crop Husbandry  Agricultural Farms  STATE PLAN (ANNUAL PLAN & XII TH PLAN)  Construction of Model House for Plantation Labourers [FP]	expenditure (₹ in lakh)  Capital Outlay on Crop Husbandry  Agricultural Farms  STATE PLAN (ANNUAL PLAN & XII TH PLAN)

Creation of fund by obtaining supplementary provision in March 2016 was stated to be required for providing additional fund for Construction of Model House for Plantation Labourers. Reasons for final excess have not been intimated (July 2016).

3,29.00

4,33.87

+1,04.87

### Capital (Charged)

S

- (i) The appropriation closed with a saving of ₹3.83 lakh (12.77 per cent of the budget provision).
- (ii) No portion of the saving was surrendered by the department during the year.

185

Section and Major Head	Total grant or appropriation	Actual expenditure (₹ in thousand)	Excess (+) Saving (-)
REVENUE - Major Head 2049 Interest Payments 2401 Crop Husbandry			
<ul> <li>2402 Soil and Water Conservation</li> <li>2406 Forestry and Wild Life</li> <li>2415 Agricultural Research and Ed</li> <li>2551 Hill Areas</li> <li>3451 Secretariat-Economic Service</li> </ul>	ducation		
Voted - Original 5,95,77,72 Supplementary 75,00 Amount surrendered during the year (31 March 2016)	5,96,52,72	5,07,58,81	(-) 88,93,91 Nil
Charged - Original 5,00 Supplementary Amount surrendered during the year (31 March 2016)	5,00		(-) 5,00 Nil

### **CAPITAL** -

### **Major Head**

## 4406 Capital Outlay on Forestry and Wild Life

### 4702 Capital Outlay on Minor Irrigation

### Voted -

Original	25,00,00 )			
Supplementary	. }	25,00,00	20,53,38	(-) 4,46,62
Amount surrendered during the year (31 March 2016)				Nil

# Notes and Comments - Revenue( Voted )

- (i) In view of saving of ₹ 88,93.91 lakh (14.91 per cent of budget provision) in the grant, supplementary provision of ₹ 75.00 lakh proved to be unnecessary.
- (ii) No part of saving of ₹88,93.91 lakh was surrendered by the department during the year.

### **Saving**

Year	Amount (₹in lakh)	Percentage
2014-2015	1,68,93.49	29.00
2013-2014	97,52.26	17.99
2012-2013	1,14,95.33	24.15
2011-2012	64,02.36	16.42

# (iv) Saving occurred mainly under:

	Head		Total grant	Actual expenditure (₹ in lakh)	Excess (+) Saving (-)
	2401	Crop Husbandry			
	00				
	800	Other Expenditure			
		STATE PLAN (ANNUAL PLAN	& XII TH PLAN)		
1.		Additional Central Assistance Sche Yojana (RKVY) [FP]		Vikash	
		O 25,00.00	25,00.00	7,44.00	(-) 17,56.00
	2407				
		Forestry and Wild Life			
		Forestry			
		Direction and Administration			
	n Plan	General Direction			
2.	001		17.5(.0(	10.00.65	( ) 7 47 21
3.	002	O 17,56.96 Northern Circle	17,56.96	10,09.65	(-) 7,47.31
٥.		O 22,55.20	22,55.20	20,29.23	(-) 2,25.97
4.	003	Central Circle	22,55.20	20,27.23	( ) 2,23.71
		O 30,31.64	30,31.64	21,96.84	(-) 8,34.80
5.	004	Western Circle			
		O 31,01.89	31,01.89	26,33.13	(-) 4,68.76
6.	005	Development Circle			
		O 2,56.57	2,56.57	1,74.57	(-) 82.00
7.	008	Hill Circle			
0	010	O 13,82.18	13,82.18	13,00.97	(-) 81.21
8.	010	Soil Conservation (South) Circle	17.70.21	11.56.56	() - 10
9.	012	O 16,69.31 Biosphere Reserve Wing	16,69.31	11,56.76	(-) 5,12.55
9.	012	O 11,07.01	11,07.01	10,03.78	(-) 1,03.23
10.	014	Marketing Cell	11,07.01	10,03.76	(-) 1,03.23
		O 1,18.90	1,18.90	22.38	(-) 96.52
11.	015	Working Plan and G. I. S.	,		( ) , , ,
		O 3,66.93	3,66.93	2,53.54	(-) 1,13.39
12.	019	Social Forestry (South) Circle			
		O 18,27.76	18,27.76	17,03.59	(-) 1,24.17

	Head			Total grant	Actual expenditure (₹ in lakh)	Excess (+) Saving (-)
	102	Social and	l Farm Forestry			
N	on Plan	1				
13.	005	West Beng	al Forest Project [FR]			
		O	5,61.88	5,61.88	4,37.99	(-) 1,23.89
14.	007	Social Fore	estry Project			
		O	23,28.60	23,28.60	18,30.91	(-) 4,97.69
	Plan	STATE PL	LAN (ANNUAL PLAN	& XII TH PLAN)		
15.	SP025	Forestry Tr	reatment			
		O	32,65.00	32,65.00	31,13.38	(-) 1,51.62
16.	SP031	Conservation (OCASPS)		and Ecosystems (Central Share	e)	
		O	9,00.00	9,00.00	4,04.41	(-) 4,95.59
	02	Environme	ntal Forestry and Wild I	Life		
	110	Wild Life I	Preservation			
No	n Plan					
17.	001	Wild Life U	Unit Protection and Impr	rovement of Wild Life		
		O	16,09.65	16,09.65	14,29.75	(-) 1,79.90
	Plan	STATE PI	LAN (ANNUAL PLAN	& XII TH PLAN)		
18.	SP021	Project Tig	ger (Central Share) (OCA	ASPS) [FP]		
		O	20,00.00	20,00.00	3,62.06	(-) 16,37.94
19.	SP023	Integrated 1 (OCASPS)		fe Habitats (Central Share)		
		O	20,00.00	20,00.00	1,59.77	(-) 18,40.23
	112	Public Gard	dens			
No	n Plan					
20.	001	Parks and C	Gardens Wing [FR]			
		O	18,13.45	18,13.45	14,99.26	(-) 3,14.19
	800	Other Expe	enditure			
No	n Plan	•				
21.		Rewards fo	or Control of Wild Anima	als		
		0	5,22.44	5,22.44	3,65.59	(-) 1,56.85

Reasons for saving in the above sub-heads have not been intimated (July 2016). Similar saving occurred in the sub-heads at Sl. Nos. 8, 9, 11, 13, 14, 16, 18, 19 and 20 during 2014-2015, in the sub-heads at Sl. Nos. 1, 3, 4, 5, 17 and 21 since 2013-2014 and in the sub-heads at Sl. Nos. 10 and 12 since 2012-2013.

(v) Saving mentioned above was partly counter-balanced by excess mainly under :

Head		Total grant	Actual expenditure (₹ in lakh)	Excess (+) Saving (-)
2406	Forestry and Wild Life			
01	Forestry			
001	Direction and Administration			
Non Plan				
22. 007	Wild Life Unit			
	O 24,58.19	24,58.19	29,61.67	+5,03.48
02	Environmental Forestry and Wi	ld Life		
111	Zoological Park			
	STATE PLAN (ANNUAL PLA			
23. SP002	Extension of Zoological Garden			
	O 50.00	50.00	5,16.50	+4,66.50
	Tribal Areas Sub-Plan			
	STATE PLAN (ANNUAL PLA Elephant Conservation	AN & XII TH PLAN)		
24. SI 000	O 1,65.00	1,65.00	7,22.53	+5,57.53
	Reasons for excess in the above	sub-heads have not been intima	ated (July 2016).	
2401	Crop Husbandry			
00				
800	Other Expenditure			
	STATE PLAN (ANNUAL PLA Additional Central Assistance So Vikash Yojana (State Share) (RI	cheme under Rashtriya Krishi		
			5,64.00	+5,64.00
2406	Forestry and Wild Life			
01	Forestry			
003	Education and Training			
Non Plan				
26. 001	General Administration and Dir Indian Forest Services Probation			.1.00.05
		••	1,99.95	+1,99.95

Head	Total g	grant	Actual expenditure (₹ in lakh)	Excess (+) Saving (-)
02	Environmental Forestry and Wild Life			
800	Other Expenditure			
<b>Non Plan</b> 27. 003	Compensation for Wildlife Depredation [FR]			
		••	2,86.35	+2,86.35
	Passans for incurring avanditure without	hudget provision	in the above	sub boods boys not

Reasons for incurring expenditure without budget provision in the above sub-heads have not been intimated (July 2016). Item at Sl. No. 26 attracts the criteria of New Services.

### Revenue (Charged)

- (i) The appropriation closed with the saving of entire provision of  $\ref{5.00}$  lakh. No portion of saving was surrendered by the department during the year.
- (ii) Similar saving and non-surrender of entire budget provision of ₹ 5.00 lakh was observed in the appropriation since 2013-2014.

#### Capital (Voted)

(i) The grant closed with a saving of ₹ 4,46.62 lakh (17.86 per cent of budget provision). No portion of saving was surrendered by the department during the year.

Erronge (1)

A atrial

(ii) Similar saving was observed in the grant during the last five years as under:

	Saving	
Year	Amount (₹in lakh)	Percentage
2014-2015	3,09.67	19.72
2013-2014	10,34.74	51.74
2012-2013	32,16.85	91.91
2011-2012	14,17.24	47.24
2010-2011	8,87.93	19.30

(iii) Saving occurred mainly under:

		Actuai	Excess (+)
Head	Total grant	expenditure	Saving (-)
		(₹ in lakh)	

#### 4406 Capital Outlay on Forestry and Wild Life

01 Forestry

789 Special Component Plan for SC

### Plan STATE PLAN (ANNUAL PLAN & XII TH PLAN)

28. SP001 Infrastructural Facilities for Forestry Programmes under RIDF (RIDF) (FR)

O 12,00.00 12,00.00 5,28.84 (-) 6,71.16

796 Tribal Areas Sub-Plan

#### Plan STATE PLAN (ANNUAL PLAN & XII TH PLAN)

29. SP001 Infrastructural Facilities for Forestry Programmes under RIDF (RIDF) (FR)

O 3,00.00 1,12.98 (-) 1,87.02

800 Other Expenditure

### Plan STATE PLAN (ANNUAL PLAN & XII TH PLAN)

30. SP001 Infrastructural Facilities for Forestry Programmes under RIDF (RIDF) (FR)

10,00.00 10,00.00 4,10.80 (-) 5,89.20

Reasons for saving in the above sub-heads have not been intimated (July 2016). Similar saving occurred in the sub-head at Sl. No. 28 since 2013-2014 and Sl. No. 30 since 2012-2013.

(iv) Excess occurred mainly under:

Head

Total grant

Actual expenditure (₹ in lakh)

Excess (+)
Saving (-)

Total grant

Actual expenditure (₹ in lakh)

Excess (+)
Saving (-)

Saving (-)

Saving (-)

Saving (-)

Reasons for incurring expenditure without budget provision in the above sub-head have not been intimated (July 2016). The item attracts the criteria of New Services.

9,71.65

+9,71.65

191

# Grant No. 24 HEALTH AND FAMILY WELFARE (All Voted)

Section	and Major Head	Total grant	Actual expenditure	Excess (+) Saving (-)
			(₹ in thousand)	Saving (-)
REVE	NUE-			
Major	Head			
2051	<b>Public Service Commission</b>	1		
2210	Medical and Public Health			
2211	Family Welfare			
2236	Nutrition			
2250	Other Social Services			
2251	Secretariat-Social Services			
2515	Other Rural Development	Programmes		
2551	Hill Areas			
Voted				
Orig		51,65,18,6	1 58,96,35,49	+7,31,16,88
		J		27.1
	ount surrendered during year (31 March 2016)			Nil

### **CAPITAL** -

### **Major Head**

4210 Capital Outlay on Medical and Public Health

# 6210 Loans for Medical and Public Health

### Voted -

Original	12,26,58,77	19 40 56 02	10 24 02 10	( ) 5 72 02
Supplementary	6,13,97,26	18,40,56,03	18,34,82,10	(-) 5,73,93
Amount surrendered	during			Nil
the year (31 March 20	016)			

### **Notes and Comments -**

### Revenue (Voted)

- (i) Expenditure exceeded the grant by  $\ref{7,31,16.88}$  lakh (actual excess  $\ref{7,31,16,87,568}$ ); the excess requires regularisation.
- (ii) In view of excess in the grant, supplementary provision of ₹ 2,66,84.52 lakh obtained in March 2016 proved insufficient.

(iii) Excess occurred mainly under:

	Total grant	Actual	Excess (+)
Head		expenditure	Saving (-)
		(₹ in lakh)	

#### 2210 Medical and Public Health

- 03 Rural Health Services-Allopathy
- 800 Other Expenditure

### Plan STATE PLAN (ANNUAL PLAN & XII TH PLAN)

1. SP013 Special Programme under National Rural Health Mission (NRHM)

- State Share [HF]

$$\begin{array}{ccc}
O & 1,95.00 \\
S & 2,30,55.52
\end{array} \qquad 2,32,50.52 \qquad 3,92,40.90$$

Augmentation of fund by supplementary provision in March 2016 was stated to be required for providing additional fund for State share under National Rural Health Mission(NRHM). Reasons for final excess have not been intimated (July 2016).

#### 2210 Medical and Public Health

05 Medical Education, Training and Research

105 Allopathy

#### Plan STATE PLAN (ANNUAL PLAN & XII TH PLAN)

 SP034 Human Resource in Health & Medical Education (Central Share) (OCASPS) [HF]

·· 20,08.50 +20,08.50

+1,59,90.38

06 Public Health

101 Prevention and Control of Diseases

#### Plan STATE PLAN (ANNUAL PLAN & XII TH PLAN)

3. SP029 National AIDS & STD Control Programme (State Share)

**..** 10,69.11 +10,69.11

Head	ר	Total grant	Actual expenditure (₹ in lakh)	Excess (+) Saving (-)
2210	Medical and Public Health			
05	Medical Education, Training and Resea	ırch		
105	Allopathy			
Plan	STATE PLAN (ANNUAL PLAN & X	III TH PLAN)		
4. SP033	Human Resource in Health & Medical I (OCASPS) [HF]	Education (State Share)		
	(OCASI 5) [III <sup>*</sup> ]	••	13,33.33	+13,33.33
			- ,	
	Expenditure incurred in the above su Supplementary Budget for 2015-2016.			in Original or
2210	Medical and Public Health			
01	Urban Health Services-Allopathy			
110	Hospital and Dispensaries			
Non Plan				
5. 003	N.R.S. Medical Collage and Hospital, K	Kolkata [HF]		
	O 84,47.56 R 28.06	84,75.62	86,23.00	+1,47.38
c 010	Mental Hospitals			
6. 010	O 27,49.79 R 21.00	27,70.79	28,73.47	+1,02.68
7. 013	District and Sub-Divisional Hospitals [I	HF1		
,,	O 5,30,34.74 R 2,00.00	5,32,34.74	5,66,06.86	+33,72.12
02	Urban Health Services-Other Systems of	f Medicine		
101	Ayurveda			
Non Plan	A	IF)		
	Ayurvedic Institution in Urban Areas [HO 16,01.63]	l <b>F</b> }		
	O $16,01.63$ R $74.50$	16,76.13	18,41.44	+1,65.31
	77.50 )			

Head	Total g	grant Actu expendi (₹ in la	ture Saving (-)				
05	Medical Education, Training and Research						
105	Allopathy						
Non Plan							
9. 010	Burdwan Medical College						
	$ \begin{array}{ccc} O & 33,45.06 \\ R & 33.47 \end{array} $	3,78.53 39,81.	+6,03.06				

Reasons for enhancement of funds by way of re-appropriation and final excess in the above sub-heads have not been intimated (July 2016).

### 2210 Medical and Public Health

- 01 Urban Health Services-Allopathy
- 110 Hospital and Dispensaries

### Non Plan

10.	002		Kolkata Hospitals and Dispensaries Medical Collage Hospital, Kolkata [HF]				
		O	97,55.12	97,55.12	1,05,34.58	+7,79.46	
11.	004	S.S.K.M. I	Hospital, Kolkata [HF]				
		O	1,06,97.29	1,06,97.29	1,07,90.88	+93.59	
12.	005	Kolkata Na	ational Medical Collage and Ho	ospital, Kolkata [HF]			
		O	56,09.85	56,09.85	60,20.06	+4,10.21	
13.	006	R.G.Kar M	Medical Collage and Hospital, K	Colkata [HF]			
		O	70,98.64	70,98.64	80,93.79	+9,95.15	
14.	014	District an & Hospital	d Sub-Divisional Hospitals E l [HF]	Burdwan Medical Collage		11.24.40	
		O	54,04.47	54,04.47	55,28.96	+1,24.49	
15.	024		District and Sub-Divisional Hospital Midnapore Medical College and Hospital [HF]				
		O	31,14.55	31,14.55	33,01.45	+1,86.90	
16.	032	Establishm	nent of Murshidabad Medical C	ollege and Hospital			
		O	27,09.71	27,09.71	30,97.60	+3,87.89	
17.	033	Establishm	nent of College of Medicine and	d Sagore Dutta Hospital			
		O	8,16.99	8,16.99	12,69.11	+4,52.12	
18.	034	Establishm	nent of Malda Medical College	and Hospital			
		O	20,38.56	20,38.56	23,89.43	+3,50.87	

I	Head			Total grant	Actual expenditure (₹ in lakh)	Excess (+) Saving (-)
19.	036	Bangur Ins	titute of Neurosciences	s [HF]		
		O	9,93.65	9,93.65	10,94.91	+1,01.26
	Plan	STATE PI	LAN (ANNUAL PLA)	N & XII TH PLAN)		
20. \$	SP030	Improvemen Sector	nt of Information Tech	nology in the Urban Health		
			10,00.00	10,00.00	10,95.58	+95.58
21. 5	SP035		re Facilities for Urban l	Population		
		O	27,50.00	27,50.00	1,04,59.85	+77,09.85
	200	Other Health	h Schemes			
	Plan	STATE PL	AN (ANNUAL PLAN	& XII TH PLAN)		
22. \$	SP002		gramme under National (C:S=75:25)	l Urban Health Mission (NUHN	1)	
		O	5,53.00	5,53.00	24,44.14	+18,91.14
	789	Special Con	nponent Plan for SC			
	Plan	STATE PL	AN (ANNUAL PLAN	& XII TH PLAN)		
23. \$	SP004		gramme under National (C:S=75:25)	l Urban Health Mission (NUHN	1)	
		O	1,59.00	1,59.00	12,37.33	+10,78.33
	02	Urban Heal	th Services-Other Syste	ems of Medicine		
	102	Homoeopatl	hy			
Non	Plan					
24.	004	Developmen Hospital [H]		eopathic Medical College &		
		O	3,76.49	3,76.49	5,16.55	+1,40.06
25.	006		nt of Mahesh Bhattacha Hospital [HF]	arya Homoeopathic Medical		
		O	4,97.69	4,97.69	5,88.82	+91.13
	03	Rural Healt	h Services-Allopathy			
	110	Hospitals an	nd Dispensaries			
Non	Plan					
26.	002	Muffasil Ho College & F		es (i) North Bengal Medical		
	789		44,70.60 aponent Plan for SC	44,70.60	46,86.41	+2,15.81
27. S				& XII TH PLAN) Rural Health Mission (NRHM)	)	
		O Tribal Areas	5,63.00 Sub Plan	5,63.00	1,62,19.19	+1,56,56.19
28. S	Plan		AN (ANNUAL PLAN ramme under National	& XII TH PLAN) Rural Health Mission (NRHM)	)	
		O O	1,60.00	1,60.00	28,13.53	+26,53.53

	Total grant	Actual expenditure (₹ in lakh)	Excess (+) Saving (-)
Head			
800	Other Expenditure		
Plan	STATE PLAN (ANNUAL PLAN & XII TH PLAN)		
29. SP015	National Health Mission including NRHM (Central Share)		
	O 30,13.33 30,13.33	4,07,97.00	+3,77,83.67
04	Rural Health Services - Other Systems of Medicine		
198	Assistance to Gram Panchayats		
Plan	STATE PLAN (ANNUAL PLAN & XII TH PLAN)		
30. SP003	Grants to Panchayati Raj Institution for Ayush Dispensarie	es (PRI)	
	O 15,12.00 15,12.00	17,40.69	+2,28.69
05	Medical Education, Training and Research		
105	Allopathy		
Non Plan			
31. 005	Nilratan Sirkar Medical College, Kolkata		
	O 44,34.84 44,34.84	49,27.82	+4,92.98
32. 006	Dental College		
22 007	O 22,61.86 22,61.86 Institute of P.G. Medical Education	29,08.25	+6,46.39
33. 007		(4.25.70	.00.55.05
34. 008	O 41,68.43 41,68.43 National Medical College	64,25.78	+22,57.35
J <del>4</del> . 000	O 32,87.79 32,87.79	34,48.23	+1,60.44
35. 029	Midnapore Medical College [HF]	31,10.23	1,00.77
	O 21,24.97 21,24.97	23,90.25	+2,65.28
26 022			
36. 032	Murshidabad Medical College	14.60.04	+ 4 1 4 7 4
37. 033	O 10,53.50 10,53.50 Sagore Dutta College of Medicine	14,68.04	+4,14.54
	O 13,31.85 13,31.85	16,49.46	+3,17.61
200	Other Systems		
	STATE PLAN (ANNUAL PLAN & XII TH PLAN) National Mission on Ayush including Mission on Medicina (State Share) (OCASPS) [HF]	al Plants	
39. SP002	O 3,06.00 3,06.00 National Mission on Ayush including Mission on Medicina (Central Share) (OCASPS) [HF]	7,85.93 al Plants	+4,79.93
	O 4,50.00 4,50.00	23,57.77	+19,07.77

Head			Total grant	Actual expenditure (₹ in lakh)	Excess (+) Saving (-)
06	Public Health				
001	Direction and	Administration			
Non Plan					
40. 001	Director of He	ealth Services			
	0 7	,14.70	7,14.70	39,50.81	+32,36.11
2211	Family Welfa	re			
00					
001	Direction and	Administration			
Plan	STATE PLAN	N (ANNUAL PLAN	& XII TH PLAN)		
42. SP004	National Healt	th Mission (NHM) (C	entral Share) (OCASPS) [HF]		
	O 3,90	),20.73	3,90,20.73	4,42,21.84	+52,01.11
101	Rural Family	Welfare Services			
Non Plan					
43. 004	Accredited So	cial Health Activities	(ASHA) Scheme [HF]		
	O 50	,40.00	50,40.00	83,60.98	+33,20.98
		N (ANNUAL PLAN	& XII TH PLAN)		
44. SP009	Trained Dais				
		7,00.00	7,00.00	12,33.51	+5,33.51
			heads have not been intimated	l (July 2016).	
	Medical and P				
		Services-Allopathy			
	Direction and A	Administration			
<b>Non Plan</b> 45. 004	Regional Healt	h Ministers' Conferen	ice		
12. 004	1.08101101 110011	a ministers Complete	••	99.97	+99.97

Head	Т	otal grant	Actual expenditure (₹ in lakh)	Excess (+) Saving (-)		
06	Public Health					
101	Prevention and Control of Diseases					
Plan	STATE PLAN (ANNUAL PLAN & XI	I TH PLAN)				
46. SP018	Assistance to State Blood Transfusion Co	ouncil (State Share) [HF]				
	O 2,72.00	2,72.00	10,61.00	+7,89.00		
	Reasons for incurring expenditure without budget provision in the above sub-heads have not been intimated (July 2016).  (iv) Excess mentioned above was partly off-set by saving mainly under:					
Head	T	otal grant	Actual expenditure (₹ in lakh)	Excess (+) Saving (-)		
2210	Medical and Public Health					
03	Rural Health Services-Allopathy					
110	Hospitals and Dispensaries					
	STATE PLAN (ANNUAL PLAN & XI					
47. SP003	Medical Care Facilities in Rural Population  O 1,62,00.00 S 35,50.00	ion (BMS) [HF] 1,97,50.00	1,76,23.40	(-) 21,26.60		

Augmentation of fund through supplementary provision obtained in March 2016 was stated to be required for Medical Care Facilities for Rural Population. Reasons for final saving have not been intimated (July 2016).

]	Head	Total grant		Actual expenditure (₹ in lakh)	Excess (+) Saving (-)
	2210	Medical and Public Health			
	01	Urban Health Services-Allopathy			
	110	Hospital and Dispensaries			
Non	Plan				
48.	011	Other General Hospitals [HF]			
		$ \begin{array}{ccc} O & & 1,64,63.14 \\ R & & 45.00 \end{array} $	1,65,08.14	1,47,68.22	(-) 17,39.92
49.	025	Liability of Completed S.H.S.D.P	-II Project [HF]		
		O 44,45.79 R 1,30.00	45,75.79	39,12.82	(-) 6,62.97
	04	Rural Health Services - Other Sys	tems of Medicine		
	101	Ayurveda			
<b>Non</b> 50.	<b>Plan</b>	Ayurvedic Institution in Rural Ara	esc[HF]		
30.	001		2.05[111]		
		O 41,10.76 R 5.00 $\left.\begin{array}{ccc}     & & & & \\     & & & & \\     & & & &$	41,15.76	32,24.12	(-) 8,91.64
		Homoeopathy			
	Plan	Aid for Development of Homoeop	oathy[HF]		
51.	002		amylin		
		O $2,51.60$ R $(-)79.50$	1,72.10	32.62	(-) 1,39.48
	05	Medical Education, Training and	Research		
	105	Allopathy			
Non	Plan				
52.	019	Training of Nurses			
		O $18,69.85$ R $25.00$	18,94.85	16,24.98	(-) 2,69.87
53.	030	Nursing Education [HF]			
		$ \begin{array}{ccc} O & & 8,23.88 \\ R & & 5.00 \end{array} $	8,28.88	9,70.54	+1,41.66
		3.00 J	200		

Head			Total grant		Excess (+) Saving (-)			
	06	Public Health						
	101	Prevention and Control of Disea	ases					
Non	Plan	l						
54.	001	Malaria Control and Eradication of Malaria [HF]						
		O 70,63.40 R (-) 11.00	70,52.40	48,02.15	(-) 22,50.25			
55.	006	Calcutta Metropolitan Urban Hea O 16,58.36	-					
		O 16,58.36 R (-) 1.56	16,56.80	11,47.02	(-) 5,09.78			
56.	009	Provision for Bio-Medical Waste	e Management [HF]					
		O 14,38.80 R (-) 3,57.53	10,81.27	3,03.24	(-) 7,78.03			
Non	106 <b>Plan</b>	Manufacture of Sera and Vaccine	e					
57.		Pasteur Institute						
37.	001	O 2,80.63 R (-) 5.00	2,75.63	1,30.94	(-) 1,44.69			
Reasons for enhancement / withdrawal of funds through re-appropriation and final saving/excess in the above sub-heads have not been intimated (July 2016).								
	2210	Medical and Public Health						
	01							
	01	Urban Health Services-Allopath	y					

1,77.16

(-) 1,77.16

110 Hospital and Dispensaries

[HF] O

Plan STATE PLAN (ANNUAL PLAN & XII TH PLAN)
 58. SP033 Establishment of West Bengal Medical Services Corporation Ltd.

1,77.16

	Head			Total grant	Actual expenditure (₹ in lakh)	Excess (+) Saving (-)
	06	Public Healt	h		,	
	789	Special Com	ponent Plan for SC			
	Plan	STATE PLA	AN (ANNUAL PLAN	& XII TH PLAN)		
59. \$	SP011	National Pro Share [HF]	ogramme for Health Car	re of the Elderly (NPHCE)-S	State	
		O	1,20.00	1,20.00	••	(-) 1,20.00
	800	Other Expen	nditure			
	Plan	STATE PLA	AN (ANNUAL PLAN	& XII TH PLAN)		
60. \$	SP004	National Pro	ogramme for Health Car	re of the Elderly (NPHCE) [	HF]	
		O	1,52.00	1,52.00	••	(-) 1,52.00
61 8	SP005			& Control of Cancer, Diab NPCECS)- State Share [HF]		
		O	1,00.00	1,00.00	••	(-) 1,00.00
	01	Urban Heali	d Public Health th Services-Allopathy d Administration			
Non	Plan					
62.	007		the Organisations engage (PPP) Consultants	ged as Public Private		
		O	1,74.85	44.85		(-) 44.85
		R (-)	) 1,30.00 \int	44.03	••	(-) 44.63
		residual fund		1,30.00 lakh by way of re-a not been intimated (July 2016		-utilisation of the
	01	Urban Heali	th Services-Allopathy			
	001	Direction an	d Administration			
Non	Plan					
63.	001	District Med	lical Establishment [HF	r]		
		0	31,41.19	31,41.19	27,37.63	(-) 4,03.56
64.	002	Director of I	Health Services			
		O	97,81.81	97,81.81	95,39.11	(-) 2,42.70
65.	003	Organisation and Ambula		lacement and Repair of Veh	icles	
		O	8,26.71	8,26.71	6,92.39	(-) 1,34.32

	Head	Total grant		Actual expenditure (₹ in lakh)	Excess (+) Saving (-)
	104	Medical Stores Depots		(\ m lakii)	
No	n Plan				
66.	001	Medical Stores Depots			
		O 81,61.85	81,61.85	76,96.59	(-) 4,65.26
	110	Hospital and Dispensaries			
No	n Plan				
67.	001	Kolkata Hospitals and Disp	pensaries [HF]		
		O 1,38,49.70	1,38,49.70	1,22,15.03	(-) 16,34.67
68.	009	T.B. Hospitals [HF]			
		O 32,67.57	32,67.57	23,80.50	(-) 8,87.07
69.	012	Other General Hospitals Hospital [HF]	Bankura Sammilani Medical College &		
		O 54,10.56	54,10.56	48,35.41	(-) 5,75.15
70.	015	Aid to non-Government Ho	ospitals and Dispensaries		
	DI	O 10,89.07	10,89.07	7,09.90	(-) 3,79.17
71		Establishment of Cancer T	L PLAN & XII TH PLAN) reatment Centre		
/1.	51 005	O 1,15.00	1,15.00	5.58	( ) 1 00 42
72	SP004	1,10.00	an National Cancer Hospital	3.36	(-) 1,09.42
,		O 5,50.00	5,50.00	4,12.50	(-) 1,37.50
73.	SP008	Grants to Non-Govt. Medi	•	1,12.00	( ) 1,57.50
		O 9,00.00	9,00.00	6,62.22	(-) 2,37.78
	200	Other Health Schemes			
	Plan	STATE PLAN (ANNUAI	L PLAN & XII TH PLAN)		
74.	SP005	Rastriya Swasthya Bima Y	ojana (RSBY) (Central Share)		
		O 1,65,73.09	1,65,73.09	96,88.48	(-) 68,84.61
	02	Urban Health Services-Oth	her Systems of Medicine		
	102	Homoeopathy			
No	n Plan				
75.	001	Homoeopathic Institution i	n Urban Areas [HF]		
		O 10,13.79	10,13.79	8,79.06	(-) 1,34.73
	03	Rural Health Services-Allo	ppathy		
	103	Primary Health Centres			
No	n Plan				
76.	001	Health Units			
		O 5,85,03.41	5,85,03.41	5,36,11.39	(-) 48,92.02

	Head			Total grant	Actual expenditure (₹ in lakh)	Excess (+) Saving (-)
	789	Special Con	nponent Plan for SC		(( III IAKII)	
	Plan	STATE PL	AN (ANNUAL PLAN	& XII TH PLAN)		
77.	SP011	National Ho (OCASPS)	_	NRHM (Central Share)		
		O 2	2,17,39.20	2,17,39.20	1,85,36.84	(-) 32,02.36
	796	Tribal Area	s Sub-Plan			
No	n Plan					
78.	001		ent of General Hospitals ties in Tribal Areas	s and Creation of Other Med	ical	
		O	4,44.34	4,44.34	2,31.90	(-) 2,12.44
			AN (ANNUAL PLAN			
79.	SP012	(OCASPS)		NRHM (Central Share)		
		О	51,93.00	51,93.00	40,54.62	(-) 11,38.38
	800	Other Expe	enditure			
No	n Plan					
80.	002	Promotion	of the Primary Health C	Care Services [HF]		
		O	22,71.61	22,71.61	18,77.59	(-) 3,94.02
	04	Rural Heal	th Services - Other Syst	ems of Medicine		
	102	Homoeopat	thy			
No	n Plan					
81.	001	Homoeopat	thic Institution in Rural	Areas		
		O	38,28.12	38,28.12	29,94.67	(-) 8,33.45
	05	Medical Ea	lucation, Training and I	Research		
	105	Allopathy				
No	n Plan					
82.	002	School of T	Tropical Medicine, Kolk	ata		
		O	14,38.43	14,38.43	12,14.39	(-) 2,24.04
83.	004	R.G.Kar M	edical College			
		O	42,21.38	42,21.38	40,75.42	(-) 1,45.96
84.	009	Other Post-	Graduate Medical Institution	tutions		
		O	12,00.92	12,00.92	8,36.62	(-) 3,64.30
85.	011	Bankura Sa	mmilani Medical Colle	ge		
		O	30,47.08	30,47.08	28,96.61	(-) 1,50.47
86.	012	_	gal Medical College			
		0	28,57.40	28,57.40	27,12.92	(-) 1,44.48
87.	018		Community Medical Se	ervices		
		О	6,79.83	6,79.83	3,84.20	(-) 2,95.63

Head			Total grant	Actual expenditure (₹ in lakh)	Excess (+) Saving (-)
Plan	STATE	PLAN (ANNUAL PLAN & X	(II TH PLAN)		
88. SP020	Medical	Education [HF]			
	O	4,55.00	4,55.00	3,51.25	(-) 1,03.75
0	6 Public H	ealth			
		and Administration			
<b>Non Pla</b> 89. 002		Public Health Administration			
	О	33,63.84	33,63.84	25,64.33	(-) 7,99.51
10	1 Preventi	on and Control of Diseases			
Non Pla	n				
90. 00	2 Tubercu	losis Prevention and Control or	f Tuberculosis		
	О	14,56.28	14,56.28	9,16.53	(-) 5,39.75
91. 00	3 Control	of Leprosy			
	O	11,26.05	11,26.05	9,64.67	(-) 1,61.38
92. 00	5 Control	of Other Epidemic Diseases			
	0	6,01.73	6,01.73	3,32.83	(-) 2,68.90
93. 00		on & Control of Visual Impair	_		
Dla	O STATE	19,98.28 PLAN (ANNUAL PLAN & 2	19,98.28	18,41.50	(-) -1,56.78
	3 Other Di		MI IIII LAN)		
) I. 22 v z	0	10,00.00	10,00.00	8,93.13	(-) 1,06.87
95. SP01	_	on and Control of Thalassaemi	· ·	0,73.13	(-) 1,00.07
	О	6,00.00	6,00.00	1,50.00	(-) 4,50.00
96. SP03	0 National (OCASF	AIDS & STD Control Program (PS) [HF]	mme (Central Share)		
	О	60,73.98	60,73.98	32,44.00	(-) 28,29.98
10	2 Preventi	on of Food Adulteration			
Non Pla	n				
97. 00	2 Enforcer	ment of Food Safety and Stand	ards [HF]		
	O	3,43.65	3,43.65	1,47.79	(-) 1,95.86
10	4 Drug Co	entrol			
Non Pla	n				
98. 00	1 Drug Co	ontrol			
	O	16,49.69	16,49.69	12,82.15	(-) 3,67.54

	Head			Total grant	Actual expenditure (₹ in lakh)	Excess (+) Saving (-)
	2211	Family We	elfare			
	00					
	101	Rural Fami	ily Welfare Services			
No	n Plan					
99.	002	Establishm	ent and Maintenance	e of Rural Family Welfare [HF]		
		O	69,97.20	69,97.20	59,81.75	(-) 10,15.45
100.	003	Establishm	ent of Post Partum U	Jnit [HF]		
		O	16,29.79	16,29.79	13,27.22	(-) 3,02.57
	2551	Hill Areas				
	60	Other Hill	Areas			
	193	Assistance to Nagar Panchayats/Notified Area Committees or equivalent thereof				
	Plan	STATE PI	LAN (ANNUAL PL	AN & XII TH PLAN)		
101.	SP002	Medical &	Public Health Sector	r (Family Welfare) [HF]		
		О	2,00.00	2,00.00	1,10.00	(-) 90.00

Reasons for saving in the above sub-heads have not been intimated (July 2016).

# Capital (Voted)

(i) Though the overall saving of  $\stackrel{?}{\sim}$  5,73.93 lakh (0.31 per cent ) in the grant did not exceed 5.00 per cent of total budget provision, some remarkable variations in between budget provision and expenditure were noticed.

(ii) Saving occurred mainly under:

	Total grant	Actual	Excess (+)
Head	<u> </u>	expenditure	Saving (-)
		(₹ in lakh)	

#### 6210 Loans for Medical and Public Health

- 80 General
- 190 Loans to Public Sector and Other Undertakings

#### Non Plan

102. 002 Loans to Electro Medical and Allied Industries Ltd.

$$\begin{array}{ccc}
O & 2,94.36 \\
S & 4.00
\end{array} \qquad 2,98.36 \qquad 2,08.68 \qquad (-) 89.68$$

Augmentation of fund by supplementary provision in March 2016 was stated to be required for providing additional fund in the scheme. Reasons for final saving have not been intimated (July 2016).

#### 4210 Capital Outlay on Medical and Public Health

- 01 Urban Health Services
- 800 Other Expenditure

#### Plan STATE PLAN (ANNUAL PLAN & XII TH PLAN)

103. SP037 Setting up of Second Campus of CNCI at New Town, Rajarhat [HF]

Reasons for withdrawal of funds through re-appropriation and non-utilisation of residual fund in the above sub-head have not been intimated (July 2016).

### 4210 Capital Outlay on Medical and Public Health

- 01 Urban Health Services
- 800 Other Expenditure

#### Plan STATE PLAN (ANNUAL PLAN & XII TH PLAN)

104. SP001 Improvement of State Health Organisation [HF]

O 3,55.00 .. (-) 3,55.00

Head	•	Fotal grant	Actual expenditure (₹ in lakh)	Excess (+) Saving (-)	
02	Rural Health Services		(		
101	Health sub-centres				
Non Plan					
105. 001	Reduction in the Infant Mortality Rate (	IMR) [13th F.C.]		( ) 20 99 16	
	O 20,88.16	20,88.16	••	(-) 20,88.16	
80	General				
190	Investments in Public Sector and Other	_			
	STATE PLAN (ANNUAL PLAN & X				
106. SP001	Establishment of West Bengal Medical	Services Corporation Ltd			
	O 4,42.90	4,42.90	••	(-) 4,42.90	
	Reasons for non-utilisation of entire bu (July 2016).	adgeted fund in the above	sub-heads have not b	een intimated	
4210	Capital Outlay on Medical and Publi	c Health			
01	Urban Health Services				
110	Hospital and Dispensaries (will include	Pharmacy)			
Plan	STATE PLAN (ANNUAL PLAN & X	(II TH PLAN)			
107. SP004	Development of Infrastructure of Distri Other Hospitals under BRGFS	ct, Sub-Divisional and			
	O 2,32,86.00	2,32,86.00	1,98,60.00	(-) 34,26.00	
789	Special Component Plan for SC				
	STATE PLAN (ANNUAL PLAN & X				
108. SP005	Development of Infrastructure of Distri Other Hospitals under BRGFS	ct, Sub-Divisional and			
	O 2,01,71.00	2,01,71.00	1,71,70.00	(-) 30,01.00	
796	Tribal Areas Sub-Plan				
Plan	STATE PLAN (ANNUAL PLAN & X	(II TH PLAN)			
109. SP005	Development of Infrastructure of Distri Other Hospitals under BRGFS	ct, Sub-Divisional and			
	O 27,73.00	27,73.00	23,68.00	(-) 4,05.00	
800	Other Expenditure				
Plan	STATE PLAN (ANNUAL PLAN & X	(II TH PLAN)			
110. SP038	Improvement of Homoeopathic Institut	ion [HF]			
	O 1,97.30	1,97.30	85.11	(-) 1,12.19	

Head		Total grant	Actual expenditure (₹ in lakh)	Excess (+) Saving (-)	
02	Rural Health Services				
	Hospitals and Dispensaries				
Plan	STATE PLAN (ANNUAL PLAN	& XII TH PLAN)			
111. SP002	Special Programme under National Rural Health Mission (NRHM) - (Central Share) (OCASPS) [NRHM- National Health Mission (incl. NRHM)] (OCASPS) [HF]				
	O 2,20,00.00	2,20,00.00	11,97.92	(-) 2,08,02.08	
03	Medical Education, Training and R	esearch			
105	Allopathy				
	<b>STATE PLAN (ANNUAL PLAN</b> Setting up of New Medical College	•			
	O 60,00.00	60,00.00	54,44.91	(-) 5,55.09	
789	Special Component Plan for SC				
	STATE PLAN (ANNUAL PLAN Medical Education [HF]	& XII TH PLAN)			
	O 20,50.00	20,50.00	18,43.65	(-) 2,06.35	
796	Tribal Areas Sub-Plan				
Plan	STATE PLAN (ANNUAL PLAN	& XII TH PLAN)			
114. SP010	Medical Education [HF]				
	O 9,50.00	9,50.00	8,07.59	(-) 1,42.41	
	Reasons for saving in the above sub	o-heads have not been intimated	d (July 2016).		
	(iii) Excess occurred mainly under:				
Head		Total grant	Actual expenditure (₹ in lakh)	Excess (+) Saving (-)	
4210	Capital Outlay on Medical and Public Health				
01	Urban Health Services				
800	Other Expenditure				
Plan	STATE PLAN (ANNUAL PLAN	& XII TH PLAN)			
115. SP036	District Sub-Divisional and Other U	Jrban Hospitals [HF]			
	O 1,15,00.00 S 2,52,61.26	3,67,61.26	3,79,71.21	+12,09.95	

Enhancement of fund by supplementary provision was stated to be required for machineries and Construction work in District Sub-Divisional and other Urban Hospitals. Reasons for final excess have not been intimated (July 2016).

Head		Total grant	Actual expenditure (₹ in lakh)	Excess (+) Saving (-)		
4210	Capital Outlay on Medical and	Public Health				
01	Urban Health Services					
789	Special Component Plan for SC					
	STATE PLAN (ANNUAL PLA         District, Sub-Divisional and Oth         O       1,50,00.00         S       2,93,00.00         R       5,76.00	•	5,40,10.68	+91,34.68		

Enhancement of fund in the sub-head by  $\ref{2}$ , 2,93,00.00 lakh by supplementary provision in March 2016 was stated to be required for purchase of machinaries and Construction work in District Sub-Divisional and other Urban Hospitals. Further enhancement of fund of  $\ref{5}$ ,76.00 lakh in the sub-head by way of re-appropriation was made for providing additional Fund. Reasons for Final excess have not been intimated (July 2016).

#### 4210 Capital Outlay on Medical and Public Health

01 Urban Health Services

800 Other Expenditure

#### Plan STATE PLAN (ANNUAL PLAN & XII TH PLAN)

117. SP021 Mental Hospitals [HF]

$$\begin{array}{ccc}
O & & 3,55.00 \\
R & & 5,00.00
\end{array} \qquad 8,55.00 \qquad 8,44.52 \qquad (-) 10.48$$

Reasons for enhancement / withdrawal of funds and final saving through re-appropriation in the above sub-head have not been intimated (July 2016).

Н	ead		Total grant	Actual expenditure (₹ in lakh)	Excess (+) Saving (-)
4	210	Capital Outlay on Medical a	nd Public Health		
	01	Urban Health Services			
	800	Other Expenditure			
		STATE PLAN (ANNUAL PI Improvement of District Level	·		
		O 7,00.00	7,00.00	1,34,95.80	+1,27,95.80
	03	Medical Education, Training a	and Research		
	105	Allopathy			
		STATE PLAN (ANNUAL PI Medical Education [HF]	LAN & XII TH PLAN)		
		O 1,00,60.00	1,00,60.00	1,85,62.20	+85,02.20
	-	Reasons for excess in the above	e sub-heads have not been intima	ted (July 2016).	
4	210	Capital Outlay on Medical a	nd Public Health		
	03	Medical Education, Training a	and Research		
	105	Allopathy			
		STATE PLAN (ANNUAL PI Dental Education [HF]	LAN & XII TH PLAN)		
				8,35.05	+8,35.05

Reasons for incurring expenditure without budget provision have not been intimated (July 2016).

Section and Major Head		Total grant or appropriation	Actual expenditure (₹ in thousand)	Excess (+) Saving (-)		
REVE	NUE -		(\ m thousand)			
Major	Head					
2052	Secretariat-General Services					
2059	<b>Public Works</b>					
2205	Art and Culture					
2216	Housing					
2250	Other Social Services					
3054	Roads and Bridges					
3451	Secretariat-Economic Services					
Amo		14,96,63,22	11,91,06,21	(-) 3,05,57,01 Nil		
Amo		9,24,08	8,07,72	(-) 1,16,36 Nil		
CAPIT	AL -					
Major	Head					
4059	Capital Outlay on Public Works					
4202	Capital Outlay on Education, Spor	rts, Art and Culture				
4702	Capital Outlay on Minor Irrigation	n				
5054	Capital Outlay on Roads and Brid	ges				
7075	<b>Loans for Other Transport Service</b>	es				
Voted Orig		50,86,80,83	36,10,30,14	(-) 14,76,50,69		
Amo	unt surrendered during			Nil		
•	the year (31 March 2016)					
<b>Charge</b> Orig	inal	46	60	+14		
	plementary 46	70				
	ount surrendered during year (31 March 2016)			Nil		

The expenditure in the appropriation excludes  $\overline{\xi}$  16,11 thousand (actual :  $\overline{\xi}$  16,11,446) and  $\overline{\xi}$  80 thousand (actual  $\overline{\xi}$  80,464) met out of contingency fund sanctioned in March 2015 and March 2016 respectively but remained un-recouped till the close of the year.

### **Notes and Comments -**

## Revenue (Voted)

- (i) The grant closed with a saving of ₹ 3,05,57.01 lakh (20.42 per cent of budget provision).
- (ii) No portion of the saving of ₹ 3,05,57.01 lakh was surrendered by the department during the year.
- (iii) Similar saving was noticed in the grant during last three years as under:

	Sav	ing
Year	Amount (₹ in lakh)	Percentage
2012-2013	7,00,25.83	34.29
2013-2014	1,79,35.99	11.39
2014-2015	1,74,85.84	10.45

(iv) Saving occurred mainly under:

002 Public Works (Roads) Directorate [PW]

1,00.00

1,31,50.78

O

R

Н	ead		Total grant	Actual expenditure (₹ in lakh)	Excess (+) Saving (-)
2	2059	Public Works			
	80	General			
	001	Direction and Administration			
Non l	Plan				
1.	002	Direction Public Works Directorate [PW	]		
		O 8,32.63 R 95.21	9,27.84	6,12.40	(-) 3,15.44
2.	003	Superintendence [PW]			
		O 45,43.92 R 8,67.66	54,11.58	23,14.72	(-) 30,96.86
	052	Machinery and Equipment			
Non l	Plan				
3.	004	PWD (Civil) - Repairs [PW]			
		O 4,36.00 R 0.28	4,36.28	3,07.25	(-) 1,29.03
3	3054	Roads and Bridges			
	80	General			
	001	Direction and Administration			
Non l	Plan				

Reasons for enhancement of funds by way of re-appropriation and final saving in the above sub-heads have not been intimated (July 2016).

1,32,50.78

1,11,05.63

(-) 21,45.15

	Head			Total grant	Actual expenditure (₹ in lakh)	Excess (+) Saving (-)
	2059	Public Wor	ks			
	01	Office Build	lings			
	053	Maintenance	e and Repairs			
No	n Plan					
5.	001	Maintenance	e of Writer's Buildings, etc. [P	W]		
			19,82.37	19,82.37	17,17.37	(-) 2,65.00
6.	030		Electricity Charges Associated PWD (Civil) [PW]	d with Maintenance of		
		O	5,45.00	5,45.00	4,09.95	(-) 1,35.05
	80	General				
	001	Direction an	nd Administration			
No	n Plan					
7.	005	Architecture	e [PW]			
		O	3,39.82	3,39.82	2,02.20	(-) 1,37.62
	053	Maintenance	e & Repairs			
	Plan	STATE PL	AN (ANNUAL PLAN & XII	TH PLAN)		
8.	SP001	Work Charg	ged Establishment Cost of PWI	D (Civil) (PW)		
		O	4,62.00	4,62.00	2,49.34	(-) 2,12.66
9.	SP002	_	ged Establishment Cost of PW	-		
		О	2,00.00	2,00.00	9.31	(-) 1,90.69
	3054	Roads and	Bridges			
	01	National Hi	ghways			
	337	Road Works	5			
No	n Plan					
10.	002	Provision for	or Meeting Awarded Costs [PF	<b>R</b> ]		
		О	1,04.52	1,04.52	5.79	(-) 98.73
	03	State Highw	vays			
	103	Maintenance	e and Repairs			
		n STATE PLAN (ANNUAL PLAN & XII TH PLAN)				
11.	SP001	Department	ged Establishment - Road Worl [PR]	ks under PW (Roads)		
			27,50.00	27,50.00	20,79.61	(-) 6,70.39
12.	SP002	(Civil)[PW]				
		O	3,68.00	3,68.00	1,79.00	(-) 1,89.00

	Head			Total grant	Actual expenditure (₹ in lakh)	Excess (+) Saving (-)
	800	Other Exper	nditure			
No	n Plan					
13.	004	Works und	er Finance Commis	ssion Grants (Central Share) [PR]		
		O	1,15,50.00	1,15,50.00	0.02	(-) 1,15,49.98
			d Other Roads			
			ce & Repairs	LAN & XII TH PLAN)		
14				Road Works under PWD (Civil)(	PW)	
17.	51 001			Road Works under 1 WD (CIVII)(	(1 W)	
		О	2,68.00	2,68.00	95.38	(-) 1,72.62
	80	General				
	001	Direction a	nd Administration			
No	n Plan					
15.	003		ent of State Roads (as (Other than Special	a) Establishment for Development of al Roads) [PR]	of	
		O	22,10.84	22,10.84	14,65.15	(-) 7,45.69
	Plan	STATE PL	LAN (ANNUAL PI	LAN & XII TH PLAN)		
16.	SP001		ent of State Roads E s (Other than Specia	Establishment for Development of al Roads) [PR]		
		O	1,50.00	1,50.00	52.97	(-) 97.03
	3451	Secretariat	t-Economic Servic	es		
	00					
	090	Secretariat				
No	n Plan					
		Dublic W.	dra (Doods) Dan	mont [DD]		
17.	011	rudiic Wor	rks (Roads) Departr	nent [FK]		
		O	5,26.59	5,26.59	4,36.06	(-) 90.53

Reasons for final saving in the above sub-heads have not been intimated (July 2016).

I	Head			Total grant	Actual expenditure (₹ in lakh)	Excess (+) Saving (-)		
	2059	Public V	Vorks					
	01	Office Bi	uildings					
	051	Construc	etion					
Nor	ı Plan							
18.	011	11 Public Works Department [PW]						
		O	1,34.07	1,34.07	••	(-) 1,34.07		
	799	Suspense	e					
Nor	n Plan							
19.	001	Public W	Vorks Department (	Construction Board) [PW]				
		0	4,19.95	4,19.95	••	(-) 4,19.95		
20.	002		/orks Directorate [F	-				
	0.0	0	1,42,00.00	1,42,00.00	••	(-) 1,42,00.00		
		General						
		Public W	orks Workshops					
	Plan	Dublic V	Zaulaa Waulaalaana	. Establishmant [DW]				
21.	001		_	Establishment [PW]		( ) 5 (5 10		
	2250	O 5,67.12 5,67.12 (-) 5,67.12						
		Other So	Other Social Services					
	00							
	800	Other Ex	penditure					
	Plan	Expenditure in connection with Gangasagar Mela [PW]						
22.	034	O				() 2.87.7(		
		Ü	2,87.76	2,87.76	<b></b>	(-) 2,87.76		
	3054	Roads an	nd Bridges					
	04	District and Other Roads						
	800	Other Expenditure						
Nor	n Plan	Plan						
23.	008	Works under Finance Commission Grants (Central Share) [PW]						
		O	77,00.00	77,00.00	••	(-) 77,00.00		

H	Iead		Total grant	Actual expenditure (₹ in lakh)	Excess (+) Saving (-)	
3	3054	Roads and Bridges				
	80	General				
	797	Transfers to/from Reserve Fund - Dep	osit Account			
Non Plan NON - PLAN (DEVELOPMENTAL)						
24. N	D001	Transfer to State Bridge Fund [PR]				
		O 1,69.80	1,69.80	••	(-) 1,69.80	
Reasons for non-utilisation of entire budgeted funds in the above sub-heads have not been intimated (July 2016).						
:	2059	Public Works				
	01	Office Buildings				
	053	Maintenance and Repairs				
Non						
25.	011	Maintenance and Repairs of Writer's Building, Electrical Works [PW]				
			2,45.25	1,79.82	(-) 65.43	
		O 3,27.00 R $(-)$ 81.75	2,43.23	1,77.02	(-) 03.43	
26.	<ul><li>26. 019 Special Repairs to Existing Electrical Wiring in Different Govt. Bldgs. by PWD (Electrical) [PW]</li></ul>					
		O 2,19.90 R (-) 1,75.90	44.00	39.56	(-) 4.44	
		к (-) 1,75.90 Ј			` '	
27.	O23 Special Repair of Existing Old Room A.C. and Central A.C. in Different Govt. Bldgs by PWD (Electrical) [PW]					
		O $2,80.00$ R $(-)2,19.29$	60.71	57.71	(-) 3.00	
		R (-) 2,19.29 J		· · · · ·	( ) 3.00	
28.	025	025 Special Repairs of Existing Old Lifts in Different Govt. Bldgs. by PWD (Electrical) [PW]				
		$ \begin{array}{ccc} O & 2,63.50 \\ R & (-)2,02.25 \end{array} $	61.25	59.91	(-) 1.34	
		R $(-) 2,02.25$			()	

]	Head	1	Cotal grant	Actual expenditure (₹ in lakh)	Excess (+) Saving (-)		
29.	028	Maintenance of Government non-Residentia (Electrical) (P.W)[PW]  O 1,30.00  R (-) 1,06.27	1 Buildings by PWD 23.73	20.56	(-) 3.17		
Non	80 001 <b>Plan</b>	General Direction and Administration					
30.		Direction Construction Board [PW] O 54,97.64 R (-) 48,14.59	6,83.05	4,53.88	(-) 2,29.17		
	2216	Housing					
	01	Government Residential Buildings					
		Police Housing					
<b>Non</b> 31.	005	Maintenance and Repairs of Government Re Police Housing Schemes by PWD (Electrica O 2,10.00 R (-) 1,74.03		34.41	(-) 1.56		
	3054	Roads and Bridges					
	03	State Highways					
	337	Road Works					
Non Plan 32. 001 Road Works under P W (Roads) Department [PR]							
32.	001	O 58,83.00	23,83.00	18,80.22	(-) 5,02.78		

Hea	d	Total grant	Actual expenditure (₹ in lakh)	Excess (+) Saving (-)
8	80 General			
10	07 Railway Safety Works			
Non Pla	n			
33. 0	01 Railway Safety Works under P W (Roads	s) Deptt.[PR]		
	O $5,98.30$ R $(-)4,00.00$	1,98.30	1,89.77	(-) 8.53
80	Other Expenditure			
Non Pla	an			
34. 00	03 Maintenance of Lighting Arrangements o Department Electrical Wing [PW]	n State Bridges by P W		
	O 1,30.00 R (-) 1,06.00	24.00	20.24	(-) 3.76
C	54 Roads and Bridges  93 State Highways  37 Road Works			
	02 Road Works under P W Department Civil	l Wing [PW]		
	O 37,06.00 R (-) 6,92.69	30,13.31	19,70.96	(-) 10,42.35
0	04 District and Other Roads			
80	OO Other Expenditure			
Non Pla	_			
	01 Other Expenditure under P W Departmen	t [PW]		
	O $57,77.00$ R $(-) 3,46.00$	54,31.00	50,30.89	(-) 4,00.11
37. 0	37. 004 Development of State Roads under P. W. Department [PW]			
	O $11,99.00$ R $(-)1,96.52$	10,02.48	7,24.36	(-) 2,78.12

Withdrawal of funds from the sub-heads at Sl. No. 35, 36 and 37 through re-appropriation was required for enhancement of fund in the sub-head at Sl. No. 38. Reasons for final saving in the above sub-heads have not been intimated (July 2016).

(v) Excess occurred mainly under:

- 3054 Roads and Bridges
  - 80 General
- 800 Other Expenditure

### Non Plan

38. 011 Decorative Arrangement for Important Days and Persons
Construction of Rostum Barricade etc. for Visit and Tour of
V.V.I.Ps [PW]

$$\begin{array}{ccc}
O & & 12,09.00 \\
R & & 12,35.21
\end{array}$$

$$24,44.21 & 28,28.83 & +3,84.62$$

Enhancement of fund of ₹ 12,35.21 lakh in the above sub-head was made by way of re- appropriation from the sub-heads at Sl. Nos.35, 36 and 37. Reasons for final excess have not been intimated (July 2016).

Head		Total grant	Actual expenditure (₹ in lakh)	Excess (+) Saving (-)		
3054	Roads and Bridges					
80	General					
797	Transfers to/from Reserve Fund - Depo	sit Account				
Non Plan	Plan					
39. 001	l Road					
Dlan	STATE PLAN (ANNUAL PLAN & X	 ZII TH DI ANI)	18,33.84	+18,33.84		
	Transfer to the Deposit Account for sub Fund (CRF) [PR]		al Road			
		••	55,48.00	+55,48.00		
	Expenditure under the above sub-heads was transferred to Deposit Head "8449-Other Deposit Subvention from CRF". This is an Annual Adjustment based on Government Order. The nature are accounting procedure of the transactions have been explained in the notes at (vii).					
2059	Public Works					
01	Office Buildings					
053	Maintenance and Repairs					
Non Plan						
41. 014	014 Maintenance of other Govt. non-Residential Buildings by PWD (Electrical) [PW]					
	O 30,00.00 R 9,43.66	39,43.66	39,37.08	(-) 6.58		
80	General					
001	Direction and Administration					
Non Plan						
42. 004	Execution [PW]					
	O 2,25,88.91 R 38,51.72	2,64,40.63	2,50,07.95	(-) 14,32.68		

]	Head			Total grant	Actual expenditure (₹ in lakh)	Excess (+) Saving (-)	
	2216	Housing					
	01	Government	t Residential Buildings				
	106	General Poo	ol Accommodation				
Non	Plan						
43.	009	Maintenance PWD (Elect		nment Residential Buildings by	7		
		O	2,10.00 1,52.27	3,62.27	3,55.63	(-) 6.64	
		R	1,52.27	3,02.27	3,03.03	( ) 0.0 1	
	3054	Roads and 1	Bridges				
	03	State Highw	vays				
	337	Road Works	S				
Non	Plan						
44.	003	Road Works	s under P W Departmen	nt Electrical Wing [PW]			
		O R	1,00.00 }	2,66.82	2,64.98	(-) 1.84	
		O4 District and Other Roads O0 Other Expenditure					
Non	Plan						
45.	002	•	nditure under P W (Roa	ads) Department [PR]			
		O R	80,39.86 38,00.00	1,18,39.86	1,16,80.98	(-) 1,58.88	

Reasons for enhancement of funds by way of re-appropriation and final saving in the above sub-heads have not been intimated (July 2016).

]	Head			Total grant	Actual expenditure (₹ in lakh)	Excess (+) Saving (-)		
	2059	Public Works						
	01	Office Buildings						
	053	Maintenance and	Repairs					
Non	ı Plan							
46.	032 Repairs and Maintenance of New Secretariate Buildings - Civil Works [PW]							
			.08	13.08	93.35	+80.27		
	2250	Other Social Ser	vices					
	00	Other Social Ser	vices					
	800	Other Expenditur	a					
Nor	n Plan	Other Expenditur	C					
47.		Expenditure in co	nnection with Gangasa	agar Mela [PR]				
		O 4,87	.97	4,87.97	7,21.91	+2,33.94		
	3054	Roads and Bridg	ges					
	80	General						
	797	Transfers to/from	Reserve Fund - Depos	sit Account				
Non	n Plan							
48.	002	Transfer to W.B. (WBTIDF) [PR]	Transport Infrastructur	re Development Fund				
		O 1,12,24	26	1,12,24.26	2,05,63.05	+93,38.79		
		Reasons for excess	s in the above sub-head	ls have not been intimat	ed (July 2016).			
:	3054	Roads and Bridge	es					
	01	National Highway	rs.					
<b>N</b> 7 •	337	Road Works						
<b>Non I</b> 49.		Expenditure on re Highways[PR]	pairing and maintenand	ce of National				
					7,51.13	+7,51.13		
		Reasons for incur intimated (July 20		out any budget provision	n in the above sub-hea	d have not been		

(vi) Suspense: The expenditure under Revenue (Voted) grant included + ₹ 0.00 lakh under the head "Suspense". The head accommodates interim transaction for purchase and supply of materials for construction and maintenance works of the Public Works Department. The nature and accounting procedure of "Suspense" transactions have been explained in note (vi) under the Revenue (Voted) Grant No. 32 – IRRIGATION AND WATERWAYS.

Major Head and Detailed Units		Opening Balance	Debit Credit		Net Actuals	Closing Balance	
		Debit (+) Credit(-)		(₹in lakh)		Debit(+) Credit (-)	
2059 01 799 Non Plan	Public Works Office Buildings Suspense					(/	
001	Public Works Department (Construction Board)						
65	Cash Settlement Suspense	+5,00.50	+0.00	+0.00	+0.00	+5,00.50	
75	Purchase	(-)19,17.70	+0.00	+0.00	+0.00	(-)19,17.70	
89	Stock	+23,39.50	+0.00	+0.00	+0.00	+23,39.50	
90	Miscellaneous Works	+41,70.16	+0.00	+0.00	+0.00	+41,70.16	
Total		+50,92.46	+0.00	+0.00	+0.00	+50,92.46	
002	Public Works Directorate						
65	Cash Settlement Suspense	+5,65,69.20	+0.00	+0.00	+0.00	+5,65,69.20	
75	Purchase Stock	(-)2,39,96.91	+0.00	+0.00	+0.00	(-)2,39,96.91	
89 90	Miscellaneous Works	+6,68,92.19 +1,48,90.07	+0.00	+0.00 +0.00	+0.00 +0.00	+6,68,92.19 +1,48,90.07	
Total		+11,43,54.55	+0.00	+0.00	+0.00	+11,43,54.55	
3054 80 799 Non Plan	Roads and Bridges General Suspense						
001 89	Suspense [PR] Stock	+9.14	+0.00	+0.00	+0.00	+9.14	
Total		+9.14	+0.00	+0.00	+0.00	+9.14	

#### (vii) Subvention from Central Road Fund:

The fund is constituted by the Government of India and additional revenue realised from the increase in Excise and Import duties on motor spirit is credited to this fund. Subventions are made from this fund to the State for expenditure on Schemes of Road Development approved by the Government of India and an equal amount is transferred to a Deposit Account against which provision is made in this grant under "8449-Other Deposits-Subvention from CRF" in Statement No.21 of the Finance Accounts.

The Grant received from Government of India for Local Development is credited to the Major Head "1601-Grants-in-Aid from Central Government" during 2015-2016 which has been exhibited in statement No.14 of the Finance Accounts.

The opening balance and yearly transactions of the fund are detailed in statement No. 21 of the Finance Accounts for 2015-2016.

# Revenue (Charged)

- (i) The appropriation closed with a saving of  $\ref{1,16.36}$  lakh (12.59 per cent of total budget provision). No portion of the saving was surrendered by the department during the year.
- (ii) Similar persistent saving was noticed in the appropriation during the last five years as under :

	Savir	ng
Year	Amount (₹in lakh)	Percentage
2014-2015	5,36.72	55.55
2013-2014	2,45.06	25.34
2012-2013	2,52.89	26.66
2011-2012	1,06.12	12.54
2010-2011	59.46	6.46

## (iii) Saving occurred mainly under:

	Head		Total appropriat	Total Actual appropriation expenditure		Excess (+) Saving (-)	
						(₹ in lakh)	
	2059	Public Worl	ks				
	01	Office Build	ings				
	053	Maintenance	e and Repairs				
Nor	n Plan						
50.	003	Maintenance	e of other Government	t non-Resident	ial Buildings by PW	VD (Civil) [PW]	
		0	3,01.39	3,0	01.39	2,83.31	(-) 18.08
51.	014	Maintenance (Electrical) [	e of other Govt. non-R [PW]	Residential Bui	ldings by PWD		
		0	1,53.16	1,5	53.16	1,01.64	(-) 51.52
	80	General					
	001	Direction and	d Administration				
<b>Nor</b> 52.	<b>Plan</b> 004	Execution [F	PW]				
		0	4,56.59	4,5	56.59	4,17.85	(-) 38.74

Reasons for final saving in the above sub-heads have not been intimated (July 2016).

## Capital (Voted)

- (i) In view of overall saving of ₹ 14,76,50.69 lakh (29.03 per cent of budget provision), supplementary provision of ₹ 16,18,98.33 lakh proved excessive.
- (ii) No portion of saving of ₹ 14,76,50.69 lakh was surrendered by the department during the year.
- (iii) Similar saving of ₹8,99,04.95 lakh (28.55 per cent of budget provision) and non-surrender of entire saving was observed in the grant during 2014-2015.
- (iv) Saving occurred mainly under:

	Total grant	Actual	Excess (+)
Head	_	expenditure	Saving (-)
		(₹ in lakh)	

## 4059 Capital Outlay on Public Works

- 01 Office Buildings
- 051 Construction

#### Plan STATE PLAN (ANNUAL PLAN & XII TH PLAN)

53. SP020 Construction of Office Buildings of PWD (Electrical) [PW]

Reduction of fund through re-appropriation was required for enhancing fund in the sub-head at Sl No.91. Reasons for final saving have not been intimated (July 2016).

- 80 General
- 800 Other Expenditure

#### Plan STATE PLAN (ANNUAL PLAN & XII TH PLAN)

54 SP002 Construction of Motel in different districts of West Bengal [PW]

$$\begin{array}{ccc}
S & 50,00.00 \\
R & (-) 4,00.00
\end{array}$$

$$46,00.00 & 44,10.86 & (-) 1,89.14$$

Creation of fund by supplementary provision in the sub-head at Sl. No.54 obtained in March 2016 was stated to be required for providing additional fund for Construction of Motel in different districts of West Bengal. Reduction of fund through re-appropriation was made in the sub-head for enhancement of provision in the sub-head at Sl. No. 91. Reasons for final saving have not been intimated (July 2016).

### 5054 Capital Outlay on Roads and Bridges

- 03 State Highways
- 797 Transfer To /From Reserve funds And Deposit Account

#### Plan STATE PLAN (ANNUAL PLAN & XII TH PLAN)

55. SP002 West Bengal Compensatory Entry Tax Fund (WBCETF) [PW]

1	Head		Total grant	Actual expenditure (₹ in lakh)	Excess (+) Saving (-)
56. \$	SP003	West Bengal Compensatory Entry Tax fun	nd (WBCETF) [PR]		
		O 6,94,55.00 S 1,75,45.00	8,70,00.00	(	(-) 8,70,00.00
		Augmentation of fund by supplementary for providing fund for Development and utilisation of entire budget provision in the	Improvement of State ro	oads and bridges. Rea	sons for non-
	5054	Capital Outlay on Roads and Bridges			
	03	State Highways			
	337	Road Works			
	Plan	STATE PLAN (ANNUAL PLAN & XI	I TH PLAN)		
57. \$	SP012	Development of State Roads & Bridges b Compensatory Entry Tax Fund (WBCET			
		O 1,29,00.00 S 42,76.51	1,71,76.51	1,28,44.00	(-) 43,32.51
58. §	SP013	Development of State Roads & Bridges be Compensatory Entry Tax Fund (WBCET O 1,90,00.00 } S 50,00.00		1,98,07.23	(-) 41,92.77
	789	Special Component Plan for SC			
	Plan	STATE PLAN (ANNUAL PLAN & XI	I TH PLAN)		
59. \$	SP004	Development of State Roads and Bridges Compensatory Entry Tax Fund (WBCET			
		O 3,00,00.00 S 75,00.00	3,75,00.00	3,03,53.97	(-) 71,46.03
60. \$	SP005	Development of State Roads and Bridges Compensatory Entry Tax Fund (WBCET O 1,29,00.00)			
		S $42,46.51$	1,71,46.51	1,28,93.13	(-) 42,53.38

Head		Total grant	Actual expenditure (₹ in lakh)	Excess (+) Saving (-)
796	Tribal Areas Sub-Plan			
Plan	STATE PLAN (ANNUAL PLAN & X	III TH PLAN)		
61. SP004	Development of State Roads and Bridge			
	Compensatory Entry Tax Fund (WBCE O 2 04 55 00 )	ir)(wbcir)[rk]		
	O 2,04,55.00 S 50,45.00	2,55,00.00	2,17,62.52	(-) 37,37.48
	•			
62. SP005	Development of State Roads & Bridges Compensatory Entry Tax Fund (WBCE			
	O 1,29,00.00 $\left.\begin{array}{cc} O & 42,48.52 \end{array}\right\}$	1,71,48.52	1,28,84.20	(-) 42,64.32
	5 42,48.52	-,,	-,,	( ) 12,01.32
800	Other Expenditure			
	STATE PLAN (ANNUAL PLAN & X			
63. SP001	Development of State Roads (other than	n BMS) [PR]		
	O 8,00.00 S 49,09.04	57,09.04	51,76.40	(-) 5,32.64
	Augmentation of funds in the above su was stated to be required for providing bridges. Reasons for final saving in the s	fund for Development a	and Improvement of	
5054	Capital Outlay on Roads and Bridges			
04	District and Other Roads			
337	Road Works			
Plan	STATE PLAN (ANNUAL PLAN & X	III TH PLAN)		
64. SP026	Backward Region Grant (Special) funde	ed by State (State Share)		
	S 15,80.00	15,80.00	14,98.56	(-) 81.44
65. SP027	Backward Region Grant (Special) funde	ed by State [PR]		
	S 50,78.63	50,78.63	43,57.48	(-) 7,21.15
789	Special Component Plan for SC			
	STATE PLAN (ANNUAL PLAN & X			
66. SP019	Backward Region Grant (Special) funde			
67 CD000	S 14,22.00  Declarant Pagin Creat (Special) funds	14,22.00	12,13.45	(-) 2,08.55
67. SP020	Backward Region Grant (Special) funde		44.40.4-	
	S 48,67.02	48,67.02	41,19.17	(-) 7,47.85

Head			Fotal grant	Actual expenditure (₹ in lakh)	Excess (+) Saving (-)
796	Tribal Area	as Sub-Plan			
Plan	STATE PI	LAN (ANNUAL PLAN & XII	TH PLAN)		
68. SP020	Backward R	egion Grant (Special) funded by	y State [PW]		
	S	6,34.83	6,34.83	4,89.86	(-) 1,44.97

Creation of fund by supplementary provision obtained in March 2016 in the above sub-heads was stated to be required for providing additional fund for the schemes under Backward Region Grant (Special) Fund. Reasons for final saving in the above sub-heads have not been intimated (July 2016).

### 5054 Capital Outlay on Roads and Bridges

03 State Highways

052 Machinery and Equipment

### Plan STATE PLAN (ANNUAL PLAN & XII TH PLAN)

69. SP001 Development of State Roads [PR]

$$\begin{array}{ccc}
O & 10,10.00 \\
S & 25.00 \\
R & (-) 5,32.94
\end{array} \right\} 5,02.06 4,32.34 (-) 69.72$$

Enhancement of fund by supplementary provision obtained in March 2016 was stated to be required for providing fund for Development and Improvement of State roads and bridges. Reasons for withdrawal of fund through re-appropriation and final saving in the sub-head have not been intimated (July 2016).

	Head			Total grant	Actual expenditure (₹ in lakh)	Excess (+) Saving (-)
	5054	Capital O	outlay on Roads and Bridges			
	04	District ar	nd Other Roads			
	337	Road Wor	ks			
	Plan	STATE P	LAN (ANNUAL PLAN & XI	I TH PLAN)		
70.	SP021		and Strengthening of Roads in hare)(BRGFS)[P R]	the Districts under BRG	F	
		O	66,24.00	66,24.00	31,02.99	(-) 35,21.01
	789	Special Co	omponent Plan for SC			
	Plan	STATE P	LAN (ANNUAL PLAN & XI	I TH PLAN)		
71.	SP014		and Strengthening of Roads in Central Share)(BRGFS)[PR]	the Districts under		
		O	63,48.00	63,48.00	29,71.66	(-) 33,76.34
	796	Tribal Are	eas Sub-Plan			
	Plan	STATE P	LAN (ANNUAL PLAN & XI	I TH PLAN)		
72.	SP014		and Strengthening of Roads in Central Share)(BRGFS)[PW]	the Districts under		
		O	8,28.00	8,28.00	3,89.27	(-) 4,38.73
	80	General				
	797	Transfer to	o/from Reserve Funds and Dep	osit Account		
	Plan	STATE P	LAN (ANNUAL PLAN & XI	I TH PLAN)		
73.	SP001	West Beng	gal Transport Infrastructure De	velopment Fund(WBTID	F)[PR]	
		O	2,03,44.00	2,03,44.00	1,48,92.00	(-) 54,52.00
	800	Other Exp	enditure			
	Plan	STATE P	LAN (ANNUAL PLAN & XI	I TH PLAN)		
74.	SP010		ne for Roads and Bridges under hare) (CRF) [PR]	Central Road Fund		
		O	1,50,00.00	1,50,00.00	1,06,37.04	(-) 43,62.96

Reasons for final saving in the above sub-heads have not been intimated (July 2016).

Head			Total grant	Actual expenditure (₹ in lakh)	Excess (+) Saving (-)
4202	Capital O	utlay on Education, S	Sports, Art and Culture		
01	General Ed	ducation			
203	University	and Higher Education	1		
			N & XII TH PLAN) n College, Hooghly (Higher) [EH]		
76. SP013	O Developme	1,20.00 ent of Other Governm	1,20.00 ent Colleges (Higher) [EH]	••	(-) 1,20.00
77. SP014	O Establishm	5,31.00 nent of New Governme	5,31.00 ent Colleges (Higher) [EH]	••	(-) 5,31.00
78. SP015	O Developme	10,00.00 ent of Govt. B. Ed. Co	10,00.00 olleges (Higher) [EH]	••	(-) 10,00.00
	O	1,00.00	1,00.00	••	(-) 1,00.00
02	Technical l	Education			
105	Engineerin	g/Technical Colleges	and Institutions		
		ent of the College of C	N & XII TH PLAN) Ceramic Technology, Calcutta		
	О	1,21.00	1,21.00	••	(-) 1,21.00
80. SP033	(Higher) [H	EH]	eather Technology, Calcutta		(-) 1,21.00
81. SP034	O Establishm [EH]	1,21.00 nent of New Engineeri	1,21.00 ng College at Kalyani (Higher)	**	
	O	1,81.50	1,81.50	••	(-) 1,81.50
5054	Capital O	utlay on Roads and E	Bridges		
03	State High	ways			
800	Other Expe	enditure			
		LAN (ANNUAL PLA) f Compensation for la	N & XII TH PLAN) nd acquisition [PW]		
	O	1,00.00	1,00.00	••	(-) 1,00.00
04	District an	d Other Roads			
337	Road Worl	KS			
			N & XII TH PLAN)		
83. SP022		and Strengthening of I nare)(BRGFS)[PW]	Roads in the Districts under BRGF	S	
	O	50,00.00	50,00.00	••	(-) 50,00.00

	Head	Special Co	mponent Plan for SC	Total grant	Actual expenditure (₹ in lakh)	Excess (+) Saving (-)
	Plan	•	AN (ANNUAL PLAN	N & VII TH DI AN)		
84.		Widening a		oads in the Districts under		
		O	45,00.00	45,00.00	••	(-) 45,00.00
	796	Tribal Area	s Sub-Plan			
	Plan	STATE PL	AN (ANNUAL PLAI	N & XII TH PLAN)		
85.	SP015		and Strengthening of R Central Share)(BRGFS)	oads in the Districts under [PW]		
		O	5,00.00	5,00.00	••	(-) 5,00.00
	01 190 <b>Plan</b> SP003	Roads and Loans to Pu STATE PL Loans to Bu O	Other Transport Serve Bridges  Ablic Sector and Other AN (ANNUAL PLAN ritannia Engineering L 6,60.00  Vestinghouse Saxby Fa 8,80.00	Undertakings  N & XII TH PLAN)  td[PW]  6,60.00		(-) 6,60.00 (-) 8,80.00
88.	<b>5054</b> <i>03</i> 337 <b>Plan</b>	Capital Ou  State Highw Road Work  STATE PL  Developme	non-utilisation of ent  atlay on Roads and Br  ways  S  AN (ANNUAL PLAN  ent of State Roads (Con	ire budgeted funds in the above ridges N & XII TH PLAN)	e sub-heads have not	
		O R	90,00.00 (-) 19.55	89,80.45	88,32.84	(-) 1,47.61

Head		Total grant	Actual expenditure (₹ in lakh)	Excess (+) Saving (-)
04 337 <b>Plan</b>	Road Works  STATE PLAN (ANNUAL PLAN & XI			
89. SP020	Railway Safety Works under Public Work Department[PR]  O 37,50.00 R (-) 25,76.39  Reasons for reduction of funds by way on have not been intimated (July 2016).	11,73.61	11,10.97 final saving in the abo	(-) 62.64 ove sub-heads
<i>04</i> 789 <b>Plan</b>	Capital Outlay on Roads and Bridges  District and Other Roads  Special Component Plan for SC  STATE PLAN (ANNUAL PLAN & XIII Construction [PR]  O 11,00.00 R (-) 2,75.00  Withdrawal of fund by way of re-appropriamount in the sub-head at Sl. No. 109.	8,25.00 siation from sub-head w		

intimated (July 2016).

(v) Excess occurred mainly under:

	Total grant	Actual	Excess (+)
Head	_	expenditure	Saving (-)
		(₹ in lakh)	

#### 4059 Capital Outlay on Public Works

- 01 Office Buildings
- 051 Construction

### Plan STATE PLAN (ANNUAL PLAN & XII TH PLAN)

91. SP012 Construction of Office Buildings of PWD Civil

Augmentation of fund by supplementary provision in the sub-head obtained in March 2016 was stated to be required for providing additional fund for Construction of Office Buildings of PWD-Civil. Further enhancement of fund was made through re-appropriation by reducing provision from sub-heads at Sl No. 53 and 54. Reasons for final saving have not been intimated (July 2016).

### 5054 Capital Outlay on Roads and Bridges

- 03 State Highways
- 337 Road Works

#### Plan STATE PLAN (ANNUAL PLAN & XII TH PLAN)

92. SP011 Improvement of State Roads & Bridges[PW]

789 Special Component Plan for SC

### Plan STATE PLAN (ANNUAL PLAN & XII TH PLAN)

93. SP003 Improvement of State Roads & Bridges [PW]

04 District and Other Roads

337 Road Works

## Plan STATE PLAN (ANNUAL PLAN & XII TH PLAN)

94. SP002 Development of State Roads - District Roads[PR]

Augmentation of funds in the above sub-heads by supplementary provision obtained in March 2016 was stated to be required for providing fund for Development and Improvement of State Roads and Bridges. Reasons for final excess in the sub-heads have not been intimated (July 2016).

Head			Total grant	Actual expenditure (₹ in lakh)	Excess (+) Saving (-)
4702	Capital	Outlay on Minor Irr	igation		
00					
101	Surface	Water			
Plan	STATE	PLAN (ANNUAL PI	LAN & XII TH PLAN)		
95. SP041	Scheme	s under Jalatirtha			
	S	13,92.40	13,92.40	38,26.52	+24,34.12
789	Special	Component Plan for S	SC		
Plan	STATE	PLAN (ANNUAL PI	LAN & XII TH PLAN)		
96. SP035	Scheme	s under Jalatirtha			
	S	4,25.40	4,25.40	12,94.13	+8,68.73
796	Tribal A	areas Sub-Plan			
Plan	STATE	PLAN (ANNUAL PI	LAN & XII TH PLAN)		
97. SP048	Scheme	s under Jalatirtha			
	S	1,16.20	1,16.20	3,62.10	+2,45.90
			ntary provision obtained in Miding additional fund for Sche		

stated to be required for providing additional fund for Schemes under Jalatirtha. Reasons for final excess in the above cases have not been intimated (July 2016).

	Head		Total grant	Actual expenditure (₹ in lakh)	Excess (+) Saving (-)
	5054	Capital Outlay on Roads and	Bridges		
	04	District and Other Roads			
	337	Road Works			
98.		STATE PLAN (ANNUAL PL Development of State Roads			
		O 25,90.00 R 31,28.88	57,18.88	67,13.99	+9,95.11
		Reasons for enhancement of fur have not been intimated (July 20)	016).	nd final excess in the	above sub-head
	5054	Capital Outlay on Roads and	Bridges		
	03	State Highways			
		Tribal Areas Sub-Plan			
0.0		STATE PLAN (ANNUAL PL			
99.	SP003	Improvement of State Roads & O 7 00 00		42.72.07	.26.50.05
	04	O 7,00.00  District and Other Roads	7,00.00	43,72.07	+36,72.07
		Road Works			
100		STATE PLAN (ANNUAL PL Scheme under RIDF (Roads)(R			
100.	000	O 54,40.00	54,40.00	1,27,26.62	+72,86.62
101.	SP007	Scheme under RIDF (RIDF)[P'		1,27,20.02	72,00.02
		O 35,00.00	35,00.00	45,91.11	+10,91.11
	789	Special Component Plan for Se	C		
	Plan	STATE PLAN (ANNUAL PL	AN & XII TH PLAN)		
102.	SP003	Scheme under RIDF (Roads)(R	RIDF)[PR]		
		O 20,80.00	20,80.00	48,14.03	+27,34.03
103.	SP004	Development of State Roads - I	District Roads [PR]		
	GD011	O 47,00.00	47,00.00	1,51,46.78	+1,04,46.78
104.	SP011	Scheme under RIDF (RIDF) [P	_		
		O 24,50.00	24,50.00	28,52.65	+4,02.65

Head		Total grant	Actual expenditure (₹ in lakh)	Excess (+) Saving (-)
796	Tribal Areas Sub-Plan			
Plan	STATE PLAN (ANNUAL PLAN & X	II TH PLAN)		
105. SP003	Schemes under RIDF (Roads)(RIDF) [Pl	R]		
	O 4,80.00	4,80.00	11,16.54	+6,36.54
106. SP004	Development of State Roads District	Roads [PR]		
	O 18,50.00	18,50.00	72,29.05	+53,79.05
107. SP011	Schemes under RIDF (RIDF) [PW] O 10,50.00	10,50.00	13,06.77	+2,56.77
	Reasons for excess in the above sub-head	ls have not been intin	mated (July 2016).	
7075	<b>Loans for Other Transport Services</b>			
01	Roads and Bridges			
190	Loans to Public Sector and Other Under	takings		
Non Plan				
108. 001	Loans to West Bengal Highway Develop (WBHDCL)	pment Corporation L	imited	
	(1121202)		50,00.00	+50,00.00
	Reasons for incurring expenditure witho intimated (July 2016).	ut any budget provis	sion in the above sub-head	have not bee
5054	Capital Outlay on Roads and Bridges			
04	District and Other Roads			
789	Special Component Plan for SC			
Plan	STATE PLAN (ANNUAL PLAN & X	II TH PLAN)		
109. SP005	Development of State Roads [PR]			
	O $30,00.00$ R $2,75.00$	32,75.00	32,55.37	(-) 19.63

Enhancement of fund by way of re-appropriation was required for providing additional amount by reduction of provision in the sub-head at Sl. No. 90. Reasons for saving in the sub-head have not been intimated (July 2016).

## (vi) Suspense:

The expenditure under Capital (Voted) grant included +₹ 0.00 lakh under the head "Suspense". The head accommodates interim transaction for purchase and supply of materials for construction and maintenance works of the Public Works Department. The nature and accounting procedures of "Suspense" transactions have been explained in note (vi) under the Revenue (Voted) of Grant No. 32 - IRRIGATION AND WATERWAYS.

The transactions under the various sub-heads of "Suspense" are given below:

Major Head and Detailed Units		Opening Balance Debit (+) Credit(-)	Debit	Credit (₹in lakh)	Net Actuals	Closing Balance Debit (+) Credit( -)
5054	Capital Outlay on	· · · · · · · · · · · · · · · · · · ·				,
03	Roads and Bridges					
	State Highway					
799	Suspense					
Plan SP001	Development of State Ro	. J., [DD]				
65	Cash Settlement	+1,96,62.24	+0.00	+0.00	+0.00	+1,96,62.24
	Suspense	1,70,02.24	10.00	10.00	10.00	11,70,02.24
75	Purchase	(-)61,51.63	+0.00	+0.00	+0.00	(-)61,51.63
89	Stock	+4,15,90.15	+0.00	+0.00	+0.00	+4,15,90.15
90	Miscellaneous Works	+1,55,06.42	+0.00	+0.00	+0.00	+1,55,06.42
Total		+7,06,07.18	+0.00	+0.00	+0.00	+7,06,07.18

# Capital (Charged)

(i) Expenditure exceeded the appropriation by  $\ref{0.14}$  lakh (actual excess:  $\ref{13,617}$ ); the excess requires regularisation.

# Grant No. 26 HILL AFFAIRS (All Voted)

Section and Major Head	Total grant	Actual expenditure (₹ in thousand)	Excess (+) Saving (-)
REVENUE -		(\ in thousand)	
Major Head 2551 Hill Areas			
3451 Secretariat-Economic Services			
Voted - Original 6,08,03,08 Supplementary 28,78,63 Amount surrendered during the year (31 March 2016)	6,36,81,71	6,18,65,30	(-) 18,16,41 Nil

## **Notes and Comments -**

## Revenue (Voted)

- (i) Though the grant closed with a saving of ₹ 18,16.41 lakh (2.85 per cent of total budget provision) i.e. below 5 per cent of the total budget provision, noticeable saving / excess occurred in some sub-heads.
- (ii) Saving occurred mainly under:

Head	Total grant	Actual expenditure	Excess (+) Saving (-)
		(₹ in lakh)	

### 2551 Hill Areas

- 60 Other Hill Areas
- 193 Assistance to Nagar Panchayats/Notified Area Committees or equivalent thereof

#### Non Plan

1. 024 Other Departmental Sector [HA]

$$\begin{array}{ccc}
O & 4,14,87.94 \\
S & 6,61.57
\end{array}$$
4,21,49.51
4,15,73.48
(-) 5,76.03

Augmentation of fund in the above sub-heads by supplementary provision obtained in March 2016 was stated to be required for providing grants for establishment charges. Reasons for final saving have not been intimated (July 2016).

# Grant No. 26 HILL AFFAIRS

Head	Total grant	Actual expenditure (₹ in lakh)	Excess (+) Saving (-)		
2551	Hill Areas				
60	Other Hill Areas				
193	Assistance to Nagar Panchayats /Notified Area Committees o equivalent thereof	r			
Plan	STATE PLAN (ANNUAL PLAN & XII TH PLAN)				
2. SP059	Infrastructural facilities for the Hill Affairs Programmes under RIDF (RIDF) [HA]				
	$ \begin{array}{ccc} O & 48,00.00 \\ S & 22,00.00 \end{array} \qquad 70,00.00 $	46,50.77	(-) 23,49.23		
	Enhancement of fund by supplementary provision obtained in providing grants for infrastructural facilities for the Hill Affa final saving have not been intimated (July 2016).				
2551	Hill Areas				

60 Other Hill Areas

193 Assistance to Nagar Panchayats/Notified Area Committees or equivalent thereof

## Plan STATE PLAN (ANNUAL PLAN & XII TH PLAN)

3. SP058 Hill Affairs Sector other than HADP (HA) [HA]

O 1,30,00.00 1,30,00.00 42,90.00 (-) 87,10.00

Reasons for saving in the above sub-head have not been intimated (July 2016).

# Grant No. 26 HILL AFFAIRS

(iii) Saving mentioned above was partly counter-balanced by excess mainly under:

	Head	Total grant	Actual expenditure (₹ in lakh)	Excess (+) Saving (-)
	2551	Hill Areas		
	60	Other Hill Areas		
	193	Assistance to Nagar Panchayats/Notified Area Committees or equivalent thereof		
	Plan	STATE PLAN (ANNUAL PLAN & XII TH PLAN)		
4.	SP060	Special Central Assistance (S C A) for Hill Areas Development Programme (Central Share) [HADP]	nt	
5.	SP061	Special Central Assistance (S C A) for Hill Areas Development Programme (State Share) [HADP]	11,34.00 nt	+11,34.00
6.	SP063	Development of areas of Gorkhaland Territorial Administration	1,25.82 on	+1,25.82
		••	40,50.00	+40,50.00
	789	Special Component Plan for SC		
	Plan	STATE PLAN (ANNUAL PLAN & XII TH PLAN)		
7.	SP009	Hill Affairs Sector		
8.	SP013	Development of areas of Gorkhaland Territorial Administration	2,73.00 on	+2,73.00
		<b></b>	9,75.00	+9,75.00
	796	Tribal Areas Sub-Plan		
	Plan	STATE PLAN (ANNUAL PLAN & XII TH PLAN)		
9.	SP002	Hill Affairs Sector		
10.	SP010	Development of areas of Gorkhaland Territorial Administration	6,93.00 on	+6,93.00
		••	24,75.00	+24,75.00

Reasons for incurring expenditure without budget provision in the above sub-heads have not been intimated (July 2016).

241

Section	and Major Head	Total grant or appropriation	Actual expenditure (₹ in thousand)	Excess (+) Saving (-)
REVE	NUE -		(	
Major	Head			
2015	Elections			
2049	<b>Interest Payments</b>			
2051	<b>Public Service Commission</b>			
2052	Secretariat-General Services			
2055	Police			
2059	Public Works			
2070	Other Administrative Services			
2075	<b>Miscellaneous General Services</b>			
2235	Social Security and Welfare			
2250	Other Social Services			
2575	Other Special Areas Programmes			
3451	Secretariat-Economic Services			
3454	Census Surveys and Statistics			
	)	51,44,24,15	52,37,09,97	+92,85,82 2,07,97,56
•	rear (31 March 2016)			
Charged - Original 4,42,87 Supplementary 1,26,76 Amount surrendered during the year (31 March 2016)		5,69,63	6,55,93	+86,30 Nil
CAPIT	TAL -			
Major	Head			
4055	Capital Outlay on Police			
4059	<b>Capital Outlay on Public Works</b>			
4216	Capital Outlay on Housing			
4235	Capital Outlay on Social Security a	and Welfare		
4250	Capital Outlay on Other Social Ser	rvices		
4575	Capital Outlay on other Special Ar	reas Programmes		
6004	<b>Loans and Advances from the Cen</b>	tral Government		

Section and Major Head	Total grant or appropriation	Actual expenditure (₹ in thousand)	Excess (+) Saving (-)
Voted - Original 4,89,06,16 Supplementary 50,00,00 Amount surrendered during the year (31 March 2016)	5,39,06,16	3,10,29,67	(-) 2,28,76,49 1,21,30,60
Charged - Original 3,34,72 Supplementary Amount surrendered during the year (31 March 2016)	3,34,72	3,87,30	+52,58 Nil

## **Notes and Comments -**

## Revenue (Voted)

- (i) The expenditure exceeded the grant by ₹ 92,85.82 lakh (actual excess : ₹ 92,85,82,017); the excess requires regularisation.
- (ii) In view of excess in the grant, supplementary provision of ₹ 1,83,65.96 lakh proved insufficient and surrender of ₹ 2,07,97.56 lakh proved injudicious.
- (iii) Excess occurred mainly under:

Head		Total grant	Actual expenditure (₹ in lakh)	Excess (+) Saving (-)
3454	Census Surveys and Statistics			
01	Census			
800	Other Expenditure			

### Non Plan

1. 004 Honararia Enumerators/Supervisors

S 3,83.21 3,83.21 7,31.69 +3,48.48

Creation of fund through supplementary provision obtained in March 2016 was stated to be required for providing Honoraria to Enumerators / Supervisors under Census. Reasons for excess have not been intimated (July 2016).

Н	ead		Total grant	Actual expenditure (₹ in lakh)	Excess (+) Saving (-)		
2	2235	Social Security and Welfare					
	01	Rehabilitation					
	202	Other Rehabilitation Schemes					
Non I	Plan						
2.	023	Setting up of Relief Camps in the District of other Bangladeshi enclaves in India for relifrom the Indian Enclaves in Bangladesh (Control of the Indian Enclaves)	nabilitation of returnees				
		S 6,36.51	6,36.51	10,00.00	+3,63.49		
Creation of fund through supplementary provision obtained in March 2016 was stated to be required for providing fund to the sub-head. Reasons for excess have not been intimated (July 2016).  2055 Police  00							
	109	District Police					
Non I							
3.	013	Siliguri Police Commissionerate [HP] O 53,25.39 R (-) 1,11.59	52,13.80	57,80.60	+5,66.80		
	111	Railway Police					
Non I	Plan						
4.	005	Railway Police-Kharagpur G.R.P. [HP] O 21,88.10 R (-) 9.98	21,78.12	22,75.44	+97.32		
	800	Other Expenditure					
Non I	Plan						
5.	015	Deployment of Police and Other Forces for	r conducting Elections [	HP]			
		$ \begin{array}{ccc} O & & 3,02.00 \\ R & & 17,52.77 \end{array} $	20,54.77	1,76,40.10	+1,55,85.33		

Reasons for Enhancement / reduction of fund by way of re-appropriation / surrender and final excess in the above sub-heads have not been intimated (July 2016).

	Head			Total grant	Actual expenditure (₹ in lakh)	Excess (+) Saving (-)
	2055	Police				
	00					
	109	District Po	lice			
No	n Plan					
6.	006	Directorate	e of Security [HP]			
		O	10,74.83	10,74.83	21,53.42	+10,78.59
	115	Modernisa	tion of Police Force			
7.				AN & XII TH PLAN) (State Share) (OCASPS) [HP]		
		O	10,00.00	10,00.00	10,93.78	+93.78
	800	Other Expe	enditure			
No	n Plan					
8.	001	Establishm	ent Charges payable	to Other Governments [HP]		
		O	0.85	0.85	14,88.41	+14,87.56
	2059	Public Wo	orks			
	01	Office Buil	ldings			
	051	Construction	on			
No	n Plan					
9.	018	Police - Ot	hers [HP]			
		O	2,99.15	2,99.15	3,84.42	+85.27
	3454	Census Su	rveys and Statistics			
	01	Census				
	800	Other Expe	enditure			
No	n Plan					
10.	005	Census Est	tablishment-2011 [CI	Ξ]		
		O	50.47	50.47	2,87.82	+2,37.35

Reasons for excess in the above sub-heads have not been intimated (July 2016).

Head	Total grant	Actual expenditure	Excess (+) Saving (-)	
		(₹ in lakh)		

2055 Police

00

109 District Police

### Non Plan

11. 001 West Bengal Police [HP]

Supplementary provision in March 2016 was stated to be required for providing additional provision for meeting up establishment charges of West Bengal Police. Reasons for enhancement of fund by way of re-appropriation and final excess have not been intimated (July 2016).

(iv) Excess mentioned above was partly off-set by saving mainly under:

Head			Actual expenditure (₹ in lakh)	Excess (+) Saving (-)					
2055	Police								
00									
003	Education and Training								
Non Plan									
12. 002	District Police [HP]								
	O 11,42.61 S 50.73	11,93.34	10,89.66	(-) 1,03.68					

Augmentation of fund by way of supplementary provision obtained in March 2016 was stated to be required for providing additional fund in the sub-head. Reasons for final saving have not been intimated (July 2016).

### 2015 Elections

00

102 Electoral Officers

## Non Plan

13. 001 Election Establishment [CE]

103 Preparation and Printing of Electoral rolls

### Non Plan

14. 001 Parliamentary/ Assembly Constituency [CE]

$$\begin{array}{ccc}
O & 62,34.80 \\
R & (-) 1,91.74
\end{array}$$

$$\begin{array}{cccc}
60,43.06 & 59,78.95 & (-) 64.11
\end{array}$$

105 Charges for conduct of elections to Parliament

15. 001 Lok Sabha Election [CE]

$$\left. \begin{array}{ccc}
O & 12,00.00 \\
R & (-) 11,25.79
\end{array} \right\} + 0.28$$

108 Issue of Photo Identity Cards to Voters

#### Non Plan

16. 001 Photo Identity Cards [CE]

]	Head		Total grant	Actual expenditure (₹ in lakh)	Excess (+) Saving (-)
	2055	Police			
	00				
	001	Direction and Administration			
Non	Plan				
17.	001	State Headquarters' Police [HP]			
		O 54,18.90 R (-) 9,70.05	44,48.85	46,01.50	+1,52.65
		R $(-)$ 9,70.05	11,10.03	40,01.50	1,32.03
18.	002	District Police [HP]			
		O 37,71.97 R (-) 5,58.00	22 12 07	20.72.71	() 2 41 26
		R $(-)$ 5,58.00	32,13.97	29,72.71	(-) 2,41.26
	101	Criminal Investigation and Vigilance			
	Plan				
19.	001	Criminal investigation Department (Exclu Laboratory) [HP]	ding Forensic Science		
		O 65,89.62 R (-) 1,18.59	64,71.03	56,27.56	(-) 8,43.47
		R $(-)$ 1,18.59	04,71.03	30,27.30	(-) 6,43.47
20	004	State Crime Records Bureau [HP]			
20.	004	O 6,70.06			
		R (-) 0.52	6,69.54	1,36.22	(-) 5,33.32
		·			
	104	Special Police			
Non	Plan	•			
21.	001	Eastern Frontier Rifles (West Bengal Batta	alion) [HP]		
		O 94,85.64 R (-) 5,24.43	89,61.21	89,32.08	(-) 29.13
		R $(-)$ 5,24.43 $\int$	07,01.21	07,32.00	(-) 49.13
22.	002	Raising of India Reserve Battalion (I.R. B.	attalion) [HP]		
		-			
		O 11,48.49 R $(-)$ 2,15.51	9,32.98	5,35.32	(-) 3,97.66

]	Head		Total grant	Actual expenditure (₹ in lakh)	Excess (+) Saving (-)
	108	State Headquarters Police		(\ iii iakii)	
Non	Plan				
23.	002	Public Vehicles Department (Service	e Depot) [HP]		
		O 7,36.63 R (-) 1,31.81			
		R (-) 1,31.81	6,04.82	6,32.72	+27.90
24.	010	Agency Functions of Ministry of Ho	ome Affairs relating to		
		Registration and Surveillance of For	reigners [HP]		
		O 24,67.25 R (-) 3,88.54	20,78.71	21,98.18	+1,19.47
		K (-) 3,88.54 J	20,78.71	21,70.10	±1,19.47
	109	District Police			
Non	Plan				
25.	004	Agency Function of Ministry of Hor Immigration Checkpost on Internation			
		O 25,86.65 R (-) 8,78.11	17,08.54	10,29.17	(-) 6,79.37
		(-) 8,/8.11 J	17,00.54	10,29.17	(-) 0,17.31
26.	009	Howrah Police Commissionerate [H	P]		
		O 1,17,77.11 R (-) 1,00.42			
		R (-) 1,00.42 J	1,16,76.69	1,12,25.83	(-) 4,50.86
27.	011	Commissionerate at Bidhannagar[H	P]		
		O 66,83.28			
		O 66,83.28 R (-) 12.44	66,70.84	61,01.03	(-) 5,69.81
	111	Railway Police			
Non	Plan	Ranway I once			
28.		Railway Police-Howrah G.R.P.[HP]			
20.	002	0			
		O 51,42.38 R (-) 25.09	51,17.29	48,40.85	(-) 2,76.44
		`^ <b>)</b>			
29.	003	Railway Police-Sealdah G.R.P. [HP	]		
		O 44,20.70 R (-) 13.65			
		R $(-) 13.65$	44,07.05	40,64.20	(-) 3,42.85

]	<b>Head</b> 112	Harbour Police	Total grant	Actual expenditure (₹ in lakh)	Excess (+) Saving (-)
Nor	ı Plan	110100011101100			
30.		Port Police [HP]			
		O $33,72.67$ R $(-) 16.52$	33,56.15	27,77.80	(-) 5,78.35
	113	Welfare of Police Personnel			
Non	ı Plan				
31.	001	Hospitals for State Headquarters' Po	lice [HP]		
		O 10,16.68 R (-) 2,81.73	7 24 05	7 10 17	() 16 70
		R (-) 2,81.73	7,34.95	7,18.17	(-) 16.78
	115	Modernisation of Police Force			
	Plan	STATE PLAN (ANNUAL PLAN &	& XII TH PLAN)		
32.	SP002	Policing the Megacity of Kolkata [H	P]		
		O 6,40.00			
		O 6,40.00 R 14.13	6,54.13	3,79.94	(-) 2,74.18
33. S	SP003	Forensic Science Laboratory			
		O 7,00.00 R (-) 14.13	6.05.07		( ) ( 05 07
	800	R (-) 14.13 ] Other Expenditure	6,85.87	••	(-) 6,85.87
Non	Plan	_	, D. 1 [HD]		
34.	004	Additional Police Force for Enforcer	ment Branch [HP]		
		O 31,46.64 R (-) 6,02.33	25,44.31	25,83.87	+39.56
		(-) 6,02.33			
35.	005	Cost of Police Force etc. Employed	for Cordoning Work [HP]	]	
		O 2,72.09 R (-) 36.04	2,36.05	1,86.24	(-) 49.81
		R (-) 36.04	_,- 0.00	-,~~·-	() 15.01
36.	009	Agency Functions of Ministry of Ex Passport and Emigration[HP]	ternal Affairs relating to		
		O 11,30.53	7 24 75	0.05.00	. 4 00 25
		O 11,30.53 R (-) 4,05.78	7,24.75	9,05.00	+1,80.25

Reasons for Enhancement / reduction of fund by way of re-appropriation / surrender and final excess / saving / non-utilisation of residual fund in the above sub-heads have not been intimated (July 2016).

Head		Total grant	Actual expenditure (₹ in lakh)	Excess (+) Saving (-)
2575	Other Special Areas Programm	mes		
60	Others			
800	Other Expenditure			
Plan	STATE PLAN (ANNUAL PLA	AN & XII TH PLAN)		
37. SP009	Public Health Engineering Sector Water (Central Share) (BADP)			
	$ \begin{array}{ccc} O & & 21,50.00 \\ R & & (-) 11,09.22 \end{array} $	10,40.78	10,40.78	••
	R (-) 11,09.22			
38. SP011	Health & Family Welfare Sector	r (Central Share) (BADP) [PL]		
	O 16,00.00 R (-) 1,01.01	14,98.99	14,98.99	••
39. SP013	R (-) 1,01.01 General Administration Sector C	reation of Infrastructure		
37. 31013	Facilities in Border Areas (Centr			
	O 14,00.00 R (-) 13,50.00	50.00	46.48	(-) 3.52
	R (-) 13,50.00	30.00	40.46	(-) 3.32
40. SP014	Education Sector Renovation / C (Central Share)(BADP)(PL)	Construction / Expansion of School	ols	
	O 24,00.00 R (-) 10,69.43	13,30.57	13,30.57	••
	R (-) 10,69.43			
	Reasons for reduction of fund by the sub-head at Sl. Nos. 37, 38 &			
2052	<b>Secretariat-General Services</b>			
00				
090	Secretariat			
Non Plan				
41. 001	Home Department [PL]			
	O 21,03.55	21,03.55	19,06.70	(-) 1,96.85
	Reasons for saving in the sub-l	head have not been intimated (Jul	y 2016).	
Plan	STATE PLAN (ANNUAL PL	AN & XII TH PLAN)		
42. SP007	7 Computerised Management of	Home Department Data and Rec	ord [PL]	
	O 90.00	90.00	••	(-) 90.00

Reasons for non-utilisation of entire budgeted fund have not been intimated (July 2016).

]	Head			Total grant	Actual expenditure (₹ in lakh)	Excess (+) Saving (-)
	2055	Police				
	00					
	101	Criminal In	vestigation and Vigilance			
Nor	ı Plan					
43.	002	Forensic Sc	ience Laboratory (including Ja	lpaiguri)(HP)		
		O	5,11.87	5,11.87	4,10.09	(-) 1,01.78
	104	Special Poli	ice			
Nor	ı Plan					
44.	003	Reserve Bat	ttalion (IRBttn.)-Siliguri (HP)	[HP]		
		О	20,47.82	20,47.82	18,11.69	(-) 2,36.13
	109	District Poli	ice			
Nor	n Plan					
45.	005		ated expenditure in the Naxal a urulia and Midnapur [HP]	affected districts of		
		О	41,36.49	41,36.49	38,17.58	(-) 3,18.91
	113	Welfare of I	Police Personnel			
Nor	n Plan					
46.	002	_	or District Police[HP]			
		О	9,50.74	9,50.74	7,91.21	(-) 1,59.53
	800	Other Exper	nditure			
Nor	n Plan					
47.	010		Police deployed for the perform of Home Affairs for Registrat (HP)		on	
		O	8,65.96	8,65.96	6,36.79	(-) 2,29.17
48.	012	Jurisdiction	nt of Traffic in the area of Wes [HP]	st Bengal Police		
		О	5,23.52	5,23.52	3,91.86	(-) 1,31.66
		Reasons for	saving in the above sub-heads	have not been intimated	l (July 2016).	
49.		Central Reserved	rve Police or Deployment of Central Rese	erve Police Force [HP]		
		O	3,67.93	3,67.93	••	(-) 3,67.93

Reasons for non-utilisation of entire budgeted fund in the sub-head have not been intimated (July 2016).

Head		Total grant	Actual expenditure (₹ in lakh)	Excess (+) Saving (-)				
2235	Social Security and Welfare							
60 200	Other Social Security and Welfare Programmes Other Programmes							
<b>Non Plan</b> 50. 073	n  3 Zilla Sainik Board (DF)[DF]  O 3,71.30 3,71.30 2,88.94 (-  Reasons for saving in the above sub-head have not been intimated (July 2016).							
2055 00 108 Non Plan 51. 001	Police  State Headquarters Police							
51. 001	Calcutta Police [HP] O 10,42,31.01 S 15,60.61 R (-) 96,97.54	9,60,94.08	10,02,04.61	+41,10.53				

Supplementary provision in March 2016 was stated to be required for providing additional fund for Establishment charges of Kolkata Police. Reasons for withdrawal of fund of ₹ 96,97.54 lakh by way of surrender/re-appropriation and final excess have not been intimated (July 2016).

Head				Total grant	exp	Actual enditure in lakh)	Excess (+) Saving (-)			
2059	Public Worl	ks								
01	Office Build	Office Buildings								
051	Construction	ı								
Plan	STATE PLA	AN (ANNUAL	PLAN & XII 7	TH PLAN)						
52. SP003	Minor Scher	nes [HP]								
	О	2,00.00		2,00.00		••	(-) 2,00.00			
	Reasons for non-utilisation of entire budgeted fund have not been intimated (July 2016).									

# Revenue (Charged)

- (i) The expenditure exceeded the appropriation by  $\ref{86.30}$  lakh (actual excess :  $\ref{86.30,217}$ ); excess requires regularisation.
- (ii) In view of excess in the appropriation, supplementary provision of  $\overline{\xi}$  1,26.76 lakh proved to be insufficient.

(iii) Excess occurred mainly under: Actual Excess (+) Total expenditure appropriation Saving (-) Head (₹ in lakh) 2049 Interest Payments 04 Interest on Loans and Advances from Central Government 104 Interest on Loans for Non-Plan Schemes (Charged) Non Plan 004 Interest on loans for modernisation of Police Force [HP] 53. 0 4,35.24 4.35.24 5,29.28 +94.04Reasons for excess in the above sub-head have not been intimated (July 2016). Capital (Voted) (i) The grant closed with a saving of ₹ 2,28,76.49 lakh (42.44 per cent of budget provision). Out of total saving department surrendered ₹ 1,21,30.60 lakh during the year. (ii) In view of saving of ₹ 2,28,76.49 lakh in the grant, supplementary provision of ₹ 50,00.00 lakh in March 2016 proved unnecessary. (iii) Similar saving of ₹ 1,97,67.11 lakh (44.98 per cent of budget provision) was noticed in the grant during 2014-2015. (iv) Saving occurred mainly under: Actual Excess (+) **Total grant** Head expenditure Saving (-) (₹ in lakh) 4055 Capital Outlay on Police 00 207 State Police Plan STATE PLAN (ANNUAL PLAN & XII TH PLAN) 54. SP001 Construction of different Police Stations etc. under the scheme for Modernisation of Police Force [HP] 24.30.00 O 22.99.92 19,20.32 (-)3,79.60(-) 1,30.08 R Reasons for reduction of fund by way of re-appropriation and final saving in the above sub-head have not been intimated (July 2016). 55. SP003 Civil Construction Work at Regional Forensic Science Laboratory, Jalpaiguri and Forensic Science Laboratory Head Quarters [HP] O 2,00.00 R (-) 2,00.00 Reasons for withdrawal of entire fund by way of surrender/re-appropriation have not been intimated 56. SP008 Coastal Security Scheme for Management of other Border (Excluding Indo-Pak and Indo-Bangladesh Border) (100 per cent Central Assistance Grant) 7.00.00 4.50.18 3.20.77 (-) 1,29.41 R

	Head			Total grant	Actual expenditure (₹ in lakh)	Excess (+) Saving (-)			
57.	SP010	Schemes for Modernisation of Police Force (State Share) (OCASPS) [HP]							
		O R	38,00.00 (-) 27.44	37,72.56	32,59.33	(-) 5,13.23			
<b>5</b> 0		Reasons for surrender of fund and final saving in the above sub-heads have not been intimated (July 2016).							
58.	SP013	Forensic Science Laboratory under Modernisation of Police Force (Central Share) (OCASPS) [HP]							
		O	3,50.00	3,50.00	••	(-) 3,50.00			
59.	SP014	Police Ford	cience Laboratory under Mode ce (State Share) (OCASPS) [H	IP]					
		О	1,00.00	1,00.00	••	(-) 1,00.00			
		Reasons for non-utilisation of entire funds in the above sub-heads have not been intimated (July 2016).							
60.	4059 Capital Outlay on Public Works  01 Office Buildings  051 Construction  Plan STATE PLAN (ANNUAL PLAN & XII TH PLAN)  SP009 Police - District Police [HP]								
		O R	18,00.00 3,59.36	21,59.36	16,76.52	(-) 4,82.84			
	4575	Capital Outlay on other Special Areas Programmes							
	60	Others							
	800 Other Expenditure								
61.	Plan STATE PLAN (ANNUAL PLAN & XII TH PLAN) 51. SP029 Grant from Finance Commission (FC) [PL]								
		O R (-)	79,18.00 51,33.00	27,85.00	10,30.61	(-) 17,54.39			
	Reasons for Enhancement / reduction of fund by way of re-appropriation / surrender and final saving in the above sub-heads have not been intimated (July 2016).								
62.	SP007		ds) Sector (Central Share)(BA	DP)[PL]					
		O R (-)	31,00.00	••	••	••			

Reasons for withdrawal of entire fund by way of surrender have not been intimated (July 2016).

Head			Total grant	Actual expenditure (₹ in lakh)	Excess (+) Saving (-)					
4575	Capital (	Capital Outlay on other Special Areas Programmes								
60	Others									
800	Other Ex	penditure								
Plan	Plan STATE PLAN (ANNUAL PLAN & XII TH PLAN)									
63. SP004	Social Welfare Sector (Central Share) (BADP)[PL]									
	O	53,00.00 (-) 22,36.23	30,63.77	30,63.77						
	R	(-) 22,36.23	<b>,</b>							
64. SP009	Road Sector Construction / Strengthening of Road, Bridge, Culvert, Jetty (Central Share) (BADP)[PL]									
	O	60,00.00 (-) 10,45.68	49,54.32	49,54.32	••					
	R	(-) 10,45.68	.,,e=	.5,652						
65. SP010 Power Sector- Creation of Energy Services (Central Share) (BADP)  [PL]  O										
	R	(-) 1,74.80	_,,	_,,	•					
66. SP014	Share) (B	are Sector- Construction of BADP)[PL]  10,00.00  (-) 5,00.00	of Market Complex (Central 5,00.00	5,00.00						
Reasons for reduction of fund by way of re-appropriation / surrender based on actual expenditure in the above sub-heads have not been intimated (July 2016).										
4055	4055 Capital Outlay on Police									
00										
207	207 State Police									
Plan	Plan STATE PLAN (ANNUAL PLAN & XII TH PLAN)									
67. SP009 Schemes for Modernisation of Police Force (Central Share) (OCASPS) [HP]										
	0	58,75.00	58,75.00	39,68.30	(-) 19,06.70					

# **Grant No. 27 HOME**

**Total grant** 

Excess (+)

Actual

Head		Total grant	expenditure (₹ in lakh)	Saving (-)
4059	Capital Outlay on Public Works			
01	Office Buildings			
051	Construction			
	STATE PLAN (ANNUAL PLAN Police State Head Quarters Polic	•		
	O 12,00.00	12,00.00	9,78.29	(-) 2,21.71
69. SP074	Grant from Finance Commission (I	FC)[HP]		
	O 63,25.00	63,25.00	25,86.66	(-) 37,38.34
	Reasons for saving in the above so	ub-heads have not been intim	ated (July 2016).	
<b>4055</b> 00	Capital Outlay on Police			
210	Research, Education & Training			
70. SP003	Counter Insurgency and Anti-Terr	rorism School (CIAT) [HP]		
	O 2,00.00 R (-) 21.34	178.66	0.28	(-) 1,78.38
	Reasons for reduction of fund by not been intimated (July 2016).	way of re-appropriation and	final saving in the abo	ove sub-head have
4235	Capital Outlay on Social Security	and Welfare		
<i>01</i> 201	Rehabilitation Other Rehabilitation Schemes			
Plan	STATE PLAN (ANNUAL PLAN	N & XII TH PLAN)		
71. SP007	Development of Infrastructure in to and in other Bangladeshi enclaves of returnees from the Indian Enclas S 20,00.00	in India for rehabilitation		(-)20,00.00
72. SP008	Construction of Housing in the Disother Bangladeshi enclaves in Indireturnees from the Indian Enclaves	strict of Coochbehar and in ia for rehabilitation of	<b></b> L]	(,20,00.00
	S 30,00.00	30,00.00	••	(-) 30,00.00
	Creation of fund by Supplementa development of infrastructure in India for rehabilitation of return	the district of Cooch Behar	and in other Bangla	deshi Enclaves in

utilisation of entire budgeted fund in the above cases have not been intimated (July 2016).

India for rehabilitation of returnees from the Indian enclaves in Bangladesh. Reasons for non-

# **Grant No. 27 HOME**

(v) Saving mentioned above was partly counter-balanced by excess mainly under: Excess (+) **Total grant** Actual expenditure Saving (-) Head (₹ in lakh) 4216 Capital Outlay on Housing 01 Government Residential Buildings 107 Police Housing Plan STATE PLAN (ANNUAL PLAN & XII TH PLAN) 73. SP001 Schemes of the Police Housing Construction of Residential Buildings in respect of ongoing projects [HP] O 4,00.00 4.30.25 25.01.27 +20,71.02 30.25 R Reasons for enhancement of fund by way of re-appropriation and final excess in the above sub-head have not been intimated (July 2016). 4055 Capital Outlay on Police 00 215 Coastal Security Plan STATE PLAN (ANNUAL PLAN & XII TH PLAN) 74. SP016 Coastal Security Scheme for Management of other Border (Ex. Indo-Pak & Indo-Bangladesh Border) [HP] R 1,11.80 1,11.80 1,11.80 4059 Capital Outlay on Public Works 01 Office Buildings 051 Construction Plan STATE PLAN (ANNUAL PLAN & XII TH PLAN) 75. SP059 Security related expenditure in the Naxal affected districts of Bankura, Purulia, Purba and Paschim Midnapore (HP) 99.83 R 99.83 99.83 Reasons for creation of fund by way of re-appropriation on the basis of actual expenditure have not been intimated (July 2016). 76. SP077 Incomplete works of 13th Finance Commission funded by the State (FC) [HP] 20,40.00 +20,40.00Reasons for incurring expenditure without budget provision in the sub-head have not been intimated

(July 2016).

# **Grant No. 27 HOME**

# Capital (Charged)

- (i) Expenditure exceeded the appropriation by ₹52.58 lakh (actual excess: ₹52,58,018), the excess requires regularisation
- (ii) Excess occurred mainly under:

3,34.72

Haad	Total	Actual	Excess (+)
Head	appropriation	expenditure	Saving (-)
		(₹ in lakh)	

## 6004 Loans and Advances from the Central Government

01 Non-Plan Loans

800 Other Loans

0

## Non Plan

77. 006 Loans for other Administrative Services : Modernisation of Police Force [HP]

3,34.72

3,87.30

+52.58

Reasons for excess in the above sub-head have not been intimated (July 2016).

260

Section and Major Head	Total grant or appropriation	Actual expenditure (₹ in thousand)	Excess (+) Saving (-)		
REVENUE -					
Major Head					
2049 Interest Payments					
2216 Housing					
2251 Secretariat-Social Se	ervices				
2852 Industries					
Voted - Original 1,1: Supplementary Amount surrendered during the year (31 March 2016)  Charged - Original Supplementary Amount surrendered during the year (31 March 2016)	5,03,84 1,57,86 1,16,61,70 96,00 	91,71,80 38,84	(-) 24,89,90 23,13,76 (-) 57,16 64,62		
CAPITAL -					
Major Head					
	10 Capital Outlay on Medical and Public Health				
4216 Capital Outlay on H	ousing				
5452 Capital Outlay on T	ourism				

## Voted -

6003

Original	7,75,41,93	7,75,41,93	6,77,90,55	(-) 97,51,38
Supplementary	••	•		,,,,,,,,,,,,,,,,,,,,,,,,,,,,,,,,,,,,,,,
Amount surrendered during the year (31 March 2016)	,			6,61,52

# Charged -

harged -	_			
Original	3,00,00	3,00,00	1,04,57	(-) 1,95,43
Supplementary	[			
Amount surrendered during	,			2,54,44
the year (31 March 2016)				

# **Notes and Comments -**

**Internal Debt of the State Government** 

# Revenue (Voted)

- (i) In view of saving of ₹ 24,89.90 lakh in the grant (21.35 per cent of total budget provision), supplementary provision of ₹ 1,57.86 lakh proved unnecessary.
- (ii) Out of total saving of  $\stackrel{?}{\sim}$  24,89.90 lakh the department surrendered an amount of  $\stackrel{?}{\sim}$  23,13.76 lakh during the year.

(iii) Similar persistent saving occurred in the grant during the last five years as under:

	Savings		
Year	Amount (₹in lakh)	Percentage	
2014-2015	37,51.99	30.41	
2013-2014	44,76.83	35.91	
2012-2013	30,33.71	27.28	
2011-2012	23,98.39	23.42	
2010-2011	9,01.90	10.44	

(iv) Saving occurred mainly under:

Head		Total grant	Actual expenditure (₹ in lakh)	Excess (+) Saving (-)
2216	Housing			
80	General			
001	Direction and Administration			
Non Plan				
1. 001	Housing Directorate			
	O 35,19.67			
	S 19.14	28,84.70	28,69.65	(-) 15.05
	R (-) 6,54.11			

800 Other Expenditure

## Plan STATE PLAN (ANNUAL PLAN & XII TH PLAN)

2. SP001 Work Charged Establishment

Augmentation of fund by supplementary provision obtained in March 2016 was stated to be required for additional provision for Establishment Charges. No specific reason for withdrawal of fund by way of surrender/re-appropriation and final saving has been intimated (July 2016). Similar saving was observed in the sub-heads at Sl. No. 1 and 2 during 2014-2015.

### 2852 Industries

08 Consumer Industries

600 Others

### Non Plan

004 Operation and Maintenance

## Plan STATE PLAN (ANNUAL PLAN & XII TH PLAN)

4. SP001 Improvement and Expansion of Mechanised Brick Factory at Palta

Specific reasons for reduction of fund by way of surrender and final saving in the sub-heads have not been intimated (July 2016). Similar saving occurred in the sub-heads at Sl. No. 3 and 4 during 2014-2015.

Total grant Actual Excess (+)
Head expenditure Saving (-)

(₹ in lakh)

## 2216 Housing

- 01 Government Residential Buildings
- 700 Other Housing

#### Non Plan

5. 005 Estate Management Estate Directorate

No tangible reason for reduction of fund through surrender/re-appropriation and final saving in the above sub- head has been intimated (July 2016). Similar saving was observed in the sub-head during 2014-2015.

# Revenue (Charged)

- (i) The appropriation closed with a saving of ₹57.16 lakh (59.54 per cent of budget provision).
- (ii) In view of saving of  $\stackrel{?}{\sim} 57.16$  lakh in the appropriation, surrender of  $\stackrel{?}{\sim} 64.62$  lakh proved injudicious.
- (iii) Similar persistent saving occurred in the appropriation during the last five years as under :

Savin		ıg
Year	Amount ( <b>₹</b> in lakh)	Percentage
2014-2015	65.46	51.95
2013-2014	94.57	69.54
2012-2013	7.73	24.73
2011-2012	64.59	25.33
2010-2011	68.99	21.55

(iv) Saving occurred mainly under:

** 1	Total	Actual	Excess (+)
Head	appropriation	expenditure	Saving (-)
		(₹ in lakh)	

### 2049 Interest Payments

- 01 Interest on Internal Debt
- 200 Interest on Other Internal Debts (Charged)

### Non Plan

6. 004 Other Items - Loans from Life Insurance Corporation of India [HO]

$$\begin{array}{ccc}
O & 50.00 \\
R & (-) 42.11
\end{array}$$
7.89 19.39 +11.50

7. 005 Other Items - Loans from the General Insurance Corporation of India [HO]

$$\begin{array}{ccc}
O & 46.00 \\
R & (-) 22.51
\end{array}$$
23.49
19.45
(-) 4.04

Specific reasons for reduction of fund by way of surrender and final saving/excess in the sub-heads have not been intimated (July 2016). Similar saving occurred in the sub-head at Sl. No. 7 during 2014-2015.

# Capital (Voted)

- (i) The grant closed with a saving of ₹ 97,51.38 lakh (12.58 per cent of budget provision).
- (ii) Out of saving of ₹ 97,51.38 lakh in the grant, department surrendered an amount of ₹ 6,61.52 lakh.
- (iii) Similar saving occurred in the grant during the last five years as under:

	Savin	ıg
Year	Amount (₹in lakh)	Percentage
2014-2015	45,24.55	6.53
2013-2014	1,01,91.13	15.27
2012-2013	2,58,33.49	40.27
2011-2012	4,81,38.55	81.10
2010-2011	4,59,45.73	80.37

(iv) Saving occurred mainly under:

	Total grant	Actual	Excess (+)
Head	_	expenditure	Saving (-)
		(₹ in lakh)	

## 4216 Capital Outlay on Housing

- 03 Rural Housing
- 789 Special Component Plan for SC

## Plan STATE PLAN (ANNUAL PLAN & XII TH PLAN)

8. SP003 Housing Schemes for Economically Weaker Sections in rural areas for the community belonging to Scheduled Caste Population [RIDF](RIDF) [HO]

O 88,00.00 88,00.00 .. (-) 88,00.00

Reasons for non-utilisation of entire fund have not been intimated (July 2016).

## 4216 Capital Outlay on Housing

- 02 Urban Housing
- 800 Other Expenditure

## Plan STATE PLAN (ANNUAL PLAN & XII TH PLAN)

9. SP006 Replacement and Renovation of Existing Housing Estates

No specific reason for reduction of fund by way of surrender and final excess in the sub-head has been intimated (July 2016).

Head	Total	grant	Actual expenditure (₹ in lakh)	Excess (+) Saving (-)
4216	<b>Capital Outlay on Housing</b>			
02	Urban Housing			
106	Low Income Group Housing Scheme			
	STATE PLAN (ANNUAL PLAN & XII TI Construction of Houses under Low Income C Schemes			
	O 1,00.00	0.12		() 0.12
	O 1,00.00 R (-) 99.87	0.13	••	(-) 0.13
4216	Capital Outlay on Housing  Urban Housing			
	Middle Income Group Housing Scheme			
Plan	STATE PLAN (ANNUAL PLAN & XII TI Construction of Houses under Middle Income Schemes			
	O 1,00.00 R (-) 72.34	27.66	7.81	(-) 19.85
105	Rental Housing Scheme			
	STATE PLAN (ANNUAL PLAN & XII TI Rental Housing Scheme for Working Women		nt	
	O 8,00.00 R (-) 3,44.96	4,55.04	4,48.64	(-) 6.40

Head		Total grant	Actual expenditure (₹ in lakh)	Excess (+) Saving (-)		
5452	Capital Outlay on Tourism					
01	Tourist Infrastructure	Tourist Infrastructure				
102	Tourist Accommodation					
Plan	STATE PLAN (ANNUAL PLA	AN & XII TH PLAN)				
13. SP001	Construction of Motel					
	O 20,00.00	12.55.50	11.01.42	( ) 1 ( 4 15		
	O 20,00.00 R (-) 6,44.42	13,55.58	11,91.43	(-) 1,64.15		

No tangible reason for reduction of fund through surrender/re-appropriation and final saving in the above sub-heads has been intimated (July 2016). Similar saving was observed in the sub-heads at Sl. No. 12 and 13 during 2014-2015.

## 4216 Capital Outlay on Housing

- 02 Urban Housing
- 789 Special Component Plan for SC

## Plan STATE PLAN (ANNUAL PLAN & XII TH PLAN)

14. SP003 Rental Housing Scheme for Working Women belonging to Scheduled Caste population-One Room Apartment



Reasons for withdrawal of entire budget provision by way of re-appropriation have not been intimated (July 2016).

(v) Excess occurred mainly under:

Total grant Actual Excess (+)
Head expenditure Saving (-)
(₹ in lakh)

#### 4216 Capital Outlay on Housing

- 02 Urban Housing
- 105 Rental Housing Scheme

#### Plan STATE PLAN (ANNUAL PLAN & XII TH PLAN)

15. SP001 Construction of Houses under Rental Housing schemes for State Government Employees

800 Other Expenditure

#### Plan STATE PLAN (ANNUAL PLAN & XII TH PLAN)

16. SP003 Administrative Improvement (a) Construction of Office-cum Residential Complex for Field Officers

- 03 Rural Housing
- 103 Housing Scheme for Economically Weaker Sections of the Community

## Plan STATE PLAN (ANNUAL PLAN & XII TH PLAN)

17. SP001 Housing Scheme for Economically Weaker Sections of the Community [HO]

No specific reason for augmentation of fund by way of re-appropriation/surrender and final saving has been intimated by the department during the year. Similar saving occurred in the sub-heads during 2014-2015.

# Capital (Charged)

- (i) The appropriation closed with a saving of ₹1,95.43 lakh (65.14 per cent of budget provision).
- (ii) Out of saving of  $\overline{\xi}$  1,95.43 lakh in the appropriation, surrender of  $\overline{\xi}$  2,54.44 lakh by the department proved injudicious.
- (iii) Similar saving of ₹33.17 lakh (8.23 per cent of budget provision) and ₹66.21 lakh (22.07 per cent of budget provision) was observed in the appropriation during the year 2013-2014 and 2014-2015 respectively.

(iv) Saving occurred mainly under:

	Total	Actual	Excess (+)
Head	appropriation	expenditure	Saving (-)
		(₹ in lakh)	

# 6003 Internal Debt of the State Government

00

103 Loans from Life Insurance Corporation of India

## Non Plan

18. 002 Loans from Life Insurance Corporation of India [HO]

$$\begin{array}{ccc}
O & 2,50.00 \\
R & (-) 2,50.00
\end{array}$$
... 59.37 +59.37

Reasons for withdrawal of entire fund by way of surrender and final excess have not been intimated (July 2016).

268

# Grant No. 29 INDUSTRIAL RECONSTRUCTION

Section and Major Head		Total grant or appropriation	Actual expenditure (₹ in thousand)	Excess (+) Saving (-)			
REVE	NUE -						
Major	Head						
2852	Industries						
3451	Secretariat-Economi	c Services					
Amo		·· }		Nil			
Charge Orig	ed -	}		Nil			
	ount surrendered during year (31 March 2016)			Nil			
CAPIT	TAL -						
Major	Head						
4858	Capital Outlay on E	Engineering Industries					
4860	Capital Outlay on Co	onsumer Industries					
4875	Capital Outlay on Ot	ther Industries					
4885	Other Capital Outlay	y on Industries and Miner	als				
6004	Loans and Advances	from the Central Govern	ment				
6858	Loans for Engineerin	ng Industries					
6860	<b>Loans for Consumer</b>	Industries					
Voted							
Orig		. }	••	. Nil			
Amo	olementary ount surrendered during rear (31 March 2016)	<b></b> J		Nil			
<b>Charg</b> Orig		]		Nil			
	plementary	. }					
	Amount surrendered during the year (31 March 2016)						

## **Notes and Comments -**

- (i)The Industrial Reconstruction Department (Grant no. 29) and The Public Enterprises Department (Grant No.44) have been merged and a new department bearing Grant No. 67 has been created under name and style Public Enterprises and Industrial Reconstruction vide notification No. 849-Home (Cons)-05/2014 dated 15.10.2014 following amendment in the West Bengal Rules of Business vide Notification No. 841-Home (Cons)R2R(Cons)-05/14dated14.10.2014.
- (ii) No budget provision either through original/ supplementary budget under Revenue (Voted)/(Charged) and Capital (Voted)/(Charged) was provided under the grant during 2015-16. Accordingly, no expenditure was incurred in the grant.

# Grant No. 30 INFORMATION AND CULTURAL AFFAIRS (All Voted)

Section and Major Head		Total grant	Actual expenditure	Excess (+) Saving (-)
			(₹ in thousand)	
REVE	NUE -			
Major	Head			
2059	Public Works			
2202	<b>General Education</b>			
2205	Art and Culture			
2220	Information and Publicity			
2235	Social Security and Welfare			
2250	Other Social Services			
2251	Secretariat-Social Services			
<b>Voted</b> Orig	ginal 2,56,24,55	2,72,39,04	4 2,59,22,54	(-) 13,16,50
Amo	plementary 16,14,49 J bunt surrendered during year (31 March 2016)			Nil

# **CAPITAL** -

# **Major Head**

4059	Capital	Outlay on	<b>Public</b>	Works

4202 Capital Outlay on Education, Sports, Art and Culture

4220 Capital Outlay on Information and Publicity

6220 Loans for Information and Publicity

6875 Loans for other Industries

## Voted -

Original	62,59,60	62,87,71	24,34,37	(-) 38,53,34
Supplementary	28,11			
Amount surrendered during	5			Nil
the year (31 March 2016)				1111

## **Notes and Comments -**

# Revenue (Voted)

(i) Though the overall saving of ₹ 13,16.50 lakh (4.83 per cent) in the grant did not exceed 5.00 per cent of total budget provision, some remarkable variations between budget provisions and expenditures were noticed in following sub-heads during the year.

(ii) Saving occurred mainly under:

	(ii) Saving occurred mainly under .	Actual	Excess (+)				
Head	Total grant	expenditure (₹ in lakh)	Saving (-)				
2205	Art and Culture						
00							
102	Promotion of Arts and Culture						
Plan	STATE PLAN (ANNUAL PLAN & XII TH PLAN)	STATE PLAN (ANNUAL PLAN & XII TH PLAN)					
1. SP018	Repair and Renovation/Regeneration of Rabindra Bhavans	(State Share) [IC]					
	$ \begin{array}{ccc} O & 7,00.00 \\ R & (-) 4,67.60 \end{array} $ 2,32.40	1,76.75	(-) 55.65				
2. SP021	Training, Workshop, Seminar, Symposium etc [IC]						
	$ \begin{array}{ccc} O & 1,60.00 \\ R & (-) 90.22 \end{array} $ 69.78	37.48	(-) 32.30				
Plan	Other Expenditure  STATE PLAN (ANNUAL PLAN & XII TH PLAN)  Construction and Renovation of Public Halls [IC]  O 7,00.00  R 1,23.76  8,23.76	6,02.73	(-) 2,21.03				
60	Information and Publicity  Others  Information Centres						
Non Plan							
4. 001	Offices at Head Quarters [IC]						
	$ \begin{array}{ccc} O & & 14,78.48 \\ R & & 21.00 \end{array} $ 14,99.48	12,89.19	(-) 2,10.29				
5. 002	District and Sub-Division Offices [IC]						
	$ \begin{array}{ccc} O & & 21,27.90 \\ R & & 50.61 \end{array} $ 21,78.51	18,76.06	(-) 3,02.45				

Head		Total grant	Actual expenditure (₹ in lakh)	Excess (+) Saving (-)			
110 Non Plan	Publications						
6. 001	Publications [IC]  O	1,55.88	75.42	(-) 80.46			
	Reasons for enhancement/reduction of funds by way of re-appropriation and final saving in the above sub-heads have not been intimated (July 2016).						
01	Information and Publicity  Films  Other Expenditure						
Non Plan							
7. 010	Modernisation of Studios / Laboratorie O 86.08	s [IC] 86.08		(-) 86.08			
	Reasons for non-utilisation of entire but 2016).	dgeted fund in the above su	ub-head have not beer	n intimated (July			
00	Art and Culture						
Plan	Archaeology  STATE PLAN (ANNUAL PLAN & Y  Grants-in-aid to West Bengal Heritage						
	O 1,32.60 R $(-)$ 41.35	91.25	••	(-) 91.25			

Head			Total grant	Actual expenditure (₹ in lakh)	Excess (+) Saving (-)	
800	Other Expe	enditure				
Plan	STATE PL	AN (ANNUAL PLA	AN & XII TH PLAN)			
9. SP031	Setting up o	of Kolkata Kala Kend	ra at Rawdon Square [IC]			
	O R	1,00.00 } (-) 99.76 }	0.24		(-) 0.24	
01	Information Films Other Expe	on and Publicity				
			AN & XII TH PLAN)			
10. SP002		tion of Studios/Labor	atories [IC]			
	R	1,00.00 (-) 84.97	15.03	•	(-) 15.03	
	Reasons for reduction of funds and non-utilisation of residual funds in the above sub-heads have not been intimated (July 2016).					
2205 00	Art and Co	ulture				
103	Archaeolog	ΣV				
Plan	STATE PI		AN & XII TH PLAN) 1 (FC) [IC]			
	О	25,00.00	25,00.00	1,02.77	(-) 23,97.23	
107	Museums					
	Plan STATE PLAN (ANNUAL PLAN & XII TH PLAN)					
12. SP002	State Archa O	aeological Museum []	_	1.07.14	( ) 05.53	
		2,04.87	2,04.87	1,07.14	(-) 97.73	
	Reasons for saving in the above sub-heads have not been intimated (July 2016).					

Head	Tota			Excess (+) Saving (-)	
2220	Information and Publicity				
60	Others				
101	Advertising and Visual Publicity				
Non Plan					
13. 001	Advertising, Sales and Publicity Expenses [	IC]			
	O 36,22.37				
	S 10,09.54 }	46,07.91	41,61.76	(-) 4,46.15	
	R (-) 24.00				

Supplementary provision in March 2016 under the sub-head was stated to be required for providing additional fund for Advertising, Sales and Publicity Expenses. Reasons for further reduction of fund through re-appropriation / surrender and final saving have not been intimated (July 2016).

#### 2205 Art and Culture

00

102 Promotion of Arts and Culture

## Non Plan

14. 020 Rabindra Cultural Institutions [IC]

Supplementary provision in March 2016 under the sub-head was stated to be required for providing additional fund for establishment charges. Reasons for further reduction of fund by  $\stackrel{?}{\checkmark}$  3.54 lakh through re-appropriation / surrender and final saving have not been intimated (July 2016).

(iii) Saving mentioned above was partly counter-balanced by excess as under :

Head			Total grant	Actual expenditure (₹ in lakh)	Excess (+) Saving (-)
2205	Art and Cu	llture			
00					
800	Other Exper	nditure			
Plan	STATE PL	AN (ANNUAL PLAN &	& XII TH PLAN)		
15. SP047	Bangla San	geet Mela [IC]			
	O R	1,50.00 2,82.77	4,32.77	4,32.77	
	Reasons for intimated (Ju		by ₹ 2,82.77 lakh basec	on actual expenditure	have not been
2205	Art and Cu	llture			
00					
102	Promotion of	of Arts and Culture			
		AN (ANNUAL PLAN &			
16. SP019	_	3	Mancha, Kolkata (State S	Share) [IC]	
	O R	25.00 2,17.05	2,42.05	1,66.75	(-) 75.30
	Other Expen				
		AN (ANNUAL PLAN & drama, music etc.,) [IC]	& XII TH PLAN)		
17. 51 007	O O				
	R	3,00.00 1,48.95	4,48.95	3,97.65	(-) 51.30
18. SP051	Fairs & Fes	tivals [IC]			
	0	10,00.00	20,13.83	23,71.15	+3,57.32
	R	10,13.83		•	,

	Head			Total grant	Actual expenditure (₹ in lakh)	Excess (+) Saving (-)
19.	SP057	Lok Pra	sar Prakalpa [IC]			
		O R	50,00.00 } (-) 8,35.00 }	41,65.00	64,09.53	+22,44.53

Reasons for enhancement/reduction of funds by way of re-appropriation and final saving/excess in the above sub-heads have not been intimated (July 2016).

## 2220 Information and Publicity

60 Others

106 Field Publicity

#### Plan STATE PLAN (ANNUAL PLAN & XII TH PLAN)

20. SP011 Implementation of Awareness Raising Action Plan [ARAP]

O 5,89.50 5,89.50 13,08.85 +7,19.35

Reasons for excess have not been intimated (July 2016).

#### 2205 Art and Culture

00

102 Promotion of Arts and Culture

## Plan CENTRAL SECTOR (NEW SCHEMES)

21. CN003 Repair and Renovation / Regeneration of Rabindra Bhavans (Central Share)(Other)[IC]

**..** 4,46.50 +4,46.50

Reasons for incurring expenditure without budget provision in the sub-head have not been intimated (July 2016).

## Capital (Voted)

- (i) As the overall expenditure in the grant was much below the original budget provision, supplementary provision obtained in March 2016 by ₹ 28.11 lakh proved to be unnecessary.
- (ii) No portion of saving of ₹ 38,53.34 lakh (61.28 per cent of total budget provision) was surrendered by the department during the year.
- (iii) Similar saving of ₹ 22,13.42 lakh (41.03 per cent) and ₹ 66,43.20 lakh (72.61 per cent) was noticed in the grant during 2013-2014 and 2014-2015 respectively.
- (iv) Saving occurred mainly under:

Head	Total grant	Actual expenditure (₹ in lakh)	Excess (+) Saving (-)
4202	Capital Outlay on Education, Sports, Art and Culture		
04	Art and Culture		

## Plan STATE PLAN (ANNUAL PLAN & XII TH PLAN)

22. SP002 Setting up of West Bengal Tele Academy

800 Other Expenditure

As the expenditure in the sub-head did not reach even upto the original budget provision, further enhancement of ₹ 4,64.40 lakh by way of re-appropriation proved unnecessary. Reasons for final saving have not been intimated (July 2016).

#### 4220 Capital Outlay on Information and Publicity

01 Films

190 Investments in Public Sector and Other Undertakings

## Plan STATE PLAN (ANNUAL PLAN & XII TH PLAN)

23. SP003 Centenary Buildings[IC]

O 3,00.00 .. (-) 3,00.00

60 Others

101 Buildings

## Plan STATE PLAN (ANNUAL PLAN & XII TH PLAN)

24. SP006 Construction of New Floors and Renovation of Technicians Studio-I [IC]

O 1,00.00 1,00.00 .. (-) 1,00.00

Reasons for non-utilisation of entire budgeted fund in the above sub-heads have not been intimated (July 2016).

Head		Total grant	Actual expenditure (₹ in lakh)	Excess (+) Saving (-)
4220	Capital Outlay on In	formation and Publicity		
01	Films			
200	Other Buildings			
Plan	STATE PLAN (ANN	UAL PLAN & XII TH PLAN)		
25. SP002	Development of Integ			
	O 24,00.00 R (-) 7,65.44	16,34.56		(-) 16,34.56
	intimated (July 2016).	of fund and non-utilisation of residual fi	und in the above sub-head	have not been
	Others	formation and Publicity		
	Buildings			
Plan	STATE PLAN (ANN	UAL PLAN & XII TH PLAN) fice building in District [IC]		
	O 10,00.00	10,00.00	2,13.53	(-) 7,86.47
	Reasons for saving in	the above sub-head have not been intin	nated (July 2016).	

278

# Grant No.31 INFORMATION TECHNOLOGY & ELECTRONICS (All Voted)

Section and Major Head		Total grant	Actual expenditure (₹ in thousand)	Excess (+) Saving (-)
<b>REVENUE -</b>				
Major Head				
2251 Secretariat-S	ocial Services			
Voted -	_			
Original	1,52,73,91	1,72,94,41	1,70,69,30	(-) 2,25,11
Supplementary	20,20,50			
Amount surrendered du the year (31 March 201	- C			26,01,64

## **CAPITAL** -

# **Major Head**

4070 Capital Outlay on other Administrative Services

4859 Capital Outlay on Telecommunication and Electronic Industries

6859 Loans for Telecommunication and Electronic Industries

Voted -

Original	13,00,00	13,00,00	11,00,00	(-) 2,00,00
Supplementary	<b></b> J			
Amount surrendered during				2,00,00
the year (31 March 2016)				, ,

## **Notes and Comments -**

# Revenue (Voted)

- (i) Though the grant closed with a saving of ₹ 2,25.11 lakh (1.30 per cent of budget provision) which is less than 5.00 per cent, some remarkable variation is noticed in some sub-heads during the year.
- (ii) In view of saving of  $\stackrel{?}{\stackrel{?}{$\sim}} 2,25.11$  lakh, supplementary provision of  $\stackrel{?}{\stackrel{?}{$\sim}} 20,20.50$  lakh in March 2016 proved excessive and surrender of  $\stackrel{?}{\stackrel{?}{$\sim}} 26,01.64$  lakh proved to be injudicious.

## **Grant No.31 INFORMATION TECHNOLOGY & ELECTRONICS**

(iii) Saving occurred mainly under:

	Total grant	Actual	Excess (+)
Head		expenditure	Saving (-)
		(₹ in lakh)	

#### 2251 Secretariat-Social Services

00

090 Secretariat

## Plan STATE PLAN (ANNUAL PLAN & XII TH PLAN)

1. SP003 Computerisation of Govt. Work

Augmentation of fund by supplementary provision obtained in March 2016 was stated to be required for providing additional fund for Computerization of Government Work. Reasons for surrender and final saving in the sub-head have not been intimated (July 2016).

## 2251 Secretariat-Social Services

00

090 Secretariat

## Plan STATE PLAN (ANNUAL PLAN & XII TH PLAN)

2. SP005 Promotion of Information Technology based industries

O 91,00.00  
S 2,00.00  
R (-) 13,98.61 
$$79,01.39$$
 77,01.39 (-) 2,00.00

Augmentation of fund by supplementary provision obtained in March 2016 was stated to be required for providing additional fund for Promotion of Information Technology based industries. Reasons for surrender and final saving in the sub-head have not been intimated (July 2016).

3. SP006 Development of IT culture in the state through IT literacy programme in Schools, Colleges & other educational Institutions

$$\begin{array}{ccc}
O & 3,00.00 \\
R & (-)3,00.00
\end{array}$$

789 Special Component Plan for SC

## Plan STATE PLAN (ANNUAL PLAN & XII TH PLAN

4 SP 002 National E-Governance Action Plan

O 6,00.00 R (-) 6,00,00 
$$\cdot$$
 ...

796 Tribal Areas Sub-Plan

## Plan STATE PLAN (ANNUAL PLAN & XII TH PLAN

5. SP 001 National E-Governance Action Plan

$$\begin{array}{ccc}
O & 1,50.00 \\
R & (-) 1,50,.00
\end{array}$$

Reasons for withdrawal of entire budget provision through surrender in the above sub-heads have not been intimated (July 2016).

## **Grant No.31 INFORMATION TECHNOLOGY & ELECTRONICS**

(iv) Excess occurred mainly under:

Head		Total grant	Actual expenditure (₹ in lakh)	Excess (+) Saving (-)
2251	Secretariat-Social Services			
00				
090	Secretariat			
Plan	STATE PLAN (ANNUAL PLA	AN & XII TH PLAN)		
. SP010	Arrangement for Video-conference Network connection with District			
	O $10,00.00$ S $12,29.71$	22,29.71	39,29.89	+17,00.18

Enhancement of fund by supplementary provision obtained in March 2016 was required for computerization for Video conference with District Head quarters, Network connection with Districts. Reasons for final excess have not been intimated (July 2016).

## 2251 Secretariat-Social Services

00

6.

090 Secretariat

# Plan STATE PLAN (ANNUAL PLAN & XII TH PLAN)

7. SP008 E-Governance and Citizen - Government interface (IT)

O 8,00.00 8,00.00 22,60.40 +14,60.40

Reasons for excess in the above sub-head have not been intimated (July 2016).

# **Grant No.31 INFORMATION TECHNOLOGY & ELECTRONICS**

# Capital (Voted)

(i) The grant closed with a saving of ₹ 2,00.00 lakh (15.38 per cent of total budget provision). Entire	saving
was surrendered by the department during year.	

(ii) Saving occurred mainly under:

Head	Total grant	Actual expenditure	Excess (+) Saving (-)
		(₹ in lakh)	

8. 4070 Capital Outlay on other Administrative Services

00

800 Other Expenditure

Plan STATE PLAN (ANNUAL PLAN & XII TH PLAN)

SP003 Fire Protection Works

O 2,00.00 R (-) 2,00.00 
$$\cdot$$
 ...

Reasons for withdrawal of entire budget provision through surrender in the above sub-head have not been intimated (July 2016).

		Total grant or appropriation	Actual expenditure (₹ in thousand)	Excess (+) Saving (-)
REVEN	NUE -		( The thousand)	
Major	Head			
2049	<b>Interest Payments</b>			
2250	Other Social Services			
2700	Major Irrigation			
2701	Medium Irrigation			
2711	Flood Control and Drainage			
3451	Secretariat-Economic Services			
Voted -	_			
Origi	1	6,19,97,49	5,46,61,30	(-) 73,36,19
	_			.,
	unt surrendered during ear (31 March 2016)			Nil
Charged -				
Origi	}	94,39,44	87,83,29	(-) 6,56,15
	olementary 3,97,70 Journal surrendered during			Nil
	year (31 March 2016)			
CAPIT	AL -			
Major 1	Head			
4700	Capital Outlay on Major Irrigatio	n		
4701	Capital Outlay on Medium Irrigat	tion		
4702	<b>Capital Outlay on Minor Irrigatio</b>	n		
4711	<b>Capital Outlay on Flood Control I</b>	Projects		
6004	<b>Loans and Advances from the Cer</b>	ntral Government		
Voted -				
Origi		20,72,47,00	8,69,48,97	(-) 12,02,98,03
•				
	unt surrendered during ear (31 March 2016)			Nil
Charge	rd -			
Origi	}	80,10	41,23	(-) 38,87
	ount surrendered during			Nil
	year (31 March 2016)			

The expenditure in the appropriation excludes  $\stackrel{?}{\underset{?}{?}}$  25.00 thousand (actual  $\stackrel{?}{\underset{?}{?}}$  25,000) met out of Contingency Fund sanctioned in March 2016 but remained un-recouped till the close of the year.

#### **Notes and Comments -**

## Revenue (Voted)

(i)In view of saving of ₹ 73,36.19 lakh (11.83 per cent of total budget provision) in the grant, supplementary provision of ₹ 25,98.46 lakh in March 2016 proved to be unnecessary.

- (ii) No portion of saving of ₹73,36.19 lakh was surrendered by the department during the year.
- (iii) Similar saving occurred in the grant during the last five years as under:

	Savir	ng
Year	Amount (₹ in lakh)	Percentage
2014-2015	2,83,55.88	35.60
2013-2014	2,25,65.13	30.00
2012-2013	1,92,09.65	28.25
2011-2012	81,75.76	14.11
2010-2011	25,96.98	5.13

(iv) Saving occurred mainly under:

( )	U	,		Actual	Excess (+)
Head			Total grant	expenditure	Saving (-)
				(₹ in lakh)	

## 2711 Flood Control and Drainage

01 Flood Control

001 Direction and Administration

#### Non Plan

1. 001 General Administration [IW]

Additional Provision by supplementary grants in March 2016 was required for establishment charges. Further enhancement of fund by ₹ 14,91.01 lakh in the sub-head was made by re-appropriation. Reasons for final saving have not been made (July 2016).

## 2711 Flood Control and Drainage

01 Flood Control

001 Direction and Administration

## Plan STATE PLAN (ANNUAL PLAN & XII TH PLAN)

2. SP002 Maintenance Expenditure in Flood Control Sector [IW]

Additional provision of ₹ 3,83.71 lakh by supplementary grant in March 2016 was required in the subhead for Maintenance Expenditure in Flood Control Sector. Reasons for reduction of fund by appropriation and final saving have not been intimated (July 2016).

I	Head		Total grant	Actual expenditure (₹ in lakh)	Excess (+) Saving (-)
	2700	Major Irrigation			
	01	Mayurakshi Reservoir Project			
	001	Direction and Administration			
Non	Plan				
3.	001	Regular Establishment [IW]			
		O $26,95.55$ R $1,44.03$	28,39.58	24,98.64	(-) 3,40.94
		R 1,44.03 J			
	02	Kangsabati Reservoir Project			
	001	Direction and administration			
Non	Plan				
4.	001	Regular Establishment			
		O 32,87.48 R 1,06.38	33,93.86	28,75.97	(-) 5,17.89
		R 1,06.38 J			, ,
	03	Damodar Valley Project			
	001	Direction and Administration			
Non	Plan				
5.		Direction & Administration [IW]			
		O 54,87.29	55,05.42	52,47.84	(-) 2,57.58
		R $18.13 \int$	33,03.42	32,47.04	
		Maintenance and Repairs			
	Plan	Other Maintenance Expenditure [IW]			
6.	001				
		O 20,41.85 $R$ (-) 2,27.67	18,14.18	18,05.49	(-) 8.69
	04	Teesta Barrage Project (Commercial)			
	001	Direction and Administration			
	Plan	Dagular Establishment [W]			
7.	001	Regular Establishment [IW]			
		O 44,92.43 R 98.51	45,90.94	38,72.41	(-) 7,18.53
		· · · · · · J			

Head		Total grant	Actual expenditure (₹ in lakh)	Excess (+) Saving (-)
80	General			
001	Direction and Administration			
Plan	STATE PLAN (ANNUAL PLAN &	x XII TH PLAN)		
8. SP001	Maintenance Expenditure in Irrigation	n Sector [IW]		
	O 13,50.00 R (-) 1,60.90	11,89.10	11,54.68	(-) 34.42
Plan	Medium Irrigation  General  Direction and Administration  STATE PLAN (ANNUAL PLAN & Computerisation of Different Offices  O 1,50.00  R (-) 3.26		24.17	(-) 1,22.57
2711	Flood Control and Drainage			
01	Flood Control			
052	Machinery and Equipment			
Non Plan				
10. 001	Machinery and Equipment (IW)			
	O 2,20.42 $R$ (-) 1,52.20	68.22	67.85	(-) 0.37
03	R (-) 1,52.20 ]  Drainage			
103	Civil Works			
Non Plan	Dusing as and Mariestics Cales III	W/1		
11. 007	Drainage and Navigation Schemes [TO 30,52.00] R (-) 10,96.58	W] 19,55.42	19,07.45	(-) 47.97

Reasons for enhancement/reduction of fund to/ from the above sub-heads by way of re-appropriation and final saving have not been intimated (July 2016). Similar saving was observed in the sub-heads at  $S1\ No.\ 3,\ 4,\ 5\ \&\ 7\ during\ 2014-2015.$ 

Head			Total grant	Actual expenditure (₹ in lakh)	Excess (+) Saving (-)
2700	Major Irri	igation			
05	Subarnare	kha Barrage Project (Comme	rcial)		
001	Direction a	and Administration			
Non Plan	ı				
12. 00	Regular Es	stablishment [IW]			
	О	3,31.19	3,31.19	1,59.78	(-) 1,71.41
2701	Medium I	rrigation			
80	General				
001	Direction a	and Administration			
Plan	STATE PI	LAN (ANNUAL PLAN & X	II TH PLAN)		
13. SP010	Work Char Irrigation S	rged Establishment Cost of I& Sector	xW Department under		
	О	22,04.00	22,04.00	18,43.57	(-) 3,60.43
003	Survey and	1 Investigation			
Non Plan	ı				
14. 003	3 Establishm	ent charges of Investigation a	and Planning Offices		
	0	9,49.10	9,49.10	7,84.61	(-) 1,64.49

Hea	ad			Total grant	Actual expenditure (₹ in lakh)	Excess (+) Saving (-)
27	11	Flood Cont	rol and Drainage			
ć	80	General				
0	04	Research				
			AN (ANNUAL PLAN & XII			
15. SP0	003	Model Expe	riment and Study of Flood Proeas.	oblems in Trams-		
		0	1,20.00	1,20.00	22.00	(-) 98.00
			saving in the above sub-head in the sub-heads at Sl. No. 12 of			nilar saving
27	01	Medium Ir	rigation			
ć	80	General				
7	99	Suspense				
Non Pl	an					
16. 0	001	Cash Settler	ment Suspense Accounts [IW]			
		O	4,70.00	4,70.00	••	(-) 4,70.00
27	11	Flood Cont	rol and Drainage			
(	01	Flood Contr	rol			
7	99	Suspense				
Non Pl						
17. 0	001		ment Suspense Account			
	0.2	0	1,45.00	1,45.00	••	(-) 1,45.00
	03	Drainage				
	99	Suspense				
<b>Non Pl</b> 18. 0		Cash Settler	ment Suspense Accounts			
10.	,01	O O	2,29.62	2,29.62		(-) 2,29.62
			non-utilisation of entire budg		sub-heads have not	

(v) Saving mentioned above was partly counter-balanced by excess as under :

Head	I		Total grant	Actual expenditure (₹ in lakh)	Excess (+) Saving (-)		
270	1 Medium	Irrigation					
0.5	3 Medium I	rrigation-(Commercial)	)				
10	7 Other Irri	Other Irrigation Scheme in K.C.					
Non Pla	n						
19. 00	1 Irrigation	Schemes					
	O	17.89	17.89	3,42.75	+3,24.86		

# 2711 Flood Control and Drainage

01 Flood Control

103 Civil Works

## Non Plan

20. 001 Flood Control Schemes

O 29,23.27 29,23.27 30,46.09 +1,22.82

Reasons for excess in the above sub-heads have not been intimated (July 2016).

(vi) Suspense: The expenditure under Revenue(voted) section of the grant included ₹ (+) 0.00 lakh under the head "Suspense". The minor head "Suspense" is not a final head of account. It accommodates interim transactions for which further operations (generally of payment or adjustment of value) are necessary before the transaction can be considered complete and finally accounted for. The operations in 2015-2016 under the minor head were under the subheads (1) Cash Settlement Suspense Account (2) Purchase (3) Stock and (4) Miscellaneous Works Advance.

The transactions under each of the heads are explained below:

- (1) Cash Settlement Suspense Account: The present Cash Settlement Suspense Account embraces debits for which advance payment has been made to Resources Division/Procuring Organisations for procurement of materials. This sub-head is cleared (credited) on receipt of the materials from the concerned Division/ organisation.
- **Purchase:** When materials are received from a supplier or from another division or department either for a specific work or for stock, their value is credited to "Purchase". The cost may per contra be included at once in the accounts of the works or stock when materials are transferred from Suspense "Purchase". When payment is made, the head "Purchase" is debited. The head "Purchase", therefore, shows a negative (credit) balance which indicates that the stores were received but the value thereof was not paid for.
- (3) Stock: This head is debited with all expenditures connected with acquisition of stock of materials and with manufacturing operations relating thereof. It is credited with the value of materials issued to works or sold or otherwise disposed of and the balance represents the book value of materials in stock plus the unadjusted charges, etc. connected with the manufacture.
- (4) Miscellaneous Works Advances: Accommodate (a) sales on credit, (b) expenditure incurred on deposit works in excess of deposit received (c) losses, retrenchment, errors etc. and (d) other items. The balance under this head is cleared by debit to the concerned functional major head.

The transactions during 2015-2016 under the various sub-heads under "Suspense" operated in the grant are given below :

Major Head and Detailed Units		Opening Balance Debit		Credit	Net Actuals	Closing Balance
		Debit + Credit (-)		(₹in lakh)		Debit + Credit (-)
2700 01 799	Major Irrigation Mayurakshi Reservoir Proje Suspense	ect				
Non Plan 001	Settlement of Suspense Account					
43	Suspense	+ 19.81	+ 0.00	+ 0.00	+ 0.00	+ 19.81
Total	Suspense	+ 19.81	+ 0.00	+ 0.00	+ 0.00	+ 19.81
Total		+ 17.01	+ 0.00	+ 0.00	+ 0.00	+ 17.01
02 799	Kangsabati Reservoir Proje Suspense	ct				
Non Plan 001	Settlement of Suspense Account					
43	Suspense	+ 9.28	+ 0.00	+ 0.00	+ 0.00	+ 9.28
Total		+ 9.28	+ 0.00	+ 0.00	+ 0.00	+ 9.28
Non Plan						
2701 80 799	Medium Irrigation General					
Non Plan	Suspense					
001	Cash Settlement Suspense Accounts[IW]					
50	Other Charge	+ 40.12	+ 0.00	+ 0.00	+ 0.00	+40.12
65	Cash Settlement Suspense	(-) 13,42.63	+ 0.00	+ 0.00	+ 0.00	(-)13,42.63
75	Purchase	+ 2,13.52	+ 0.00	+ 0.00	+ 0.00	+2,13.52
89	Stock	+ 30,16.62	+ 0.00	+ 0.00	+ 0.00	+30,16.62
90	Miscellaneous Works	+ 85,77.09	+ 0.00	+ 0.00	+ 0.00	+85,77.09
Total		+ 1,05,04.72	+ 0.00	+ 0.00	+ 0.00	+1,05,04.72
2711 01 799	Flood Control and Drainage Flood Control Suspense					
Non Plan						
001	Cash Settlement Suspense A				. 0.00	. (1.07
50	Other Charges	+ 61.27	+ 0.00	+ 0.00	+ 0.00	+61.27
65 75	Cash Settlement Suspense Purchase	(-) 10,04.97 (-) 57.30	+ 0.00 + 0.00	+ 0.00 + 0.00	+ 0.00 + 0.00	(-)10,04.97 (-)57.30
89	Stock	+ 21,68.12	+ 0.00	+ 0.00	+ 0.00	+21,68.12
90	Miscellaneous Works	+ 1,93.24	+ 0.00	+ 0.00	+ 0.00	+1,93.24
Total	Wilsendieous Works	+ 13,60.36	+ 0.00	+ 0.00	+ 0.00	+13,60.36
03 799	Drainage Suspense					
Non Plan 001	Cash Settlement Suspense Accounts					
50 Other Charges		+ 50.38	+ 0.00	+ 0.00	+ 0.00	+50.38
65	Cash Settlement Suspense	(-)4,35.67	+ 0.00	+ 0.00	+ 0.00	(-)4,35.67
75	Purchase	(-) 19,69.28	+ 0.00	+ 0.00	+ 0.00	(-)19,69.28
89	Stock	+10,75.48	+ 0.00	+ 0.00	+ 0.00	+10,75.48
90	Miscellaneous Works	+28,12.06	+ 0.00	+ 0.00	+ 0.00	+28,12.06
Total		+15,32.97	+ 0.00	+ 0.00	+ 0.00	+15,32.97

# Revenue (Charged)

701 Miscellaneous

Non Plan

(i) In view of saving of  $\stackrel{?}{\sim} 6,56.15$  lakh (6.95 per cent of the total budget provision) in the appropriation supplementary provision of  $\stackrel{?}{\sim} 3,97.70$  lakh proved unjustified.

(ii) No portion of saving of ₹6,56.15 lakh was surrendered by the department during the year.

(iii) Saving occurred mainly under:

	Head			Total appropriation	Actual expenditure (₹ in lakh)	Excess (+) Saving (-)
	2049	Interest Pay	ments			
	04	-	oans and Advances from	n Central Government		
	104	Interest on L	oans for Non-Plan Schei	mes (Charged)		
Noi	ı Plan					
21.	037		oans for Flood Control Prion/anti-errsion works	rojects: Loans for emergent		
		0	1,05.00	1,05.00	34.90	(-) 70.10
	60	Interest on C	ther Obligations			
	701	Miscellaneou	1S			
Nor	ı Plan					
22.	010		apital Expenditure on M Reservior Project	lajor Irrigation Schemes-		
		0	46,29.88	46,29.88	38,16.09	(-) 8,13.79
23.	011		apital Expenditure on M Reservior Project	ledium Irrigation Schemes-		
		0	2,00.00	2,00.00	1,28.05	(-) 71.95
		Reasons for sa	aving in the above sub-h	eads have not been intimated	(July 2016).	
		(iv) Excess o	ccurred mainly under:			
	Head			Total appropriation	Actual expenditure (₹ in lakh)	Excess (+) Saving (-)
	2049	Interest Pay	ments			
	60	•	ther Obligations			

24. 012 Interest on Capital Expenditure on Flood Control Schemes-Damodar Valley Project O = 41,06.86 S = 3,93.14 O = 47,99.70 O = 47,99.70

Additional provision of ₹3,93.14 lakh by supplementary grant in March 2016 was required in the sub-head for maintenance expenditure in Flood Control Sector. Reasons for final excess have not been intimated (July 2016).

# Capital (Voted)

(i) In view of saving of ₹ 12,02,98.03 lakh (58.05 per cent of total budget provision) in the supplementary provision of ₹ 68,20.00 lakh proved to be unnecessary.

(ii) No portion of saving of ₹ 12,02,98.03 lakh was surrendered by the department during the year.

(iii) Similar saving was noticed in the grant during the last five years as under :

		ζ,		, ,		
				Sa		
			Year	Amount (₹ in lakh)	Percentage	:
			2014-2015	9,52,30.23	48.00	
			2013-2014	15,15,46.23	71.39	
			2012-2013	16,06,98.67	74.47	
			2011-2012	19,20,74.19	84.27	
			2010-2011	9,95,76.72	68.25	
		(iv) Saving occurr	ed mainly under:			_
He	ead			Total grant	Actual expenditure	Excess (+) Saving (-)
4	700	Capital Outlay on	Major Irrigation		(₹ in lakh)	
7		Teesta Barrage Pro				
		Other Expenditure	J			
		STATE PLAN (AN		XII TH PLAN)		
25. SP	<b>2</b> 001	Works for Teesta B O 9,00.0 R (-) 2,47.9	00 ]	6,52.02	2,10.22	(-) 4,41.80
4	711	Capital Outlay on	Flood Control Pro	ojects		
	01	Flood Control				
		Civil Works	AINITIAT DE ANI O	VII TII DI ANI)		
		STATE PLAN (AN Scheme sanction un				
20. 51	473					
		O 46,80.0 R (-) 8,62.0	00 }	38,18.00	27,82.86	(-) 10,35.14
		Reasons for reduction have not been intimated		e above sub-heads by wa	y of re-appropriation	and final saving
4	700	Capital Outlay on	Major Irrigation			
	01	Mayurakshi Reserv	oir Project			
	800	Other Expenditure				
p	Plan	STATE PLAN (A	NNUAL PLAN &	XII TH PLAN)		
		Special Repair to M				
		O 5,34.0	00	5,34.00	1,14.39	(-) 4,19.61
	02	Kangsabati Reserve	oir Project			
	800	Other Expenditure				
		STATE PLAN (A	NNUAL PLAN &	XII TH PLAN)		
		Special Repair to K				
		O 2,41.0	_	2,41.00	57.52	(-) 1,83.48

	Head			Total grant	Actual expenditure	Excess (+) Saving (-)					
		Damodar Va Other Expend			(₹ in lakh)						
	Plan	STATE PLA	AN (ANNUAL PLAN & XII	TH PLAN)							
29.	SP001	Special Repa Project	air to Barrage & Irrigation Sys	stem of Damodar Valley							
		O	5,73.00	5,73.00	2,26.77	(-) 3,46.23					
	07	Irrigation P. (OTACA)	rigation Projects under One time Additional central Assistance OTACA)								
	001	Direction an	d Administration								
	Plan	STATE PLA	AN (ANNUAL PLAN & XII	TH PLAN)							
30.	SP001	Schemes in	Irrigation sector under OTAC	A (Central Share)							
		O	6,00.00	6,00.00	83.49	(-) 5,16.51					
31.	SP002	Schemes in	Irrigation sector under OTAC	A (State Share)							
		O	14,00.00	14,00.00	6,40.68	(-) 7,59.32					
	789	Special Com	nponent Plan for Scheduled Ca	astes							
	Plan	STATE PLA	AN (ANNUAL PLAN & XII	TH PLAN)							
32.	SP001	Schemes in	Irrigation sector under OTAC	A (Central Share)							
		O	4,80.00	4,80.00	99.88	(-) 3,80.12					
33.	SP002	Schemes in	Irrigation sector under OTAC	A (Statel Share)							
		O	11,20.00	11,20.00	2,35.65	(-) 8,84.35					
	796	Tribal Area	Sub Plan								
	Plan	STATE PLA	AN (ANNUAL PLAN & XII	TH PLAN)							
34.	SP001	Schemes in	Irrigation sector under OTAC	A (Central Share)							
		O	1,20.00	1,20.00	34.88	(-) 85.12					
35.	SP002	Schemes in	Irrigation sector under OTAC	A (State Share)							
		O	2,80.00	2,80.00	81.38	(-) 1,98.62					
	80	General									
	800	Other Expen	nditure								
	Plan	STATE PLA	AN (ANNUAL PLAN & XII	TH PLAN)							
36.			re development including spec								
		O	3,52.00	3,52.00	1,51.90	(-) 2,00.10					

Head			Total grant	Actual expenditure (₹ in lakh)	Excess (+) Saving (-)					
4701	Capital Outlay on Medium Irrigation									
04	Medium Ir	rigation-Non-Commercial								
101	Medium Ir	rigation Schemes								
Plan	STATE PI	STATE PLAN (ANNUAL PLAN & XII TH PLAN)								
37. SP006	Patloi Irrig	ation Scheme, Purulia								
	О	1,08.00	1,08.00	3.15	(-) 1,04.85					
38. SP057	Schemes u	nder NABARD-RIDF								
	O	10,00.00	10,00.00	9,17.81	(-) 82.19					
39. SP086	Liabilities irrigation s	and Land Acquisition charges of ector	of completed schemes in	ı						
	О	4,00.00	4,00.00	7.63	(-) 3,92.37					
40. SP096	Special Re	pair to Completed Medium Irri	gation Schemes							
	О	4,81.00	4,81.00	78.64	(-) 4,02.36					
41. SP097	Schemes u	nder RKVY in Medium Irrigati	ion Sector (RKVY) [IW	]						
	O	10,00.00	10,00.00	4,66.66	(-) 5,33.34					

Head		Total grant	Actual expenditure (₹ in lakh)	Excess (+) Saving (-)					
4711	Capital Outlay on Flood Co	ontrol Projects							
01	Flood Control								
001	Direction and Administration	1							
Plan	STATE PLAN (ANNUAL F	PLAN & XII TH PLAN)							
42. SP568	Schemes in Flood Control Sector under OTACA (Central Share)[IW]								
	O 31,50.00	31,50.00	12,08.03	(-) 19,41.97					
43. SP569	Schemes in Flood Control Se	ector under OTACA (State Share) [IV	V]						
	O 73,50.00	73,50.00	68,31.98	(-) 5,18.02					
103	Civil Works								
Plan	CENTRAL SECTOR ( NEV	W SCHEMES)							
44. CN002	River Management Activities	s and Works related to Border Areas							
	O 90,00.00	90,00.00	28,33.99	(-) 61,66.01					
Plan	STATE PLAN (ANNUAL P	PLAN & XII TH PLAN)							
45. SP001	North Bengal River/Flood Co Flood Control Schemes	ontrol Commission and Execution of							
	O 23,31.00	23,31.00	22,13.14	(-) 1,17.86					
46. SP455	sectors	on charges schemes in flood control							
an - 10	O 4,00.00	4,00.00	3,15.47	(-) 84.53					
47. SP548	different rivers in Murshidaba								
	O 11,34.00	11,34.00	8,54.96	(-) 2,79.04					
48. SP554	works in Hooghly & Howrah								
an	O 11,08.00	11,08.00	7,28.63	(-) 3,79.37					
49. SP555		mprovement of embankment along orks in North & South 24-Parganas							
	O 6,01.00	6,01.00	4,48.33	(-) 1,52.67					
50. SP559	Infrastructural development i Flood Control Sector	ncluding special repair to buildings i	n						
	O 9,74.00	9,74.00	5,86.22	(-) 3,87.78					
51. SP560	Critical Flood Control and River Management Works under Centrally Assisted Flood Management Programme during XIth Plan (State Share)								
	O 1,68.00	1,68.00	24.44	(-) 1,43.56					
52. SP562	2 Special Repair to Flood Damaged Infrastructures								
	O 71,42.00	71,42.00	57,26.34	(-) 14,15.66					
53. SP564	Schemes under Flood Manag (State Share) (AIBP) [IW]	gement Programme (FMP) of AIBP							
	O 1,09,50.00	1,09,50.00	35,34.18	(-) 74,15.82					

Head		Total grant	Actual expenditure	Excess (+) Saving (-)							
54. SP56:	Schemes under Floo (Central Share) (AII	d Management Programme (FMP) of AIBP BP) [IW]	(₹ in lakh)								
	O 3,28,50.00	3,28,50.00	1,08,71.37	(-) 2,19,78.63							
55. SP566	Schemes in Flood Co	ntrol Sector under Special BRGF [I W]									
	O 24,00.00	24,00.00	12,22.14	(-) 11,77.86							
56. SP570	Grant from Finance (	Commission (FC) [IW]									
	O 70,00.00	70,00.00	36,59.02	(-) 33,40.98							
789	Special Component F	Special Component Plan for SC									
Plan	STATE PLAN (ANI	NUAL PLAN & XII TH PLAN)									
57. SP002	Schemes sanctioned Sector(RIDF)	Schemes sanctioned under NABARD in Flood Control									
	O 44,72.00	44,72.00	20,50.81	(-) 24,21.19							
58. SP012	Schemes under Flood (State Share) (AIBP)	Management Programme (FMP) of AIBP [IW]									
	O 54,75.00	54,75.00	19,49.66	(-) 35,25.34							
59. SP014	Schemes in Flood Control Sector under Special BRGF [I W]										
	O 11,50.00	11,50.00	3,58.96	(-) 7,91.04							
60. SP015	Scheme in Flood Cor	trol sector under OTACA (Central Share)									
	O 25,20.00	25,20.00	7,81.52	(-) 17,38.48							
61. SP016	Scheme in Flood Cor	trol sector under OTACA (Statel Share)									
	O 58,80.00	58,80.00	24,47.98	(-) 34,32.02							
62. SP017	Grant from FInance (	Commission (FC) [IW]									
	O 50,00.00	50,00.00	32,95.78	(-) 17,04.22							
796	Tribal Areas Sub-Pla	1									
Plan	STATE PLAN (AN	NUAL PLAN & XII TH PLAN)									
63. SP002	Schemes sanctioned	under NABARD in Flood Control (RIDF)									
	O 12,48.00	12,48.00	10,74.58	(-) 1,73.42							
64. SP012	Schemes under Flood (State Share) (AIBP)	Management Programme (FMP) of AIBP [IW]		( ) 14 12 54							
	O 18,25.00	18,25.00	4,12.46	(-) 14,12.54							
65. SP013	Schemes under Flood (Central Share) (AIB	Management Programme (FMP) of AIBP P) [IW]		(-) 42,37.58							
	O 54,75.00	54,75.00	12,37.42	(-) 42,37.36							
66. SP015	5 Scheme in Flood Control sector under OTACA (Central Share)										
	O 6,30.00	6,30.00	1,87.15	(-) 4,42.85							
67. SP016	Scheme in Flood Cor	trol sector under OTACA (State Share)									
	O 14,70.00	14,70.00	4,37.55	(-) 10,32.45							

Head		Total grant	Actual expenditure	Excess (+) Saving (-)							
	Drainage Civil W. 1		(₹ in lakh)								
103	Civil Works										
	STATE PLAN (ANNUAL PLAN &	,									
68. SP057	Remodelling of the Pumping Machine Drainage Scheme in Greater Calcutta Pump House, Dist. 24 Pgs.		0								
	O 4,85.00	4,85.00	2,05.18	(-) 2,79.82							
69. SP107	Dredging of drainage channels includ machinery and equipment	ing purchase of new									
	O 65,98.00	65,98.00	51,99.76	(-) 13,98.24							
70. SP164	Construction of sluice on Drainage channel under Western Circle, Howrah, Hooghly, Midnapore										
	O 2,40.00	2,40.00	89.18	(-) 1,50.82							
71. SP231	Re-excavation of Tolly's Nullah inclu excavation and lining, Sourh 24-Parga										
	O 2,00.00	2,00.00	14.39	(-) 1,85.61							
72. SP282	Replacement of Timber Bridges on D Bridges in Howrah, Hooghly and Mid										
	O 32,89.00	32,89.00	16,13.27	(-) 16,75.73							
73. SP310	Drainage Schemes including Construction North & South 24-Parganas Distriction Greater Calcutta Drainage Circle [IW	ets under Eastern Circle and	es								
	O 10,31.00	10,31.00	7,24.50	(-) 3,06.50							
74. SP311	Re-excavation of Drainage Channels of Districts under Damodar Irrigation Ci										
	O 5,31.00	5,31.00	2,52.81	(-) 2,78.19							
75. SP312	Reconstruction of RCC Stell Bridges Pgs Districts under Metropolitan Drai		24								
	O 4,04.00	4,04.00	2,61.33	(-) 1,42.67							

Reasons for saving in the above sub-heads have not been intimated (July 2016). Similar saving was observed in the sub-heads at Sl. Nos. 41, 53, 55, 57, 64, 65 & 69 during 2014-2015.

### 4701 Capital Outlay on Medium Irrigation

**04** Medium Irrigation-Non-Commercial

101 Medium Irrigation Schemes

# Plan STATE PLAN (ANNUAL PLAN & XII TH PLAN)

76. SP098 Schemes under RKVY in Major Irrigation Sector (State Share)

S 3,40.00 1,06.63 (-) 2,33.37

Creation of fund through supplementary provision obtained in March 2016 was stated to be required for additional fund for providing state share under RKVY in major irrigation sector. Reasons for saving have not been intimated (July 2016).

	Head			Total grant	Actual expenditure (₹ in lakh)	Excess (+) Saving (-)					
	4702	Capital Ou	Capital Outlay on Minor Irrigation								
	<i>00</i> 101	Surface wat	Surface water								
	Plan	n STATE PLAN (ANNUAL PLAN & XII TH PLAN)									
77.	SP042	Schemes u	under Jalatirtha [IW]								
		S	44,85.60	44,85.60	17,12.62	(-) 27,72.98					
	789	Special Co	omponent Plan for SC								
	Plan	STATE PLAN (ANNUAL PLAN & XII TH PLAN)									
78.	SP036	Schemes u	under Jalatirtha [IW]								
		S	13,70.60	13,70.60	5,39.00	(-) 8,31.60					
	796	P6 Tribal Areas Sub-Plan									
	Plan	an STATE PLAN (ANNUAL PLAN & XII TH PLAN)									
79.	SP049	49 Schemes under Jalatirtha [IW]									
		S	3,73.80	3,73.80	1,46.47	(-) 2,27.33					
		required f		ementary provisions obtaine chemes under JALATIRTHA							
	4700	Capital	Outlay on Major Irriga	ation							
	04	Teesta B	arrage Project								
	796	Tribal A	reas Sub-Plan								
	Plan	STATE	PLAN (ANNUAL PLA	AN & XII TH PLAN)							
80.	. SP001	Works fo	or Teesta Barrage Projec	t							
		O	1,14.00	1,14.00		(-) 1,14.00					
	00	06 Major Irrigation Project under Accelerated Irrigation Benefit Programme (AIBP)									
	00	01 Direction and Administration									
	Plar	n STATE	PLAN (ANNUAL PLA	AN & XII TH PLAN)							
81.	. SP00	1 Major Ir	rigation Projects under A	AIBP (Central Share)		() (0 =0 00					
		O	60,70.00	60,70.00	••	(-) 60,70.00					

	Head			Total grant	Actual expenditure (₹ in lakh)	Excess (+) Saving (-)					
	789	Special	Component Plan for Sc	heduled Castes	(( III Iuiii)						
	Plan	STATE	E PLAN (ANNUAL PL	AN & XII TH PLAN)							
82.	SP001	Major	Irrigation Projects under	AIBP (Central Share)							
		O	36,40.00	36,40.00	••	(-) 36,40.00					
	796	Tribal .	Area Sub-Plan								
			E PLAN (ANNUAL PL	•							
83.	SP001	-	Irrigation Projects under								
		О	24,40.00	24,40.00	••	(-) 24,40.00					
	4701	Capita	l Outlay on Medium Iı	rrigation							
	04	Mediu	m Irrigation-Non-Comm	ercial							
	101	Mediu	m Irrigation Schemes								
	Plan	STATE PLAN (ANNUAL PLAN & XII TH PLAN)									
84.	SP010	Futiary	Irrigation Scheme, Pure	ulia							
		O	1,50.00	1,50.00	••	(-) 1,50.00					
	05	Mediu	m Irrigation Projects un	der AIBP							
	001	Directi	on and Administration								
			E PLAN (ANNUAL PL								
85.	SP001			der AIBP (Central Share)							
		O	3,60.00	3,60.00	••	(-) 3,60.00					
	789	Special Component Plan for Scheduled Castes									
			E PLAN (ANNUAL PL	•							
86.	SP001			der AIBP (Central Share)							
		0	2,70.00	2,70.00	<b></b>	(-) 2,70.00					
			Area Sub-Plan								
6.7		Plan STATE PLAN (ANNUAL PLAN & XII TH PLAN) P001 Medium Irrigation Projects under AIBP (Central Share)									
87.	25001			, i							
		О	2,70.00	2,70.00	••	(-) 2,70.00					

	Head			Total grant	Actual expenditure (₹ in lakh)	Excess (+) Saving (-)			
	4711	Capital Ou	tlay on Flood Control Projec	ets					
	01	Flood Cont	rol						
	001	Direction ar	nd Administration						
	Plan	STATE PL	AN (ANNUAL PLAN & XII	TH PLAN)					
88.	SP570	World Bank [IW]	Assisted Hydrology Project I	III (Central Share) (WAP	)				
		O	8,75.00	8,75.00	••	(-) 8,75.00			
89.	SP571	World Bank [IW]	Assisted Hydrology Project I	III (State Share) (WAP)					
		O	3,75.00	3,75.00	••	(-) 3,75.00			
	103	Civil Works							
	Plan	STATE PL	AN (ANNUAL PLAN & XII	TH PLAN)					
90.	SP007	Anti-erosion parganas(S)	n Schemes at different location	n in Sundarbans area,24-					
		O	2,86.00	2,86.00	••	(-) 2,86.00			
	789	Special Con	nponent Plan for SC						
	Plan	STATE PL	AN (ANNUAL PLAN & XII						
91.	SP013		der Flood Management Prograre) (AIBP) [IW]	amme (FMP) of AIBP					
			,64,25.00	1,64,25.00	••	(-) 1,64,25.00			
92.	SP018		Assisted Hydrology Project I	III (Central Share) [IW]					
	ano.	0	7,00.00	7,00.00	••	(-) 7,00.00			
93.	SP019		x Assisted Hydrology Project I	III (State Share) [IW]					
		О	3,00.00	3,00.00	••	(-) 3,00.00			
	796	Tribal Areas	s Sub-Plan						
			AN (ANNUAL PLAN & XII						
94.	SP014	Schemes in	Flood Control Sector under Sp	pecial BRGF [I W]					
		0	4,50.00	4,50.00	••	(-) 4,50.00			
95.	SP017		FInance Commission (FC) [IV	_					
0.1	CD010	0 W14 D1	20,00.00	20,00.00	••	(-) 20,00.00			
96.	SP018		Assisted Hydrology Project I						
	0.0	0	1,75.00	1,75.00	••	(-) 1,75.00			
	02		osion Projects						
	103	3 Civil Works							
			AN (ANNUAL PLAN & XII						
97.	SP011		esturine protection works in Su	_					
		O	3,00.00	3,00.00	••	(-) 3,00.00			

	Head		Total grant	Actual expenditure	Excess (+) Saving (-)
	03 103	<i>Drainage</i> Civil Works		(₹ in lakh)	
	Plan	STATE PLAN (ANNUAL F	PLAN & XII TH PLAN)		
98.	SP003	Urgent Development Works in	n Sunderbans, South & North 24-Pa	rganas [IW]	
		O 95.00	95.00	••	(-) 95.00
99.	SP257	Scheme sanction under NABA	ARD RIDF-IV		,
		O 1,00.00	1,00.00	••	(-) 1,00.00
100.	SP313		onstruction/remodelling of sluices in the condition of th	n	, , ,
		O 1,00.00	1,00.00	••	(-) 1,00.00
101.	SP316	State Share of Schemes under [Central : State= 35:65]	JNNURM Funding (JNURM) [IW]		
		O 10,00.00	10,00.00	••	(-) 10,00.00
		(July 2016).	of entire budgeted fund in the above		ot been intimated
102.	SP318	Development of assets by arch of canal banks and reiver emba	nitectural upliftment including beaut ankments	tification	
		S 2,50.00	2,50.00	••	(-) 2,50.00
			lementary provision obtained in M canal banks and river embankments 016)		
		(v) Excess occurred mainly und		Actual	Excess (+)
	Head		Total grant	expenditure	Saving (-)
		Conital Outlan on Major Inc	!	(₹ in lakh)	
		Capital Outlay on Major Irr	igation		
	80	General			
	800	Other Expenditure			
	Plan	STATE PLAN (ANNUAL PI	LAN & XII TH PLAN)		
103.	SP002	Schemes under Rural Infrastru	ecture Development Fund [IW]		
		O $85,00.00$ R $8,62.00$	93,62.00	88,03.90	(-) 5,58.10

	Total grant	Actual	Excess (+)
Head		Saving (-)	
		(₹ in lakh)	

### 4711 Capital Outlay on Flood Control Projects

- 01 Flood Control
- 103 Civil Works

### Plan STATE PLAN (ANNUAL PLAN & XII TH PLAN)

104. SP546 Improvement of Mahananda / Fulhar Embankment including provision of inspection path and construction of sluices in Malda District

Reasons for enhancement of fund in the above sub-heads by way of re-appropriation and final saving have not been intimated (July 2016).

(vi) Suspense:

No expenditure was made in Capital (Voted) grant under the head "Suspense" during the year. The head accommodates interim transaction for purchase and supply of materials for construction and maintenance works of the Public Works Department. The nature and accounting procedures of "Suspense" transactions have been explained in note (vi) under the Revenue (Voted) section of Grant No. 32 – IRRIGATION AND WATERWAYS.

The transactions under the various sub-heads of "Suspense" are given below:

Major Head and Detailed Units		Opening Balance Debit + Credit (-)	Debit Credit (₹ in lakh)		Net Actuals	Closing Balance Debit + Credit (-)	
4700	Capital Outlay on						
	Major Irrigation						
04	Teesta Barrage						
	Project						
<b>799</b>	Suspense						
Plan	State Plan (Annual						
	Plan and Eleventh						
	Plan)						
	Cash Settlement						
SP001	Suspense Accounts						
75	Purchase	+ 1,21.60	+0.00	+0.00	+ 0.00	+ 1,21.60	
Total		+ 1,21.60	+ 0.00	+ 0.00	+ 0.00	+ 1,21.60	

## Capital (Charged)

(i)	The	appropriation	exhibited	a	saving	of	₹	38.87	lakh	(48.53	per	cent	of	total	budget
pro	visio	n).													
(ii) No portion of saving of ₹38.87 lakh was surrendered by the department during the year.															

(iii) Similar saving of ₹37.32 lakh (27.83 per cent of budget provision) noticed in the appropriation during 2014-2015.

(iv) Saving occurred mainly under:

Total Actual Excess (+)
Head appropriation expenditure Saving (-)
(₹ in lakh)

### 6004 Loans and Advances from the Central Government

01 Non-Plan Loans

800 Other Loans

### Non Plan

105. 011 Loans for Irrigation, Navigation, Flood control and Drainage Projects (i) Emergent Flood Protection/Anti Erosion Works (IW)

*O* 75.00 75.00 36.47 (-) 38.53

Reasons for saving in the above sub-head have not been intimated (July 2016).

# **Grant No. 33 CORRECTIONAL ADMINISTRATION (All Voted)**

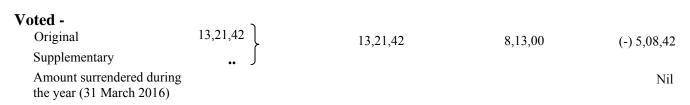
Section	and Major Head	Total grant	Actual expenditure (₹ in thousand)	Excess (+) Saving (-)
REVE Major			(v m mousand)	
2052	Secretariat-General Services			
2056	Jails			
2058	Stationery and Printing			
2059	Public Works			
Amo	)	2,01,79,30	1,93,34,10	(-) 8,45,20 Nil

## **CAPITAL** -

# **Major Head**

# 4059 Capital Outlay on Public Works

# 4216 Capital Outlay on Housing



## **Notes and Comments -**

## Revenue (Voted)

(i) Though the overall saving of ₹ 8,45.20 lakh (4.19 per cent of the budget provision) in the grant did not exceed 5.00 per cent of the total provision, considerable variation were noticed in between budget provision and expenditure in some sub-heads during the year.

(ii)saving occurred mainly under:

Head	Total grant	Actual expenditure (₹ in lakh)	Excess (+) Saving (-)

**2056 Jails** 

00

101 Jails

#### Non Plan

1. 009 Wages to the convicts sentenced under rigorous imprisonment [JL]

O 5,00.00 5,00.00 3,71.51 (-) 1,28.49

Reasons for saving in the above case have not been intimated (July 2016).

**2056 Jails** 

00

101 Jails

### Non Plan

- 2. 001 Presidency Correctional Home [JL]
  - $\begin{array}{ccc}
    O & & 19,43.76 \\
    R & & (-) 8.45
    \end{array}$   $\begin{array}{cccc}
    & & 19,35.31 & & 14,45.19 & & (-) 4,90.12
    \end{array}$

800 Other Expenditure

### Plan STATE PLAN (ANNUAL PLAN & XII TH PLAN)

3. SP002 Miscellaneous Development Works [JL]

O 14,20.00 R 3.93  $\left.\begin{array}{ccc} 14,20.00 & 9,42.17 & (-) & 4,81.76 \end{array}\right.$ 

Reasons for withdrawal / enhancement of fund by way of re-appropriation and final saving in the above sub-heads have not been intimated (July 2016). Similar saving was noticed in the sub-head at Sl. No.2 since 2013-2014 and in the sub-head at Sl. No.3 since 2011-2012.

(iii) Excess occurred mainly under:

Н	ead		Total grant	Actual expenditure (₹ in lakh)	Excess (+) Saving (-)
2	2056	Jails			
	00				
	001	Direction and Administration			
Non I	Plan				
4.	001	Superintendence [JL]			
		O 2,71.75	2.20.15	5.02.55	2 (2 (0
		R 48.42	3,20.17	5,83.77	+2,63.60

Reasons for enhancement of fund by way of re-appropriation and final excess in the sub-head have not been intimated (July 2016).

**2056** Jails

00

101 Jails

Non Plan

5. 004 Subsidiary Correctional Home [JL]

O 
$$30,12.65$$
 R  $(-) 20.03$   $29,92.62$   $32,87.55$   $+2,94.93$ 

Reasons for withdrawal of fund by way of re-appropriation and final excess in the above sub-head have not been intimated (July 2016).

# Capital (Voted)

- (i) The grant closed with a saving of ₹ 5,08.42 lakh (38.48 per cent of total budget provision).
- (ii) No portion of saving of ₹ 5,08.42 lakh was surrendered by the department during the year.

(iii) Saving occurred mainly under:

Total grant Actual Excess (+)
Head expenditure Saving (-)

(₹ in lakh)

# 4059 Capital Outlay on Public Works

- 01 Office Buildings
- 051 Construction

### Plan STATE PLAN (ANNUAL PLAN & XII TH PLAN)

6. SP010 Jails – Others [JL]

O 9,15.00 R (-) 3,63.33  $\left.\begin{array}{ccc} O & 9,15.00 \\ O & (-) & ($ 

### 4216 Capital Outlay on Housing

- 01 Government Residential Buildings
- 106 General Pool Accommodation

### Plan STATE PLAN (ANNUAL PLAN & XII TH PLAN)

7. SP028 Construction of Quarters / Barracks for Officers and Staff in

Different Jails [JL]

Reasons for withdrawal of fund by way of re-appropriation and final saving in the above sub-heads have not been intimated (July 2016).

(iv) Excess occurred mainly under:

Head			Total grant	Actual expenditure (₹ in lakh)	Excess (+) Saving (-)
4059	Capital Out	tlay on Public Works			
60	Other Buildings				
051	Construction				
		AN (ANNUAL PLAN & XII  n of Correctional Home	I TH PLAN)		
	R	5,19.40	5,19.40	3,88.99	(-) 1,30.41

Reasons for creation of fund by way of re-appropriation and final saving in the above case have not been intimated (July 2016).

\_\_\_\_

Section and Major Head		Total grant or appropriation	Actual expenditure ( <b>₹</b> in thousand)	Excess (+) Saving (-)
REVE				
Major	Head			
2014	<b>Administration of Justice</b>			
2029	Land Revenue			
2052	Secretariat-General Services			
2059	Public Works			
2070	Other Administrative Services	S		
2216	Housing			
2235	Social Security and Welfare			
3454	Census Surveys and Statistics			
	·			
Voted - Original 4,70,50,32 Supplementary 3,61,68		4,74,12,00	3,92,52,20	(-) 81,59,80
	unt surrendered during ear (31 March 2016)			Nil
Charged - Original 99,82,80 Supplementary 6,16,57 Amount surrendered during		1,05,99,37	98,18,31	(-) 7,81,06 Nil
CAPIT	year (31 March 2016)			
Major				
4059 4216	Capital Outlay on Public Wor Capital Outlay on Housing	rks		
Voted Origi	• • • • • • • • • • • • • • • • • • •	94,59,85	43,99,20	(-) 50,60,65
•	inal 76,50,00 elementary 18,09,85	77,07,03	73,77,40	(-) 30,00,03 Nil
	unt surrendered during			1411

the year (31 March 2016)

# **Notes and Comments -**

# Revenue (Voted)

- (i) In view of saving of  $\stackrel{?}{\stackrel{?}{$\sim}}$  81,59.80 lakh (17.21 per cent of total provision), supplementary provision of  $\stackrel{?}{\stackrel{?}{$\sim}}$  3,61.68 lakh proved unjustified.
- (ii) No portion of saving of ₹81,59.80 lakh was surrendered by the department during the year.
- (iii) Similar persistent saving was noticed in the grant during the last five years as under :

	Saving	
Year	Amount (₹ in lakh)	Percentage
2014-2015	1,38,36.04	27.43
2013-2014	1,02,65.32	22.70
2012-2013	93,90.65	21.27
2011-2012	89,12.18	21.99
2010-2011	44,53.07	12.66

(iv) Saving occurred mainly under: Actual Excess (+) **Total grant** expenditure Saving (-) Head (₹ in lakh) 2014 Administration of Justice 00 105 Civil and Session Courts Non Plan 016 Establishment of Court Manager under the Grant from Finance 1. Commission [JD] 1,17.03 1,17.03 16.00 (-) 1,01.03 Creation of fund by supplementary provision obtained in March 2016 was stated to be required for providing additional fund for Establishment charges. Reasons for final saving in the above sub-head have not been intimated (July 2016). 2059 Public Works 01 Office Buildings 051 Construction Non Plan 023 Maintenance of Heritage Court Buildings under the Recommendation of 13th Finance Commission (13th FC) [JD] O 5,99.50 5,99.50 (-)5,99.502070 Other Administrative Services 00 003 Training Non Plan 007 Support to State Judicial Academy under the Recommendation of 3. 13th Finance Commission (13th FC) [JD] O 4,12.46 4,12.46 (-)4,12.46

]	Head			Total grant	Actual expenditure (₹ in lakh)	Excess (+) Saving (-)	
	2235	Social Secu	rity and Welfare				
	60	Other Socia	ther Social Security and Welfare Programmes				
	200	Other Progr	ammes				
Non	Plan						
4.	059		& Legal Aid under the mmission (13th FC) [JI	Recommendation of 13th D]			
		O	3,30.60	3,30.60	••	(-) 3,30.60	
		Reasons for intimidated (		ntire budget provision in th	ne above sub-heads	have not been	
	00		ation of Justice				
Non	Plan						
5.		Civil and Se	essions Courts				
		O 1,	,64,94.09	1,64,94.09	1,56,52.45	(-) 8,41.64	
6.	002	Process and	Serving Establishment				
		O	17,44.03	17,44.03	14,66.51	(-) 2,77.52	
7.	005		gistrates' Courts				
8.	006		74,74.73 zing Establishment of I	74,74.73 udicial Magistrates' Courts	73,04.83	(-) 1,69.90	
0.	000	0	5,28.13	5,28.13	1,58.54	(-) 3,69.59	
9.	015		ent of Fast Track Court	5,26.15	1,50.51	( ) 3,09.39	
		O	62,76.38	62,76.38	26,48.93	(-) 36,27.45	
	114	Legal Advis	sers and Counsels				
Non	Plan						
10.	003	Governmen	t Pleader and Public Pr	osecutors etc.			
		0	19,71.47	19,71.47	18,06.57	(-) 1,64.90	

Head			Total grant	Actual expenditure (₹ in lakh)	Excess (+) Saving (-)
2059	Public Worl	ks			
01	Office Build	ings			
051	Construction	1			
Plan	STATE PLA	AN (ANNUAL PLA	N & XII TH PLAN)		
11. SP001	Administration	on of Justice [JD]			
	O	11,00.00	11,00.00	7,82.63	(-) 3,17.37
2216	Housing				
01	Government	Government Residential Buildings			
700	Other Housing				
		AN (ANNUAL PLA e and Repairs of Bija	.N & XII TH PLAN) n Bhavan [JD]		
	O	3,50.00	3,50.00	1,19.77	(-) 2,30.23

Reasons for saving in the above sub-heads have not been intimated (July 2016).

(v) Excess occurred mainly under:

Head	Total grant	Actual expenditure (₹ in lakh)	Excess (+) Saving (-)
2014	Administration of Justice		
00			
800	Other Expenditure		
Non Plan			
12 006	Assistance to the Metional Huisensite of Louidian Coince		

13. 006 Assistance to the National University of Juridical Sciences

O 3,88.30 5,14.90 +2,26.60

Reasons for excess in the above case have not been intimated (July 2016).

## Revenue ( Charged )

- (i) In view of saving of  $\ref{7,81.06}$  lakh (7.37 per cent of budget provision) in the appropriation, supplementary provision of  $\ref{6,16.57}$  lakh proved unnecessary.
- (ii) No portion of saving of ₹7,81.06 lakh was surrendered by the department during the year.
- (iii) Similar saving and non-surrender of fund of  $\rat{7}14,95.11$  lakh (13.43 per cent of budget provision) and  $\rat{7}24,32.18$  lakh (21.53 per cent of budget provision) was observed in the appropriation during 2014-2015 and 2013-2014 respectively.
- (iv) Saving occurred mainly under:

	Head			Total appropriation	Actual expenditure	Excess (+) Saving (-)
					(₹ in lakh)	
	2014	Administr	ation of Justice			
	<i>00</i> 102	High Cour	t			
No	n Plan					
14.	002	Original S	ide			
		0	21,36.98	21,36.98	20,48.57	(-) 88.41
15.	003	Appellate	Side			
		0	62,56.81	62,56.81	58,64.83	(-) 3,91.98
16.	004	Circuit Ber	nch of Calcutta Hig	gh Court at Jalpaiguri		
		O	3,64.42	3,64.42	5.46	(-) 3,58.96
	113	Sheriffs an	nd Reporters			
No	n Plan					
17.	002	Reporters	(JD)			
		0	26.00	26.00	12.07	(-) 13.93
		Reasons for	r saving in the abov	ve sub-heads have not been intim	ated (July 2016).	

(v) Excess occurred mainly under:

	Total	Actual	Excess (+)
Head	appropriation	expenditure	Saving (-)
		(₹ in lakh)	

### 2014 Administration of Justice

00

102 High Court

### Non Plan

18. 001 Judges

Augmentation of fund by supplementary provision obtained in March 2016 was stated to be required for providing additional fund for Establishment charges. Reasons for final excess have not been intimated (July 2016).

# Capital (Voted)

- (i) In view of overall saving of  $\ref{thm}$  50,60.65 lakh (53.50 per cent of budget provision) in the grant, supplementary provision of  $\ref{thm}$  18,09.85 lakh proved to be unjustified.
- (ii) No portion of the saving of ₹ 50,60.65 lakh was surrendered by the department during the year.
- (iii) Similar persistent saving was observed in the grant during the last five years as under :

	Savi	ng
Year	Amount (₹ in lakh)	Percentage
2014-2015	22,59.45	28.98
2013-2014	39,31.83	57.44
2012-2013	34,46.17	56.55
2011-2012	28,42.14	54.80
2010-2011	30,39.94	80.00

(iv) Saving occurred mainly under:

Total grant Actual Excess (+)
Head expenditure Saving (-)
(₹ in lakh)

### 4216 Capital Outlay on Housing

- 01 Government Residential Buildings
- 106 General Pool Accommodation

### Plan STATE PLAN (ANNUAL PLAN & XII TH PLAN)

19. SP023 Infrastructural Facilities for Judiciary Construction of Quarters for Judicial Officers including High Court Judges (State Share) [JD]

 $\begin{array}{ccc}
O & & 5,00.00 \\
S & & 5,00.00
\end{array} \\
10,00.00 & 30.50 & (-) 9,69.50$ 

Augmentation of fund by supplementary provision obtained in March 2016 was stated to be required for providing additional fund for State Share for Construction of Quarters for Judicial Officers including High Court Judges. Reasons for saving have not been intimated (July 2016).

### 4059 Capital Outlay on Public Works

- 01 Office Buildings
- 051 Construction

### Plan STATE PLAN (ANNUAL PLAN & XII TH PLAN)

20. SP001 Administration of Justice -- High Courts

Enhancement of fund by supplementary provision obtained in March 2016 was stated to be required for providing additional fund for construction work at (i) High Court, (ii) West Bengal Judicial Academy complex and (iii) Court buildings at different places in West Bengal. Reasons for final saving have not been intimated (July 2016).

Head			Total grant	Actual expenditure (₹ in lakh)	Excess (+) Saving (-)
4059	Capital Ou	tlay on Public Works			
01	Office Build	dings			
051	Constructio	n			
	Administra	AN (ANNUAL PLAN tion of Justice - Constru olkata High Court at Ja	uction of Buildings for Circuit		
	O	5,00.00	5,00.00	••	(-) 5,00.00
	Reasons for (July 2016).		e budget provision in the abov	e sub-head have not l	been intimated
01	Office Build				
	Constructio				
			N & XII TH PLAN)  n Different Places in West		
	O	6,00.00	6,00.00	47.78	(-) 5,52.22
23. SP072		nt of Infrastructure Fac valayas (Central Share)	cilities for Judiciary including (OCASPS) [JD]		
	O	15,00.00	15,00.00	2,62.03	(-) 12,37.97
	•	atlay on Housing			
01		nt Residential Buildings			
		ol Accommodation	LO WILLIAM AND		
	Developme	AN (ANNUAL PLAN nt of Infrastructure Fac valayas (Central Share)	cilities for Judiciary including		
	O	5,00.00	5,00.00	37.40	(-) 4,62.60
	Reasons for	saving in the above su	b-heads have not been intimate	ed (July 2016).	

 $\left(v\right)$  Saving mentioned above was partly counter-balanced by excess as under :

Head		Total grant	Actual expenditure (₹ in lakh)	Excess (+) Saving (-)
4059	Capital Outlay on Public Wor	ks		
01	Office Buildings			
051	Construction			
Plan 25. SP002	STATE PLAN (ANNUAL PLA Administration of Justice Cir	•		
	O 3,00.00	3,00.00	5,57.30	+2,57.30
	Reasons for excess in the above	case have not been intimated	(July 2016).	

Section and Major Head		Total grant or appropriation	Actual expenditure (₹ in thousand)	Excess (+) Saving (-)
REVE	NUE -			
Major	· Head			
2014	<b>Administration of Justice</b>			
2210	Medical and Public Health			
2230	<b>Labour and Employment</b>			
2235	Social Security and Welfare			
2251	Secretariat-Social Services			
Amo the y Charge Orig Sup Am the CAPIT	ginal 6,82,09,78 plementary 36,62,34 pount surrendered during year (31 March 2016)  ed - ginal plementary 1,00 pount surrendered during year (31 March 2016)  TAL - Head	7,18,72,12 1,00	7,39,09,61	+20,37,49 Nil <i>Nil</i> <i>Nil</i>
4250	Capital Outlay on Other Socia	ai Services		
Amo	1	14,04,37	11,56,29	(-) 2,48,08 Nil

# **Notes and Comments -**

# Revenue (Voted)

- (i) Expenditure exceeded the grant by  $\ref{20,37.49}$  lakh (actual excess:  $\ref{20,37,48,800}$ ); the excess requires regularisation.
- (ii) In view of excess in the grant, supplementary provision of ₹ 36,62.34 lakh proved insufficient.

(iii) Excess occurred mainly under:

	Total grant	Actual	Excess (+)
Head		expenditure	Saving (-)
		(₹ in lakh)	

### 2230 Labour and Employment

- 01 Labour
- 103 General Labour Welfare

### Non Plan

1. 006 Grant to the West Bengal Tea Plantation Employees' Welfare Board [LB]

S 34,73.93 50,00.00 +15,26.07

Creation of fund by supplementary provision obtained in March 2016 was stated to be required for providing additional fund for establishment charges. Reasons for excess have not been intimated (July 2016).

### 2235 Social Security and Welfare

- 02 Social Welfare
- 800 Other Expenditure

### Non Plan

2. 009 Social Welfare Scheme for the unemployed persons [LB]

O 1,39,10.77 1,39,10.77 1,81,44.36 +42,33.59

Reasons for excess in the sub-head have not been intimated (July 2016).

Head	i		Total grant	Actual expenditure (₹ in lakh)	Excess (+) Saving (-)
223	5 Social Seco	urity and Welfare			
60	O Other Soci	ial Security and Welfare	Programmes		
20	0 Other Prog	grammes			
Pla	n STATE PI	LAN (ANNUAL PLAN	& XII TH PLAN)		
3. SP00	8 Health Inst	urance Scheme for Unor	ganised Workers		
	O	23,23.00	22 (2 (2	4- 4- 00	
	S	1,68.62	33,60.62	45,27.00	+11,66.38
	R	8,69.00	~ ~~~1~~~~~4~~~~~	in Manch 2016 mag atota	
	for providi	ng additional grants for ancement of fund by wa	g supplementary provision in Health Insurance Scheme by of re-appropriation and fi	for Unorganized worke	ers. Reasons for
	(iv) Saving	occurred mainly under		Actual	Excess (+)
Head	i		Total grant	expenditure (₹ in lakh)	Saving (-)
221	0 Medical a	nd Public Health			
0.	l Urban Hed	alth Services-Allopathy			
10	2 Employees	s State Insurance Scheme	e		
Non Pla	n				
4. 00	1 Employees	s State Insurance Scheme	e (Medical Benefit)[LB]		
	O	25,49.79	25,49.79	20,14.50	(-) 5,35.29
5. 00	2 Medical Bo	enefit Scheme			
- 00	0	10,22.05	10,22.05	8,73.98	(-) 1,48.07
6. 00		f the Rajyabima Ousadh	-	2.66.50	() 4
222	0	4,22.10	4,22.10	2,66.78	(-) 1,55.32
		nd Employment			
0.		1.4.1 * * * * * *			
		and Administration			
<b>Non Pla</b> : 7. 00	<b>n</b> 11 Labour Co	mmissioners			
7. 00	O Labour Co	11,08.88	11,08.88	9,54.17	() 1 54 71
8. 00			11,08.88 for Agricultural Labours [Ll		(-) 1,54.71
	О	27,17.58	27,17.58	24,82.82	(-) 2,34.76

	Head			Total grant	Actual expenditure (₹ in lakh)	Excess (+) Saving (-)
	2230	Labour an	nd Employment			
	01	Labour				
	101	Industrial F	Relations			
Noi	n Plan					
9.	002	Administra 1963	tion of the West Bengal S	hops and Establishment Act		
		O	3,53.44	3,53.44	2,59.56	(-) 93.88
	102	Working C	onditions and Safety			
Noi	n Plan					
10.	001	Inspection	of Factories			
		O	6,94.78	6,94.78	5,77.35	(-) 1,17.43
	02	Employmen	rt .			
	004	Research, S	Survey and Statistics			
No	n Plan					
11.	006	Udiyaman	Swanirbhar Karmasanstha	nn Prakalpa(USKP)-2008		
		O	6,32.68	6,32.68	5,43.49	(-) 89.19
		Employmer	nt Services			
12.	<b>n Plan</b> 001	Employmer	nt Exchange			
12.		O	17,00.79	17,00.79	13,20.96	(-) 3,79.83
	60		rity and Welfare l Security and Welfare Pro rammes	ogrammes		
Noi	n Plan					
13.	036	Scheme for Industrial U	Financial Assistance to thus (FAWLOI)	ne Workers in Locked out		
		O	40,44.88	40,44.88	30,50.02	(-) 9,94.86
		Reasons for final saving in the above cases have not been intimated (July 2016).				

Head		Total grant	Actual expenditure (₹ in lakh)	Excess (+) Saving (-)
2230	Labour and Employment			
01				
Plan	Direction and Administration  STATE PLAN (ANNUAL PLAN & Strengthening of Enforcement Mach		orate	
	O 1,25.00 R (-) 78.16	46.84	32.23	(-) 14.61
	R (-) $78.16$	40.04	32.23	(-) 14.01
02	Employment			
001	Direction and Administration			
Plan	STATE PLAN (ANNUAL PLAN	& XII TH PLAN)		
15. SP00	11 Extension of Employment Services			
	O 6,50.00 R (-) 81.79	5,68.21	5,02.59	(-)65.62
	R $(-)81.79$			
Plan 16. SP003 2251 00	Special Component Plan for SC  STATE PLAN (ANNUAL PLAN & Extension of Employment Services [1 O 1,00.00]  R (-) 68.80  Secretariat-Social Services  O Secretariat	•	16.02	(-) 15.18
Non Plan				
17. 013	Department of Labour [LB]			
	O 8,20.96	8,20.29	6,42.87	(-) 1,77.42
	R $(-) 0.67$			
	Reasons for withdrawal of funds by whave not been intimated (July 2016).	vay of re-appropriation and	final saving in the ab	ove sub-heads
2210	Medical and Public Health			
01	Urban Health Services-Allopathy			
102	Employees State Insurance Scheme			
Non Plan				
18. 004	Hospital cost for the Insured workers	and their families		
	O 1,20,81.18	1 20 70 10	1 11 46 24	() 0 22 24
	O 1,20,81.18 R (-) 2.00	1,20,79.18	1,11,46.34	(-) 9,32.84
	Reasons for reduction of fund by way not been intimated (July 2016).	y of re-appropriation and fi	inal saving in the abo	ve sub-head have

Head		Total grant	Actual expenditure (₹ in lakh)	Excess (+) Saving (-)
2230	Labour and Employment			
02	Employment			
004	Research, Survey and Statistics			
Plan	STATE PLAN (ANNUAL PLAN & X	II TH PLAN)		
19. SP003	Udiyaman Swanirbhar Karmasansthan P	rakalpa-2008		
	O 3,00.00 R (-) 99.00	2,01.00		(-) 2,01.00
	Reasons for reduction of fund by way of have not been intimated (July 2016).	of re-appropriation and no	on-utilisation of entire	residual fund
2230	<b>Labour and Employment</b>			
01	Labour			
101	Industrial Relations			
	STATE PLAN (ANNUAL PLAN & X	II TH PLAN)		
20. SP003	Bidi Workers' Welfare Scheme			
	O 5,00.00 R (-) 5,00.00	••	••	••
	R (-) 5,00.00			
789	Special Component Plan for SC			
	STATE PLAN (ANNUAL PLAN & X)	II TH PLAN)		
	Bidi Workers Welfare Scheme [LB]	,		
	O 1,00.00			
	O 1,00.00 R (-) 1,00.00			••
	Reasons for withdrawal of entire budgete intimated (July 2016).	ed funds by re-appropriati	on in the above cases	have not been

(ii) No portion of saving of ₹ 2,48.08 lakh was surrendered by the department during the year.

(i) In view of saving of ₹ 2,48.08 lakh (17.66 per cent of budget provision), supplementary provision of

Capital (Voted)

₹ 4.37 lakh proved to be unjustified.

(iii) Saving occurred mainly under: Actual Excess (+) **Total grant** expenditure Saving (-) Head (₹ in lakh) 4250 Capital Outlay on Other Social Services 00 201 Labour Plan STATE PLAN (ANNUAL PLAN & XII TH PLAN) 22. SP006 Construction and Renovation of Buildings under Labour Department [LB] O 12,04.37 10,50.57 (-) 1,53.80 Augmentation of fund by supplementary provision obtained in March 2016 was stated to be required for providing additional fund for construction and renovation of buildings. Reasons for final saving have not been intimated (July 2016). 4250 Capital Outlay on Other Social Services 00 201 Labour Plan STATE PLAN (ANNUAL PLAN & XII TH PLAN) 23. SP002 Model L. W. Centres and Holiday Homes O 2,00.00 2,00.00 1,05.72 (-)94.28

Reasons for final saving in the above case have not been intimated (July 2016).

Section REVE	and Major Head NUE -	Total grant or appropriation	Actual expenditure (₹ in thousand)	Excess (+) Saving (-)	
Major	Head				
2029	Land Revenue				
2049	<b>Interest Payments</b>				
2052	<b>Secretariat-General Services</b>				
2053	<b>District Administration</b>				
2059	<b>Public Works</b>				
2070	Other Administrative Service	S			
2216	Housing				
2250	Other Social Services				
2401	Crop Husbandry				
2402	<b>Soil and Water Conservation</b>				
2506	Land Reforms				
3604	Compensation and Assignmen	nts to Local Bodies a	nd Panchayati Raj Instit	tutions	
Voted Orig Supp		9,07,91,47	7,93,25,47	(-) 1,14,66,00	
	unt surrendered during ear (31 March 2016)			Nil	
<b>Chargo</b> Orig		2,50,00		(-) 2,50,00	
Amo				Nil	
4059	4059 Capital Outlay on Public Works				
5475	Capital Outlay on other General	ral Economic Service	es		
Voted -					
Orig	inal 39,03,55		20.29.11		

Original	39,03,55	47.02.55	29,38,11	() 17 65 44
Supplementary	8,00,00	47,03,55	, ,	(-) 17,65,44
Amount surrendered during	_			Nil
the year (31 March 2016)				INII

# **Notes and Comments -**

## Revenue (Voted)

<sup>(</sup>i) The grant closed with a saving of ₹ 1,14,66.00 lakh (12.63 per cent of budget provision). No portion of saving of ₹ 1,14,66.00 lakh was surrendered by the department during the year.

(ii) Similar saving remained un-surrendered during the last four years as under:

	Savin	ı <b>g</b>
Year	Amount ( ₹in lakh)	Percentage
2014-2015	3,19,47.48	28.85
2013-2014	1,84,19.01	18.67
2012-2013	2,46,34.97	23.80
2011-2012	2,00,68.08	20.44

(iii) Saving occurred mainly under:

•	(iii) Saving occurred mainly under:			
Head		Total grant	Actual expenditure	Excess (+) Saving (-)
			(₹ in lakh)	
2029	Land Revenue			
00				
102	Survey and Settlement Operations			
Non Plan				
1. 003	Settlement Operation in Connection Land Reforms Schemes	with Estate Acquisition and		
	O 5,17,72.87 R 35.88	5,18,08.75	4,60,03.91	(-) 58,04.84
2052	Secretariat-General Services			
00				
090	Secretariat			
<b>Non Plan</b> 2. 012	Department of Land & Land Reforms			
	$ \begin{array}{ccc} O & & 13,14.87 \\ R & & 13.20 \end{array} $	13,28.07	10,81.19	(-) 2,46.88
2506	Land Reforms			

00

101 Regulation of Land Holding and Tenancy

Non Plan

3. 001 Integrated Scheme on Land Reforms

Head	То	tal grant	Actual expenditure (₹ in lakh)	Excess (+) Saving (-)					
2029	Land Revenue								
00									
101	Collection Charges								
Non Plan									
4. 001	Establishment and other charges								
	O 9,77.94 R (-) 1.12	9,76.82	5,95.32	(-) 3,81.50					
	Reasons for enhancement/withdrawal of fund through re-appropriation and final saving in the above cases have not been intimated (July 2016).								
	Land Revenue								
00									
	Survey and Settlement Operations								
	STATE PLAN (ANNUAL PLAN & XII TH PLAN) Setting up of State-level Analysis, Research and Training Institute at Kalyani								
	O 1,50.00	1 50.00	<del>.</del>	(-) 1,50.00					
	Reasons for non-utilisation of entire budget provision in the above case have not been intimated (July 2016)								
2029	Land Revenue								
00									
102	Survey and Settlement Operations								
Plan STATE PLAN (ANNUAL PLAN & XII TH PLAN)									
6. SP016 Introduction of new scheme 'Nijo Griho Nijo Bhumi' [LR]									
	O 30,00.00 R (-) 5,00.00	25,00.00		(-) 25,00.00					

been intimated (July 2016).

Reasons for reduction of fund by way of re-appropriation and non-utilisation of residual fund have not

	Head	Total grant		Actual expenditure (₹ in lakh)	Excess (+) Saving (-)			
	2029	Land Rev	enue					
	00							
	001	Direction and Administration						
No	n Plan							
7.	001	Land Acquisition Establishment-Excluding Damodar Valley Corporation						
		O	37,16.56	37,16.56	30,53.41	(-) 6,63.15		
8.	003	Certificate	Establishment [LR]					
		0	7,80.45	7,80.45	5,69.19	(-) 2,11.26		
	102	Survey and	d Settlement Operations					
No	n Plan							
9.	001	Controllin	g Offices					
		0	8,53.79	8,53.79	2,58.49	(-) 5,95.30		
	103	Land Records						
	Plan	STATE PLAN (ANNUAL PLAN & XII TH PLAN)						
10.	SP001	Survey & Resurvey and Updating of Survey & Settlement Records under NLRMP (State Share) [LR]						
		O	10,00.00	10,00.00	5,26.34	(-) 4,73.66		
	105	5 Management of Ex-Zamindari Estates						
No	n Plan							
11.	002	Temporary establishment and other charges for payment of compensation/Final compensation[LR]						
		O	13,17.16	13,17.16	9,78.13	(-) 3,39.03		
	2053	3 District Administration						
	00							
	094	Other Establishments						
No	n Plan	lan						
12.	001	Sub-Divisional Establishment						
		O	50,65.06	50,65.06	48,12.32	(-) 2,52.74		

Head			Total grant	Actual expenditure (₹ in lakh)	Excess (+) Saving (-)
2070	Other Adm	ninistrative Servi	ces		
00					
112	Rent Contro	ol			
Non Plan					
13. 001	Headquarte	ers and District Est	tablishment		
	O	5,97.17	5,97.17	4,87.60	(-) 1,09.57
	Reasons for	saving in the above	ve cases have not been intimated (.	July 2016).	
	(iv) Saving	mentioned above	was partly counter-balanced by exc	cess mainly under :	
Head			Total grant	Actual expenditure (₹ in lakh)	Excess (+) Saving (-)
2059	Public Wor	rks			
01	Office Build	dings			
051	Constructio	n			
Plan	STATE PL	AN (ANNUAL P	PLAN & XII TH PLAN)		
14. SP002	Land Rever	nue (LR)			
	O R	8,00.00 5,00.00	13,00.00	11,16.07	(-) 1,83.93

Head			Total grant	Actual expenditure (₹ in lakh)	Excess (+) Saving (-)
2053	B District	Administration			
00	)				
093	B District E	Establishments			
Non Plan	1				
15. 001	1 General l	Establishment			
	O R	1,10,12.78 (-) 4.53	1,10,08.25	1,15,19.96	+5,11.71
00	been intin  Land Re	nated (July 2016). venue	nd through re-appropriation and fina	al excess in the abo	eve case have not
	B Land Red				
			LAN & XII TH PLAN) d Records Management Centres und	er	
10. 22 33	NLRMP	(State Share) [LR]	S		
	O	6,00.00	6,00.00	11,95.90	+5,95.90
3604	l Compen Raj Insti		ents to Local Bodies and Panchaya	ati	
00	)				
200	Other Mi	scellaneous Compen	sations and Assignments		
Non Plan					
17. 001		_	nsion in Lieu of Resumed Land [LR]		
	О	0.02	0.02	3,40.00	+3,39.98
	Reasons f	for excess in the above	ve cases have not been intimated (Jul	y 2016).	

Revenue ( Charged )

(i) Entire budget provision of  $\ref{2,50.00}$  lakh was un-utilised and not surrendered by the department during the year.

(ii) Saving occurred mainly under:

Head			Total appropriation	Actual expenditure (₹ in lakh)	Excess (+) Saving (-)
2049	Interest I	Payments			
60	Interest o	n Other Obligations			
701	Miscellan	eous			
Non Plan					
18. 001	Interest of	n Compensation Mo	ney Payable to Land-holders [LI	R]	
	0	50.00	50.00	••	(-) 50.00
19. 005	Other iter	ns [LR]			
	0	50.00	50.00		(-) 50.00

### 2049 Interest Payments

- 01 Interest on Internal Debt
- 305 Management of Debt (Charged)

#### Non Plan

20. 004 Payment of Management Charges of Compensation Bonds [LR]

O 1,50.00 1,50.00 .. (-) 1,50.00

Reasons for non-utilisation of entire budget provision in the above cases have not been intimated (July 2016).

### Capital(Voted)

- (i) Out of total saving of ₹ 17,65.44 lakh (37.53 per cent of total budget provision) in the grant, the department surrendered nothing during the year.
- (ii) In view of final saving of ₹ 17,65.44 lakh in the grant, supplementary provision of ₹ 8,00.00 lakh proved unnecessary.

(iii) Saving occurred mainly under:

Head		Total grant	Actual expenditure (₹ in lakh)	Excess (+) Saving (-)
4059	Capital Outlay on Public Works			
01	Office Buildings			

### Plan STATE PLAN (ANNUAL PLAN & XII TH PLAN)

21. SP004 Land Revenue - Others [LR]

051 Construction

Augmentation of fund through supplementary provision obtained in March 2016 was stated to be required for providing state share for construction. Reasons for final saving have not been intimated (July 2016).

### Grant No. 37 LAW (All Voted)

Section and Major Head	Total grant	Actual expenditure (₹ in thousand)	Excess (+) Saving (-)
REVENUE -			
Major Head			
2052 Secretariat-General Services			

Voted -

Original 7,08,18 7,69,88 5,15,91 (-) 2,53,97 Supplementary 61,70 Amount surrendered during the year (31 March 2016)

Notes and Comments - Revenue ( Voted )

- (i) In view of saving of ₹2,53.97 lakh (32.99 per cent of the grant), supplementary provision of ₹61.70 lakh proved to be unjustified.
- (ii) No portion of the saving of  $\stackrel{?}{\stackrel{?}{\stackrel{?}{?}}}$  2,53.97 lakh was surrendered by the department during the year. Similar saving occurred in the grant during the last five years as under :

		Savin	ıg	
	Year	Amount (₹ in lakh)	Percentage	
20	14-2015	1,01.22	13.61	
20	13-2014	2,67.32	36.31	
20	12-2013	1,13.67	19.22	
20	11-2012	2,41.39	38.04	
20	10-2011	1,28.59	24.12	
(iii) Saving occurred	mainly under:	Total grant	Actual	Excess (+)
Head			expenditure (₹ in lakh)	Saving (-)

2052 Secretariat-General Services

00

090 Secretariat

Non Plan

1. 010 Law Department

O 7,08.18 S 7,69.88 5,15.91 (-) 2,53.97

Augmentation of fund by supplementary provision obtained in March 2016 was stated to be required for establishment charges. Reasons for final saving have not been intimated (July 2016).

\_\_\_\_\_

### Grant No. 38 MINORITY AFFAIRS AND MADRASAH EDUCATION (All Voted)

Section and Major Head		Total grant	Actual expenditure	Excess (+) Saving (-)
REVE	NUE -		(₹ in thousand)	
Major	Head			
2052	<b>Secretariat-General Services</b>			
2202	<b>General Education</b>			
2204	<b>Sports and Youth Services</b>			
2225	Welfare of Scheduled Castes, Sc Other Backward Classes and M	,		
2235	Social Security and Welfare			
2250	Other Social Services			
2251	Secretariat-Social Services			
2515	Other Rural Development Programment	rammes		
Amo		15,29,52,33	13,73,17,71	(-) 1,56,34,62 Nil

#### **CAPITAL** -

### **Major Head**

- 4202 Capital Outlay on Education, Sports, Art and Culture
- 4235 Capital Outlay on Social Security and Welfare
- 4250 Capital Outlay on Other Social Services

#### Voted -

Original	14,27,50,00	14,27,50,00	4,42,08,95	(-) 9,85,41,05
Supplementary	. }			
Amount surrendered dur	ing			Nil
the year (31 March 2016)	)			

### **Notes and Comments -**

### Revenue (Voted)

- (i) In view of overall saving of ₹ 1,56,34.62 lakh (10.22 per cent of budget provision) in the grant, supplementary provision of ₹ 50.00 lakh proved unnecessary.
- (ii) No portion of the saving of ₹ 1,56,34.62 lakh was surrendered by the department during the year.
- (iii) Similar saving of ₹ 1,73,37.80 lakh (11.68 per cent of total budget provision) was noticed in the grant during 2014-2015.

	(iv) Saving o	occurred mainly under:			
Head			Total grant	Actual expenditure (₹ in lakh)	Excess (+) Saving (-)
2202	General Ed	ucation			
02	Secondary I	Education			
001	Direction an	nd Administration			
Non Plan					
1. 006	Payment of	Service Charges to Bank	s [MD]		
	O	2,46.44	2,46.44	••	(-) 2,46.44
110	Assistance t	o Non-Government Seco	ndary Schools		
Plan	STATE PL	AN (ANNUAL PLAN &	x XII TH PLAN)		
2. SP012	Improvement [MD]	nt of Libraries, Reading F	Rooms in Secondary Schools	3	
	O	2,00.00	2,00.00	••	(-) 2,00.00
80	General				
107	Scholarship	S			
Plan	CENTRAL	SECTOR ( NEW SCH	EMES)		
3. CN009	Pre-matric S Communitie	Scholarship for students bes [MD]	elonging to Minority		
	O 3,	,50,00.00	3,50,00.00	••	(-) 3,50,00.00
2235	Social Security and Welfare				
02	Social Welfa	are			
200	Other Progra	ammes			
Plan	STATE PL	AN (ANNUAL PLAN &	x XII TH PLAN)		
4. SP011	Grants-in-A Wakf Prope		Estates for Development of		
	0	1,00.00	1,00.00	••	(-) 1,00.00

Head			Total grant	Actual expenditure (₹ in lakh)	Excess (+) Saving (-)
2251	Secretariat	t-Social Services			
00					
090	Secretariat				
Non P	lan				
5. 020	Minority A	ffairs and Madrasah	n Education Department [MD]		
	O	3,01.59	3,01.59	<b></b>	(-) 3,01.59
	(July 2016)		entire budget provisions in the a sation of entire budget provision		
2202	General Ed	ucation			
01	Elementary	Education			
109	Scholarships	s and Incentives			
Plan	STATE PLA	AN (ANNUAL PL	AN & XII TH PLAN)		
6. SP004	School Dres	s for Girl Students i	in Primary Schools [MD]		
	O	12,00.00	12,00.00	10,55.28	(-) 1,44.72
02	Secondary E	Education			
110	Assistance to	o Non-Government	Secondary Schools		
Non Plan					
7. 013	Assistance to	o Non-Government	Madrasah [MD]		
	O 3,	64,78.50	3,64,78.50	3,50,00.34	(-) 14,78.16
800	Other Expen	nditure			
Plan	STATE PLA	AN (ANNUAL PL	AN & XII TH PLAN)		
8. SP047	Incentives fo to Class-XII		s of High Madrasahs (from class-)	П	
	О	6,00.00	6,00.00	4,35.60	(-) 1,64.40

Head		7	Total grant	Actual expenditure (₹ in lakh)	Excess (+) Saving (-)
2235	Social Sec	urity and Welfare			
02	Social Wel	lfare			
200	Other Prog	grammes			
Plan	STATE P	LAN (ANNUAL PLAN & X	(II TH PLAN)		
9. SP016	Multi-Sect (OCASPS)	toral Development Scheme fo ) [MD]	r Minorities (State Share)		
	O	80,00.00	80,00.00	64,11.13	(-) 15,88.87
10. SP022	Integrated	Minority Development Schen	me [MD]		
	O	65,00.00	65,00.00	62,60.65	(-) 2,39.35
11. SP026	aided Mad	on of Bicycles amongst Girl S Irasah [MD]	tudents of recognised and		
	О	10,00.00	10,00.00	75.20	(-) 9,24.80
2250	Other Soc	cial Services			
00					
800	Other Exp	enditure			
Non Plan					
12. 017	Contribution	on to the Board of Wakfs, We	est Bengal [MD]		
	O	1,48,42.71	1,48,42.71	1,30,37.14	(-) 18,05.57
2515	Other Ru	ral Development Programm	ies		
00					
800	Other Exp	enditure			
Plan	STATE P	LAN (ANNUAL PLAN & X	III TH PLAN)		
		e for running Madrasha Shiksl	·		
	0	17,00.00	17,00.00	9,40.97	(-) 7,59.03

Reasons for saving in the above sub-heads have not been intimated (July 2016). Similar saving was noticed in the sub-heads at Sl. No. 7 and 8 during 2014-2015.

(v) Saving mentioned above was partly counter-balanced by the excess as under :

Head		Total grant	Actual expenditure (₹ in lakh)	Excess (+) Saving (-)
2202	<b>General Education</b>			
03	University and Higher Education			
103	Government Colleges and Institutes			
Non Plan				
14. 017	Aliah University [MD]			
	O 44,68.83	44,68.83	46,44.59	+1,75.76
2235	Social Security and Welfare			
02	Social Welfare			
200	Other Programmes			
Plan	STATE PLAN (ANNUAL PLAN &	& XII TH PLAN)		
15. SP002	Construction of Boundary Wall Surr Graveyards [MD]	ounding Muslim/Christian		
	O 35,00.00	35,00.00	88,27.07	+53,27.07
16. SP010	Grants-in-Aid to NGO's Implementi and Welfare of Minorities [MD]	ng Projects for Development		
	O 5,00.00	5,00.00	6,40.63	+1,40.63
17. SP018	Schemes for Development and Welf	are of Minorities [MD]		
	O 60,00.00	60,00.00	1,41,39.34	+81,39.34
18. SP027	Talent Support Programme for Meri	torious Minority Students [M	D]	
	O 1,00,00.00	1,00,00.00	2,41,14.09	+1,41,14.09
	Reasons for excess in the above subnoticed in the sub-head at Sl. No. 18		ated (July 2016). Simi	ilar excess was
2225	Welfare of Scheduled Castes, Sche Backward Classes and Minorities	eduled Tribes, Other		
04	Welfare of Minorities			
277	Education			
Plan	STATE PLAN (ANNUAL PLAN &	& XII TH PLAN)		
19. SP001	Scheme for providing Quality Educa Share) [SPQEM] (OCASPS) [MD]	ntion in Madarasas (Central		
			94.07	+94.07
	Reasons for incurring expenditure	without budget provision	in the above case h	nave not been

Reasons for incurring expenditure without budget provision in the above case have not been intimated (July 2016).

### Capital (Voted)

- (i) The grant closed with a saving of ₹ 9,85,41.05 lakh (69.03 per cent of budget provision).
- (ii) No portion of the saving of ₹ 9,85,41.05 lakh was surrendered by the department during the year.
- (iii) Similar persistent saving was noticed in the grant during the last five years as under :

	Savi	ing
Year	Amount (₹in lakh )	Percentage
2014-2015	2,02,23.59	23.38
2013-2014	3,12,85.81	71.43
2012-2013	1,43,83.73	65.68
2011-2012	63,86.20	65.17
2010-2011	99,14.12	93.98

(iv) Saving occurred mainly under:

	Total grant	Actual	Excess (+)
Head		expenditure	Saving (-)
		(₹ in lakh)	

- 4202 Capital Outlay on Education, Sports, Art and Culture
  - 01 General Education
- 201 Elementary Education

#### Plan STATE PLAN (ANNUAL PLAN & XII TH PLAN)

20. SP003 Construction of Administrative Buildings of the West Bengal Board of Madrasah Education [MD]

O 1,00.00 1,00.00 .. (-) 1,00.00

Hea	d	1	Fotal grant	Actual expenditure (₹ in lakh)	Excess (+) Saving (-)
423	35	Capital Outlay on Social Security and	l Welfare		
0	)2	Social Welfare			
19	90	Investments in Public Sector and Other	Undertaking		
Pla	ın	STATE PLAN (ANNUAL PLAN & X	(II TH PLAN)		
21. SP00		Investment in Scheme of Share Capital Finance Corporation [MD]	of W.B. Minorities Dev.		
		O 10,00.00	10,00.00	••	(-) 10,00.00
		Reasons for non-utilisation of entire b (July 2016).	udget provisions in the a	bove cases have not	been intimated
420	)2	Capital Outlay on Education, Sports,	Art and Culture		
0	)]	General Education			
20	)1	Elementary Education			
		STATE PLAN (ANNUAL PLAN & X Development of Aliah University [MD]			
22. 51 00	04	O 1,15,00.00	1,15,00.00	1,05,67.14	(-) 9,32.86
		1,13,00.00	1,13,00.00	1,03,07.14	(-) 9,32.80
423	35	Capital Outlay on Social Security and	l Welfare		
0	)2	Social Welfare			
80	00	Other Expenditure			
Pla	ın	STATE PLAN (ANNUAL PLAN & X	(II TH PLAN)		
23. SP00	02	Provision for Rural Infrastructure Deve Area (RIDF) (MD)	elopment in the Minorities		
		O 1,90,00.00	1,90,00.00	35,83.50	(-) 1,54,16.50
24. SP00	04	Setting up of new Educational Institution			
25 CD00	06	O 24,00.00  Multi Sectoral Development scheme t	24,00.00	16,08.31	(-) 7,91.69
25. SP00	UO	Multi-Sectoral Development scheme (OCASPS) MSDPM-Multi-Sectoral I Minorities(OCASPS) [MD] (Central States of the County of the C	Dev Prog for		
		(OCASPS) [MD] O 9,75,00.00	9,75,00.00	2,07,07.85	(-) 7,67,92.15

Head	Tot	al grant	Actual expenditure (₹ in lakh)	Excess (+) Saving (-)
4250	Capital Outlay on Other Social Services			
00				
800	Other Expenditure			
Plan	STATE PLAN (ANNUAL PLAN & XII	TH PLAN)		
26. SP005	Construction of 3rd Haj Tower in New To	wn , Kolkata [MD]		
	O 60,00.00	60,00.00	10,00.00	(-) 50,00.00
	noticed in the sub-heads at S1. Nos. 22 to 2.  (v) Excess occurred mainly under:	5 during 2014-2015. al grant	Actual	Excess (+)
Head			expenditure (₹ in lakh)	Saving (-)
4235	Capital Outlay on Social Security and W	Velfare		
02	Social Welfare			
800	Other Expenditure			
Plan	STATE PLAN (ANNUAL PLAN & XII	TH PLAN)		
27. SP007	Multi-Sectoral Development scheme for M (OCASPS) MSDPM-Multi-Sectoral Dev P (OCASPS) [MD]		16,68.83	+16,68.83
	Reasons for incurring expenditure with	out budget provision	in the above case	have not been

Reasons for incurring expenditure without budget provision in the above case have not been intimated (July 2016). Similar incidence of incurring expenditure without budget provision was noticed in the sub-head during 2014-2015.

342

Section and Major Head	l	Total grant or appropriation	Actual expenditure (₹ in thousand)	Excess (+) Saving (-)
<b>REVENUE -</b>				
Major Head				
2049 Interest Pay	ments			
2052 Secretariat-	General Services			
2215 Water Supp	oly and Sanitation			
2217 Urban Deve	lopment			
Local Bodie	on and Assignmer s and Panchayati			
Voted - Original	46,01,91,15 12,24,87,73	58,26,78,88	49,20,03,61	(-) 9,06,75,27
Supplementary Amount surrendered of the year (31March 20)	during			18,05,35,00
Charged - Original Supplementary Amount surrendered the year (31 March 2)	•	2,00,00		(-) 2,00,00 2,00,00
CAPITAL -				
<b>Major Head</b>				
4059 Capital Out	lay on Public Wor	·ks		
4215 Capital Out	lay on Water Sup	ply and Sanitation		
4217 Capital Out	lay on Urban Dev	elopment		
6217 Loans for U	rban Developmen	t		
Voted - Original Supplementary Amount surrendered of the year (31 March 20)		2,52,26,16	1,19,83,66	(-) 1,32,42,50 1,46,72,39

### **Notes and Comments -**

### Revenue (Voted)

- (i) In view of overall saving of  $\stackrel{?}{\stackrel{?}{\stackrel{?}{?}}}$  9,06,75.27 lakh (15.56 per cent of total grant), supplementary provision of  $\stackrel{?}{\stackrel{?}{\stackrel{?}{?}}}$  12,24,87.73 lakh obtained in March 2016 proved to be excessive.
- (ii) Out of overall saving of  $\stackrel{?}{\stackrel{?}{?}}$  9,06,75.27 lakh in the grant, surrender of  $\stackrel{?}{\stackrel{?}{?}}$  18,05,35.00 lakh proved injudicious.

(iii) Saving occurred mainly under:

Total grant Actual Excess (+)
Head expenditure Saving (-)

(₹ in lakh)

#### 2217 Urban Development

- 05 Other Urban Development Schemes
- 191 Assistance to Municipal Corporation

#### Non Plan

1. 025 Assistance to the ULBs as General Basic Grant as recommended by the 14th Finance Commission (14-FC) [MA]

 $\left.\begin{array}{ll}
S & 2,55,57.60 \\
R & (-)1,27,78.80
\end{array}\right\}$ 

1,27,78.80

1,27,78.80

192 Assistance to Municipalities / Municipal Councils

#### Non Plan

2. 025 Assistance to the ULBs as General Basic Grant as recommended by the 14th Finance Commission (14-FC) [MA]

 $\begin{array}{ccc}
S & & 3,79,65.84 \\
R & & (-)1,89,82.92
\end{array}$ 

1,89,82.92

1,89,82.92

193 Assistance to Nagar Panchayats/Notified Area Committees or equivalent thereof

#### Non Plan

3. 026 Assistance to the ULBs as General Basic Grants as recommended by the 14th Finance Commission (14-FC) [MA]

S 1,97.56 R (-) 98.78

98.78

98.78

Creation of fund by supplementary provision obtained in March 2016 in the above sub-heads was stated to be required for providing additional fund to the ULBs as General Basis Grants as recommended by the 14th Finance Commission interest on Finance Commission. No specific reason for surrender of funds based on actual expenditure in the above cases have been intimated (July 2016).

Head	Total	l grant	Actual expenditure (₹ in lakh)	Excess (+) Saving (-)
2217	Urban Development			
05	Other Urban Development Schemes			
191	Assistance to Municipal Corporation			
Plan	STATE PLAN (ANNUAL PLAN & XII T	H PLAN)		
4. SP062	West Bengal Urban Employment Scheme [N	MA]		
	O 78,87.05 R (-)26,04.00	52,83.05	65,85.05	+13,02.00
192	Assistance to Municipalities / Municipal Co	uncils		
Plan	STATE PLAN (ANNUAL PLAN & XII T	'H PLAN)		
5. SP016	West Bengal Urban Employment Scheme [N	MA]		
	O 1,54,39.69 R (-)1,16,09.55	38,30.14	95,50.14	+57,20.00
	Assistance to Nagar Panchayats/Notified Ar equivalent thereof  STATE PLAN (ANNUAL PLAN & XII T			
	Development of Notified Areas [MA]	,		
	$ \begin{array}{ccc} O & & 20,00.00 \\ R & & 1,01.00 \end{array} $	21,01.00	18,82.30	(-) 2,18.70
789	Special Component Plan for SC			
	STATE PLAN (ANNUAL PLAN & XII T			
7. SP025	West Bengal Urban Employment Scheme [N	ИА]		
	O 71,50.00 R (-)37,32.98	34,17.02	52,61.02	+18,44.00
Plan	Tribal Areas Sub-Plan  STATE PLAN (ANNUAL PLAN & XII T			
8. SP013	West Bengal Urban Employment Scheme [N	ИАJ		
	O 19,50.00 R (-)8,13.23	11,36.77	15,37.25	+4,00.48

Н	ead			Total grant	Actual expenditure	Excess (+) Saving (-)
	00	General Direction	n and Administration		(₹ in lakh)	3 ( )
Non I	Plan					
9.	001	Municip	oal Administration [MA	.]		
		0	9 73 88			
		R	9,73.88 (-)1,26.40	8,47.48	8,93.41	+45.93
			()1,20.10			
10.	002	Director	rate of Municipal Engin	eering [MA]		
		О	26,10.92	22.56.00	22.57.02	. 1.02
		R	26,10.92 (-)3,54.83	22,56.09	22,57.92	+1.83
				n/enhancement of funds by way s have been intimated (July 2010		priation and final
2	2217	Urban	Development			
	05		rban Development Sch			
	191	Assistan	nce to Municipal Corpo	ration		
Non I		F: 10				
11.	019		rant to the Municipal C towards Salaries of thei 4,85,00.00			
		R	(-)70,26.72	4,14,73.28	4,14,73.28	••
			awal of fund by way of	Surrender/re-appropriation base on the basis of actual staff streng		
]	Plan	STATE	PLAN (ANNUAL PL	AN & XII TH PLAN)		
12. SI	P005	sources)	to the Urban Local Bo	as-Water Supply facilities (spot dies outside CMDA		
		O R	34,00.00 (-)3,27.25	30,72.75	30,72.75	••
			,			
			cific reason for withdra liture has been intimate	wal of fund by way of surrender d (July 2016).	/re-appropriation base	d on actual
13. SI	P076		`	ssion (State Share) (OCASPS) [1	MA]	
		0	10,00.00	1,56.05	1,56.05	••
		R	(-)8,43.95			
			der of funds in the above Share under the scheme	re sub-head was stated to be made.	le due to non-receipt o	f estimated
14. SI	P077	Nationa [MA]		ssion (Central Share) (OCASPS)	)	
		O	77,50.00 (-)72,81.83	16017	1 60 17	
		R	(-)72,81.83	4,68.17	4,68.17	••
			er of funds in the abovers under the scheme	ve sub-head was stated to be r	nade due to non-rece	ipt of estimated

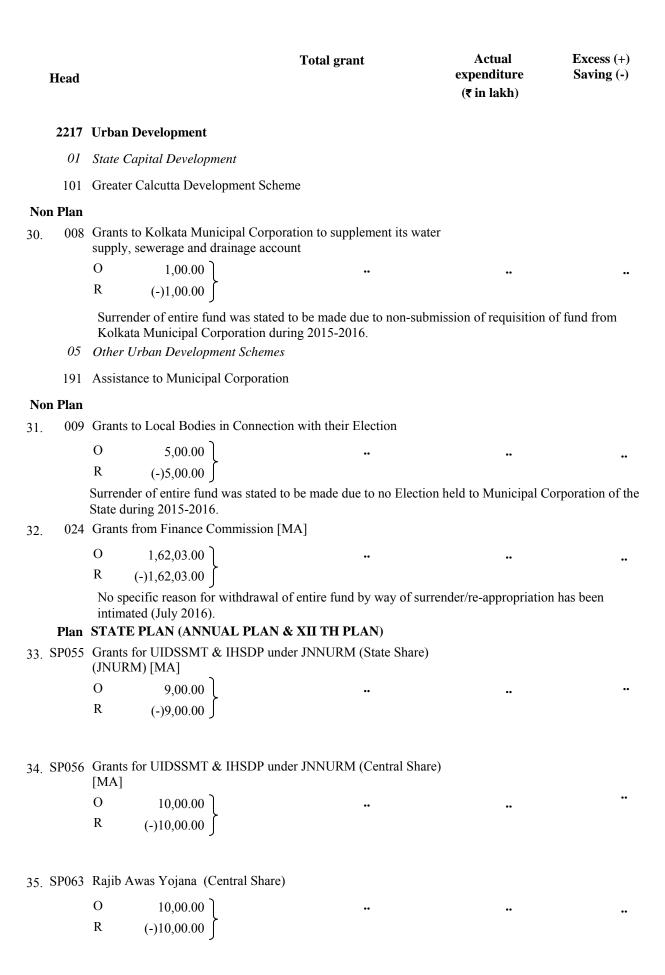
actual share under the scheme.

192 Assistance to Municipalities / Municipal Councils  Non Plan	Excess (+) Saving (-)
Non Plan	
15. 006 Grants to Bidhannagar Municipality[MA]	
O 4,15.45 R (-)3,31.87 $\left.\begin{array}{ccc} & & & & & & & & & & & & & & \\ & & & & $	
16. 007 Fixed Grant to the Municipalities towards Salaries of their	
employees  O 2,58,51.83  R (-)40,00.32  2,18,51.51  2,18,51.51	
Withdrawal of fund in the above sub-heads by way of surrender/re-appropriation be expenditure was stated to be made for payment of salaries on the basis of actual s Municipal Corporation.	
Plan STATE PLAN (ANNUAL PLAN & XII TH PLAN)	
17. SP024 National Urban Livelihood Mission (State Share) (OCASPS) [MA]	
O 18,70.00 R (-)15,64.32 $\left.\begin{array}{cccccccccccccccccccccccccccccccccccc$	••
18. SP025 National Urban Livelihood Mission (Central Share) (OCASPS) [MA]  O 1,45,00.00 R (-)1,35,82.97  9,17.03  9,17.03	
789 Special Component Plan for SC	
Plan STATE PLAN (ANNUAL PLAN & XII TH PLAN)	
19. SP029 National Urban Livelihood Mission (State Share) (OCASPS) [MA]	
O 8,80.00 R 1,41.58 1,41.58	
20. SP030 National Urban Livelihood Mission (Central Share) (OCASPS)	
[MA]	••
[MA] O $68,20.00$ R $(-)63,95.27$ $4,24.73$	of actimated
	or estimated
O $68,20.00$ R $(-)63,95.27$ $\left.\begin{array}{c} 4,24.73 \\ \end{array}$ $\left.\begin{array}{c} 4,24.73 \\ \end{array}$ Surrender of funds in the above sub-heads was stated to be made due to non-receipt of	i estimated
O 68,20.00 R 4,24.73 4,24.73  Surrender of funds in the above sub-heads was stated to be made due to non-receipt of Central Share under the schemes.	i estillated
O 68,20.00 R (-)63,95.27  Surrender of funds in the above sub-heads was stated to be made due to non-receipt of Central Share under the schemes.  796 Tribal Areas Sub-Plan	i estillated

Head		Total grant	Actual expenditure (₹ in lakh)	Excess (+) Saving (-)
22. SP017	National Urban Livelihood Mission (COCASPS)[MA]	Central Share)		
	O 18,60.00 R (-)17,44.17	1,15.83	1,15.83	••
80	General			
001	Direction and Administration			
Non Plan				
23. 003	Planning, execution and supervision o [MA]	f Municipal Development		
	O 3,59.65 R (-)1,09.37	2,50.28	2,50.28	••
191	Assistance to Municipal Corporations			
	STATE PLAN (ANNUAL PLAN &	XII TH PLAN)		
	Grants to Urban Local Bodies as per F State Finance Commission (GLB) [M.	Recommendation of Third		
	O 87,66.33 R (-)14,21.27	73,45.06	73,45.06	••
192	Assistance to Municipalities /Municip	al Councils		
Plan	STATE PLAN (ANNUAL PLAN &	XII TH PLAN)		
25. SP001	Grants to Urban Local Bodies as per F State Finance Commission (GLB) [M.			
		-		
	O 1,55,91.90 R (-)57,75.69	98,16.21	98,16.21	••
789	Special Component Plan for SC			
Plan	STATE PLAN (ANNUAL PLAN &	XII TH PLAN)		
26. SP006	Grants to Urban Local Bodies as per r Finance Commission (GLB) [MA]	ecommendation of Third S	tate	
	O 83,85.52 R (-)29,23.32	54.62.20	54 62 20	
	R $(-)29,23.32$	54,62.20	54,62.20	••

	Head	Total grant	Actual expenditure (₹ in lakh)	Excess (+) Saving (-)
	796	Tribal Areas Sub-Plan		
		STATE PLAN (ANNUAL PLAN & XII TH PLAN		
27.	SP003	Grants to Urban Local Bodies as per Recommendation State Finance Commission (GLB) [MA]	n of Third	
		O 10,41.62 R $(-)4,06.41$ 6,35.21	6,35.21	
		Withdrawal of funds in the above sub-heads by way stated to be made due to release of fund under those Department on the basis of the utilisation of the earl different ULBs.	schemes with the concurrence	e of the Finance
	3604	Compensation and Assignments to Local Bodies and Raj Institutions	nd Panchayati	
	00			
	103	Entertainment Tax		
Noi	n Plan			
28.		Grantsin-Aid to the Municipal Corporation and other	er Local	
		Bodies		
		O 1,02,90.00 R (-)15,56.64 87,33.36	87,33.36	••
		(-)15,56.64 J		
	200	Other Miscellaneous Compensations and Assignment	is .	
Nor	n Plan			
29.	034	Fixed Grants to Municipal Corporation and other Url	oan Local Bodies	
		O 2,63,12.06 R (-)2,35.84 }	2,60,76.22	
		Surrender of fund in the above sub-heads was stated	d to be made on the basis of	utilisation of funds

sanctioned earlier primarily for meeting up electricity charges payable by ULBs.



Head	Total grant	Actual expenditure (₹ in lakh)	Excess (+) Saving (-)
36. SP064	Rajib Awas Yojana (State Share)		
	O 6,20.00 ]	••	••
	O 6,20.00 R (-)6,20.00 Surrender of entire fund in the above sub-heads was stated to be	e made due to non-re	eceipt of the
37. SP070	estimated Central Share for the Municipal Corporation.  ACA for Construction of Booster Pumping Station near Layalka Road Kolkata under ACA (State Share) [MA]		
	O 1,00.00 ]	••	••
	O 1,00.00 R $(-)1,00.00$		
192	Assistance to Municipalities / Municipal Councils		
Non Plan			
38. 003	Grants to Municipalities to meet in connection with their election	n	
	O 9,20.00 R (-)9,20.00	••	••
	(-)9,20.00 J		
39. 024	Grants from Finance Commission [MA]		
	$ \begin{array}{ccc} O & 3,17,13.00 \\ R & (-)3,17,13.00 \end{array} $	••	••
	No tangible reasons for withdrawal of entire fund in the above ca	ses have been intima	ated (July 2016).
Plan	STATE PLAN (ANNUAL PLAN & XII TH PLAN)		
40. SP010	Grants to Municipalities for UIDSSMT & IHSDP under JNNUR (Central Share)	RM.	
	O 1,60,00.00 R (-)1,60,00.00		••
41. SP013	Italian Govt. Aided Liquid & Solid Waste Management in select 14 ULBs in West Bengal(EAP) [MA]	red	
	$ \begin{array}{ccc} O & 4,00.00 \\ R & (-)4,00.00 \end{array} $	••	••
	R (-)4,00.00		
42. SP014	Italian Govt Aided Liquid & Solid Waste Management in selected 14 ULBs in West Bengal (State Share)	ed	
	O 1,00.00 ]	••	
	R (-)1,00.00		

Head	Total grant	Actual expenditure (₹ in lakh)	Excess (+) Saving (-)
43. SP017	Rajib Awas Yojana (Central Share) [MA]		
	O 21,20.00 \	••	
	O 21,20.00 R (-)21,20.00 $\left.\begin{array}{ccc} & & & & & & \\ & & & & \\ \end{array}$		
44. SP018	Rajib Awas Yojana (State Share)		
	O 13,30.00 ]	••	••
	$ \begin{array}{ccc} O & & 13,30.00 \\ R & & (-)13,30.00 \end{array} $		
	Surrender of entire fund in the above sub-heads was stated to be estimated Central Share for the Municipal Corporation.	made due to non-re-	ceipt of the
193	Assistance to Nagar Panchayats/Notified Area Committees or		
Non Plan	equivalent thereof		
45. 021	Grants to New Town Kolkata Development Authority		
	O 1,49.00 R (-)1,49.00 $\left.\begin{array}{cc} & & & & & & \\ & & & & \\ \end{array}\right.$	••	••
	R $(-)1,49.00$		
	No specific reason for surrender of fund have been intimated (Ju	ly 2016).	
Plan	STATE PLAN (ANNUAL PLAN & XII TH PLAN)		
	Grants to the Notified Authorities for UIDSSMT & IHSDP under JNNURM (State Share) (JNURM) [MA]	r	
	O 9,25.00 R (-)9,25.00	••	••
	R (-)9,25.00 \int		
47. SP011	Grants to the Notified Authorities for UIDSSMT & IHSDP under JNNURM (Central Share)	ſ	
	O 10,00.00 }	••	••
	R (-)10,00.00 J		
789	Special Component Plan for SC		
Plan	STATE PLAN (ANNUAL PLAN & XII TH PLAN)		
48. SP022	Grants to UDISSMT & IHSDP under JNNURM (Central Share) [MA]		
	O 55,00.00	••	••
	R (-)55,00.00 J		
49. SP026	Rajib Awas Yojana (Central Share) O 8,80.00		
	R (-)8,80.00	••	••

Не	ead			Total grant	Actual expenditure (₹ in lakh)	Excess (+) Saving (-)
50 SP	P027	Rajib Awas	Yojana (State Share)			
20.		-		••		
		O R (-	-)5,50.00			••
			J			
	796	Tribal Areas	Sub-Plan			
P	Plan	STATE PLA	AN (ANNUAL PLAN & 2	XII TH PLAN)		
51. SP		Grants for U [MA]	IDSSMT & IHSDP under	JNNURM (Central Share)		
		O R (-)	15,00.00	••	••	••
		R (-)	15,00.00			
	Surrender of entire fund in the above sub-heads was stated to be made due to non-receipt of the estimated Central Share for the Municipal Corporation.  (iv) Saving mentioned above was partly counter-balanced by excess mainly under:					
Не	ead	. , ,		Total grant	Actual expenditure (₹ in lakh)	Excess (+) Saving (-)
2	215	Water Supp	oly and Sanitation			
	02	Sewerage ar	nd Sanitation			
	789	Special Com	nponent Plan for SC			
P	Plan STATE PLAN (ANNUAL PLAN & XII TH PLAN)					
52. SP	P002	Swachh Bha	rat Mission (Urban) (Cent	ral Share) (OCASPS) [MA]		
			96,33.35	96,33.35	1,17,53.00	+21,19.65
53. SP			rat Mission (Urban) (State	Share) (OCASPS) [MA]		
		S	44,84.86	44,84.86	81,65.86	+36,81.00

Creation of fund through supplementary provision obtained in March 2016 in the above sub-heads was stated to be required for providing Central Share and State Share under Swachh Bharat Mission(Urban). Reasons for excess have not been intimated (July 2016).

	Head	Tot	al grant	Actual expenditure (₹ in lakh)	Excess (+) Saving (-)
	2217	Urban Development			
	05	Other Urban Development Schemes			
	191	Assistance to Municipal Corporation			
No	n Plan				
54.	020	Dearness Concession to the employees of I & other U.L. Bodies in KMD & Non-KMI			
		O 3,07,03.35	3,07,03.35	3,28,97.26	+21,93.91
	192	Assistance to Municipalities / Municipal C	ouncils		
No	n Plan				
55.	008	Dearness Concession to the employees of I	Municipalities [MA]		
		O 1,59,57.99	1,59,57.99	1,70,66.00	+11,08.01
56.	023	Grants to other Urban Local Bodies except adjustment of electricity charges/dues paya ltd. [MA]		C	
		O 11,00.00	11,00.00	1,57,69.01	+1,46,69.01
	789	Special Component Plan for SC			
	Plan	STATE PLAN (ANNUAL PLAN & XII	TH PLAN)		
57.	SP001	Development of Municipal Areas [MA]			
		O 88,00.00	88,00.00	93,63.57	+5,63.57
	80	General			
	800	Other Expenditure			
No	n Plan				
58.	001	Grant to CMC / HMC for adjustment of Er	nergy Bills of CESC		
		O 1,20,00.00	1,20,00.00	6,89,91.86	+5,69,91.86
	Reasons for excess in the above cases have not been intimated (July 2016).				
	2217	Urban Development			
	05	Other Urban Development Schemes			
	191	Assistance to Municipal Corporation			
	Plan	STATE PLAN (ANNUAL PLAN & XII	TH PLAN)		
59.	SP001	Development of Municipal areas [MA]			
		$ \begin{array}{ccc} O & & 1,17,00.00 \\ R & & 23,56.00 \end{array} $	1,40,56.00	1,38,63.78	(-) 1,92.22

Head		Total grant	Actual expenditure (₹ in lakh)	Excess (+) Saving (-)
192	Assistance to Municipalities / Muni	icipal Councils		
Plan STATE PLAN (ANNUAL PLAN & XII TH PLAN)				
60. SP006	Development of Municipal Areas (	(Municipalities)		
	O 1,75,00.00 R 68,09.48	2,43,09.48	2,39,50.01	(-) 3,59.47

Reasons for enhancement of funds by way of re-appropriation and final saving in the above cases have not been intimated (July 2016).

#### 2217 Urban Development

- 05 Other Urban Development Schemes
- 192 Assistance to Municipalities / Municipal Councils

#### Plan STATE PLAN (ANNUAL PLAN & XII TH PLAN)

61. SP009 Grants to Municipalities for UIDSSMT & IHSDP under JNNURM (State Share)(JNURM) [MA]

$$\begin{array}{ccc}
O & & 1,45,00.00 \\
R & & 18,25.00
\end{array}$$
1,63,25.00
1,63,25.00

Reasons for enhancement of fund based on actual expenditure have not been intimated (July 2016).

### Revenue (Charged)

(i) Entire supplementary provision of  $\stackrel{?}{\checkmark}$  2,00.00 lakh in the appropriation was un-utilised and surrendered by the department during the year.

(ii) Saving occurred mainly under:

Total Actual Excess (+)
Head appropriation expenditure Saving (-)
(₹ in lakh)

### 2049 Interest Payments

- 60 Interest on Other Obligations
- 101 Interest on Deposits (Charged)

#### Non Plan

62. 009 Interest on Finance Commission Grants relating to MA Deptt [MA]

$$S = 2,00.00$$
 $R = (-)2,00.00$ 

Creation of fund through supplementary provision obtained in March 2016 was stated to be required for providing additional fund to the ULBs for payment of interest on Finance Commission grants. Reasons for surrender of entire fund have not been intimated (July 2016).

# Capital (Voted)

- (i) The grant closed with a saving of ₹ 1,32,42.50 lakh (52.50 per cent of budget provision).
- (ii) In view of saving of ₹ 1,32,42.50 lakh in the grant, surrender of ₹ 1,46,72.39 lakh proved injudicious.
- (iii) Saving occurred mainly under:

Total grant Actual Excess (+)
Head expenditure Saving (-)

(₹ in lakh)

#### 6217 Loans for Urban Development

- 60 Other Urban Development Schemes
- 191 Loans to Municipal Corporation

#### Plan STATE PLAN (ANNUAL PLAN & XII TH PLAN)

63. SP017 Loans to Kolkata Municipal Corporation for Kolkata Environmental Improvement Program (KEIIP) (ADB) [EAP] [MA]

53,37.54

66,54.92

+13,17.38

Reasons for reduction of fund by way of surrender/re-appropriation and final excess in the above case have not been intimated (July 2016).

Head	I	Total grant	Actual expenditure (₹ in lakh)	Excess (+) Saving (-)
421	7 Capital Outlay on Urban Deve	elopment		
6	Other Urban Development Sche	emes		
05	0 Land			
Pla	n STATE PLAN (ANNUAL PL	AN & XII TH PLAN)		
64. SP00	Purchase of land for Implement under JNNURM [MA]	ation of Development Schemes	3	
	O 10,00.00 R (-) 6,70.00	3,30.00	3,30.00	<b></b>
65. SP00	2 Purchase of land for Implement other than JNNURM [MA]	ation of Development Schemes	S	
	O $10,00.00$ R $(-) 9,94.39$	5.61	5.61	<b></b>
Pla	2 Assistance to Municipalities / Man STATE PLAN (ANNUAL PLAN) Water Supply Schemes for Urba O 50,00.00 R (-) 1,19.38	AN & XII TH PLAN)	48,80.62	
	Withdrawal of fund in the above to be made due to release of fun on the basis of utilisation of earli	nd under the schemes with the	concurrence of the Fina	ance Department
421	5 Capital Outlay on Water Supp	ply and Sanitation		
0	l Water Supply			
10	1 Urban Water Supply			
	n STATE PLAN (ANNUAL PLA			
67. SP00	3 Piped Water Supply Scheme un	der BRGF		
	O 10,80.00 R (-) 10,80.00	••	••	••
78	9 Special Component Plan for SC			
	n STATE PLAN (ANNUAL PLA 11 Piped Water Supply Scheme u			
	O 3,30.00 R (-) 3,30.00			••

	Head	Total grant	Actual expenditure (₹ in lakh)	Excess (+) Saving (-)
	796	Tribal Areas Sub-Plan		
	Plan	STATE PLAN (ANNUAL PLAN & XII TH PLAN)		
69.	SP012	Piped Water Supply Scheme under BRGF		
		O 90.00 ]		••
		O 90.00 R (-) 90.00		
		Reasons for withdrawal of entire funds by way of surrenot been intimated (July 2016).	ender/re-appropriation in the abo	ove cases have
		(iv) Excess occurred mainly under:		
	Head	Total grant	Actual expenditure (₹ in lakh)	Excess (+) Saving (-)
	6217	Loans for Urban Development		
	60	Other Urban Development Schemes		
	800	Other Loans		
	Plan	STATE PLAN (ANNUAL PLAN & XII TH PLAN)		
70.	SP001	Loans to Kolkata Municipal Corporation for Kolkata En Improvement Project (ADB) (EAP) [MA]	vironmental	
		•	81.01	+81.01
		Reasons for incurring expenditure without budget provisi	ion have not been intimated (Jul	y 2016).

Section and Major Head			Total grant or appropriation	Actual expenditure (₹ in thousand)	Excess (+) Saving (-)	
REVE	NUE -			(* 111 0110 015 01110)		
Major	Head					
2049	Interest Payments	8				
2217	Urban Developme	ent				
2235	Social Security an	d Welfare				
2401	Crop Husbandry					
2501	Special Programm	nes for Rural	Development			
2505	Rural Employmen	nt				
2515	Other Rural Deve	elopment Prog	grammes			
2575	Other Special Are	eas Programm	ies			
3451	Secretariat-Econo	omic Services				
3604	Compensation and Bodies and Panch	_				
Voted		9.25.22.87	1 02 50 77 27	1 (0 (7 12 01	() 12.02 (4.26	
Original 1,09, Supplementary 73,		9,25,22,87	1,82,59,77,27	1,69,67,13,01	(-) 12,92,64,26	
	ount surrendered during ear (31 March 2016)				35,16,37,35	
<b>Charge</b> Orig		1 55 00 ]			() 22.5	
	olementary	1,55,00 15,58,50	17,13,50	16,79,85	(-) 33,65	
Amo	ount surrendered during year (31 March 2016)	· · · J			58,90	
CAPIT	CAL -					
Major	Head					
4059	Capital Outlay on	Public Work	S			
4515	Capital Outlay on	other Rural	Development Progr	rammes		
4702	Capital Outlay on	Minor Irriga	tion			
6003	Internal Debt of t	he State Gove	rnment			
Voted		10.00.00				
Orig		$\left.\begin{array}{c} 10,00,00\\ 21,46,53 \end{array}\right\}$	31,46,53	39,25,02	+7,78,49	
Supplementary 21,46 Amount surrendered during		21,46,53			2,00,42	
the year (31 March 2016)					2,00,42	
<b>Charge</b> Orig		2,15,00	2,15,00	1,28,25	(-) 86,75	
	plementary	J			86,75	
	ount surrendered during year (31 March 2016)				00,/3	

# Notes and Comments - Revenue ( Voted )

- (i) In view of saving of ₹ 12,92,64.26 lakh (7.08 per cent of budget provision) in the grant, supplementary provision of ₹ 73,34,54.40 lakh proved excessive.
- (ii) In view of saving of ₹ 12,92,64.26 lakh, surrender of ₹ 35,16,37.35 lakh by the department during the year proved to be injudicious.
- (iii) Saving occurred mainly under:

Head	Total grant	Actual expenditure	Excess (+) Saving (-)
		(₹ in lakh)	

#### 2515 Other Rural Development Programmes

00

101 Panchayati Raj

#### Plan STATE PLAN (ANNUAL PLAN & XII TH PLAN)

1. SP010 World Bank Assisted Project "Institutional Strengthening of Gram Panchayats (ISGP)" in West Bengal (EAP) [PN]

$$\begin{array}{ccc}
O & 1,76,25.00 \\
S & 2,29,17.00 \\
R & (-) 2,02,70.95
\end{array}$$

$$2,02,71.05 \\
2,02,71.05$$

196 Assistance to Zilla Parishad/District Level Panchayat

#### Plan STATE PLAN (ANNUAL PLAN & XII TH PLAN)

 SP004 Pradhan Mantri Gram Sadak Yojana (PMGSY) (Central Share) (OCASPS) [PN]

Augmentation of fund by supplementary provision obtained in March 2016 was stated to be required for providing additional fund for (i) Assistance to World Bank Funded ISGP Project & (ii) Central Share for PMGSY. Reasons for surrender of fund on the basis of actual expenditure in the above cases have not been intimated (July 2016).

#### 2515 Other Rural Development Programmes

00

196 Assistance to Zilla Parishad/District Level Panchayat

#### Non Plan

3. 005 Assistance to RLBs as Basic Grant as recommend by the 14th Finance Commission (PN)

$$\left.\begin{array}{ccc}
S & 88,25.15 \\
R & (-) 1,44.70
\end{array}\right\}$$
86,80.45

Head	Te	otal grant	Actual expenditure (₹ in lakh)	Excess (+) Saving (-)		
197 <b>Non Plan</b>	Assistance to Block Panchayats					
4. 005	Assistance to RLBs as Basic Grant as reFinance Commission (PN)	ecommend by the 14th				
	S 1,32,37.72 R (-) 2,17.04	1,30,20.68	1,30,20.68			
	Creation of fund by supplementary provision obtained in March 2016 was required for Assistance to RLBs as Basic Grant as recommended by 14th Finance Commission. Reasons for surrender on the basis of actual expenditure in the sub-heads have not been intimated (July 2016).					
2515	Other Rural Development Programme	es				
00						
196	Assistance to Zilla Parishad/District Leve	el Panchayats				
	n STATE PLAN (ANNUAL PLAN & XII TH PLAN)  Nirmal Bharat Abhiyan (NBA) (Central Share) (OCASPS) [PN]					
	O 1,53,45.00 S 2,30,30.70 R (-) 1,17,28.52	2,66,47.18	3,59,09.68	+92,62.50		

Enhancement of fund by supplementary provision in March 2016 was required for providing additional fund towards Central & State Share for Nirmal Bharat Abhiyan. Reasons for surrender and final excess have not been intimated (July 2016).

	Head			Total grant	Actual expenditure (₹ in lakh)	Excess (+) Saving (-)			
	3604		Compensation and Assignments to Local Bodies and Panchayati Raj Institutions						
	00								
	200	Other Miscellaneous Compensations and Assignments							
No	on Plan								
6.	041	Grants to Zilla Parishads in lieu of Landlords' Tenants' Share of Cesses [PN]							
		O	3,40.00	3,40.00	••	(-) 3,40.00			
		Reasons for	non-utilisation of ent	ire budgeted fund have not been in	ntimated (July 2016).				
	2501	Special Pr	ogrammes for Rural	Development					
	06	Self Emplo	yment Programmes						
	102	National R	tural Livelihood Missi	on					
	Plan	STATE PI	LAN (ANNUAL PLA	AN & XII TH PLAN)					
7.	SP002	National R (OCASPS)		on (NRLM) (Central Share)					
		O	53,45.00	53,45.00	33,30.70	(-) 20,14.30			
	2515	Other Run	ral Development Pro	grammes					
	00								
	101	Panchayati	i Raj						
No	on Plan								
8.	008	Contribution [PN]	on towards Allowance	of Sarkars under Gram Panchaya	ts				
		O	3,90.00	3,90.00	3,02.68	(-) 87.32			
9.	011	1 Grants-in-aid/Contribution to Panchayat Samities for Meeting the cost of TA, DA etc.of their Members and Remuneration of Office Bearers and other Contingent Expenditure [PN]			,				
		O	16,00.00	16,00.00	14,39.52	(-) 1,60.48			
10.	012			te Zilla Parishads - Contributions es of the Zilla Parishads [PN]					
		O	70,00.00	70,00.00	67,88.27	(-) 2,11.73			
		Reasons for saving in the above sub-heads have not been intimated (July 2016).							

Head	Total grant	Actual expenditure (₹ in lakh)	Excess (+) Saving (-)
2515	Other Rural Development Programmes		
00			
101	Panchayati Raj		
Non Plan			
11. 017	Incentive Grant to Panchayati Raj Institutions for Revenue Effort	s and Good Governance	e [PN]
	$ \begin{array}{ccc} O & & 8,00.00 \\ R & & (-)8,00.00 \end{array} $	••	••
	R $(-)$ 8,00.00		
	STATE PLAN (ANNUAL PLAN & XII TH PLAN) Rajiv Gandhi Panchayat Sashaktikaran Abhiyan (State Share) 25 per cent (OCASPS) [PN] O 23,25.00 R (-) 23,25.00		
13. SP012	Rajiv Gandhi Panchayat Sashaktikaran Abhiyan (Central Share) 75 per cent (OCASPS) [PN]		
		••	••
	$ \begin{array}{ccc} O & 1,27,87.50 \\ R & (-) 1,27,87.50 \end{array} $		
Plan	Community Development  STATE PLAN (ANNUAL PLAN & XII TH PLAN)  Converted Blocks - Provision for providing vehicles to the Block Dev. Offices [PN]  O 1,86.00  R (-) 1,86.00	·-	
193 Non Plan	Assistance to Nagar Panchayats/Notified Area Committees or equivalent thereof		
15. 003	Grants from Finance Commission [PN]		
	O 3,20.00 R $(-)$ 3,20.00	••	••
	- -		

Head	Total grant	Actual expenditure (₹ in lakh)	Excess (+) Saving (-)
196	Assistance to Zilla Parishad/District Level Panchayats	(( III IIIII)	
Non Plan			
16. 004	Grants From Finance Commission [PN]		
	O 1,47,96.60 R (-) 1,47,96.60	••	••
	R (-) 1,47,96.60		
197	Assistance to Block Panchayats		
Non Plan			
17. 004	Grants From Finance Commission [PN]		
	$ \begin{array}{ccc} O & 2,21,94.90 \\ R & (-) 2,21,94.90 \end{array} $	••	••
	R (-) 2,21,94.90		
198	Assistance to Gram Panchayats		
Non Plan			
18. 004	Grants From Finance Commission [PN]		
	O 8,63,13.50 R (-) 8,63,13.50	••	••
	R (-) 8,63,13.50 J		
789	Special Component Plan for Scheduled Castes		
Plan	STATE PLAN (ANNUAL PLAN & XII TH PLAN)		
19. SP007	Rajiv Gandhi Panchayat Sashaktikaran Abhiyan (State Share) 25 [PN]	per cent (OCASPS)	
	O 7,19.20 ]	••	••
	O 7,19.20 R (-) 7,19.20 $\left.\begin{array}{cc} & & & & & \\ & & & \\ \end{array}\right.$		
20. SP008	Rajiv Gandhi Panchayat Sashaktikaran Abhiyan (Central Share)' [PN]	75 per cent (OCASPS)	
		••	••
	O 51,15.00 R (-) 51,15.00		
796	Tribal Areas Sub-Plan		
Plan	STATE PLAN (ANNUAL PLAN & XII TH PLAN)		
	Rajiv Gandhi Panchayat Sashaktikaran Abhiyan (State Share) 2: (OCASPS) [PN]	5 per cent	
		••	••
	O 2,29.40 R (-) 2,29.40 $\left.\begin{array}{cc} & & & & \\ & & & \\ \end{array}$		

]	Head	Tota	l grant	Actual expenditure (₹ in lakh)	Excess (+) Saving (-)
22. \$	SP006	Rajiv Gandhi Panchaya Sashaktikaran Abhi per cent (OCASPS) [PN] O 25,57.50 R (-) 25,57.50	yan (Central Share) 75	<b>.</b> .	
	800	Other Expenditure			
		STATE PLAN (ANNUAL PLAN & XII T	H PLAN)		
23. \$		Grants to DGHC (GLB)[PN]			
		O 8,54.00 R (-) 8,54.00	<del></del>		••
		Reasons for surrender of entire budgeted fur 2016).	nds in the above sub-he	ads have not been in	ntimated (July
	2235	Social Security and Welfare			
	60	Other Social Security and Welfare Program	mes		
	800	Other Expenditure			
<b>Non</b> 24.		Implementation of Sahay Programme [PN] O 15,48.50 R (-) 2,38.50	13,10.00	13,10.56	+0.56
	2505	Rural Employment			
	01	National Programmes			
	702	Jawahar Gram Samridhi Yojana			
Non	Plan				
25.	001	Rural Works Programmes [PN]			
		$ \begin{array}{ccc} O & & 38,17.30 \\ R & & (-) & 1,13.04 \end{array} $	37,04.26	28,65.86	(-) 8,38.40

	Head		Total grant	Actual expenditure (₹ in lakh)	Excess (+) Saving (-)
	2515	Other Rural Development Progra	mmes		
	00				
	001	Direction and Administration			
Nor	ı Plan				
26.	001	Head Quarter-Supervision [PN]			
		O 3,92.47 R (-) 6.22	3,86.25	3,00.86	(-) 85.39
27.	002	District Establishment [PN] O 44,17.78 R (-) 40.63	43,77.15	35,71.20	(-) 8,05.95
Nor	101 <b>1 Plan</b>	Panchayati Raj			
28.		Contribution towards Salaries of En [PN]	nployees of Gram Panchayat	S	
		O 5,42,96.47 R (-) 3,22.72	5,39,73.75	5,18,19.41	(-) 21,54.34
29.	009	Grants-in-aid/Contributions to the C Cost of TA, DA etc. of their Member Bearers and other Contingent Exper	ers & Remuneration of Offic		
		O 43,53.30 R (-) 17.30	43,36.00	33,72.63	(-) 9,63.37
Nor	ı Plan	Community Development			
30.	001	Block Headquaters [PN]			
		O 1,54,63.34 R (-) 3,79.36	1,50,83.98	1,42,25.77	(-) 8,58.21

Head	Tot	al grant	Actual expenditure (₹ in lakh)	Excess (+) Saving (-)
800	Other Expenditure			
Non Plan				
31. 002	Panchayat Elections [PN]			
	O 20,00.00	16 07 00	10 47 09	( ) 5 50 02
	O $20,00.00$ R $(-) 3,93.00$	16,07.00	10,47.08	(-) 5,59.92
	Reasons for surrender of funds and final (July 2016).	saving/excess in the abo	ve sub-heads have no	t been intimated
2501	Special Programmes for Rural Developr	ment		
01	Integrated Rural Development Programme	2		
789	Special Component Plan for Scheduled Ca	astes		
	STATE PLAN (ANNUAL PLAN & XII			
	Backward Region Grant Fund (Central Sh O 1,48,00.00 R (-) 1,26,00.00	are)(BRGF) [PN] 22,00.00	22,00.00	
796	Tribal Areas Sub-Plan			
	STATE PLAN (ANNUAL PLAN & XII	·		
	Backward Region Grant Fund (Central Sh  O 88.80.00 \	are) (BRGF) [PN]		
	O 88,80.00 R (-) 81,80.00	7,00.00	7,00.00	<b></b>
<b>Plan</b> 3	Other Expenditure  STATE PLAN (ANNUAL PLAN & XII  Admn Cost towards Swarnajayanti Gram S		Share) (OCASPS)[PN	]
	O 2,00.00 R (-) 90.71	1,09.29	1,09.29	<b></b>

1	Head	Total	grant	Actual expenditure (₹ in lakh)	Excess (+) Saving (-)
	06	Self Employment Programmes			
	789	Special Component Plan for Scheduled Caste	es		
		STATE PLAN (ANNUAL PLAN & XII TI			
35.	SP005	National Rural Livelihood Mission (NRLM) (OCASPS) (OCASPS) [PN]	(Central Share)		
		O 2,02,30.00 R (-) 1,83,93.43	18,36.57	18,36.57	••
		R (-) 1,83,93.43			
	796	Tribal Areas Sub-Plan			
		STATE PLAN (ANNUAL PLAN & XII TI			
36.	SP005	National Rural Livelihood Mission (NRLM) (OCASPS) (OCASPS) [PN]	(Central Share)		
		O 51,15.00 R (-) 42,49.17	8,65.83	8,65.83	
		(-) 42,49.17			
	2505	Rural Employment			
	01	National Programmes			
	702	Jawahar Gram Samridhi Yojana			
37 5		STATE PLAN (ANNUAL PLAN & XII TI Indira Awas Yojona (IAY) (Central Share) (	•		
5,.		0 5 18 40 00	14,54.69	3,44,54.69	
	<b>2515</b> 00	Other Rural Development Programmes			
		Assistance to Zilla Parishad/District Level Pa	ınchavat		
		STATE PLAN (ANNUAL PLAN & XII TI	-		
38.		Grants to Panchayat Bodies as per recommer Finance Commission (GLB) [PN]	•		
		O 93 94 00 ]	57,47.19	57,47.19	••

	Head	Tot	al grant	Actual expenditure (₹ in lakh)	Excess (+) Saving (-)
	197	Assistance to Block Panchayats		(\makii)	
	Plan	STATE PLAN (ANNUAL PLAN & XII	TH PLAN)		
39.	SP001	Grant to Panchayat Bodies as per recomme Finance Commission (GLB) [PN]	endation of third State		
		O 93,94.00 R (-) 36,46.81	57,47.19	57,47.19	
	198	Assistance to Gram Panchayats			
	Plan	STATE PLAN (ANNUAL PLAN & XII	TH PLAN)		
40.	SP001	Grant to Panchayat Bodies as per recommon Finance Commission (GLB) [PN]	endation of third State		
		O 2,73,28.00 R (-) 1,03,47.67	1,69,80.33	1,69,80.33	
	789	Special Component Plan for Scheduled Car	stes		
	Plan	STATE PLAN (ANNUAL PLAN & XII	TH PLAN)		
41.	SP006	Grants to Panchayat Bodies as per recomm Finance Commission (GLB) [PN]	endation of third State		
		O 3,33,06.00 R (-) 1,26,68.36	2,06,37.64	2,06,37.64	
	796	Tribal Areas Sub-Plan			
	Plan	STATE PLAN (ANNUAL PLAN & X	(II TH PLAN)		
42.	SP004	Grants to Panchayat Bodies as per recommendate Finance Commission (GLB) [PN]	mendation of third State		
		O 51,24.00 R (-) 19,89.17	31,34.83	31,34.83	••
43.	SP007	Nirmal Bharat Abhiyan(NBA)(Central Sha	are)75 per cent (OCASPS	S)[PN]	
- •		O 51,15.00			
		R (-) 8,77.76	42,37.24	42,37.24	••

Head		Total grant	Actual expenditure (₹ in lakh)	Excess (+) Saving (-)			
2575	5 Other Special Areas Programmes						
	Backward Areas Area Development						
44. 009	Comprehensive Area De	velopment Project [PN]					
	_						
	O 45,15.00 R (-) 3,60.00	41,55.00	41,55.00	••			
2505 01 796 Plan	Reasons for surrender of funds based on actual expenditure in the above sub-heads have not been intimated (July 2016).  Rural Employment National Programmes Tribal Areas Sub-Plan						
	O 20,33.60 S 1,39,99.00 R (-) 23,77.08	1,36,55.52	1,36,55.52				
2225	Augmentation of fund the State Share under India appropriation of fund ma	arough supplementary provision in March 2 ira Awas Yojana. Reasons for reduct and on the basis of actual expenditure have	ion of fund by	surrender / re-			
	Social Security and We Other Social Security and						
102	Pensions under Social Se	ecurity Schemes					
		AL PLAN & XII TH PLAN)					
46. SP003	Provision against ACA (Central Share)(NSAP)	for National Family Benefit Scheme [NFB [PN]	SS]				
	O 27,30.00	23,30.96	23,16.97	(-) 13.99			
	S 31,91.58	23,50.50	25,10.57	(-) 13.99			
	R (-) 35,90.62						
47. SP007	National Family Benefit [PN] (NSAP)[PN]	Scheme (NFBS) (State Share) (NSAP)					
	O 27,30.00						
	S 31,91.58 }	38,24.76	38,10.77	(-) 13.99			
	S 31,91.58 R (-) 20,96.82						
789	Special Component Plan	for Scheduled Castes					
Plan	STATE PLAN (ANNU	AL PLAN & XII TH PLAN)					
48. SP005	Provision against ACA f (Central Share) (NSAP)	or National Family Benefit Scheme [PN](URIF)[PN]					
	O 8,58.00						
	S 5,62.00 }	7,32.59	••	(-) 7,32.59			
	S 5,62.00 R (-) 6,87.41						
49. SP006		Scheme (NFBS) (State Share) (NSAP)					
	O 8,58.00						
	S 5,62.00 }	12,02.07	11,97.67	(-) 4.40			
	R (-) 2,17.93	370					

Actual

Excess (+)

	Head			Totai grant	expenditure (₹ in lakh)	Saving (-)
	796	Tribal Areas	Sub-Plan			
	Plan	STATE PL	AN (ANNU	AL PLAN & XII TH PLAN)		
50.	SP011	National Fa [PN] (NSAI	-	Scheme (NFBS) (State Share) (NSAP)		
		O	3,12.00			
		S	2,09.36	4,37.12	4,35.52	(-) 1.60
		R	(-) 84.24			

Total grant

Supplementary provision in March 2016 in the above sub-heads was stated to be required for providing additional funds under Central Share and State Share for National Family Benefit Scheme. Reasons for surrender of fund and final saving / non-utilisation of residual fund in the above cases have not been intimated (July 2016).

#### 2505 Rural Employment

- 01 National Programmes
- 789 Special Component Plan for Scheduled Castes

#### Plan STATE PLAN (ANNUAL PLAN & XII TH PLAN)

51. SP001 State Share of Indira Awas Yojana (State Share) (OCASPS) [PN]

60 Other Programmes

789 Special Component Plan for Scheduled Castes

## Plan STATE PLAN (ANNUAL PLAN & XII TH PLAN)

52. SP006 National Rural Employment Gurantee Scheme (MGNREGA) (Central Share) (OCASPS) [PN]

Supplementary provision in March 2016 was stated to the required for providing additional fund under Central and State Share for (i) Indira Awas Yojana (ii) MGNREGA. Reasons for surrender of fund based on actual expenditure have not been intimated (July 2016).

	Head		Total grant	Actual expenditure (₹ in lakh)	Excess (+) Saving (-)
	2235	Social Security and	l Welfare		
	60	Other Social Securi	ty and Welfare Programmes		
	102	Pensions under Soc	ial Security Schemes		
	Plan	STATE PLAN (AN	NUAL PLAN & XII TH PLAN)		
53.			CA for National Old Age Pension [NOAPS]		
		O 4,29,00.0	2 00 22 61	3,96,94.01	(-) 2,39.60
		S 1,25,08.2 R (-) 1,54,74.6	1 }	3,70,74.01	( ) 2,3 7.00
		R (-) 1,54,74.6	0 }		
	789	Special Component	Plan for Scheduled Castes		
	Plan	STATE PLAN (AN	NUAL PLAN & XII TH PLAN)		
54.	SP002	Provision against A (Central Share) (NS	CA for National Old Age Pension (NOAPS) AP) [PN]		
		O 1,43,00.0	0 ]		
		S 1,01,30.8		1,24,75.26	(-) 75.30
		R (-) 1,18,80.2	6 ]		
	796	Tribal Areas Sub-P	an		
	Plan	STATE PLAN (AN	INUAL PLAN & XII TH PLAN)		
55.	SP002	[NOAPS] (Central	CA for National Old Age Pension Scheme Share) (NSAP) [PN]		
		O 39,00.0		1-2616	( ) 27 20
		S 22,04.8		45,36.46	(-) 27.38
		R (-) 15,41.0	0		
56.	SP004		ACA for National Family Benefit Scheme hare) (NSAP) [PN]		
		O 3,12.0	00		
		S 2,09.3	36 }	2,64.80	(-) 1.60
		S 2,09.2 R (-) 2,54.5	06		

Supplementary provisions in March 2016 in the above sub-heads were stated to be required for providing additional funds under Central Share for National Old Age Pension Scheme. Reasons for surrender of funds and final saving in the sub-heads have not been intimated (July 2016).

(iv) Saving mentioned above was partly counter-balanced by excess as under:

Head	To	otal grant	Actual expenditure (₹ in lakh)	Excess (+) Saving (-)				
2515	Other Rural Development Programme	s						
00								
196	Assistance to Zilla Parishad/District Leve	el Panchayats						
Plan	STATE PLAN (ANNUAL PLAN & XI	I TH PLAN)						
57. SP006	Nirmal Bharat Abhiyan (NBA) (State Sha	are) (OCASPS) [PN]						
	$ \begin{array}{ccc} O & & 13,61.22 \\ S & & 1,59,90.31 \end{array} $	1,73,51.53	2,93,78.72	+1,20,27.19				
	Augmentation of fund by supplementary provision in March 2016 was required for providing Central and State Share for Nirmal Bharat Abhiyan. Reasons for excess have not been intimated (July 2016).							
2401	Crop Husbandry							
00								
800	Other Expenditure							
Plan	STATE PLAN (ANNUAL PLAN & XI	I TH PLAN)						

Yojana (RKVY) [PN]

O 0.10

S 1,95.00 4,65.50 +2,70.50

58. SP017 Additional Central Assistance Scheme under Rastriya Krishi Vikas

[PN]
S 0.20 0.20 3,53.00 +3,52.80

Augmentation/ Creation of fund by supplementary provision in March 2016 was required for providing additional fund for Central and State Share under RKVY. Reasons for final excess in the sub-heads have not been intimated (July 2016).

Head			Total grant	Actual expenditure (₹ in lakh)	Excess (+) Saving (-)		
2515	Other Rur	al Development Progra	mmes				
00							
198	Assistance	to Gram Panchayats					
Non Plan							
60. 005		to RLBs as Basic Grant ommission (PN)	as recommend by the 14th				
	S 1	1,47,20.16	1,47,20.16	5,06,35.98	+3,59,15.82		
	Creation of fund by supplementary provision in March 2016 was required for providing Assistance to RLBs as Basic Grant as recommended by 14th Finance Commission. Reasons for final excess in the sub-head have not been intimated (July 2016).						
2505	Rural Emp	oloyment					
01	National P	rogrammes					
789	Special Co	mponent Plan for Schedu	iled Castes				
Plan	STATE PI	LAN (ANNUAL PLAN	& XII TH PLAN)				
61. SP002		-	l Share) (OCASPS) [PN]				
	O Z	4,53,45.00 5,68,83.30	11,22,28.30	12,05,91.40	+83,63.10		
	Tribal Area	as Sub-Plan LAN (ANNUAL PLAN)	& XII TH PLAN)				
62. SP003		as Yojana (IAY) (Central					
	O S	51,15.00	1,60,32.60	1,72,27.34	+11,94.74		
60	Other Prog	grammes					
106	_	ural Employment Guaran	itee Scheme				
		LAN (ANNUAL PLAN					
63. SP001	National R		ntee Scheme (MGNREGA)				
	O S	40,54.80 }	2,12,46.82	2,25,11.66	+12,64.84		

Hea	ad		Total grant	Actual expenditure (₹ in lakh)	Excess (+) Saving (-)
64. SP0	(Central	l Rural Employment G SHare) (OSASPS) [Pt 5,67,25.00] 14,79,77.30]	uarantee Scheme (MGNREGA) N] 20,47,02.30	23,86,04.91	+3,39,02.61
7	89 Special	Component Plan for So	heduled Castes		
Pl	lan STATE	PLAN (ANNUAL PL	AN & XII TH PLAN)		
65. SP0		l Rural Employment G hare) (OCASPS) [PN] 50,22.00 1,62,21.00	uarantee Scheme (MGNREGA) 2,12,43.00	2,25,11.66	+12,68.66
7	796 Tribal A	areas Sub-Plan			
Pl	lan STATE	PLAN (ANNUAL PL	AN & XII TH PLAN)		
66. SP0		1 Rural Employment G OCASPS) [PN] 16,12.00 53,11.41	urantee Scheme (MGNREGA) ( 69,23.41	State 73,29.38	+4,05.97
67. SP0		l Rural Employment G Share) (OCASPS) [PN			
	S	2,55,75.00 3,66,93.38	6,22,68.38	6,89,64.39	+66,96.01

Enhancement of fund by supplementary provision in March 2016 was required for providing additional amount towards Central and State Share for (i) Indira Awas Yojana and (ii) MGNREGA. Reasons for final excess in the above cases have not been intimated (July 2016).

	Head		Total grant	Actual expenditure (₹ in lakh)	Excess (+) Saving (-)			
	2235	<b>Social Security and Welfare</b>						
	60	Other Social Security and Welfare Programmes						
	102	Pensions under Social Security	Schemes					
	Plan	STATE PLAN (ANNUAL PL	AN & XII TH PLAN)					
68.	SP001		eme [NOAPS] (State Share)(NSA	P)[PN]				
		O 4,29,00.00 S 1,25,08.21	5,54,08.21	6,28,66.81	+74,58.60			
	796	Tribal Areas Sub-Plan						
		STATE PLAN (ANNUAL PL						
69.	SP003	National Old Age Pension Scho [PN]	eme [NOAPS] (State Share) (NSA	AP)				
		O 39,00.00 S 22,04.84	61,04.84	71,84.78	+10,79.94			
		S 22,04.84 J			,			
		Enhancement of fund by supplementary provision obtained in March 2016 was required for State Share for National Old Age Pension Scheme. Reasons for final excess in the sub-head have not been intimated (July 2016).						
	2501	<b>Special Programmes for Rura</b>	al Development					
		Integrated Rural Development	Programmes					
		Other Expenditure						
70		STATE PLAN (ANNUAL PL Backward Region Grant Fund (						
70.	51 007	O 59,20.00	59,20.00	71,00.00	+11,80.00			
	06	Self Employment Programmes	37,20.00	71,00.00	11,00.00			
	101	Swarna Jayanti Gram Swarozg	ar Yojana					
	Plan	STATE PLAN (ANNUAL PL	AN & XII TH PLAN)					
71.	SP002	Promotion of Self Help Group	for Development of Women [PN]					
		O 1,50.00	1,50.00	55,65.30	+54,15.30			
	102	National Rural Livelihood Miss	sion					
		STATE PLAN (ANNUAL PL		A GDG) FDY 7				
72.	SP001		sion for Women(State Share)(OC					
		O 14,26.00	14,26.00	23,32.31	+9,06.31			

	Head			Total grant	Actual expenditure (₹ in lakh)	Excess (+) Saving (-)
	789	Special Cor	mponent Plan for	Scheduled Castes		
	Plan	STATE PL	AN (ANNUAL I	PLAN & XII TH PLAN)		
73.	SP002	Promotion of	of Self- Help Grou	up for Development of Women [PN	1]	
		O	1,36.40	1,36.40	17,34.62	+15,98.22
74.	SP006		ural Livelihood M (OCASPS) [PN]	lission (NRLM) (State Share)		
		O	5,08.40	5,08.40	7,50.78	+2,42.38
	796	Tribal Area	as Sub-Plan			
	Plan	STATE PI	LAN (ANNUAL I	PLAN & XII TH PLAN)		
75.				ups for Development of Women in	Tribal Areas [PN]	
		О	37.20	37.20	5,49.88	+5,12.68
76.	SP004		ural Livelihood M (OCASPS) [PN]	lission (NRLM) (State Share)	,	
		O	2,23.20	2,23.20	5,35.42	+3,12.22
	2515	Other Rur	al Development	Programmes		
	00					
	003	Training				
	Plan	STATE PI	LAN (ANNUAL I	PLAN & XII TH PLAN)		
77.	SP001	Training of	f Functionaries of	Panchayats [PN]		
		O	15.00	15.00	5,50.00	+5,35.00
	101	Panchayati	Raj			
No	n Plan					
78.	010	Grants-in-a Contribution Samities [P	on towards Salarie	to the Panchayat Samities - s of the Employees of Panchayat		
		O	66,58.50	66,58.50	71,40.88	+4,82.38
	789	Special Co	mponent Plan for	Scheduled Castes		
	Plan	STATE PI	LAN (ANNUAL I	PLAN & XII TH PLAN)		
79.	SP001	Schemes un	nder RIDF (RIDF	) [PN]		
		O	70,40.00	70,40.00	1,08,07.77	+37,67.77
80.	SP005			t" Institutional Strengthening of Gra Bengal (EAP) [PN]	m	16 62 02
		O	58,75.00	58,75.00	65,37.02	+6,62.02
81.	SP009	Nirmal Bha	arat Abhiyan (NB	A)(Central Share) 75 per cent (OCA	SPS)[PN]	
		O 1	1,02,30.00	1,02,30.00	1,74,05.73	+71,75.73
82.	SP010	Nirmal Bha	arat Abhiyan (NB	A)(State Share) 25 per cent (OCASF	PS)[PN]	
		O	7,87.49	7,87.49	1,17,63.82	+1,09,76.33

	Head		Total grant	Actual expenditure (₹ in lakh)	Excess (+) Saving (-)
	796	Tribal Areas Sub-Plan		(	
	Plan	STATE PLAN (ANNUAL PLAN & 2	XII TH PLAN)		
83.	SP001	Schemes under RIDF (RIDF) [PN]			
		O 16,00.00	16,00.00	24,47.31	+8,47.31
84.	SP008	Nirmal Bharat Abhiyan (NBA)(State S	Share) 25 per cent (OCASPS	S)[PN]	
		O 2,82.15	2,82.15	28,64.83	+25,82.68
	800	Other Expenditure			
	Plan	STATE PLAN (ANNUAL PLAN & 2	XII TH PLAN)		
85.	SP008	Assistance to Panchayati Raj Bodies for Provident Fund Scheme for Landless A			
		O 20,33.60	20,33.60	29,06.82	+8,73.22
86.	SP019	Assistance to Panchayati Raj Bodies fo Karmasuchi (MSK) [PN]	or Running Madhya Shiksha	l	
		O 1,24.00	1,24.00	25,64.08	+24,40.08
87.	SP026	Assistance to West Bengal State Rural (WBSRDA) [PN]			
		O 7,13.00	7,13.00	10,30.68	+3,17.68
		Reasons for excess in the above sub-hear special Programmes for Rural Deve		(July 2010).	
	06	Self Employment Programme			
	789	Special Component Plan for SC			
	Plan	STATE PLAN (ANNUAL PLAN & 2	XII TH PLAN)		
88.		National Rural Livelihood Mission for Scheduled Castes Areas		ı	
			••	84.70	+84.70
	00 196	Other Rural Development Programs  Assistance to Zilla Parishad/District Lo  STATE PLAN (ANNUAL PLAN & 2)	evel Panchayats		
89		Pradhan Mantri Gram Sadak Yojana (I			
07.		,	••	6,27,06.00	+6,27,06.00

Head	Total grant	Actual expenditure (₹ in lakh)	Excess (+) Saving (-)
800	Other Expenditure		
<b>Non Plan</b> 90. 001	Production of Panchayati Raj Journal in Regional Language		
		5,63.51	+5,63.51
Plan	STATE PLAN (ANNUAL PLAN & XII TH PLAN)		
91. SP035	Infrastructure Development in Rural Areas by West Bengal Compensatory Entry Tax Fund (WBCETF) (WBETF) [PN]		
	••	45,48.01	+45,48.01

2515 Other Rural Development Programmes

00

800 Other Expenditure

(July 2016).

#### Plan STATE PLAN (ANNUAL PLAN & XII TH PLAN)

92. SP018 Scheme under RIDF (RIDF) [PN]

Reasons for incurring expenditure without budget provision in the above cases have not been intimated

Reasons for surrender of funds and final excess in the above sub-head have not been intimated (July 2016).

#### 2505 Rural Employment

01 National Programmes

702 Jawahar Gram Samridhi Yojana

#### Plan STATE PLAN (ANNUAL PLAN & XII TH PLAN)

93. SP001 State Share of Indira Awas Yojona (State Share) (OCASPS) [PN]

Supplementary provision in March 2016 was stated to be required for providing additional fund under State Share for Indira Awas Yojana. Reasons for surrender of fund of ₹ 27,54.19 lakh based on actual expenditure have not been intimated (July 2016).

**Total grant** Actual Excess (+) expenditure Saving (-) Head (₹ in lakh) 2235 Social Security and Welfare 60 Other Social Security and Welfare Programmes 789 Special Component Plan for Scheduled Castes Plan STATE PLAN (ANNUAL PLAN & XII TH PLAN) 94. SP004 National Old Age Pension Scheme [NOAPS] (State Share) (NSAP) [PN] O 1,01,30.82 (-) 45,97.38 S 2,04,86.33 +6,52.89R Supplementary provisions in March 2016 in the above sub-head was stated to be required for providing additional fund under Central Share for National Old Age Pension Scheme. Reasons for surrender of fund and final excess in the sub-head have not been intimated (July 2016). Revenue ( Charged ) (i) Though the overall saving in the appropriation was below 5.00 per cent (actual: 1.96 per cent), noticeable saving and excess was observed in some sub-heads. (ii) In view of saving of  $\stackrel{?}{\sim} 33.65$  lakh in the appropriation, surrender of  $\stackrel{?}{\sim} 58.90$  lakh proved to be injudicious. (iii) Saving occurred mainly under: Actual Excess (+) **Total** appropriation expenditure Saving (-) Head (₹ in lakh) 2049 Interest Payments 60 Interest on Other Obligations 101 Interest on Deposits (Charged) Non Plan 010 Interest on Finance Commission's Grants for PRIs 95. 15,00.00 (-) 12.13 S 14,87.87 14,87.87 R Creation of fund by supplementary provision obtained in March 2016 was required for providing

additional fund towards Interest on Finance Commission Grants relating to P&RD Department. Reasons for surrender for fund on the basis of actual expenditure have not been intimated (July 2016).

Head		Total appropriation	Actual expenditure (₹ in lakh)	Excess (+) Saving (-)
2049	<b>Interest Payments</b>			
01	Interest on Internal Debt			
200	Interest on Other Internal Debts	(Charged)		
Non Plan				
96. 036	Loans from HUDCO (PN)			
	O = S0.00 $R = (-) 44.15$	5.85	5.85	
	$ \left.\begin{array}{cc} O & 50.00 \\ R & (-) 44.15 \end{array}\right\} $	5.05	2.02	••
	Reasons for surrender based on a	actual expenditure have not be	en intimated (July 2016	).

(iv) Excess occurred mainly under:

Total Actual Excess (+)
Head appropriation expenditure Saving (-)
(₹ in lakh)

#### 2049 Interest Payments

60 Interest on Other Obligations

101 Interest on Deposits (Charged)

#### Non Plan

97. 013 Penal Interest for late release of BRGF Funds [PN]

$$\begin{array}{ccc}
O & 1,00.00 \\
S & 58.50
\end{array}$$
 $1,58.50$ 
 $1,83.75$ 
 $+25.25$ 

Augmentation of fund by supplementary provision in March 2016 was required for providing additional fund for Penal Interest for late release of BRGF Funds. Reasons for final excess have not been intimated (July 2016).

## Capital (Voted)

- (i) Expenditure exceeded the grant by ₹ 7,78.49 lakh (actual excess : ₹ 7,78,48,796) ; the excess requires regularization.
- (ii) In view of excess of ₹ 7,78.49 lakh in the grant, supplementary provision of ₹ 21,46.53 lakh proved insufficient and surrender of ₹ 2,00.42 lakh proved injudicious.

(iii) Excess occurred mainly under: **Total grant Actual** Excess (+) expenditure Saving (-) Head (₹ in lakh) 4515 Capital Outlay on other Rural Development Programmes 00 102 Community Development Plan STATE PLAN (ANNUAL PLAN & XII TH PLAN) 98. SP003 Construction of Administrative Buildings S 10,00.00 10,00.00 20,00.00 +10,00.00 Creation of fund by supplementary provision in March 2016 was required for Construction of Administrative Buildings. Reasons for excess in the sub-head have not been intimated (July 2016). (iv) Saving occurred mainly under: Actual Excess (+) **Total grant** expenditure Saving (-) Head (₹ in lakh) 4515 Capital Outlay on other Rural Development Programmes 00 102 Community Development Plan STATE PLAN (ANNUAL PLAN & XII TH PLAN) 99. SP004 Construction of Electric Crematorium at Tarapith Mahasmashan S (-) 2,00.00 R Creation of fund by supplementary provision obtained in March 2016 was required for Construction of Electric Crematorium at Tarapith Mahasmashan. Reasons for surrender of entire budgeted fund have not been intimated (July 2016).

Head		Total grant	Actual expenditure (₹ in lakh)	Excess (+) Saving (-)
4059	Capital Outlay on Public Works			
01	Office Buildings			
051	Construction			
Plan	STATE PLAN (ANNUAL PLAN	& XII TH PLAN)		
100. SP070	Construction of Joint Administrative	e Buildings at Salt Lake (Pl	N)	
	S 2,59.65	2,59.65	1,61.75	(-) 97.90
	Creation of fund by supplementary Joint Administrative Building at Sintimated (July 2016).			
Capital ( Cha	arged)			
	(i) The appropriation closed with a sportion of the saving was surrendered			rovision). Entire
	(ii) Similar saving of ₹ 34.74 la 2014-2015 and 2013-2014.	akh (16.16 per cent) was	noticed in the appro	opriation during
	(iii) Saving occurred mainly under:			
Head		Total appropriation	Actual expenditure (₹ in lakh)	Excess (+) Saving (-)
6003	<b>Internal Debt of the State Govern</b>	ment		
00				
109	Loans from other Institutions			
Non Plan				
101. 021	Loans from the Housing and Urban	Development Corporation	[PN]	
	O = 1,50.00 $R = (-) 40.36$	1,09.64	1,09.64	
102. 023	Loans from NABARD from the Wa	atershed Development Fund	[PN]	
	O 65.00 R (-) 46.39	18.61	18.61	
	Reasons for surrender of funds basintimated (July 2016).	sed on actual expenditure	in the above sub-head	s have not been

# Grant No. 41 PARLIAMENTARY AFFAIRS (All Voted)

Section and M REVENUE Major Head	-	Total	grant	Actual expenditure (₹ in thousand)	Excess (+) Saving (-)
2052 Seci	etariat-General	Services			
2070 Oth	er Administrativ	e Services			
	ary rendered during March 2016)	1,29,93	11,45,02	10,09,38	(-) 1,35,64 Nil
Notes and	Comments -				
Revenue (					
suppl	<ul> <li>(i) As the grant closed with a saving of ₹ 1,35.64 lakh (11.85 per cent of the total budget provision), supplementary provision of ₹ 15.09 lakh proved to be unnecessary.</li> <li>(ii) No portion of saving of ₹ 1,35.64 lakh was surrendered by the department during year.</li> </ul>				
(iii) Saving occurred mainly under:					
Head		Т	otal grant	Actual expenditure (₹ in lakh)	Excess (+) Saving (-)
207	Other Administra	ative Services			
00	)				
800	Other Expenditure				
	West Bengal Yout Institutions [PA]	NNUAL PLAN & X h Parliament Competi		cational	
	O 9 S	4.32	9,04.32	7,79.70	(-) 1,24.62
	implementation of	West Bengal Youth aving have not been	Parliament Compe	y provision was stated to tition Scheme in Education 6). Similar saving was also	nal Institutions.

384

Section and Major Head  REVENUE -	Total grant or appropriation	Actual expenditure (₹ in thousand)	Excess (+) Saving (-)
Major Head			
2049 Interest Payments			
2051 Public Service Commission			
2052 Secretariat-General Services	3		
2059 Public Works			
2070 Other Administrative Servic	es		
2216 Housing			
Voted - Original 43,06,39 Supplementary 27,83 Amount surrendered during the year (31 March 2016)	43,34,22	38,02,29	(-) 5,31,93 Nil
Charged - Original 17,73,51 Supplementary Amount surrendered during the year (31 March 2016)	17,73,51	8,13,48	(-) 9,60,03 Nil
CAPITAL - Major Head	•		
4059 Capital Outlay on Public Wo	orks		
4216 Capital Outlay on Housing			
6004 Loans and Advances from the	ne Central Government		
Voted - Original 67,50,00 Supplementary Amount surrendered during the year (31 March 2016)	67,50,00	61,38,76	(-) 6,11,24 Nil
Charged - Original 1,05 Supplementary  Amount surrendered during the year (31 March 2016)  Notes and Comments	1,05	38	(-) 67 Nil

## **Notes and Comments -**

## Revenue (Voted)

- (i) In view of saving of ₹ 5,31.93 lakh (12.27 per cent of total budget provision) in the grant, supplementary provision of ₹ 27.83 lakh proved unnecessary.
- (ii) No portion of saving of ₹ 5,31.93 lakh was surrendered by the department during the year.

(iii) Similar persistent saving occurred in the grant during the last five years as under:

	Savi	ıng
Year	Amount (₹ in lakh)	Percentage
2014-2015	16,20.24	32.31
2013-2014	17,55.67	33.59
2012-2013	16,13.93	34.00
2011-2012	13,09.91	33.29
2010-2011	10,04.96	29.09

(iv) Savings occurred mainly under:

Head	Total grant	Actual expenditure	Excess (+) Saving (-)
		(₹ in lakh)	

#### 2052 Secretariat-General Services

00

090 Secretariat

#### Non Plan

1. 021 Personnel & Administrative Reforms Department (HR)

Augmentation of fund by way of supplementary provision in March 2016 was stated to be required for Establishment Charges. Reasons for final saving have not been intimated (July 2016). Similar saving occurred in the sub-head since 2013-2014.

#### 2070 Other Administrative Services

00

003 Training

#### Plan STATE PLAN (ANNUAL PLAN & XI /XII TH PLAN)

2. SP005 Introduction of Computer in the Personnel & Administrative

Reforms Department

O 1,50.00 1,50.00 60.70 (-) 89.30

104 Vigilance

#### Non Plan

3. 001 State Headquarters[HR]

O 8,82.27 8,82.27 7,32.11 (-) 1,50.16

Reasons for saving in the above cases have not been intimated (July 2016). Similar saving occurred in the sub-head at Sl. No.3 since 2010-2011.

## Revenue(Charged)

- (i) The appropriation closed with a saving of ₹ 9,60.03 lakh (54.13 per cent of total budget provision).
- (ii) No portion of saving of ₹9,60.03 lakh was surrendered by the department during the year.
- (iii) Similar saving of ₹ 6,65.75 lakh (30.25 per cent of budget provision) was observed in the appropriation during 2014-2015.

(iv) Savings occurred mainly under:

	Total	Actual	Excess (+)
Head	appropriation	expenditure	Saving (-)
		(₹ in lakh)	

#### 2051 Public Service Commission

00

800 Other Expenditure

#### Non Plan

4. 001 West Bengal Staff Selection Commission

O 17,73.01 17,73.01 8,13.24 (-) 9,59.77

Reasons for saving have not been intimated (July 2016). Similar saving occurred in the sub-head since 2013-2014.

## Capital (Voted)

- (i) The grant closed with a saving of ₹ 6,11.24 lakh (9.06 per cent of total budget provision).
- (ii) No portion of saving of ₹ 6,11.24 lakh was surrendered by the department during the year.
- (iii) Saving occurred mainly under:

	Total grant	Actual	Excess (+)
Head	_	expenditure	Saving (-)
		(₹ in lakh)	

#### 4216 Capital Outlay on Housing

01 Government Residential Buildings

789 Special Component Plan for SC

### Plan STATE PLAN (ANNUAL PLAN & XI /XII TH PLAN)

5. SP001 Provision for the Areas of SC Dominance for Renovation & construction of Administrative Buildings [HR]

O 1,30.00 1,30.00 44.42 (-) 85.58

Reasons for saving have not been intimated (July 2016). Similar saving occurred in the subhead during 2014-2015.

	Head		Total grant	Actual expenditure (₹ in lakh)	Excess (+) Saving (-)
	4059	Capital Outlay on Public Works			
	01	Office Buildings			
	051	Construction			
	Plan	STATE PLAN (ANNUAL PLAN	& XI /XII TH PLAN)		
6.	SP015	Other Administrative Services[HR]	]		
		O 57,00.00 R (-) 7,69.61	49,30.39	46,58.14	(-) 2,72.25
		Withdrawal of fund of ₹7,69.61 providing additional fund to the intimated (July 2016).	sub-head at Sl. No.7. R	easons for final savin	
		(iv) Saving mentioned above was p	artly counter-balanced by ex	ccess as under:	
	Head		Total grant	Actual expenditure (₹ in lakh)	Excess (+) Saving (-)
	4216	Capital Outlay on Housing			
	01	Government Residential Buildings			
	106	General Pool Accommodation			
7.		Construction of Residential Quarte Attached to Collectorate and Sub-I Police) [HR]  O 8,50.00 R 7,69.61	ers' for Officers and Staff etc		(-) 1,90.17
		R 7,69.61	10,17.01	11,25.11	( ) 1,50.17
		Enhancement of fund in the above at Sl. No. 6. Reasons for final saving			om the sub-head

		Total grant or appropriation	Actual expenditure (₹ in thousand)	Excess (+) Saving (-)		
REVE	NUE -					
Major	Head					
2045	Other Taxes and Duties on Commodities and Services					
2049	<b>Interest Payments</b>					
2575	Other Special Areas Programm	mes				
2801	Power					
2810	<b>New and Renewable Energy</b>					
3451	Secretariat-Economic Services	S				
Amon the ye	inal 7,21,83,72 lementary 4,05,49,22 funt surrendered during ear (31 March 2016)	11,27,32,94 35,00,00	10,73,33,72 26,38,34	(-) 53,99,22 Nil (-) 8,61,66		
Amo	ount surrendered during year (31 March 2016)			Nil		
CAPIT						
Major : 4801 6003 6801	Capital Outlay on Power Projects  Internal Debt of the State Gov Loans for Power Projects					
Amoi	_	17,19,78,00	21,26,17,13	+4,06,39,13 Nil		
Amo		70,00,00	64,89,47	(-) 5,10,53 Nil		

## **Notes and Comments -**

## Revenue (Voted)

<sup>(</sup>i) Though the overall saving of ₹ 53,99.22 lakh (4.79 per cent) in the grant did not exceed 5.00 per cent of total provision, some remarkable variations in between budget provisions and expenditures were noticed.

(ii) Saving occurred mainly under:

Head			Total grant	Actual expenditure (₹ in lakh)	Excess (+) Saving (-)
2801	Power				
80	General				
101	Assistance	to Electricity Boar	ds		
Non Plan					
1. 003	Subsidy to consumers	WBSEDCL for su	bsidisation in power tariff to its		
	0 6	5,00,00.00	6,00,00.00	5,50,00.00	(-) 50,00.00
02	Solar	Renewable Energy			
	Photo Volta				
			LAN & XII TH PLAN) . V. Street Light/P. V. Pumps		
	O	10,80.00	10,80.00	4,65.70	(-) 6,14.30
60	Others				
800	Other Expe	enditure			
Non Plan	Setting up	of Nodal Cell for N	JSDE		
3. 001	O			(( )(	() 1.01.70
	O	1,68.54	1,68.54	66.96	(-) 1,01.58

Reasons for saving in the above cases have not been intimated (July 2016). Similar saving was noticed in the sub-heads at Sl. Nos. 1 to 3 during 2014-2015.

(iii) Excess occurred mainly under:

	Total grant	Actual	Excess (+)
Head		expenditure	Saving (-)
		(₹ in lakh)	

#### **2801 Power**

02 Thermal Power Generation

800 Other Expenditure

#### Plan STATE PLAN (ANNUAL PLAN & XII TH PLAN)

4. SP008 Special assistance to WBSEDCL for energizing power driven pump sets installed for agricultural purpose

S 4,05,49.22 4,05,49.22 4,07,33.00 +1,83.78

Creation of fund through supplementary provision obtained in March 2016 was stated to be required for providing grants to WBSEDCL for energizing power driven pump sets installed for Agricultural purposes. Reasons for excess have not been intimated (July 2016).

#### **2801 Power**

02 Thermal Power Generation

800 Other Expenditure

## Plan STATE PLAN (ANNUAL PLAN & XII TH PLAN)

5. SP006 Grants to W B P D C L for preparation of Coal Fired Generating Station Rehabilitation Project (Unit-V of Bandel Thermal Power Station)

·· 3,76.43 +3,76.43

Reasons for incurring expenditure without budget provision have not been intimated (July 2016). The sub-head attracts the criteria of new services.

# Revenue ( Charged )

- (i) The appropriation closed with a saving of ₹ 8,61.66 lakh (24.62 per cent of appropriation).
- (ii) No portion of saving of ₹8,61.66 lakh was surrendered by the department during the year.
- (iii) Similar saving was noticed in the appropriation during last two years as under :

# Saving

Year	Amount (₹in lakh)	Percentage
2014-2015	4,90.48	14.01
2013-2014	4,96.90	14.20

(iv) Saving occurred mainly under:

Head			Total appropriation	Actual expenditure (₹ in lakh)	Excess (+) Saving (-)
2049	Interest P	ayments			
01	Interest on Internal Debt				
200	Interest on Other Internal Debts (Charged)				
Non Plan					
6. 014	Loans fro	m Rural Electrification Co	rporation of India		
	0	35,00.00	35,00.00	26,38.34	(-) 8,61.66

Reasons for saving in the above case have not been intimated (July 2016).

# Capital (Voted)

- (i) Expenditure exceeded the grant of  $\ref{4}$ ,06,39.13 lakh (actual excess :  $\ref{4}$ ,06,39,13,000); the excess requires regularisation.
- (ii) In view of excess in the grant, supplementary provision of ₹ 5,38,13.00 lakh obtained in March 2016 proved insufficient.
- (iii) Excess occurred mainly under:

Head		Total grant	Actual expenditure (₹ in lakh)	Excess (+) Saving (-)
4801	Capital Outlay on Power Proje	cts		
06	Rural Electrification			
789	Special Component Plan for Scheduled Castes			
Plan	STATE PLAN (ANNUAL PLA	N & XII TH PLAN)		
7. SP002	Backward Region Grant (Special	) funded by the State		
	S 3,08,20.00	3,08,20.00	3,57,82.69	+49,62.69
796	Tribal Areas Sub-Plan			
Plan	STATE PLAN (ANNUAL PLA	N & XII TH PLAN)		
8. SP002	Backward Region Grant (Special	) funded by the State		
	S 30,87.00	30,87.00	34,95.31	+4,08.31

Head	То	tal grant	Actual expenditure (₹ in lakh)	Excess (+) Saving (-)	
800	Other Expenditure				
Plan	STATE PLAN (ANNUAL PLAN & XII	TH PLAN)			
9 SP006	Backward Region Grant (Special) funded by the State				
y. 51 000	Zuvich und 110gion Oranie (optoban) zumada i				
	S 1,25,93.00	1,25,93.00	1,46,29.00	+20,36.00	
	Creation of fund through supplementar required for the schemes under Backwar above sub-heads have not been intimated (	d Region Grant (Specia			
6801	<b>Loans for Power Projects</b>				
00					
202	Thermal Power Generation				
Plan	STATE PLAN (ANNUAL PLAN & XII	TH PLAN)			
10. SP050	Loans to WBSEDCL on account of OECF	F Purulia Plant (EAP)			
	O 11,64.81	11,64.81	19,38.64	+7,73.83	
789	Special Component Plan for SC				
	STATE PLAN (ANNUAL PLAN & XII				
11. SP016	Loans to WBSEDCL on account of OECH	F Purulia Plant (EAP) [PC	D]		
	O 3,99.31	3,99.31	6,64.68	+2,65.37	
	Reasons for excess in the above sub-heads	have not been intimated	(July 2016).		
4801	Capital Outlay on Power Projects				
02	Thermal Power Generation				
190	Investments in Public Sector and Other Un	ndertakings			
Plan	STATE PLAN (ANNUAL PLAN & XII	TH PLAN)			
12. SP005	Equity Participation of the State Govt.for Sagardighi Thermal Power Project	Implementation of			
		••	5,82,76.50	+5.82.76.50	
789	Special Component Plan for SC				
	STATE PLAN (ANNUAL PLAN & XII				
13. SP001	Equity Participation of the State Govt. for Sagardighi TPP [PO]	implementation of	2,73,17.00	+2,73,17.00	

Head	Total grant	Actual expenditure (₹ in lakh)	Excess (+) Saving (-)
796	Tribal Areas Sub Plan	((	
Plan	STATE PLAN (ANNUAL PLAN & XII TH PLAN)		
14. SP001	Equity Participation of the State Govt. for implementation Sagardighi TPP	n of	
	••	54,63.50	+54,63.50
05	Transmission and Distribution		
001	Direction and Administration		
Plan	STATE PLAN (ANNUAL PLAN & XII TH PLAN)		
15. SP001	Implementation of Schemes under RIDF		
		6,25.00	+6,25.00
789	Special Component Plan for SC		
Plan	STATE PLAN (ANNUAL PLAN & XII TH PLAN)		
16. SP001	Implementation of Schemes under RIDF		
		2,93.00	+2,93.00
6801	<b>Loans for Power Projects</b>		
00			
202	Thermal Power Generation		
Non Plan			
17. 004	Loans to WBSEB		
		25,00.00	+25,00.00
Plan	STATE PLAN (ANNUAL PLAN & XII TH PLAN)		
18. SP057	Loans to WBPDCL for Meeting Shortfall in Cash Flow [	PO]	
	•	2,50,00.00	+2,50,00.00

Reasons for incurring expenditure without budget provision have not been intimated (July 2016). The sub-heads at Sl. Nos. 15 and 16 attract the criteria of new services.

(iv) Excess mentioned above was partly off-set by saving mainly under:

	Head	Т	otal grant	Actual expenditure (₹ in lakh)	Excess (+) Saving (-)
	6801	<b>Loans for Power Projects</b>			
	00				
	205	Transmission and Distribution			
	Plan	STATE PLAN (ANNUAL PLAN & XI	II TH PLAN)		
19.	SP006	Loans to WBSEDCL for implementation	of schemes under RIDF		
		O 64,00.00	64,00.00	••	(-) 64,00.00
	789	Special Component Plan for SC			
		STATE PLAN (ANNUAL PLAN & XI	·		
20.	SP018	Loans to WBSEDCL for implementation	of schemes under RIDF		
		O 30,00.00	30,00.00	••	(-) 30,00.00
	796	Tribal Areas Sub-Plan			
		STATE PLAN (ANNUAL PLAN & XI			
21.	SP018	Loans to WBSEDCL for Implementation [PO]	of Schemes under RIDF		
		O 6,00.00	6,00.00	••	(-) 6,00.00
		Reasons for non-utilisation of entire bud 2016).	geteu tunu m me uoore e	nave not econ n	inmated (tury
		Capital Outlay on Power Projects			
	02	Thermal Power Generation	T. 1 1.		
		Investments in Public Sector and Other U	_		
22.		STATE PLAN (ANNUAL PLAN & XI Equity Participation of State Govt for Im		t	
		8 [PO] O 33,89.00	33,89.00	28,90.00	(-) 4,99.00
	789		33,67.00	28,90.00	( ) 4,55.00
		STATE PLAN (ANNUAL PLAN & XI	II TH PI AN)		
23.		Equity Participation of State Govt for im [PO]		8	
		O 20,08.00	20,08.00	17,05.00	(-) 3,03.00
	06	Rural Electrification			
	789	Special Component Plan for Scheduled C	Castes		
	Plan	STATE PLAN (ANNUAL PLAN & XI	II TH PLAN)		
24.	SP001	"Sabar Ghare Alo" under BRGF (Central - Backward Regions Grant Fund (Specia		S	
		O 5,97,83.22	5,97,83.22	1,23,95.00	(-) 4,73,88.22

Head			Total grant	Actual expenditure (₹ in lakh)	Excess (+) Saving (-)
796	Tribal A	Areas Sub-Plan		(, ==)	
Plan	STATE	E PLAN (ANNUAL	PLAN & XII TH PLAN)		
25. SP001			RGF (Central Share) (BRGFS) [BRGF Fund (Special)] (BRGFS) [PO]	SS	
	O	54,00.00	54,00.00	10,48.00	(-) 43,52.00
800	Other Ex	rpenditure			
Plan	STATE	PLAN (ANNUAL	PLAN & XII TH PLAN)		
26. SP004			RGF (Central Share) (BRGFS) [BRGF Fund (Special)] (BRGFS) [PO]	rs	
	O	2,48,16.78	2,48,16.78	50,57.00	(-) 1,97,59.78
6801	Loans fo	or Power Projects			
00					
202	Thermal	Power Generation			
Plan	STATE	PLAN (ANNUAL 1	PLAN & XII TH PLAN)		
27. SP058	World B	ank Project- Loans	to WBPDCL (EAP) [PO]		
	O	48,00.00	48,00.00	15,72.25	(-) 32,27.75
789	Special (	Component Plan for	SC		
Plan	STATE	PLAN (ANNUAL	PLAN & XII TH PLAN)		
28. SP022	World B	ank Project - Loans	to WBPDCL (EAP) [PO]		
	O	22,50.00	22,50.00	7,36.99	(-) 15,13.01
796	Tribal A	reas Sub-Plan			
Plan	STATE	PLAN (ANNUAL	PLAN & XII TH PLAN)		
29. SP022	World B	ank Project - Loans	to WBPDCL (EAP) [PO]		
	O	4,50.00	4,50.00	1,47.40	(-) 3,02.60
			ove cases have not been intimated (Jul	y 2016). Similar s	aving was noticed

# Capital ( Charged )

(i) The appropriation closed with a saving of ₹5,10.53 lakh (7.29 per cent of total budget provision).

in the sub-heads at Sl. Nos. 24 to 26 during 2014-2015.

(ii) Saving occurred mainly under :

	Total	Actual	Excess (+)
Head	appropriation	expenditure	Saving (-)
		(₹ in lakh)	

### 6003 Internal Debt of the State Government

00

109 Loans from other Institutions

#### Non Plan

30. 009 Loans from Rural Electrification Corporation of India [PO]

$$\begin{array}{ccc}
O & 45,50.00 \\
S & 24,50.00
\end{array} \qquad 70,00.00 \qquad 64,89.47 \qquad (-) 5,10.53$$

Augmentation of fund through supplementary provision obtained in March 2016 was stated to be required for repayment of loans taken from Rural Electrification Corporation of India. Reasons for final saving have not been intimated (July 2016).

397

## Grant No. 44 PUBLIC ENTERPRISES

	and Major Head	Total grant or appropriation	Actual expenditure (₹ in thousand)	Excess (+ Saving (-	
REVE					
Major					
2852	Industries				
3451	Secretariat-Econor	mic Services			
Amo		}		Nil	
Charge Orig Sup <sub>j</sub> Ame	ed -	}		Nil	
CAPIT	ΓAL -				
Major	Head				
4857	Capital Outlay on	Chemicals and Pharmaceuti	cal Industries		
4858	Capital Outlay on	<b>Engineering Industries</b>			
5075	Capital Outlay on	other Transport Services			
6857	<b>Loans for Chemica</b>	al and Pharmaceutical Indus	tries		
6858	Loans for Engineer	ring Industries			
6860	<b>Loans for Consum</b>	er Industries			
Amo		·· }	<b></b>	Nil	
Charge Orig Sup <sub>j</sub> Ame	ed -	}		Nil	
Notes	and Comments -				
	(i) The Public F	Enterprises Department (Grant	No 44) and The Ind	Justrial Reconstruction	

(i) The Public Enterprises Department (Grant No.44) and The Industrial Reconstruction Department (Grant no. 29) have been merged and a new department bearing Grant No. 67 has been created under name and style Public Enterprises and Industrial Reconstruction vide notification No. 849-Home (Cons)- 05/2014 dated 15.10.2014 following amendment in the West Bengal Rules of Business vide Notification No. 841-Home (Cons)/R2R (Cons)-05/14 dated 14.10.2014.

(ii) No budget provision either through original/ supplementary budget under Revenue (Voted)/(Charged) and Capital (Voted)/(Charged) was provided under the grant during 2015-2016. Accordingly, no expenditure was incurred in the grant.

398

### **Grant No. 45 PUBLIC HEALTH ENGINEERING**

Section and Major Head	Total grant or appropriation	Actual expenditure (₹ in thousand)	Excess (+) Saving (-)
REVENUE -		(\(\frac{1}{111}\) in thousand)	
Major Head			
2049 Interest Payments			
2059 Public Works			
2215 Water Supply and Sanitation			
2250 Other Social Services			
2251 Secretariat-Social Services			
2551 Hill Areas			
Voted - Original Supplementary Amount surrendered during the year (31 March 2016)  Charged - Original Supplementary Amount surrendered during the year (31 March 2016)  CAPITAL - Major Head  4059 Capital Outlay on Public Works  4215 Capital Outlay on Water Supply and 6003 Internal Debt of the State Government  6004 Loans and Advances from the Central	ıt	17,06,66,79 9,79	+1,19,93,97 89,31,82 (-) 51,23 40,21
Voted -			
Original 2,47,19,00 ]	4,13,58,00	1,72,01,07	(-) 2,41,56,93
Amount surrendered during the year (31 March 2016)			1,75,65,55
Charged - Original 1,23,00	1.25.00	50.22	( ) 7477
Original 1,23,00 Supplementary 2,00	1,25,00	50,23	(-) 74,77
Amount surrendered during the year (31 March 2016)			74,77
Notes and Comments -			

# **Notes and Comments -**

### Revenue (Voted)

- (i) Expenditure exceeded the grant by  $\stackrel{?}{\stackrel{\checkmark}{}}$  1,19,93.97 lakh (actual excess:  $\stackrel{?}{\stackrel{\checkmark}{}}$  1,19,93,96,719); the excess requires regularisation.
- (ii) In view of excess of ₹ 1,19,93.97 lakh in the grant, supplementary provision of ₹ 9,99.10 lakh proved to be insufficient.
- (iii) In view of excess of ₹ 1,19,93.97 lakh in the grant, surrender of ₹ 89,31.82 lakh during the year proved unjustified.

## **Grant No. 45 PUBLIC HEALTH ENGINEERING**

(iv) Excess occurred mainly under:

Head		Total grant	Actual expenditure (₹ in lakh)	Excess (+) Saving (-)		
2215	Water Supply and Sanitati	on				
01	Water Supply					
102	Rural Water Supply Program	nmes				
Plan STATE PLAN (ANNUAL PLAN & XII TH PLAN)						
1. SP014	National Rural Drinking Wa (OCASPS) [PH]					
	O 2,77,55.00	2,77,55.00	3,60,36.86	+82,81.86		
789	Special Component Plan for	SC				
Plan	STATE PLAN (ANNUAL	PLAN & XII TH PLAN)				
2. SP026	26 National Rural Drinking Water Programme (State Share) (OCASPS) [PH]					
	O 1,67,63.00	1,67,63.00	1,71,21.28	+3,58.28		
796	Tribal Areas Sub-Plan					
Plan	STATE PLAN (ANNUAL )	PLAN & XII TH PLAN)				
3. SP027	National Rural Drinking Water Programme (State Share) (OCASPS) [PH]					
	O 50,66.00	50,66.00	59,82.85	+9,16.85		
		ove sub-heads occurred due to spee s before onset of draught like situat	•	1		

# 2250 Other Social Services

00

800 Other Expenditure

## Non Plan

4. 030 Expenditure in connection with Gangasagar Mela [PH]

	O	9,00.00	9,00.00	13,18.39	+4,18.39
5.	041 Fire fig	hting arrangement in Gan	arrangement in Ganga Sagar Mela ground		
	O	1,14.58	1,14.58	4,16.05	+3,01.47

Excess expenditure in the above sub-heads occurred due to execution of new ancillary works of Gangasager Mela.

## **Grant No. 45 PUBLIC HEALTH ENGINEERING**

Head		Total grant	Actual expenditure (₹ in lakh)	Excess (+) Saving (-)			
2215	Water Supply and Sanitation						
01	Water Supply						
102	Rural Water Supply Programmes						
Plan STATE PLAN (ANNUAL PLAN & XII TH PLAN)							
6. SP007	P007 Rural Water Supply Schemes Rig Bored tubewells (State Share-NRDWP) [PH]						
	O 2,66.30 R (-) 70.00	1,96.30	4,73.08	+2,76.78			

No specific reason for surrender of fund of ₹ 70.00 lakh in the sub-head have been intimated (July 2016). Excess in the sub-head occurred mainly for payment of wages over budget provision.

#### 2215 Water Supply and Sanitation

01 Water Supply

102 Rural Water Supply Programmes

#### Non Plan

7. 001 Piped Water Supply Scheme (for rural areas) [PH]

Surrender of fund mainly under Salary Component was stated to be made for non-requirement of fund of different allowances for the whole year which could not be properly anticipated. Excess occurred for payment to WBSEDCL to liquidate liabilities on electric charges.

(v) Saving occurred mainly under:

	Total grant	Actual	Excess (+)
Head		expenditure	Saving (-)
		(₹ in lakh)	

## 2215 Water Supply and Sanitation

- 01 Water Supply
- 799 Suspense

#### Non Plan

8. 001 Suspense under Rural Water Supply [PH]

O 6,92.94 R (-)6,92.94

No reason for surrender of entire fund in the sub-head has been intimated (July 2016).

#### 2215 Water Supply and Sanitation

- 01 Water Supply
- 789 Special Component Plan for SC

## Plan STATE PLAN (ANNUAL PLAN & XII TH PLAN)

9. SP020 Piped Water Supply Schemes (NRDWP-State Share) (OCASPS)[PH]

O 2,41.60 R (-) 2,41.60

No specific reason for surrender of entire fund in the sub-head has been intimated (July 2016).

#### 2215 Water Supply and Sanitation

- 01 Water Supply
- 796 Tribal Areas Sub-Plan

#### Plan STATE PLAN (ANNUAL PLAN & XII TH PLAN)

10. SP022 Piped Water Supply Scheme for Tribal Areas Sub plan (NRDWP-State Share) (OCASPS)[ [PH]

O 1,52.60 R (-) 1,52.60

No specific reason for surrender of entire fund of ₹ 1,52.60 lakh in the sub-head has been intimated (July 2016).

Head		Total grant	Actual expenditure (₹ in lakh)	Excess (+) Saving (-)
2215	Water Supply and Sanitation			
01	Water Supply			
102	Rural Water Supply Programmes			
Plan	STATE PLAN (ANNUAL PLAN & XI	I TH PLAN)		
11. SP005	Piped Water Supply Schemes for Rural A NRDWP) (OCASPS) [PH]	Areas (State Share-		
	O 17,70.62 R (-) 17,20.62	50.00	3.67	(-) 46.33
	R (-) 17,20.62			( )
12. SP009	Surface Water based Water Supply Scher	me at Purbasthali [PH]		
	O 5,00.00 R (-) 1,02.00	3,98.00	2,82.61	(-) 1,15.39
	R (-) 1,02.00			
13. SP010	Surface Water based Water Supply Scher Block O 5,00.00 R (-) 1,71.00	me at Raghunathganj-I 3,29.00	2,86.57	(-) 42.43
14. SP011	Surface Water based Water Supply Scher O 8,00.00 R (-) 5,90.00	me for Murshidabad [PH] 2,10.00	2,06.78	(-) 3.22
789	Special Component Plan for SC			
Plan	STATE PLAN (ANNUAL PLAN & XI	I TH PLAN)		
15. SP010	Sewerage and Drainage Schems for Mun	icipalities		
	O 1,80.00 R (-) 91.65	88.35	77.15	(-) 11.20
	K ()71.03 J			
800	Other Expenditure			
Plan	STATE PLAN (ANNUAL PLAN & XI	I TH PLAN)		
16. SP029	Monitoring Cell and Investigation unit [P	PH]		
	Ο 3,21.50	1,17.91	1,17.79	(-) 0.12
	O 3,21.50 R $(-)$ 2,03.59			
	No specific reasons for surrender of funds	s and final saving in the ab	pove sub-heads have	been intimated

(July 2016).

Head			Total grant	Actual expenditure (₹ in lakh)	Excess (+) Saving (-)
2215	Water Supp	ply and Sanitation			
01	Water Supp	ly			
102	Rural Water	r Supply Programmes			
Plan	STATE PL	AN (ANNUAL PLAN &	& XII TH PLAN)		
17. SP006		RIs for Execution of Ruratate Share-NRDWP) [PH	al Water Supply Schemes	(Spot	
	O	18,00.00	18,00.00	16,08.48	(-) 1,91.52
18. SP015	Temporary	Water Supply arrangeme	ent in different Occasion [I	PH]	
	O	85,00.00	85,00.00	83,51.84	(-) 1,48.16
796	Tribal Areas	s Sub-Plan			
Plan	STATE PL	AN (ANNUAL PLAN &	& XII TH PLAN)		
19. SP025		RIs for Execution of Ruratate Share-NRDWP) [PH	al Water Supply Schemes	(Spot	
	O	8,00.00	8,00.00	7,00.14	(-) 99.86
	Reasons for s	saving in the above sub-h	neads have not been intima	ated (July 2016).	
2215	Water Supp	ply and Sanitation			
01	Water Supp	ly			
102	Rural Water	Supply Programmes			
Non Plan					
20. 014	Darjeeling V	Water Supply pumping so	cheme based on Balason R	tiver	
	S	9,99.10	9,99.10	8,83.16	(-) 1,15.94

Supplementary provision of  $\ref{figure}$  9,99.10 lakh in March, 2016 under the sub-head was stated to be required for providing additional fund for maintenance work. Reasons for final saving have not been intimated (July 2016).

Head		Total grant	Actual expenditure (₹ in lakh)	Excess (+) Saving (-)			
2215	Water Supply and Sanitation						
01	Water Supply	Water Supply					
800	Other Expenditure						
Plan	STATE PLAN (ANNUAL PLAN & XI	II TH PLAN)					
21. SP028	Water Supply Schemes for Arsenic-difficother works[PH]	cult areas - Arsenic and					
	$ \begin{array}{ccc} O & & 6,76.80 \\ R & & (-) 3,32.37 \end{array} $	3,44.43	3,35.66	(-) 8.77			
	Surrender of fund mainly under Salary Co for different allowances for the whole yes aving have not been intimated (July 2010)	ar which could not be pr					
<b>2215</b> <i>01</i>	Water Supply and Sanitation Water Supply						
	Direction and Administration						
Non Plan 22. 001							
22. 001	Public Health Engineering[PH] O 1,73,42.02 R (-) 31,62.72	1,41,79.30	1,37,04.36	(-) 4,74.94			
	Surrender of fund of ₹ 31,62.72 lakh in fund for different allowances for the who final saving have not been intimated (July	ole year which could not					
Head		Total grant	Actual expenditure (₹ in lakh)	Excess (+) Saving (-)			
2215	Water Supply and Sanitation						
102 <b>Plan</b> 23. SP013	Water Supply Rural Water Supply Programmes STATE PLAN (ANNUAL PLAN & XII National Rural Drinking Water Programme						
1	OCASPS)[PH]  O 3,58,50.00 R (-) 4,38.36	3,54,11.64	3,54,11.64				
706	<i>)</i>	3,0 1,11.01	3,5 1,11.0 1	•			
Plan	Tribal Areas Sub-Plan  STATE PLAN (ANNUAL PLAN & XII  National Rural Drinking Water Programme  (OCASPS)[PH]						
	O $55,21.00$ R $(-)5,02.37$	50,18.63	50,18.63				

Surrender of funds in the above sub-heads based on actual expenditure was stated to be made due to reduction of central allocations under the schemes.

(v) Suspense:

The expenditure under Revenue (voted) grant included + ₹ 0.00 lakh under the head "Suspense". The head accommodates interim transaction for purchase and supply of materials for construction and maintenance of Public works under Public Health Engineering Department. The nature and accounting procedures of "Suspense" transactions have been explained in note (vi) under the Revenue (Voted) of Grant No.

32 - IRRIGATION AND WATERWAYS.

The transactions under the various sub-heads of "Suspense" are given below:

Major Head a Detailed Units		Opening Balance Debit (+) Credit (-)	Debit	Credit (₹in lakh)	Net Actuals	Closing Balance Debit (+) Credit (-)
2215	Water Supply and Sanitation	, ,				
01 799 Non Plan	Water Supply Suspense					
001	Suspense under Rural Water Supply					
43	Suspense	+6,47.92	+0.00	+0.00	+0.00	+6,47.92
75	Purchase	+16,56.39	+0.00	+0.00	+0.00	+16,56.39
89	Stock	+37,20.92	+0.00	+0.00	+0.00	+37,20.92
90	Miscellaneous Works	+54,24.22	+0.00	+0.00	+0.00	+54,24.22
Total		+1,14,49.45	+0.00	+0.00	+0.00	+1,14,49.45

### Revenue (Charged)

- (i) The appropriation closed with the saving of  $\mathfrak{F}51.23$  lakh (83.96 per cent of total budget provision).
- (ii) In view of saving of  $\mathfrak{F}51.23$  lakh in the appropriation, supplementary provision of  $\mathfrak{F}6.02$  lakh proved to be unjustified.
- (iii) Out of total saving of ₹51.23 lakh in the appropriation, an amount of ₹40.21 lakh was surrendered by the department.
- (iv) Similar saving of ₹ 34.12 lakh (60.82 per cent of total budget provision) was noticed in the appropriation during 2014-2015.

(v) Saving occurred mainly under:

Total Actual Excess (+)
Head appropriation expenditure Saving (-)
(₹ in lakh)

#### 2049 Interest Payments

- 04 Interest on Loans and Advances from Central Government
- 104 Interest on Loans for Non-Plan Schemes

#### Non Plan

25. 013 Interest on Loans for Public Health Sanitation and Water Supply:Neorakhola Water Supply Scheme [PH]

O = S0.00 R = (-)40.21

Surrender of fund of ₹40.21 lakh was stated to be made for non requirement of fund for payment of further dues in the Financial year.

9.79

9.79

### Capital (Voted)

- (i) The grant closed with a saving of  $\stackrel{?}{\sim} 2,41,56.93$  lakh (58.41 per cent of total budget provision).
- (ii) In view of saving of ₹ 2,41,56.93 lakh in the grant supplementary provision of ₹ 1,66,39.00 lakh proved to be unnecessary.
- (iii) Out of total saving of ₹ 2,41,56.93 lakh in the grant, the department surrendered an amount of ₹ 1,75,65.55 lakh during the year.
- (iv) Similar persistent saving was noticed during the last five years as under:

Sav	ings
Amount (₹ in lakh)	Percentage
78,29.71	41.21
93,47.22	21.99
1,65,74.85	40.95
1,77.91	29.49
1,80,37.76	99.54
	Amount (₹ in lakh) 78,29.71 93,47.22 1,65,74.85 1,77.91

(v) Saving occurred mainly under:

	Total grant	Actual expenditure	Excess (+) Saving (-)
Head		(₹ in lakh)	

## 4215 Capital Outlay on Water Supply and Sanitation

01 Water Supply

789 Special Component Plan for SC

#### Plan STATE PLAN (ANNUAL PLAN & XII TH PLAN)

26. SP010 Water Supply Scheme-Surface Water Based under BRGF (Central Share)(BRGFS)[PH]
O 65,00.00 65,00.00 4,59.95 (-) 60,40.05

No specific reason for final saving in the above sub-head has been intimated (July 2016).

Head		Total grant	Actual expenditure (₹ in lakh)	Excess (+) Saving (-)
4215	Capital Outlay on Water Supply and Sa	nitation		
01	Water Supply			
102	Rural Water Supply			
	STATE PLAN (ANNUAL PLAN & XII Externally aided Water Supply Project in V		PH]	
	O 7,50.00 R (-) 7,32.00	18.00	14.42	(-) 3.58
	Special Component Plan for SC			
	STATE PLAN (ANNUAL PLAN & XII Externally aided Water Supply Project in V		риї	
28. 31012	O 22,50.00 R (-) 21,96.00	54.00	43.25	(-) 10.75
796	Tribal Areas Sub-Plan			
	STATE PLAN (ANNUAL PLAN & XII	ŕ		
29. SP013	Externally aided Water Supply Project in	West Bengal (EAP) [F	PHJ	
	O 45,00.00 R (-) 43,92.00	1,08.00	86.52	(-) 21.48
	No specific reason for surrender of funds a (July 2016).	and final saving in the	above sub-heads has l	peen intimated
4059	Capital Outlay on Public Works			
01	Office Buildings			
051	Construction			
	<b>STATE PLAN (ANNUAL PLAN &amp; XII</b> Construction of Office Buildings of P.H.E			
	O 30,80.00 R (-) 26,06.55	4,73.45	4,73.21	(-) 0.24

Specific reasons of reduction of fund by way of re-appropriation and final saving have not been intimated (July 2016).

	Head			Total grant	Actual expenditure (₹ in lakh)	Excess (+) Saving (-)
	4215	Capital O	utlay on Water Supply and S	anitation		
	01	Water Sup	ply			
	102	Rural Wate	er Supply			
	Plan	STATE PI	LAN (ANNUAL PLAN & XI	I TH PLAN)		
31.	SP010	Backward	Region Grant (Special) funded	by the State [PH]		
		S	58,12.00	58,12.00	54,42.88	(-) 3,69.12
	789	Special Co	omponent Plan for SC			
			LAN (ANNUAL PLAN & XI			
32.	SP013		Region Grant (Special) funded	by the State [PH]		
		S	76,49.00	76,49.00	71,67.73	(-) 4,81.27
	796	Tribal Are	as Sub-Plan			
			LAN (ANNUAL PLAN & XI			
33.	SP014		Region Grant (Special) funded			
		S	31,78.00	31,78.00	29,85.57	(-) 1,92.43
	Supplementary provision in the above sub-heads in March 2016 have been stated to be required for additional fund for providing State Fund for schemes under Backward Region Grants (Special) Fund. Reasons for final saving have not been intimated (July 2016).					
	4215	Capital O	utlay on Water Supply and S	anitation		
	01	Water Sup	ply			
	102	Rural Wate	er Supply			
	Plan	STATE PI	LAN (ANNUAL PLAN & XI	I TH PLAN)		
34.	SP007	Water Sup	ply Scheme-Surface Water Ba	sed under BRGF(Centra	l Share)(BRGFS)[PH]	
		O	49,39.00		3,49.68	+3,49.68
		R (-	9) 49,39.00			
	796	Tribal Are	as Sub-Plan			
	Plan	STATE PI	LAN (ANNUAL PLAN & XI	I TH PLAN)		
35.	SP011	Water Sup	ply Scheme-Surface Water Ba	sed under BRGF		
		O	27,00.00		1,77.87	+1,77.87
		R (-	27,00.00	••	1,//.0/	1,//.0/

Surrender for entire funds in the above sub-heads has been stated to be made for releasing of funds under newly created head of accounts relating to 'BRGF' replacing the existing head of accounts. Reasons for final excess have not been intimated (July 2016).

	•				
Capital ( <i>Ch</i>	arged)				
	(i) The appropriation closed with a	a saving of ₹74.77 lakh (59.82	2 per cent of total budge	t provision).	
	<ul> <li>(ii) In view of saving of ₹74.77 lakh in the appropriation supplementary provision of ₹2.00 lakh proved to be unnecessary.</li> <li>(iii) The entire saving of ₹74.77 lakh was surrendered by the department during the year.</li> </ul>				
	(iv) Similar saving of ₹ 35.42 la appropriation during 2014-2015.	akh (29.91 per cent of total	budget provision) was	noticed in the	
	(v) Saving occurred mainly under	:	A atmal	E	
		Total	Actual expenditure	Excess (+ Saving (-)	
Head		appropriation	(₹ in lakh)		
6003	Internal Debt of the State Gover	rnment			
00					
	Loans from Life Insurance Corpo	ration of India			
Non Plan					
36. 00	Loans from Life Insurance Corpo	ration of India [HO]			
	O 13.00				
	$ \left.\begin{array}{cc} S & 2.00 \\ R & (-) 15.00 \end{array}\right\} $	••	••	••	
	Supplementary grant in March 201 No tangible reason for surrender of				
6004	Loans and Advances from the C	Central Government			
01	Non-Plan Loans				
800	Other Loans				
Non Plan	ı				
37. 009	Neorakhola Water Supply Schem	ne [PH]			
	O = 1,10.00 $R = (-) 59.77$	50.23	50.23		

Surrender of fund of  $\mathbf{\xi}$  59.77 lakh was stated to be made for non-requirement of fund for payment of further dues in the financial year.

Section and Major Head		Total grant or appropriation	Actual expenditure (₹ in thousand)	Excess (+) Saving (-)	
REVENUE -				(Vin thousand)	
Major 1	Head				
2013	<b>Council of Ministe</b>	ers			
2235	Social Security an	d Welfare			
2251	Secretariat-Social	Services			
Amou the year Charge Origin Supp Amo	nal lementary unt surrendered during ear (31 March 2016)	41,71,04 } }	41,71,04 86	29,26,04	(-) 12,45,00 Nil (-) 86 Nil
CAPIT	AL -				
Major 1					
4235	Capital Outlay on	Social Secur	rity and Welfare		
Amou		65,00,00	65,00,00	55,97,92	(-) 9,02,08 Nil

# Amount surrendered during the year (31 March 2016)

Supplementary

Charged - Original

### Revenue (Voted)

**Notes and Comments -**

(i) The grant closed with a saving of ₹ 12,45.00 lakh (29.85 per cent of budget provision). No portion of saving of ₹ 12,45.00 lakh was surrendered by the department during the year.

5,20,00

#### Saving

1,24,69

(-) 3,95,31

Nil

Year	Amount (₹ in lakh)	Percentage
2014-2015	18,76.69	38.92
2013-2014	18,26.70	38.14
2012-2013	30,21.43	50.28
2011-2012	24,93.15	46.50

(iii) Saving occurred mainly under:

	Total grant	Actual	Excess (+)
Head	_	expenditure	Saving (-)
		(₹ in lakh)	

### 2235 Social Security and Welfare

- 01 Rehabilitation
- 103 Displaced Persons from former East Pakistan

#### Non Plan

1. 003 District and Sub-divisional Establishments [RE]

15,80.22

12,60.45

(-) 3,19.77

Reasons for enhancement of fund by re-appropriation in the sub-head as well as final saving have not been intimated (July 2016).

#### 2235 Social Security and Welfare

- 01 Rehabilitation
- 202 Other Rehabilitation Schemes

#### Non Plan

2. 021 One Time Payment of Compensation For Rehabilitation (RE)

O 2,16.00

2,16.00

(-) 2,16.00

(-)4,21.20

Reasons for non-utilisation of entire budgeted fund have not been intimated (July 2016).

#### 2235 Social Security and Welfare

- 01 Rehabilitation
- 800 Other Expenditure

#### Non Plan

3. 004 Expenditure in connection with supply of goods [RE]

$$\begin{array}{ccc}
O & 4,30.00 \\
R & (-) 8.80
\end{array}$$
4,21.20

Reasons for reduction of fund by re-appropriation and non-utilisation of residual fund have not been intimated (July 2016).

Head	Total grant	Actual expenditure (₹ in lakh)	Excess (+) Saving (-)		
2235	Social Security and Welfare				
01	Rehabilitation				
103	Displaced Persons from former East Pakistan				
Non Plan					
4. 001	Refugee Relief and Rehabilitation Directorate Establishm	ient			
	O 10,06.49 10,06.49	8,82.78	(-) 1,23.71		
	Reasons for saving in the sub-head have not been intimate sub-head during 2014-2015.	ed (July 2016). Similar saving	occurred in the		
Revenue (C	harged )				
	<ul> <li>(i) Entire budget provision of ₹ 0.86 lakh in the appropria department during the year.</li> <li>(ii) Similar non-utilisation and non-surrender of entire bud since 2011-2012.</li> </ul>		·		
Capital (Vo	ted)				
	(i) The grant closed with a saving of ₹ 9,02.08 lakh (1 saving of ₹ 9,02.08 lakh was surrendered by the department		ision). No portion of		
	<ul> <li>(ii) Similar saving of ₹ 32,76.56 lakh (54.85 per cent of budget provision) was observed in the grant during 2014-2015.</li> <li>(iii) Saving occurred mainly under :</li> </ul>				
Head	Total grant	Actual expenditure (₹ in lakh)	Excess (+) Saving (-)		
4235	Capital Outlay on Social Security and Welfare				
01	Rehabilitation				
201	Other Rehabilitation Schemes				
Plan	STATE PLAN (ANNUAL PLAN & XII TH PLAN)				
5. SP004	Construction of new buildings creation of State Level Arc Office of the R.R.& R. Dte.	chives and			
	O 8,00.00 8,00.00	4,60.28	(-) 3,39.72		
789	Special Component Plan for SC				
Plan	STATE PLAN (ANNUAL PLAN & XII TH PLAN)				
6. SP001	Infrastructure Development in Refugee Colonies through agencies	other			
	O 8,00.00 8,00.00	5,90.78	(-) 2,09.22		
	Reasons for saving in the above sub-heads have not been i	ntimated (July 2016).			

Head	Т	otal grant	Actual expenditure (₹ in lakh)	Excess (+) Saving (-)		
4235	Capital Outlay on Social Security and	Welfare				
01	Rehabilitation					
201	Other Rehabilitation Schemes					
	STATE PLAN (ANNUAL PLAN & XI	-				
7. SP005	Acquisition of Land for Refugee Colony	[RE]				
	O 25,00.00 R (-) 20,00.00	5,00.00	4,90.65	(-) 9.35		
	R $(-) 20,00.00$					

Withdrawal of fund by way of re-appropriation from the sub-head was made for providing additional fund in the sub-head at Sl. No. 8. Reasons for final saving have not been intimated (July 2016).

(iv) Saving mentioned above was partly counter-balanced by excess mainly under:

	Total grant	Actual	Excess (+)
Head		expenditure	Saving (-)
		(₹ in lakh)	

### 4235 Capital Outlay on Social Security and Welfare

- 01 Rehabilitation
- 201 Other Rehabilitation Schemes

#### Plan STATE PLAN (ANNUAL PLAN & XII TH PLAN)

8. SP001 Outlay on Infrastructural development in refugee colonies through other agencies

O 
$$16,00.00$$
 R  $20,00.00$   $36,00.00$   $33,20.66$  (-) 2,79.34

Enhancement of fund by re-appropriation from the sub-head at Sl. No. 7 stated to be required for "development of infrastructural facilities in different refugee colonies of the state of West Bengal". Reasons for final saving have not been intimated (July 2016).

### Capital (Charged)

- (i) The appropriation closed with a saving of  $\ref{3,95.31}$  lakh (76.02 per cent of budget provision). No portion of saving of  $\ref{3,95.31}$  lakh was surrendered by the department during the year.
- (ii) Similar saving was noticed in the appropriation since 2013-2014.

(iii) Saving occurred mainly under:

Head		Total appropriation	Actual expenditure (₹ in lakh)	Excess (+) Saving (-)	
4235	Capital Outlay on Socia	al Security and Welfare			
01	Rehabilitation				
201	Other Rehabilitation Schemes				
	STATE PLAN (ANNUAL PLAN & XII TH PLAN)  Acquisition of Land for Refugee Colony [RE]				
9. 51 003	O 5,20.00	5,20.00	1,24.69	(-) 3,95.31	

Reasons for saving in the sub-head have not been intimated (July 2016).

Section and Major Head  REVENUE -	Total grant or appropriation	Actual expenditure (₹ in thousand)	Excess (+) Saving (-)
Major Head			
2013 Council of Ministers 2049 Interest Payments			
<ul><li>2059 Public Works</li><li>2235 Social Security and Welfare</li></ul>			
2245 Relief on Account of Natural	Calamities		
2251 Secretariat-Social Services			
Voted - Original 9,40,25,23 Supplementary 13,31,33,04 Amount surrendered during the year (31 March 2016)  Charged - Original 21,21,87 Supplementary 3,59 Amount surrendered during the year (31 March 2016)  CAPITAL - Major Head  4059 Capital Outlay on Public Wood 6003 Internal Debt of the State Go		16,46,43,60 3,58	(-) 6,25,14,67 Nil (-) 21,21,88 Nil
Voted - Original 1,09,10,00 Supplementary 17,18 Amount surrendered during the year (31 March 2016)	1,09,27,18	81,31,29	(-) 27,95,89 Nil
Charged - Original 3,42,48 Supplementary Amount surrendered during the year (31 March 2016)  Notes and Comments -	3,42,48	•	(-) 3,42,48 Nil

#### **Notes and Comments -**

### Revenue (Voted)

- (i) In view of overall saving of ₹ 6,25,14.67 lakh (27.52 per cent of total budget provision) in the grant, supplementary provision of ₹ 13,31,33.04 lakh proved to be excessive.
- (ii) No portion of saving was surrendered by the department during the year.
- (iii) Similar saving of  $\ref{89,56.88}$  lakh (9.78 per cent of the budget provision) was observed in the grant during 2014-2015.

(iv) Saving occurred mainly under:

Total grant Actual Excess (+)
Head expenditure Saving (-)

(₹ in lakh)

#### 2245 Relief on Account of Natural Calamities

- 05 State Disaster Response Fund
- 101 Transfer to Reserve Fund and Deposit Accounts

#### Non Plan

1. 004 Assistance to State from National Disaster Response Fund (NDRF) [RL]

S 6,50,53.18 6,50,53.18 .. (-) 6,50,53.18

Creation of fund by supplementary provision obtained in March 2016 was stated to be required for providing Assistance to State from National Disaster Response Fund (NDRF). Reasons for non-utilisation of entire budgeted fund have not been intimated (July 2016).

#### 2235 Social Security and Welfare

- 02 Social Welfare
- 001 Direction and Administration

### Non Plan

2. 004 Directorate of Relief and District Establishment (Relief) [RL]

 $\begin{array}{ccc}
O & 42,73.11 \\
R & 1,06.52
\end{array}$  43,79.63 & 37,90.89 & (-) 5,88.74

Reasons for enhancement of fund by way of re-appropriation and final saving in the above sub-head have not been intimated (July 2016).

#### 2245 Relief on Account of Natural Calamities

- 02 Floods, Cyclones etc.
- 102 Drinking Water Supply

#### Non Plan

3. 001 Repair/Resinking of Tubewells [RL]

O 3,15.00 .. (-) 3,15.00

Reasons for non-utilisation of entire budgeted fund in the above sub-head have not been intimated (July 2016).

Head	Total grant		Actual expenditure (₹ in lakh)	Excess (+) Saving (-)
2235	Social Security and Welfare			
60	Other Social Security and Welfare Programmes	7		
200	Other Programmes			
Non Plan				
4. 011	Expenditure on account of distribution of clothi indigent persons through M.L.As. [RL]	ng etc. among the		
		0= 44		( ) ( ) ( )
	$ \begin{array}{ccc} O & & 43,60.00 \\ R & & (-) 9,72.39 \end{array} $ 33,	87.61	27,27.02	(-) 6,60.59
5. 017	Expenditure on sanctioning special G.R. for des State [RL]  O 4,49.50 R 3,	stitute lepers of the 57.59	1,89.00	(-) 1,68.59
2245	Relief on Account of Natural Calamities			
02	Floods, Cyclones etc.			
112	Evacuation of Population			
Non Plan				
6. 001	Evacuation of marooned people [RL]			
	$ \begin{array}{ccc} O & & 7,10.00 \\ R & & (-) 3,07.05 \end{array} $	02.95	98.50	(-) 3,04.45
	R $(-)$ 3,07.05	02.70	70.20	( ) 3,04.43

Reasons for reduction of fund through re-appropriation and final saving in the above cases have not been intimated (July 2016).

]	Head		Total grant	Actual expenditure (₹ in lakh)	Excess (+) Saving (-)		
	2245	Relief on Account of Natural C	Calamities				
	02	Floods, Cyclones etc.					
	101	Gratuitous Relief					
Nor	Plan						
7.	001	Cash doles [RL]					
		O 2,00.00	2,00.00	84.00	(-) 1,16.00		
8.	002	Food and Clothings – Food [RL	-				
9.	003	O 50,00.00 Food and Clothings – Clothings	50,00.00	18,45.39	(-) 31,54.61		
7.	003	O 36,24.40	36,24.40	29,73.69	(-) 6,50.71		
10.	004	Housing [RL]	30,24.40	27,13.07	(-) 0,30.71		
		O 1,04,00.00	1,04,00.00	1,31.95	(-) 1,02,68.05		
	122	Repairs and restoration of dama works	ged Irrigation and flood contr	ol			
Nor	Plan						
11.	002	Emergency Repair of Flood Pro					
		O 30,00.00	30,00.00	7,78.16	(-) 22,21.84		
		General					
		Management of Natural Disasters, Contingency Plans in disaster prone areas					
	Plan		1.1. 2421 51				
12.	001	Capacity Building under the rec Commission [RL]	ommendation of 13th Financ	e			
		O 5,00.00	5,00.00	56.55	(-) 4,43.45		
		Reasons for saving in the above sub-heads have not been intimated (July 2016).					

(v) Saving mentioned above was partly counter-balanced by excess as under:

	Total grant	Actual	Excess (+)
Head		expenditure	Saving (-)
		(₹ in lakh)	

#### 2245 Relief on Account of Natural Calamities

- 02 Floods, Cyclones etc.
- 111 Ex-gratia payments to bereaved families

#### Non Plan

13. 001 Ex gratia payments to families of dead / missing persons to flood, cyclone etc. [RL]

Augmentation of fund by supplementary provision obtained in March 2016 was stated to be required for providing additional fund for Ex-gratia payments to families for dead/missing persons to flood, cyclone etc. Reasons for further enhancement of fund through re-appropriation and final saving have not been intimated (July 2016).

#### 2245 Relief on Account of Natural Calamities

- 02 Floods, Cyclones etc.
- 114 Assistance to Farmers for purchase of Agricultural inputs

#### Non Plan

14. 001 Supply of Seeds/ Fertilisers etc. for Raising Alternative Crops in Flood / Cyclone Affected Areas [RL]

Enhancement of fund by supplementary provision obtained in March 2016 was stated to be required for providing additional fund for Supply of Seeds/Fertilizers etc. for Raising Alternative Crops in Flood/Cyclone Affected Areas. Reasons for final excess in the sub-head have not been intimated (July 2016).

	Head			Total grant	Actual expenditure (₹ in lakh)	Excess (+) Saving (-)				
	2235	Social Secu	rity and Welfare							
	02	Social Welf	Social Welfare							
	800	Other Expe	nditure							
Noi	n Plan									
15.	005	Provision for	or Starvation G.R. [	[RL]						
		O R	1,80.00 6,28.47	8,08.47	8,08.27	(-) 0.20				
		Other Social	al Security and Welj	fare Programmes						
Noi	n Plan									
16.	042		yments to the famil unstroke/snakebite[	lies of indigent victims due to dea [RL]	ath					
		O R	9,40.00 }	10,90.00	10,47.17	(-) 42.83				
Reasons for enhancement of fund by way of re-appropriation and final saving in the above sub-heads have not been intimated (July 2016).										
	2235	Social Secu	rity and Welfare							
	02	Social Welfare								
	800	Other Expe	nditure							
Noi	n Plan									
17.	004	Provision fo	or Normal G.RFoo	od and Clothes (Relief Deptt.) [R	L]					

51,15.00

66,90.51 +15,75.51

O 51,15.00

]	Head	Total grant		Total grant	Actual expenditure (₹ in lakh)	Excess (+) Saving (-)		
	2245	Relief on A	ecount of Natural Calan	nities				
	02	Floods, Cyc	lones etc.					
	193	Assistance to Bodies/Insti	o Local Bodies and other tutions	non - Government				
Non	Plan							
18.	001	Assistance to water [RL]	o local bodies for restorat	ion of supply of drinking				
		O	2,00.00	2,00.00	5,12.92	+3,12.92		
19.	002	Emergency natural calar		erties damaged/destroyed by				
		O	3,54.75	3,54.75	4,38.94	+84.19		
	282	Public Healt	h					
Non	ı Plan							
20.	001	Expences or	Public Health Measures					
		O	3.10	3.10	97.55	+94.45		
	05	State Disast	er Response Fund					
	101	Transfer to I	Reserve Fund and Deposi	t Accounts [RL]				
Non	n Plan		-					
21.	002	State Disaste	er Response Fund (SDRL	(Central Share) [RL]				
		O 2,	91,75.00	2,91,75.00	3,87,00.00	+95,25.00		
22.	003	State Disaste	er Response Fund (SDRF	() (State Share) [RL]				
		O	97,25.00	97,25.00	1,29,00.00	+31,75.00		
	80	General						
	800	Other Expen	nditure					
Non	ı Plan							
23.	002	Supply of m	ilk powder [RL]					
		O	0.13	0.13	1,19.00	+1,18.87		
24.	005	Supply of Ta	arpaulins etc. [RL]					
		O	54,50.00	54,50.00	87,47.62	+32,97.62		
25.	008		arooned people affected l f Relief Camps/ Centres [	by flood, cyclone, tornado et [RL]	c.			
		O	15,08.00	15,08.00	26,19.34	+11,11.34		
		Reasons for e	asons for excess in the above cases have not been intimated (July 2016).					

#### (v) STATE DISASTER RESPONSE FUND (SDRF):

The State Disaster Response Fund (SDRF) is a fund constituted under section 48(1)(a) of the Disaster Management Act.2005.

Similarly the Central Govt. has constituted the National Disaster Response Fund(NDRF)under section 46 Sub-section (1) of Disaster management Act.2005 for meeting any threatening disaster situation or disaster. The Thirteenth Finance Commission (TFC) has made provision of fund for SDRF in its recommendation which has been accepted by GOI. In keeping with the above provision of TFC and Disaster management Act.2005 the Govt. of India has framed guidelines for administration and constitution of NDRF at the National level and SDRF at the State level and guidelines in constitution and administration thereof were communicated vide Ministry of Home Affair's letter dated 28.09.2010.

The SDRF has been constituted by the Govt. of West Bengal from the year 2010-2011 in the Public Account under the Revenue Fund bearing interest. Balances under erstwhile Calamity relief fund has since been transferred to SDRF and has been reflected in statement No. 21 of Finance Accounts 2015-2016.

The year wise flow of fund from Centre and State is as per the table below:

(₹ in Crore)

Year	2010-11	2011-12	2012-13	2013-14	2014-15	2015-16	Total
Central Share	228.62	240.05	252.05	264.65	277.88	387.00	1650.25
State Share	76.21	80.02	84.02	88.22	92.63	129.00	550.10
Total	304.83	320.07	336.07	352.87	370.51	516.00	2200.35

During the financial year 2015-2016, a sum ₹ 5,16.00 crore has been credited to "8121-General and Other Reserve Fund-122-SDRF" by giving debit to Demand No-47 under the Major head: 2245-Relief of account of Natural Calamities-05-State Disaster Response Fund-101-Transfer to Reserve Funds and Deposit Accounts-SDRF. The details of the amount credited is given below:

States Contribution to SDRF ₹ 1,29,00,00 thousand

Centres Contribution to SDRF ₹ 3,87,00,00 thousand

At the end of the year 2015-2016, a sum of ₹ 9,66,99,54 thousand has been debited to the Fund under the major head "8121-General and Other Reserve Fund-122-SDRF" by giving Deduct debit to "2245-Relief on Account of Natural Calamities-05 SDRF-901-Transfer to Reserve Fund and Deposit Accounts".

Details of expenditure would be reflected in statement No. 15 of the Finance Accounts under the Major Head "2245-Relief on Account of Natural Calamities". Similarly details of Receipts and Disbursements to/from the Fund have been reflected in Statement No. 21 of the Finance Accounts.

### Revenue (Charged)

- (i) The appropriation closed with a substantial saving of  $\mathcal{E}$ 21,21.88 lakh (99.83 per cent of total provision). No portion of saving was surrendered by the department during the year.
- (ii) In view of saving of  $\ref{21,21.88}$  lakh in the appropriation, supplementary provision of  $\ref{3.59}$  lakh proved unnecessary.
- (iii) Similar saving of ₹21,21.87 lakh (100 per cent of budget provision) was noticed in the appropriation during 2014-15.
- (iv) Saving occurred mainly under:

Head	Total	Actual	Excess (+)
	appropriation	expenditure	Saving (-)
		(₹ in lakh)	

#### 2049 Interest Payments

01 Interest on Internal Debt

200 Interest on Other Internal Debts (Charged)

#### Non Plan

26. 008 Interest on Loans from Housing and Urban Development

Corporation [RL]

*O* 40.00 40.00 .. (-) 40.00

05 Interest on Reserve Funds

105 Interest on General and other Reserve Funds

#### Non Plan

27. 002 Interest on State Disaster Response Fund [RL]

*O* 20,81.87 20,81.87 .. (-) 20,81.87

Reasons for non-utilisation of entire budgeted fund in the above sub-heads have not been intimated (July 2016).

## Capital (Voted)

- (i) In view of saving of ₹ 27,95.89 lakh (25.59 per cent of budget provision) in the grant, supplementary provision of ₹ 17.18 lakh proved unjustified.
- (ii) No portion of saving was surrendered by the department during the year.
- (iii) Similar saving of ₹ 2,65.85 lakh (9.08 per cent of total budget provision) was observed in the grant during 2014-2015.
- (iv) Saving occurred mainly under:

Head	Total grant	Actual	Excess (+)
	_	expenditure	Saving (-)
		(₹ in lakh)	

#### 4059 Capital Outlay on Public Works

60 Other Buildings

051 Construction

#### Plan STATE PLAN (ANNUAL PLAN & XII TH PLAN)

28. SP012 Construction of Multipurpose Cyclone Shelter (MPCS) (Central Share) (OCASPS) [RL]

) 75,00.00 75,00.00 39,12.05 (-) 35,87.95

Reasons for saving in the above sub-head have not been intimated (July 2016).

(v) Excess occurred mainly under:

Head	Tot	al grant	Actual expenditure (₹ in lakh)	Excess (+) Saving (-)
4059	Capital Outlay on Public Works			
60	Other Buildings			
051	Construction			
Plan	STATE PLAN (ANNUAL PLAN & XII	TH PLAN)		
. SP004	Construction of Relief Godowns / Stores a	t District Level [RL]		
	O 1,00.00 R 3,00.00	4,00.00	4,01.68	+1.68

Reasons for enhancement of fund by way of re-appropriation and final excess in the above sub-head have not been intimated (July 2016).

#### 4059 Capital Outlay on Public Works

60 Other Buildings

051 Construction

### Plan STATE PLAN (ANNUAL PLAN & XII TH PLAN)

30. SP013 Construction of Multipurpose Cyclone Shelter (MPCS) (State Share) (OCASPS)[RL]

O 8,00.00 8,00.00 13,04.05 +5,04.05

Reasons for excess in the above case have not been intimated (July 2016).

## Capital (Charged)

29.

- (i) Entire budget provision of ₹3,42.48 lakh in the appropriation remained unutilised.
- (ii) No portion of the unutilised budget provision was surrendered by the department during the year.
- (iii) Similar non-utilisation of entire budget provision was noticed in the appropriation during 2014-2015.

(iv) Saving occurred mainly under:

Head			Total appropriation	Actual expenditure (₹ in lakh)	Excess (+) Saving (-)
6003	3 Internal 1	Debt of the State (	Government		
00	)				
109	Loans fro	m other Institutions	S		
Non Plan	ı				
31. 02	2 Loans fro	m the Housing and	Urban Development Corporation	[RL]	
	0	3,42.48	3,42.48		(-) 3,42.48

Reasons for non-utilisation of entire budgeted fund in the above sub-head have not been intimated (July 2016).

## Grant No. 48 SCIENCE AND TECHNOLOGY (All Voted)

Section a REVEN Major I	Head		al grant	Actual expenditure (₹ in thousand)	Excess (+) Saving (-)
3425	Other Scientific I Secretariat-Econ				
3451	Secretariat-Econ	onne services			
Voted - Origin		23,35,54	23,35,54	25,57,08	+2,21,54
Amou	ementary int surrendered during ar (31 March 2016)	)	, ,	, ,	1,13,31
Notes a	and Comments -				
	ie( Voted )				
	regularisation.  (ii) In view of e injudicious.	xcess over budget prov		al excess : ₹ 2,21,53,575); ₹ 1,13.31 lakh during the	-
	(III) Excess occur	rred mainly under:			
	Head		Total grant	Actual expenditure (₹ in lakh)	Excess (+) Saving (-)
	3425 Other Scient	ific Research			
	60 Others				
	200 Assistance to	other Scientific bodies			
		N (ANNUAL PLAN &			
1.		ral and Cryogenic Tech	nologies		
	O R	20.00 41.66 }	61.66	61.66	

Reasons for augmentation of fund by way of re-appropriation have not been intimated (July 2016).

## Grant No. 48 SCIENCE AND TECHNOLOGY

**Total grant** 

Excess (+)

Actual

Head			expenditure (₹ in lakh)	Saving (-)
3425	Other Scientific Research			
60	Others			
200	Assistance to other Scientific bodies			
Plan	STATE PLAN (ANNUAL PLAN & XII TI	H PLAN)		
2. SP001	Financial Assistance to other scientific bodie scientific projects/surveys/research/training a science popularisation programme (ST)		<i>.</i> &	
	O 6,00.00 R (-) 31.18	5,68.82	9,25.97	+3,57.15
	Reasons for reduction of fund by re-appropri (July 2016).  (iv) Excess mentioned above was partly off-se			ot been intimated
Head	Total	grant	Actual expenditure (₹ in lakh)	Excess (+) Saving (-)
3451	Secretariat-Economic Services			
00				
090	Secretariat			
Non Plan				
3. 024	Science and Technology Department (ST)			
	O 4,10.02 R (-) 87.24	3,22.78	3,18.59	(-) 4.19

Reasons for reduction of fund by re-appropriation/surrender and final saving have not been intimated (July 2016).

## **Grant No. 48 SCIENCE AND TECHNOLOGY**

Head		Total grant	Actual expenditure (₹ in lakh)	Excess (+) Saving (-)
3425	Other Scientific Research			
60	Others			
200	Assistance to other Scientific bodies			
Plan	STATE PLAN (ANNUAL PLAN &	& XII TH PLAN)		
4. SP002	West Bengal State council of Science	e &Technology [ST]		
	O 5,75.00 R (-) 33.89	5,41.11	5,23.00	(-) 18.11

Reasons for reduction of fund by re-appropriation/surrender and final saving have not been intimated (July 2016).

## Grant No. 49 SPORTS AND YOUTH SERVICES (All Voted)

Section and Major Head	Total grant	Actual expenditure	Excess (+)
REVENUE - Major Head  2059 Public Works		(₹ in thousand)	Saving (-)
2204 Sports and Youth Services			
2251 Secretariat-Social Services			
Voted - Original 3,44,72,34 Supplementary 12,61,15 Amount surrendered during the year (31 March 2016)	3,57,33,49	3,33,45,49	(-) 23,88,00 Nil

#### **CAPITAL** -

## **Major Head**

## 4202 Capital Outlay on Education, Sports, Art and Culture

<b>T</b> 7	^	ŧ۸	A	
v	()	ıe	(1	-

oteu -	40.00.00			
Original	40,00,00	41,00,00	36,66,00	(-) 4,34,00
Supplementary	1,00,00			
Amount surrendered during				Nil
the year (31 March 2016)				

### **Notes and Comments -**

### Revenue (Voted)

- (i) In view of overall saving of ₹23,88.00 lakh (6.68 per cent of budget provision), supplementary provision of ₹12,61.15 lakh proved to be unjustified
- (ii) No portion of saving was surrendered by the department during the year.
- (iii) Persistent saving was noticed in the grant during the preceding five years as under:

#### Saving

Year	Amount (₹ in lakh)	Percentage
2014-2015	25,37.58	7.70
2013-2014	35,98.26	12.62
2012-2013	61,23.31	26.11
2011-2012	37,45.38	28.06
2010-2011	48,52.21	41.01

(iv) Saving occurred mainly under:

	(iv) Saving occurred mainly under:		
Head	Total grant	Actual expenditure (₹ in lakh)	Excess (+) Saving (-)
2204	Sports and Youth Services		
00	•		
789	Special Component Plan for SC		
Plan	STATE PLAN (ANNUAL PLAN & XII TH PLAN)		
1. SP008	Vocational Training and Self-Employment Schemes [YS]		
	O 1,04.40 R (-) 1,04.40		
<b>2204</b>	No specific reason for withdrawal of entire fund by way o 2016).  Sports and Youth Services	f re-appropriation have been	intimated (July
103	Youth Welfare Programmes for Non Students		
Plan	STATE PLAN (ANNUAL PLAN & XII TH PLAN)		
2. SP003	Vocational Training and Self-Employment Scheme [YS]		
	$ \begin{array}{ccc} O & & 3,15.00 \\ R & & (-) 1,50.00 \end{array} $ 1,65.00	1,60.78	(-) 4.22
3. SP006	Promotion of Mountaineering Including Formation and W of West Bengal Mountaineering Foundation	orking orking	
	O 2,25.00 R (-) 1,24.31	97.40	(-) 3.29
4. SP015	Mini Indoor Games / Recreation Complexes		
	O $27,00.00$ R $(-) 10,27.32$ 16,72.68	16,02.68	(-) 70.00
104	Sports and Games		
Plan	STATE PLAN (ANNUAL PLAN & XII TH PLAN)		
5. SP003	Campus Works, Stadium, Playground etc. (State Share) [S	SP]	

5,38.76

5,37.39

(-) 1.37

35,00.00 (-) 29,61.24

O

R

Head		Total grant	Actual expenditure (₹ in lakh)	Excess (+) Saving (-)
6. SP00	8 Swimming Pool at Subhas Sarobar a [SP] O 9,00.00 R (-) 3,00.00	nd Rabindra Sarobar Stadium 6,00.00	5,99.57	(-) 0.43
Pla	Special Component Plan for SC  STATE PLAN (ANNUAL PLAN & Gymnasium and Purchase of Gymna  O 3,00.00	astic Equipments [YS]	1 44 00	( ) 0.51
	O 3,00.00 R (-) 1,55.49 Reasons for reduction of fund by way not been intimated (July 2016).	1,44.51  v of re-appropriation and final	1,44.00 saving in the above	(-) 0.51
00	4 Sports and Youth Services 4 Sports and Games			
<b>Pla</b> 8. SP01	Sports and Games  1 STATE PLAN (ANNUAL PLAN &  2 Sports Hostels [SP]  2 O 3,50.00  R (-) 2,34.48	& XII TH PLAN) 1,15.52		(-) 1,15.52
Pla	Special Component Plan for SC  The STATE PLAN (ANNUAL PLAN & Campus Works, Stadium, Playgroun			
Pla	O 7,00.00 R (-) 3,50.70  Tribal Areas Sub-Plan STATE PLAN (ANNUAL PLAN &			(-) 3,49.30
10. SP00	9 Campus Works, Stadium, Playgroun O 8,00.00 R (-) 5,15.15	ds etc. [SP] 2,84.85	<del>.</del>	(-) 2,84.85

Reasons for reduction of fund by way of re-appropriation and non-utilisation of entire residual fund in the above cases have not been intimated (July 2016).

	Head			Total grant	Actual expenditure (₹ in lakh)	Excess (+) Saving (-)	
	2204	Sports a	nd Youth Services				
	00						
	001	Direction	n and Administration				
Nor	ı Plan						
11.	001	Directora	ate of Youth Services				
		0	25,85.73	25,85.73	19,22.51	(-) 6,63.22	
Nor	102 <b>n Plan</b>	Youth W	Velfare Programmes for	Students			
12.	016	Youth C	entre Schemes [YS]				
		0	5,12.86	5,12.86	3,51.18	(-) 1,61.68	
		Reasons f	for saving in the above s	sub-heads have not been intim	ated (July 2016).		
	2204	Sports a	nd Youth Services				
	00						
	104	Sports an	nd Games				
	Plan	n STATE PLAN (ANNUAL PLAN & XII TH PLAN)					
13.	SP004	Expansio	on of Sports and Games	s for Women [SP]			
		O	10,00.00				
		R	(-) 9,96.88	3.12	3.12	••	
		Reasons f	for withdrawal of fund	by way of re-appropriation bas	sed on actual expenditu	re have not been	

(v) Saving mentioned above was partly counter-balanced by excess mainly under :

		(v) Saving mentioned above was partly counter-balanced by excess mainly under:					
	Head			Tot	al grant		Excess (+) Saving (-)
	2204	Sports and	Youth Ser	vices			
	00						
	104	Sports and	Games				
	Plan	STATE PI	AN (ANNU	JAL PLAN & XII	TH PLAN)		
14.	SP001	Improveme	ent of Sports	and Games			
		O R	49,10.00 <b>3</b>		1,02,68.45	1,05,57.22	+2,88.77
		No specific intimated (J	reason for	augmentation of fu	and by way of re-approp	priation and final exce	ss have been
	2204	Sports and	Youth Serv	vices			
	<i>00</i> 102	Youth Welf	are Program	nmes for Students			
	Plan	STATE PL	AN (ANNU	JAL PLAN & XII	TH PLAN)		
15.	SP010	Annual You	ıth Festivals	at State Level			
		O	22,00.00 } 5,54.12 }		27,54.12	27,50.24	(-) 3.88
		R	5,54.12				
		No tangible reasons for enhancement of fund by way of re-appropriation and final saving have been intimated (July 2016).					
	2204	Sports and	Youth Serv	vices			
	00						
			Č	nmes for Students			
				JAL PLAN & XII	TH PLAN)		
16.	SP003	Developme		•			
		O S R	39,00.00 7,57.35 11,82.81		58,40.16	49,60.64	(-) 8,79.52
		Reasons for enhancement of fund by way of re-appropriation have not been intimated (July 2016). Further augmentation of fund by supplementary provision obtained in March 2016 was stated to be required for providing additional fund for Development of rural sports. Reasons for final saving have not been intimated (July 2016).					stated to be
17.	SP008	Setting up o	of Youth Ho	stels outside and ins	side the State [YS]		
		О	30,00.00		30,00.00	32,34.57	+2,34.57

Reasons for excess in the sub-head have not been intimated (July 2016).

## Capital (Voted)

- (i) Though the grant closed with a saving of ₹ 4,34.00 lakh (10.59 per cent of budget provision), supplementary provision of ₹ 1,00.00 lakh proved to be unnecessary.
- (ii) No portion of saving was surrendered by the department during the year.
- (iii) Saving occurred mainly under:

Head	Total grant	Actual	Excess (+)
	_	expenditure	Saving (-)
		(₹ in lakh)	

### 4202 Capital Outlay on Education, Sports, Art and Culture

- 03 Sports and Youth Services
- 789 Special Component Plan for Scheduled Castes

#### Plan STATE PLAN (ANNUAL PLAN & XII TH PLAN)

18. SP001 Construction related to Sports Stadium etc.

$$\begin{array}{ccc}
O & 10,00.00 \\
S & 1,00.00
\end{array}$$
11,00.00
9,88.57
(-) 1,11.43

Augmentation of fund through supplementery provision obtained in March 2016 was stated to be required for construction of sports stadium. Reasons for final saving have not been intimated (July 2016).

#### 4202 Capital Outlay on Education, Sports, Art and Culture

- 03 Sports and Youth Services
- 102 Sports Stadium

#### Plan STATE PLAN (ANNUAL PLAN & XII TH PLAN)

19. SP001 Construction related to Sports Stadium etc.

O 20,00.00 20,00.00 17,58.53 (-) 2,41.47

796 Tribal Area Sub Plan

#### Plan STATE PLAN (ANNUAL PLAN & XII TH PLAN)

20. SP001 Construction related to Sports Stadium etc.

O 10,00.00 (-)81.0910.00.00 9.18.91

Reasons for saving in the above sub-heads have not been intimated (July 2016).

435

### **Grant No. 50 SUNDERBAN AFFAIRS (All Voted)**

Section and Major Head		Total grant	Actual expenditure (₹ in thousand)	Excess (+) Saving (-)
REVENUE -				
Major Head 2575 Other Special Are	eas Programm	nes		
Voted - Original Supplementary Amount surrendered during the year (31March 2016)	2,98,66,00	2,98,66,00	2,39,01,53	(-) 59,64,47 Nil

### **CAPITAL** -

## **Major Head**

## 4575 Capital Outlay on other Special Areas Programmes

### Voted -

Original	1,00,00,00	1,00,00,00	47,10,26	(-) 52,89,74
Supplementary	<b>.</b> ∫	1,00,00,00	47,10,20	(-) 32,07,74
Amount surrendered during	g			Nil
the year (31 March 2016)				

# Notes and Comments - Revenue ( Voted )

- (i) No portion of saving of  $\stackrel{?}{\stackrel{?}{?}}$  59,64.47 lakh (19.97 per cent of the budget provision) in the grant was surrendered by the department during the year.
- (ii) Similar persistent saving was observed in the grant during the last five years as under:

	Sav	vings
Year	Amount (₹ in lakh)	Percentage
2014-2015	44,73.50	19.30
2013-2014	9,29.26	5.44
2012-2013	64,49.40	32.37
2011-2012	75,21.29	43.33
2010-2011	58,32.59	53.62

#### Grant No. 50 SUNDERBAN AFFAIRS

(iii) Saving occurred mainly under: Actual Excess (+) **Total grant** expenditure Saving (-) Head (₹ in lakh) 2575 Other Special Areas Programmes 80 General 799 Suspense Non Plan 001 Sunderban Development Board [SA] 1. O 5,10.13 5,10.13 (-)5,10.13Reasons for non-utilisation of entire budgeted fund have not been intimated (July 2016). 2575 Other Special Areas Programmes 02 Backward Areas 101 Area Development Non Plan 001 Development of Sunderban [SA] 2. O 23,55.87 23,55.87 20,06.23 (-) 3,49.64 Plan STATE PLAN (ANNUAL PLAN & XII TH PLAN) 3. SP001 Development of Sunderban [SA] O 1,01,91.00 1,01,91.00 87,33.25 (-) 14,57.75 789 Special Component Plan for SC Plan STATE PLAN (ANNUAL PLAN & XII TH PLAN) 4. SP001 Development of Sunderban [SA] O 1,40,11.00 1,09,98.57 1,40,11.00 (-) 30,12.43 796 Tribal Areas Sub-Plan Plan STATE PLAN (ANNUAL PLAN & XII TH PLAN) 5. SP008 Development of Sunderban [SA] O 27,98.00 27,98.00 21,63.48 (-)6,34.52

Reasons for saving in the above sub-heads have not been intimated (July 2016). Similar saving was noticed in the sub-heads at Sl. Nos. 1 and 5 since 2010-2011 and in the sub-head at Sl. Nos. 2 and 3 during 2014-2015.

### **Grant No. 50 SUNDERBAN AFFAIRS**

#### (iv) Suspense:

The expenditure under Revenue (Voted) grant included (+) ₹ 0.00 lakh under the head "Suspense". The head accommodates interim transaction for purchase and supply of materials for construction and maintenance works of the Public Works Department. The nature and accounting procedures of "Suspense" transactions have been explained in note (vi) under the Revenue section of Grant No. 32 – IRRIGATION AND WATERWAYS.

The transactions under the various sub-heads of "Suspense" are given below:

	Major Head and Detailed Units	Opening Balance Debit (+) Credit (-)	Debit	Credit (₹ in lakh)	Net Actuals	Closing Balance Debit (+) Credit (-)
2575	Other Special Areas Programmes					
80	General					
799	Suspense					
Non Plan						
001	Sunderban Development Board					
75	Purchase	(-) 20.58	+ 0.00	+ 0.00	+ 0.00	(-) 20.58
89	Stock	+ 1,38.61	+ 0.00	+ 0.00	+ 0.00	+ 1,38.61
90	Miscellaneous Works	+ 2,64.90	+ 0.00	+ 0.00	+ 0.00	+ 2,64.90
Total		+ 3,82.93	+ 0.00	+ 0.00	+ 0.00	+ 3,82.93

## Grant No. 50 SUNDERBAN AFFAIRS

# Capital(Voted)

- (i) No portion of saving of ₹ 52,89.74 lakh (52.90 per cent of budget provision) was surrendered by the department during the year.
- (ii) Similar persistent saving was observed in the grant during the last three years as under :

Savings
unt Percentage
57.86
51.71
.40 31.03

(iii) Saving occurred mainly under:

Head		То	tal grant	Actual expenditure (₹ in lakh)	Excess (+) Saving (-)
4575	Capital Out	tlay on other Special Areas I	Programme		
02	Backward A	reas			
789	Special Com	nponent Plan for Schedule Cas	stes		
Plan	STATE PLA	AN (ANNUAL PLAN & XII	TH PLAN)		
6. SP001	Infrastructur RIDF (RIDF	re Facilities for Development (F) (SA)	of Sunderban Areas unde	er	
	O	22,00.00	22,00.00	9,60.76	(-) 12,39.24
796	Tribal Areas	s Sub-Plan			
Plan	STATE PLA	AN (ANNUAL PLAN & XII	TH PLAN)		
7. SP001	Infrastructur RIDF (RIDF	re Facilities for Development (F) (SA)	of Sunderban Areas unde	er	
	O	6,00.00	6,00.00	1,43.98	(-) 4,56.02
800	Other expen	diture			
Plan	STATE PLA	AN (ANNUAL PLAN & XII	TH PLAN)		
8. SP001	Infrastructur	re Facilities for Development	of Sunderban Areas unde	er	

 SP001 Infrastructure Facilities for Development of Sunderban Areas under RIDF (RIDF) [SA]

O 72,00.00 72,00.00 36,05.51 (-) 35,94.49

Reasons for saving in the above sub-heads have not been intimated (July 2016). Similar saving was noticed in the sub-head at Sl. No. 6 since 2010-2011 and in the sub-head at Sl. No. 8 since 2011-2012.

439

## **Grant No. 51 TECHNICAL EDUCATION AND TRAINING (All Voted)**

Section and Major Head	Total grant	Actual expenditure	Excess (+) Saving (-)	
	(₹ in		Saving (-)	
REVENUE -				
Major Head				
2203 Technical Education				
2230 Labour and Employment				
2251 Secretariat-Social Services				
Voted - Original 3,85,03,44 Supplementary 57,19,27	4,42,22,71	3,11,75,85	(-) 1,30,46,86	
Supplementary 57,19,27 ∫				
Amount surrendered during the year (31 March 2016)			Nil	

### **CAPITAL** -

## **Major Head**

4202 Capital Outlay on Education, Sports, Art and Culture

2011-2012

2010-2011

4250 Capital Outlay on Other Social Services

### Voted -

Original	4,41,48,00	4,51,78,65	3,10,97,64	(-) 1,40,81,01
Supplementary	10,30,65			*,
Amount surrendered du	ring			Nil
the year (31 March 2016	6)			

### **Notes and Comments -**

### Revenue (Voted)

(i) In view of overall saving of  $\ref{1,30,46.86}$  lakh (29.50 per cent of budget provision), supplementary provision of  $\ref{57,19.27}$  lakh proved to be injudicious.

Saving

24.71

19.42

- (ii) No portion of saving of ₹ 1,30,46.86 lakh was surrendered by the department during the year.
- (iii) Similar persistent saving was observed in the grant during last five years as under :

Year	Amount (₹ in lakh)	Percentage
2014-2015	84,73.16	19.26
2013-2014	76,10.23	19.54
2012-2013	63,08.73	17.33

85,67.51

59,27.23

(iv) Saving occurred mainly under:

Head		,	Total grant	Actual expenditure (₹ in lakh)	Excess (+) Saving (-)
2230	Labour and	Employment			
03	Training				
003	Training of C	Craftsmen & Supervisors	S		
Plan	STATE PLA	AN (ANNUAL PLAN &	X XII TH PLAN)		
1. SP001	Craftsmen T	raining [ET]			
	O R	6,56.00 1,79.00	8,35.00	2,44.31	(-) 5,90.69
	Reasons for e (July 2016). <b>Technical E</b>		way of re-appropriation an	d final saving have not	been intimated
00					
103	Technical So	chools			
Non Plan					
2. 001	Grants to No	on-Government Technica	al Schools [ET]		
	O	8,14.97	8,14.97	2,64.69	(-) 5,50.28
105	Polytechnics	3			
Non Plan					
3. 001	Polytechnics				
Plan		97,82.22 AN (ANNUAL PLAN &	97,82.22 XII TH PLAN)	95,18.98	(-) 2,63.24
		Diploma Courses [ET]			
	-	27,31.00	27,31.00	20,50.89	(-) 6,80.11
5. SP003			nd Vocational Education mmunity Polytechnics [ET]		(-) 1,02.05
	O	1,05.00	1,05.00	2.95	(-) 1,02.03
789	Special Com	nponent Plan for SC			
		AN (ANNUAL PLAN &	X XII TH PLAN)		
6. SP001	-	s-Diploma Courses [ET]			
	O	6,53.00	6,53.00	5,13.47	(-) 1,39.53

Head	Total grant		Actual expenditure (₹ in lakh)	Excess (+) Saving (-)
2230	Labour and Employment			
03	Training			
003	Training of Craftsmen & Supervisors			
Plan	STATE PLAN (ANNUAL PLAN &	XII TH PLAN)		
7. SP008	Skill Development Mission (Central S			
	O 29,00.00	29,00.00	5,51.99	(-) 23,48.01
	Apprenticeship Training			
Non Plan	National Ammenticashin Training [ET]	1		
8. 001	National Apprenticeship Training [ET] O 6.27.22	-	5 27 97	() 00 25
790	-,	6,27.22	5,37.87	(-) 89.35
789	Special Component Plan for S C  STATE PLAN (ANNUAL PLAN & :	VII TII DI AN)		
	Skill Development Mission (Central S.	ŕ		
<i>y.</i> 22	O 9,00.00	9,00.00	1,50.00	(-) 7,50.00
796	Tribal Areas Sub-Plan	,	,	() 1,4-1111
Plan	STATE PLAN (ANNUAL PLAN & 1	XII TH PLAN)		
10. SP001	Skill Development Mission (Central S	hare) (OCASPS)		
	O 3,19.00	3,19.00	1,00.00	(-) 2,19.00
	Reasons for saving in the above sub-hea	ads have not been intimated	d ( July 2016).	
2203	<b>Technical Education</b>			
00				
105	Polytechnics			
Non Plan				
11. 003	Grants to Non-Government Polytechnic	ics [ET]		
	O 6,29.65 R (-) 27.60	6,02.05	4,85.17	(-) 1,16.88
	R (-) 27.60 \int \			
789	Special Component Plan for SC			
Plan	STATE PLAN (ANNUAL PLAN &	XII TH PLAN)		
12. SP004	Introduction of Vocational Education of WBSCVE&T [ET]	& Training under		
	O 6,00.00	4,35.00	3,48.26	(-) 86.74
	R (-) 1,65.00 J			

Head	Total grant		Actual expenditure (₹ in lakh)	Excess (+) Saving (-)
800	Other Expenditure			
Non Plan				
13. 002	The West Bengal State Council of Technical E	Education [ET]		
	O 1,01.46 R (-) 84.86	16.60	16.44	(-) 0.16
<b>2203</b> 00	Technical Education			
800	Other Expenditure			
	STATE PLAN (ANNUAL PLAN & XII TH Strengthening of Technical Education Service			
	O 4,20.00 R (-) 1,00.00	3,20.00	2,40.76	(-) 79.24
15. SP010	Introduction of Vocational Education & Train Bengal State Council of Vocational Education  O 1,05,00.00 R (-) 41,57.61		42,98.03	(-) 20,44.36
2230	Labour and Employment			
03	Training			
003	Training of Craftsmen & Supervisors			
	STATE PLAN (ANNUAL PLAN & XII TH National Apprenticeship Training [ET]	PLAN)		
10. 51 002	0 238.00	1,59.00	72.81	(-) 86.19

## Capital (Voted)

- (i) In view of overall saving of ₹ 1,40,81.01 lakh (31.17 per cent of budget provision), supplementary provision of ₹ 10,30.65 lakh proved unnecessary.
- (ii) No portion of saving was surrendered by the department during the year.
- (iii) Similar persistent saving was noticed in the grant during the last five years as under:

	Sa	ving
Year	Amount (₹ in lakh)	Percentage
2014-2015	90,01.60	23.82
2013-2014	1,35,10.02	45.24
2012-2013	2,14,57.04	75.74
2011-2012	1,27,26.02	65.12
2010-2011	1,51,58.80	74.53

(iv) Saving occurred mainly under:

Head			Total grant	Actual expenditure (₹ in lakh)	Excess (+) Saving (-)
4202	Capital Out	tlay on Education, S <sub>l</sub>	oorts, Art and Culture		
02	Technical E	ducation			
103	Technical So	chools			
	nn STATE PLAN (ANNUAL PLAN & XII TH PLAN)  Backward Region Grants (Special) funded by the State				
	S	2,62.00	2,62.00	93.36	(-) 1,68.64

Creation of fund by supplementary provision obtained in March 2016 was stated to be required for providing additional state fund for schemes under Backward Region Grants (Special ) Fund. Reasons for saving have not been intimated (July 2016).

**Total grant** 

Actual

expenditure

Excess (+)

Saving (-)

(-)2,81.00

Head (₹ in lakh) 4202 Capital Outlay on Education, Sports, Art and Culture 02 Technical Education 104 Polytechnics Plan STATE PLAN (ANNUAL PLAN & XII TH PLAN) 18. SP011 Introduction of Vocational Education and Training under WBSCT and Vocational Education and Skill Development (-) 2,47.16 2,76.22 29.06 1,38.11 R Creation of fund by supplementary provision obtained in March 2016 was stated to be required for providing additional fund for construction of Polytechnic under Introduction of Vocational Education and Training under WBSCT and Vocational Education and Skill Development. Further enhancement of fund in the sub-head was made through re-appropriation by reducing equal amount of fund from the sub-head at Sl. No. 34. Reasons for final saving have not been intimated (July 2016). 4202 Capital Outlay on Education, Sports, Art and Culture 02 Technical Education 103 Technical Schools Plan STATE PLAN (ANNUAL PLAN & XII TH PLAN) 19 SP003 Schemes under Additional Central Assistance (Central Share)

> Reasons for non-utilisation of entire budget provision in the above case have not been intimated (July 2016).

2,81.00

[ACA] (ET)

2,81.00

O

	Head		Total grant	Actual expenditure (₹ in lakh)	Excess (+) Saving (-)
	4202	Capital Outlay on Education, S	ports, Art and Culture		
	01	General Education			
	800	Other Expenditure			
	Plan	STATE PLAN (ANNUAL PLA)	N & XII TH PLAN)		
20.	SP006	Infrastructure Facilities for Techn Programme under RIDF [ET]	nical Education Extension		
		O 1,40,00.00	1,40,00.00	90,38.57	(-) 49,61.43
	02	Technical Education			
	103	Technical Schools			
	Plan	STATE PLAN (ANNUAL PLA)	N & XII TH PLAN)		
21.	SP004	Schemes under Additional Centra (ET)	al Assistance (State Share) [ACA	]	
		O 3,15.00	3,15.00	2,34.93	(-) 80.07
	104	Polytechnics			
	Plan	STATE PLAN (ANNUAL PLA)	N & XII TH PLAN)		
22.	SP001	Polytechnic Diploma Course (Teo	ch.) [ET]		
		O 33,60.00	33,60.00	20,52.53	(-) 13,07.47
23.	SP004	Estt. of new Government Polytech			
2.4	CD007	O 60,00.00 Setting up of New Polytechnics, 1	60,00.00	55,92.27	(-) 4,07.73
24.	SF007	Development Institute, etc. [ET]	New 1118, Entrepreneurship		( ) 12 11 70
		O 1,14,21.00	1,14,21.00	1,01,09.21	(-) 13,11.79
25.	SP009	Rastriya Ucchatar Shiksha Abhiy	an (Central Share)		
		O 20,00.00	20,00.00	5,48.88	(-) 14,51.12
	789	Special Component Plan for SC			
		STATE PLAN (ANNUAL PLA)			
26.	SP001	Construction of Vocational Train	ing Centres [ET]		
	anaa.	O 5,00.00	5,00.00	3,36.46	(-) 1,63.55
27.	SP005	Rastriya Ucchatar Shiksha Abhiy			
		O 4,00.00	4,00.00	1,46.89	(-) 2,53.11
	796	Tribal Areas Sub-Plan			
		STATE PLAN (ANNUAL PLA)			
28.	SP007	Rastriya Ucchatar Shiksha Abhiy O 2,00.00	an (Central Share) 2,00.00	71.52	(-) 1,28.48
	800	Other Expenditure			
29.		STATE PLAN (ANNUAL PLAN Construction of Vocational Traini O 2,00.00		97.95	(-) 1,02.05

Head		Total grant	Actual expenditure (₹ in lakh)	Excess (+) Saving (-)	
4250	Capital Outlay on Other Social Ser	vices			
00					
201	Labour				
Plan	STATE PLAN (ANNUAL PLAN &	XII TH PLAN)			
30. SP003	National Apprenticeship Scheme [ET				
	O 4,20.00	4,20.00	1,50.14	(-) 2,69.86	
31. SP004	Craftsmen Training [ET]				
	O 23,95.00	23,95.00	7,81.25	(-) 16,13.75	
203	Employment				
	STATE PLAN (ANNUAL PLAN &	XII TH PLAN)			
32. SP001	Craftsmen Training [ET]				
	O 20,00.00	20,00.00	10,51.35	(-) 9,48.65	
	Reasons for saving in the above sub-ho	eads have not been intim	ated (July 2016).		
4250	Capital Outlay on Other Social Ser	vices			
00	-				
201	Labour				
Plan STATE PLAN (ANNUAL PLAN & XII TH PLAN)					
	Upgradation of ITI's into Centre of Ex	ŕ			
	O 1,89.00 R (-) 93.13	95.87	32.68	(-) 63.19	

Reasons for withdrawal of fund by way of re-appropriation and final saving in the above sub-head have not been intimated (July 2016).

Actual Excess (+) **Total grant** expenditure Saving (-) Head (₹ in lakh) 4202 Capital Outlay on Education, Sports, Art and Culture 02 Technical Education 104 Polytechnics Plan STATE PLAN (ANNUAL PLAN & XII TH PLAN) 34. SP008 Introduction of Vocational Education & Training under WBSCVE&T [ET] 2,00.00 } O 61.89 (-)44.8917.00 R

Reduction of fund from the sub-head by way of re-appropriation was stated to be required for enhancement of fund in the sub-head at Sl. No. 18. Reasons for final saving have not been intimated (July 2016).

448

### Grant No. 52 TOURISM (All Voted)

Section and Major Head	Total grant	Actual expenditure (₹ in thousand)	Excess (+) Saving (-)
REVENUE- Major Head  2250 Other Social Services  2551 Hill Areas  3451 Secretariat-Economic Services  3452 Tourism			
Voted - Original Supplementary Amount surrendered during the year (31 March 2016)	93,94,72	75,20,46	(-) 18,74,26 Nil

### **CAPITAL** -

### **Major Head**

## 5452 Capital Outlay on Tourism

### Voted -

Original	2,36,00,00	2 26 00 00	50.56.01	( ) 1.95.42.00
Supplementary	. }	2,36,00,00	50,56,01	(-) 1,85,43,99
Amount surrendered duri	ng			Nil
the year (31 March 2016)	)			

### **Notes and Comments -**

## Revenue (Voted)

- (i) In view of overall saving of ₹ 18,74.26 lakh (19.95 per cent of total budget provision) in the grant, supplementary provision of ₹ 75.00 lakh proved unnecessary.
- (ii) No portion of saving of ₹ 18,74.26 lakh was surrendered by the department during the year.
- (iii) Similar saving of ₹ 16,30.25 lakh (25.26 per cent of total budget provision) and ₹ 26,52.49 lakh (34.42 per cent of total budget provision) was noticed during the year 2013-2014 and 2014-2015 respectively.

(iv) Saving occurred mainly under:

Head		Total grant	Actual expenditure (₹ in lakh)	Excess (+) Saving (-)
3452	Tourism			
80	General			
800	Other Expenditure			
<b>Non Plan</b> 1. 001	Regional Establishment O 4,44.73 R 3.50	4,48.23	3,28.00	(-) 1,20.23
2. SP007	STATE PLAN (ANNUAL PLA) Tourist Publicity (including Festi Expenses [TM] O 25,00.00 R (-) 75.00	val Advertising as Publicity) 24,25.00	19,94.31	(-) 4,30.69
	Reasons for enhancement/withdra	wal of fund by way of re-a	ppropriation and final	saving have not

3452 Tourism

80 General

800 Other Expenditure

been intimated (July 2016).

### Plan STATE PLAN (ANNUAL PLAN & XII TH PLAN)

3. SP011 Incentives to Private Sector for Construction of Tourism Units as defined under W.B. Incentive Scheme-2000 (for Large and Medium Industries) [TM]

O 1,00.00 1,00.00 .. (-) 1,00.00

Reasons for non-utilisation of entire fund have not been intimated (July 2016).

	Head		7	Total grant	Actual expenditure (₹ in lakh)	Excess (+) Saving (-)
	2250	Other Social Sea	rvices			
	00					
	103	Upkeep of Shrin	es, Temples, etc			
No	n Plan		, ,			
4.		Trustees in Cooc Observances of I	h Behar for Worship of Festivals [TM]	f State Idols and Other		
		O 2,7	3.81	2,73.81	1,73.38	(-) 1,00.43
	3452	Tourism				
	01	Tourist Infrastru	cture			
	101	Tourist Centres				
	Plan	STATE PLAN (	ANNUAL PLAN & X	(II TH PLAN)		
5.	SP001	Tourist Transpor	t including Water Craft	ts [TM]		
		O 2,0	0.00	2,00.00	1,13.17	(-) 86.83
6.	SP002		ate Sector for Construction.B. Incentive Scheme, 2	tion of Tourism Units as 2008		
		O 19,0		19,00.00	18,17.97	(-) 82.03
7.	SP003	Improvement of		ntenance ,expansion & rist Spots including repair	&	
	789	O 13,0 General Special Compone		13,00.00	9,01.28	(-) 3,98.72
8.				vertising as Publicity)Expe	nses [TM]	
			0.00	7,50.00	5,03.51	(-) 2,46.49
pita	ıl ( Voi		g in the above cases ha	ve not been intimated (July	2016).	
		(i) The grant clos	ed with a saving of ₹ 1	,85,43.99 lakh (78.58 per c	ent of budget provisio	n).

# Cap

- (i) The grant closed with a saving of  $\stackrel{?}{\stackrel{?}{\stackrel{?}{?}}}$  1,85,43.99 lakh (78.58 per cent of budget provision).
- (ii) No portion of saving was surrendered by the department during the year.
- $\mbox{(iii)}$  Similar saving was noticed during the last five years as under :

## **Saving**

Year	Amount (₹ in lakh)	Percentage
2014-2015	1,02,84.73	51.17
2013-2014	25,81.86	36.88
2012-2013	26,71.33	51.84
2011-2012	7,88.15	38.45
2010-2011	10,27.37	72.91

(iv) Saving occurred mainly under

Head			Total grant	Actual expenditure (₹ in lakh)	Excess (+) Saving (-)
5452	Capital Outlay	on Tourism			
01	Tourist Infrastru	icture			
789	Special compone	ent plan for SC			
Plan	STATE PLAN	(ANNUAL PLAN &	XII TH PLAN)		
9. SP002	Infrastructure Fa	cilities for promotion	of tourism (RIDF) [TM]		
	O 13,0	0.00	13,00.00		(-) 13,00.00
796	Tribal Areas Sub	o-Plan			
Plan	STATE PLAN	(ANNUAL PLAN &	XII TH PLAN)		
10. SP002	Infrastructure Fa	cilities for promotion	of Tourism [TM]		
	O 13,0	0.00	13,00.00	••	(-) 13,00.00
797	Transfer to Rese	rve Funds / Deposit A	account		
		(ANNUAL PLAN &	•		
11. SP001	_	mpensatory Entry Tax			
	•	0.00	60,00.00	••	(-) 60,00.00
	Other Expenditu				
		(ANNUAL PLAN & cilities for Promotion	of Tourism (RIDF) [TM]		
12. 51 001		0.00	20,00.00		(-) 20,00.00
			nd have not been intimated	(July 2016).	( ) 20,00.00
				,	
5452	Capital Outlay	on Tourism			
01	Tourist Infrastru	acture			
789	Special compone	ent plan for SC			
Plan	STATE PLAN	(ANNUAL PLAN &	XII TH PLAN)		
13. SP001	Creation of New Projects [TM]	Attraction for Touris	m and Development of Nev	V	
	ŕ	0.00	14,00.00	10,64.79	(-) 3,35.21
14. SP003		velopment for tourisn Intry Tax Fund (WBE			
	O 60,0	0.00	60,00.00	8,69.06	(-) 51,30.94
796	Tribal Areas Sub-Plan				
		(ANNUAL PLAN &			
15. SP001	Projects [TM]	Attraction for Touris	m and Development of Nev	V	
	O 7,0	0.00	7,00.00	5,01.15	(-) 1,98.85

Head			Total grant	Actual expenditure (₹ in lakh)	Excess (+) Saving (-)
800	Other Exper	nditure			
Plan	STATE PL	AN (ANNUAL PLA	N & XII TH PLAN)		
16. SP002	Creation of Projects [T]		ourism and Development of Nev	v	
	O	42,00.00	42,00.00	24,96.80	(-) 17,03.20
80	General				
800	Other Expe	enditure			
Plan	STATE PL	AN (ANNUAL PLA	N & XII TH PLAN)		
17. SP001	Provision t	to Zilla Parishads /Urb	an Local Bodies for Capital Wo	rks [TM]	
	O	7,00.00	7,00.00	1,24.21	(-) 5,75.79

Reasons for saving in the above cases have not been intimated (July 2016).

# **Grant No. 53 TRANSPORT (All Voted)**

REVE Major 2041 2070 2235 2250 2251 3051 3053 3055 3056 3075 3451 Voted	Head Taxes on Vehicles Other Administrative Services Social Security and Welfare Other Social Services Secretariat-Social Services Ports and Light Houses Civil Aviation Road Transport Inland Water Transport Other Transport Services Secretariat-Economic Services	Total grant	Actual expenditure (₹ in thousand)	Excess (+) Saving (-)	
Orig Supp Amo		9,14,16,82	9,11,31,69	(-) 2,85,13 Nil	
CAPITAL - Major Head 5053 Capital Outlay on Civil Aviation 5055 Capital Outlay on Road Transport 5056 Capital Outlay on Inland Water Transport 5075 Capital Outlay on other Transport Services 7055 Loans for Road Transport 7056 Loans for Inland Water Transport 7075 Loans for Other Transport Services					
Orig Supp Amo		4,25,22,73	3,53,09,32	(-) 72,13,41 Nil	

## **Notes and Comments-**

## Revenue (Voted)

(i) Though the grant was closed with a saving of  $\stackrel{?}{\underset{?}{?}}$  2,85.13 lakh (0.31 per cent of total budget provision) which was less than 5.00 per cent of total budget provision, some remarkable variations were observed in the grant during the year as under:

(ii) Saving occurred mainly under:

Head			Total grant	Actual expenditure (₹ in lakh)	Excess (+) Saving (-)	
3055	Road Tra	nsport				
00						
797	Transfer to	Transfer to/from Reserve Funds and Deposit Account				
Non Plan						
1. 001		Fransfer to W.B Transport Infrastructure Development Fund WBTIDF) [TR]				
	O	31,31.77	31,31.77	••	(-) 31,31.77	

### 3056 Inland Water Transport

00

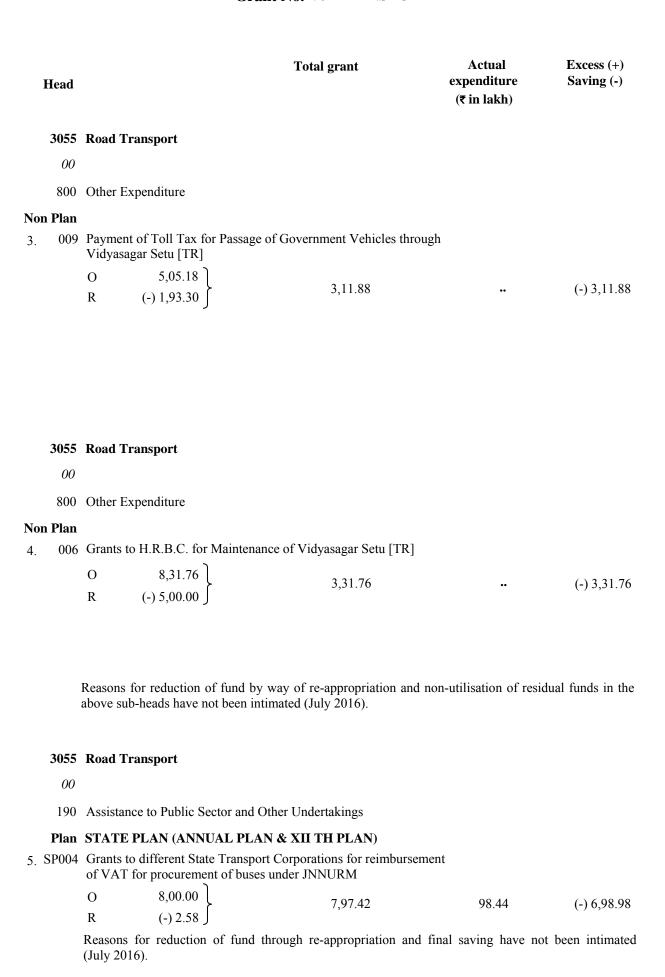
796 Tribal Areas Sub-Plan

### Plan STATE PLAN (ANNUAL PLAN & XII TH PLAN)

2. SP002 Construction /Development /Modernisation of Ferry Ghats in Sunderban Areas in the district of North and South 24 Parganas [TR]

O 1,50.00 1,50.00 .. (-) 1,50.00

Reasons for non-utilisation of entire budget provisions in the above cases have not been intimated (July 2016).



	Head		Total grant	Actual expenditure (₹ in lakh)	Excess (+) Saving (-)
	2041	Taxes on Vehicles			
	00				
	001	Direction and Administration			
Nor	n Plan				
6.	001	Public Vehicles Department			
		O 11,53.86	11,53.86	9,83.44	(-) 1,70.42
	101	Collection Charges			
Nor	ı Plan				
7.	002	Cost of Laminated Card Type D	Priving License [TR]		
		O 2,16.76	2,16.76	1,27.10	(-) 89.66
	2070	Other Administrative Services	S		
	00				
	114	Purchase and Maintenance of T	ransport		
Nor	n Plan				
8.	001	Motor Vehicles [TR]			
		O 31,65.13	31,65.13	28,60.64	(-) 3,04.49
9.	003	Hire Charges of Helicopters			
		O 10,11.24	10,11.24	8,08.62	(-) 2,02.62
	3053	Civil Aviation			
	00				
	003	Training and Education			
		STATE PLAN (ANNUAL PLA	AN & XII TH PLAN)		
10.		Development of Flying Trainin			
		O 1,00.00	1,00.00	17.42	(-) 82.58

Head		Total grant	Actual expenditure (₹ in lakh)	Excess (+) Saving (-)	
3055	Road Transport				
00					
190	Assistance to Public Sector and	d Other Undertakings			
Non Plan					
11. 003	Subsidy to South Bengal State	Transport Corporation [TR]			
	O 72,64.37	72,64.37	59,21.36	(-) 13,43.01	
	STATE PLAN (ANNUAL PL	,			
12. SP001	Grants to Different State Transport Corporations for Procurement of Buses under JNNURM(State Share) [TR]				
	O 58,00.00	58,00.00	51,69.62	(-) 6,30.38	
	Reasons for saving in the above	sub-heads have not been intimate	ed (July 2016).		
3055	Road Transport				
00					
800	Other Expenditure				
Plan	STATE PLAN (ANNUAL PL	AN & XII TH PLAN)			
13. SP007	Implementation of Decentralised Plan Programme by Zilla Parishad/ Urban Local Bodies Construction of Manned Level crossing at New Barrackpore and Madhyagram Railway Station				
	O 26,72.00 R (-) 1,05.18	25,66.82	21,14.16	(-) 4,52.66	

Reduction of fund by way of re-appropriation in the above sub-head was required for enhancement of fund in the sub-head at Sl. No. 18. Reasons for final saving in the above case have not been intimated (July 2016).

(iii) Saving mentioned above was partly counter-balanced by excess as under:

]	Head		Total grant	Actual expenditure (₹ in lakh)	Excess (+) Saving (-)
	3055	Road Transport			
	00				
	190	Assistance to Public Sector and C	Other Undertakings		
Non	Plan				
14.	001	Subsidy to the Calcutta State Tra	nsport Corporation [TR]		
		O 1,52,57.55 S 92,42.45	2,45,00.00	2,47,65.61	+2,65.61
15.	002	Subsidy to the Calcutta Tramway	s Company (1978) Ltd [TR]		
		O 1,71,05.73 S 7,94.27	1,79,00.00	1,85,27.30	+6,27.30
16.	004	Subsidy to North Bengal State Tr	ransport Corporation [TR]		
		O 1,25,23.58 S 10,00.00	1,35,23.58	1,53,86.91	+18,63.33

Augmentation of fund by supplementary provision obtained in March 2016 in the above sub-heads was stated to be required for providing subsidy to (i) CSTC, (ii) CTC and (iii) NBSTC. Reasons for final excess in all the above cases have not been intimated (July 2016).

#### 3055 Road Transport

00

800 Other Expenditure

#### Plan STATE PLAN (ANNUAL PLAN & XII TH PLAN)

17. SP009 Udiyaman Swanirbhar Karmasansthan Prakalpa under GATIDHARA [TR]

S 45,71.21 45,71.21 52,01.00 +6,29.79

Creation of fund by supplementary provision obtained in March 2016 was stated to be required for providing assistance under Udiyaman Swanirbhar Karmasansthan Prakalpa under GATIDHARA. Reasons for final excess in the sub-head have not been intimated (July 2016).

Head			Total grant	Actual expenditure (₹ in lakh)	Excess (+) Saving (-)				
3075	Other Trans	sport Services							
60	Others	Others							
800	Other Expen	diture							
Plan	STATE PLA	AN (ANNUAL PLAN &	XII TH PLAN)						
18. SP001	001 Study on Metro Alignment and Feasibility Studies/ Reports for East-West Metro Corridor [TR]								
	O R	90.00 1,05.18	1,95.18	1,71.11	(-) 24.08				
	Enhancement of fund of ₹ 1,05.18 lakh by way of re-appropriation in the sub-head was made by reduction of fund from the sub-head at Sl. No. 13 for (i) preparation of feasibility study of East-West Corridor of Kolkata Metro Rail and (ii) Techno-economic feasibility study of alignment of Kolkata Metro Rail. Reasons for final saving have not been intimated (July 2016).								
	Road Trans	port							
00									
	Non Plan  19. 005 Grants to CTC for Adjustment of Energy Bills of CESC [TR]								
	R	1,00.00	1,00.00	1,00.00	••				

Reasons for creation of fund by way of re-appropriation on the basis of actual expenditure have not been intimated (July 2016).

Actual Excess (+) **Total grant** expenditure Saving (-) Head (₹ in lakh) 3055 Road Transport 00 190 Assistance to Public Sector and Other Undertakings Plan STATE PLAN (ANNUAL PLAN & XII TH PLAN) 20. SP003 Grants to HIDCO for Procurement of Buses under JNNURM (State Share) [TR] O 0.10 1,97.36 +1,97.26Reasons for excess in the sub-head have not been intimated (July 2016). 3055 Road Transport 00 797 Transfer to/from Reserve Funds and Deposit Account STATE PLAN (ANNUAL PLAN & XII TH PLAN) 21. SP001 Transfer to West Bengal Transport Infrastructure Development

Reasons for incurring expenditure based on Government Order No. 446-FB dated 13.07.2016 of Finance Department, Budget Branch Government of West Bengal has been explained in Note (iv) below:

51,69.62

+51,69.62

#### (iv) West Bengal Transport Infrastructure Development Fund:

West Bengal Transport Infrastructure Development Fund was established from the financial year 2002-2003 for financing creation, development, maintenance, improvement of transport infrastructure etc. with the levied and collected cess on sale of motor spirit commonly known as Petrol, high speed diesel oil and liquefied petroleum gas used for commercial and individual purposes. The fund has been constituted in the Public Account under '8225-Roads and Bridges Fund-02-State Roads and Bridges Fund-101-State Roads and Bridges Fund' in the State Government Account.

Transport Department and Public Works Department would appropriate their share in the ratio of 25:75 of the total yearly net proceeds of cess levied under the Act out of the Consolidated Fund.

Equivalent amount will be transferred to the Fund out of the net proceeds under the Act by making suitable Budget provision on the expenditure side of the Budget under '3055-Road Transport-00-797-Transfer to/from Reserve Fund- Deposit Account-Non Plan' state plan and '3054-Roads and Bridges-80-General-797-Transfer to/from Reserve Fund-Deposit Account-Non Plan' state plan for effecting the transfer to the Fund in the same financial year.

Details of Receipts and Disbursements from the Fund are available in Statement No. 21 of the Finance Accounts.

#### Capital (Voted)

Fund

- (i) In view of saving of ₹ 72,13.41 lakh (16.96 per cent of budget provision) in the grant, supplementary provision of ₹ 5.00 lakh proved unnecessary.
- (ii) No portion of the saving of ₹72,13.41 lakh was surrendered by the department during the year.
- (iii) Similar saving of ₹ 1,12,48.00 lakh (37.10 per cent of budget provision) was noticed in the grant during 2014-2015.

(iv) Saving occurred mainly under: Actual Excess (+) **Total grant** expenditure Saving (-) Head (₹ in lakh) 5053 Capital Outlay on Civil Aviation 02 Air Ports 102 Aerodromes Plan STATE PLAN (ANNUAL PLAN & XII TH PLAN) 22. SP001 Development & Upgradation of Cooch Behar Airport O 2,10.00 2,10.00 (-) 2,10.00 5075 Capital Outlay on other Transport Services 60 Others 797 Transfer to / from Reserve Funds and Deposit Accounts Plan STATE PLAN (ANNUAL PLAN & XII TH PLAN) 23. SP001 West Bengal Transport Infrastructure Development Fund(WBTIDF) O 33,82.31 33,82.31 (-) 33,82.31 7056 Loans for Inland Water Transport 00 190 Loans to Public Sector and Other Undertakings Plan STATE PLAN (ANNUAL PLAN & XII TH PLAN) 24. SP002 Loans to Shalimar Works (1980) Ltd [TR] O 14,00.00 14,00.00 (-) 14,00.00

Reasons for non-utilisation of entire budget provision in the above sub-heads have not been intimated (July 2016). Similar non-utilisation of entire budget provision was noticed in the sub-head at Sl. No. 23 during 2014-2015.

Head			Total grant	Actual expenditure (₹ in lakh)	Excess (+) Saving (-)
5053	Capital O	utlay on Civil Avia	ation		
02	Air Ports				
102	Aerodrome	es			
Plan	STATE PI	LAN (ANNUAL P	LAN & XII TH PLAN)		
25. SP002	Developme	ent and Upgradation	n of Bagdogra Airport [TR]		
	O	1,00.00	1,00.00	9.02	(-) 90.98
5055	Capital O	utlay on Road Tra	nsport		
00					
050	Lands and	Buildings			
Plan	STATE PI	LAN (ANNUAL P	LAN & XII TH PLAN)		
26. SP001		ent in Transport Sec Fund (WBETF) [TI	ctor by West Bengal Compensatory R]	y	
	O	41,00.00	41,00.00	10,32.80	(-) 30,67.20
800	Other Expe	enditure			
Plan	STATE PI	LAN (ANNUAL P	LAN & XII TH PLAN)		
27. SP003	Setting up and Calcut		ansit Depots in District Headquarte	rs	
	0	5,00.00	5,00.00	3,87.18	(-) 1,12.82
28. SP006	Road Safet	ty Education, Acqui	ad Safety Division/ Rescue Aid Poisition of necessary equipment [TR	.]	
20 SD007			17,00.00 rate and Additional Border Check	15,59.07	(-) 1,40.93
29. SP007	Posts [TR]		rate and Additional Border Check		
	O	3,00.00	3,00.00	2,17.24	(-) 82.76
30. SP012		ontrol of Motor Ve	chicles and Purchase of equipments	[TR]	
	О	3,00.00	3,00.00	57.54	(-) 2,42.46
	Capital O	utlay on Inland W	ater Transport		
<i>00</i> 800	Other Expe	enditure			
	•		LAN & XII TH PLAN)		
31. SP002	Expansion	of IWT and Infrast	tructure Development of IWT		
	O	8,00.00	8,00.00	5,21.63	(-) 2,78.37
32. SP008	Acquisition	n of Ferry Vessels/I	LCTs		
	O	8,00.00	8,00.00	6,00.00	(-) 2,00.00

	Head			Total grant	Actual expenditure (₹ in lakh)	Excess (+) Saving (-)
	7055	Loans for	Road Transport			
	00					
	190	Loans to Pu	ublic Sector and Other	Undertakings		
	Plan	STATE PI	LAN (ANNUAL PLAN	N & XII TH PLAN)		
33.	SP001	Loans for I	Development of Calcutt	ta State Transport Corporation		
		O	26,00.00	26,00.00	23,34.14	(-) 2,65.86
34.	SP002	Loans for I Corporation		Bengal State Transport		
		O	22,00.00	22,00.00	20,83.84	(-) 1,16.16
35.	SP006	Loans for I	Development of Calcut	ta Tramways Company Ltd.		
		O	50,00.00	50,00.00	48,30.19	(-) 1,69.81
36.	SP007		Vest Bengal Surface Tra ent of Road Transport S	ansport Corporation Ltd for Service [TR]		
		O	14,00.00	14,00.00	11,19.06	(-) 2,80.94
	789	Special Co	mponent Plan for SC			
	Plan	STATE PI	LAN (ANNUAL PLAN	N & XII TH PLAN)		
37.	SP002	Developme	ent of North Bengal Sta	te Transport Corporation		
		O	5,00.00	5,00.00	4,00.76	(-) 99.24
	796	Tribal Area	as Sub-Plan			
	Plan	STATE PLAN (ANNUAL PLAN & XII TH PLAN)				
38.	SP001	Development of Calcutta State Transport Corporation				
		O	4,00.00	4,00.00	3,14.59	(-) 85.41
39.	SP002	Developme	ent of North Bengal Sta	te Transport Corporation		
		O	4,00.00	4,00.00	2,55.82	(-) 1,44.18

Reasons for saving in the above sub-heads have not been intimated (July 2016). Similar saving was noticed in the sub-heads at Sl. Nos. 27, 28, 30, 31, 32 and 34 during 2014-2015.

Head		Total grant	Actual expenditure (₹ in lakh)	Excess (+) Saving (-)		
5055	Capital Outlay on Road Transport					
00						
800	Other Expenditure					
Plan	STATE PLAN (ANNUAL PLAN &	XII TH PLAN)				
40. SP004	Transportation Operation Improvement setting up of Check Posts O 45,00.00 R (-) 1,22.91	nt Programme, Road Safety, 43,77.09	33,19.69	(-) 10,57.40		
	R (-) 1,22.91	45,77.09	33,19.09	(-) 10,37.40		
	Reduction of fund by way of re-appropriation in the above sub-head was required for enhancement of budget provision in the sub-head at Sl. No. 41. Reasons for final saving have not been intimated (July 2016).  (v) Excess occurred mainly under:					
Head		Total grant	Actual expenditure (₹ in lakh)	Excess (+) Saving (-)		
5075	Capital Outlay on other Transport	Services				
60	Others					
190	Investments in Public Sector and Oth	er Undertakings				
Plan	STATE PLAN (ANNUAL PLAN & XII TH PLAN)					
41. SP001	Capital Contribution to Metro Railwa	nys (TR)				
	O 0.05	4.00				
	$ \begin{pmatrix} 0 & 0.05 \\ R & 1,22.91 \end{pmatrix} $	1,22.96	3,87.30	+2,64.34		

Augmentation of fund by way of re-appropriation in the sub-head by reducing the similar amount from sub-head at Sl. No. 40. was stated to be required for payment of shifting charges to land loosers in connection with preparation of Joka-BBD Bag Metro Railway Project. Reasons for final excess have not been intimated (July 2016).

Head			Total grant	Actual expenditure (₹ in lakh)	Excess (+) Saving (-)
5055	Capital Ou	ıtlay on Road T	ransport		
00					
797	Transfer to	/from Reserve Fu	unds / Deposits Account		
Plan	STATE PI	LAN (ANNUAL	PLAN & XII TH PLAN)		
42. SP001	West Beng	al Transport Infr	astructure Development Fund(WBTII	OF)	
	O	40,08.67	40,08.67	66,48.73	+26,40.06
	Capital Ou	ıtlay on other T	ransport Services		
		s in Public Secto	or and Other Undertakings		
			_		
	Plan STATE PLAN (ANNUAL PLAN & XII TH PLAN)  43. SP003 Capital Contribution to Railway for acquisition of land for new railway lines [TR]				
	O	0.05	0.05	15,36.79	+15,36.74
	Reasons for	excess in the abo	ove sub-heads have not been intimated	d (July 2016).	

## **Grant No. 54 URBAN DEVELOPMENT (All Voted)**

Section	and Major Head	Total grant	Actual expenditure (₹ in thousand)	Excess (+) Saving (-)		
REVE	NUE-					
Major	Head					
2059	Public Works					
2215	Water Supply and Sanitation					
2216	Housing					
2217	Urban Development					
2551	Hill Areas					
3451	Secretariat-Economic Services					
3475	Other General Economic Services					
3604	Compensation and Assignments to Lo	ocal Bodies and Pan	chayati Raj Institut	tions		
Voted - Original 9,61,22,51 Supplementary 1,52,11,47 Amount surrendered during the year (31 March 2016)		11,13,33,98	9,09,84,64	(-) 2,03,49,34 Nil		
CAPIT						
Major 4216						
4210	Capital Outlay on Housing	-4				
	Capital Outlay on Urban Developmen	11				
6217 Loans for Urban Development						
<b>Voted -</b> Original 16,02,04,21						
Supp	$ \begin{array}{ccc} \text{inal} & & 16,02,04,21 \\ \text{slementary} & & 8,00,00 \end{array} $	16,10,04,21	11,36,90,54	(-) 4,73,13,67		
Amount surrendered during the year (31 March 2016)  Nil						

## **Notes and Comments -**

# Revenue (Voted)

- (i) In view of overall saving of ₹ 2,03,49.34 lakh in the grant (18.28 per cent of total grant) supplementary provision of ₹ 1,52,11.47 lakh obtained in March 2016 proved to be unjustified.
- (ii) No portion of saving of ₹ 2,03,49.34 lakh was surrendered by the department during the year.
- (iii) Similar saving was noticed in the grant during the last five years as under:

	Savin	g
Year	Amount (₹in lakh )	Percentage
2014-2015	1,08,55.01	17.10
2013-2014	3,63,86.38	15.80
2012-2013	1,20,05.02	7.33
2011-2012	5,20,09.53	27.27
2010-2011	7,67,39.28	40.96

(iv) Saving occurred mainly under: Actual Excess (+) **Total grant** expenditure Saving (-) Head (₹ in lakh) 2217 Urban Development 01 State Capital Development 193 Assistance to Nagar Panchayats/Notified Area Committees or equivalent thereof Non Plan 001 Assistance to KMDA for servicing of HUDCO loan towards State Contribution of Housing Component of BSUP 2,18.32 (-) 2,18.32 2,18.32 05 Other Urban Development Schemes 789 Special Component Plan for SC Plan STATE PLAN (ANNUAL PLAN & XII TH PLAN) 2. SP014 Grants to Urban Planning Development Authorities (State Share) [UD] O 6,00.00 6.00.00 (-)6,00.00797 Transfer To/ From Reserve Funds And Deposit Account Plan STATE PLAN (ANNUAL PLAN & XII TH PLAN) 3. SP001 West Bengal Compensatory Entry Tax Fund (WBCETF) [UD] 3,00,00.00 O 3,00,00.00 (-) 3,00,00.00 Reasons for non-utilisation of entire budgeted fund in the above cases have not been intimated (July 2016). 2217 Urban Development Slum Area Improvement 193 Assistance to Nagar Panchayat / Notified Area Committees or equivalent thereof Plan STATE PLAN (ANNUAL PLAN & XII TH PLAN) 4. SP009 Assistance to KMDA for Repair of Roads in Salt Lake City [UD] 4,00.00 O 1,00.00 (-) 1,00.00 R 05 Other Urban Development Schemes 051 Construction Plan STATE PLAN (ANNUAL PLAN & XII TH PLAN) 5. SP001 Development of Haldia [UD] 7,70.00 } O 4,95.77 (-)4,95.77R

	Head		Total grant	Actual expenditure (₹ in lakh)	Excess (+) Saving (-)		
	193	Assistance to Nagar Pancha equivalent thereof	yats/Notified Area Committees or				
Noi	n Plan						
6.	001	Grants to Digha Sankarpur D	Development Authority				
		$ \begin{array}{ccc} O & 2,27.83 \\ R & (-) 20.00 \end{array} $	2.07.02		( ) 2 07 02		
		R $(-) 20.00$	2,07.83	••	(-) 2,07.83		
		Reasons for reduction of fu fund have not been intimate	nds by way of re-appropriation and n d (July 2016).	on utilisation of resi	dual budgeted		
7.	022	Grants to Haldia Developme	nt Authority				
		S 4,00.00	4,00.00	3,00.00	(-) 1,00.00		
		Creation of fund through supplementary provision obtained in March 2016 was stated to be required for Haldia Development Authority. Reasons for saving have not been intimated (July 2016).					
	2215	Water Supply and Sanitation					
	02	Sewerage and Sanitation					
	106	Prevention of Air and Water	Pollution				
	Plan	STATE PLAN (ANNUAL I	PLAN & XII TH PLAN)				
8.	SP005	Ganga Action Plan (U.D.)					
		O 1,58.00	1,58.00	10.50	(-) 1,47.50		
	2216	Housing					
	02	Urban Housing					
	110	Administration of Bidhan Na	gar				
Noi	n Plan						
9.	001	Administration of Bidhannag	gar				
		O 8,70.44	8,70.44	5,71.11	(-) 2,99.33		
	111	Salt Lake Scheme					
Noi	n Plan						
10.	001	Salt Lake Reclamation Scher	me [UD]				
		O 21,70.69	21,70.69	17,99.28	(-) 3,71.41		

Head			Total grant	Actual expenditure (₹ in lakh)	Excess (+) Saving (-)	
2217	Urban Dev	velopment				
05	Other Urbo	an Development Sche	emes			
192	Assistance	to Municipalities / M	funicipal Councils			
Plan	STATE PL	LAN (ANNUAL PLA	AN & XII TH PLAN)			
11. SP003		Grants to KMDA for JBIC Assisted Municipal SWM Scheme (EAP) [UD]				
	O	37,00.00	37,00.00	20,00.00	(-) 17,00.00	
	equivalent	Assistance to Nagar Panchayats/Notified Area Committees or equivalent thereof				
Non Plan						
12. 014	Fixed Gran	tt to HIT in lieu of A	dditional Stamp Duty [UD]			
	O	10,02.16	10,02.16	3,30.71	(-) 6,71.45	
			AN & XII TH PLAN)			
13. SP01/	_	n of Land-Use contro				
	О	2,50.00	2,50.00	1,20.63	(-) 1,29.37	
3451	Secretaria	t-Economic Services	S			
00						
090	Secretariat					
Non Plan						
14. 009		Development and Planning Department Urban Dev. Deptt. Town and Country Planning Branch				
	O	6,79.62	6,79.62	5,35.54	(-) 1,44.08	
	n STATE PLAN (ANNUAL PLAN & XII TH PLAN)					
15. SP008		Purchase of Computer for the Sectt. for monitoring the Plan Schemes (State Share) [UD]				
	O	1,00.00	1,00.00	11.53	(-) 88.47	
Reasons for saving in the above cases have not been intimated (July 2016).						

(v) Excess occurred mainly under:

	Total grant	Actual	Excess (+)
Head		expenditure	Saving (-)
		(₹ in lakh)	

## 2217 Urban Development

- 01 State Capital Development
- 101 Greater Calcutta Development Scheme

### Plan STATE PLAN (ANNUAL PLAN & XII TH PLAN)

16. SP005 Grants to KIT for Development Schemes [UD]

O	5,00.00			
S	3,00.00	11,00.00	28,27.01	+17,27.01
R	3,00.00			

Augmentation of fund through supplementary provision obtained in March 2016 was stated to be required for Grants to KIT for Development Schemes. Reasons for further enhancement of fund by way of re-appropriation and final excess have not been intimated (July 2016).

#### 2215 Water Supply and Sanitation

- 02 Sewerage and Sanitation
- 106 Prevention of Air and Water Pollution

#### Plan STATE PLAN (ANNUAL PLAN & XII TH PLAN)

17. SP031 Implementation of schemes under National Ganga River Basin Authority (NGRBA) (State Share) [UD]

O	50,00.00	1 02 45 00	1 27 70 92	125 25 92
S	52,45.00	1,02,45.00	1,27,70.82	+25,25.82

Augmentation of fund through supplementary provision obtained in March 2016 was stated to be required for state share under National Ganga River Basin Authority (NGRBA). Reasons for final excess have not been intimated (July 2016).

Head	I		Total grant	Actual expenditure (₹ in lakh)	Excess (+) Saving (-)				
221	7 Urban	Development							
0.	l State C	Capital Development							
19	3 Assista equival								
Pla	n STATI	STATE PLAN (ANNUAL PLAN & XII TH PLAN)							
18. SP00	6 Grants								
	S	82,48.36	82,48.36	86,40.64	+3,92.28				
		DA on account of Kol	olementary provision obtained in l lkata Giant Wheel Project. Reason						
221	7 Urban	Development							
03	5 Other l	Urban Development Sci	hemes						
19	2 Assistance to Municipalities / Municipal Councils								
Pla	n STATE PLAN (ANNUAL PLAN & XII TH PLAN)								
19. SP00		to KMDA for JBIC As (EAP) [UD]	ssisted Municipal SWM Scheme (S	State					
	O	8,00.00	8,00.00	30,58.74	+22,58.74				
<b>360</b>	4 Compensation and Assignments to Local Bodies and Panchayati Raj Institutions								
20	Other Miscellaneous Compensations and Assignments								
Pla	n STATI	STATE PLAN (ANNUAL PLAN & XII TH PLAN)							
20. SP00	004 Grants-in-aid to Calcutta Metropolitan Development Authority for Development Schemes/Activities (State Share) [UD]								
	O	70,00.00	70,00.00	1,25,99.40	+55,99.40				

Reasons for excess in the above cases have not been intimated (July 2016).

**Total grant** 

Actual

Excess (+)

Head		Total grant	Actual expenditure (₹ in lakh)	Excess (+) Saving (-)				
2217	<b>Urban Development</b>							
05	Other Urban Development Schemes							
193	Assistance to Nagar Panchayats/Notified Area Committees or equivalent thereof							
Plan	n STATE PLAN (ANNUAL PLAN & XII TH PLAN)							
21. SP018	8 Grants to Urban Planning Development Authorities (State Share) [UD]							
	O 77,11.00 R 2,74.23	79,85.23	1,09,53.99	+29,68.76				
	Reasons for enhancement of funds by not been intimated (July 2016).	way of re-appropriation a	nd final excess in the	above case have				
Capital (Vot	ed)							
	(i) In view of over all saving of ₹ 4,7 provision of ₹ 8,00.00 lakh proved to	, .	ent of budget provision	n), supplementary				
	(ii) No portion of saving of ₹ 4,73,13.	.67 lakh was surrendered b	by the department duri	ing the year.				
	(iii) Similar saving was noticed in the	grant during the last two y	vears as under:					
	Saving							
	Year	Amount (₹in lakh)	Percentage	e				
	2014-2015	3,68,07.80	23.06					
	2013-2014	17,30.21	42.67					
	(iv) Saving occurred mainly under:							
Head		Total grant	Actual expenditure (₹ in lakh)	Excess (+) Saving (-)				
4217	4217 Capital Outlay on Urban Development							
01	State Capital Development							
051	Construction							
Plan	STATE PLAN (ANNUAL PLAN &	XII TH PLAN)						
22. SP002	Jawaharlal Nehru National Urban Renewal Mission for B.S.U.P (State Share)J.N.U.R.M (JNURM) [UD]							
	O 2,57,00.00 R (-) 41,38.08	2,15,61.92	9,84.98	(-) 2,05,76.94				

Reasons for reduction of funds by way of re-appropriation and final saving in the above case have not been intimated (July 2016).

# **Grant No. 54 URBAN DEVELOPMENT**

	Head			Total grant	Actual expenditure (₹ in lakh)	Excess (+) Saving (-)
	4216	Capital O	outlay on Housing			
	02	Urban Ho	ousing			
	101	Salt Lake	Scheme			
23.			LAN (ANNUAL PL	AN & XII TH PLAN) in Salt Lake		
		O	33,00.00	33,00.00	21,67.08	(-) 11,32.92
	<b>4217</b> <i>01</i> 051	-	Outlay on Urban Dev ital Development ion	elopment		
			•	AN & XII TH PLAN)		
24.	SP001		l Nehru National Urb Share)J.N.U.R.M (JNU	an Renewal Mission for B.S.U.P URM) [UD]		
25.	SP003		43,00.00 Il Nehru National Urb Share)J.N.U.R.M (JNU	43,00.00 van Renewal Mission for U.I.G.S. URM) [UD]	50.38	(-) 42,49.62
26	SP004	O Jawaharla	3,00,00.00 l Nehru National Urb	3,00,00.00 van Renewal Mission for U.I.G.S	45,39.67	(-) 2,54,60.33
20.			are)J.N.U.R.M (JNUR			
		O	6,00,00.00	6,00,00.00	5,51,84.38	(-) 48,15.62

Reasons for saving in the above cases have not been intimated (July 2016).

# **Grant No. 54 URBAN DEVELOPMENT**

(v) Saving mentioned above partly counter balanced by excess mainly under:

	Head	· · · · · · · · · · · · · · · · · · ·	Total grant	Actual expenditure (₹ in lakh)	Excess (+) Saving (-)			
	4217	Capital Outlay on Urban I	Development					
	01	State Capital Development	State Capital Development					
	051	Construction						
	Plan	STATE PLAN (ANNUAL	PLAN & XII TH PLAN)					
27.	SP005	Construction and other Deve	elopment Works					
		O 50.00	50.00	1,47.71	+97.71			
	60	Other Urban Development S	Schemes					
	051	Construction						
	Plan	STATE PLAN (ANNUAL	PLAN & XII TH PLAN)					
28.	SP008	Development of Gangsagar	/ Digha					
		O 2,00.00	2,00.00	12,00.00	+10,00.00			
29.	SP010	10 Infrastructure Development by West Bengal Compensatory Entry Tax Fund (WBCETF) (WBETF) [WBETF-Entry Tax Fund] (WBETF) [UD]						
		O 3,00,00.00	3,00,00.00	3,54,81.01	+54,81.01			
	190	Investments in Public Sector and Other Undertakings						
	Plan	STATE PLAN (ANNUAL	PLAN & XII TH PLAN)					
30.	SP003	Investment in Share Capital	of WBHIDCO					
		O 50,00.00	50,00.00	65,00.00	+15,00.00			
		Reasons for excess in the above cases have not been intimated (July 2016).						
	4217	Capital Outlay on Urban I	Development					
	60	Other Urban Development S	Schemes					
	051	Construction						
	Plan	STATE PLAN (ANNUAL	PLAN & XII TH PLAN)					
31.	SP012	Development / Construction development authority	of roads / buildings by SJDA & oth	er				
		$ \begin{array}{ccc} O & & 2,00.00 \\ R & & 41,38.08 \end{array} $	43,38.08	52,34.82	+8,96.74			

Reasons for enhancement of funds by way of re-appropriation and final excess in the above case have not been intimated (July 2016).

475

Section and Major Head		Total grant	Actual expenditure	Excess (+) Saving (-)
REVE Major 2401 2402 2408 2415 2551 2702 2705	Head Crop Husbandry Soil and Water Conservation Food,Storage and Warehousing Agricultural Research and Education Hill Areas Minor Irrigation Command Area Development		(₹ in thousand)	
3451	Secretariat-Economic Services			
Amo		4,92,85,67	4,14,53,81	(-) 78,31,86 Nil

### **CAPITAL** -

# **Major Head**

# 4401 Capital Outlay on Crop Husbandry

# 4702 Capital Outlay on Minor Irrigation

# 4705 Capital Outlay on Command Area Development

### Voted -

Original	4,97,15,50			
Supplementary	4,90,69,03	9,87,84,53	6,21,60,96	(-) 3,66,23,57

Amount surrendered during the year (31 March 2016)

Nil

# **Notes and Comments -**

## Revenue (Voted )

- (i) The grant closed with a saving of ₹78,31.86 lakh (15.89 per cent of budget provision).
- (ii) No portion of saving of ₹78,31.86 lakh was surrendered by the department during the year.
- (iii) Similar persistent saving was noticed in the grant during the last five years as under:

#### Saving

Year	Amount (₹in lakh)	Percentage
2014-2015	1,50,54.29	23.76
2013-2014	91,28.25	15.74
2012-2013	1,58,46.00	27.32
2011-2012	1,56,40.23	28.84
2010-2011	91,73.28	19.25

	(iv) Saving o	occurred mainly under:			
Head			Total grant	Actual expenditure (₹ in lakh)	Excess (+) Saving (-)
2702	Minor Irrig	gation			
03	Maintenance	e			
103	Tube Wells				
Non Plan					
1. 001	Deep Tubew	vell Irrigation [WI][WI]			
	O	89,96.04	95,96.04	72,66.94	(-) 23,29.10
	R	6,00.00	93,90.04	72,00.94	(-) 23,29.10
	withdrawing	t of fund of ₹ 6,00.00 lakh the said fund from the sub ed (July 2016). Similar saving	-head at Sl. No. 14.	Reasons for final sav	ving have not
2402	Soil and Wa	ater Conservation			
00					
102	Soil Conserv	vation			
Plan	STATE PLA	AN (ANNUAL PLAN & XII	TH PLAN)		
2. SP024	National Mi	ssion for Sustainable Agricult	ture (Central Share)		
	О	4,70.00	4,70.00	••	(-) 4,70.00
2551	Hill Areas				
60	Other Hill A	Areas			
193	Assistance to equivalent the	o Nagar Panchayats/Notified Ahereof	Area Committees or		
Plan	STATE PLA	AN (ANNUAL PLAN & XII	TH PLAN)		
3. SP029	Minor Irriga	ation Sector [WI]			
	O	1,80.00	1,80.00	••	(-) 1,80.00

Head			Total grant	Actual expenditure (₹ in lakh)	Excess (+) Saving (-)				
2702	Minor Irrig	ation							
80	General	-							
800	Other Expen	nditure							
Non Plan									
4. 005	Provision for settlement of outstanding balances under PWR-Head (III) b for Water Investigation and Development Department [WI]								
	О	1,49.58	1,49.58	••	(-) 1,49.58				
	Reasons for non-utilisation of entire budgeted fund in the above sub-heads have not been intimated (July 2016). Similar non-utilisation of entire fund was noticed in the sub-heads at Sl. No. 2 and 4 during 2014-2015.								
	Minor Irrig	ation							
001	Direction an	d Administration							
		_	<b>k XII TH PLAN</b> ) rces Development Directorate	e					
	O R	1,50.00 (-) 9.00	1,41.00	••	(-) 1,41.00				
			y of re-appropriation and non	-utilisation of the re	est fund have not				
02 005 <b>Non Plan</b>	Minor Irrig Ground Wat Investigation	er	water and Surface water						
	Resources [V								
03	Maintenance		16,32.15	13,25.12	(-) 3,07.03				
102 Non Plan	Lift Irrigatio	on Schemes							
	River Lift Ir	rigation [WI]							
	0 1,	33,90.06	1,33,90.06	1,16,22.96	(-) 17,67.10				

Head		Total grant	Actual expenditure (₹ in lakh)	Excess (+) Saving (-)
103	Tube Wells			
Non Plan				
8. 002	Maintenance of State-owned Shall	ow Tubewells [WI]		
	O 4,15.63	4,15.63	1,19.16	(-) 2,96.47
80	General			
001	Direction and Administration			
Non Plan				
9. 001	Scheme for Strengthening,Extension Directorate of Water Resorces Dev		2	
	O 67,86.71	67,86.71	62,04.19	(-) 5,82.52
005	Investigation			
Plan	CENTRAL SECTOR ( NEW SCI	HEMES)		
10. CN001	5th Census of Minor Irrigation Sch	eme [WI]		
	O 2,84.00	2,84.00	1,88.06	(-) 95.94
190	Assistance to Public Sector and Oth	ner Undertakings		
Non Plan				
11. 002	West Bengal State Minor Irrigation meeting administrative exepnses (		Cor	
	O 50,42.85	50,42.85	40,24.18	(-) 10,18.67
2705	<b>Command Area Development</b>			
00				
001	Direction and Administration			
Plan	STATE PLAN (ANNUAL PLAN	& XII TH PLAN)		
12. SP001	Command Area Development and Water Management Programme (State Share) [WI]			
	O 9,50.00	9,50.00	7,99.02	(-) 1,50.98
13. SP002	Command Area Development and (Central Share) [WI]	Water Management Program	nme	
	O 1,50.00	1,50.00	7.21	(-) 1,42.79

Reasons for saving in the above sub-heads have not been intimated (July 2016). Similar saving occurred in the sub-heads at Sl. Nos. 06, 07, 08, 09, 11, 12 and 13 during 2014-2015.

	Head		Total grant	Actual expenditure (₹ in lakh)	Excess (+) Saving (-)		
	2702	Minor Irrigation					
	80	General					
	800	Other Expenditure					
No	n Plan						
14.	003	Purchase of Diesel Mobile from [WI]	IOC for Minor Irrigation Schen	nes			
		O $34,14.25$ R $(-) 6,00.00$	28,14.25	23,74.57	(-) 4,39.68		
		Reduction of fund of ₹ 6,00.00 lakh under the sub-head was made through re-appropriation for providing additional fund in the sub-head at Sl. No.01. Reasons for final saving have not been intimated (July 2016).  (v) Saving mentioned above was partly counter balanced by excess as under:					
	Head		Total grant	Actual expenditure (₹ in lakh)	Excess (+) Saving (-)		
	2702	Minor Irrigation					
	02	Ground Water					
	103	Tube Wells					
	Plan	STATE PLAN (ANNUAL PLA	AN & XII TH PLAN)				
15.	SP005	Shallow Tubewells with Submer	rsible Pumps [WI]				
		O 2,00.00	2,00.00	6,39.14	+4,39.14		
	789	Special Component Plan for SC					
16.		STATE PLAN (ANNUAL PLA Shallow Tubewells with Submer					
		O 1,80.00	1,80.00	3,26.13	+1,46.13		
	03	Maintenance					
	103	Tube Wells					
		STATE PLAN (ANNUAL PLA					
17.	SP004	Development of State-Owned Sh					
		O 21.00	21.00	1,29.40	+1,08.40		
		Reasons for excess in the above s	ub-heads have not been intimate	ed (July 2016).			

(vi) Suspense: The expenditure under Revenue (voted) grant included ₹ (+) 0.00 lakh under the head "Suspense". The head accommodates interim transaction for purchase and supply of materials for construction and maintenance works of the Public Works Department. The nature and accounting procedures of "Suspense" transactions have been explained in note (vi) under the Revenue section of Grant No. 32 – IRRIGATION AND WATERWAYS.

The transactions under the various sub-heads of "Suspense" are given below :-

Major Head Detailed Un		Opening Balance Debit + Credit (-)	Debit	Credit (₹in lakh)	Net Actuals	Closing Balance Debit + Credit (-)
2702	Minor Irrigation					
80	General					
799	Suspense					
Non Plan						
001	Agricultural Engineering Directorate					
90	Miscellaneous Works	+ 2,17.23	+ 0.00	+ 0.00	+ 0.00	+ 2,17.23
Total		+ 2,17.23	+ 0.00	+ 0.00	+ 0.00	+ 2,17.23

# Capital (Voted)

- (i) In view of saving of ₹ 3,66,23.57 lakh (37.07 of total budget provision) in the grant, Supplementary provision of ₹ 4,90,69.03 lakh proved excessive.
- (ii) No portion of saving of ₹ 3,66,23.57 lakh was surrendered by the department during the year.
- (iii) Similar persistent saving was noticed in the grant during the last five years as under:

	Savi	ing
Year	Amount (₹in lakh)	Percentage
2014-2015	2,33,65.14	38.54
2013-2014	2,84,23.48	71.27
2012-2013	2,59,35.30	71.90
2011-2012	4,08,74.01	86.91
2010-2011	3,48,26.25	80.90

(iv) Saving occurred mainly under: **Total grant** Actual Excess (+) expenditure Saving (-) Head (₹ in lakh) 4401 Capital Outlay on Crop Husbandry 00 800 Other Expenditure Plan STATE PLAN (ANNUAL PLAN & XII TH PLAN) 18. SP009 Schemes under RKVY (State Share) (RKVY) (OCASPS) [WI] S 9,30.00 9,30.00 7,47.62 (-) 1,82.38 Creation of fund by supplementary provision in March 2016 was made for providing fund at State share under RKVY. Reasons for saving have not been intimated (July 2016). 4702 Capital Outlay on Minor Irrigation 00 789 Special Component Plan for SC Plan STATE PLAN (ANNUAL PLAN & XII TH PLAN) 19. SP039 Schemes under Jalatirtha S 38,88.00 34,10.66 38,88.00 (-) 4,77.34 796 Tribal Areas Sub-Plan Plan STATE PLAN (ANNUAL PLAN & XII TH PLAN)

Creation of fund by supplementary provision in March 2016 in the above sub-heads was stated to be required for schemes under Jalatirtha. Reasons for saving in the sub-heads have not intimated (July 2016).

9,72.00

8,46.32

(-) 1,25.68

20. SP052 Schemes under Jalatirtha

9,72.00

S

Head			Total grant	Actual expenditure (₹ in lakh)	Excess (+) Saving (-)
4702	2 Capital	Outlay on Minor Irri	igation		
00	)				
101	Surface	water			
		PLAN (ANNUAL PI s under Jalatirtha [WI]	LAN & XII TH PLAN)		
	S	1,13,40.00	1,13,40.00	96,87.05	(-) 16,52.95
			ntary provision in March 2016 was for saving have not been intimate		red for schemes
<b>470</b> 2	_	Outlay on Minor Irri	igation		
102	2 Ground	Water			
			LAN & XII TH PLAN)		
22. SP02		ated irrigation benefit per programmes (Centra	programme (AIBP) & other water il Share) (AIBP) [WI]		
	O	1,95.50	1,95.50	••	(-) 1,95.50
23. SP02:		ated irrigation benefit per programmes (State S	programme (AIBP) & other water Share) (AIBP) [WI]		
	O	1,00.00	1,00.00		(-) 1,00.00
4705	5 Canital	Outlay on Command	l Area Develonment		
00	_	Outray on Command	Area Development		
789	Special (	Component Plan for S	SC		
Plar	STATE	PLAN (ANNUAL PI	LAN & XII TH PLAN)		
24. SP003		nd Area Development Share) [WI]	and Water Management Programm	me	
	O	1,92.00	1,92.00	••	(-) 1,92.00

Head			Total grant	Actual expenditure (₹ in lakh)	Excess (+) Saving (-)
800	Other Exper	nditure			
Plan	STATE PL	AN (ANNUAL PLAN &	XII TH PLAN)		
25. SP003	Command A (Central Sha		ter Management Programme	,	
	O	5,60.00	5,60.00		(-) 5,60.00
	Reasons for (July 2016).		budgeted fund in the above	sub-heads have not	been intimated
4401	Capital Ou	tlay on Crop Husbandry			
00	- ··•	The state of the s			
800	Other Exper	nditure			
	-	AN (ANNUAL PLAN & )	XII TH PLAN)		
		der RKVY (Central Share)			
	O	40,00.00	40,00.00	7,31.43	(-) 32,68.57
<b>4702</b> <i>00</i>	Capital Ou	tlay on Minor Irrigation			
	Surface wat	ter			
Plan	STATE PL	AN (ANNUAL PLAN &	XII TH PLAN)		
27. SP006		of Diesel run River Lift Irr Operated Schemes [WI]	rigation Schemes into		
	O	5,60.00	5,60.00	2,55.25	(-) 3,04.75
789	Special Cor	mponent Plan for SC			
		AN (ANNUAL PLAN &			
28. SP003		of Diesel run River Lift Iri Operated Schemes [WI]	rigation Schemes into		
	O	1,76.00	1,76.00	86.45	(-) 89.55
29. SP029	ADMIP-Pro (EAP)(WI)	oject Management & Institu	utional Development		
	O	11,08.80	11,08.80	6,26.06	(-) 4,82.74

Head		Total grant	Actual expenditure (₹ in lakh)	Excess (+) Saving (-)
800	Other Expenditure			
Plan	STATE PLAN (ANNUA	L PLAN & XII TH PLAN)		
30. SP029	ADMIP-Strengthening of	Community Based Institution (EA	P)(WI)	
	O 4,39.92	4,39.92	2,09.65	(-) 2,30.27
31. SP030	ADMIP-Irrigation System (EAP)(WI)	Development and Improvement		
	O 1,67,89.51	1,67,89.51	98,89.08	(-) 69,00.43
32. SP031	ADMIP-Agriculture Supp	ort Services-Agriculture (EAP)(W	T)	
	O 4,19.76	4,19.76	2,35.73	(-) 1,84.03
33. SP034	ADMIP-Project Managem (EAP)(WI)	nent & Institutional Development		
	O 29,10.60	29,10.60	16,26.30	(-) 12,84.30
	Reasons for saving in the a	bove sub-heads have not been intin	mated (July 2016).	

### 4702 Capital Outlay on Minor Irrigation

00

789 Special Component Plan for SC

### Plan STATE PLAN (ANNUAL PLAN & XII TH PLAN)

34. SP026 ADMIP-Agriculture Support Services-Agriculture (EAP)(WI)

$$\begin{array}{ccc}
O & & 1,59.91 \\
S & & 9.79
\end{array} \qquad 1,69.70 \qquad 85.76 \qquad (-) 83.94$$

Supplementary provision in March 2016 was stated to be required for providing additional fund for implementation of ADMIP-Agriculture Support Services-Agriculture (EAP). Reasons for final saving have not been intimated (July 2016).

Head		Total grant	Actual expenditure (₹ in lakh)	Excess (+) Saving (-)	
4702	Capital Outlay on Minor Irrigation	on			
00					
789	Special Component Plan for SC				
	STATE PLAN (ANNUAL PLAN & XII TH PLAN)  5 ADMIP-Irrigation System Development and Improvement (EAP)(WI)				
	$ \begin{array}{ccc} O & & 63,96.00 \\ S & & 2,83.20 \end{array} $	66,79.20	37,36.69	(-) 29,42.51	

Supplementary provision in March 2016 was stated to be required for providing additional fund for implementation of ADMIP-Irrigation System Development and Improvement (EAP). Reasons for final saving have not been intimated (July 2016).

#### 4702 Capital Outlay on Minor Irrigation

00

789 Special Component Plan for SC

### Plan STATE PLAN (ANNUAL PLAN & XII TH PLAN)

36. SP024 ADMIP-Strengthening of Community Based Institution (EAP)(WI)

$$\begin{array}{ccc}
O & & 1,67.59 \\
S & & 0.41
\end{array} \qquad 1,68.00 \qquad 74.45 \qquad (-) 93.55$$

Supplementary provision in March 2016 was stated to be required for providing additional funds for implementation of ADMIP-Strengthening of Community Based Institution(EAP). Reasons for final saving have not been intimated (July 2016).

Head			Total grant	Actual expenditure (₹ in lakh)	Excess (+) Saving (-)
4702	Capital Out	tlay on Minor Irrigat	ion		
00					
102	Ground Wat	ter			
		AN (ANNUAL PLAN vell Irrigation [WI]	& XII TH PLAN)		
	O S	4,20.00 5,98.50	10,18.50	4,68.00	(-) 5,50.50
789	Special Com	nponent Plan for SC			
	Deep Tubew	AN (ANNUAL PLAN vell Irrigation [WI]	& XII TH PLAN)		
	O S	1,44.00 2,45.20	3,89.20	1,01.79	(-) 2,87.41
796	Tribal Areas	s Sub-Plan			
		AN (ANNUAL PLAN vell Irrigation [WI]	N & XII TH PLAN)		
	O S	36.00 1,11.30	1,47.30	45.42	(-) 1,01.88
Supplementary provisions in March 2016 in the above sub-heads were stated to be required for providing additional funds under Deep Tubewell Irrigation Schemes. Reasons for final saving in the sub-heads have not been intimated (July 2016).					
4702	Capital Out	tlay on Minor Irrigat	ion		
00					
789	Special Com	nponent Plan for SC			
		AN (ANNUAL PLAN rigation [WI]	N & XII TH PLAN)		

 $\begin{array}{ccc}
O & 3,36.00 \\
S & 12,13.76
\end{array} \qquad 15,49.76 \qquad 12,77.97 \qquad (-) 2,71.79$ 

Supplementary provision in March 2016 was stated to be required for providing additional fund under River Lift Irrigation Schemes. Reasons for final saving have not been intimated (July 2016).

Head		Total grant	Actual expenditure (₹ in lakh)	Excess (+) Saving (-)
4702	Capital Outlay on Minor Irrigation			
00				
102	Ground Water			
Plan	STATE PLAN (ANNUAL PLAN &	XII TH PLAN)		
41. SP006	Drilling of New Tubewells in Place o	f Defunct Ones [WI]		
	O 9,70.00 S 61.10 R (-) 37.10	9,94.00	7,51.42	(-) 2,42.58
789	Special Component Plan for SC			
Plan	STATE PLAN (ANNUAL PLAN &	XII TH PLAN)		
42. SP005	Drilling of New Tubewells in Place o	f Defunct Ones [WI].		
	O 3,04.00			
	S 49.52 R (-) 12.72	3,40.80	2,58.94	(-) 81.86
	Supplementary provision in March	2016 in the above sub-he	ads was stated to be	e required for

intimated (July 2016).

providing additional funds for Drilling of New Tubewell in Place of Defunct Ones. Reasons for withdrawal of funds by way of re-appropriation and final saving against the sub-heads have not been

Head		Total grant	Actual expenditure (₹ in lakh)	Excess (+) Saving (-)	
4702	Capital Outlay on Minor Irri	igation			
00					
789	Special Component Plan for S	SC			
	STATE PLAN (ANNUAL PI Implementation of RIDF Proje	· ·			
	$ \begin{array}{ccc} O & & 10,56.00 \\ S & & 61,20.00 \end{array} $	71,76.00	42,29.25	(-) 29,46.75	
796	Tribal Areas Sub-Plan				
	STATE PLAN (ANNUAL PI Implementation of RIDF Proje				
	O 2,88.00 S 15,30.00	18,18.00	10,32.01	(-) 7,85.99	
Plan	Other Expenditure  STATE PLAN (ANNUAL PI Implementation of RIDF Proje				
	O 34,56.00 S 1,67,15.65	2,01,71.65	1,31,49.06	(-) 70,22.59	
Supplementary provision in March 2016 in the above sub-heads was stated to be required for providing additional funds for Implementation of RIDF Projects. Reasons for final saving in the sub-heads have not been intimated (July 2016).					
4702	Capital Outlay on Minor Irri	igation			
00					
796	Tribal Areas Sub-Plan				
	STATE PLAN (ANNUAL PI				
46. SP038	Irrigation System Developmen (EAP)(WI)	u and improvement			
	O $34,64.50$ S $1,53.40$	36,17.90	19,90.15	(-) 16,27.75	

Supplementary provision in March 2016 was stated to be required for providing additional fund for ADMIP-Irrigation System Development and Improvement (EAP). Reasons for final saving have not been intimated (July 2016).

Head	To	otal grant	Actual expenditure (₹ in lakh)	Excess (+) Saving (-)
4702	Capital Outlay on Minor Irrigation			
00				
796	Tribal Areas Sub-Plan			
Plan	STATE PLAN (ANNUAL PLAN & XI	I TH PLAN)		
47. SP042	ADMIP-Project Management & Institution (EAP)(WI)	onal Development		
	O 6,00.60 S 75.40	6,76.00	3,28.22	(-) 3,47.78

Supplementary provision in March 2016 was stated to be required for providing additional fund for ADMIP-Project Management & Institutional Development (EAP). Reasons for final saving have not been intimated (July 2016). Similar saving was noticed in the sub-head during 2014-2015.

Head			Total grant	Actual expenditure (₹ in lakh)	Excess (+) Saving (-)	
4702	Capital Ou	ıtlay on Minor Irrigat	ion			
00						
101	Surface was	ter				
		AN (ANNUAL PLAN (rrigation [WI]	N & XII TH PLAN)			
	O S	4,80.00 34,56.80	39,36.80	29,55.80	(-) 9,81.00	
	Tribal Area		L O VII TH DI AND			
		LAN (ANNUAL PLAN Irrigation [WI]	N & XII TH PLAN)			
	O S	84.00 8,53.44	9,37.44	4,66.45	(-) 4,70.99	
	Supplementary provisions in March 2016 in the above sub-heads were stated to be required for providing additional fund under River Lift Irrigation Schemes. Reasons for final saving in the sub heads have not been intimated (July 2016). Similar saving was noticed in the sub-head at Sl. No. 48 during 2014-2015.					
4702	Capital Ou	ıtlay on Minor Irrigat	ion			
00						
101	Surface was	ter				
		AN (ANNUAL PLAN ainage And Irrigation S	,			
	O S	4,90.00 1,33.70	6,23.70	5,15.41	(-) 1,08.29	

Supplementary provision in March 2016 was stated to be required for providing additional fund under Surface Drainage And Irrigation Schemes. Reasons for final saving have not been intimated (July 2016).

	Head			Total grant	Actual expenditure (₹ in lakh)	Excess (+) Saving (-)		
	4702	Capital Out	tlay on Minor Irrigat	tion				
	00							
	800	Other Exper	nditure					
	Plan	STATE PL	AN (ANNUAL PLAN	N & XII TH PLAN)				
51.	SP008	Levels Unde	Construction of Office Buildings at the District and Sub-Divisional Levels Under the Department of Agriculture [WI]					
		O S	2,19.00 } 56.00	2,75.00	47.16	(-) 2,27.84		
		Supplementa	ary provision in March	n 2016 was stated to be required ving have not been intimated (J		onal fund under		
52.	SP009		y Installations of Hydr State's Share) [WI]	rum, Sprinklar, Windmill, Solar				
		O S	4,00.00	4,60.00		(-) 4,60.00		
				h 2016 was stated to be require isation of entire budgeted fund l				
		(v)Excess oc	ccurred mainly under:					
	Head			Total grant	Actual expenditure (₹ in lakh)	Excess (+) Saving (-)		
	4705	Capital Out	tlay on Command Ai	rea Development				
	00							
	800	Other Exper	nditure					
	Plan	STATE PL	AN (ANNUAL PLAN	N & XII TH PLAN)				
53.	SP002	Command A (State Share	-	l Water Management Programm	ie			
		О	5,60.00	5,60.00	7,28.84	+1,68.84		

Reasons for excess have not been intimated (July 2016).

## (vi) Suspense:

The expenditure under Capital (voted) grant included + ₹ 0.00 lakh under the head "Suspense". The head accommodates interim transaction for purchase and supply of materials for construction and maintenance works of the Public Works Department. The nature and accounting procedures of "Suspense" transactions have been explained in note (vi) under the Revenue section of Grant No. 32 – IRRIGATION AND WATERWAYS. The transactions under the various sub-heads of "Suspense" are given below:

Major Head and Detailed Units		Opening Balance Debit (+) Credit (-)	Debit	Credit (₹in lakh)	Net Actuals	Closing Balance Debit (+) Credit (-)
4705	Minor Irrigation					
00						
799	Suspense					
Plan	STATE PLAN (ANNUAL PLAN & XII TH PLAN)					
SP003	Command Area Development and Water management Programme (Central Share) [WI]					
90	Miscellaneous Works	(-) 15.95	+ 0.00	+ 0.00	+ 0.00	(-) 15.95
Total		(-) <b>15.95</b>	+ 0.00	+ 0.00	+ 0.00	(-) 15.95

493

## Grant No. 56 WOMEN DEVELOPMEMT AND SOCIAL WELFARE (All Voted)

**Total grant** Excess (+) Actual Section and Major Head expenditure Saving (-) (₹ in thousand) **REVENUE-Major Head** Social Security and Welfare 2235 **Nutrition** 2236 **Other Social Services** 2250 **Secretariat-Social Services** 2251 Voted -Original 10,37,85,10 11,71,46,58 +1,33,61,48 Supplementary Amount surrendered during Nil

### **CAPITAL** -

the year (31 March 2016)

## **Major Head**

4059 Capital Outlay on Public Works

4235 Capital Outlay on Social Security and Welfare

### Voted -

Original 30,00,00 Supplementary ... 30,00,00 8,44,08 (-) 21,55,92 Mount surrendered during the year (31st March 2016)

#### **Notes and Comments -**

## Revenue (Voted)

- (i) Expenditure exceeded the grant by  $\stackrel{?}{\stackrel{\checkmark}{=}} 1,33,61.48$  lakh (actual excess :  $\stackrel{?}{\stackrel{\checkmark}{=}} 1,33,61,48,207$ ); the excess requires regularisation.
- (ii) In view of excess of ₹ 1,33,61.48 lakh in the grant, supplementary provision of ₹ 12.16 lakh obtained in March 2016 proved insufficient.

(i	ii) Excess occurred mainly under:			
Head		Total grant	Actual expenditure (₹ in lakh)	Excess (+) Saving (-)
2235	Social Security and Welfare			
02	Social Welfare			
001	Direction and Administration			
Non Plan				
1. 010	Establishment of Social Defence Plant	anning Unit (SW)		
	O 0.51	0.51	1,54.61	+1,54.10
103	Women's Welfare			
	STATE PLAN (ANNUAL PLAN Implementation of Kanyashree Prak			
	O 3,44,00.00	3,44,00.00	4,46,59.58	+1,02,59.58
104	Welfare of Aged, Infirm and Destitu	ute		
Non Plan				
3. 021				
	O 1,25.90	1,25.90	2,44.46	+1,18.56
789	1			
	STATE PLAN (ANNUAL PLAN Implementation of Kanyashree Prak			
4. 31046	O 2,32,00.00	2,32,00.00	3,28,89.53	⊥06 90 <b>5</b> 2
706	Tribal Areas Sub-Plan	2,32,00.00	3,26,69.33	+96,89.53
	STATE PLAN (ANNUAL PLAN	2. VII TH DI ANI		
	Implementation of Kanyashree Prak			
<b>.</b>	O 1,32,00.00	1,32,00.00	1,72,34.71	+40,34.71
	Reasons for excess in the above sub-	-heads have not been inti		,
2235	Social Security and Welfare			
02	Social Welfare			
103	Women's Welfare			
Plan	STATE PLAN (ANNUAL PLAN	& XII TH PLAN)		
6. SP029	National Mission for Empowermen Gandhi Matritva Sahyog Yojana (S			
		••	8,54.80	+8,54.80
789	Special Component Plan for SC			
Plan	STATE PLAN (ANNUAL PLAN	& XII TH PLAN)		
7. SP053	National Mission for Empowermen			
	Gandhi Matritva Sahyog Yojana (C	··	4,63.74	+4,63.74

Head		Total grant	Actual expenditure (₹ in lakh)	Excess (+) Saving (-)
8. SP05		verment for Women including Indira jana (State Share) (OCASPS)		
		<b></b>	3,01.69	+3,01.69
		nditure without budget provision in ttracts the criteria of New Services.	the above sub-head	Is have not been
	(iv) Saving occurred mainly und	der :		
Head		Total grant	Actual expenditure (₹ in lakh)	Excess (+) Saving (-)
223	5 Social Security and Welfar	e		
02	? Social Welfare			
10	2 Child Welfare			
Pla	1 STATE PLAN (ANNUAL I	PLAN & XII TH PLAN)		
9. SP02	3 Rajiv Gandhi Scheme for En Girls(RGSEAG)-SABLA (S			
	O 5,95.00	5,95.00	••	(-) 5,95.00
78	9 Special Component Plan for	SC		
Pla	1 STATE PLAN (ANNUAL I	PLAN & XII TH PLAN)		
10. SP03	9 Rajiv Gandhi Scheme for En Girls(RGSEAG)-SABLA	npowerment of Adolescent		
	O 2,04.00	2,04.00	••	(-) 2,04.00
79	5 Tribal Areas Sub-Plan			
Pla	1 STATE PLAN (ANNUAL 1	PLAN & XII TH PLAN)		
11. SP05	2 Rajiv Gandhi Scheme for En (RGSEAG) (SABLA) (Centr	npowerment of Adolescent Girls ral Share) [SW]		
	O 2,40.00	2,40.00	••	(-) 2,40.00
	Reasons for non-utilisation o (July 2016).	f entire budgeted funds in the abov	e sub-heads have no	ot been intimated

Head		Total grant	Actual expenditure (₹ in lakh)	Excess (+) Saving (-)
2235	Social Security and Welfare			
02	Social Welfare			
001	Direction and Administration			
Non Plan				
12. 007	Research, Training and Strengthen Directorate of Social Welfare	ing of the set up of the Dept	. and	
	O 11,36.40	11,36.40	8,69.22	(-) 2,67.18
101	Welfare of Handicapped			
Non Plan				
13. 005	Assistance to Physically Handicapp	ped in all Districts (Disability	ty Pensions) [SW]	
	O 34,52.32	34,52.32	31,78.54	(-) 2,73.78
Plan	STATE PLAN (ANNUAL PLAN	& XII TH PLAN)		
14. SP005	Assistance to Physically Handicap	oped in all Districts (Disabili	ity Persons)	
	O 3,50.00	3,50.00	1,67.99	(-) 1,82.01
102	Child Welfare			
Plan	STATE PLAN (ANNUAL PLAN	& XII TH PLAN)		
15. SP030	Rajiv Gandhi Scheme for Employn (RGSEAG) (SABLA) (Central Sh			
	O 28,00.00	28,00.00	17.04	(-) 27,82.96
103	Women's Welfare			
Non Plan				
16. 007	Grant of Pension to the Destitute W	Vidows [SW]		
	O 41,34.49	41,34.49	34,05.54	(-) 7,28.95
	STATE PLAN (ANNUAL PLAN			
17. SP003	Grant of Pension to Destitute Wido	OWS		
10 CD012	O 5,74.00	5,74.00	2,79.56	(-) 2,94.44
18. SP012	Implementation of Swawlamban (N			
19. SP027	O 2,24.00 National Mission for Empowermer Gandhi Matritva Sahyog Yojana (C			(-) 1,35.79
	O 30,00.00	30,00.00	15,93.42	(-) 14,06.58
20. SP028	Muktir Alo - Scheme for rehabilita of sex trafficking	tion of sex workers and vict	ims	•
	O 1,60.00	1,60.00	77.45	(-) 82.55
104	Welfare of Aged, Infirm and Destit	tute		
Non Plan				
21. 001	Control of Vagrancy			
	O 12,29.33	12,29.33	9,49.31	(-) 2,80.02

	Head			Total grant	Actual expenditure (₹ in lakh)	Excess (+) Saving (-)
22.	008		ent of Training Centres Destitute and Poor Gir	for the Promotion of Tailoring rls and Women		
		O	6,26.93	6,26.93	3,94.39	(-) 2,32.54
	Plan	STATE PL	AN (ANNUAL PLAN	N & XII TH PLAN)		
23.	SP003	Grant of Pe	nsion to Destitute Old	People		
		O	9,80.00	9,80.00	4,49.38	(-) 5,30.62
	789	Special Cor	mponent Plan for SC			
	Plan	STATE PL	AN (ANNUAL PLAN	N & XII TH PLAN)		
24.	SP007	Pension to I	Destitute Widows [SW	]		
		O	1,96.80	1,96.80	99.46	(-) 97.34
25.	SP011	Grants of Po	ension to Destitute Old	People [SW]		
		O	3,36.00	3,36.00	1,57.04	(-) 1,78.96
26.	SP036	Awareness	Generating Programme	es against Social Evils [SW]		
		O	2,16.00	2,16.00	6.10	(-) 2,09.90
27.	SP051	Rajiv Gandhi scheme for Empowerment of Adolescent Girls (RGSEAG) (SABLA) (Central Share)				
		O	9,60.00	9,60.00	15.53	(-) 9,44.47
	800	Other Exper	nditure			
No	n Plan					
28.	017	Extablishme	ent for implementation	of Kanyashree Prakalpa [SW]		
		O	2,35.00	2,35.00	4.75	(-) 2,30.25
	Plan	STATE PL	AN (ANNUAL PLAN	N & XII TH PLAN)		
29.	SP010	Awareness	Generating Programme	es against Social Evils [SW]		
		O	6,30.00	6,30.00	1,27.38	(-) 5,02.62
	60	Other Socia	ıl Security and Welfare	Programmes		
	102	Pensions under Social Security Schemes				
No	n Plan					
30.	001	Grant of Ol	d-Age Pension to the C	Old and Infirm[SW]		
		O	61,56.85	61,56.85	54,55.18	(-) 7,01.67
	200	Other Progr	rammes			
No	n Plan	- 8-				
31.		Zilla Sainik	Board [SW]			
J1.	000	0	3,41.05	3,41.05	0.04	( ) 2 41 01
		•	J, <b>T</b> 1.0J	3,41.03	0.04	(-) 3,41.01

Head 800	Other Expenditu	ıre	Total grant	Actual expenditure (₹ in lakh)	Excess (+) Saving (-)
<b>Non Plan</b> 32. 001	Maintenance of	Homes and Buildi	ngs [SW]		
	0	2,15.82	2,15.82	44.20	(-) 1,71.62

Reasons for saving in the above sub-heads have not been intimated (July 2016). Similar saving occurred in the sub-heads at Sl. Nos. 21, 22, 23, 25, 30 and 32 since 2013-2014 and Sl. Nos. 12, 13, 16, 17, 26, 29 and 31during 2014-2015.

# Capital (Voted)

- (i) No portion of overall saving of ₹ 21,55.92 lakh (71.86 per cent of total budget provision) was surrendered by the department during the year.
- (ii) Similar saving of ₹7,57.51 lakh (50.50 per cent budget provision) and ₹4,58.05 lakh (29.69 per cent of budget provision) was noticed in the grant during the year 2013-2014 and 2014-2015 respectively.
- (iii) Saving occurred mainly under:

Head			Total grant	Actual expenditure	Excess (+) Saving (-)
4235	Capital Ou	ıtlay on Social Sec	urity and Welfare	(₹ in lakh)	
60	Other Socia	al Security and Wel	fare Programmes		
789	Special Co	mponent Plan for S	C		
Plan	STATE PI	LAN (ANNUAL PI	LAN & XII TH PLAN)		
33. SP003	Special Rep	pair & Renovation	of Govt. Homes & Buildings [SW]		
	О	7,20.00	7,20.00	1,55.35	(-) 5,64.65
796	Tribal Area	as Sub-Plan			
Plan	STATE PI	LAN (ANNUAL PI	LAN & XII TH PLAN)		
34. SP003	Special Rep	pair & Renovation	of Govt. Homes & Buildings [SW]		
	0	1,80.00	1,80.00	35.32	(-) 1,44.68
800	Other Expe	enditure			
Plan	STATE PI	LAN (ANNUAL PI	LAN & XII TH PLAN)		
35. SP003	Special Re	pair & Renovation	of Govt .Homes & Buildings [SW]		
	О	21,00.00	21,00.00	6,37.42	(-) 14,62.58
	Reasons for	r saving in the ab	ove sub-heads have not been inti	mated (July 2016)	). Similar saving

occurred in the sub-head at Sl. No. 35 since 2013-2014.

## **Grant No. 57 BIO-TECHNOLOGY (All Voted)**

Section and Major Head	Total grant	Actual expenditure (₹ in thousand)	Excess (+) Saving (-)
REVENUE -			
Major Head 2052 Secretariat-General Services 3425 Other Scientific Research			
Voted - Original Supplementary Amount surrendered during the year (31 March 2016)  16,38,42 2,12  And 2,12	16,40,5	4,72,05	(-) 11,68,49 11,79,18

### **CAPITAL** -

## **Major Head**

# 5425 Capital Outlay on other Scientific and Environmental Research

### Voted -

Original	4,40,00 ]	4,40,00	••	(-) 4,40,00
Supplementary	<b></b> \			
Amount surrendered during				4,40
the year (31 March 2016)				

#### **Notes and Comments -**

# Revenue (Voted)

- (i) As the expenditure was less than original grant, supplementary provision of  $\stackrel{?}{\stackrel{?}{$\sim}}$  2.12 lakh proved to be injudicious.
- (ii) The grant closed with a saving of ₹ 11,68.49 lakh (71.23 per cent of total budget provision). Out of actual saving of ₹ 11,68.49 lakh, surrender of higher amount of anticipated saving of ₹ 11,79.18 lakh proved injudicious.
- (iii) Similar saving was noticed in the grant during the last five years as under :

	Sav	ings
Year	Amount (₹ in lakh)	Percentage
2014-2015	4,55.30	29.70
2013-2014	2,97.88	29.89
2012-2013	5,54.47	57.66
2011-2012	6,13.87	69.19
2010-2011	9,43.93	74.75

## Grant No. 57 BIO-TECHNOLOGY

(iv) Saving occurred mainly under:

Head		Total grant	Actual expenditure (₹ in lakh)	Excess (+) Saving (-)
3425	Other Scientific Research			
60	Others			
001	Direction and Administration			
Plan	STATE PLAN (ANNUAL PLAN	N & XII TH PLAN)		
1. SP001	Promotion of Biotechnology			
	O 11,00.00 R (-) 7,44.20	3,55.80	3,55.80	••
	R (-) $7,44.20$			

004 Research and Development

#### Plan STATE PLAN (ANNUAL PLAN & XII TH PLAN)

2. SP007 Scientific Research in Biotechnology

$$\begin{array}{ccc}
O & 4,00.00 \\
R & (-)3,60.79
\end{array} \right} 39.21 39.21$$

No specific reason for surrender of fund based on actual expenditure has been intimated (July 2016).

#### 3425 Other Scientific Research

60 Others

004 Research and Development

### Plan STATE PLAN (ANNUAL PLAN & XII TH PLAN)

3. SP006 Support to Professional Bodies

$$\begin{pmatrix}
O & 48.00 \\
R & (-)48.00
\end{pmatrix}$$

Reasons for surrender of entire fund have not been intimated (July 2016).

## Capital (Voted)

- (i) Entire budget provision of ₹ 4,40.00 lakh in the grant was un-utilised during the year.
- (ii) Out of total un-utilised amount of ₹ 4,40.00 lakh, the department surrendered only ₹ 4.40 lakh.

# Grant No. 57 BIO-TECHNOLOGY

(iii) Saving occurred mainly under:

	Total grant	Actual	Excess (+)
Head	_	expenditure	Saving (-)
		(₹ in lakh)	

## 5425 Capital Outlay on other Scientific and Environmental Research

00

190 Investment in Public Sector and Other Undertakings

### Plan STATE PLAN (ANNUAL PLAN & XII TH PLAN)

4. SP001 State Contribution to West Bengal Biotech Development Corporation [BT]

Reasons for surrender of fund and non-utilisation of residual fund have not been intimated (July 2016).

## Grant No. 58 PASCHIMANCHAL UNNAYAN AFFAIRS (All Voted)

Section and Major Head	Total grant	Actual expenditure	Excess (+) Saving (-)
REVENUE - Major Head  2052 Secretariat-General Services		(₹ in thousand)	Saving (-)
2575 Other Special Areas Programmes			
Voted - Original 2,40,89,79 Supplementary 42,09,95 Amount surrendered during the year (31 March 2016)	2,82,99,74	2,41,14,94	(-) 41,84,80 Nil

## **CAPITAL** -

# **Major Head**

4575 Capital Outlay on other Special Areas Programmes

# 4702 Capital Outlay on Minor Irrigation

### Voted -

Original	80,00,00	90,00,00	83,31,24	(-) 6,68,76
Supplementary	10,00,00	70,00,00	05,51,24	( ) 0,00,70
Amount surrendered during	5			Nil
the year (31 March 2016)				

# **Notes and Comments -**

# Revenue (Voted )

(i) In view of overall saving of  $\stackrel{?}{\stackrel{\checkmark}}$  41,84.80 lakh (14.79 per cent of budget provision) in the grant, supplementary provision of  $\stackrel{?}{\stackrel{\checkmark}}$  42,09.95 lakh proved un-justified. No portion of saving of  $\stackrel{?}{\stackrel{\checkmark}}$  41,84.80 lakh was surrendered by the department during the year.

## **Grant No. 58 PASCHIMANCHAL UNNAYAN AFFAIRS**

(ii) Saving occurred mainly under:

Head		Total grant	Actual expenditure (₹ in lakh)	Excess (+) Saving (-)
2575	Other Special Areas Programmes			
02	Backward Areas			
101	Area Development			
	STATE PLAN (ANNUAL PLAN & XIII Paschimanchal Unnayan Parshad [PM]	TH PLAN)		
	$ \begin{array}{ccc} O & & 48,00.00 \\ S & & 12,00.00 \end{array} $	60,00.00	48,00.00	(-) 12,00.00
	Special Component Plan for SC STATE PLAN (ANNUAL PLAN & XII	TH DI ANA		
	Development of Paschimanchal Unnayan	•		
	O 95,00.00 S 15,00.00	1,10,00.00	95,00.00	(-) 15,00.00
796	Tribal Areas Sub-Plan			
	STATE PLAN (ANNUAL PLAN & XII Development of Paschimanchal Unnayan			
	O 95,00.00 S 14,98.82	1,09,98.82	95,00.00	(-) 14,98.82

Augmentation of fund through supplementary provision obtained in March 2016 was stated to be required for grants to Paschimanchal Unnayan Parshad. Reasons for final saving have not been intimated (July 2016).

# Capital (Voted)

- (i) No portion of saving of ₹ 6,68.76 lakh (7.43 per cent of budget provision) was surrendered by the department during the year.
- (ii) Similar saving was noticed in the grant during the last five years as under :

	Sav	ing
Year	Amount (₹ in lakh )	Percentage
2014-2015	69,64.49	97.51
2013-2014	45,78.88	99.13
2012-2013	39,99.43	97.49
2011-2012	12,45.54	83.04
2010-2011	13,57.44	90.50

#### Grant No. 58 PASCHIMANCHAL UNNAYAN AFFAIRS

(iii) Saving occurred mainly under:

	Total grant	Actual	Excess (+)
Head		expenditure	Saving (-)
		(₹ in lakh)	

### 4575 Capital Outlay on other Special Areas Programmes

- 60 Others
- 789 Special Component Plan for SC

#### Plan STATE PLAN (ANNUAL PLAN & XII TH PLAN)

4. SP002 Infrastructural Facilities for Paschimanchal Unnayan Parshad under RIDF [PM]

$$\begin{array}{ccc}
O & 40,00.00 \\
S & 5,00.00
\end{array}$$

$$45,00.00 & 15,65.73 & (-) 29,34.27$$

796 Tribal Areas Sub-Plan

### Plan STATE PLAN (ANNUAL PLAN & XII TH PLAN)

5. SP021 Infrastructural Facilities for Paschimanchal Unnayan Parshad under RIDF(RIDF) [PM]

$$\begin{array}{ccc}
O & & 20,00.00 \\
S & & 2,50.00
\end{array} \qquad 22,50.00 \qquad 7,82.87 \qquad (-) 14,67.13$$

Augmentation of fund through supplementary provision obtained in March 2016 was stated to be required for providing fund for Infrastructural Facilities for Paschimanchal Unnayan Parshad under RIDF. Reasons for final saving have not been intimated (July 2016).

#### 4575 Capital Outlay on other Special Areas Programmes

- 60 Others
- 800 Other Expenditure

#### Plan STATE PLAN (ANNUAL PLAN & XII TH PLAN)

6. SP021 Infrastructural Facilities for Paschimanchal Unnayan Parshad under RIDF [PM]

Augmentation of fund through supplementary provision obtained in March 2016 was stated to be required for providing fund for Infrastructural Facilities for Paschimanchal Unnayan Parshad under RIDF. Reasons for final saving have not been intimated (July 2016).

# **Grant No. 58 PASCHIMANCHAL UNNAYAN AFFAIRS**

	(iv) Saving mentioned above was partly	counter-balanced by	excess mainly under:	
Head		Total grant	Actual expenditure (₹ in lakh)	Excess (+) Saving (-)
4702	Capital Outlay on Minor Irrigation			
00				
101	Surface water			
Plan	STATE PLAN (ANNUAL PLAN & X	XII TH PLAN)		
7. SP044	Schemes under Jalatirtha			
			37,43.82	+37,43.82
789	Special Component Plan for SC			
Plan	STATE PLAN (ANNUAL PLAN & X	XII TH PLAN)		
8. SP038	Schemes under Jalatirtha			
			11,43.95	+11,43.95
796	Tribal Areas Sub-Plan			
Plan	STATE PLAN (ANNUAL PLAN & Y	XII TH PLAN)		
9. SP051	Schemes under Jalatirtha			
			3,11.99	+3,11.99
	Reasons for incurring expenditure wit These attract the criteria of New Service		have not been intimate	ted (July 2016).

# Grant No. 59 SELF-HELP GROUPS & SELF-EMPLOYMENT (All Voted)

Section	and Major Head	Total grant	Actual expenditure	Excess (+)
			(₹ in thousand)	Saving (-)
REVE	NUE -			
Major	Head			
2052	Secretariat-General Servi	ces		
2204	<b>Sports and Youth Services</b>	S		
2235	Social Security and Welfa	re		
2435	Other Agricultural Progra	ammes		
2515	Other Rural Development	Programmes		
Voted	-			
Orig	inal 3,95,13,54 blementary 46,04,88	4,41,18,4	4,22,27,82	(-1) 8,90,60
Supp	plementary 46,04,88			( , , , ,
Amo	ount surrendered during			Nil

# **CAPITAL** -

# **Major Head**

# 4435 Capital Outlay on other Agricultural Programmes

## Voted -

oteu -	5			
Original	15,00,00	40,00,00	32,91,20	(-)7,08,80
Supplementary	25,00,00			( ) , , ,
Amount surrendered during				Nil
the year (31 March 2016)				

## **Notes and Comments -**

the year (31 March 2016)

# Revenue (Voted)

(i) The grant closed with a saving of  $\stackrel{?}{\stackrel{\checkmark}{=}}$  18,90.60 lakh which was less than 5 per cent (actual per cent of saving : 4.29) of budget provision.

# **Grant No. 59 SELF-HELP GROUPS & SELF-EMPLOYMENT**

	(ii) Sa	ving occurred mainly	under :		
Head			Total grant	Actual expenditure (₹ in lakh)	Excess (+) Saving (-)
2204	Sports	and Youth Services			
00					
001	Direction	on and Administration			
<b>Non Plan</b> 1. 003		rate of Self-Help Grou	p and Self Employment (SHG& S	SE) [SH]	
	О	8,56.86	8,56.86	6,93.53	(-) 1,63.33
<i>00</i> 789 <b>Plan</b>	Special STATE	Component Plan for S E PLAN (ANNUAL F e under RIDF (RIDF)	SC PLAN & XII TH PLAN)		
	О	15,00.00	15,00.00	1,10.94	(-) 13,89.06
796	Tribal A	Areas Sub-Plan			
		E PLAN (ANNUAL F e under RIDF (RIDF)	PLAN & XII TH PLAN) [SH]		
	O	10,00.00	10,00.00	72.35	(-) 9,27.65
800	Other E	Expenditure			
		E PLAN (ANNUAL F es under RIDF (RIDF)	PLAN & XII TH PLAN) [SH]		
	O	40,00.00	40,00.00	4,97.50	(-) 35,02.50
	Reason	s for saving in the abo	ove cases have not been intimated	(July 2016).	

### Grant No. 59 SELF-HELP GROUPS & SELF-EMPLOYMENT

(iii) Excess occurred mainly under:

Total grant Actual Excess (+)
Head expenditure Saving (-)

(₹ in lakh)

#### 2235 Social Security and Welfare

- 60 Other Social Security and Welfare Programmes
- 101 Personal Accident Insurance Scheme for poor families

#### Non Plan

5. 001 Insurance Scheme for all SHG Members [SH]

S 46,04.88 46,04.88 87,50.00 +41,45.12

Creation of fund through supplementary provision obtained in March 2016 was stated to be required for Insurance Scheme for all SHG Members. Reasons for excess have not been intimated (July 2016).

# Capital (Voted)

- (i) In view of overall saving of ₹ 7,08.80 lakh (17.72 per cent of total budget provision), supplementary provision of ₹ 25,00.00 lakh obtained in March 2016 proved unjustified.
- (ii) No portion of saving of ₹ 7,08.80 lakh was surrendered by the department during the year.
- (iii) Similar saving was noticed in the grant since 2009-2010.
- (iv) Saving occurred mainly under:

	Total grant	Actual	Excess (+)
Head	_	expenditure	Saving (-)
		(₹ in lakh)	

#### 4435 Capital Outlay on other Agricultural Programmes

- 01 Marketing and Quality Control
- 101 Marketing Facilities

#### Plan STATE PLAN (ANNUAL PLAN & XII TH PLAN)

6. SP010 State Contribution to Swarojgar [SH]

$$\begin{array}{ccc}
O & 9,00.00 \\
S & 25,00.00
\end{array}$$
34,00.00
30,91.20
(-) 3,08.80

Augmentation of fund through supplementary provision obtained in March 2016 was stated to be required for providing fund as state contribution to Swarojgar Schemes. Reasons for final saving have not been intimated (July 2016).

# Grant No. 59 SELF-HELP GROUPS & SELF-EMPLOYMENT

Head			Total grant	Actual expenditure (₹ in lakh)	Excess (+) Saving (-)
4435	Capital Out	tlay on other Agricu	ltural Programmes		
01	Marketing a	nd Quality Control			
101	Marketing F	acilities			
Plan	STATE PLA	AN (ANNUAL PLA	N & XII TH PLAN)		
7. SP009		f two Large Sized Tr r Self-Help Groups [S	aining Centres- cum -Marketing SH]	,	
	O	2,00.00	2,00.00		(-) 2,00.00
	Reasons for	r non-utilisation of er	ntire fund have not been intimate	ed (July 2016).	
4435	Capital Out	tlay on other Agricu	ltural Programmes		
01	Marketing a	nd Quality Control			
101	Marketing fa	acilities			
Plan	STATE PLA	AN (ANNUAL PLA	N & XII TH PLAN)		
8. SP008		f a State Level Marko d Entrepreneurs unde	et Complex for the Sale of Produ r SEPs [SH]	acts	
	O	4,00.00	4,00.00	2,00.00	(-) 2,00.00
	Reasons for	saving in the above c	ase have not been intimated (Jul	ly 2016).	

510

# Grant No. 60 CIVIL DEFENCE (All Voted)

Section and Major Head	Total grant	Actual expenditure	Excess (+) Saving (-)
		(₹ in thousand)	Saving (-)
REVENUE -			
Major Head			
2052 Secretariat-General Services			
2070 Other Administrative Service	es		
2235 Social Security and Welfare			
Voted -			
Original 3,64,70,50	3,64,70,5	0 3,10,45,19	(-) 54,25,31
Supplementary J			
Amount surrendered during			Nil
the year (31 March 2016)			

# **CAPITAL** -

# **Major Head**

4070 Capital Outlay on other Administrative Services

# 4216 Capital Outlay on Housing

## Voted -

Original	17,50,00	18,25,10	9,84,38	(-) 8,40,72
Supplementary	75,10			
Amount surrendered during				Nil
the year (31 March 2016)				

## **Notes and Comments -**

# Revenue (Voted)

<sup>(</sup>i) No portion of saving of ₹ 54,25.31 lakh (14.88 per cent of budget provision) was surrendered by the department during the year. Similar saving of ₹ 49,88.50 lakh (13.90 per cent of the grant) was noticed during 2014-2015.

(ii) Saving occurred mainly under:

-	Head	Total g	e	Actual expenditure (₹ in lakh)	Excess (+) Saving (-)
	2070	Other Administrative Services			
	00				
	106	Civil Defence			
Nor	ı Plan				
1.	015	Establishment of West Bengal Civil Emergence	ey Force[CV]		
		O 5,51.43 R (-) 10.73	5,40.70	4,11.69	(-) 1,29.01
2.	016	Water Wing of Civil Defence [CV]			
		$ \begin{array}{ccc} O & & 13,32.96 \\ R & & 4.93 \end{array} $	3,37.89	10,82.96	(-) 2,54.93
<b>3</b> .7		Home Guards			
<b>Nor</b> 3.	<b>Plan</b> 006	Border Wing, Home Guard Battalion [CV]			
3.	000	0 46 10 14	6,14.44	24,66.97	(-) 21,47.47
		Other Expenditure			
	Plan	National Volunteer Force District Battalion B	angia Agragami Dal		
4.	033	1st Biswakarma Battalion [CV]	ingia Agragaiii Dai-		
		$ \begin{array}{ccc} O & & 5,14.82 \\ R & & 4.36 \end{array} $	5,19.18	3,24.02	(-) 1,95.16
5.	034	National Volunteer Force District Battalion Barand Biswakarma Battalion [CV]	angia Agragami Dal -		
		O 5,71.58 )	5,53.76	3,38.41	(-) 2,15.35

Reasons for enhancement/reduction of fund through re-appropriation and final saving in the above cases have not been intimated (July 2016).

F	Iead		Total grant	Actual expenditure (₹ in lakh)	Excess (+) Saving (-)
	2070	Other Administrative Services			
	00				
	106	Civil Defence			
Non	Plan				
6.	012	Air Raid Precaution - Direction	and Organisation[CV]		
		O 27,43.05	27,43.05	22,65.61	(-) 4,77.44
	107	Home Guards			
Non	Plan				
7.	004	Headquarters-Home Guards Rais	sed in Connection with Emergence	су	
		O 65,07.56	65,07.56	59,52.93	(-) 5,54.63
8.	005	District Home Guard raised in C	Connection with Emergency		
		O 1,70,55.60	1,70,55.60	1,53,72.93	(-) 16,82.67
		Reasons for saving in the above of	eases have not been intimated (Ju-	ly 2016).	
	(	iii) Saving mentioned above was	partly counter-balanced by excess	ss mainly under:	
I	Iead		Total grant	Actual expenditure (₹ in lakh)	Excess (+) Saving (-)
	2070	Other Administrative Services			
	00				
	800	Other Expenditure			
Non	Plan	1			
9.		National Volunteer Force District (Annual Camp) [CV]	et Battalion Collective Training		
		$ \begin{array}{ccc} O & & 1,03.32 \\ R & & & 17.82 \end{array} $	1,21.14	2,11.08	+89.94

Reasons for enhancement of fund through re-appropriation and final excess have not been intimated (July 2016).

Head			Total grant	Actual expenditure (₹ in lakh)	Excess (+) Saving (-)
2235	Social Secu	rity and Welfar	e		
60	Other Socia	ıl Security and W	Velfare Programmes		
200	Other Progr	rammes			
Non Plan					
10. 057		one time Ex-Gra of WBNVF[CV]	ttia on Demobilisation to the		
	О	3,43.07	3,43.07	4,69.27	+1,26.20
<b>2070</b> <i>00</i>	Other Adm	ninistrative Serv	been intimated (July 2016).  ices		
106	Civil Defen	ce			
		•	PLAN & XII TH PLAN)		
11. SP004	Mainstream	ing Civil Defenc	e in Disaster Risk Reduction		
	Other Exper	nditure	•	1,82.20	+1,82.20
Non Plan	N 1.0	1.0 0100			
12. 036	National Ca	det Corps. (NCC	() [CV]		
			<b>.</b>	83.92	+83.92
			diture without budget provision hats the criteria of New Services.	ve not been intimated	(July 2016). The

# Capital (Voted)

- (i) In view of saving of ₹ 8,40.72 lakh (46.06 per cent of total budget provision) in the grant, supplementary provision of ₹ 75.10 lakh proved injudicious.
- (ii) No portion of saving of ₹8,40.72 lakh was surrendered by the department during the year.

(iii) Saving occurred mainly under:

Head		Total grant	Actual expenditure (₹ in lakh)	Excess (+) Saving (-)
4216	Capital Outlay on Housing			
01	Government Residential Buildings			
106	General Pool Accommodation			
Plan	STATE PLAN (ANNUAL PLAN	& XII TH PLAN)		
13. SP081	Construction of Guest Houses at dia & NVF (CV)	fferent Units /Centres of C	D,HG	
	$ \begin{array}{ccc} O & & 1,99.80 \\ S & & 0.20 \end{array} $	2,00.00	25.16	(-) 1,74.84
	0.20			

Augmentation of fund through supplementary provision obtained in March 2016 was stated to be required for construction of Guest Houses at different units/centres of CD, HG and NVF. Reasons for final saving have not been intimated (July 2016).

## 4216 Capital Outlay on Housing

- 01 Government Residential Buildings
- 106 General Pool Accommodation

## Plan STATE PLAN (ANNUAL PLAN & XII TH PLAN)

14. SP087 Construction of Boundary Wall, Administrative Building Barrack, Quarter etc. for WBNVF (CV)

O 8,50.00 8,50.00 2,60.13 (-) 5,89.87

Reasons for saving in the above case have not been intimated (July 2016).

515

# Grant No. 61 CHIEF MINISTER'S OFFICE (All Voted)

Section and Major Head	נ	Total grant	Actual expenditure (₹ in thousand)	Excess (+) Saving (-)
REVENUE -			(1 1 1)	
Major Head				
2052 Secretariat-Ge	neral Services			
Voted -				
Original	4,08,90	4,08,90	2,70,48	(-) 1,38,42
Supplementary	<b>.</b> ∫			· · · · · · · · · · · · · · · · · · ·
Amount surrendered during the year (31 March 2016)				Nil
<b>Notes and Comments</b>	-			
Revenue (V oted)				
(i) The gran	t closed with a saving o	of₹1,38.42 lakh (33.85 p	er cent of budget provision)	
	on of saving of ₹ 1,38.4 the grant during the las		by the department during the	e year. Similar saving
		1	Saving	
	Year	Amount	Percentage	
		(₹ in lakh)		
	2014-2015	1,06.22	29.18	
	2013-2014	43.26	14.27	
	2012-2013	28.85	10.58	
	2011-2012	19.27	9.64	
	2010-2011	28.46	15.03	
(iii) Saving	occurred mainly under	·		
Head	·	Total grant	Actual expenditure	Excess (+) Saving (-)
			(₹ in lakh)	
2052 Secretariat	-General Services			
0.0				

00

Non Plan

090 Secretariat

O

1. 032 Department of Chief Minister's Office [CH]

4,08.90

Reasons for saving have not been intimated (July 2016). Similar saving was noticed in the sub-head during 2014-2015.

4,08.90

2,70.48

(-) 1,38.42

516

# **Grant No. 62 NORTH BENGAL DEVELOPMENT (All Voted)**

Section and Major Head	Total grant	Actual expenditure (₹ in thousand)	Excess (+) Saving (-)
REVENUE -		(Vin thousand)	
Major Head			
2052 Secretariat-General Services			
2575 Other Special Areas Programmes			
Voted -			
Original 1,05,05,46 Supplementary	1,05,05,46	10,70,45	(-) 94,35,01
Supplementary			
Amount surrendered during			Nil
the year (31 March 2016)			

# **CAPITAL** -

# **Major Head**

# 4575 Capital Outlay on other Special Areas Programmes

## Voted -

Original Supplementary	4,50,00,00 1,00,00,00	5,50,00,00	4,40,20,26	(-) 1,09,79,74
Amount surrendered dur the year (31 March 2016	_			Nil

# **Notes and Comments -**

# Revenue (Voted )

- (i) The grant closed with a saving of ₹ 94,35.01 lakh (89.81 per cent of budget provision). No portion of saving of ₹ 94,35.01 lakh was surrendered by the department during the year.
- (ii) Similar saving occurred in the grant during the last three years as under :

	Savir	ng
Year	Amount (₹in lakh)	Percentage
2014-2015	2,03,59.64	95.60
2013-2014	1,77,54.28	56.75
2012-2013	39,61.37	25.30

## Grant No. 62 NORTH BENGAL DEVELOPMENT

(iii) Saving occurred mainly under:

Head		Total grant	Actual expenditure (₹ in lakh)	Excess (+) Saving (-)	
2575	Other Special Areas Pr	ogrammes			
02	Backward Areas				
797	Transfer To Reserve Funds/Deposit Account				
Plan	STATE PLAN (ANNU.	AL PLAN & XII TH PLAN)			
1. SP001	West Bengal Compensat	ory Entry Tax Fund (WBCETF) [NB]			
	O 1,00,00.00	1,00,00.00	••	(-) 1,00,00.00	

Reasons for non-utilisation of entire budgeted fund have not been intimated (July 2016). Similar saving occurred in the sub-head since 2013-2014.

(iv) Saving mentioned above was partly counter-balanced by excess mainly under:

Head	Total grant	Actual expenditure (₹ in lakh)	Excess (+) Saving (-)
2052	Secretariat-General Services		
00			
090	Secretariat		
Non Plan			
2. 033	Department of North Bengal Development [NB]		

Reasons for excess have not been intimated (July 2016). Similar excess occurred in the subhead since 2013-2014.

5,05.46

10,70.45

+5,64.99

# Capital (Voted)

O

5,05.46

- (i) In view of saving of ₹ 1,09,79.74 lakh (19.96 per cent of total budget provision) in the grant, supplementary provision of ₹ 1,00,00.00 lakh proved to be unnecessary.
- (ii) No portion of saving of ₹ 1,09,79.74 lakh was surrendered by the department during the year.

# **Grant No. 62 NORTH BENGAL DEVELOPMENT**

	Head	(iii) Savin	g occurred mainly under :	Total grant	Actual expenditure (₹ in lakh)	Excess (+) Saving (-)
	4575	Capital O	utlay on other Special Areas	Programmes		
	60	Others				
	797	Transfer T	o Reserve Funds/Deposit Acco	ounts		
	Plan	STATE PI	LAN (ANNUAL PLAN & XI	II TH PLAN)		
3.	SP001	West Beng	al Compensatory Entry Tax F	und (WBCETF)		
		S	1,00,00.00	1,00,00.00		(-) 1,00,00.00
		inter accour Entry Tax I	fund by supplementary provint transfer to Public Account Fund. Reasons for non-utilisate that the supplementary province the supp	t from Consolidated function of entire fund have no	d under West Benga	l Compensatory
	02	Backward	Areas			
	101	Area Deve	lopment			
	Plan	STATE PI	LAN (ANNUAL PLAN & XI	II TH PLAN)		
4.	SP001		ure Development in North Ber tory Entry Tax Fund (WBCET			
		О	83,00.00	83,00.00	47,00.51	(-) 35,99.49
	789	Special Co	mponent Plan for SC			
	Plan	STATE PI	LAN (ANNUAL PLAN & XI	II TH PLAN)		
5.	SP006		are Development in North Ber Fory Entry Tax Fund (WBCET		IB]	
		O	10,00.00	10,00.00	7,47.95	(-) 2,52.05
	796	Tribal Area	as Sub-Plan			
			LAN (ANNUAL PLAN & XI			
6.	SP006		are Development in North Ber ory Entry Tax Fund (WBCET 7,00.00		NB] 2,95.84	(-) 4,04.16
	60	Others	7,00.00	7,00.00	2,93.04	(-) 4,04.10
			mponent Plan for SC			
		-	LAN (ANNUAL PLAN & XI	II TH PLAN)		
7.			ent of North Bengal [RIDF] [N			
		O	20,00.00	20,00.00	13,70.27	(-) 6,29.73

# **Grant No. 62 NORTH BENGAL DEVELOPMENT**

	Head		Total grant	Actual expenditure (₹ in lakh)	Excess (+) Saving (-)
	796	Tribal Areas Sub-Plan		( ,	
	Plan		AL PLAN & XII TH PLAN)		
8.	SP022	Development of North Be			
		O 20,00.00	20,00.00	16,45.08	(-) 3,54.92
	800	Other Expenditure			
			L PLAN & XII TH PLAN)		
9.	SP026	Development of North Be	ngal (RIDF) [NB]		
		O 60,00.00	60,00.00	52,63.88	(-) 7,36.12
		occurred in the sub-heads a	e above sub-heads have not been in at Sl. Nos. 7, 8 and 9 during 2014-201		Similar saving
		(iv) Excess occurred mainl		A 0401	Emang (1)
	Head		Total grant	Actual expenditure (₹ in lakh)	Excess (+) Saving (-)
	4575	Capital Outlay on other	Special Areas Programmes		
	60	Others			
	001	Direction and Administrat	ion		
	Plan	STATE PLAN (ANNUA	L PLAN & XII TH PLAN)		
10.	SP001	Schemes for Development	t of North Bengal [NB]		
		O 2,00,00.00	2,00,00.00	2,39,99.64	+ 39,99.64
	789	Special Component Plan f	For SC		
	Plan	STATE PLAN (ANNUA	L PLAN & XII TH PLAN)		
11.	SP005	Schemes for Development	t of North Bengal [NB]		
		O 25,00.00	25,00.00	29,99.86	+4,99.86
	796	Tribal Areas Sub-Plan			
	Plan	STATE PLAN (ANNUA	L PLAN & XII TH PLAN)		
12.	SP023	Schemes for Development	t of North Bengal [NB]		
		O 25,00.00	25,00.00	29,97.23	+4,97.23
			e above sub-heads have not been in Sl. No. 10 during 2014-2015.	ntimated (July 2016).	Similar saving

520

# Grant No. 63 STATISTICS AND PROGRAMME IMPLEMENTATION (All Voted)

Section and Major Head	Total grant	Actual expenditure	Excess (+) Saving (-)
		(₹ in thousand)	Saving (-)
REVENUE -			
Major Head			
2401 Crop Husbandry			
3451 Secretariat-Economic Services			
3454 Census Surveys and Statistics			
Voted - Original 99,81,66	99,81,66	39,79,21	(-) 60,02,45
Supplementary Amount surrendered during the year (31 March 2016)			Nil

## **CAPITAL** -

# **Major Head**

# 4059 Capital Outlay on Public Works

voieu -	V	oted	_
---------	---	------	---

Original	3,10,00	3,10,00	2,23,62	(-) 86,38
Supplementary	<b>.</b>			()
Amount surrendered during				Nil
the year (31 March 2016)				

# Notes and Comments - Revenue ( Voted )

- (i) The grant closed with a saving of ₹ 60,02.45 lakh (60.13 per cent of budget provision).
- (ii) No portion of saving was surrendered by the department during the year.
- (iii) Similar persistent saving was noticed in the grant during the last three years as under:

	Savin	ıg
Year	Amount (₹in lakh)	Percentage
2014-2015	56,02.60	51.18
2013-2014	64,43.95	48.49
2012-2013	74,02.36	65.06

## Grant No. 63 STATISTICS AND PROGRAMME IMPLEMENTATION

(iv) Saving occurred mainly under:

Head		Total grant	Actual expenditure (₹ in lakh)	Excess (+) Saving (-)
2401	Crop Husbandry			
00				
111	Agricultural Economics and Statist	tics		
Non Plan				
1. 009	Crop Survey [SI] [SI]			
	O 17,47.12	17,47.12	14,24.15	(-) 3,22.97

### 3454 Census Surveys and Statistics

- 02 Surveys and Statistics
- 112 Economic Advice and Statistics

#### Plan STATE PLAN (ANNUAL PLAN & XII TH PLAN)

2. SP005 Support for Statistical Strengthening (Central Share) (OCASPS) [SI] (-) 53,09.54 O

55,26.88 55,26.88 2,17.34

800 Other Expenditure

#### Non Plan

009 Bureau of Applied Economics and Statistics [SI] 3.

> 19,66.27 19,66.27 16,03.50 (-) 3,62.77

Reasons for saving in the above sub-heads have not been intimated (July 2016). Similar saving was also noticed in the sub-heads during the year 2014-2015.

# Capital (Voted)

- (i) The grant closed with a saving of ₹86.38 lakh (27.86 per cent of budget provision).
- (ii) No portion of saving of ₹ 86.38 lakh was surrendered by the department during the year. Similar saving of ₹ 50.00 lakh was also noticed in the grant during 2014-2015.

# **Grant No. 63 STATISTICS AND PROGRAMME IMPLEMENTATION**

(iii) Saving occurred mainly under:

4.

Head			Total grant	Actual expenditure (₹ in lakh)	Excess (+) Saving (-)
4059	Capital Out	tlay on Public Work	xs		
01	Office Build	lings			
051	Construction	n			
Plan	STATE PL	AN (ANNUAL PLA	N & XII TH PLAN)		
. SP066	Construction Plan[SI]	n of Civil Infrastructu	re-State Strategic Statistical		
	O	3,10.00	3,10.00	2,23.62	(-)86.38

Reasons for saving have not been intimated (July 2016).

# **Grant No. 64 CHILD DEVELOPMENT (All Voted)**

Section and Major Head	Total grant	Actual expenditure	Excess (+) Saving (-)
REVENUE - Major Head		(₹ in thousand)	
<ul> <li>2235 Social Security and Welfare</li> <li>2236 Nutrition</li> <li>2251 Secretariat-Social Services</li> </ul>			
Voted - Original 28,49,63,25 Supplementary Amount surrendered during the year (31 March 2016)	28,49,63,25	24,64,49,26	(-) 3,85,13,99 Nil

# **CAPITAL** -

# **Major Head**

# 4235 Capital Outlay on Social Security and Welfare

## Voted -

Original	1,22,29,80	1,22,29,80	2,64,33	(-) 1,19,65,47
Supplementary	<b></b> \int			
Amount surrendered du	ıring			Nil
the year (31 March 201	6)			

# **Notes and Comments -**

# Revenue (Voted)

- (i) The grant closed with a saving of ₹ 3,85,13.99 lakh (13.52 per cent of the budget provision).
- (ii) No Portion of saving was surrendered by the department during the year.
- (iii) Similar saving of ₹ 3,16,58.28 lakh (12.65 per cent of budget provision) and ₹ 3,05,97.53 lakh (11.84 per cent of budget provision) was noticed during 2013-2014 and 2014-2015 respectively.

(iv) Saving occurred mainly under:

Head			Total grant	Actual expenditure (₹ in lakh)	Excess (+) Saving (-)		
2235	Social Secu	rity and Welfare					
02	Social Welf	are					
102	Child Welfa	Child Welfare					
Non Plan							
1. 009		aid to Voluntary Orga Care and Protection [6	nisation for Services for Children CW]				
	O	2,19.57	2,19.57	••	(-) 2,19.57		
789	Special Cor	mponent Plan for SC					
Plan	STATE PL	AN (ANNUAL PLA	N & XII TH PLAN)				
2. SP050	Integrated (OCASPS)		me (ICPS) (Central Share)				
	O	9,20.00	9,20.00	••	(-) 9,20.00		
3. SP052	(OCASPS)	[CW]	cheme (ICDS) (Central Share)				
	О	86,00.00	86,00.00	••	(-) 86,00.00		
796	Tribal Area	s Sub-Plan					
Plan	STATE PL	AN (ANNUAL PLA	N & XII TH PLAN)				
4. SP051	Integrated (OCASPS)		me [ICPS] (Central Share)				
	O	3,36.00	3,36.00	••	(-) 3,36.00		
60	Other Socia	al Security and Welfar	re Programmes				
800	Other Exper	nditure					
Non Plan							
5. 005	Maintenanc	e of Homes and Build	dings [CW]				
	O	2,15.82	2,15.82	••	(-) 2,15.82		
2236	Nutrition						
02	Distribution of Nutritious Food and Beverages						
101	Special Nut	rition programmes					
Plan	STATE PL	AN (ANNUAL PLA	N & XII TH PLAN)				
6. SP007	Grants to Pl RIDF(RIDF		of Anganwadi Centres under				
	O	24,50.00	24,50.00	••	(-) 24,50.00		
789	Special Cor	mponent Plan for SC					
Plan	STATE PL	AN (ANNUAL PLA	N & XII TH PLAN)				
7. SP005	Grants to Pl [CW]	RIs for Construction of	of Anganwadi Centres under RIDI	7			
	O	8,40.00	8,40.00	••	(-) 8,40.00		

Head			Total grant	Actual expenditure (₹ in lakh)	Excess (+) Saving (-)
796	6 Tribal Areas	Sub-Plan			
Plan	STATE PLA	AN (ANNUAL PLAN	N & XII TH PLAN)		
8. SP005	Grants to PR [CW]	Is for Construction of	Anganwadi Centres under	RIDF	
	O	2,10.00	2,10.00	••	(-) 2,10.00
	(July 2016).		ire budgeted fund in the ab n of entire fund occurred in 4.		
2235	Social Securi	ty and Welfare			
02	Social Welfar	e			
102	Child Welfare				
Non Plan					
9. 003	Family and Cl	hild Welfare Projects	[CW]		
	O 1:	5,57.84	15,57.84	8,49.64	(-) 7,08.20
		N (ANNUAL PLAN			
10. SP006	Grants-in-aid in need of Car	to Voluntary Organisate and Protection [CW	ations for Welfare of Child	ren	
	O 10	0,50.00	10,50.00	6,23.53	(-) 4,26.47
11. SP020	Establishment	t of I.C.D.S. Project [0	CW]		
		9,10.50	3,29,10.50	3,15,34.56	(-) 13,75.94
12. SP024	West Bengal	Commission for Prote	ction of Child Rights [CW]		
13. SP026			4,40.00 neme [ICDS] (Central Share	1,10.00	(-) 3,30.00
	O 6,5	1,14.00	6,51,14.00	5,34,55.00	(-) 1,16,59.00
14. SP029	Integrated Chr (OCASPS) [O		[ICPS] (Central Share)		
		0,00.00	40,00.00	5,08.67	(-) 34,91.33
15. SP031	ICDS Program	nme [I.E.C] (Central S	Share)		
	0	3,80.00	3,80.00	30.01	(-) 3,49.99

	Head		Total grant	Actual expenditure (₹ in lakh)	Excess (+) Saving (-)	
	106	Correctional Services				
16.		STATE PLAN (ANNUAL PLA Scheme of Prevention and Contr Adjustment (State Share) [CW]				
		O 2,09.06	2,09.06	79.11	(-) 1,29.95	
17.	SP003	Integrated Child Protection Scho	eme (State Share) [CW]			
		O 9,45.30	9,45.30	2,16.04	(-) 7,29.26	
	789	Special Component Plan for SC	1			
	Plan	STATE PLAN (ANNUAL PLA	AN & XII TH PLAN)			
18.	SP005	Grants-in-aid to Voluntary Orga Need to Care and Protection [CV		in		
		O 3,60.00	3,60.00	1,86.78	(-) 1,73.22	
19.	SP016	Establishment of I.C.D.S. Project	et(State Share) [CW]			
		O 1,15,70.50	1,15,70.50	49,55.43	(-) 66,15.07	
20.	SP038	Integrated Child Protection Scho	eme [ICPS] (State Share) [CW]			
		O 3,23.87	3,23.87	72.87	(-) 2,51.00	
21.	SP040	Awareness Generating Program	mes against Social Evils [ CW]			
		O 1,40.60	1,40.60	14.32	(-) 1,26.28	
22.	SP049	Integrated Child Development S (OCASPS) [CW]	Services (ICDS) (Central Share)			
		O 1,61,97.50	1,61,97.50	43,99.39	(-) 1,17,98.11	
	796	Tribal Areas Sub-Plan				
	Plan	STATE PLAN (ANNUAL PLA	AN & XII TH PLAN)			
23.	SP021	Establishment of I.C.D.S. Project	ct (State Share) [CW]			
		O 32,30.00	32,30.00	25,63.25	(-) 6,66.75	
24.	SP050	Integrated Child Developement (OCASPS) [CW]	Scheme [ICDS] (Central Share)			
		O 81,76.70	81,76.70	10,48.29	(-) 71,28.41	
	800	Other Expenditure				
	Plan	STATE PLAN (ANNUAL PLA	AN & XII TH PLAN)			
25.	SP011	Awareness Generating Program	mes against Social Evils [CW]			
		O 4,10.20	4,10.20	6.00	(-) 4,04.20	
	2236	Nutrition				
	02	Distribution of Nutritious Food	and Beverages			
	101	Special Nutrition programmes	, and the second			
		STATE PLAN (ANNUAL PLAN & XII TH PLAN)				
26.		Supplementary Nutrition Progra and Nursing Mothers [CW]		i		
		O 4,23,60.00	4,23,60.00	2,67,90.92	(-) 1,55,69.08	

Head		Total grant	Actual expenditure (₹ in lakh)	Excess (+) Saving (-)	
789	Special Component Plan for S	C			
Plan	STATE PLAN (ANNUAL PLA	AN & XII TH PLAN)			
27. SP002	Supplementary Nutrition Progra and Nursing Mothers (State Sha		į		
	O 1,87,00.00	1,87,00.00	1,51,69.06	(-) 35,30.94	
	Reasons for saving in the above sub-heads have not been intimated (July 2016). Similar saving was also occurred in the sub-head at Sl. Nos. 3, 4, 5, 12, 15, 19 and 21 during 2014-2015.				
	(v) Saving mentioned above w	as partly counter-balanced by ex-	cess mainly under:		
Head		Total grant	Actual expenditure (₹ in lakh)	Excess (+) Saving (-)	
2235	Social Security and Welfare				
02	Social Welfare				
102	Child Welfare				
Non Plan					
28. 001	Govt. of India's Crash Programm	me of Nutrition for Children [CV	W]		
	O 1,30,50.37	1,30,50.37	1,50,71.44	+20,21.07	
	STATE PLAN (ANNUAL PLA				
29. SP021	Administrative cost of I.C.D.S. [CW]	Project [General] (State Share)			
	O 1,34,19.19	1,34,19.19	1,70,21.54	+36,02.35	
30. SP022	State Share of assistance for cor Programme [CW]	ntinuation of ICDS Training			
	O 1,31.22	1,31.22	5,34.32	+4,03.10	
31. SP033	Assistance for Continuation of I Programme- Anganwadi Work				
	O 13,00.00	13,00.00	15,92.55	+2,92.55	

Head	Total g	rant	Actual expenditure (₹ in lakh)	Excess (+) Saving (-)
2236	Nutrition			
02	Distribution of Nutritious Food and Beverage.	5		
101	Special Nutrition Programmes			
Non Plan				
32. 007	Supplementary Nutrition Programme for Child and Nursing Mothers [CW]	lren and Expectant		
	O 9.77	9.77	1,51.13	+1,41.36
	STATE PLAN (ANNUAL PLAN & XII TH			
33. SP004	Supplementary Nutrition Programme for Child and Nursing Mothers [CW]	ren and Expectant		
	O 2,96,35.00 2,96	5,35.00	4,85,33.23	+1,88,98.23
796	Tribal Areas Sub-Plan			
Plan	STATE PLAN (ANNUAL PLAN & XII TH	PLAN)		
34. SP002	Supplementary Nutrition Programme for Child and Nursing Mothers (State Share) [CW]	Iren and Expectant		
	O 39,50.00 39	9,50.00	53,00.20	+13,50.20
	Reasons for excess in the above sub-heads was also occurred in the sub-head at Sl. No. since 2013-2014.			
2236	Nutrition			
02	Distribution of Nutritious Food and Beverages	ÿ.		
789	Special Component Plan for SC			
Plan	STATE PLAN (ANNUAL PLAN & XII TH	PLAN)		
35. SP007	Supplementary Nutrition Programme (SNP) for Expectant and Nursing Mother (Central Share)			
		••	1,04,14.89	+1,04,14.89
796	Tribal Areas Sub-Plan			
Plan	STATE PLAN (ANNUAL PLAN & XII TH	PLAN)		
36. SP007	Supplementary Nutrition Programme (SNP) for Expectant and Nursing Mother (Central Share)			
		••	42,66.08	+42,66.08
	Reasons for incurring expenditure without buintimated (July 2016). This attracts the criteria		ne above sub-heads h	ave not been

# (ii) No portion of saving was surrendered by the department during the year.(iii) Similar saving of ₹ 18.43.28 lakh (15.58 per cent of total budget prov

Capital (Voted)

(iii) Similar saving of ₹ 18,43.28 lakh (15.58 per cent of total budget provision) was noticed during the year 2014-2015.

(i) The grant closed with a saving of ₹ 1,19,65.47 lakh (97.84 per cent of budget provision).

(iv) Saving occurred mainly under:

	Head			Total grant	Actual expenditure (₹ in lakh)	Excess (+) Saving (-)
	4235	Capital Out	tlay on Social Security	and Welfare		
	02	Social Welfa	are			
	102	Child Welfar	re			
	Plan	STATE PLA	AN (ANNUAL PLAN	& XII TH PLAN)		
37.	SP005		n / Up-gradation of AW ne (Central Share)	C buildings under APIP on		
		0	25,00.00	25,00.00	••	(-) 25,00.00
38.	SP006		n / Up-gradation of AW ne (State Share)	C buildings under APIP on		
		O	6,61.00	6,61.00	••	(-) 6,61.00
	789	Special Com	nponent Plan for Schedu	uled Castes		
	Plan	STATE PLA	AN (ANNUAL PLAN	& XII TH PLAN)		
39.	SP005		n / Up-gradation of AW ne (Statel Share)	C buildings under APIP on		
		O	2,50.00	2,50.00	••	(-) 2,50.00
	60	Other Social	l Security and Welfare	Programmes		
	796	Tribal Areas	Sub-Plan			
	Plan	STATE PLA	AN (ANNUAL PLAN	& XII TH PLAN)		
40.	SP004	Special Repa	air & Renovation of Go	ovt. Homes & Buildings [CW]		
		O	92.00	92.00	••	(-) 92.00
	800	Other Expen	nditure			
	Plan	STATE PLA	AN (ANNUAL PLAN	& XII TH PLAN)		
41.	SP005	Construction	n of Office Buildings of	f ICDS projects (Central Share)	)	
		O	1,00.00	1,00.00	••	(-) 1,00.00

Reasons for non-utilisation of entire budgeted fund in the above sub-heads have not been intimated (July 2016). Similar non-utilisation of entire fund was in noticed the sub-head at Sl. No. 41 during 2014-2015.

Head		Tota	l grant	Actual expenditure (₹ in lakh)	Excess (+) Saving (-)
4235	Capital Out	lay on Social Security and W	elfare		
02	Social Welfa	re			
102	Child Welfar	re			
Plan	STATE PLA	AN (ANNUAL PLAN & XII T	TH PLAN)		
42. SP008	Grant from F	Finance Commission (FC) [CW	]		
	0	75,00.00	75,00.00	30.54	(-) 74,69.46
60	Other Social	Security and Welfare Progran	mes		
800	Other Expen	diture			
Plan	STATE PLA	AN (ANNUAL PLAN & XII T	TH PLAN)		
43. SP004	Special Repa	nir & Renovation of Govt. Hom	es & Buildings [CW]		
	O	8,21.80	8,21.80	9.49	(-) 8,12.31
	Reasons for saving in the above sub-heads have not been intimated (July 2016). Similar saving was observed in the sub-head at Sl. No. 42 during 2014-2015.				

# Grant No. 65 TRIBAL DEVELOPMENT (All Voted)

Section and Major Head		Tota	al grant	Actual expenditure	Excess (+) Saving (-)
				$(\mathbf{\overline{\xi}} \text{ in thousand})$	Saving (-)
REVE	NUE -				
Major	Head				
2225	Welfare of Scheduled Castes, Scheduled Tribes, Other Backward Classes and Minorities				
2251	Secretariat-Socia	l Services			
Voted					
Orig	inal	5,18,64,18 } 54,99,97 }	5,73,64,15	4,86,78,90	(-) 86,85,25
Supp	olementary	54,99,97			
Amount surrendered during					Nil

## **CAPITAL** -

# **Major Head**

# 4225 Capital Outlay on Welfare of Scheduled Castes, Scheduled Tribes, Other Backward Classes and Minorities

## Voted -

Original	49,99,93	51,49,93	7,94,87	(-) 43,55,06
Supplementary	1,50,00	31,47,73	7,24,07	(-) 43,33,00
Amount surrendered duri	ng			Nil
the year (31 March 2016)				

# **Notes and Comments -**

the year (31 March 2016)

# Revenue (Voted)

- (i) In view of overall saving of ₹ 86,85.25 lakh (15.14 per cent of total provision) in the grant, supplementary provision of ₹ 54,99.97 lakh proved excessive.
- (ii) No portion of saving of ₹86.85.25 lakh was surrendered by the department during the year.

(iii) Saving occurred mainly under:

15,14.63

O

S

	(iii) Saving occurred mainly under:			
Head	Tota	l grant	Actual expenditure (₹ in lakh)	Excess (+) Saving (-)
2225	Welfare of Scheduled Castes, Scheduled Castes and Minorities	Tribes, Other		
02	Welfare of Scheduled Tribes			
796	Tribal Areas Sub-Plan			
Plan	STATE PLAN (ANNUAL PLAN & XII T	TH PLAN)		
1. SP071	Provision against Grants-in-Aid received un Constitution (Central Share) (A275I) [TW]			
	O 54,45.67 S 30,28.33	84,74.00	63,00.00	(-) 21,74.00
2225	Augmentation of fund through supplement required for Grants-in-Aid received under A final saving have not been intimated (July 20 Welfare of Scheduled Castes, Scheduled Taskward Classes and Minorities	rt. 275(I) of the Consti 116).		
80	General			
001	Direction and Administration			
Non Plan				
2. 003	Headquarters Establishment [TW] O 2,11.97 S 5.61	2,17.58	78.20	(-) 1,39.38
3. 004	District Organization [TW]			

Augmentation of fund through supplementary provision obtained in March 2016 was stated to be required for establishment charges. Reasons for final saving have not been intimated (July 2016).

15,26.95

2,45.35

(-) 12,81.60

Hea	ad	Total gran	Actual expenditur (₹ in lakh)	
22	25	Welfare of Scheduled Castes, Scheduled Tribes, Backward Classes and Minorities	Other	
(	02	Welfare of Scheduled Tribes		
79	96	Tribal Areas Sub-Plan		
Non Pla	an			
4. 0	)19	Education Payment of Compulsory Charges [TW]		
		O 1,23.50 1,23. STATE PLAN (ANNUAL PLAN & XII TH PL.		(-) 1,23.50
5. SP0	)77	Distribution of Bi-cycles[TW]		
		O 20,00.00 20,000	<b></b>	(-) 20,00.00
		Reasons for non-utilisation of entire fund in the ab	ove cases have not been intin	nated (July 2016).
22	25	Welfare of Scheduled Castes, Scheduled Tribes, Backward Classes and Minorities	Other	
(	02	Welfare of Scheduled Tribes		
2	77	Education		
Non Pla	an			
6. 0	)13	Hostel Charges [TW]		
		O 13,69.31 13,69.	9,37.93	(-) 4,31.38
7. 0	)14	Scholarship to student reading in post secondary st	age etc[TW]	
		O 9,26.50 9,26.	· · · · · · · · · · · · · · · · · · ·	(-) 1,53.91
		STATE PLAN (ANNUAL PLAN & XII TH PLA Umbrella Scheme for education of students (Centr	ŕ	
8. SPU	120	(OCASPS) [TW]	ai siiaie)	
		O 12,93.00 12,93.	00 10,12.35	(-) 2,80.65
7	96	Tribal Areas Sub-Plan		
Non Pla	an			
9. 0	)22	Grant to WBTDCC for Minor Forest Produce Ope	ration [TW]	
		O 5,77.50 5,77.	50 4,33.13	(-) 1,44.37
10. 0	)79	Grants to Tamang Development and Cultural Boar	d [TW]	
		O 1,00.00 1,00.	00 18.50	(-) 81.50
		CENTRAL SECTOR (NEW SCHEMES)	(TCD) [TW]	
11. CN0	103	Development of Particularly vulnerable Tribal Gro		
DI.	an	O 6,00.00 6,00. STATE PLAN (ANNUAL PLAN & XII TH PLAN		(-) 1,52.40
		Hostel Charges [TW] O 24,20.00 24,20.0		(-) 4,50.23

Head		Total grant	Actual expenditure (₹ in lakh)	Excess (+) Saving (-)
2251	Secretariat-Social Services			
00				
090	Secretariat			
Non Plan				
13. 023	Department of Tribal Development [	TW]		
	O 2,44.55	2,44.55	1,16.62	(-) 1,27.93
	Reasons for saving in the above sub-h	neads have not been intimate	ed (July 2016).	
2225	Welfare of Scheduled Castes, Sched Backward Classes and Minorities	luled Tribes, Other		
02	Welfare of Scheduled Tribes			
796	Tribal Areas Sub-Plan			
Plan	STATE PLAN (ANNUAL PLAN &	XII TH PLAN)		
14. SP073	Old Age Pension to Schedule Tribes	[TW]		
	O 1,68,00.00 R (-) 6,00.00	1,62,00.00	1,50,63.25	(-) 11,36.75
	Reasons for withdrawal of fund by wa have not been intimated (July 2016).	ny of re-appropriation/surrer	nder and final saving in	n the sub-head
2225	Welfare of Scheduled Castes, Sched Backward Classes and Minorities	luled Tribes, Other		
02	Welfare of Scheduled Tribes			
277	Education			
	STATE PLAN (ANNUAL PLAN &	XII TH PLAN)		
15. SP021	Sikhshashree [TW]			
	$ \begin{array}{ccc} O & & 27,00.00 \\ R & & (-) 4,93.78 \end{array} $	22,06.22	18,70.25	(-) 3,35.97

Head		Total grant	Actual expenditure (₹ in lakh)	Excess (+) Saving (-)
796	5 Tribal Areas Sub-Plan			
Plan	STATE PLAN (ANNUAL PLA	AN & XII TH PLAN)		
16. SP074	Stipend for Tribal Boys and Girls level as feeder to Eklabya Model	~ •	rimary	
	O 4,40.00 R (-) 1,50.00	2,90.00	2,22.05	(-) 67.95
I i	Reduction of fund by way of reproviding additional fund under the ntimated (July 2016).	he sub-head at Sl. No. 19.	Reasons for final savin	
Head	(iv) Saving mentioned above partly	Total grant	Actual expenditure (₹ in lakh)	Excess (+) Saving (-)
	Welfare of Scheduled Castes, Sc Backward Classes and Minoritic			
02	Welfare of Scheduled Tribes			
796	Tribal Areas Sub-Plan			
Plan	STATE PLAN (ANNUAL PLAN	N & XII TH PLAN)		
17. SP072	Provision against SCA for TSP (C	Central Share) (TSP) [TW]		
	O 55,36.80 S 7,27.84	62,64.64	70,63.15	+7,98.51
	Annana (Constation of Constations)		soined in March 2016	

Augmentation of fund through supplementary provision obtained in March 2016 was stated to be required for creation of capital assets. Reasons for final excess have not been intimated (July 2016).

	Head			Total grant	Actual expenditure (₹ in lakh)	Excess (+) Saving (-)
	2225		Scheduled Castes, Sche Classes and Minorities	duled Tribes, Other		
	02	Welfare of S	Scheduled Tribes			
	796	Tribal Areas	s Sub-Plan			
	Plan	STATE PL	AN (ANNUAL PLAN &	& XII TH PLAN)		
18.	SP079	Grants to Sh	erpa Cultural Board [TV	V]		
		S	5,00.00	5,00.00	10,00.00	+5,00.00
				tary provision obtained in M ons for excess have not been i		to be required
	2225		Scheduled Castes, Sche Classes and Minorities	duled Tribes, Other		
	02	Welfare of S	Scheduled Tribes			
	796	Tribal Areas	s Sub-Plan			
			AN (ANNUAL PLAN &			
19.	SP070		re Development Program	me [TW]		
		O R	5,62.22 7,43.78	13,06.00	12,03.75	(-) 1,02.25
	2225	heads at Sl. N Welfare of S Backward (	No. 15 and 16. Reasons a Scheduled Castes, Sche Classes and Minorities	propriation was made by red for final excess have not been duled Tribes, Other		
	02		Scheduled Tribes			
	796	Tribal Areas				
20			AN (ANNUAL PLAN &	,		
20.	Srubl	R Setting up o	f West Bengal Limbu Do 5,00.00	5,00.00	5,00.00	
			-,00.00	2,00.00	5,00.00	••

Reasons for creation of fund through re-appropriation have not been intimated (July 2016).

# Capital (Voted)

- (i) As the expenditure in the grant did not match even upto the budget provision, supplementary provision of ₹ 1,50.00 lakh proved to be unnecessary.
- (ii) No portion of saving of ₹ 43,55.06 lakh (84.57 per cent of total budget provision) was surrendered by the department during the year.
- (iii) Saving occurred mainly under:

	Total grant	Actual	Excess (+)
Head		expenditure	Saving (-)
		(₹ in lakh)	

# 4225 Capital Outlay on Welfare of Scheduled Castes, Scheduled Tribes, Other Backward Classes and Minorities

02 Welfare of Scheduled Tribes

800 Other Expenditure

## Plan STATE PLAN (ANNUAL PLAN & XII TH PLAN)

21 SP005 Construction of office in different districts [TW]

$$\begin{array}{ccc}
O & 3,50.00 \\
S & 1,50.00
\end{array}$$
5,00.00
... (-) 5,00.00

Augmentation of fund through supplementary provision obtained in March 2016 was stated to be required for construction of office in different districts. Reasons for non-utilisation of entire fund have not been intimated (July 2016).

# 4225 Capital Outlay on Welfare of Scheduled Castes, Scheduled Tribes, Other Backward Classes and Minorities

02 Welfare of Scheduled Tribes

796 Tribal Areas Sub-Plan

#### Plan STATE PLAN (ANNUAL PLAN & XII TH PLAN)

22. SP005 Provision against Grants-in-Aid received under Art. 275(1) of the Constitution (Central Share)(A275I) [TW]

O 21,14.33 .. (-) 21,14.33

23. SP007 Provision against SCA for TSP [TW]

O 16,63.20 .. (-) 16,63.20

Reasons for non-utilisation of entire fund in the above cases have not been intimated (July 2016).

\_\_\_\_

Section and Major Head	Total grant	Actual expenditure (₹ in thousand)	Excess (+) Saving (-)
REVENUE -			
Major Head			
2401 Crop Husbandry			
2851 Village and Small Industrie	es ·		
3451 Secretariat-Economic Service	ces		
Voted - Original 1,63,60,81 Supplementary 33,51,87 Amount surrendered during the year (31 March 2016)  Charged - Original Supplementary 76 Amount surrendered during the year (31 March 2016)	1,97,12,68  76	91,61,54	(-) 1,05,51,14 86,47,60 (-) 76
CAPITAL -			
Major Head 4851 Capital Outlay on Village ar	nd Small Industries		
Voted - Original Supplementary Amount surrendered during the year (31 March 2016)  1,50,00	1,50,00	75,79	(-) 74,21 74,21

# **Notes and Comments -**

# Revenue (Voted )

- (i) As the expenditure was less than original grant, supplementary provision of  $\stackrel{?}{\stackrel{?}{$\sim}}$  33,51.87 lakh in March 2016 proved to be injudicious.
- (ii) Out of saving of  $\stackrel{?}{\stackrel{?}{\stackrel{?}{$\sim}}}$  1,05,51.14 lakh (53.52 per cent of total budget provision), an amount of  $\stackrel{?}{\stackrel{?}{\stackrel{?}{$\sim}}}$  86,47.60 lakh was surrendered by the department.

(iii) Saving occurred mainly under:

	Total grant	Actual	Excess (+)
Head	_	expenditure	Saving (-)
		(₹ in lakh)	

### 2851 Village and Small Industries

00

789 Special Component Plan for SC

## Plan STATE PLAN (ANNUAL PLAN & XII TH PLAN)

1. SP054 Other Development Scheme for Sericulture [SR]

Augmentation of fund by supplementary provision in March 2016 was stated to be required for providing additional fund under the scheme. Reasons for surrender of fund and final excess have not been intimated (July 2016).

## 2851 Village and Small Industries

00

107 Sericulture Industries

#### Plan STATE PLAN (ANNUAL PLAN & XII TH PLAN)

2. SP034 Catalytic Development Programme under Sericulture (Central Share) (OCASPS) [SR]

O 2,48.00 S 2,48.00 R (-) 4,96.00

Augmentation of fund in March 2016 was stated to be required for providing additional fund under the scheme. Reasons for surrender of entire budgeted fund have not been intimated (July 2016).

Head		Total grant	Actual expenditure (₹ in lakh)	Excess (+) Saving (-)
2851	Village and Small Industries			
00				
107	Sericulture Industries			
Plan	STATE PLAN (ANNUAL PLAN & XII	TH PLAN)		
3. SP035	Catalytic Development Programme under Compensatory Entry Tax Fund (WBETF)			
		[SR]		
	O 27,00.00 S 17,68.47 R (-) 33,01.43	11,67.04	6,94.42	(-) 4,72.62
	R (-) 33,01.43			
	Augmentation of fund in March 2016 was scheme. Reasons for surrender of fund and			
2851	Village and Small Industries			
00				
107	Sericulture Industries			
Plan	STATE PLAN (ANNUAL PLAN & XII	TH PLAN)		
4. SP033	Catalytic Development Projects (State Sha	are) (OCASPS) [SR]		
	O 2,80.00 S 70.00 R (-) 1,11.49	2,38.51	2,42.17	+3.66

Augmentation of fund in March 2016 was stated to be required for providing additional fund of state share under the scheme. Reasons for surrender of fund and final excess have not been intimated (July 2016).

	Head		Total grant	Actual expenditure (₹ in lakh)	Excess (+) Saving (-)
	2851	Village and Small Industries			
	00				
	797	Transfer To Reserve Funds/Deposits Accord	unts		
	Plan	STATE PLAN (ANNUAL PLAN & XII	TH PLAN)		
5.	SP002	West Bengal Compensatory Entry Tax Fun (WBETF) [SR]	nd (WBCETF) (WBETF	7)	
		O 27,00.00	27,00.00	••	(-) 27,00.00
		Reasons for non-utilisation of entire fund has Secretariat-Economic Services	ave not been intimated (	July 2016).	
	00	Secretariat-Economic Services			
		Secretariat			
No	n Plan				
6.		Department of Sericulture [SR]			
		O 85.85			
		$ \begin{array}{ccc} O & & & 85.85 \\ R & & & (-)85.85 \end{array} $	••	••	••
		Reasons for surrender of entire fund have no	ot been intimated (July 2	2016).	
	2401	Crop Husbandry			
	00				
	119	Horticulture and Vegetable Crops			
	Plan	STATE PLAN (ANNUAL PLAN & XII	TH PLAN)		
7.	SP047	National Fibre Mission under BRGF (Cent	ral Share) (BRGFS) [SI	R]	
		O 3,60.00 R (-) 3,60.00	<del></del>	<del></del>	••

Head		Total grant	Actual expenditure (₹ in lakh)	Excess (+) Saving (-)
789	Special Component Plan for SC			
Plan	STATE PLAN (ANNUAL PLAN & XI	II TH PLAN)		
8. SP06	3 National Fibre Mission under BRGF (Ce (OCASPS) [SR]	ntral Share) (BRGFS)		
	O 1,10.00 R (-) 1,10.00			
	R (-) 1,10.00 J	••	••	••
2851	Village and Small Industries			
00				
107	Sericulture Industries			
Non Plan		IGD.		
9. 027	7 Old Age Pension Scheme for Silk Weaver	·s [SR]		
	O 1,78.11 R (-) 1,78.11	•		••
	Reasons for surrender of entire fund in the	above sub-heads have no	t been intimated (July	y 2016).
	Village and Small Industries			
00				
107				
Non Plan 10. 023	B Directorate of Sericulture Industries [SR]			
10. 020	O 23,21.02 R (-) 6,06.95	17,14.07	18,77.85	+1,63.78

Reasons for surrender of fund and final excess in the above sub-head have not been intimated (July 2016).

Head		Total grant	Actual expenditure (₹ in lakh)	Excess (+) Saving (-)
2401	Crop Husbandry			
00				
800	Other Expenditure			
Plan	STATE PLAN (ANNUAL PLAN & XII	TH PLAN)		
11. SP018	ACA towards scheme for Sericulture under Yojana (Central Share) (RKVY) (RKVY)		h	
	O 10,00.00 R (-) 6,66.14	3,33.86	3,33.51	(-) 0.35
	Village and Small Industries			
00 107 <b>Non Plan</b>	Sericulture Industries			
	Scheme for Sericulture Industries [SR] O 47,32.21 R (-) 12,07.77	35,24.44	38,28.46	+3,04.02
	Reasons for surrender of fund and final sav	ring/excess have not bee	n intimated (July 201	6).
<b>2401</b> 00	Crop Husbandry			
800	Other Expenditure			
Plan	STATE PLAN (ANNUAL PLAN & XII	TH PLAN)		
13. SP026	Sericulture under Rashtriya Krishi Vikash (RKVY) [SR]	Yojana (State Share)		
	$ \begin{array}{ccc} S & & 5,00.00 \\ R & & (-) 2,80.00 \end{array} $	2,20.00	2,20.00	<b></b>
	Creation of fund through supplementary required for providing State Share un appropriation / surrender based on actual e	der RKVY. Reasons	for withdrawal of	fund by re-
Revenue	e (Charged)			
	(i) The entire budget provision of ₹0.76 la during the year.	kh was un-utilised and s	urrendered by the dep	partment
Capita	al (Voted)			

(i) The grant closed with a saving ₹ 74.21 lakh (49.47 per cent at budget provision). Entire amount of saving of ₹ 74.21 lakh was surrendered by the department during the year.

## Grant No. 67 PUBLIC ENTERPRISES AND INDUSTRIAL RECONSTRUCTION (All Voted)

Section and Major Head	Total grant	ex	Actual spenditure	Excess (+)
REVENUE - Major Head		(₹ in thousand)		Saving (-)
2852 Industries 3451 Secretariat-Econom	nic Services			
Voted - Original Supplementary Amount surrendered during the year (31 March 2016)	8,54,09 }	8,69,06	5,67,40	(-) 3,01,66 Nil

## **CAPITAL** -

# **Major Head**

4857	Capital Outlay o	n Chemicals and	l Pharmaceutical Industries
------	------------------	-----------------	-----------------------------

4858 Capital Outlay on Engineering Industries

4860 Capital Outlay on Consumer Industries

4875 Capital Outlay on Other Industries

4885 Other Capital Outlay on Industries and Minerals

6857 Loans for Chemical and Pharmaceutical Industries

6858 Loans for Engineering Industries

6860 Loans for Consumer Industries

### Voted -

Original	43,13,51	74,72,51	65,01,58	(-) 9,70,93
Supplementary	31,59,00			· · · · · · · · · · · · · · · · · · ·
Amount surrendered during the year (31 March 2016)	Ž			Nil

### **Notes and Comments -**

# Revenue (Voted)

(i) In view of over all saving of  $\ref{3}$ ,01.66 lakh (34.71 per cent of total budget provision) in the grant, supplementary provision of  $\ref{1}$ 4.97 lakh proved to be unnecessary. No portion of saving of  $\ref{3}$ ,01.66 lakh was surrendered by the department during the year.

# **Grant No. 67 PUBLIC ENTERPRISES AND INDUSTRIAL RECONSTRUCTION**

	(ii) Saving o	ccurred mainly under:			
Head			Total grant	Actual expenditure (₹ in lakh)	Excess (+) Saving (-)
2852	Industries				
80	General				
800	Other Exper	nditure			
Plan	STATE PLA	AN (ANNUAL PLAN &	XII TH PLAN)		
1. SP026		of the DFID Assisted Res in West Bengal [EAP] [Pl	tructuring of Public Sector		
	O	1,60.00	1,60.00	••	(-) 1,60.00
	Reasons for (July 2016).	non-utilisation of entire	budgeted fund in the above	sub-head have not b	een intimated
2852	Industries				
06	Engineering	Industries			
001	Direction an	d Administration			
Plan	STATE PL	AN (ANNUAL PLAN &	XII TH PLAN)		
2. SP006	Restructurin	g of the Industrial Recons	struction Department [PI]		
	O	2,30.00	2,30.00	39.76	(-) 1,90.24
	Reasons for	saving in the above sub-h	ead have not been intimated (	(July 2016).	

#### Grant No. 67 PUBLIC ENTERPRISES AND INDUSTRIAL RECONSTRUCTION

(iii) Excess occurred mainly under :

Total grant

Actual

Excess (+)

Soving ( )

Head expenditure Saving (-)

#### 2852 Industries

- 06 Engineering Industries
- 001 Direction and Administration

#### Non Plan

3. 006 Revival of Closed And Sick Industrial Units [PI]

O 0.07 0.07 1,10.51 +1,10.44

Reasons for excess in the sub-head have not been intimated (July 2016).

#### Capital (Voted)

- (i) In view of over all saving of  $\stackrel{?}{\stackrel{?}{\stackrel{?}{?}}}$  9,70.93 lakh (12.99 per cent of total budget provision) in the grant, supplementary provision of  $\stackrel{?}{\stackrel{?}{\stackrel{?}{?}}}$  31,59.00 lakh proved to be excessive. No portion of saving of  $\stackrel{?}{\stackrel{?}{\stackrel{?}{?}}}$  9,70.93 lakh was surrendered by the department during the year.
- (ii) Saving occurred mainly under:

	Total grant	Actual	Excess (+)
Head	_	expenditure	Saving (-)
		(₹ in lakh)	

#### 4857 Capital Outlay on Chemicals and Pharmaceutical Industries

- 01 Chemical and Pesticides Industries
- 190 Investments in Public Sector and Other Undertakings

#### Plan STATE PLAN (ANNUAL PLAN & XII TH PLAN)

4. SP005 Gluconate Health Ltd. [PI]

O 12,40.00 12,40.00 .. (-) 12,40.00

## **Grant No. 67 PUBLIC ENTERPRISES AND INDUSTRIAL RECONSTRUCTION**

Head		Total grant	Actual expenditure (₹ in lakh)	Excess (+) Saving (-)
4885	Other Capital Outlay on Industri	ies and Minerals		
60	Others			
800	Other Expenditure			
Plan	STATE PLAN (ANNUAL PLAN	& XII TH PLAN)		
5. SP006	Industrial Reconstruction Corporati	ion [PI]		
	O 1,00.00	1,00.00		(-) 1,00.00
	Reasons for non-utilisation of enti- (July 2016).	re budgeted fund in the above	e sub-heads have not	been intimated
	(iii) Excess occurred mainly under			
Head		Total grant	Actual expenditure (₹ in lakh)	Excess (+) Saving (-)
4857	Capital Outlay on Chemicals and	Pharmaceutical Industries		
01	Chemical and Pesticides Industries	7		
190	Investments in Public Sector and O	ther Undertakings		
Plan	STATE PLAN (ANNUAL PLAN	& XII TH PLAN)		
6. SP004	Durgapur Chemicals Ltd. [PI]			
	O $16,00.00$ S $31,28.00$	47,28.00	54,79.06	+7,51.06

Augmentation of fund by way of supplementary provision obtained in March 2016 was stated to be required for investment in Durgapur Chemicals Ltd. Reasons for final excess have not been intimated (July 2016).

548

Grantwise details of Recoveries adjusted in reduction of expenditure in Accounts for (Referred to in the Summary Appropriation Accounts at page no. xxiv )

Actuals compared

	Number and name of grant or appropriation	Budget Estimates	Actuals	with budget estimates  More (+)/ Less (-)
		(₹	in thousand)	
1	LEGISLATIVE ASSEMBLY SECRETARIAT			
	Revenue			
	Voted	24,69	54,01	+ 29,32
2	GOVERNOR'S SECRETARIAT			
	Revenue			
	Charged	58	74	+ 16
3	COUNCIL OF MINISTERS			
	Revenue			
	Voted	34,63	1,00	(-) 33,63
4	AGRICULTURAL MARKETING			
	Revenue			
	Voted	2,53	9,05	+ 6,52
5	AGRICULTURE			
	Revenue			
	Voted	11,64	20,69	+ 9,05
	Capital			
	Voted	••	15,45	+ 15,45
6	ANIMAL RESOURCES DEVELOPMENT			
	Revenue			
	Voted	2,65,50	41,95	(-) 2,23,55
7	BACKWARD CLASSES WELFARE			
	Revenue			
	Voted	48,27	1,44,74	+ 96,47

Grant-wise details of Recoveries adjusted in reduction of expenditure in Accounts for 2015-2016 (Referred to in the Summary Appropriation Accounts at page no. xxiv)

**Actuals compared** 

	Number and name of grant or appropriation	Budget Estimates	Actuals	with budget estimates  More (+)/ Less (-)
		(₹	in thousand)	
8	CO-OPERATION			
	Revenue			
	Voted	10,41	11,04	+ 63
	Capital			
	Voted		1,54,94	+ 1,54,94
9	COMMERCE AND INDUSTRIES			
	Revenue			
	Voted	1,53,60,01	22,43	(-) 1,53,37,58
10	CONSUMER AFFAIRS			
	Revenue			
	Voted	1,64	3,29	+ 1,65
11	MICRO & SMALL SCALE ENTERPRIS	ES AND TEXTILES		
	Revenue			
	Voted	1,30,50,36	33,41,69	(-) 97,08,67
	Capital			
	Voted		45,17,84	+ 45,17,84
12	PLANNING			
	Revenue			
	Voted	2,09	25,80	+ 23,71
13	HIGHER EDUCATION			
	Revenue			
	Voted	24,50,42	2,29,69	(-) 22,20,73
	Capital			
	Voted		1,43	+ 1,43
14	MASS EDUCATION EXTENSION AND I	LIBRARY SERVICES		
	Revenue			
	Voted	7,81	52,23	+ 44,42

Grant-wise details of Recoveries adjusted in reduction of expenditure in Accounts for (Referred to in the Summary Appropriation Accounts at page no. xxiv)

	Number and name of grant or appropriation	Budget Estimates	Actuals	Actuals compared with budget estimates More (+)/ Less (-)
		(₹	in thousand)	
15	SCHOOL EDUCATION			
	Revenue			
	Voted	9,27,32,05	2,36,89,03	(-) 6,90,43,02
	Capital			
	Voted	••	7,02	+ 7,02
16	ENVIRONMENT			
	Revenue			
	Voted	17	1,76	+ 1,59
17	EXCISE			
	Revenue			
	Voted	3,57	10,90	+ 7,33
18	FINANCE			
	Revenue			
	Voted	22,14,64	37,95,35	+ 15,80,71
	Charged	52,30	25,21	(-) 27,09
	Capital			
	Charged	1	••	(-) 1
19	FIRE & EMERGENCY SERVICES			
	Revenue			
	Voted	6,60	23,00	+ 16,40
20	FISHERIES			
	Revenue			
	Voted	4,78	35,59	+ 30,81
21	FOOD AND SUPPLIES			
	Revenue			
	Voted	10	16,87	+ 16,77
	Capital			
	Voted	••	3	+ 3

Grant-wise details of Recoveries adjusted in reduction of expenditure in Accounts for (Referred to in the Summary Appropriation Accounts at page no. xxiv)

				Actuals compared
	Number and name of grant or appropriation	Budget Estimates	Actuals	with budget estimates More (+)/ Less (-)
			(₹ in thousand)	
22	FOOD PROCESSING INDUSTRIES A	ND HORTICULTURE		
	Revenue			
	Voted	41	40	(-) 1
23	FOREST			
	Revenue			
	Voted	13,27	23,99	+ 10,72
24	HEALTH AND FAMILY WELFARE			
	Revenue			
	Voted	6,59,93	3,03,15	(-) 3,56,78
	Capital			
	Voted		17,20	+ 17,20
25	PUBLIC WORKS			
	Revenue			
	Voted	2,78,01,22	2,07,19,54	(-) 70,81,68
	Capital			
	Voted	12,84,99,00	13,61,32,01	+ 76,33,01
26	HILL AFFAIRS			
	Revenue			
	Voted	2,74,54	1	(-) 2,74,53
27	НОМЕ			
	Revenue			
	Voted	9,50,18	10,25,71	+ 75,53
	Capital			
	Voted	••	5,95,75	+ 5,95,75

Grant-wise details of Recoveries adjusted in reduction of expenditure in Accounts for 2015-2016 (Referred to in the Summary Appropriation Accounts at page no. xxiv )

	Number and name of grant or appropriation	Budget Estimates	Actuals	Actuals compared with budget estimates More (+)/ Less (-)		
		(₹	in thousand)			
28	HOUSING					
	Revenue					
	Voted	3,54	12,58	+ 9,04		
	Capital					
	Voted	29,34	5,77,30	+ 5,47,96		
30	INFORMATION AND CULTURAL AFFAI	IRS				
	Revenue					
	Voted	8,01	8,69	+ 68		
31	INFORMATION TECHNOLOGY & ELEC	TRONICS				
	Revenue					
	Voted	24	••	(-) 24		
32	IRRIGATION AND WATERWAYS					
	Revenue					
	Voted	9,67,28	52,71	(-) 9,14,57		
	Capital					
	Voted	<b></b>	5,80	+ 5,80		
33	CORRECTIONAL ADMINISTRATION					
	Revenue					
	Voted	18,47	3,51,50	+ 3,33,03		
	Capital					
	Voted	4	••	(-) 4		
34	JUDICIAL					
	Revenue					
	Voted	47,80	1,53,42	+ 1,05,62		
	Charged	10,88		(-) 10,88		
35	LABOUR					
	Revenue		09 56 24	1.00 56 24		
	Voted	••	98,56,24	+ 98,56,24		

Grant-wise details of Recoveries adjusted in reduction of expenditure in Accounts for 2015-2016 (Referred to in the Summary Appropriation Accounts at page no. xxiv )

	Number and name of grant or appropriation	Budget Estimates	Actuals	Actuals compared with budget estimates More (+)/ Less (-)
		(₹	in thousand)	
36	LAND AND LAND REFORMS			
	Revenue			
	Voted	59,76	47,07	(-) 12,69
	Charged	••	2,93	+ 2,93
	Capital			
	Voted	••	8,27	+ 8,27
37	LAW			
	Revenue			
	Voted	64	••	(-) 64
38	MINORITY AFFAIRS AND MADRASAH H	EDUCATION		
	Revenue			
	Voted	1,53,27	91,69	(-) 61,58
	Capital			
	Voted	••	1	+ 1
39	MUNICIPAL AFFAIRS			
	Revenue			
	Voted	4,67,98	41,83	(-) 4,26,15
40	PANCHAYAT AND RURAL DEVELOPME	CNT		
	Revenue			
	Voted	1,38,50	48,57,03	+ 47,18,53
41	PARLIAMENTARY AFFAIRS			
	Revenue			
	Voted	27	••	(-) 27
42	PERSONNEL AND ADMINISTRATIVE RE	EFORMS		
	Revenue			
	Voted	2,80	1,76	(-) 1,04

Grant-wise details of Recoveries adjusted in reduction of expenditure in Accounts for 2015-2016 (Referred to in the Summary Appropriation Accounts at page no. xxiv )

Actuals compared

	Number and name of grant or appropriation	Budget Estimates	Actuals	with budget estimates  More (+)/ Less (-)
		(₹	in thousand)	
43	POWER AND NON-CONVENTIONAL EN	ERGY SOURCES		
	Revenue			
	Voted	14	••	(-) 14
45	PUBLIC HEALTH ENGINEERING			
	Revenue			
	Voted	19,02	14,38	(-) 4,64
	Capital			
	Voted	••	11,31	+ 11,31
46	REFUGEE RELIEF AND REHABILITATI	ON		
	Revenue			
	Voted	14,31	1,01	(-) 13,30
47	DISASTER MANAGEMENT			
	Revenue			
	Voted	3,89,64,40	9,68,20,93	+ 5,78,56,53
48	SCIENCE AND TECHNOLOGY			
	Revenue			
	Voted	4,20	98	(-) 3,22
49	SPORTS AND YOUTH SERVICES			
	Revenue			
	Voted	3,70,89	1,20,87	(-) 2,50,02
50	SUNDERBAN AFFAIRS			
	Revenue			
	Voted	1,80,23	37,30	(-) 1,42,93

Grant-wise details of Recoveries adjusted in reduction of expenditure in Accounts for 2015-2016 (Referred to in the Summary Appropriation Accounts at page no. xxiv )

Actuals compared

	Number and name of grant or appropriation	Budget Estimates	Actuals	with budget estimates  More (+)/ Less (-)
		(₹	in thousand)	
51	TECHNICAL EDUCATION AND TRAINING			
	Revenue			
	Voted	1,54,29	35,69	(-) 1,18,60
	Capital			
	Voted	••	3	+ 3
52	TOURISM			
	Revenue			
	Voted	1,17	2,46	+ 1,29
	Capital			
	Voted	60,00,00	8,69,06	(-) 51,30,94
53	TRANSPORT			
	Revenue			
	Voted	31,34,07	51,85,04	+ 20,50,97
	Capital			
	Voted	73,90,98	76,81,53	+ 2,90,55
54	URBAN DEVELOPMENT			
	Revenue			
	Voted	3,01,08,23	47,75	(-) 3,00,60,48
	Capital			
	Voted	••	3,57,86,56	+ 3,57,86,56
55	WATER RESOURCES INVESTIGATION & 1	DEVELOPMENT		
	Revenue			
	Voted	75,86	61,76	(-) 14,10
	Capital			
	Voted	••	1,71	+ 1,71

Grant-wise details of Recoveries adjusted in reduction of expenditure in Accounts for (Referred to in the Summary Appropriation Accounts at page no. xxiv )

Actuals compared

	Number and name of grant or appropriation	Budget Estimates	Actuals	with budget estimates  More (+)/ Less (-)
		(₹ :	in thousand)	
56	WOMEN DEVELOPMENT AND SOCIAL V	WELFARE		
	Revenue			
	Voted	6,01,17	1,80,15	(-) 4,21,02
57	BIO-TECHNOLOGY			
	Revenue			
	Voted	••	20	+ 20
58	PASCHIMANCHAL UNNAYAN AFFAIRS			
	Revenue			
	Voted	1,67,05	1,37,74	(-) 29,31
59	SELF-HELP GROUPS & SELF-EMPLOYMI	ENT		
	Revenue			
	Voted	8	2,04	+ 1,96
60	CIVIL DEFENCE			
	Revenue			
	Voted	47,10	2,71,40	+ 2,24,30
	Capital			
	Voted	<b></b>	39,57	+ 39,57
61	CHIEF MINISTER'S OFFICE			
	Revenue			
	Voted	33	••	(-) 33
62	NORTH BENGAL DEVELOPMENT			
	Revenue			
	Voted	1,00,01,47	••	(-) 1,00,01,47
	Capital			
	Voted	••	57,44,31	+ 57,44,31

Grant-wise details of Recoveries adjusted in reduction of expenditure in Accounts for 2015-2016 (Referred to in the Summary Appropriation Accounts at page no. xxiv)

	Number and name of grant or appropriation	Budget Estimates	Actuals	Actuals compared with budget estimates More (+)/ Less (-)
63	STATISTICS AND PROGRAMME IMPLEMENTATION			
	Revenue			
	Voted	4,20	93	(-) 3,27
64	CHILD DEVELOPMENT			
	Revenue			
	Voted	59,09	30,58	(-) 28,51
	Capital			
	Voted		8,03	+ 8,03
65	TRIBAL DEVELOPMENT			
	Revenue			
	Voted	••	48,12	+ 48,12
66	SERICULTURE			
	Revenue			
	Voted	27,00,00	6,95,81	(-) 20,04,19
Tot	ral : -			
	REVENUE -			
	Voted	24,44,07,32	17,27,72,57	(-) 7,16,34,75
	Charged	63,76	28,89	(-) 34,87
	CAPITAL	4446	40-1	<b>.</b>
	Voted	14,19,19,36	19,21,75,16	5,02,55,80
	Charged	1	••	(-) 1
	GRAND TOTAL	38,63,90,45	36,49,76,62	(-) 2,14,13,83

#### **Notes and Comments**

Reasons for significant variations in the above cases have not been intimated (July 2016).

# © COMPTROLLER AND AUDITOR GENERAL OF INDIA

2016

www.cag.gov.in

agwb.cag.gov.in

Printed at
Saraswaty Press Limited

(A Govt. of West Bengal Enterprise)
11, B.T. Road, Kolkata-700056