APPROPRIATION ACCOUNTS

2014-15

GOVERNMENT OF WEST BENGAL

TABLE OF CONTENTS

Int	roducto	ry	 	 Page(s)
Sur	nmary o	f Appropriation Accounts	 	 v-xxiii
Ceı	tificate o	of the Comptroller and Auditor General of India	 	 xxv-xxvii
		ropriation Accounts – nber and name of Grant / Appropriation		
	1.	Legislative Assembly Secretariat	 	 1-4
	2.	Governor's Secretariat	 	 5-8
	3.	Council of Ministers	 	 9-10
	4.	Agricultural Marketing	 	 11-14
	5.	Agriculture	 	 15-25
	6.	Animal Resources Development	 	 26-34
	7.	Backward Classes Welfare	 	 35-43
	8.	Co-operation	 	 44-51
	9.	Commerce and Industries	 	 52-62
	10.	Consumer Affairs	 	 63-65
	11.	Micro & Small Scale Enterprises and Textiles	 ••	 66-82
	12.	Planning	 	 83-87
	13.	Higher Education	 	 88-99
	14.	Mass Education Extension and Library Services	 	 100-105
	15.	School Education	 	 106-120
	16.	Environment	 	 121-124
	17.	Excise	 	 125-128
	18.	Finance	 	 129-159
	19.	Fire & Emergency Services	 	 160-162
	20.	Fisheries	 	 163-170
	21.	Food and Supplies	 	 171-177
	22.	Food Processing Industries and Horticulture	 	 178-183
	23.	Forest	 	 184-189
	24.	Health and Family Welfare	 	 190-209
	25.	Public Works	 	 210-235
	26.	Hill Affairs	 	 236-239
	27.	Home	 	 240-258
	28.	Housing	 	 259-264
		-		

Num	ber and name of Grant / Appropriation				Page(s)
29.	Industrial Reconstruction				265-269
30.	Information and Cultural Affairs				270-281
31.	Information Technology				282-285
32.	Irrigation and Waterways				286-307
33.	Correctional Administration	••			308-311
34.	Judicial				312-321
35.	Labour				322-327
36.	Land and Land Reforms				328-336
37.	Law				337
38.	Minority Affairs and Madrasah Education				338-346
39.	Municipal Affairs				347-366
40.	Panchayat and Rural Development				367-389
41.	Parliamentary Affairs				390-391
42.	Personnel and Administrative Reforms				392-395
43.	Power and Non-conventional Energy Sources				396-403
44.	Public Enterprises	••			404-407
45.	Public Health Engineering	••			408-422
46.	Refugee Relief and Rehabilitation	••			423-427
47.	Disaster Management			••	428-437
48.	Science and Technology				438-440
49.	Sports and Youth Services				441-448
50.	Sunderban Affairs				449-452
51.	Technical Education and Training			••	453-461
52.	Tourism				462-466
53.	Transport	••	••		467-476
54.	Urban Development				477-486
55.	Water Resources Investigation & Development			••	487-497
56.	Women Development and Social Welfare				498-504
57.	Bio-Technology			••	505-507
58.	Paschimanchal Unnayan Affairs				508-509
59.	Self-Help Groups & Self-Employment		••		510-512
60.	Civil Defence				513-517
61.	Chief Minister's Office				518
62.	North Bengal Development				519-523
63.	Statistics and Programme Implementation				524-527
	•	••		••	528-536
64.	Child Development			••	
65.	Tribal Development			••	537-547
	Appendix				548-555

INTRODUCTORY

This compilation containing the Appropriation Accounts of the Government of West Bengal for the year 2014-2015 presents the Accounts of sums expended in the year ended the 31 March 2015 compared with the sums specified in the Schedules appended to the Appropriation Act passed under Articles 204 and 205 of the Constitution of India.

In these Accounts -

- 'O' stands for original grant or appropriation.
- 'S' stands for supplementary grant or appropriation.
- 'R' stands for re-appropriations, withdrawals or surrenders sanctioned by a competent authority.

Charged appropriations and expenditure are shown in italics.

The following norms which have been approved by the Public Accounts Committee of West Bengal Legislature have been adopted for comments on the Appropriation Accounts.

SAVING

- (i) Comments are to be made for overall saving *exceeding 5* per cent of the total provisions (i.e. up to 5 per cent of the total provisions no comments).
- (ii) Comments are to be made *in individual sub-heads* for saving *exceeding ₹ 20 lakhs* in case of Grants *less than ₹ 20 crores*.
- (iii) Comments are to be made *in individual sub-heads* for saving *exceeding ₹ 40 lakhs* in case of Grants *between ₹ 20 crores and ₹ 50 crores*.
- (iv) Comments are to be made *in individual sub-heads* for saving *exceeding ₹80 lakhs* in case of Grants *exceeding ₹50 crores*.

Charged Appropriation:

Comments are to be made *in all sub-heads* where the variation is *more than ₹10 lakhs*.

EXCESS

- (i) General comments would be made for regularisation of excess over the provisions *in all cases where there is overall excess (any amount)*.
- (ii) Comments are to be made *in individual sub-heads* for excess *exceeding ₹ 20 lakhs* in case of Grants *less than ₹ 20 crores*.
- (iii) Comments are to be made *in individual sub-heads* for excess *exceeding ₹ 40 lakhs* in case of Grants *between ₹ 20 crores and ₹ 50 crores*.
- (iv) Comments are to be made *in individual sub-heads* for excess *exceeding ₹ 80 lakhs* in case of grants *exceeding ₹ 50 crores*.

Charged Appropriation:

Comments are to be made *in all sub-heads* where the variation is *more than* ₹10 *lakhs*.

Number and name of grant or appropriation		Total grant or	Expenditure		re compared with or appropriation
	(1)	appropriation (2)	(3)	Saving (4)	Excess (Actual Excess in ₹)
		(2)	(₹ in thousand)	(7)	(3)
1	LEGISLATIVE ASSI	EMBLY SECRETARI	AT		
	Revenue -				
	Voted	64,30,98	39,29,13	25,01,85	• •
	Charged	49,96	22,71	27,25	• •
	Capital -				
	Voted	12,00,00	3,84	11,96,16	• •
	Charged				• •
2	GOVERNOR'S SECI	RETARIAT			
	Revenue -				
	Voted	• •	• •	• •	• •
	Charged	10,99,29	7,58,78	3,40,51	• •
	Capital -				
	Voted	• •	• •	• •	• •
	Charged	• •			
3	COUNCIL OF MINIS	STERS			
	Revenue -				
	Voted	25,19,02	18,98,14	6,20,88	• •
	Charged	• •	• •	• •	• •
	Capital -				
	Voted	• •	• •	• •	• •
	Charged		• •	• •	• •
4	AGRICULTURAL M	IARKETING			
	Revenue -	55 10 62	50.02.27	5.00.26	
	Voted	55,10,63	50,02,37	5,08,26	• •
	Charged Capital -	• •	• •		
	Voted	2,00,00,00	82,99,75	1,17,00,25	
		2,00,00,00		1,17,00,23	
5	Charged AGRICULTURE				
3	Revenue -				
	Voted	10,20,43,18	8,13,06,26	2,07,36,92	
	Charged			2,07,50,52	
	Capital -				
	Voted	7,28,00,00	4,42,80,37	2,85,19,63	
	Charged				
	S.i.a. gov		V		

Nun	nber and name of grant or appropriation	Total grant or	Expenditure		re compared with or appropriation
		appropriation		Saving	Excess (Actual Excess in ₹
	(1)	(2)	(3)	(4)	(5)
			(₹ in thousand)		
6	ANIMAL RESOURC	ES DEVELOPMENT			
	Revenue -				
	Voted	8,25,80,29	5,91,20,49	2,34,59,80	• •
	Charged	5,00	1,98	3,02	• •
	Capital -				
	Voted	76,75,00	23,09,00	53,66,00	• •
	Charged	5,00	4,80	20	
7	BACKWARD CLASS	SES WELFARE			
	Revenue -				
	Voted	6,00,47,05	6,49,62,68		49,15,63 (49,15,63,098
	Charged	5,00		5,00	
	Capital -				
	Voted	28,50,00	6,99,55	21,50,45	• •
	Charged	5,00		5,00	
8	CO-OPERATION				
	Revenue -				
	Voted	3,52,20,72	1,96,97,92	1,55,22,80	• •
	Charged	3,50,00	1,47,83	2,02,17	• •
	Capital -				
	Voted	19,75,74	14,23,69	5,52,05	• •
	Charged	13,00,00	3,02,41	9,97,59	
9	COMMERCE AND I	NDUSTRIES			
	Revenue -				
	Voted	7,20,45,07	4,67,59,30	2,52,85,77	• •
	Charged	2,50,00		2,50,00	
	Capital -				
	Voted	1,75,64,30	1,30,02,47	45,61,83	• •
	Charged	5,89,80		5,89,80	

Num	iber and name of grant or appropriation	Total grant or	Expenditure		re compared with or appropriation
	(1)	appropriation		Saving	Excess (Actual Excess in ₹
	(1)	(2)	(3) (₹ in thousand)	(4)	(5)
10	CONSUMER AFFAI	RS	(X iii tiiousanu)		
	Revenue -				
	Voted	71,90,12	55,16,74	16,73,38	
	Charged	••			
	Capital -				
	Voted				
	Charged				
11		SCALE ENTERPRIS	ES AND		
	Revenue -				
	Voted	7,65,02,93	4,09,13,67	3,55,89,26	
	Charged	1,47,19	1,39,40	7,79	
	Capital -				
	Voted	2,29,87,71	1,01,30,40	1,28,57,31	
	Charged	2,05,00	2,03,93	1,07	
12	PLANNING				
	Revenue -				
	Voted	2,48,17,23	2,34,04,02	14,13,21	• •
	Charged				• •
	Capital -				
	Voted	94,89,00	60,00,00	34,89,00	
	Charged	• •	• •		• •
13	HIGHER EDUCATI	ON			
	Revenue -				
	Voted	24,46,07,03	23,81,34,45	64,72,58	
	Charged	• •	• •	• •	
	Capital -				
	Voted	1,39,70,10	1,15,12,18	24,57,92	• •
	Charged	• •	• •	• •	

Num	ber and name of grant or appropriation	Total grant or	Expenditure		re compared with or appropriation
		appropriation		Saving	Excess (Actual Excess in ₹
	(1)	(2)	(3)	(4)	(5)
			(₹ in thousand)		
14	MASS EDUCATION SERVICES	EXTENSION AND	LIBRARY		
	Revenue -				
	Voted	2,78,93,91	2,21,43,65	57,50,26	
	Charged		• •		
	Capital -				
	Voted	8,00,00	3,40,96	4,59,04	
	Charged				
15	SCHOOL EDUCATI	ON			
	Revenue -				
	Voted	1,79,41,50,65	1,68,83,00,88	10,58,49,77	
	Charged		• •		
	Capital -				
	Voted	17,97,90,00	71,50,32	17,26,39,68	
	Charged				
6	ENVIRONMENT				
	Revenue -				
	Voted	35,27,93	28,53,16	6,74,77	
	Charged				
	Capital -				
	Voted		• •		
	Charged				
17	EXCISE				
	Revenue -				
	Voted	1,25,05,14	88,27,77	36,77,37	
	Charged				
	Capital -				
	Voted	9,90,00	4,70,02	5,19,98	
	Charged				

Number and name of grant or appropriation		Total grant or	Expenditure		re compared with or appropriation
	(1)	appropriation	4.5.	Saving	Excess (Actual Excess in ₹
	(1)	(2)	(3)	(4)	(5)
			(₹ in thousand)		
18	FINANCE				
	Revenue -				
	Voted	1,45,42,02,42	1,38,27,73,97	7,14,28,45	• •
	Charged	2,25,64,61,12	2,15,51,40,07	10,13,21,05	• •
	Capital -				
	Voted	94,26,50	70,37,52	23,88,98	• •
	Charged	3,88,32,04,86	3,15,94,09,83	72,37,95,03	
19	FIRE & EMERGEN	CY SERVICES			
	Revenue -				
	Voted	2,20,35,81	1,86,45,96	33,89,85	
	Charged	11,90	1,90	10,00	
	Capital -				
	Voted	78,50,00	12,77,14	65,72,86	
	Charged	40,00		40,00	
20	FISHERIES				
	Revenue -				
	Voted	2,47,14,22	2,06,86,30	40,27,92	
	Charged	9,00,30	4,28,12	4,72,18	
	Capital -				
	Voted	66,05,00	43,31,56	22,73,44	
	Charged	15,52,87	10,04,62	5,48,25	
21	FOOD AND SUPPLI			3,70,23	
	Revenue -				
	Voted	29,25,02,23	11,44,97,35	17,80,04,88	
	Charged				
	Capital -				
	Voted	1,48,78,57	1,43,36,65	5,41,92	
		44,29	44,29		
	Charged	77,47	77,47	• •	

Num	nber and name of grant or appropriation	Total grant or	Expenditure		re compared with or appropriation
	(1)	appropriation	(2)	Saving	Excess (Actual Excess in ₹
	(1)	(2)	(3)	(4)	(5)
22	FOOD PROCESSING HORTICULTURE	G INDUSTRIES AND	(₹ in thousand)		
	Revenue -				
	Voted	1,45,44,88	67,86,70	77,58,18	
	Charged	20,00		20,00	
	Capital -				
	Voted	40,00,00	10,27,05	29,72,95	
	Charged	30,00	27,40	2,60	
23	FOREST				
	Revenue -				
	Voted	5,82,42,72	4,13,49,23	1,68,93,49	
	Charged	5,00		5,00	
	Capital -				
	Voted	15,70,00	12,60,33	3,09,67	
	Charged				
24	HEALTH AND FAM	ILY WELFARE			
	Revenue -				
	Voted	51,20,84,05	51,93,20,69		72,36,64
					(72,36,63,552
	Charged	1,50	1,50		• •
	Capital -				
	Voted	13,52,13,39	10,66,13,64	2,85,99,75	
	Charged				
25	PUBLIC WORKS				
	Revenue -				
	Voted	16,73,34,86	14,98,49,02	1,74,85,84	
	Charged	9,66,27	4,29,55	5,36,72	• •
	Capital -				
	Voted	31,48,48,94	22,49,43,99	8,99,04,95	
	Charged	22,23	19,10	3,13	

Num	ber and name of grant or appropriation	Total grant or	Expenditure		re compared with or appropriation
		appropriation		Saving	Excess (Actual Excess in ₹)
	(1)	(2)	(3)	(4)	(5)
			(₹ in thousand)		
26	HILL AFFAIRS				
	Revenue -				
	Voted	8,06,83,80	7,96,66,63	10,17,17	• •
	Charged	• •	• •		• •
	Capital -				
	Voted	• •	• •		• •
	Charged	• •	• •		
27	HOME				
	Revenue -				
	Voted	46,78,12,34	47,38,75,74		60,63,40 (60,63,39,719)
	Charged	4,42,24	2,38,74	2,03,50	
	Capital -				
	Voted	4,39,43,19	2,41,76,08	1,97,67,11	
	Charged	3,10,06	1,69,80	1,40,26	
28	HOUSING				
	Revenue -				
	Voted	1,23,38,92	85,86,93	37,51,99	
	Charged	1,26,00	60,54	65,46	
	Capital -				
	Voted	6,93,40,12	6,48,15,57	45,24,55	
	Charged	3,00,00	2,33,79	66,21	
29	INDUSTRIAL RECO	ONSTRUCTION			
	Revenue -				
	Voted	4,47,82	1,68,59	2,79,23	
	Charged				
	Capital -				
	Voted	4,25,00		4,25,00	• •
	Charged				

Number and name of grant or appropriation		Total grant or	Expenditure		re compared with or appropriation
	appropriation			Saving	Excess (Actual Excess in ₹
	(1)	(2)	(3)	(4)	(5)
			(₹ in thousand)		
30	INFORMATION AND	D CULTURAL AFFA	IRS		
	Revenue -				
	Voted	2,66,02,85	2,05,28,65	60,74,20	
	Charged				
	Capital -				
	Voted	91,49,10	25,05,90	66,43,20	
	Charged	• •	• •		
31	INFORMATION TE	CHNOLOGY			
	Revenue -				
	Voted	1,16,15,27	94,41,38	21,73,89	
	Charged		• •		
	Capital -				
	Voted	12,00,00	12,61,53		61,53
					(61,52,922
	Charged	• •	• •		
32	IRRIGATION AND V	WATERWAYS			
	Revenue -				
	Voted	7,96,59,47	5,13,03,59	2,83,55,88	
	Charged	90,42,80	82,87,68	7,55,12	
	Capital -				
	Voted	19,81,65,73	10,29,35,50	9,52,30,23	
	Charged	1,34,12	96,80	37,32	
33	CORRECTIONAL A	DMINISTRATION			
	Revenue -				
	Voted	2,27,32,35	1,94,97,68	32,34,67	
	Charged				
	Capital -				
	Voted	10,25,89	11,52,86		1,26,97
					(1,26,96,807
	Charged				
	Shar gea				

Number and name of grant or appropriation		or appropriation or		Expenditure compared with total grant or appropriation	
		appropriation	(2)	Saving	Excess (Actual Excess in ₹
	(1)	(2)	(3)	(4)	(5)
2.4	HIDIOLAI		(₹ in thousand)		
34	JUDICIAL				
	Revenue -	5.04.22.27	2 (5 07 22	1 20 26 04	
	Voted	5,04,33,27	3,65,97,23	1,38,36,04	• •
	Charged	1,11,31,72	96,36,61	14,95,11	• •
	Capital -	77.05.70	55.26.24	22.50.45	
	Voted	77,95,79	55,36,34	22,59,45	• •
	Charged	• •		• •	
35	LABOUR				
	Revenue -				
	Voted	7,18,84,51	6,99,09,18	19,75,33	• •
	Charged		• •	• •	• •
	Capital -	140000	5 06 0 0	6.02.60	
	Voted	14,00,00	7,96,32	6,03,68	• •
	Charged		• •	• •	• •
36	LAND AND LAND R	EFORMS			
	Revenue -				
	Voted	11,07,31,63	7,87,84,15	3,19,47,48	• •
	Charged	2,50,00	16,08,23	• •	13,58,23
	C 4 1				(13,58,22,545
	Capital -	52.21.61	40.20.02	12.01.50	
	Voted	53,21,61	40,30,02	12,91,59	• •
	Charged	• •	• •	• •	• •
37	LAW				
	Revenue -				
	Voted	7,43,78	6,42,56	1,01,22	• •
	Charged	• •	• •	• •	• •
	Capital -				
	Voted	• •		• •	
	Charged	• •	• •	• •	• •

Number and name of grant or appropriation		Total grant or	Expenditure		e compared with or appropriation
		appropriation		Saving	Excess (Actual Excess in ₹
	(1)	(2)	(3)	(4)	(Actual Excess in (5)
			(₹ in thousand)	. ,	,
38	MINORITY AFFAIR	S AND MADRASAH	EDUCATION		
	Revenue -				
	Voted	14,84,27,54	13,10,89,74	1,73,37,80	
	Charged				
	Capital -				
	Voted	8,65,00,00	6,62,76,41	2,02,23,59	• •
	Charged	• •			
39	MUNICIPAL AFFAI	RS			
	Revenue -				
	Voted	44,10,94,68	39,92,52,80	4,18,41,88	
	Charged		1,69,59		1,69,5
					(1,69,58,54
	Capital -				
	Voted	2,13,42,00	57,73,55	1,55,68,45	• •
	Charged	• •	• •		
40	PANCHAYAT AND	RURAL DEVELOPM	IENT		
	Revenue -				
	Voted	1,42,32,54,96	1,38,82,97,08	3,49,57,88	
	Charged	1,45,86	15,39,90		13,94,0
					(13,94,04,10
	Capital -				
	Voted	53,21,00	1,88,10	51,32,90	
	Charged	2,15,00	1,80,26	34,74	
41	PARLIAMENTARY	AFFAIRS			
	Revenue -				
	Voted	15,12,31	7,99,89	7,12,42	
	Charged				• •
	Capital -				
	Voted	• •	• •	• •	
	Charged				

Number and name of grant or appropriation		or appropriation or			e compared with or appropriation
		appropriation		Saving	Excess
	(1)	(2)	(3)	(4)	(Actual Excess in ₹)
			(₹ in thousand)		
42	PERSONNEL AND A	ADMINISTRATIVE F	REFORMS		
	Revenue -				
	Voted	50,14,80	33,94,56	16,20,24	
	Charged	22,01,02	15,35,27	6,65,75	• •
	Capital -				
	Voted	63,00,00	23,36,95	39,63,05	• •
	Charged	1,03	37	66	
43	POWER AND NON-OSOURCES	CONVENTIONAL EN	NERGY		
	Revenue -				
	Voted	7,84,44,45	3,60,48,53	4,23,95,92	
	Charged	35,00,00	30,09,52	4,90,48	
	Capital -				
	Voted	15,97,53,00	12,05,98,89	3,91,54,11	• •
	Charged	45,50,00	63,98,98		18,48, (18,48,98,08
44	PUBLIC ENTERPRI	SES			
	Revenue -				
	Voted	4,11,46	2,38,76	1,72,70	
	Charged				
	Capital -				
	Voted	90,92,40	30,73,36	60,19,04	• •
	Charged	• •			
45	PUBLIC HEALTH E	NGINEERING			
	Revenue -				
	Voted	18,94,74,28	13,16,69,44	5,78,04,84	• •
	Charged	56,10	21,98	34,12	
	Capital -				
	Voted	1,90,00,00	1,11,70,29	78,29,71	
	Charged	1,18,44	83,02	35,42	

Number and name of grant or appropriation					re compared with or appropriation
		appropriation		Saving	Excess (Actual Excess in ₹)
	(1)	(2)	(3)	(4)	(Actual Excess in V
			(₹ in thousand)		
46	REFUGEE RELIEF	AND REHABILITAT	ION		
	Revenue -				
	Voted	48,22,45	29,45,76	18,76,69	• •
	Charged	79		79	
	Capital -				
	Voted	59,74,00	26,97,44	32,76,56	• •
	Charged	45,00,91	41,06,40	3,94,51	
47	DISASTER MANAG	EMENT			
	Revenue -				
	Voted	9,16,20,75	8,26,63,87	89,56,88	
	Charged	21,21,87		21,21,87	
	Capital -				
	Voted	29,28,00	26,62,16	2,65,84	• •
	Charged	7,00,00		7,00,00	
48	SCIENCE AND TEC	HNOLOGY			
	Revenue -				
	Voted	22,54,06	19,83,12	2,70,94	
	Charged				
	Capital -				
	Voted	• •			
	Charged				
49	SPORTS AND YOUT	TH SERVICES			
	Revenue -				
	Voted	3,29,51,70	3,04,14,13	25,37,57	
	Charged	• •			
	Capital -				
	Voted		1,50,58		1,50,58
					(1,50,58,248)
	Charged	• •	• •	• •	• •

Number and name of grant or appropriation		umber and name of grant or appropriation Total grant or			re compared with or appropriation
		appropriation		Saving	Excess (Actual Excess in ₹
	(1)	(2)	(3)	(4)	(Actual Excess III \
			(₹ in thousand)		
50	SUNDERBAN AFFA	IRS			
	Revenue -				
	Voted	2,31,81,36	1,87,07,86	44,73,50	
	Charged	• •			• •
	Capital -				
	Voted	1,00,00,00	42,13,53	57,86,47	• •
	Charged	• •	• •		
51	TECHNICAL EDUC	ATION AND TRAINI	NG		
	Revenue -				
	Voted	4,39,85,22	3,55,12,06	84,73,16	• •
	Charged	• •			
	Capital -				
	Voted	3,77,86,18	2,87,84,58	90,01,60	
	Charged	• •	• •		
52	TOURISM				
	Revenue -				
	Voted	77,07,07	50,54,58	26,52,49	
	Charged				
	Capital -				
	Voted	2,01,00,00	98,15,27	1,02,84,73	
	Charged	• •			
53	TRANSPORT				
	Revenue -				
	Voted	8,31,90,03	8,78,56,21		46,66,18
					(46,66,18,340
	Charged	• •	• •		• •
	Capital -				
	Voted	3,03,12,17	1,90,64,17	1,12,48,00	
	Charged				

Number and name of grant or appropriation		appropriation or Expendit		Expenditure compared with total grant or appropriation	
		appropriation		Saving	Excess (Actual Excess in ₹
	(1)	(2)	(3)	(4)	(5)
			(₹ in thousand)		
54	URBAN DEVELOPM	IENT			
	Revenue -				
	Voted	6,34,94,88	5,26,39,87	1,08,55,01	• •
	Charged	• •	• •		
	Capital -				
	Voted	15,96,10,47	12,28,02,67	3,68,07,80	
	Charged	• •			
55	WATER RESOURCE DEVELOPMENT	ES INVESTIGATION	&		
	Revenue -				
	Voted	6,33,64,16	4,83,09,87	1,50,54,29	
	Charged		• •		
	Capital -				
	Voted	6,06,27,86	3,72,62,72	2,33,65,14	
	Charged				
56	WOMEN DEVELOP	MEMT AND SOCIAL	L WELFARE		
	Revenue -				
	Voted	10,40,81,26	8,82,06,23	1,58,75,03	
	Charged				
	Capital -				
	Voted	15,42,80	10,84,75	4,58,05	
	Charged				
57	BIO-TECHNOLOGY	7			
	Revenue -				
	Voted	15,33,13	10,77,83	4,55,30	
	Charged	••	••	•••	
	Capital -				
	Voted	3,40,00	1,94,40	1,45,60	
	Charged		•••		
	Chargea				

Number and name of grant or appropriation		or appropriation or			e compared with or appropriation
		appropriation	(3)	Saving (4)	Excess (Actual Excess in ₹
			(₹ in thousand)		(-)
58	PASCHIMANCHAL	UNNAYAN AFFAIRS	8		
	Revenue -				
	Voted	2,03,07,36	2,02,74,03	33,33	• •
	Charged				
	Capital -				
	Voted	71,42,00	1,77,51	69,64,49	
	Charged				
59	SELF-HELP GROUP	S & SELF-EMPLOY	MENT		
	Revenue -				
	Voted	2,93,30,71	2,32,72,42	60,58,29	
	Charged	• •			
	Capital -				
	Voted	21,00,00	5,21,83	15,78,17	
	Charged				
60	CIVIL DEFENCE				
	Revenue -				
	Voted	3,58,86,24	3,08,97,74	49,88,50	
	Charged				
	Capital -				
	Voted	17,50,00	1,25,68	16,24,32	
	Charged				
61	CHIEF MINISTER'S	OFFICE			
	Revenue -				
	Voted	3,64,07	2,57,85	1,06,22	
	Charged	• •			
	Capital -				
	Voted				
	Charged				
62	NORTH BENGAL D	EVELOPMENT			
	Revenue -				
	Voted	2,12,96,64	9,37,00	2,03,59,64	
	Charged				
	Capital -				
	Voted	3,35,00,00	2,72,15,48	62,84,52	
	Charged				

Number and name of grant or appropriation		Total grant or	Expenditure		re compared with or appropriation
		appropriation		Saving	Excess (Actual Excess in ₹)
	(1)	(2)	(3)	(4)	(Actual Excess in \checkmark)
		. ,	(₹ in thousand)		
63	STATISTICS AND PR Revenue -	OGRAMME IMPL	EMENTATION		
	Voted	1,09,47,39	53,44,79	56,02,60	
	Charged Capital -	• •	••	• •	
	Voted	2,60,00	2,10,00	50,00	
	Charged				
64	CHILD DEVELOPME	NT			
	Revenue -				
	Voted	25,83,33,32	22,77,35,79	3,05,97,53	
	Charged Capital -	• •	• •	• •	• •
	Voted	1,18,31,80	99,88,52	18,43,28	
	Charged				
65	TRIBAL DEVELOPM	ENT			
	Revenue -				
	Voted <i>Charged</i>	5,88,51,42	4,82,67,25	1,05,84,17	
	Capital -				
	Voted	58,75,00	11,95,79	46,79,21	
	Charged	••	• •	• •	• •
	Total -				
	Voted - Revenue:	9,28,40,76,78	8,31,88,31,22	98,81,27,41	2,28,81,8
	Conital .	1 00 22 20 27		#2.22.22.24.	(2,28,81,84,709
	Capital :	1,88,32,39,36	1,15,12,45,18	73,23,33,26	3,39,0 (3,39,07,977
	Total : Voted	11,16,73,16,14	9,47,00,76,40	1,72,04,60,67	2,32,20,92 (2,32,20,92,686
	Charged - Revenue:	2,28,92,90,93	2,18,31,79,90	10,90,32,89	29,21,8 (29,21,85,194
	Capital :	3,89,78,28,61	3,17,22,85,80	72,73,91,79	18,48,9 (18,48,98,08)
	Total: Charged	6,18,71,19,54	5,35,54,65,70	83,64,24,68	47,70,8 (47,70,83,28)
	Grand Total :	17,35,44,35,68	14,82,55,42,10	2,55,68,85,35	2,79,91,7 (2,79,91,75,960

2014-2015

The excesses over the following voted grants require regularisation:-

Revenue Portion

Number and Name of the grant

- 7 BACKWARD CLASSES WELFARE
- 24 HEALTH AND FAMILY WELFARE
- 27 HOME
- 53 TRANSPORT

Capital Portion

Number and Name of the grant

- 31 INFORMATION TECHNOLOGY
- 33 CORRECTIONAL ADMINISTRATION
- 49 SPORTS AND YOUTH SERVICES

The excesses over the following charged appropriations require regularisation:-

Revenue Portion

Number and Name of the grant

- 36 LAND AND LAND REFORMS
- 39 MUNICIPAL AFFAIRS
- 40 PANCHAYAT AND RURAL DEVELOPMENT

Capital Portion

Number and Name of the grant

43 POWER AND NON-CONVENTIONAL ENERGY SOURCES

2014-2015

The expenditure shown in the summary of Appropriation Accounts does not include $\ref{16,11}$ thousand spent out of advances from the Contingency Fund which was not recouped to the Fund till the close of the year. Details of expenditure incurred are furnished below:-

Sl. No.	Major Head	Grant / Appropriation No.	Amount of advance sanctioned	Date of Sanction (₹ in thousand)	Expenditure from the advance	Date of recoupment of advance in the subsequent year
1	5054 Capital Ou and Bridges	tlay on Roads 25	16,11	13.02.2015	16,11	Not yet recouped
		Total - 5054	16,11		16,11	_
		Grand Total:	16,11		16,11 *	

^{*} Amounts of advances drawn from the Contingency Fund during the year 2014-2015 but remained un-recouped till the close of the year.

2014-2015

As the grants and appropriations are for the gross amounts required for expenditure, the expenditure figures shown against them do not include recoveries which are adjusted in the accounts in reduction of expenditure. The net expenditure figures are shown in the Finance Accounts.

The reconciliation between total expenditure according to Appropriation Accounts for the year 2014-2015 and that shown in the Finance Accounts for the year is shown below:-

	Rev	enue	Ca	pital
m . 1		(₹ in thou	usand)	
Total expenditure according to the	Voted	Charged	Voted	Charged
Appropriation Accounts	8,31,88,31,22	2,18,31,79,90	1,15,12,45,18	3,17,22,85,80
Deduct - Total of Recoveries shown in Appendix	13,67,68,52	81,98	11,71,39,76	
Net total expenditure as shown in Statement No. 11 of the Finance Accounts	8,18,20,62,70	2,18,30,97,92	1,03,41,05,42	3,17,22,85,80

The details of the recoveries referred to above are given in Appendix.

Certificate of the Comptroller and Auditor General of India

This compilation containing the Appropriation Accounts of the Government of West Bengal for the year ending 31 March 2015 presents the accounts of the sums expended in the year compared with the sums specified in the schedules appended to the Appropriation Acts passed under Articles 204 and 205 of the Constitution of India. The Finance Accounts of the Government for the year showing the financial position along with the accounts of the receipts and disbursements of the Government for the year are presented in a separate compilation.

The Appropriation Accounts have been prepared under my supervision in accordance with the requirements of the Comptroller and Auditor General's (Duties, Powers and Conditions of Service) Act, 1971 and have been compiled from the vouchers, challans and initial and subsidiary accounts rendered by the treasuries, offices, and departments responsible for the keeping of such accounts functioning under the control of the Government of West Bengal and the statements received from the Reserve Bank of India.

The treasuries, offices, and/or departments functioning under the control of the Government of West Bengal are primarily responsible for preparation and correctness of the initial and subsidiary accounts as well as ensuring the regularity of transactions in accordance with the applicable laws, standards, rules and regulations relating to such accounts and transactions. I am responsible for preparation and submission of Annual Accounts to the State Legislature. My responsibility for the preparation of accounts is discharged through the office of the **Principal Accountant General (A&E)**, **West Bengal**. The audit of these accounts is independently conducted through the office of the **Principal Accountant General (General & Social Sector Audit)**, **West Bengal** in accordance with the requirements of Articles 149 and 151 of the Constitution of India and the Comptroller and Auditor General's (Duties, Powers and Conditions of Service) Act, 1971, for expressing an opinion on these Accounts based on the results of such audit. These offices are independent organizations with distinct cadres, separate reporting lines and management structure.

The audit was conducted in accordance with the Auditing Standards generally accepted in India. These Standards require that we plan and perform the audit to obtain reasonable assurance that the accounts are free from material misstatement. An audit includes examination, on a test basis, of evidence relevant to the amounts and disclosures in the financial statements.

On the basis of the information and explanations that my officers required and have obtained, and according to the best of my information as a result of test audit of the accounts and on consideration of explanations given, I certify that, to the

best of my knowledge and belief, the Appropriation Accounts read with observations in this compilation give a true and fair view of the accounts of the sums expended in the year ended 31 March 2015 compared with the sums specified in the schedules appended to the Appropriation Act passed by the State Legislature under Articles 204 and 205 of the Constitution of India.

Points of interest arising from study of these accounts as well as test audit conducted during the year or earlier years are contained in my Reports on the Government of West Bengal being presented separately for the year ended 31 March 2015

(SHASHI KANT SHARMA)
Comptroller and Auditor General of India

Date:

Place: New Delhi

Section and Major Head		Total grant or appropriation	Actual expenditure	Excess (+) Saving (-)
REVENUE -			(₹ in thousand)	
Major Head 2011 Parliament/ State/	Union Terri	tory Legislatures		
2059 Public Works				
Voted - Original Supplementary Amount surrendered during the year (31 March 2015)	64,30,98	64,30,98	39,29,13	(-) 25,01,85 24,39,34
Charged - Original Supplementary Amount surrendered during the year (31 March 2015)	49,96 }	49,96	22,71	(-) 27,25 34,09
CAPITAL - Major Head 4059 Capital Outlay on	Public Work	.s		
Voted - Original Supplementary Amount surrendered during the year (31 March 2015)	12,00,00	12,00,00	3,84	(-) 11,96,16 12,00,00

Notes and Comments -

Revenue (Voted)

- (i) The grant closed with a saving of ₹ 25,01.85 lakh (38.9 per cent of budget provision).
- (ii) Against the saving of ₹25,01.85 lakh the department surrendered an amount of ₹24,39.34 lakh.
- (iii) Similar saving was exhibited in the grant during the last five years as under :

	Savin	ng
Year	Amount (₹in lakh)	Percentage
2013-2014	30,67.59	44.69
2012-2013	22,74.89	36.20
2011-2012	18,96.74	35.39
2010-2011	8,01.83	18.55
2009-2010	6,15.13	17.38

1

(iv) Saving occurred mainly under:

Head		Total grant	Actual expenditure (₹ in lakh)	Excess (+) Saving (-)
2059	Public Works			
01	Office Buildings			
051	Construction			
Non Plan				
1. 022	Assembly Secretariat [LA]			
	O 3,48.96 R (-) 2,27.24	1,21.72		(-) 1,21.72
	R $(-)$ 2,27.24			

Reasons for reduction of fund and non-utilisation of residual fund have not been intimated (July 2015).

2011 Parliament/ State/ Union Territory Legislatures

- 02 State/Union Territory Legislatures
- 103 Legislative Secretariat

Non Plan

2. 001 Assembly Secretariat [LA]

O 28,08.76 R (-) 5,69.31 22,39.45 22,21.85 (-) 17.60

Though the surrender of fund in the above sub-head was anticipated on actual expenditure, no specific reason for surrender have been intimated by the department. Reasons for final saving have not been intimated (July 2015).

Actual Excess (+) **Total grant** expenditure Saving (-) Head (₹ in lakh) 2011 Parliament/ State/ Union Territory Legislatures 02 State/Union Territory Legislatures 101 Legislative Assembly Non Plan 001 Establishment of the Members of Legislative Assembly [LA] 3 32,40.07 16,19.44 16,90.59 +71.15 R Though the surrender of fund in the above sub-head was anticipated on actual expenditure, no specific reason for surrender have been intimated by the department. Reasons for final excess have not been intimated (July 2015). Revenue (Charged) (i) The appropriation exhibited saving of ₹27.25 lakh (54.54 per cent of the appropriation) during the year. (ii) In view of overall saving of $\stackrel{?}{\sim} 27.25$ lakh in the appropriation, surrender of $\stackrel{?}{\sim} 34.09$ lakh proved (iii) Similar saving was exhibited persistently in the previous five years as under: Saving Year Amount Percentage (₹in lakh) 66.78 2013-2014 28.26 2012-2013 21.78 65.48 2011-2012 22.05 68.44 2010-2011 5.38 12.99 2009-2010 15.00 53.42 (iv) Saving occurred mainly under: Actual Excess (+) Total expenditure Saving (-) appropriation Head (₹ in lakh) 2011 Parliament/ State/ Union Territory Legislatures 02 State/Union Territory Legislatures 101 Legislative Assembly Non Plan 4. 001 Establishment of the Members of Legislative Assembly [LA] 0 37.88 10.19 18.46 +8.26

Though the surrender of fund in the above sub-head was anticipated on actual expenditure, no specific reason for surrender have been intimated by the department. Reasons for final excess have not been

intimated (July 2015).

Capital (Voted)

- (i) The grant closed with a substantial saving of ₹ 11,96.16 lakh (99.68 per cent of the budget provision) during the year.
- (ii) Entire budget provision of ₹ 12,00.00 lakh was surrendered by the department during the year.
- $\mbox{(iii)}$ Similar saving was exhibited in the grant during last five years as under :

	Sav	ıng
Year	Amount	Percentage
	(₹ in lakh)	
2013-2014	9,28.90	92.89
2012-2013	5,31.32	75.90
2011-2012	5,34.72	81.02
2010-2011	4,85.94	80.99
2009-2010	2,61.65	52.33

(iv) Saving occurred mainly under:

Head	Total grant	Actual	Excess (+)
neau		expenditure	Saving (-)
		(₹ in lakh)	

4059 Capital Outlay on Public Works

- 01 Office Buildings
- 051 Construction

Plan STATE PLAN (ANNUAL PLAN & XII TH PLAN)

5. SP058 Legislative Assembly Secretariat [LA]

O 12,00.00 R
$$\cdot$$
 3.84 $+3.84$

Reasons for surrender of entire fund and final excess have not been intimated (July 2015).

Appropriation No. 2 GOVERNOR'S SECRETARIAT (All Charged)

Section and Major Head	Total appropriation	Actual expenditure (₹ in thousand)	Excess (+) Saving (-)
------------------------	------------------------	--	--------------------------

REVENUE -

Major Head

2012 President, Vice-President/Governor/ Administrator of Union Territories

Charged -

Original 10,99,29 7,58,78 (-) 3,40,51
Supplementary 1,55,64
the year (31 March 2015)

Notes and Comments -

Revenue (Charged)

- (i) Out of total saving of $\[\vec{\xi} \] 3,40.51$ lakh (30.98 per cent of the appropriation), an amount of $\[\vec{\xi} \] 1,55.64$ lakh (45.71 per cent of total saving) was surrendered by the department during the year.
- (ii) Similar saving occurred persistently in appropriation during the last five years as under :

Saving

Year	Amount (₹in lakh)	Percentage	
2013-2014	2,34.01	21.91	
2012-2013	2,15.89	22.69	
2011-2012	1,75.17	21.99	
2010-2011	68.82	10.34	
2009-2010	35.08	6.21	

(iii) Saving occurred mainly under:

Head	Total	Actual	Excess (+)
	appropriation	expenditure	Saving (-)
		(₹ in lakh)	

2012 President, Vice-President/Governor/Administrator of Union Territories

03 Governor / Administrator of Union Territories

090 Secretariat

Non Plan

1. 001 Governor's Secretariat [GS]

$$\begin{array}{ccc}
O & 4,05.27 \\
R & (-) 1,53.12
\end{array}$$
2,52.15
2,54.52
+2.37

No specific reason for reduction of fund by way of surrender/re-appropriation and final excess have been intimated (July 2015).

Appropriation No. 2 GOVERNOR'S SECRETARIAT

	Head			Total appropriation	Actual expenditure (₹ in lakh)	Excess (+) Saving (-)
	2012	President, Vic Territories	ce-President/Gover	nor/Administrator of Union		
	03	Governor / Ac	lministrator of Union	n Territories		
	800	Other Expend	iture			
Nor	ı Plan					
2.	001	Other Expend	iture [GS]			
		0	16.78	16.78	••	(-) 16.78
	2012	President, Vi	ce-President/Gover	e budgeted fund have not been nor/Administrator of Union	intimated (July 2015).	
			lministrator of Union	n Territories		
		Tour Expense	S			
Nor	Plan	Tour Expense	s [GS]			
3.	001	O	66.00	66.00	24.98	(-) 41.02
	800	Other Expend		00.00	21.50	() 71.02
Nor	ı Plan	other Expend	ituic			
4.		Furnishing of	Rajbhavan at Kolkat	ta and Darjeeling [GS]		
		0	33.00	33.00	5.93	(-) 27.07

Appropriation No. 2 GOVERNOR'S SECRETARIAT

]	Head			Total appropriation	Actual expenditure (₹ in lakh)	Excess (+) Saving (-)	
	2012	President, Vi Territories	ce-President/Govern	or/Administrator of Union			
	03	Governor / Administrator of Union Territories					
	101	Emoluments a Union Territo		Governor/Administrator of			
Nor	Plan						
5.	001	Emoluments a	and Allowances of H.F	E. the Governor [GS]			
		O	22.56	22.56	10.86	(-) 11.70	
	2012	President, Vi Territories	ce-President/Govern	or/Administrator of Union			
	03	Governor / Ac	dministrator of Union	Territories			
	105	Medical Facil	ities				
Nor	Plan						
6.	001	Surgeon to the	e Governor [GS]				
		0	53.71	53.71	37.13	(-) 16.58	
	2012	President, Vi Territories	ce-President/Govern	or/Administrator of Union			
	03	Governor / Ac	dministrator of Union	Territories			
	103	Household Establishment					
Nor	Plan						
7.	002	Maintenance	of Furnishing of Office	ial Residences [GS]			
		0	22.19	22.19	8.81	(-) 13.38	

Appropriation No. 2 GOVERNOR'S SECRETARIAT

Head		Total appropriation	Actual expenditure (₹ in lakh)	Excess (+) Saving (-)		
2012	President, Vice-President/C Territories	Governor/Administrator of Uni	ion			
03	Governor / Administrator of Union Territories					
103	Household Establishment					
Non Plan						
8. 001	Governor's (Household) Sec	retariat [GS]				
	O 3,90.91	3,90.91	3,35.20	(-) 55.71		

Reasons for saving in the above cases have not been intimated (July 2015). Similar saving occurred in the sub-heads at Sl. No. 7 since 2011-2012 and at Sl. No. 8 since 2012-2013 and Sl. No. 6 during 2013-2014.

8

Grant No. 3 COUNCIL OF MINISTERS (All Voted)

Section and Major Head		l grant	Actual expenditure	Excess (+) Saving (-)
REVENUE - Major Head 2013 Council of Minister	·s		(₹ in thousand)	
Voted - Original Supplementary Amount surrendered during the year (31 March 2015)	17,19,01	25,19,02	18,98,14	(-) 6,20,88 Nil

Notes and Comments -

Revenue (Voted)

- (i) In view of overall saving of ₹ 6,20.88 lakh in the grant (24.65 per cent of total saving), supplementary provision of ₹ 8,00.01 lakh obtained in March 2015 proved to be unjustified.
- (ii) No portion of saving of ₹ 6,20.88 lakh was surrendered by the department during the year. Similar saving was also noticed in the grant during the last five years as under:

	Savin	g
Year	Amount (₹in lakh)	Percentage
2013-2014	2,20.07	13.48
2012-2013	2,95.48	22.91
2011-2012	3,10.01	34.98
2010-2011	1,94.35	31.70
2009-2010	1,54.64	26.59

(iii) Saving occurred mainly under:

Head		Total grant	Actual expenditure	Excess (+) Saving (-)			
2013	Council of Ministers		(₹ in lakh)				
00							
105	Discretionary Grant by Ministers						
Non Plan							
1. 001	01 Contribution by Chief Minister [CE]						
1	O 5,90.00	12 00 00	11 00 00	() 2 00 00			
	8,00.00	13,90.00	11,90.00	(-) 2,00.00			

Augmentation of fund through supplementary provision obtained in March 2015 was stated to be required for discretionary grants and establishment charges. Reasons for saving have not been intimated (July 2015).

Grant No. 3 COUNCIL OF MINISTERS

1	Head			Total grant	Actual expenditure (₹ in lakh)	Excess (+) Saving (-)
	2013	Council of M	Ministers			
	00					
	108	Tour Expens	ses			
Non	Plan					
2.	001	Tour Expens	ses [CE]			
		О	2,50.00	2,50.00	60.78	(-) 1,89.22
	800	Other Expen	nditure			
Non	Plan					
3.	001	Other Expen	nditure [CE]			
		О	4,22.55	4,22.55	1,36.98	(-) 2,85.57

Reasons for saving in the above cases have not been intimated (July 2015). Similar saving was noticed in the sub-head at Sl. No. 2 since 2011-2012 and in the sub-head at Sl. No. 3 since 2007-2008.

(iv) Saving mentioned above was partly counter-balanced by excess as under:

Head		Total grant	Actual expenditure	Excess (+) Saving (-)
			(₹ in lakh)	
2013	Council of Ministers			
00				
104	Entertainment and Hospitality Exp	enses		
Non Plan				
4. 001	Entertainment of Dignitaries [IC]			
	O 1,51.80	1,51.80	2,12.87	+61.07

Reasons for excess have not been intimated (July 2015). Similar excess was also noticed in the sub-head since 2012-2013.

Grant No. 4 AGRICULTURAL MARKETING (All Voted)

Section and Major Head	Total grant	Actual expenditure	Excess (+) Saving (-)
		(₹ in thousand)	
REVENUE -			
Major Head			
2401 Crop Husbandry			
2408 Food, Storage and Warehousing			
2435 Other Agricultural Programme	S		
3451 Secretariat-Economic Services			
Voted - Original Supplementary Amount surrendered during the year (31 March 2015) 55,10,63	55,10,63	50,02,37	(-) 5,08,26 Nil

CAPITAL -

Major Head

4401 Capital Outlay on Crop Husbandry

4435 Capital Outlay on other Agricultural Programmes

6435 Loans for other Agricultural Programmes

Voted -

Original	1,90,00,00	2,00,00,00	82,99,75	(-) 1,17,00,25
Supplementary	10,00,00	, , ,	, ,	() , .,,
Amount surrendered du	ring			Nil
the year (31 March 201	5)			

Notes and Comments -

Revenue (Voted)

- (i) The grant closed with a saving of ₹ 5,08.26 lakh (9.22 per cent of budget provision). No part of saving of ₹ 5,08.26 lakh was surrendered by the department during the year.
- (ii) Similar saving of $\stackrel{?}{\stackrel{\checkmark}{=}}$ 14,91.00 lakh and $\stackrel{?}{\stackrel{\checkmark}{=}}$ 43,59.27 lakh was noticed in the grant during 2012-2013 and 2013-2014 respectively.

Grant No. 4 AGRICULTURAL MARKETING

(iii) Saving occurred mainly under:

		(III) Saviii	ig occurred manny uni	der .			
	Head			Total grant	Actual expenditure (₹ in lakh)	Excess (+) Saving (-)	
	2408	Food,Stora	age and Warehousin	g			
	02	Storage an	d Warehousing				
	001	Direction a	and Administration				
Nor	ı Plan						
1.	002	Scheme for [AM]	r Processing and Prese	ervation of Fruits and Vegetable	es		
		O	3,49.23	3,49.23	2,40.83	(-) 1,08.40	
Nor 2.	01 101 1 Plan	Marketing Marketing	Department [AM]		9.09.45	() 2 90 20	
		O	10,88.84	10,88.84	8,08.45	(-) 2,80.39	
	00	Crop Hush Other Expe					
	Plan	STATE PL	LAN (ANNUAL PLA	AN & XII TH PLAN)			
3.	3. SP009 Additional Central Assistance Scheme under Rastriya Krishi Vikash Yojana (Central Share) (RKVY) [AM]						
		0	15,00.00	15,00.00	6,11.26	(-) 8,88.74	
		Reasons for	r saving in the above	e sub-heads have not been intin	nated (July 2015). Si	milar saving was	

Reasons for saving in the above sub-heads have not been intimated (July 2015). Similar saving was observed in sub-head at Sl. No. 1 since 2013-2014, in the sub-head at Sl. No. 2 since 2012-2013 and in the sub-head at Sl. No. 3 since 2011-2012.

Grant No. 4 AGRICULTURAL MARKETING

(iv) Saving mentioned above was partly counter-balanced by excess as under:

Head			Total grant	Actual expenditure (₹ in lakh)	Excess (+) Saving (-)
2408	Food, Storage	e and Warehous	ing		
02	Storage and W	Varehousing			
800	Other Expend	iture			
Plan	n STATE PLAN (ANNUAL PLAN & XII TH PLAN)				
4. SP011	1 Strengthening and Supervision of Cold Storages [AM]				
	O	60.00	60.00	10,66.04	+10,06.04

Reasons for excess have not been intimated (July 2015).

Capital (Voted)

- (i) In view of overall saving of $\ref{1,17,00.25}$ lakh (58.50 per cent of total saving) in the grant, supplementary provision of $\ref{1,17,00.25}$ lakh obtained in March 2015 proved to be unjustified. No portion of saving of $\ref{1,17,00.25}$ lakh was surrendered by the department during the year.
- (ii) Similar saving of $\stackrel{?}{\stackrel{?}{$\sim}}$ 83,46.64 lakh and $\stackrel{?}{\stackrel{?}{$\sim}}$ 73,04.26 lakh was noticed in the grant during 2012-2013 and 2013-2014 respectively.
- (iii) Saving occurred mainly under:

Head			Total grant	Actual expenditure (₹ in lakh)	Excess (+) Saving (-)			
4435	Capital Ou	Capital Outlay on other Agricultural Programmes						
01	Marketing	and Quality Control						
101	Marketing facilities							
Plan	STATE PI	LAN (ANNUAL PLA	N & XII TH PLAN)					
5. SP007		ural Facilities for Agric F (RIDF) [AM]	cultural Marketing Programme					
	O	60,00.00	60,00.00	••	(-) 60,00.00			
789	Special component plan for SC							
Plan	n STATE PLAN (ANNUAL PLAN & XII TH PLAN)							
6. SP004	14 Infrastructural Facilities for Agricultural Marketing Programme under RIDF (RIDF) [AM]							
	O	30,00.00	30,00.00	••	(-) 30,00.00			

Grant No. 4 AGRICULTURAL MARKETING

Head			Total grant	Actual expenditure (₹ in lakh)	Excess (+) Saving (-)
796	Tribal Area	as Sub-Plan			
Plan	STATE PI	LAN (ANNUAL P	LAN & XII TH PLAN)		
7. SP005		ural Facilities for Ag F (RIDF) [AM]	gricultural Marketing Programme		
	О	10,00.00	10,00.00	••	(-) 10,00.00
	Reasons for 2015).	or non-utilisation of	entire budgeted fund in the above	e cases have not bee	en intimated (July
4401	Capital O	utlay on Crop Hus	bandry		
00					
104	Agricultura	al Farms			
Pla	n STATE l	PLAN (ANNUAL I	PLAN & XII TH PLAN)		
8. SP003	Schemes	under RKVY(Centr	ral Share) (RKVY) [AM]		
	O	85,00.00	85,00.00	69,27.59	(-) 15,72.41
4435	Capital O	utlay on other Agr	icultural Programmes		
01	Marketing	and Quality Contro	ol .		
101	Marketing	facilities			
Plan	STATE PI	LAN (ANNUAL P	LAN & XII TH PLAN)		
9. SP005	Developm	nent of Regulated N	/larkets [AM]		
	O	2,75.00	2,75.00	1,83.96	(-) 91.04
	Reasons for saving in the above sub-heads have not been intimated (July 2015). Similar saving was noticed in the sub-head at Sl. No. 8 since 2009-2010 and in the sub-head at Sl. No. 9 since 2012-2013.				

Grant No. 5 AGRICULTURE (All Voted)

Section and Major Head **Total grant** Actual Excess (+) expenditure Saving (-) (₹ in thousand) **REVENUE -Major Head** Social Security and Welfare 2235 2236 Nutrition **Crop Husbandry** 2401 **Soil and Water Conservation** 2402 **Agricultural Research and Education** 2415 **Hill Areas** 2551 **Secretariat-Economic Services** 3451 Voted -Original 10,20,43,18 8,13,06,26 (-) 2,07,36,92 Supplementary Amount surrendered during 1,10,48,22 the year (31 March 2015)

CAPITAL -

Major Head

4401 Capital Outlay on Crop Husbandry

4415 Capital Outlay on Agricultural Research and Education

Voted -

Original	7,28,00,00	7,28,00,00	4,42,80,37	(-) 2,85,19,63
Supplementary	. ∫			
Amount surrendered during	5			2,57,21,90
the year (31 March 2015)				, , ,

Notes and Comments -

Revenue (Voted)

- (i) The grant closed with a saving of ₹ 2,07,36.92 lakh (20.32 per cent of the total budget provision).
- (ii) Out of total saving of ₹ 2,07,36.92 lakh in the grant, surrender of ₹ 1,10,48.22 lakh proved to be insufficient.
- (iii) Similar saving of ₹ 4,09,35.34 lakh was noticed in the grant during the year 2013-2014.

(iv) Saving occurred mainly under:

Head Total grant Actual Excess (+) expenditure Saving (-) (₹ in lakh)

2402 Soil and Water Conservation

00

102 Soil Conservation

Plan STATE PLAN (ANNUAL PLAN & XII TH PLAN)

1. SP014 Implementation of Integrated Watershed Management Programme (IWMP) (State Share 90:10)

O
$$10,00.00$$
 R $(-)6,02.19$ 3,97.81 3,97.81 ...

No specific reasons for surrender based on actual expenditure in the above sub-head have been intimated (July 2015).

2401 Crop Husbandry

00

109 Extension and Farmer's Training

Plan STATE PLAN (ANNUAL PLAN & XII TH PLAN)

 SP031 Additional Central Assistance Scheme under Stream-II of Rashtriya Krishi Bikash Yojana [AG]

Reasons for reduction of fund through re-appropriation/surrender and final excess have not been intimated (July 2015).

2235 Social Security and Welfare

60 Other Social Security and Welfare Programmes

102 Pensions under Social Security Schemes

Non Plan

3. 002 Grant of Old-Age Pension to Marginal Farmers, Sharecroppers and Agricultural Labourers [AG]

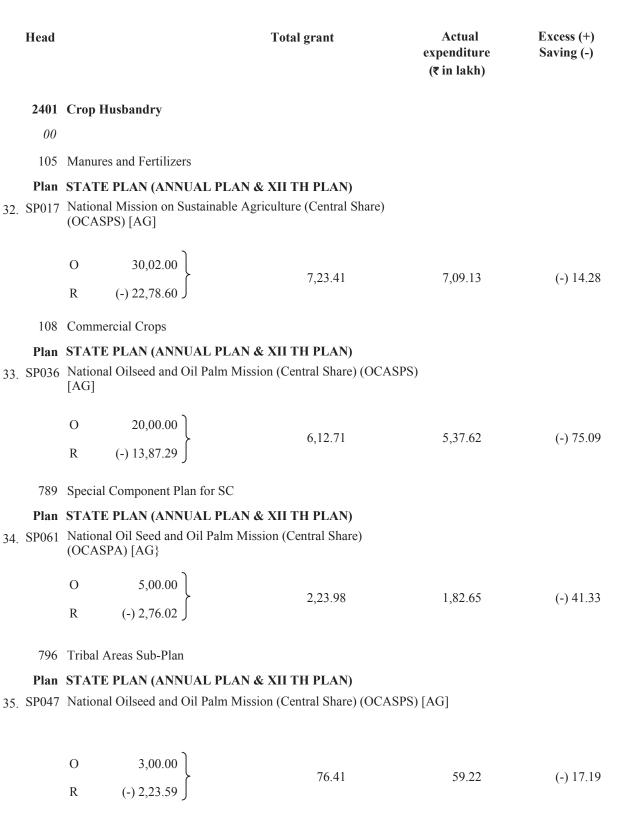
O 61,72.88 56,94.31 (-) 4,78.58

1	Head	Total grant		Actual expenditure	Excess (+) Saving (-)	
				(₹ in lakh)		
	2401	Crop Husbandry				
	00					
	001	Direction and Administration				
Non	Plan					
4.	001	Direction [AG]				
		O 26,95.43	26,95.43	19,02.84	(-) 7,92.59	
5.	002	Superintendence [AG]				
		O 32,99.10	32,99.10	27,52.13	(-) 5,46.97	
6.	003	Strengthening of the Directorate Agricultural Extension and Adm				
		O 6,71.54	6,71.54	5,08.26	(-) 1,63.28	
7.	005	World Bank Project on Agricultur of Agricultural Extension and Re		ent		
		O 1,35,64.74	1,35,64.74	85,14.46	(-) 50,50.28	
	103	Seeds				
Non	Plan					
8.	001	Establishment of Seed Farms and Seed Stores including Seed Certification Agencies [AG]				
		O 4,51.93	4,51.93	3,34.07	(-) 1,17.86	
9.	002	Establishment of Jute Seed Mult Goaltore [AG]	iplication Farms at Bhajanghat	and		
		O 8,54.16	8,54.16	4,29.64	(-) 4,24.52	
		Agricultural Farms				
	Plan	D				
10.	001	Experimental Farms [AG]				
		O 81,57.32	81,57.32	62,14.32	(-) 19,43.00	
	105	Manures and Fertilizers				
Non	Plan	NON - PLAN (DEVELOPMEN	NTAL)			
11. N	ID001	Distribution of Chemical Fertilis	sers [AG]			
Non	Plan	O 1,33.68	1,33.68	24.11	(-) 1,09.57	
12.		Extension of Soil Testing Services and Laboratories in West Bengal [AG]				
		O 4,45.92	4,45.92	2,88.77	(-) 1,57.15	
	107	Plant Protection				
Non	Plan					
13.		Plant Protection including Contr Quality Control of Pesticides [A				
		O 10,52.61	10,52.61	9,03.34	(-) 1,49.27	
		,	17	- ,	() ,	

-	Head	Total grant		Actual expenditure (₹ in lakh)	Excess (+) Saving (-)	
	108	Commercial Cro	pps		(\ III Iakii)	
Nor	ı Plan					
14.	003	Jute Developme	ent [AG]			
		O 3,7	76.14	3,76.14	2,56.81	(-) 1,19.33
15.	013	Sisal Plantation	Scheme Operation and Ma	nagement [AG]		
		O 2,7	72.92	2,72.92	1,50.30	(-) 1,22.62
16.	037	National Oil see	ed and Oil Palm Mission [A	G]		
		O 3,6	61.50	3,61.50	18.73	(-) 3,42.77
	109	Extension and F	Farmer's Training			
Nor	ı Plan					
17.	004	Intensive Agricu	ultural Programme [AG]			
		O 8,3	30.64	8,30.64	5,29.35	(-) 3,01.29
18.	006	Agricultural Tra	aining Centres Including Fa	rmer's Training [AG]		
		O 9,6	65.19	9,65.19	6,82.79	(-) 2,82.40
	111	Agricultural Eco	onomics and Statistics			
Nor	ı Plan					
19.	004	Farm Managem	ent Studies [AG]			
		O 3,7	70.49	3,70.49	2,02.34	(-) 1,68.15
20.	005	Collection of Ag	gricultural Statistics (Plot to	Plot Survey) [AG]		
		O 2,3	32.21	2,32.21	1,31.06	(-) 1,01.15
21.	006	Improvement ar West Bengal [A	nd Extension of Collection (G]	of Meteorological Data	in	
		ŕ	13.02	3,13.02	1,98.17	(-) 1,14.85
22.	008		gricultural Extension and Roonitoring and Evaluation C			
		O 4,2	23.05	4,23.05	2,27.43	(-) 1,95.62
	113	Agricultural Eng	gineering			
	Plan	STATE PLAN	(ANNUAL PLAN & XII	ΓH PLAN)		
23.	SP006		on on Agriculture Extension (OCASPS) [AG]	and Technology		
		O 28,0	00.00	28,00.00	9,34.49	(-) 18,65.51
	2402	Soil and Water	Conservation			
	00					
N.	102	Soil Conservation	on			
24.	1 Plan 003	Soil Conservation	on Works on Waste Lands a	and Agricultural Lands		
21.	003	on Watershed B	Basis [AG]	_	1 26 29	() 1 60 20
25.	010	· ·	86.67 ension for Soil Conservation	5,86.67 n Work as Waste Lands	4,26.38	(-) 1,60.29
20.	010	and Agricultura	l Land on Watershed Basis	in Plains and Hills [AG	i]	
		O 6,8	88.54	6,88.54 18	4,45.71	(-) 2,42.83

	Head			Total grant	Actual expenditure (₹ in lakh)	Excess (+) Saving (-)
	2415	Agricultural	Research and Educat	ion		
	01	Crop Husban	ndry			
	004	Research				
No	n Plan					
26.	001	Agricultural l	Experiments and Resear	rch [AG]		
		O 1	0,89.82	10,89.82	7,24.66	(-) 3,65.16
27.	010	Ptotato Resea	arch and Development [[AG]		
		О	1,89.84	1,89.84	••	(-) 1,89.84
	277	Education				
No	n Plan					
28.	001	Bidhan Chan	dra Krishi Viswavidyal	aya [AG]		
		O 9	0,77.03	90,77.03	81,05.30	(-) 9,71.73
29.	002	Small Works	hop Scheme in Develop	oment Blocks [AG]		
		O	1,26.87	1,26.87	24.26	(-) 1,02.61
				neads at Sl. Nos. 3 to 26 ard in the Sl. No. 27 have no		
	2401	Crop Husbar	ndry			
	00	-	·			
	109	Extension and	d Farmer's Training			
			.N (ANNUAL PLAN &	& XII TH PLAN)		
30.				me for Extension Reforms	[AG]	
		O	1,00.00			
		R (-)	1,00.00		••	••
	789	Special Comp	ponent Plan for SC			
	Plan	STATE PLA	N (ANNUAL PLAN &	& XII TH PLAN)		
31.	SP045	Bio-Village I	Demonstration Camp [A	ΔG]		
		O	1,00.00			
		R (-)	1,00.00	••	••	••
		K (-)	1,00.00			

Reasons for surrender of entire budgeted fund in the above sub-heads have not been intimated (July 2015).



Reasons for withdrawal of fund by way of re-appropriation / surrender and final saving in the above cases have not been intimated (July 2015).

(v) Saving mentioned above was partly counter-balanced by excess mainly under: Actual Excess (+) Head **Total grant** expenditure Saving (-) (₹ in lakh) 2401 Crop Husbandry 00 108 Commercial Crops Plan STATE PLAN (ANNUAL PLAN & XII TH PLAN) 36. SP035 National Food Security Mission (Central Share) (OCASPS) [AG] O 39,14.08 39,14.08 R 2401 Crop Husbandry 00 789 Special Component Plan for SC Plan STATE PLAN (ANNUAL PLAN & XII TH PLAN) 37 SP060 National Food Security Mission (Central Share) (OCASPS) [AG] O 12,86.32 12,86.32 R Reasons for enhancement of fund by way of re-appropriation in the above sub-heads have not been intimated (July 2015). 2415 Agricultural Research and Education 01 Crop Husbandry 004 Research Non Plan 008 Assistance to Research Projects Adopted by Adaptive Research 38. Council [AG] 13.34 1,35.22 0 13.34 +1,21.88Reasons for excess in the above sub-head have not been intimated (July 2015).

Head	Total grant	Actual expenditure (₹ in lakh)	Excess (+) Saving (-)
2401	Crop Husbandry		
00			
111	Agricultural Economics and Statistics		
Plan	STATE PLAN (ANNUAL PLAN & XII TH PLA	N)	
39. SP014	Improvement of Agricultural Statistics (IAS) (Centre (OCASPS) [AG]	al Share)	
		2,16.73	+2,16.73
113	Agricultural Engineering		
Plan	CENTRAL SECTOR (NEW SCHEMES)		
40. CN003	Sub-Mission on Agricultural Mechanization (SMAN [AG]	M) (OCASPS)	
	[AO]	2,43.83	+2,43.83
Plan	STATE PLAN (ANNUAL PLAN & XII TH PLA	N)	
41. SP005	National Mission on Agriculture Extension and Technology (State		
	•	1,03.83	+1,03.83
789	Special Component Plan for SC		
Plan	CENTRAL SECTOR (NEW SCHEMES)		
42. CN001	Special Programme for Food Grain Production	1,04.76	+1,04.76
Dlan	STATE PLAN (ANNUAL PLAN & XII TH PLA	•	1,04.70
	National Mission on Agriculture Extension and Tec (Central Share) (OCASPS) [AG]	*	
		2,79.13	+2,79.13
2402	Soil and Water Conservation		
00			
102	Soil Conservation		
Plan	STATE PLAN (ANNUAL PLAN & XII TH PLA	N)	
44. SP023	Integrated Watershed Management Programme (IW Share)		
	•	. 21,43.92	+21,43.92
789	Special Component Plan for SC		
	STATE PLAN (ANNUAL PLAN & XII TH PLA	*	
45. SP005	Integrated Watershed Management Programme (IW Share) (OCASPS) [AG]	5 94 94	+5,94.94
	•		-, !

Capital (Voted)

- (i) The grant closed with a saving of ₹2,85,19.63 lakh (39.18 per cent of budget provision).
- (ii) Out of total saving of $\stackrel{?}{\checkmark}$ 2,85,19.63 lakh in the grant, an amount of $\stackrel{?}{\checkmark}$ 2,57,21.90 was surrendered by the department during the year.
- (iii)Similar saving was noticed in the grant during the last five years is given below:

	S	aving
Year	Amount (₹ in lakh)	Percentage
2013-2014	1,84,08.88	43.82
2012-2013	1,68,88.89	91.66
2011-2012	1,05,17.92	91.25
2010-2011	62,39.86	78.24
2009-2010	75,66.62	93.29

(iv) Saving occurred mainly under:

Head	Total grant	Actual	Excess (+)
		expenditure	Saving (-)
		(₹ in lakh)	

4401 Capital Outlay on Crop Husbandry

00

789 Special Component Plan for SC

Plan STATE PLAN (ANNUAL PLAN & XII TH PLAN)

46. SP001 Infrastructural Facilities on Agricultural Programmes under RIDF [AG]

796 Tribal Areas Sub-Plan

Plan STATE PLAN (ANNUAL PLAN & XII TH PLAN)

47. SP001 Infrastructural Facilities on Agricultural Programmes under RIDF [AG]

800 Other Expenditure

Plan STATE PLAN (ANNUAL PLAN & XII TH PLAN)

48. SP007 Infrastructural Facilities on Agricultural Programmes under RIDF [AG]

No specific reasons for surrender based on actual expenditure in the above sub-heads have been intimated (July 2015).

Head		Total grant	Actual expenditure (₹ in lakh)	Excess (+) Saving (-)
4401	Capital Outlay on Crop Husbandry			
00				
104	Agricultural Farms			
	STATE PLAN (ANNUAL PLAN & S Schemes under RKVY (RKVY) [AG] O 1,20,00.00 R (-) 11,07.73	XII TH PLAN) 1,08,92.28	85,61.04	(-) 23,31.23
Plan	Other Expenditure STATE PLAN (ANNUAL PLAN & 2) Construction of Office Buildings in Di O 20,00.00 R (-) 5,27.14	*	9,88.75	(-) 4,84.11
4415	Capital Outlay on Agricultural Rese	arch and Education		
01	Crop Husbandry			
004	Research			
Plan	STATE PLAN (ANNUAL PLAN & 2	XII TH PLAN)		
51. SP002	Development of Commodity Research	Station [AG]		
	O 2,80.00 R (-) 1,85.27	94.73	24.25	(-) 70.48

Reasons for withdrawal of fund by way of re-appropriation / surrender and final saving in the above cases have not been intimated (July 2015).

(v) Excess occurred mainly under:

Head	Total grant	Actual expenditure (₹ in lakh)	Excess (+) Saving (-)
4415	Capital Outlay on Agricultural Research and Education		
01	Crop Husbandry		
277	Education		
Plan	STATE PLAN (ANNUAL PLAN & XII TH PLAN)		
52. SP001	Other Schemes Costing ₹ 1 Crore and less		

Reasons for incurring expenditure without budget provision in the above sub-head have not been intimated (July 2015). This attracts the criteria of New Services.

1,04.61

+1,04.61

25

Section and Major Head			Total grant or appropriation	Actual expenditure (₹ in thousand)	Excess (+) Saving (-)
REVE	NUE -				
Major					
2049	Interest Payments				
2235	Social Security an	d Welfare			
2401	Crop Husbandry				
2403	Animal Husbandr	'y			
2404	Dairy Developmen	nt			
2415	Agricultural Rese	arch and Edu	cation		
2515	Other Rural Deve	lopment Prog	grammes		
2551	Hill Areas				
3451	Secretariat-Econo	omic Services			
Voted -	_				
Origi		5,58,00	8,25,80,29	5,91,20,49	(-) 2,34,59,80
the y	unt surrendered during ear (31 March 2015)				Nil
Charge Orig		5,00	5,00	1,98	(-) 3,02
Amo	polementary ount surrendered during year (31 March 2015)	 J			Nil
CAPITAL - Major Head 4403 Capital Outlay on Animal Husbandry					
	Capital Outlay on				
4404 6003	Internal Debt of the	·	•		
6003	internal Debt of the	ne State Gove	i iiiiciit		
Voted original		76,75,00	76,75,00	23,09,00	(-) 53,66,00
Amo	lementary unt surrendered during ear (31 March 2015)	∫		.,,	Nil
Charge		- ca)			
Orig		5,00	5,00	4,80	(-) 20
Amo	polementary ount surrendered during year (31 March 2015)	 J			Nil

Notes and Comments -

Revenue (Voted)

- (i) As the expenditure was less than original grant, supplementary provision of ₹ 5,58.00 lakh proved to be injudicious.
- (ii) No portion of saving of ₹ 2,34,59.80 lakh (28.41 per cent of total budget provision) was surrendered by the department during the year.

(iii) Similar saving and non-surrender was observed in the grant during the last five years as under:

Saving

	Saving		
Year	Amount	Percentage	
	(₹in lakh)		
2013-2014	2,40,80.31	32.94	
2012-2013	1,79,06.08	25.00	
2011-2012	1,18,06.93	20.35	
2010-2011	51,07.09	9.83	
2009-2010	32,56.77	7.21	

(iv) Saving oc	ecurred mainly under:				
Head			Total grant	Actual expenditure (₹ in lakh)	Excess (+) Saving (-)	
2403	Animal Hus	sbandry				
Non Plan		Services and Animal He				
1. 032		vestock Management Pro			() 00 00	
	O	90.00	90.00		(-) 90.00	
Plan	STATE PL	AN (ANNUAL PLAN	& XII TH PLAN)			
2. SP030	National Liv (OCASPS) [vestock Management Pro[AD]	ogramme (State Share)			
	O	5,00.00	5,00.00		(-) 5,00.00	
2404	Dairy Devel	lopment				
00						
102	Dairy Devel	opment Projects				
Plan	STATE PL	AN (ANNUAL PLAN	& XII TH PLAN)			
			nt (State Share) (OCASPS)		
	O	1,00.00	1,00.00	••	(-) 1,00.00	
191	Assistance to	o Co-operatives and Oth	ner Bodies			
Plan	STATE PL	AN (ANNUAL PLAN	& XII TH PLAN)			
4. SP002	West Benga	l Dairy & Poultry Deve	lopment Corporation [AD]			
	O	1,00.00	1,00.00	••	(-) 1,00.00	
	Reasons for non-utilisation of entire budgeted fund in the above cases have not been intimated (July 2015).					
2401	Crop Husba	andry				
00						
800	Other Exper	nditure				
Plan	STATE PL	AN (ANNUAL PLAN	& XII TH PLAN)			
5. SP010		Central Assistance Schen	me under Rastriya Krishi V	Vikash		
		7	1 00 00 00	77.62.02	() 22 27 07	

1,00,00.00

1,00,00.00

77,62.03

(-) 22,37.97

	Head		Total grant	Actual expenditure (₹ in lakh)	Excess (+) Saving (-)
	2403	Animal Husbandry			
	00				
	001	Direction and Administration			
No	n Plan				
6.	002	Veterinary Services [AD]			
		O 11,66.77	11,66.77	9,49.41	(-) 2,17.36
7.	006	Common Services at Haringhata-Ka Directorate of Animal Husbandry [A			
		O 6,59.08	6,59.08	4,19.55	(-) 2,39.53
	101	Veterinary Services and Animal Hea	alth		
No	n Plan				
8.	001	Glanders and Other Establishment [A	AD]		
		O 7,86.05	7,86.05	5,29.58	(-) 2,56.47
9.	002	Veterinary Hospitals [AD]			
		O 29,29.47	29,29.47	23,37.52	(-) 5,91.95
10.	004	Rinderpest Eradication Scheme [AD)]		
		O 7,02.17	7,02.17	4,38.02	(-) 2,64.15
11.	005	Central Medical Stores [AD]			
		O 3,94.74	3,94.74	2,59.27	(-) 1,35.47
12.	006	Aid Centres and Clinics [AD]			
		O 19,49.43	19,49.43	14,46.03	(-) 5,03.40
13.	007	Tuberculosis Control Scheme [AD]			
		O 2,91.17	2,91.17	1,80.45	(-) 1,10.72
14.	008	Establishment of Clinical and Invest Districts Headquarters [AD]	igation Laboratories at each	l	
		O 3,90.76	3,90.76	3,01.29	(-) 89.47
		STATE PLAN (ANNUAL PLAN &	· ·		
15.	SP029	National Livestock Health and Disea Share) (OCASPS) [AD]	ase Control Programme (Ce	ntral	
16.	SP031	O 35,00.00 National Livestock Management Pro (OCASPS) [AD]	35,00.00 ogramme (Central Share)	18,86.15	(-) 16,13.85
		O 60,00.00	60,00.00	20,67.65	(-) 39,32.35
	102	Cattle and Buffalo Development	,	,	,
No	n Plan	Cuttie una Buriare Beveropment			
17.		Cattle Development Scheme [AD]			
1/.	001	O 28,40.56	28,40.56	21,11.97	(-) 7,28.59
18.	002	State Livestock Farm [AD] O 14,15.07	14,15.07	8,54.21	(-) 7,28.39 (-) 5,60.86
		11,10.07	- :,****	J,C1	() = ,00.00

1	Head			Total grant	Actual expenditure (₹ in lakh)	Excess (+) Saving (-)
19.	003	Intensive Ca	ttle Development Project	t [AD]		
		О	40,96.98	40,96.98	30,96.69	(-) 10,00.29
20.	007		o Small/Marginal Farme of Cross-bred Heifer [AI	rs and Agricultural Laboure D]	rs	
		O	7,02.02	7,02.02	4,26.88	(-) 2,75.14
	103	Poultry Dev	elopment			
Non	Plan					
21.	001	Poultry Dev	elopment Schemes [AD]			
		O	10,28.86	10,28.86	7,90.85	(-) 2,38.01
	105	Piggery Dev	velopment			
Non	Plan					
22.	002		g Station cum Bacon Fac	ctory [AD]		
		О	1,84.03	1,84.03	84.62	(-) 99.41
	107	Fodder and	Feed Development			
Non	Plan					
23.	003		ns - Haringhata-Kalyani	Complex [AD]		
	0.07		10,34.18	10,34.18	5,47.56	(-) 4,86.62
24.	007		e of Salboni Fodder Farn		2.16.71	() 1 22 25
		0	3,48.98	3,48.98	2,16.71	(-) 1,32.27
		Extension as	nd Training			
	Plan	Establishma	ent of Training Institution	for Training of Veterinary		
25.	001	Personnel [A		Tion Training of Veterinary		
		O	2,60.74	2,60.74	1,54.44	(-) 1,06.30
	789	Special Con	nponent Plan for SC			
Non	Plan					
26.	002	Additional V	Veterinary Dispensaries [[AD]		
			14,75.94	14,75.94	11,64.55	(-) 3,11.39
27.	003	Castes [AD]	I	Development of Scheduled		
		0	2,17.00	2,17.00	91.37	(-) 1,25.63
	796	Tribal Areas	s Sub-Plan			
	Plan					
28.	001		nary Aid Centres [AD]			
	000	O Other Eynen	1,95.56	1,95.56	1,12.12	(-) 83.44
Non	800 Plan	Other Expen	unure			
29.	001		ary Dispensaries [AD] 6,07.24	16,07.24	12,59.47	(-) 3,47.77

	Head			Total grant	Actual expenditure (₹ in lakh)	Excess (+) Saving (-)
30.	005		e of Assets Created through er I. T. D. P. [AD]	the Scheme on Veterinary		
		O	6,02.92	6,02.92	4,50.55	(-) 1,52.37
	2404	Dairy Deve	lopment			
	00					
	102	Dairy Devel	lopment Projects			
			AN (ANNUAL PLAN & X	· · · · · · · · · · · · · · · · · · ·		
31.	SP004	National Pla [AD]	an for Dairy Development (Central Share) (OCASPS)		
		O	15,00.00	15,00.00	51.96	(-) 14,48.04
	192	Greater Calo	cutta Milk Supply Scheme			
Nor	ı Plan					
32.	001	Administrat	ion [AD]			
		О	14,60.21	14,60.21	8,57.46	(-) 6,02.75
33.	002	Procuremen	t [AD]			
			60,27.96	60,27.96	50,96.24	(-) 9,31.72
34.	003	Processing [-			
25	004	O Distribution	28,61.74	28,61.74	18,55.25	(-) 10,06.49
35.	004		25,24.97	25,24.97	17,43.46	(-) 7,81.51
	193		Iilk Supply Scheme	23,24.91	17,43.40	(-) 7,01.31
	175	Dargapar III	in Supply Seneme			
Nor	n Plan					
36.	001	Administrat	ion [AD]			
		O	2,09.55	2,09.55	97.93	(-) 1,11.62
37.	002	Procuremen				
20	002	O Processing [1,44.81	1,44.81	21.37	(-) 1,23.44
38.	003	Processing [O		2 02 47	1 11 04	()10052
		U	2,92.47	2,92.47	1,11.94	(-) 1,80.53

	Head			Total grant	Actual expenditure (₹ in lakh)	Excess (+) Saving (-)	
	194	Burdwan M	ilk Supply Scheme		((in min)		
No	n Plan						
39.	002	Procuremen	nt [AD]				
		О	1,00.61	1,00.61	7.43	(-) 93.18	
40.	003	Processing	[AD]			. ,	
		О	1,39.86	1,39.86	57.70	(-) 82.16	
	2415	Agricultur	al Research and Educat	tion			
	03	Animal Hus	sbandry				
	004	Research					
No	n Plan						
41.	001		of Vaccine for BQHS Pory Research Organisation	oultry Disease and Develop n [AD]	ment		
		O	1,99.31	1,99.31	1,16.30	(-) 83.01	
42.	002	Central Liv	estock Research-cum-Br	eeding Station [AD]			
		O	3,45.42	3,45.42	2,21.48	(-) 1,23.94	
43.	003		Improvement of Milk Production by Cross Breeding Dairy Cattle at Haringhata (ICAR Project) [AD]				
		O	2,95.67	2,95.67	1,69.43	(-) 1,26.24	
	2515	Other Rur	al Development Progra	mmes			
	00						
	102	Community	Development				
No	n Plan						
44.	012	Block Estal	blishment for A. R. D. De	epartment [AD]			
		O					

Head		Total grant	Actual expenditure (₹ in lakh)	Excess (+) Saving (-)		
2551	Hill Areas					
60	Other Hill Areas					
191	Assistance to Darjeeling Gorkha Autonomous Hill Council					
Plan	STATE PLAN (ANNUAL PLA	N & XII TH PLAN)				
45. SP027	27 Animal Resources Development Sector [AD]					
	O 4,00.00	4,00.00	3,00.00	(-) 1,00.00		

Reasons for saving in the above cases have not been intimated (July 2015).

(v) Saving mentioned above was partly counter-balanced by excess mainly under :

Head			Total grant	Actual expenditure (₹ in lakh)	Excess (+) Saving (-)		
2403	Animal 1	Husbandry					
00							
800	Other Ex	Other Expenditure					
Non Plan							
46. 015	5 West Bengal University of Animal and Fishery Sciences [AD]						
	O	28,22.13	28,22.13	31,34.51	+3,12.38		

Reasons for excess have not been intimated (July 2015).

Capital (Voted)

- (i) The grant closed with a saving of ₹ 53,66.00 (69.92 per cent of budget provision).
- (ii) No portion of saving of $\stackrel{7}{\stackrel{?}{$\sim}}$ 53,66.00 lakh was surrendered by the department during the year.
- (iii) Similar saving occurred in the grant during the last five years as under :

	Saving	
Year	Amount	Percentage
	(₹ in lakh)	
2013-2014	52,29.68	68.32
2012-2013	41,37.13	74.06
2011-2012	42,50.17	69.67
2010-2011	39,01.79	72.44
2009-2010	34,63.48	80.91

		(iv) Saving	occurred mainly under :			
	Head			Total grant	Actual expenditure (₹ in lakh)	Excess (+) Saving (-)
	4403	Capital Out	lay on Animal Husban	dry		
	00					
	103	Poultry Deve	elopment			
	Plan	STATE PLA	AN (ANNUAL PLAN &	& XII TH PLAN)		
47.	SP029		of Livestock and Poult Providing Input Service	try Development Co-operative es etc. [AD]		
		O	85.00	85.00	••	(-) 85.00
	789	Special comp	ponent plan for SC			
	Plan	STATE PLA	AN (ANNUAL PLAN &	& XII TH PLAN)		
48.	SP011	Rural Infrast	ructure Development Fu	and (RIDF) (RIDF) [AD]		
		0 2	20,00.00	20,00.00	••	(-) 20,00.00
	4404	Capital Out	lay on Dairy Developm	nent		
	00					
	789	Special Com	ponent Plan for SC			
			AN (ANNUAL PLAN &	& XII TH PLAN)		
49.			Extension [AD]	,		
		О	1,00.00	1,00.00	••	(-) 1,00.00
	796	Tribal Areas	Sub-Plan			
	Plan	STATE PLA	AN (ANNUAL PLAN &	& XII TH PLAN)		
50.	SP001	Rural Dairy	Extension [AD]			
		O	1,00.00	1,00.00	••	(-) 1,00.00
		Reasons for r. 2015).	non-utilisation of entire	budgeted fund in the above c	ases have not been in	ntimated (July
	4403	Capital Out	lay on Animal Husban	dry		
	00					
	102	Cattle and B	uffalo Development			
	Plan	STATE PLA	AN (ANNUAL PLAN &	& XII TH PLAN)		
51.	SP001	Strengthenin	g of A I Center (State S	hare) [AD]		
		O	4,00.00	4,00.00	1,91.08	(-) 2,08.92
52.	SP011	Infrastructure RIDF (RIDF		Husbandry Programmes under		

15,00.00

1,18.38

(-) 13,81.62

O 15,00.00

Head			Total grant	Actual expenditure (₹ in lakh)	Excess (+) Saving (-)
796	Tribal Are	eas Sub-Plan		(\ in takii)	
Pla	n STATE P	PLAN (ANNUAL	PLAN & XII TH PLAN)		
53. SP008	Rural Infr	astructure Develop	oment Fund (RIDF) [AD]		
	O	10,00.00	10,00.00	4,17.70	(-) 5,82.30
80	0 Other Exp	enditure			
Pla	n STATE P	PLAN (ANNUAL	PLAN & XII TH PLAN)		
54. SP003	Assistance Sciences [University of Animal and Fishery		
	О	7,00.00	7,00.00	5,57.74	(-) 1,42.26
4404	Capital O	ıtlay on Dairy De	evelopment		
00					
796	Tribal Area	as Sub-Plan			
Plan	STATE PI	LAN (ANNUAL F	PLAN & XII TH PLAN)		
55. SP002	Infrastructu R.I.D.F. (R		airy Development Programme under		
	O	11,00.00	11,00.00	6,68.16	(-) 4,31.84
	Reasons for	saving in the abo	ve cases have not been intimated (Jul	y 2015).	

34

		Total grant or appropriation	Actual expenditure (₹ in thousand)	Excess (+) Saving (-)	
REVE	NUE -				
Major	Head				
2049	Interest Payments	5			
2225	Welfare of Schedu Other Backward		· · · · · · · · · · · · · · · · · · ·		
2251	Secretariat-Social	Services			
Amo		5,67,02,68 33,44,37	6,00,47,05	6,49,62,68	+49,15,63 Nil
Amo		5,00	5,00		(-) 5,00 Nil
CAPIT	TAL -				
Major					
4225 6003	Capital Outlay on	, Other Back	Scheduled Castes, kward Classes and vernment		
Voted		20.50.00			
Orig		28,50,00	28,50,00	6,99,55	(-) 21,50,45
Amo	blementary bunt surrendered during year (31 March 2015)	" J			22,34,41
Amo		5,00	5,00		(-) 5,00 Nil

Notes and Comments -

Revenue (Voted)

⁽i) Expenditure exceeded the grant by $\stackrel{?}{\overline{\checkmark}}$ 49,15.63 lakh (actual excess : $\stackrel{?}{\overline{\checkmark}}$ 49,15,63,098); the excess requires regularisation.

(ii) Excess occurred mainly under:

	Total grant	Actual	Excess (+)
Head		expenditure	Saving (-)
		(₹ in lakh)	

2251 Secretariat-Social Services

00

090 Secretariat

Non Plan

1. 019 Department of Backward Classes Welfare [SC]

Augmentation of fund of ₹ 61.08 lakh obtained in March 2015 was stated to be required for additional requirement of establishment charges. Further augmentation of fund of ₹ 8.09 lakh was made by way of re-appropriation from the sub-head at Sl No. 7. Reasons for final excess have not been intimated (July 2015).

2225 Welfare of Scheduled Castes, Scheduled Tribes, Other Backward Classes and Minorities

01 Welfare of Scheduled Castes

277 Education

Plan STATE PLAN (ANNUAL PLAN & XII TH PLAN)

2. SP016 Sikhshashree for SC students

Creation of fund by supplementary provision in March 2015 was stated to be required for introduction of a new umbrella Scholarship Scheme "SIKHSHASHREE" for SC Students of classes V to VIII replacing the exiting scheme of "Book Grant" and "Maintenance Grant". Reasons for further augmentation of fund by way of re-appropriation and final saving have not been intimated (July 2015).

Head	Total grant		Actual expenditure (₹ in lakh)	Excess (+) Saving (-)		
2225	Welfare of Scheduled Castes, Scheduled Backward Classes and Minorities	Tribes, Other				
01	Welfare of Scheduled Castes					
277	Education					
	STATE PLAN (ANNUAL PLAN & XII TH PLAN) Scheme for Development of Scheduled Castes (Central Share) (OCASPS) [SC]					
	O 1,00,00.00	1,00,00.00	2,25,96.93	+1,25,96.93		
Reasons for excess have not been intimated (July 2015). 2225 Welfare of Scheduled Castes, Scheduled Tribes, Other Backward Classes and Minorities						
01	Welfare of Scheduled Castes					
793	Special Central Assistance for Scheduled Castes Component Plan					
	CENTRAL SECTOR (NEW SCHEMES)					
4. CN001	Programme for Development of Scheduled		62.08.02	162.09.02		
02	Welfare of Scheduled Tribes		62,98.92	+62,98.92		
796	Tribal Areas Sub-Plan					
Plan	lan CENTRAL SECTOR (NEW SCHEMES)					
	Grants to West Bengal Tribal Developmen Corporation Ltd. for Minor Forest Produce	t Co-operative				
0.2	W.K of D. alamad Classes	••	1,05.55	+1,05.55		
03	Welfare of Backward Classes					
277 Diam	Education CENTER ALLY CRONGONER CHEW CO.	HEMOEG)				
	CENTRALLY SPONSORED (NEW SCHEMES) Post Matric Scholarship to OBC Students [SC]					
0. C5001	1 ost mante sensiaismp to obe students [7,37.31	+7,37.31		
			· 9= · ·= =	. ,0 , .0 1		

Reasons for incurring expenditure without budget provision in the above cases have not been intimated (July 2015).

Head	d		Total grant	Actual expenditure (₹ in lakh)	Excess (+) Saving (-)	
2225	Welfare of Scheduled Castes, Scheduled Tribes, Other Backward Classes and Minorities					
80	General					
001	Direction and Administration					
Non Plan						
7. 002	District Organ	nisation [SC]				
	O 3 R	(-) 8.09	33,04.73	35,54.74	+2,50.00	
	Withdrawal of fund by way of re-appropriation from sub-head was made for providing additional fu in the sub-head at Sl. No. 1. Reasons for final excess have not been intimated (July 2015).					
	(iii) Excess mentioned above was partly off-set by savings mainly under:					
Head			Total grant	Actual expenditure (₹ in lakh)	Excess (+) Saving (-)	

2225 Welfare of Scheduled Castes, Scheduled Tribes, Other Backward Classes and Minorities

- 01 Welfare of Scheduled Castes
- 277 Education

Plan STATE PLAN (ANNUAL PLAN & XII TH PLAN)

8. SP002 Hostel Charges [SC]

Re-appropriation of fund of ₹ 4,00.00 lakh from the sub-head at Sl. No. 9 was made for providing additional fund in the sub-head. Reasons for final saving have not been intimated (July 2015).

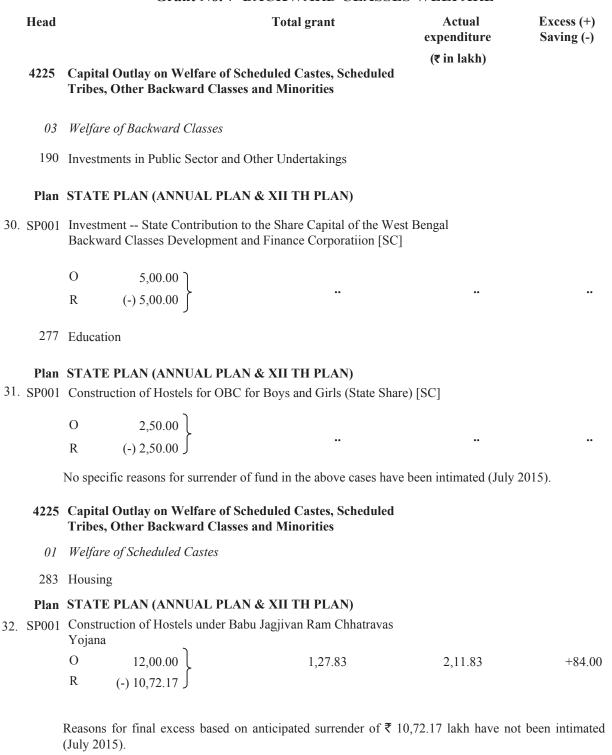
	Head	Total grant	Actual expenditure (₹ in lakh)	Excess (+) Saving (-)		
	2225	Welfare of Scheduled Castes, Scheduled Tribes, Other Backward Classes and Minorities				
	01	Welfare of Scheduled Castes				
	277	Education				
	Plan	STATE PLAN (ANNUAL PLAN & XII TH PLAN)				
9.	SP013	13 Improvement of Working Conditions of School Buildings Located in Areas Having Scheduled Castes Concentration [SC]				
		$ \begin{array}{ccc} O & 5,00.00 \\ R & (-) 4,00.00 \end{array} $		(-) 1,00.00		
	800	Reduction of fund of ₹ 4,00.00 lakh was made by way of re-appropriation against the sub-head at Sl. No. 8 Reasons for non-utilisation of residual fund have not been intimated (July 2015). Other Expenditure				
	Plan	STATE PLAN (ANNUAL PLAN & XII TH PLAN)				
10.	SP006	Promotion of Cultural Activities [SC]				
		$ \begin{array}{ccc} O & & 12,00.00 \\ R & & (-)5,00.00 \end{array} $ 7,00.00	2,23.61	(-) 4,76.39		
		Reduction of fund by way of re-appropriation was made against sub-head at Sl. No. 2. Reasons for final saving have not been intimated (July 2015).				
11.	SP012	Infrastructure Development Programme [SC]				
		O 20,00.00 R (-) 4,80.00 }	5,61.82	(-) 9,58.18		
		Re-appropriation of fund of ₹ 4,80.00 lakh from this sub-head was made for providing additional fund in the sub-head 2225-80-800-SP011. Reasons for saving of residual fund have not been intimated (July 2015).				
	2225	Welfare of Scheduled Castes, Scheduled Tribes, Other Backward Classes and Minorities				
	01	Welfare of Scheduled Castes				
N.T	277	Education				
1 No	n Plan	Pook Grants and Evamination Foos [SC]				
12.	001	Book Grants and Examination Fees [SC] O 20,50.05 20,50.05		(-) 20,50.05		
1.2	0.02		••	() 20,50.05		
13.	002	Payment of Maintenance Charges to the Students belonging to the Families Having Income not Exceeding ₹ 36000/- per annum [SC]				
		O 10,85.50 10,85.50	••	(-) 10,85.50		
	03	Welfare of Backward Classes				
		Education				
14		STATE PLAN (ANNUAL PLAN & XII TH PLAN) Construction of Central Hostels for OBCs [SC]				
1 Т.	51 002	O 2,00.00 2,00.00	**	(-) 2,00.00		

	Head	Total grant	Actual expenditure (₹ in lakh)	Excess (+) Saving (-)			
	2225	Welfare of Scheduled Castes, Scheduled Tribes, Other Backward Classes and Minorities					
	80	General					
	800	Other Expenditure					
	Plan STATE PLAN (ANNUAL PLAN & XII TH PLAN)						
15. SP010 Education - Payment of Meal Charges to Ashramites Attached to Ashram Type School Run by Education Deptt. [SC]							
		O 2,31.00 2,31.00		(-) 2,31.00			
		Reasons for non-utilisation of entire budgeted fund in 2015).	the above cases have not been	intimated (July			
	2225	5 Welfare of Scheduled Castes, Scheduled Tribes, Other Backward Classes and Minorities					
	01	Welfare of Scheduled Castes					
	277	Education					
No	n Plan						
16.	003	Hostel Charges [SC]					
	004	O 15,51.54 15,51.54 6,70.46 (-) 8,81.08					
17.	004	Scholarships to Students Reading in Post-Secordary Sta O 82 50 00 82.50.00		() 11 65 57			
18.	007	O 82,50.00 82,50.00 Maintenance of Ashram Hostels [SC]	70,84.43	(-) 11,65.57			
10.		O 21,17.50 21,17.50	3,00.11	(-) 18,17.39			
	800	Other Expenditure					
		Plan STATE PLAN (ANNUAL PLAN & XII TH PLAN)					
19.		Scheme for Giving Relief to the Victims of Atrocities [SC]					
		O 1,50.00 1,50.00	19.54	(-) 1,30.46			
	03	Welfare of Backward Classes					
	277	Education					
No	n Plan						
20.	001	1 Post Matric Scholarship to OBC Students					
		O 9,35.00 9,35.00	6,79.84	(-) 2,55.16			

Head			Total grant	Actual expenditure (₹ in lakh)	Excess (+) Saving (-)	
Plan	STATE PLAN	STATE PLAN (ANNUAL PLAN & XII TH PLAN)				
21. SP003	Prematric Scho	olarship to OBC Student	s [SC]			
		,00.00	10,00.00	7,35.71	(-) 2,64.29	
22. SP007		velopment of Economical Share) (OCASPS) [SO				
	O 36	,87.00	36,87.00	49.00	(-) 36,38.00	
80	General					
001	Direction and A	Administration				
Non Plan						
23. 001	_	Establishment [SC]				
	O 4	,60.98	4,60.98	3,58.28	(-) 1,02.70	
800	Other Expendi	Other Expenditure				
		(ANNUAL PLAN & X	•			
24. SP004		aintenance of Govt. Ma		1.00.00	() 4 44 = 0	
25. SP014			2,50.00 t-Matric Hosteller Reading	1,38.22	(-) 1,11.78	
		,04.00	2,04.00	32.05	(-) 1,71.95	
	Reasons for sav	ing in the above cases h	ave not been intimated (Jul	ly 2015).		
2225	Welfare of Scheduled Castes, Scheduled Tribes, Other Backward Classes and Minorities					
01	Welfare of Scheduled Castes					
277	7 Education					
Plan	STATE PLAN (ANNUAL PLAN & XII TH PLAN)					
26. SP001	Book Grants an	nd Examination Fees [So	C]			
	O 26	00.00	••	••	••	
	R (-) 26	,00.00				
27. SP003	Families Havir		e Students Belonging to th g ₹ 36000/- per annum [SC		••	
		,60.00		••		
	() 12	,				

Actual Excess (+) **Total grant** Saving (-) expenditure Head (₹ in lakh) Welfare of Scheduled Castes, Scheduled Tribes, Other **Backward Classes and Minorities** 01 Welfare of Scheduled Castes 800 Other Expenditure Plan STATE PLAN (ANNUAL PLAN & XII TH PLAN) 28. SP008 Roads, Bridges and Culverts [SC] O 5,00.00 (-) 5,00.00 R Surrender of entire fund in the above sub-heads by way of re-appropriation was made for providing additional fund in the sub-head at Sl. No. 2 under the classification "2225-01-277-SP016". Revenue (Charged) (i) Entire budget provision of ₹ 5.00 lakh in the appropriation was un-utilised and un-surrendered during the year. Similarly entire budget provision was un-utilised and un-surrendered since 2011-2012. Capital (Voted) (i) The grant closed with a substantial saving of ₹21,50.45 lakh (75.45 per cent of budget provision). (ii) Out of actual saving of ₹ 21,50.45 lakh, surrender of higher amount of anticipated saving of ₹ 22,34.41 lakh proved injudicious. (iii) Similar saving of ₹ 34,29.58 lakh was noticed in the grant during 2013-2014. (iv) Saving occurred mainly under: Head Total grant Actual Excess (+) expenditure Saving (-) (₹ in lakh) 4225 Capital Outlay on Welfare of Scheduled Castes, Scheduled **Tribes, Other Backward Classes and Minorities** 01 Welfare of Scheduled Castes 190 Investments in Public Sector and Other Undertakings Plan STATE PLAN (ANNUAL PLAN & XII TH PLAN) 29. SP001 Share Capital Contribution to the West Bengal Scheduled Castes and Scheduled Tribes Development and Finance Corporation [SC] O (-)4,00.00R

Grant No. 7 BACKWARD CLASSES WELFARE



Capital (Charged)

(i) Entire budget provision of ₹ 5.00 lakh in the appropriation was neither utilised nor surrendered during the year. Similarly entire budget provision was un-utilised and un-surrendered since 2011-2012.

Section and Major Head			otal grant or opropriation	Actual expenditure (₹ in thousand)	Excess (+) Saving (-)
REVE	NUE -				
Major	Head				
2049	Interest Payments				
2216	Housing				
2250	Other Social Servi	ices			
2401	Crop Husbandry				
2404	Dairy Developmer	nt			
2425	Co-operation				
2515	Other Rural Deve	lopment Progr	ammes		
3451	Secretariat-Econo	mic Services			
Amo	inal 3 plementary punt surrendered during year (31 March 2015)	3,52,20,72	3,52,20,72	1,96,97,92	(-) 1,55,22,80 Nil
Orig Orig		3,50,00	3,50,00	1,47,83	(-) 2,02,17
Original Supplementary Amount surrendered during the year (31 March 2015)		. }	2,20,00	1,77,00	Nil
CAPIT	TAL -				
Major	Head				
4216	Capital Outlay on	Housing			
4250	Capital Outlay on	Other Social S	ervices		
4425	Capital Outlay on	Co-operation			
6003	Internal Debt of tl	ne State Govern	nment		
6250	Loans for Other S	ocial Services			
6425	Loans for Co-oper	ation			
X 7-4-3					
Voted Orig		18,15,74	19,75,74	14,23,69	(-) 5,52,05
_	olementary	18,15,74 1,60,00	17,73,74	14,23,07	(-) 3,32,03
Amount surrendered during the year (31 March 2015)		,			Nil
Charge		12.00.00			
Orig		13,00,00	13,00,00	3,02,41	(-) 9,97,59
Amo	Supplementary Supplementary Supplementary Supplementary Nil the year (31 March 2015)				

Notes and Comments -

Revenue (Voted)

- (i) No portion of saving of ₹ 1,55,22.80 lakh (44.07 per cent of budget provision) was surrendered by the department during the year.
- (ii) Similar saving occurred and remained un-surrendered to the grant during the last four years as under:

	Sav	ing
Year	Amount (₹ in lakh)	Percentage
2013-2014	1,39,84.95	46.18
2012-2013	1,38,39.42	43.99
2011-2012	99,06.54	43.69
2010-2011	41,59.87	16.90

(iii) Saving occurred mainly under:

Head	Total grant	Actual	Excess (+)
		expenditure	Saving (-)
		(₹ in lakh)	

2425 Co-operation

00

001 Direction and Administration

Non Plan

1. 001 Direction and Administration [CO]

O
$$\left.\begin{array}{c} 45,38.20 \\ R \end{array}\right\}$$
 $\left.\begin{array}{c} 45,48.35 \\ \end{array}\right.$ $\left.\begin{array}{c} 34,13.91 \\ \end{array}\right.$ (-) 11,34.44

Enhancement of fund by ₹ 10.15 lakh through re-appropriation was made in the sub-head by withdrawing the same amount from the sub-head at Sl. No. 18. Reasons for final saving have not been intimated (July 2015).

2425 Co-operation

00

106 Assistance to Multipurpose Rural Co-operatives

Plan STATE PLAN (ANNUAL PLAN & XII TH PLAN)

2. SP022 Development of Apex Agricultural Marketing Society (NCDC)

[CO]
O 5,50.00 5,50.00 .. (-) 5,50.00

107 Assistance to Credit Co-operatives

Non Plan

3. 045 Interest Subvention to Co-operative Banks relating to Financing to Crop Loans to Farmers [CO]

O 3,30.00 3,30.00 .. (-) 3,30.00

Reasons for non-utilisation of entire budgeted funds in the above cases have not been intimated (July 2015).

	Head		1	Cotal grant	Actual expenditure (₹ in lakh)	Excess (+) Saving (-)
	2401	Crop Husba	andry			
	00					
	800	Other Exper	nditure			
			AN (ANNUAL PLAN & X	*		
4.	SP011		Central Assistance Scheme u sh Yojana [CO]	ınder Rastriya		
		O 1,	00,00,00	1,00,00.00	19,08.13	(-) 80,91.87
	2425	Co-operatio	on			
	00					
	003	Training				
No	n Plan					
5.	001	Expansion o	of Co-operative Training and	d Education [CO]		
		O	8,29.76	8,29.76	6,34.19	(-) 1,95.57
	101	Audit of Co-	-operatives			
No	n Plan					
6.	001	Audit of Co-	-operatives [CO]			
		O	36,36.90	36,36.90	22,95.78	(-) 13,41.12
			o Multipurpose Rural Co-op			
	Plan	STATE PLA	AN (ANNUAL PLAN & X	II TH PLAN)		
7.	SP026		For Revival of Urban Co-op			
		0	4,00.00	4,00.00	3,00.00	(-) 1,00.00
8.	SP027		n of Godowns/cold storages, RIDF (RIDF) [CO]	/processing		
		O	25,00.00	25,00.00	7,97.40	(-) 17,02.60
	107	Assistance to	o Credit Co-operatives			
No	n Plan					
9.	004		r Interest Liabilities in respo l Self-employed Persons [CO		all	
		O	8,25.00	8,25.00	5,95.11	(-) 2,29.89
	Plan	STATE PLA	AN (ANNUAL PLAN & X	II TH PLAN)		
10.	SP001	Special Bad Banks [CO]	Debt Reserve (Risk Fund)	of Central Co-operative		
		O	4,20.00	4,20.00	3,13.03	(-) 1,06.97
11.	SP007	Special Bad	Debt Reserve (Risk Fund)	of Primary Credit Society	[CO]	
		O	8,40.00	8,40.00	6,21.11	(-) 2,18.89

	Head			Total grant	Actual expenditure (₹ in lakh)	Excess (+) Saving (-)
12	SP012	Strengtheni	ing of PACS [CO]			
12.		0	2,45.00	2,45.00	1,47.38	(-) 97.62
13.	SP021	Supply of I	Long Term Credit [CO]	_,	-, . ,	()>702
		О	4,55.00	4,55.00	3,39.90	(-) 1,15.10
	108	Assistance	to other Co-operatives			
No	n Plan		•			
14.	007		Co-operative Societies for ployees [CO]	Enhancement of Emoluments	3	
		O	42,94.22	42,94.22	6,63.24	(-) 36,30.98
15.	011		nt, Processing and Supply Variety by Other Organisat	of Parboiled Levy Rice of tions (CONFED) [CO]		
		O	3,25.00	3,25.00	76.52	(-) 2,48.48
	2515	Other Rur	al Development Program	nmes		
	00					
	102	Community	y Development			
No	n Plan					
16.	014	Block Estal	blishments for Co-operation	on Department [CO]		
		O	13,53.82	13,53.82	12,32.40	(-) 1,21.42
	3451	Secretariat	t-Economic Services			
	00					
	090	Secretariat				
No	n Plan					
17.	007	Departmen	t of Co-operation [CO]			
		O	5,05.50	5,05.50	3,71.44	(-) 1,34.06

Reasons for saving in the above cases have not been intimated (July 2015).

Head	То	tal grant	Actual expenditure (₹ in lakh)	Excess (+) Saving (-)			
2425	Co-operation						
00							
108	Assistance to other Co-operatives						
Non Plan							
18. 009	009 Procurement, Processing and Supply of Parboiled Levy Rice of Common Variety by BENFED [CO]						
	O 1,85.64 R (-) 10.15	1,75.49	••	(-) 1,75.49			
	Withdrawal of fund by ₹ 10.15 lakh was Sub-head at Sl. No. 1. Reasons for non-ut						
Head	То	tal grant	Actual expenditure (₹ in lakh)	Excess (+) Saving (-)			
2425	Co-operation						
00							
107	Assistance to Credit Co-operatives						
Plan	STATE PLAN (ANNUAL PLAN & XII	TH PLAN)					
19. SP047	State Share to unlicenced State/Central Correvival in excess of 25 per cent of paid up						
		••	37,26.13	+37,26.13			

Reasons for incurring expenditure without budget provision have not been intimated (July 2015). The sub-head attracts the criteria of New Services.

Revenue (Charged)

(i) No portion of saving of $\angle 2.02.17$ lakh (57.76 per cent of budget provision) in the appropriation was surrendered by the department during the year. Similar non-surrender of fund was noticed in the grant since 2010-2011.

(ii) Saving occurred mainly under:

]	Head			Total appropriation	Actual expenditure	Excess (+) Saving (-)
					(₹ in lakh)	
	2049	Interest Payı	ments			
	01	Interest on In	iternal Debt			
	200	Interest on O	ther Internal Deb	ts (Charged)		
Non	Plan					
20.	029	Loans from N	NCDC [CO]			
		0	2,90.00	2,90.00	1,13.23	(-) 1,76.77
21.	030	Loans from National Bank for Agriculture & Rural Development (NABARD) [CO]				
		O	60.00	60.00	34.60	(-) 25.40

Reasons for saving in the above cases have not been intimated (July 2015).

Capital (Voted)

- (i) No portion of saving of ₹ 5,52.05 lakh (27.94 per cent of total budget provision) was surrendered by the department during the year.
- (ii) Similar saving was noticed in the grant during the last five years as under :

	Saving		
Year	Amount (₹ in lakh)	Percentage	
2013-2014	4,38.55	16.18	
2012-2013	33,55.38	36.38	
2011-2012	49,89.82	71.63	
2010-2011	19,73.55	64.96	
2009-2010	32.84.12	68.29	

(iii) Saving occurred mainly under:

	() 206				
Head		Tot	tal grant	Actual expenditure	Excess (+) Saving (-)
				(₹ in lakh)	
4425	Capital Out	tlay on Co-operation			
00					
106	Investments	in multi-purpose Rural Co-op	peratives		
Plan	STATE PLA	AN (ANNUAL PLAN & XII	TH PLAN)		
22. SP032		Co-operatives Development nd Cold Storages [CO]	of Processing Co-		
	О	1,12.00	1,12.00		(-) 1,12.00
107	Investments	in Credit Co-operatives			
Plan	STATE PLA	AN (ANNUAL PLAN & XII	TH PLAN)		
23. SP002	Purchase of Debentures of Co-operative Agricultural and Rural Development Banks [CO]				
	О	5,00.00	5,00.00	••	(-) 5,00.00

Head			Total grant	Actual expenditure	Excess (+) Saving (-)		
				(₹ in lakh)			
6425	Loans for C	o-operation					
00							
106	Loans to Mu	ultipurpose Rural Coopera	atives				
Plan	STATE PLA	AN (ANNUAL PLAN &	x XII TH PLAN)				
24. SP016		Processing Co-operatives Loans for Development of Processing Co-operatives and Cold Storages [CO]					
	0	1,12.00	1,12.00	••	(-) 1,12.00		
	Reasons for (July 2015).		re budgeted fund in the ab	ove cases have not	been intimated		
4425	Capital Out	lay on Co-operation					
00	•						
001	Direction and	d Administration					
Plan	STATE PLA	AN (ANNUAL PLAN &	x XII TH PLAN)				
25. SP001	Construction	of Office Buildings [CO)]				
	О	7,00.00	7,00.00	1,90.08	(-) 5,09.92		
	Reasons for saving have not been intimated (July 2015).						

(iv) Excess occurred mainly under:

Head	Total grant	Actual expenditure (₹ in lakh)	Excess (+) Saving (-)
4425	Capital Outlay on Co-operation		
00			
107	Investments in Credit Co-operatives		
Plan	STATE PLAN (ANNUAL PLAN & XII TH PLAN)		
26. SP011	Investment to unlicenced State/Central Co-operative Banks for revival		
27. SP012	Investment for Share Capital Contribution to unlicenced State/Central Co-operative Banks for revival by loan from NABARD	1,73.87	+1,73.87
		7,80.00	+7,80.00

Reasons for incurring expenditure without budget provisions in the above cases have not been intimated (July 2015). The Sub-head attract the criteria of New Services.

Capital (Charged)

- (i) No portion of saving of $\ref{9,97.59}$ lakh (76.74 per cent of budget provision) was surrendered by the department during the year.
- (ii) Similar non-surrender of funds was noticed in the appropriation since 2010-2011.
- (iii) Saving occurred mainly under:

Н	ead			Total appropriation	Actual expenditure (₹ in lakh)	Excess (+) Saving (-)		
(6003	Internal De	ebt of the State Gover	nment				
	00							
	105		Loans from the National Bank for Agricultural and Rural Development					
Non 1	Plan							
28.	002		Loans from the National Agricultural Credit Fund of the Reserve Bank of India [CO]					
		0	2,00.00	2,00.00	41.99	(-) 1,58.01		
	108	Loans from National Co-operative Development Corporation						
Non 1	Plan							
29.	003	Loans from	National Co-operative	Development Corporation [CC)]			
		0	11,00.00	11,00.00	2,60.43	(-) 8,39.57		

Reasons for saving in the above cases have not been intimated (July 2015).

Section	and Major Head	Total grant or appropriation	Actual expenditure (₹ in thousand)	Excess (+) Saving (-)	
REVE	NUE -				
Major					
2049	Interest Payments				
2058	Stationery and Printing				
2852	Industries				
2853	Non-ferrous Mining and Me				
3451	Secretariat-Economic Service				
3475	Other General Economic Se	rvices			
Amo	1	7,20,45,07	4,67,59,30	(-) 2,52,85,77 2,01,55,00	
Amo		2,50,00		(-) 2,50,00 2,50,00	
CAPIT	AL -				
Major					
4059	Capital Outlay on Public W				
4407	Capital Outlay on Plantation				
4551	Capital Outlay on Hill Areas				
4857	Capital Outlay on Chemical		Industries		
4860	Capital Outlay on Consumer Industries				
4885	Other Capital Outlay on Industries and Minerals				
6003	Internal Debt of the State Government				
6407	Loans for Plantations				
6551	Loans for Hill Areas				
6857	Loans for Chemical and Pharmaceutical Industries				
6860	Loans for Consumer Indust	ries			
6885	Other Loans to Industries an	nd Minerals			
7465	Loans for General Financial	l and Trading Institution	ons		

Section and Major Head	Total grant or appropriation	Actual expenditure (₹ in thousand)	Excess (+) Saving (-)
Voted - Original 53,66,80 Supplementary 1,21,97,50 Amount surrendered during the year (31 March 2015)	1,75,64,30	1,30,02,47	(-) 45,61,83 45,74,33
Charged - Original 1,97,00 Supplementary 3,92,80 Amount surrendered during the year (31 March 2015) Notes and Comments - Revenue (Voted)	5,89,80		(-) 5,89,80 5,89,80
(i) The grant closed with a sar	ving of ₹ 2,52,85.77 lakh (35.		ŕ

		(i) The grant closed with a saving of ₹ 2,52,85.77 lakh (35.10 per cent of budget provision).						
		(ii) Out of total saving of ₹2,52,85.77 lakh, the department surrendered ₹2,01,55.00 lakh.						
		(iii) Similar persistent saving	g occurred in the grant during the last	t five years as under:				
			Saving					
		Year	Amount (₹ in lakh)	Percentage				
		2013-2014	1,75,59.18	28.74				
		2012-2013	1,08,43.96	20.19				
		2011-2012	1,07,23.35	26.10				
		2010-2011	96,84.45	23.73				
		2009-2010	1,35,44.50	34.96				
		(iv) Saving occurred mainly	under:					
1	Head		Total grant	Actual expenditure (₹ in lakh)	Excess (+) Saving (-)			
	2058	Stationery and Printing						
	00							
		Purchase and Supply of Sta	tionary Staras					
3 .7		r urchase and Supply of Sta	nonery Stores					
Non 1.	Plan 001	Stationery Offices and Stor	es [CI]					
		O 3,27.63	3,28.57	15.97	(-) 3,12.60			
	103	R 0.94 J Government Presses						
		Government i resses						
Non 2.	Plan 001	West Bengal Government F	Press Alipore [CI]					
		O 28,44.81 R (-) 0.04	28,44.77	19,91.33	(-) 8,53.44			
		•						
3.	005	Setting up of a New Press f High Court etc. at Kadapara	or Printing Works of the Legislature,					
		O 2,57.53	2,55.82	1,74.79	(-) 81.03			
		$R \qquad \qquad (-) \ 1.71 $, ,	,	() = 100			
		53						

Head		Total grant	Actual expenditure (₹ in lakh)	Excess (+) Saving (-)
Plan	STATE PLAN (ANNUAL PLAN &	& XII TH PLAN)		
4. SP001	Modernisation of Machinery of W. I	B. Govt. Press, Alipore [C	I]	
	O 1,00.00 R (-) 35.00	65.00	7.67	(-) 57.33
5. SP007	Modernisation of Kadapara Press [C			
	O 1,00.00 R (-) 89.77	10.23	7.77	(-) 2.46
2852	Industries			
06	Engineering Industries			
103	Other Engineering Industries			
Plan	STATE PLAN (ANNUAL PLAN &	& XII TH PLAN)		
6. SP002	Assistance for developing Export Intactivities in the State (ASIDE) (State	frastructure & other allied e Share) [CI]		
	O 15,00.00 R (-) 14,95.00	5.00	5,85.86	+5,80.86
80	General			
001	Direction and Administration			
Non Plan				
7. 001	Directorate of Industries [CI]			
	O 4,75.99 R (-) 0.79	4,75.20	3,67.42	(-) 1,07.78
800	Other Expenditure			
Plan	STATE PLAN (ANNUAL PLAN &	& XII TH PLAN)		
8. SP002	State Govt.'s Grants for Industrial Pr	romotional Activities		
	O 3,16.00 R (-) 2,43.02	72.98	60.00	(-) 12.98
9. SP008	Scheme for Modernisation and Com	puterisation of the Departs	ment [CI]	
	O 1,55.00 R (-) 28.97	1,26.03	49.95	(-) 76.08

Head		Total grant	Actual expenditure (₹ in lakh)	Excess (+) Saving (-)
10. SP025	Incentive Scheme for setting up new Compensatory Entry Tax Fund (WBC O 1,00,00.00 R (-) 4,25.00		engal 10,00.00	(-) 85,75.00

3451 Secretariat-Economic Services

00

090 Secretariat

Non Plan

11. 013 Department of Commerce and Industries [CI]

Reasons for withdrawal of funds through surrender/re-appropriation and final saving/excess in the above cases have not been intimated (July 2015). Similar saving occurred in the sub-heads at Sl. Nos. 1, 2, 3 and 6 since 2010-2011 and in the sub-head at Sl. No. 7 since 2011-2012.

2852 Industries

80 General

102 Industrial Productivity

Plan STATE PLAN (ANNUAL PLAN & XII TH PLAN)

12. SP006 Infrastructure Development for Trade, Commerce and Industries

$$\begin{array}{ccc}
O & 25,00.00 \\
R & (-) 25,00.00
\end{array}$$

Head	Tota	l grant	Actual expenditure (₹ in lakh)	Excess (+) Saving (-)
797	Transfer To/Form Reserve Funds and Depo	osit Account	(v in iakii)	
Plan	STATE PLAN (ANNUAL PLAN & XII	TH PLAN)		
13. SP001	West Bengal Compensatory Entry Tax Fund	d (WBCETF) [CI]		
	O 1,00,00.00 R (-) 1,00,00.00			
800	Other Expenditure			
Plan	STATE PLAN (ANNUAL PLAN & XII T	TH PLAN)		
14. SP001	State Govt.'s Grants to WBIDC for Develop Facilities in the "No Industry District". [CI]	ment in Infrastructure		
	O 2,00.00 R (-) 2,00.00	••	••	••
	R $(-)$ 2,00.00 \int			
	Reasons for withdrawal of entire budgeted finave not been intimated (July 2015). Industries	-		
	General			
	Other Expenditure			
	STATE PLAN (ANNUAL PLAN & XII T	ŕ	NT I	
15. SP022	Incentive to Industrial Units in lieu of Powe	r Tariff Concession [C	1]	
	O 79,00.00 R (-) 21,35.16	57,64.84	••	-57,64.84
	R $(-)$ 21,35.16			
16. SP024	Maintenance of Office Premises of Commercial Department at 4, Abanindranath Tagore Sar Kolkata [CI]	ani (Camac Street),		() 2 71 94
	O 5,00.00 R (-) 1,28.16	3,71.84	••	(-) 3,71.84
	(-) 1,20.10			

Reasons for withdrawal of funds by way of surrender/re-appropriation and non-utilisation of residual funds in the above cases have not been intimated (July 2015).

Tot	e	-	Excess (+) Saving (-)
Stationery and Printing			
Government Presses			
Modernisation of Raj Bhawan Press [CI]			
O 1,00.00 R (-) 97.61	2.39	2.39	••
STATE PLAN (ANNUAL PLAN & XII Grants to W. B. I. D. C. Ltd for debt Servi		7,81.41	
General			
•	· ·		
Growth [CI]	Frastructure for Industrial 4,50.00	4,50.00	
	Government Presses STATE PLAN (ANNUAL PLAN & XII Modernisation of Raj Bhawan Press [CI] O 1,00.00 R (-) 97.61 Industries Petrochemical Industries Other Expenditure STATE PLAN (ANNUAL PLAN & XII Grants to W. B. I. D. C. Ltd for debt Servico O 25,00.00 R (-) 17,18.59 General Other Expenditure STATE PLAN (ANNUAL PLAN & XII Grants to WBIDC for Development of Inforowth [CI] O 6,00.00	Government Presses STATE PLAN (ANNUAL PLAN & XII TH PLAN) Modernisation of Raj Bhawan Press [CI] O 1,00.00 R (-) 97.61 Industries Petrochemical Industries Other Expenditure STATE PLAN (ANNUAL PLAN & XII TH PLAN) Grants to W. B. I. D. C. Ltd for debt Servicing O 25,00.00 R (-) 17,18.59 General Other Expenditure STATE PLAN (ANNUAL PLAN & XII TH PLAN) Grants to W. B. I. D. C. Ltd for debt Servicing O 25,00.00 R (-) 17,18.59	Government Presses STATE PLAN (ANNUAL PLAN & XII TH PLAN) Modernisation of Raj Bhawan Press [CI] O 1,00.00 R (-) 97.61 Industries Petrochemical Industries Other Expenditure STATE PLAN (ANNUAL PLAN & XII TH PLAN) Grants to W. B. I. D. C. Ltd for debt Servicing O 25,00.00 R (-) 17,18.59 General Other Expenditure STATE PLAN (ANNUAL PLAN & XII TH PLAN) Grants to W. B. I. D. C. Ltd for debt Servicing O 25,00.00 R (-) 17,18.59 General Other Expenditure STATE PLAN (ANNUAL PLAN & XII TH PLAN) Grants to WBIDC for Development of Infrastructure for Industrial Growth [CI]

Reasons for withdrawal of funds through surrender/re-appropriation based on actual expenditure in the above cases have not been intimated (July 2015).

(v) Saving mentioned above was partly counter-balanced by excess as under:

Head		Total grant	Actual expenditure (₹ in lakh)	Excess (+) Saving (-)	
2852	Industries				
80	General				
800	Other Expenditure				
Plan	STATE PLAN (ANNUA	L PLAN & XII TH PLAN)			
. SP009	New Incentive Scheme fo Industrial Units [CI]	r Encouraging the Setting up of New			
	O 2,75,00.00	2,75,00.00	3,60,75.00	+85,75.00	

Reasons for excess have not been intimated (July 2015).

2852 Industries

20.

08 Consumer Industries

600 Others

Plan STATE PLAN (ANNUAL PLAN & XII TH PLAN)

21. SP006 W.B. Industrial Development Corporation Ltd. [CI]

O	12,00.00	8,59.28	13,36.26	+4,76.98
R	(-) 3,40.72			

80 General

003 Industrial Education-Research and Training

Plan STATE PLAN (ANNUAL PLAN & XII TH PLAN)

22. SP004 Grants for Participation in Trade Fair Industrial Exhibition etc. [CI]

O 2,00.00 R
$$(-)$$
 1,57.50 $+20,94.50$

Reasons for withdrawal of funds by way of surrender/re-appropriation and final excess in the above cases have not been intimated (July 2015).

Revenue (Charged)

- (i) In view of saving of $\stackrel{?}{\stackrel{?}{?}} 2,50.00$ lakh in the appropriation, supplementary provision of $\stackrel{?}{\stackrel{?}{?}} 1,50.00$ lakh proved unjustified.
- (ii) Entire saving of ₹2,50.00 lakh was surrendered by the department during the year.

(iii) Saving occurred mainly under:

Total Actual Excess (+)
Head appropriation expenditure Saving (-)

(₹ in lakh)

2049 Interest Payments

01 Interest on Internal Debt

200 Interest on Other Internal Debts (Charged)

Non Plan

23. 038 Loans from WBIDFC Taken by C & I Department for Installation of CETP at Kolkata Leather Complex [CI]

$$\begin{array}{ccc}
O & & 1,00.00 \\
S & & 1,50.00 \\
R & & (-) 2,50.00
\end{array}$$

Augmentation of fund by supplementary provision in March 2015 was stated to be required for payment of loan taken from WBIDIC for installation of CEPT at Kolkata Leather Complex. Reasons for surrender of entire budgeted fund have not been intimated (July 2015).

Capital (Voted)

(i) The grant closed with a saving of ₹ 45,61.83 lakh (25.97 per cent of budget provision).

(ii) In view of saving of ₹45,61.83 lakh in the grant, surrender of ₹45,74.33 lakh proved injudicious.

(iii) Similar persistent saving occurred in the grant during the last five years as under :

	Savir	ng
Year	Amount (₹ in lakh)	Percentage
2013-2014	60,86.80	33.58
2012-2013	26,27.84	64.13
2011-2012	79,49.23	79.15
2010-2011	32,53.03	59.37
2009-2010	16,95.09	47.39

(iv) Saving occurred mainly under:

Head	Total grant	Actual	Excess (+)
	_	expenditure	Saving (-)
		(₹ in lakh)	

6551 Loans for Hill Areas

60 Other Hill Areas

101 Development of Hill Areas

Non Plan

24. 001 Loans to West Bengal Tea Development Corporation [CI]

$$\begin{array}{ccc}
O & 4,97.00 \\
S & 3,43.00 \\
R & (-) 3,43.00
\end{array}$$
4,97.00 4,97.00 ...

Augmentation of fund by supplementary provision in March 2015 was stated to be required for additional provision for providing loans to West Bengal Tea Development Corporation. Reasons for withdrawal of fund by way of surrender/re-appropriation based on actual expenditure have not been intimated (July 2015).

Head	Total ş		Actual expenditure (₹ in lakh)	Excess (+) Saving (-)				
6407	Loans for Plantations							
01	Tea	Теа						
190	Loans to Public Sector and Other Undertaking	gs						
Non Plan								
25. 001	Loans to West Bengal Tea Development Corp	ooration Ltd. [CI]						
	O 2,21.00							
	$ \begin{array}{ccc} O & & 2,21.00 \\ S & & 1,46.50 \\ R & & (-) 1,46.07 \end{array} $	2,21.43	2,21.43	••				
	(-) 1,46.0/ J							
	Augmentation of fund by supplementary provision obtained in March 2015 was stated to be required for additional provision for providing loans to West Bengal Tea Development Corporation. Reasons for withdrawal of fund by way of surrender/re-appropriation have not been intimated (July 2015).							
4407	Capital Outlay on Plantations							
01	Tea							
190	Investments in Public Sector and Other Under	takings						
	STATE PLAN (ANNUAL PLAN & XII TH	· ·						
26. SP001	Setting up of West Bengal Tea Development	Corporation Ltd.						
		1,10.64	1,10.64	••				
	R (-) 1,18.71 J							
4551	Capital Outlay on Hill Areas							
60	Other Hill Areas							
190	Investment in Public Sector and Other Under	takings						
	STATE PLAN (ANNUAL PLAN & XII TH	· · · · · · · · · · · · · · · · · · ·						
27. SP001	Setting Up of West Bengal Tea Development							
	O 3,22.00 R $(-)$ 2,46.06	75.94	75.94	••				
	(-) 2,40.00 J							

since 2010-2011 and in the sub-head at Sl. No. 27 during 2013-2014.

Reasons for reduction of funds by way of surrender/re-appropriation based on actual expenditure in the above cases have not been intimated (July 2015). Similar saving occurred in the sub-head at Sl. No. 26

Head	Total grant	Actual expenditure (₹ in lakh)	Excess (+) Saving (-)
4885	Other Capital Outlay on Industries and Minerals		
01	Investments in Industrial Financial Institutions		
190	Investments in Public Sector and Other Undertakings		
Plan	STATE PLAN (ANNUAL PLAN & XII TH PLAN)		
28. SP002	W. B. Industrial Development Corporation Ltd. [CI]		
	O 25,00.00		
	O $25,00.00$ R $(-) 25,00.00$	••	••
60	Loans for Consumer Industries Others		
Non Plan			
29. 011	Loans to Greater Calcutta Gas Supply Corporation (CI)		
	O 3,14.00 R (-) 3,14.00 $\left.\begin{array}{c} \\ \\ \end{array}$		
7465	Loans for General Financial and Trading Institutions		
00			
102	Trading Institutions		
Non Plan 30. 001	Loans to West Bengal Mineral Development and Trading Corporation [CI] O 5,50.00 R (-) 5,50.00		
	,		

Reasons for withdrawal of entire funds by way of surrender/re-appropriation in the above cases have not been intimated (July 2015). Similar saving occurred in the sub-head at Sl. No. 28 since 2012-2013.

Capital (Charged)

- (i) In view of saving of $\stackrel{?}{\sim} 5,89.80$ lakh in the appropriation, supplementary provision of $\stackrel{?}{\sim} 3,92.80$ lakh in March 2015 proved unjustified.
- (ii) The department surrendered the entire saving of ₹5,89.80 lakh in the appropriation during the year.
- (iii) Saving occurred mainly under:

Head	Total	Actual	Excess (+)
	appropriation	expenditure	Saving (-)
		(₹ in lakh)	

6003 Internal Debt of the State Government

00

109 Loans from other Institutions

Non Plan

31. 019 Loans from W.B. Infrastructure Dev. Fin. Corpn. Ltd. Taken by C & I Department for Installation of CETP at Kolkata Leather Complex [CI]

$$\begin{array}{ccc}
O & & 1,97.00 \\
S & & 3,92.80 \\
R & & (-) 5,89.80
\end{array}$$
" " "

Augmentation of fund by supplementary provision in March 2015 was stated to be required for repayment of loan taken from WBIDFC for installation of CEPT at Kolkata Leather Complex. Reasons for surrender of entire budgeted fund have not been intimated (July 2015).

62

Grant No. 10 CONSUMER AFFAIRS (All Voted)

Section and Major Head	Total grant	Actual expenditure	Excess (+)
		(₹ in thousand)	Saving (-)
REVENUE -			

Major Head

Secretariat-General Services 2052

Civil Supplies 3456

Other General Economic Services 3475

Voted -

Original	71,90,12	71,90,12	55,16,74	(-) 16,73,38
Supplementary	,			
Amount surrendered during				Nil
the year (31 March 2015)				

Notes and Comments -

Revenue (Voted)

- (i) The grant closed with a saving of ₹ 16,73.38 lakh (23.27 per cent of the budget provision).
- (ii) No portion of saving of ₹ 16,73.38 lakh was surrendered by the department during the year 2014-2015.
- (iii) Similar saving was noticed in the grant during the last five years :

	Savii	ng
Year	Amount	Percentage
	(₹ in lakh)	
2013-2014	11,04.87	16.90
2012-2013	18,01.93	27.92
2011-2012	13,26.84	27.06
2010-2011	10,21.04	25.22
2009-2010	5,77.63	15.29

(iv) Saving occurred mainly under:

Head	Total grant	Actual	Excess (+)
		expenditure	Saving (-)
		(₹ in lakh)	

3456 Civil Supplies

00

800 Other Expenditure

Plan STATE PLAN (ANNUAL PLAN & XII TH PLAN)

1. SP011 Interface Development and Organising Awareness Programme [CA]

Augmentation of fund through re-appropriation have been made from the sub-head at Sl. No. 6. Reasons for saving have not been intimated (July 2015).

Grant No. 10 CONSUMER AFFAIRS

	Head		То	tal grant	Actual expenditure (₹ in lakh)	Excess (+) Saving (-)
	3456	Civil Suppli	ies			
	00					
	104	Consumer V	Velfare Fund			
No	n Plan					
2.	001	State Match	ing Liability towards Consum	er Welfare Fund [CA]		
		О	4,22.05	4,22.05	••	(-) 4,22.05
		Reasons for	non-utilisation of entire budge	ted fund have not been i	ntimated (July 2015).	
	3456	Civil Suppli	ies			
	00					
	001	Direction an	nd Administration			
No	n Plan					
3.	004	Directorate of	of Consumers Affairs [CA]			
		О	18,59.71	18,59.71	14,02.93	(-) 4,56.78
		Reasons for	saving have not been intimated	d (July 2015).		
	3475	Other Gene	ral Economic Services			
	00					
	106	Regulation o	of Weights and Measures			
Non	Plan					
4.	001	Adoption of	Metric System of Weights and	d Measures [CA]		
		0	13,01.94	13,01.94	8,98.03	(-) 4,03.91
	Plan	STATE PL	AN (ANNUAL PLAN & XII	TH PLAN)		
5.	SP001	Change over	to the Metric System of Weig	thts and Measures [CA]		
		О	3,38.00	3,38.00	1,47.33	(-) 1,90.67

Reasons for saving in the above cases have not been intimated (July 2015). Similar type of saving was also noticed in the sub-head at Sl. No. 4 since 2011-2012 and in the sub-head at Sl. No. 5 since 2012-2013.

Grant No. 10 CONSUMER AFFAIRS

Head		Total grant	Actual expenditure (₹ in lakh)	Excess (+) Saving (-)
3456	Civil Supplies			
00				
800	Other Expenditure			
Plan	STATE PLAN (ANNUAL PL	LAN & XII TH PLAN)		
	Setting up and Strengthening o Affairs	f the Directorate of Consumer		
	O 7,50.00 R (-) 1,10.00	6,40.00	3,71.02	(-) 2,68.98
	R $(-) 1,10.00$, , ,
		e-appropriation was made for provious aving have not been intimated (July		n the sub-head at
	(v) Saving mentioned above wa	as partly counter balanced by excess	s mainly under :	
Head		Total grant	Actual expenditure (₹ in lakh)	Excess (+) Saving (-)
3456	Civil Supplies			
00				
800	Other Expenditure			
Non Plan				
7. 007	Awarness Programme related Service Act. 2013	to West Bengal Right to Public		
	O 50.00	50.00	4,79.93	+4,29.93
	Reasons for excess have not b	een intimated (July 2015).		

· · · · · · · · · · · · · · · · · · ·		Total grant or appropriation	Actual expenditure	Excess (+) Saving (-)
REVENUE -			(₹ in thousand)	
Major Head				
2049 Interest Payme	ents			
2401 Crop Husband	lry			
2551 Hill Areas				
2851 Village and Sm	nall Industries			
3451 Secretariat-Ec	onomic Services	S		
6003 Internal Debt of 6851 Loans for Villa	1,47,19 } ing 5)	ndustries	4,09,13,67 <i>1,39,40</i>	(-) 3,55,89,26 2,19,96,45 (-) 7,79 7,79
	~ · · · · · · · · · · · · · · · · · · ·			
Voted - Original Supplementary Amount surrendered duri the year (31 March 2015)	•	2,29,87,71	1,01,30,40	(-) 1,28,57,31 1,41,58,85
Charged - Original Supplementary Amount surrendered durithe year (31 March 2015) Notes and Comments	5)	2,05,00	2,03,93	(-) 1,07 1,07

Notes and Comments -

Revenue (Voted)

- (i) In view of overall saving of $\stackrel{?}{\stackrel{?}{\stackrel{?}{?}}}$ 3,55,89.26 lakh (46.52 per cent of budget provision) in the grant, supplementary provision of $\stackrel{?}{\stackrel{?}{\stackrel{?}{?}}}$ 34,31.31 lakh proved to be unnecessary.
- (ii) Out of overall saving of ₹ 3,55,89.26 lakh, department surrendered ₹ 2,19,96.45 lakh (61.81 per cent of saving).
- (iii) Similar saving of $\ref{67,85.52}$ lakh (16.24 per cent of budget provision) was noticed in the grant during the year 2013-2014.

(iv) Saving occurred mainly under:

Head Total grant Actual Excess (+) expenditure Saving (-) (₹ in lakh)

2851 Village and Small Industries

00

105 Khadi and Village Industries

Plan STATE PLAN (ANNUAL PLAN & XII TH PLAN)

1. SP008 Industrial Infrastructure Development of Handloom Industries under West Bengal Entry Tax Fund (WBETF) [CS]

Creation of fund by supplementary provision in March 2015 was stated to be required for development of Industrial Infrastructure of Handloom Industries. No tangible reason for surrender of fund based on actual expenditure have been intimated (July 2015).

2851 Village and Small Industries

00

103 Handloom Industries

Plan STATE PLAN (ANNUAL PLAN & XII TH PLAN)

2. SP014 Industrial Infrastructure Development of Handloom Industries under West Bengal Entry Tax Fund (WBETF) [CS]

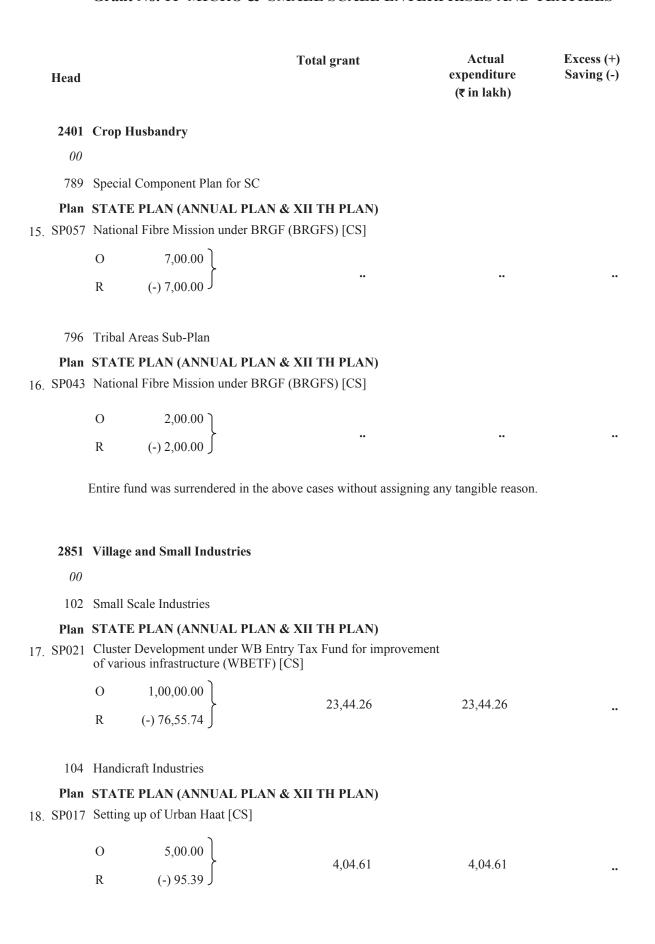


Creation of fund by supplementary provision in March 2015 was stated to be required for Development of Industrial Infrastructure of Handloom Industries. Reasons for non-utilisation and surrender of entire fund have not been intimated (July 2015).

Head	Total	grant	Actual expenditure (₹ in lakh)	Excess (+) Saving (-)
2851	Village and Small Industries			
00				
110	Composite Village and Small Industries and Composite Village And Composite Villa	Co-operatives		
Non Plan				
3. 006	Scheme for Reimbursement of Special Rebate Handloom Products Sold out of the Accumula		Value of	
	O 4,11.68 R (-) 4,11.68			
	R $(-)4,11.68$	•	•	
Plan	STATE PLAN (ANNUAL PLAN & XII T	H PLAN)		
	Acquisition of Modern Looms and Accessori Polyester Weaving for Powerloom Co-operat	es Suitable for		
	O 1,00.00			
	O 1,00.00 R (-) 1,00.00	••	••	••
5. SP045	Handloom Export Cluster Development (Stat	e Share) [CS]		
	O 1,00.00 R (-) 1,00.00			
	R $(-) 1,00.00$	••	••	••
6. SP050	Handloom & Textile Complex [CS]			
	O 1,60.00		_	
	R (-) 1,60.00	•	•	
7. SP057	Incentive for the Up-gradation of Existing Po R/G Units [CS]	werloom / Hosiery a	and	
	O 5,00.00			
	O 5,00.00 R (-) 5,00.00			
8. SP058	Incentive for New Powerloom Units under th Scheme [CS]	e W B Incentive		
	O 5,00.00 R (-) 5,00.00	••	••	••
	R $(-)$ 5,00.00 \int			
9. SP063	National Handloom Development Programme (OCASPS) [CS]	e (State Share)		
	O 2,50.00 R (-) 2,50.00	••	•	••
		60		

	Head	Total grant	Actual expenditure (₹ in lakh)	Excess (+) Saving (-)
	789	Special Component Plan for SC		
	Plan	STATE PLAN (ANNUAL PLAN & XII TH PLAN)		
10.	SP026	Handloom Cluster Development (State Share) [CS]		
		O 3,28.00		
		O 3,28.00 R $(-)$ 3,28.00	••	••
11.	SP041	Incentive for the Up-gradation of Existing Powerloom / Hosi R/G Units [CS]	ery and	
		O 1,50.00 R (-) 1,50.00		
12.	SP042	Incentive for New Powerloom Units under the W B Incentive Scheme [CS] $ \begin{array}{ccccccccccccccccccccccccccccccccccc$	· ·	
	796	Tribal Areas Sub-Plan		
	Plan	STATE PLAN (ANNUAL PLAN & XII TH PLAN)		
13.	SP034	Incentive for the Up-gradation of Existing Powerloom / Hosis R/G Units [CS] $ \begin{array}{ccccccccccccccccccccccccccccccccccc$	ery and 	
	800	Other Expenditure		
	Plan	STATE PLAN (ANNUAL PLAN & XII TH PLAN)		
14.	SP025	Implementation of e-Governance Projects [CS]		
		$ \begin{array}{ccc} O & & 1,50.00 \\ R & & (-) 1,50.00 \end{array} $	••	

No tangible reason for withdrawal of entire funds in the above cases by way of surrender / re-appropriation have been intimated (July 2015).



Head		Total grant	Actual expenditure (₹ in lakh)	Excess (+) Saving (-)
105	Khadi and Village Industries			
Non Plan				
19. 002	Assistance to Khadi Board [C O 16,62.58 } R (-) 5,98.02	[CS] 10,64.56	10,64.56	
110	Composite Village and Small	Industries and Co-operatives		
Plan	STATE PLAN (ANNUAL P	LAN & XII TH PLAN)		
20. SP052	Health Insurance Scheme for	Handloom Weavers [CS]		
	O $4,00.00$ R $(-) 2,31.41$	1,68.59	1,68.59	
21. SP064	National Handloom Developr (OCASPS) [CS]	ment Programme (Central Share)		
	O 6,00.00 R (-) 4,53.07	1,46.93	1,46.93	
	Special Component Plan for S			
	STATE PLAN (ANNUAL P	,		
22. SP028	Tailors / Artisans Cluster Dev	reiopment [CS]		
	O 1,00.00 R (-) 82.64	17.36	17.36	

Неас	I		Total grant	Actual expenditure (₹ in lakh)	Excess (+) Saving (-)
240	1 Crop E	Iusbandry			
0)				
11	9 Horticu	ulture and Vegetable Cro	ops		
		E PLAN (ANNUAL PI al Fibre Mission under I	LAN & XII TH PLAN) BRGF (BRGFS) [CS]		
	O R	21,00.00 }	13,47.32	13,47.32	
80	Other I	Expenditure			
	6 ACA to	,	LAN & XII TH PLAN) culture under Rastriya Krishi Vika hare) (RKVT)[CS]	sh	
	O R	10,00.00 }	7,42.19	7,42.19	
		gible reason for surrenged (July 2015).	nder of fund based on actual expe	enditure in the above	e cases have been
285 00	_	and Small Industries			
	7 Transfe	er To Reserve Funds/De ıl Plan & XII th Plan)	eposits Accounts SP-State Plan		
Pla		· · · · · · · · · · · · · · · · · · ·	LAN & XII TH PLAN)		
25. SP00	1 West B	Sengal Compensatory En	ntry Tax Fund (WBCETF) (WBET	ΓF) [CS]	
	0	1,25,28.00	1,25,28.00		(-) 1,25,28.00

Reasons for non-utilisation of entire budgeted fund have not been intimated (July 2015).

Head		Total grant	Actual expenditure (₹ in lakh)	Excess (+) Saving (-)
2851	Village and Small Industries			
00				
102	Small Scale Industries			
Plan	STATE PLAN (ANNUAL PLAN &	XII TH PLAN)		
26. SP013	Incentive for Encouraging the Setting Expansion of Existing Enterprises [CS			
	О 77,00.00	7 5 (0.22	7.5. 5.0. 5.1	() 1.50
	O 77,00.00 R (-) 1,39.77	75,60.23	75,58.51	(-) 1.72
27. SP014	Micro and Small Enterprises Cluster D	Development Programme	[CS]	
	O 5,00.00			
	O 5,00.00 R (-) 2,68.01	2,31.99	2,54.49	+22.50
Non Plan 28. 008	Handloom Industries Schemes for Handloom Industries [CS O 15,32.62 R (-) 1,98.76 Handicraft Industries	13,33.86	10,64.91	(-) 2,68.95
Non Plan				
29. 005	Payment of Pension to Handicrafts Art	tisans [CS]		
	O 3,26.73 R (-) 1,76.73	1,50.00	1,49.29	(-) 0.71
	R (-) 1,76.73 J			
107	Sericulture Industries			
	STATE PLAN (ANNUAL PLAN &			
30. SP002	Other Developmental Scheme for Seri			
	O 7,86.28 R (-) 7.13	7,79.15	6,96.74	(-) 82.41
31. SP019	Catalytic Developments Programme u			
	Compensatory Entry Tax Fund (WBE) O 25.28.00	11)[03]		
	}	4,00.16	3,93.21	(-) 6.95
	R (-) 21,27.84			

Head	Total grant	Actual expenditure (₹ in lakh)	Excess (+) Saving (-)
110	Composite Village and Small Industries and Co-operative	es	
Non Plan			
32. 008	Scheme for Extension of Pension Facilities to Weavers u operative Fold [CS]	nder Co-	
	O $6,32.54$ R $(-) 2,57.60$ 3,74.94	3,76.11	+1.17
	R (-) 2,57.60 J		
	STATE PLAN (ANNUAL PLAN & XII TH PLAN) Handle and Cluster Development (State Share) [CS]		
33. SP044	Handloom Cluster Development (State Share) [CS]		
	O 14,00.00 R (-) 5,83.95	8,16.07	+0.02
	R (-) $5,83.95$	0,10.07	0.02
34. SP046	Tailors / Artisans Cluster Development [CS] O 1,50.00 R (-) 93.79 56.21	56.20	(-) 0.01
789	Special Component Plan for SC		
Plan	STATE PLAN (ANNUAL PLAN & XII TH PLAN)		
	Micro & Small Enterprises Cluster Development Program	nme [CS]	
	O 2,00.00 R (-) 1,08.60 91.40	1,00.76	+9.36
36. SP050	Catalytic Developments Programme under Sericulture (C Share) (OCASPS) [CS] [CS]	Central	
	O $2,50.00$ R $(-)1,89.81$ 60.19	71.07	+10.88

Reasons for withdrawal of funds by way of re-appropriation / surrender and final saving / excess in the above cases have not been intimated (July 2015).

Head		Total grant	Actual expenditure (₹ in lakh)	Excess (+) Saving (-)
2851	Village and Small Industries			
00				
107	Sericulture Industries			
Non Plan				
37. 023	Directorate of Sericulture Industries [S	SR]		
	O 2,44.39			
	O 2,44.39 R (-) 2,44.39	••	••	••
	, , , , , , , , , , , , , , , , , , ,			
	Reasons for withdrawal of entire bu intimated (July 2015).	dgeted fund by way	of surrender have not been	n specifically
2851	Village and Small Industries			
00				
001	Direction and Administration			
Non Plan				
38. 004	Directorate of Micro & Small Scale E	nterprises [CS]		
	O 29,13.54			
	O 29,13.54 R (-) 9,08.75	20,04.79	21,39.35	+1,34.56
	Small Scale Industries			
Non Plan	Cahama far C.C.I. [CC]			
39. 008	Scheme for S.S.I. [CS]			
	O 22,58.28 R (-) 8,77.24	13,81.04	14,00.07	+19.03
	R (-) 8,77.24			
107	Sericulture Industries			
Non Plan	Scriculture industries			
	Directorate of Sericulture Industries [0	CS]		
	O 26,86.68			
	}	19,29.60	19,34.88	+5.28
	R (-) 7,57.08			

Head		Total grant	Actual expenditure (₹ in lakh)	Excess (+) Saving (-)
41. 014	Scheme for Sericulture Industries [CS]		
	O 51,31.68 R (-) 3,39.45	47,92.23	39,36.96	(-) 8,55.27
	Withdrawal of fund by way of surreconomy measures etc. Reasons for			
	(v) Excess occurred mainly under:			
Head		Total grant	Actual expenditure (₹ in lakh)	Excess (+) Saving (-)
	Village and Small Industries			
00 102	Small Scale Industries			
Plan	STATE PLAN (ANNUAL PLAN	& XII TH PLAN)		
42. SP017	Scheme for Development of SSI [C	'S]		
	O 2,04.00 R 6,19.72 $\left.\begin{array}{c} C \\ C \\ C \end{array}\right.$	8,23.72	8,22.11	(-) 1.61
103	Handloom Industries			
	STATE PLAN (ANNUAL PLAN Scheme for Development of Handle Expansion and Promotional Activit	oom Industries through		
	O 8,00.00 R 18,25.69	26,25.69	26,19.20	(-) 6.49

Actual

Excess (+)

Total grant

Head	Total grant	expenditure (₹ in lakh)	Saving (-)
107	Sericulture Industries		
Plan	STATE PLAN (ANNUAL PLAN & XII TH PLAN)		
44. SP018			
	O 1,00.00		
	O 1,00.00 $\left.\begin{array}{ccc} & & & & \\ & & & & \\ & & & & \\ & & & & $	2,06.26	+4.01
	Reasons for enhancement of fund through re-appropriation a sub-heads have not been intimated (July 2015).	and final excess / sav	ing in the above
Revenue (Ca	harged)		
	(i) The appropriation closed with a saving of $\ref{7.79}$ lakh (5.29 psaving was surrendered by the department during the year.	per cent of the appropri	ation). The entire
Capital (Vo	ted)		
	(i) In view of overall saving of ₹ 1,28,57.31 lakh (55.93 supplementary provision of ₹ 39,38.71 lakh in March 2015 prov		rovision) in the grant,
	(ii) Surrender of $\ref{1,41,58.85}$ lakh out of overall saving of $\ref{1,22}$	8,57.31 lakh proved to	be injudicious.
	(iii) Saving occurred mainly under:		
Head	Total grant	Actual expenditure	Excess (+) Saving (-)
4851	Capital Outlay on Village and Small Industries	(₹ in lakh)	
00	Capital Outlay on 4 mage and Small Industries		
	Small Scale Industries		
	STATE PLAN (ANNUAL PLAN & XII TH PLAN)		
	Infrastructure Development and Cluster Development out of WBCETF		
	S 30,39.71		
	$ \begin{array}{ccc} S & 30,39.71 \\ R & (-) 30,39.71 \end{array} $		
	Creation of fund by way of supplementary provision was state existing different Industrial Estates and cluster Development. Respectively, and have not been intimated (July 2015).		

of entire fund have not been intimated (July 2015).

Head	Total grant	Actual expenditure (₹ in lakh)	Excess (+) Saving (-)
4851	Capital Outlay on Village and Small Industries		
00			
109	Composite Village and Small Industries Co-operatives		
Plan	STATE PLAN (ANNUAL PLAN & XII TH PLAN)		
46. SP001	State Participation in Share Capital of Co-operative Spinning Mills at Serampur [CS]		
	O 1,00.00		
	O 1,00.00 R (-) 1,00.00 $\left.\begin{array}{c} \\ \\ \end{array}\right.$	••	••
47. SP006	Share Participation in Paschimbanga Resham Silpi Samabaya Mahasangha		
	O 1,50.00		
	$ \begin{array}{ccc} O & & 1,50.00 \\ R & & (-) 1,50.00 \end{array} $	••	••
789	Special Component Plan for SC		
Plan	STATE PLAN (ANNUAL PLAN & XII TH PLAN)		
48. SP020	Development Scheme for Khadi and Village Industries [CS]		
	S 2.90.00		
	S 2,90.00 R (-) 2,90.00	••	••
	()2,70.00		
796	Tribal Areas Sub-Plan		
Plan	STATE PLAN (ANNUAL PLAN & XII TH PLAN)		
49. SP023	Development Scheme for Khadi and Village Industries [CS]		
	S 90.00		
	$ \left.\begin{array}{ccc} S & 90.00 \\ R & (-) 90.00 \end{array}\right} $	••	••
6851	Loans for Village and Small Industries		
00			
195	Loans to Composite Village and Small Industries		
Non Plan			
50. 010	Loans to Handloom Industries (W. B. State Handloom weavers Comp. Society 144)	-	
	op. Society Ltd.) O 3,24.00		
	O 3,24.00 R (-) 3,24.00 \cdot	••	••
	(*) 3,24.00		

Head		Total grant	Actual expenditure (₹ in lakh)	Excess (+) Saving (-)		
4851	Capital Outlay on Village and Small	Industries				
00						
789	Special Component Plan for SC					
Plan	STATE PLAN (ANNUAL PLAN & X	(II TH PLAN)				
51. SP004	Industrial Infrastructure Development S	Scheme (RIDF) [CS]				
	O 11,00.00					
	O 11,00.00 R (-) 9,87.55	1,12.45	1,12.45	••		
	, , , , , , , , , , , , , , , , , , ,					
796	796 Tribal Areas Sub-Plan					
Plan	STATE PLAN (ANNUAL PLAN & Y	KII TH PLAN)				
52. SP004	Industrial Infrastructure Development S	Scheme (RIDF) [CS]				
	O 3.00.00)					
	O 3,00.00 R (-) 2,69.33	30.67	30.67	••		
	., ,					
	Loans for Village and Small Industri	es				
00						
	Loans to Composite Village and Small	Industries				
Non Plan						
53. 019	Loans to West Bengal State Handloom Limited for Payment of Outstanding Ba					
)					
	O 5,92.00 R (-) 3,44.93	2,47.07	2,47.07	••		
	R (-) 3,44.93 J					
	No tangible reason for surrender of fund based on actual expenditure in the above cases have been intimated (July 2015).					

	Head			Total grant	Actual expenditure (₹ in lakh)	Excess (+) Saving (-)
	6860	Loans f	or Consumer Industries			
	01	Textiles				
		Loans to	o Co-operative Spinning N	Mills		
	n Plan	Loonst	o Wast Pangal Co aparati	vo Sninning Mille I td. [CS]		
54.	001	Loans to	o west bengal Co-operati	ve Spinning Mills Ltd. [CS]		
		O R	10,14.00 }	11,02.91	11,02.91	
	Reasons for enhancement of fund by way of re-appropriation based on actual expenditure have not been intimated (July 2015).					
	4851	Capital	Outlay on Village and S	Small Industries		
	00					
	102	Small S	cale Industries			
			PLAN (ANNUAL PLA			
55.	SP019		_	ment Scheme (RIDF) [CS]		
		O	36,00.00 (-) 32,32.00	3,68.00	3,78.50	+10.50
		R	(-) 32,32.00]			
56.	SP020	Cost of the proj	Agency Charges for Landect under BRGF(Special)	l and Construction of Building	gs for	
		O	32,00.00	0.62.65	0.62.14	() 0.71
		R	32,00.00 (-) 23,36.35	8,63.65	8,63.14	(-) 0.51
57.	SP022	Scheme	for Development of SSI	[CS]		
		O	14,00.00	2,76.00	1,86.21	(-) 89.79
		R	14,00.00 } (-) 11,24.00 }	2,70.00	1,00.21	(-) 69.79
	789	Special	Component Plan for SC			
58.		Cost of	PLAN (ANNUAL PLA Agency Charges for Land ect under BRGF(Special)	N & XII TH PLAN) I and Construction of Building	gs for	
		O R	11,00.00 } (-) 10,79.14 }	20.86	69.87	+49.01

Head		Total grant	Actual expenditure (₹ in lakh)	Excess (+) Saving (-)	
796	Tribal Areas Sub-Plan				
Plan	STATE PLAN (ANNUAL PLAN	& XII TH PLAN)			
59. SP018	Cost of Agency Charges for Land and Construction of Buildings for the project under BRGF(Special)				
	O 3,00.00 R (-) 2,94.04	5.96	5.90	(-) 0.06	
	R $(-)$ 2,94.04				
	Reasons for surrender of funds and (July 2015).	d final saving / excess in the	above cases have no	ot been intimated	

6860 Loans for Consumer Industries

01 Textiles

190 Loans to Public Sector and Other Undertakings

Non Plan

60. 019 Kalyani Spinning Mill [CS]

O 24,00.00
R (-) 2,46.47
$$21,53.53$$
 21,53.53 ...

Reasons for surrender of fund based on actual expenditure have not been specifically intimated (July 2015).

Head	(iv) Excess occurred mainly under:	Total grant	Actual expenditure (₹ in lakh)	Excess (+) Saving (-)			
4851	Capital Outlay on Village and Small	Industries					
00							
109	Composite Village and Small Industrie	Composite Village and Small Industries Co-operatives					
	STATE PLAN (ANNUAL PLAN &						
61. SP067	1. SP067 Equity Participation for Kangsabati Co-operative Spinning Mill [CS]						
	O 25.00	25.00	8,96.89	+8,71.89			
	Reasons for excess have not been intim	ated (July 2015).					
4851	Capital Outlay on Village and Small	Industries					
	Composite Village and Small Industrie	-					
	STATE PLAN (ANNUAL PLAN & Equity Participation for Kangsabati Co Ltd (NCDC)[CS]		ills				
		••	4,71.00	+4,71.00			
Reasons for incurring expenditure without budget provision have not been intimated (July 2015).							
Capital (Ch	arged)						
	 (i) In view of overall saving of ₹1.07 lakh in the appropriation, supplementary provision of ₹5.00 lakh in March 2015 proved to be excessive. (ii) Entire amount of saving of ₹1.07 lakh was surrendered by the department during the year. 						

Grant No. 12 PLANNING (All Voted)

Section and Major Head	Total grant	Actual expenditure (₹ in thousand)	Excess (+) Saving (-)		
REVENUE -					
Major Head					
2505 Rural Employment					
2575 Other Special Areas Programm	Other Special Areas Programmes				
3451 Secretariat-Economic Services					
3454 Census Surveys and Statistics					
Voted - Original 2,48,17,23 Supplementary Amount surrendered during the year (31 March 2015)	2,48,17,23	2,34,04,02	(-) 14,13,21 4,87,27		

CAPITAL -

Major Head

4235 Capital Outlay on Social Security and Welfare

4575 Capital Outlay on other Special Areas Programmes

Voted -

Original	90,00,00	94,89,00	60,00,00	(-) 34,89,00
Supplementary	4,89,00			
Amount surrendered during	,			20,49,00
the year (31 March 2015)				

Notes and Comments -

Revenue (Voted)

- (i) The grant closed with a saving of ₹ 14,13.21 lakh (5.69 per cent of budget provision).
- (ii) Out of saving of ₹ 14,13.21 lakh only an amount of ₹ 4,87.27 lakh was surrendered by the department during the year.
- (iii) Similar saving of ₹ 26,58.41 lakh occurred in the grant during 2013-2014.

(iv) Saving occurred mainly under:

Head Total grant Actual Excess (+) expenditure Saving (-) (₹ in lakh)

3454 Census Surveys and Statistics

- 02 Surveys and Statistics
- 800 Other Expenditure

Non Plan

- 1. 001 Bureau of Applied Economics and Statistics [DP]
 - O 3,95.51 3,95.51 .. (-) 3,95.51

Reasons for non-utilisation of entire budgeted fund have not been intimated (July 2015).

2505 Rural Employment

- 60 Other Programmes
- 800 Other Expenditure

Non Plan

2. 001 District Plan Scheme [DP]

$$\begin{array}{ccc}
O & & 48,19.63 \\
R & & (-) 1.01
\end{array}$$

$$48,18.62 & 30,56.10 & (-) 17,62.52$$

Plan STATE PLAN (ANNUAL PLAN & XII TH PLAN)

3. SP001 District Plan Scheme [DP]

3451 Secretariat-Economic Services

00

090 Secretariat

Non Plan

4. 038 Department of Planning [DP]

$$\begin{array}{ccc}
O & 7,13.63 \\
R & (-) 1,72.52
\end{array} \qquad 5,41.11 \qquad 5,54.48 \qquad +13.37$$

Surrender of fund in the above sub-heads was made without specifying any reasons. Reasons for final saving/excess have not been intimated (July 2015).

(v) Saving mentioned above was partly counter-balanced by excess mainly under :

Head **Total grant** Actual Excess (+) expenditure Saving (-) (₹ in lakh) 2575 Other Special Areas Programmes 60 Others 796 Tribal Areas Sub-Plan Plan STATE PLAN (ANNUAL PLAN & XII TH PLAN) 5. SP007 Bidhayak Elaka Unnayan Prakalpa [DP] O 12,00.00 +1,50.00 10,50.00 800 Other Expenditure Plan STATE PLAN (ANNUAL PLAN & XII TH PLAN) 6. SP017 Bidhayak Elaka Unnayan Prakalpa [DP] O +5,20.00 1,32,90.00 1,27,70.00 R

Enhancement of fund in the above sub-heads was made by way of re-appropriation from the sub-head at Sl. No. 7 for release of additional fund for BEUP. Reasons for final excess have not been intimated (July 2015).

Head		Total grant	Actual expenditure (₹ in lakh)	Excess (+) Saving (-)	
2575	Other Special Areas Programmes				
60	Others				
789	Special Component Plan for SC				
	n STATE PLAN (ANNUAL PLAN & XII TH PLAN)				
7. SP002	Bidhayak Elaka Unnayan Prakalpa [D	P]			
	O 40,80.00 R (-) 2,00.00	38,80.00	44,40.00	+5,60.00	

Withdrawal of fund of ₹ 2,00.00 lakh from the sub-head was made for providing additional fund to the sub-heads at Sl. No. 5 and 6. Reasons for final excess have not been intimated (July 2015).

Capital (Voted)

- (i) in view of saving of ₹ 34,89.00 lakh in the grant (36.77 per cent of total budget provision). Supplementary provision of ₹ 4,89.00 lakh proved unnecessary.
- (ii) Out of total savings of ₹ 34,89.00 lakh the department surrendered only an amount of ₹ 20.49 lakh.
- (iii) Saving occurred mainly under:

	Total grant	Actual	Excess (+)
Head		expenditure	Saving (-)
		(₹ in lakh)	

- 4575 Capital Outlay on other Special Areas Programmes
 - 60 Others
- 800 Other Expenditure

Plan STATE PLAN (ANNUAL PLAN & XII TH PLAN)

8. SP027 Land and Building of the Department of Planning [DP]

$$\begin{array}{ccc} S & & 4,39.00 \\ R & & (\text{-})\,4,39.00 \end{array} \right\} \qquad \qquad ...$$

Surrender of entire fund was made without specifying any reason.

Actual Excess (+) **Total grant** expenditure Saving (-) Head (₹ in lakh) 4575 Capital Outlay on other Special Areas Programmes 02 Backward Areas 001 Backward Regions Grant Fund (BRGF) Plan STATE PLAN (ANNUAL PLAN & XII TH PLAN) 9. SP001 Implementation of Integrated Action Plan (Central Share) (BRGF) [DP] 90,00.00 } O 74,40.00 60,00.00 (-) 14,40.00 R

Surrender of fund proved unrealistic in view of final saving. Reasons for final saving have not been intimated (July 2015).

87

Grant No. 13 HIGHER EDUCATION (All Voted)

Section and Major Head		Total grant	Actual expenditure	Excess (+)
			(₹ in thousand)	Saving (-)
REVEN	NUE -			
Major 1	Head			
2202	General Education			
2203	Technical Education			
2204	Sports and Youth Services			
2205	Art and Culture			
2251	Secretariat-Social Services			
3454	Census Surveys and Statistics			
Voted -	nal 23,88,27,71	24,46,07,03	23,81,34,45	(-) 64,72,58
_	nal $23,88,27,71$ lementary $57,79,32$	24,40,07,03	23,01,34,43	(-) 04,72,30
	unt surrendered during ear (31 March 2015)			Nil

CAPITAL -

Major Head

4202 Capital Outlay on Education, Sports, Art and Culture

5054 Capital Outlay on Roads and Bridges

Voted -)			
Original	1,28,15,10	1,39,70,10	1,15,12,18	(-) 24,57,92
Supplementary	11,55,00	, , ,		(, , , ,
Amount surrendered	during			Nil
the year (31 March 20	015)			

Notes and Comments -

Revenue (Voted)

(i) Though the overall saving of ₹ 64,72.58 lakh (2.65 per cent) in the grant did not exceed 5.00 per cent of the total provisions, some remarkable variations in between budget provisions and expenditures were noticed.

(ii) Saving occurred mainly under:

I	Head		Total grant	Actual expenditure (₹ in lakh)	Excess (+) Saving (-)
	2203	Technical Education			
	00				
	112	Engineering/Technical College	es and Institutes		
Non	Plan				
1.	003	College of Ceramic Technolog	gy, Calcutta [EH]		
		O 3,94.38 S 1,76.87	5,71.25	3,23.46	(-) 2,47.79
2.	004	Engineering College at Jalpaig	guri [EH]		
		O 7,69.66 S 1,57.36	9,27.02	6,97.05	(-) 2,29.97
3.	005	College of Textile Technology O 5.44.45		0.05.00	() 1.76.45
		O 5,44.45 S 7.77	5,52.22	3,75.77	(-) 1,76.45

2202 General Education

- 03 University and Higher Education
- 103 Government Colleges and Institutes

Non Plan

4. 009 Government Colleges and Institutes [EH]

Augmentation of fund by supplementary provision in March 2015 in the above cases was stated to be required for additional requirement of establishment charges. Reasons for final savings have not been intimated (July 2015).

(-) 14,66.42

	Head		Total grant	Actual expenditure (₹ in lakh)	Excess (+) Saving (-)
	2202	General Education			
	03	University and Higher Education			
	001	Direction and Administration			
No	n Plan				
5.	001	Directorate of Education [EH]			
		O 16,55.71	16,55.71	10,97.70	(-) 5,58.01
	102	Assistance to Universities			
No	n Plan				
6.	001	Calcutta University [EH]			
		O 2,23,39.30	2,23,39.30	2,00,29.01	(-) 23,10.29
7.	002	Jadavpur University [EH]			
0	003	O 1,72,18.76 Kalyani University [EH]	1,72,18.76	1,68,29.09	(-) 3,89.67
8.	003	O 76,96.04	76,96.04	63,65.06	(-) 13,30.98
9.	004	Burdwan University [EH]	70,70.04	03,03.00	(-) 13,30.96
		O 1,06,53.28	1,06,53.28	96,33.68	(-) 10,19.60
10.	005	North Bengal University [EH]			
		O 62,48.81	62,48.81	60,27.07	(-) 2,21.74
11.	006	Rabindra Bharati University [EH]			
	014	O 48,30.17	48,30.17	44,51.73	(-) 3,78.44
12.	014	Establishment of a New Universit		0.00.02	() 1 70 1 (
13.	015	O 10,62.19 Establishment of a New Universit	10,62.19 v at Malda [EH]	8,90.03	(-) 1,72.16
13.		O 6,47.23	6,47.23	5,49.02	(-) 98.21
14.	018	Establishment of a new University	· · · · · · · · · · · · · · · · · · ·	, , , , ,	()//
		O 4,28.00	4,28.00	1,59.70	(-) 2,68.30
15.	019	Establishment of Kazi Nazrul Uni	versity Barddhaman		
		O 4,28.00	4,28.00	1,50.00	(-) 2,78.00
	103	Government Colleges and Institut	es		
No	n Plan				
16.	010	Bidhan Nagar Government Colle	ge [EH]		
	011	O 13,30.77	13,30.77	8,09.39	(-) 5,21.38
17.		Haldia Government College [EH] O 4,50.84	4,50.84	3,23.84	(-) 1,27.00
18.		STATE PLAN (ANNUAL PLAN Development of Other Government			
	001	O 4,12.50	4,12.50	2,74.95	(-) 1,37.55
		,	•	•	

Н	lead	Total grant	Actual expenditure (₹ in lakh)	Excess (+) Saving (-)
	104	Assistance to Non-Government Colleges and Institutes		
Non	Plan			
19.	007	Salary Deficit Schemes for Non-Government Colleges	[EH]	
		O 22,21.51 22,21.51	2,97.96	(-) 19,23.55
		STATE PLAN (ANNUAL PLAN & XII TH PLAN)		
20. S	P002	Development of Non-Government Colleges [EH]		
		O 22,00.00 22,00.00	20,67.55	(-) 1,32.45
21. S	P006	Incentive to Non-Government Colleges under State Le Assessment Scheme [EH]		
		O 3,24.50 3,24.50	2,40.50	(-) 84.00
	112	Institutes of Higher Learning		
Non	Plan			
22.	005	Development of Centre of Excellence in Social Science Development Studies, Kolkata [EH]	es Institute of	
		O 2,60.84 2,60.84	1,76.00	(-) 84.84
	800	Other Expenditure		
	Plan	STATE PLAN (ANNUAL PLAN & XII TH PLAN)		
23. S	P001	National Services Scheme (State Share) [EH]		
		O 3,30.00 3,30.00	1,80.19	(-) 1,49.81
24. S	P015	National Service Scheme (Central Share) (OCASPS)	[EH]	
		O 3,85.00 3,85.00	2,51.30	(-) 1,33.70
	80	General		
	800	Other Expenditure		
Non	Plan			
25.	024	Assistance to Messes and Hostels Attached to Government Institutions for Students' Welfare [E		
		O 9,23.24 9,23.24	8,32.71	(-) 90.53
	2203	Technical Education		
	00			
	001	Direction and Administration		
Non	Plan			
26.	001	Directorate of Technical Education [EH]		
		O 2,93.45 2,93.45	1,96.19	(-) 97.26
NT.		Engineering/Technical Colleges and Institutes		. /
Non 27.		College of Textile Technology, Berhampur [EH]		
-		O 4,41.22 4,41.22	2,83.11	(-) 1,58.11

Hea	ad		1	Total grant	Actual expenditure (₹ in lakh)	Excess (+) Saving (-)
28. 00	06	College of L	eather Technology, Calcutta	a [EH]		
		O	5,79.31	5,79.31	3,26.12	(-) 2,53.19
			AN (ANNUAL PLAN & X at of Engineering Colleges [
		O	4,50.00	4,50.00	1,66.68	(-) 2,83.32
	2 04 00 01	Sports and Thysical Edu	Youth Services			
Non Pl		,				
30.	003	Youth Welfa	are Works under Physical E	ducation Directorate [EH]		
	20.4	0	2,33.42	2,33.42	1,40.26	(-) 93.16
31.)04	_	at and Expansion of Teacher		1.75.20	() 1.00.62
		0	3,64.82	3,64.82	1,75.20	(-) 1,89.62
1	00	Art and Cul				
Non Pl						
32.	001		College of Arts and Crafts	-		
1 Non Pl		O Archives	3,98.46	3,98.46	2,29.37	(-) 1,69.09
		Developmen O	t of State Archives [EH] 3,24.65	3,24.65	2,34.53	(-) 90.12
		Secretariat-	Social Services			
0		Secretariat				
Non Pla 34. 0		Education D	epartment [EH]			
		O	11,62.04	11,62.04	7,60.62	(-) 4,01.42
	Reasons for saving in the above cases have not been intimated (July 2015).					

Head			Total grant	Actual expenditure (₹ in lakh)	Excess (+) Saving (-)
2202	General Ed	lucation			
03	University of	and Higher Education			
800	Other Exper	nditure			
Non Plan					
35. 008		ent of New Colleges in ourses of Study in Exis	acluding Diversification of sting Colleges [EH]		
	O	2,03.15	2,03.15	••	(-) 2,03.15
80	General				
800	Other Exper	nditure			
Plan	STATE PL	AN (ANNUAL PLAN	N & XII TH PLAN)		
36. SP003	Publication	of District Gazetteers			
	O	1,00.00	1,00.00	••	(-) 1,00.00
2203	Technical I	Education			
00					
102	Assistance t	to Universities for Tec	hnical Education		
Plan	STATE PL	AN (ANNUAL PLAN	N & XII TH PLAN)		
37. SP001	Bengal Eng	ineering and Science U	University, Shibpur [EH]		
	О	2,50.00	2,50.00		(-) 2,50.00
38. SP002	2 Setting up o	of Techinical Universit	ty [EH]		
	O	1,00.00	1,00.00	••	(-) 1,00.00
2205	Art and Cu	ılture			
00					
102	Promotion of	of Arts and Culture			
Non Plan					
		a Mission Institute of C	Culture, Golpark, Kolkata [EH]		
	О	3,12.31	3,12.31	••	(-) 3,12.31

Reasons for non-utilisation of entire budget provision in the above cases have not been intimated (July 2015).

Head			Total grant	Actual expenditure (₹ in lakh)	Excess (+) Saving (-)
2202	General E	ducation			
03	University	and Higher Educati	on		
103	Governmen	nt Colleges and Insti	itutes		
Plan	STATE PI	LAN (ANNUAL PL	AN & XII TH PLAN)		
40. SP003	Developme	ent of Hooghly Moh	sin College, Hooghly [EH]		
	O	1,37.50	1,37.50	47.43	(-) 90.07
2203	Technical	Education			
00					
	Assistance	to Universities for T	Technical Education		
Non Plan	D 15		V		
41. 001		_	ce University, Shibpur [EH]	0.16	() 40 44 00
000	0	49,45.14	49,45.14	0.16	(-) 49,44.98
800 Non Plan	Other Expe	enditure			
	Engineerin	g and Technical Inst			(-) 4,48.40
	0	5,44.77	5,44.77	96.37	
	Art and Co	ulture			
00	A 1:				
	Archives		AND O WHETH DE AND		
			AN & XII TH PLAN) Media of Records [EH]		
15. 21 002	0	2,00.00	2,00.00	12.47	(-) 1,87.54
	Reasons for		cases have not been intimated (J		.,,,

(iii) Saving mentioned above was partly counter-balanced by excess as under :

Head		Total grant	Actual expenditure (₹ in lakh)	Excess (+) Saving (-)			
2202	General Education						
03)3 University and Higher Education						
104	104 Assistance to Non-Government Colleges and Institutes						
Non Plan	C						
	A CAROLINA III	Con Frid					
44. 001	Assistance to Non-Govt. College and Inc	stitutes [EH]					
	O $10,29,26.94$ S $28,19.90$	10,57,46.84	10,73,64.92	+16,18.08			
	Augmentation of fund by supplement additional requirement of establishme (July 2015).						
2202	General Education						
03	University and Higher Education						
102	Assistance to Universities						
Non Plan							
45. 009	Development of Universities [EH]						
	O 68.50	68.50	75,58.91	+74,90.41			
46. 016	Presidency University [EH]						
Plan	O 5,08.46 STATE PLAN (ANNUAL PLAN & X	5,08.46	11,08.46	+6,00.00			
	Development of Universities [EH]	MI III I LAN					
	O 1,06,26.87	1,06,26.87	1,10,70.68	+4,43.81			
103	Government Colleges and Institutes						
Plan	STATE PLAN (ANNUAL PLAN & X	III TH PLAN)					
48. SP002	Development of Darjeeling Govt. Colle	ge, Darjeeling [EH]					
	O 1,10.00	1,10.00	2,32.49	+1,22.49			
104	Assistance to Non-Government College	es and Institutes					
Plan	STATE PLAN (ANNUAL PLAN & X	(II TH PLAN)					
49. SP016	Rashtriya Uchchtar Shiksha Abhiyan (S	State Share) (OCASPS) [EH]				
	O 35.00	35.00	1,40.00	+1,05.00			
50. SP017	Rashtriya Uchchtar Shiksha Abhiyan (C [EH]	Central Share) (OCASPS	5)				
	O 65.00	65.00	2,60.00	+1,95.00			

Head			Total grant	Actual expenditure (₹ in lakh)	Excess (+) Saving (-)
2205	Art and Cu	lture			
00					
102	Promotion o	of Arts and Culture			
Non Plan					
51. 004	Grants for D	Development of Cultur	al and Aesthetic Education [EH]	
	O	2,35.88	2,35.88	3,17.36	+81.48
Plan	STATE PL	AN (ANNUAL PLAN	N & XII TH PLAN)		
52. SP001 Improvement and Development of Organisations Devoted to Cultural, Aesthetic and Educational Activities [EH]					
	O	5,10.00	5,10.00	5,93.20	+83.20
Reasons for excess in the above cases have not been intimated (July 2015).					
2203	Technical E	Education			

00

112 Engineering/Technical Colleges and Institutes

Plan CENTRALLY SPONSORED (NEW SCHEMES)

53. CS001 State Project Facilitation Programme (TEQIP-II) [EH]

34,17.00 +34,17.00

Plan STATE PLAN (ANNUAL PLAN & XII TH PLAN)

54. SP010 State Project Facilitation Unit under Technical Education Quality Improvement Programme (TEQIP) [State share] [EH]

.. 10,80.67 +10,80.67

Reasons for incurring expenditure without budget provision in the above cases have not been intimated (July 2015).

Capital (Voted)

- (i) In view of saving of ₹ 24,57.92 lakh in the grant, supplementary provision of ₹ 11,55.00 lakh obtained in March 2015 proved unjustified.
- (ii) No portion of saving of ₹ 24,57.92 lakh (17.59 per cent of total budget provision) was surrendered by the department during the year.
- (iii) Similar saving of ₹ 37,97.51 lakh (41.40 per cent) was observed in the grant during 2013-2014.

(iv) Saving occurred mainly under:

Head		Total grant	Actual expenditure (₹ in lakh)	Excess (+) Saving (-)
4202	Capital Outlay on Education, S	ports, Art and Culture		
02	Technical Education			
105	Engineering/Technical Colleges a	and Institutions		
Plan	STATE PLAN (ANNUAL PLA	N & XII TH PLAN)		
55. SP001	Development of Engineering Col	leges (Higher) [EH]		
	$ \begin{array}{ccc} O & & 8,00.00 \\ S & & 7,85.00 \end{array} $	15,85.00	13,76.33	(-) 2,08.67
	Augmentation of fund by supple additional provision for developm intimated (July 2015).			

4202 Capital Outlay on Education, Sports, Art and Culture

- 01 General Education
- 203 University and Higher Education

Plan STATE PLAN (ANNUAL PLAN & XII TH PLAN)

56. SP005 Establishment of New Government Colleges (Higher) [EH]

O 81,00.00 81,00.00 66,27.70 (-) 14,72.30

Reasons for saving have not been intimated (July 2015).

Head		Tota	l grant	Actual expenditure (₹ in lakh)	Excess (+) Saving (-)
4202	Capital Outlay	y on Education, Sports, Art	and Culture		
01	General Educa	tion			
203	University and	Higher Education			
Plan	STATE PLAN	(ANNUAL PLAN & XII T	TH PLAN)		
57. SP011	•	of Presidency University [EH	-		
	O 5	,00.00	5,00.00	••	(-) 5,00.00
		n-utilisation of entire budgete	ed fund have not been in	ntimated (July 2015).	
03	Sports and You				
800	Other Expendit		THE DE AND		
		(ANNUAL PLAN & XII T) Shuildings related to NCC ac	· · · · · · · · · · · · · · · · · · ·		
	S 2	2,40.00	2,40.00	**	(-) 2,40.00
	of buildings rel	d by supplementary provision lated to NCC activities. Rea Bl. Nos. 57 and 58 have not b	sons for non-utilisation	n of entire budget pro	
4202	Capital Outlay	y on Education, Sports, Art	and Culture		
01	General Educa	tion			
203	University and	Higher Education			
Plan	STATE PLAN	(ANNUAL PLAN & XII T	TH PLAN)		
59. SP006	Development of	of Govt. B. Ed. Colleges (Hig	her) [EH]		
	О	88.00	88.00	5.48	(-) 82.52
02	Technical Educ	cation			
105	Engineering/Te	echnical Colleges and Institut	tions		
		(ANNUAL PLAN & XII T	, , , , , , , , , , , , , , , , , , ,		
60. SP003	(Higher) [EH]	of the College of Leather Tec	nnology, Calcutta		
		,65.00	1,65.00	21.50	(-) 1,43.50
61. SP005	(Higher) [EH]	of the College of Textile Tech			
		,75.00	1,75.00	50.64	(-) 1,24.36
03	Sports and You				
	Other Expendit				
		(ANNUAL PLAN & XII T	•		
02. SP001		ing Facilities in Physical Edu		10 07	() 1 01 12
	-	,50.00 ing in the above cases have n	1,50.00 ot been intimated (July	48.87	(-) 1,01.13
	ixcasulis IUI Sav	ing in the above cases have h	or occu mumaicu (Jury	201 <i>3</i> j.	

(v) Excess occurred mainly under:

	Total grant	Actual	Excess (+)
Head	<u> </u>	expenditure	Saving (-)
		(₹ in lakh)	

5054 Capital Outlay on Roads and Bridges

- 04 District and Other Roads
- 789 Special component plan for SC

Plan STATE PLAN (ANNUAL PLAN & XII TH PLAN)

63. SP018 Establishment of new Government Engineering College

$$\begin{array}{ccc}
O & & 2,79.00 \\
S & & 30.00
\end{array} \qquad 3,09.00 \qquad 8,56.21 \qquad +5,47.21$$

Enhancement of fund by supplementary provision in March 2015 was stated to be required for additional fund for establishment of new Government Engineering Colleges. Reasons for final excess have not been intimated (July 2015).

4202 Capital Outlay on Education, Sports, Art and Culture

- 04 Art and Culture
- 104 Archives

Plan STATE PLAN (ANNUAL PLAN & XII TH PLAN)

64. SP001 Development of State Archives - (Higher) [EH]

O 1,11.10 1,11.10 3,93.97 +2,82.87

Reasons for excess have not been intimated (July 2015).

99

Section and Major Head		Total grant	Actual expenditure	Excess (+) Saving (-)
			(₹ in thousand)	Saving (-)
REVE	NUE -			
Major	Head			
2202	General Education			
2205	Art and Culture			
2235	Social Security and Welfare			
2251	Secretariat-Social Services			
2515	Other Rural Development Pr	ogrammes		
Voted	-			
Orig	}	2,78,93,91	2,21,43,65	(-) 57,50,26
	J			
Amo	ount surrendered during			Nil

CAPITAL -

Major Head

4202 Capital Outlay on Education, Sports, Art and Culture

Voted -

Original	8,00,00	8,00,00	3,40,96	(-) 4,59,04
Supplementary	. }			
Amount surrendered during	,			Nil
the year (31 March 2015)				

Notes and Comments -

the year (31 March 2015)

Revenue (Voted)

- (i) In view of overall saving of ₹ 57,50.26 lakh in the grant (20.61 per cent of total saving), supplementary provision of ₹ 12,22.00 lakh obtained in March 2015 proved to be unjustified.
- (ii) No portion of saving of $\stackrel{?}{\sim}$ 57,50.26 lakh was surrendered by the department during the year. Similar saving was noticed in the grant during the last five years as under:

Year	Sav	ings
	Amount	Percentage
	(₹ in lakh)	
2013-2014	50,52.69	20.46
2012-2013	75,77.71	27.48
2011-2012	1,23,52.51	50.10
2010-2011	37,60.63	17.93
2009-2010	14,41.60	8.60

(iii) Saving occurred mainly under: Actual Excess (+) **Total grant** expenditure Saving (-) Head (₹ in lakh) 2202 General Education 04 Adult Education 789 Special Component Plan for SC Plan STATE PLAN (ANNUAL PLAN & XII TH PLAN) 1. SP003 Support Educational Development including Teacher Training and Adult Education (Central Share) S 1.83.30 3,66.60 (-)3,66.60R Creation of fund through supplementary provision obtained in March 2015 was stated to be required for educational development including teacher training and adult education. Enhancement of fund to the sub-head was made by way of re-appropriation from the sub-head at Sl. No. 18. Reasons for nonutilisation of entire budgeted fund have not been intimated (July 2015). 2202 General Education 02 Secondary Education 789 Special Component Plan for SC Plan STATE PLAN (ANNUAL PLAN & XII TH PLAN) 2. SP010 Provision for Part Time Education [EM] 2,00.00 2,00.00 (-) 2,00.00 796 Tribal Areas Sub-Plan Plan STATE PLAN (ANNUAL PLAN & XII TH PLAN) 3. SP010 Expansion of Teaching and Educational Facilities for Children of Age Group 11-14 -- Provision for Part-time Education [EM] 1.00.00 1.00.00 (-) 1,00.00 2235 Social Security and Welfare 02 Social Welfare 789 Special component plan for SC Plan STATE PLAN (ANNUAL PLAN & XII TH PLAN) 4. SP033 Development and Expansion of Social Welfare Homes [EM] 3,80.00 3,80.00 (-)3,80.00

Reasons for non-utilisation of entire budgeted fund have not been intimated (July 2015).

200 Final	Head			Total grant	Actual expenditure (₹ in lakh)	Excess (+) Saving (-)
Non Plan	2202	General I	Education			
None Plane	04	Adult Edu	ıcation			
Signature Final Strangsheming of Administrative Structure Final	001	Direction	and Administration			
Companies	Non Plan					
Non Plan Final F	5. 001	Strengthe	ning of Administrativ	re Structure [EM]		
Non Plan		O	2,43.47	2,43.47	1,47.12	(-) 96.35
6. 004 Literacy Programme [EM]	200	Other Adu	ult Education Progran	nmes		
Tribal Areas Sub-Plan STATE PLAN (ANNUAL PLAN & XII TH PLAN)	Non Plan					
Tribal Areas Sub-Plan	6. 004	Literacy F	Programme [EM]			
Plan STATE PLAN (ANNUAL PLAN & XII TH PLAN) 7. SP002 Literacy Programme [EM] 0 1,15.00 1,15.00 29.64 (-) 85.36 05 Language Development		O	3,32.32	3,32.32	1,26.58	(-) 2,05.74
7. SP002 Literacy Programme [EM] 0 1,15.00 1,15.00 29.64 (-) 85.36 105 Language Development 789 Special Component Plan for SC Plan STATE PLAN (ANNUAL PLAN & XII TH PLAN) 8. SP001 Development of Institutions for Education of the Handicapped [EM] 0 2,38.00 2,38.00 1,36.45 (-) 1,01.55 800 Other Expenditure Non Plan 9. 003 Grants to Other Institutions for Education of the Handicapped [EM] 0 21,94.27 21,94.27 17,60.50 (-) 4,33.77 10. 004 Grants to Non-Govt. Institutions for Education of the Handicapped [EM] 0 3,82.67 3,82.67 1,66.76 (-) 2,15.91 80 General 10 Direction and Administration Non Plan 11. 006 Directorate of Library Services [EM] 0 1,08,42.91 1,08,42.91 1,06,25.69 (-) 2,17.22 800 Other Expenditure Non Plan 12. 001 Strengthening of School Education Service [EM]	796	Tribal Are	eas Sub-Plan			
1,15.00	Plan	STATE P	PLAN (ANNUAL PL	AN & XII TH PLAN)		
1	7. SP002	Literacy F	Programme [EM]			
789 Special Component Plan for SC Plan STATE PLAN (ANNUAL PLAN & XII TH PLAN)		О	1,15.00	1,15.00	29.64	(-) 85.36
Plan STATE PLAN (ANNUAL PLAN & XII TH PLAN) 8. SP001 Development of Institutions for Education of the Handicapped [EM] 0 2,38.00 2,38.00 1,36.45 (-) 1,01.55 800 Other Expenditure Non Plan 9. 003 Grants to Other Institutions for Education of the Handicapped [EM] 0 21,94.27 21,94.27 17,60.50 (-) 4,33.77 10. 004 Grants to Non-Govt. Institutions for Education of the Handicapped [EM] EM] 0 3,82.67 3,82.67 1,66.76 (-) 2,15.91 80 General 001 Direction and Administration Non Plan 11. 006 Directorate of Library Services [EM] 0 1,08,42.91 1,08,42.91 1,06,25.69 (-) 2,17.22 800 Other Expenditure Non Plan 12. 001 Strengthening of School Education Service [EM]	05	Language	e Development			
8. SP001 Development of Institutions for Education of the Handicapped [EM] 0 2,38.00 2,38.00 1,36.45 (-) 1,01.55 800 Other Expenditure Non Plan 9. 003 Grants to Other Institutions for Education of the Handicapped [EM] 0 21,94.27 21,94.27 17,60.50 (-) 4,33.77 10. 004 Grants to Non-Govt. Institutions for Education of the Handicapped [EM] 0 3,82.67 3,82.67 1,66.76 (-) 2,15.91 80 General 10. Direction and Administration Non Plan 11. 006 Directorate of Library Services [EM] 0 1,08,42.91 1,08,42.91 1,06,25.69 (-) 2,17.22 800 Other Expenditure	789	Special Co	omponent Plan for SC			
Non Plan						
Non Plan	8. SP001	_			_	
Non Plan 9. 003 Grants to Other Institutions for Education of the Handicapped [EM] 10. 004 Grants to Non-Govt. Institutions for Education of the Handicapped [EM] 0 3,82.67 3,82.67 1,66.76 (-) 2,15.91 80 General 001 Direction and Administration Non Plan 11. 006 Directorate of Library Services [EM] 0 1,08,42.91 1,08,42.91 1,06,25.69 (-) 2,17.22 800 Other Expenditure Non Plan 12. 001 Strengthening of School Education Service [EM]		O	2,38.00	2,38.00	1,36.45	(-) 1,01.55
9. 003 Grants to Other Institutions for Education of the Handicapped [EM] O 21,94.27 21,94.27 17,60.50 (-) 4,33.77 10. 004 Grants to Non-Govt. Institutions for Education of the Handicapped [EM] O 3,82.67 3,82.67 1,66.76 (-) 2,15.91 80 General 11. 006 Direction and Administration Non Plan 11. 006 Directorate of Library Services [EM] O 1,08,42.91 1,08,42.91 1,06,25.69 (-) 2,17.22 800 Other Expenditure Non Plan 12. 001 Strengthening of School Education Service [EM]	800	Other Exp	penditure			
O 21,94.27 21,94.27 17,60.50 (-) 4,33.77 10.						
10. 004 Grants to Non-Govt. Institutions for Education of the Handicapped [EM] O 3,82.67 3,82.67 1,66.76 (-) 2,15.91 80 General O01 Direction and Administration Non Plan 11. 006 Directorate of Library Services [EM] O 1,08,42.91 1,08,42.91 1,06,25.69 (-) 2,17.22 800 Other Expenditure Non Plan 12. 001 Strengthening of School Education Service [EM]	9. 003				_	
EM O 3,82.67 3,82.67 1,66.76 (-) 2,15.91 80 General One Plan One	10 004	_			· ·	(-) 4,33.77
80 General	10. 004		Non-Govt. Institution	is for Education of the Handicapp	jed	
001 Direction and Administration Non Plan 11. 006 Directorate of Library Services [EM] 0 1,08,42.91 1,08,42.91 1,06,25.69 (-) 2,17.22 800 Other Expenditure Non Plan 12. 001 Strengthening of School Education Service [EM]		O	3,82.67	3,82.67	1,66.76	(-) 2,15.91
Non Plan 11. 006 Directorate of Library Services [EM] 0 1,08,42.91 1,08,42.91 1,06,25.69 (-) 2,17.22 800 Other Expenditure Non Plan 12. 001 Strengthening of School Education Service [EM]	80	General				
11. 006 Directorate of Library Services [EM] 0 1,08,42.91 1,08,42.91 1,06,25.69 (-) 2,17.22 800 Other Expenditure Non Plan 12. 001 Strengthening of School Education Service [EM]	001	Direction	and Administration			
O 1,08,42.91 1,08,42.91 1,06,25.69 (-) 2,17.22 800 Other Expenditure Non Plan 12. 001 Strengthening of School Education Service [EM]	Non Plan					
800 Other Expenditure Non Plan 12. 001 Strengthening of School Education Service [EM]	11. 006	Directorat	te of Library Services	[EM]		
Non Plan 12. 001 Strengthening of School Education Service [EM]		O	1,08,42.91	1,08,42.91	1,06,25.69	(-) 2,17.22
12. 001 Strengthening of School Education Service [EM]	800	Other Exp	penditure			
O 11,67.79 11,67.79 8,28.79 (-) 3,39.00	12. 001	_	ning of School Educa			
		0	11,67.79	11,67.79	8,28.79	(-) 3,39.00

	Head			Total grant	Actual expenditure (₹ in lakh)	Excess (+) Saving (-)
	2235	Social Secu	urity and Welfare			
	02	Social Welj	fare			
	001	Direction a	nd Administration			
No	n Plan					
13.	003	Directorate	of Education (Social V	Welfare) [EM]		
		O	5,93.08	5,93.08	4,28.01	(-) 1,65.07
	101	Welfare of	Handicapped			
	Plan	STATE PI	LAN (ANNUAL PLAN	N & XII TH PLAN)		
14.	SP019		Scholarship to the Physical Class - IX & above [F	ically Handicapped Students [EM]		
		O	2,00.00	2,00.00	21.35	(-) 1,78.65
	104	Welfare of	Aged, Infirm and Dest	itute		
No	n Plan					
15.	009	Developme	ent and Expansion of So	ocial Welfare Homes [EM]		
		0	2,98.14	2,98.14	2,05.75	(-) 92.39
1.6			LAN (ANNUAL PLAN			
16.	SP004	O	9,94.00	ocial Welfare Homes [EM] 9,94.00	6,23.11	() 2.70.00
	Reasons for saving in the above cases have not been intimated (July 2015). Similar saving occurred in the sub-heads at Sl. Nos. 5, 6 and 7 since 2012-2013 and Sl. Nos. 13, 14 and 16 during the year 2013-2014.					
	2202	General E	ducation			
	04	Adult Educ	ration			
	800	Other Expe	enditure			
	Plan	STATE PI	LAN (ANNUAL PLAN	N & XII TH PLAN)		
17.	SP005	Literacy Pr	ogramme [EM]			
		O R	11,22.00	5,03.34	2,07.79	(-) 2,95.55

Reduction of fund by way of re-appropriation was made against the sub-head at Sl. No. 21. Reasons for final saving have not been intimated (July 2015).

Head	Tot	tal grant	Actual expenditure (₹ in lakh)	Excess (+) Saving (-)
2202	General Education			
80	General			
800	Other Expenditure			
Plan	STATE PLAN (ANNUAL PLAN & XII	TH PLAN)		
18. SP001	Development and Expansion of Library So	ervices [EM]		
	O 22,93.10 R (-) 2,88.24	20,04.86	20,49.98	+45.12
	Reduction of fund by way of re-appropriati final excess have not been intimated (July 2		sub-head at Sl. No. 1.	Reasons for
2515 00 102	Other Rural Development Programmes Community Development			
Non Plan				
19. 013	Block Establishments for M.E.E. Departm	ent [EM]		
	O 9,42.65 R (-) 6.51	9,36.14	3,62.53	(-) 5,73.61
	Withdrawal of fund by way of re-approposes Reasons for final saving have not been inting. General Education		at the sub-head "2251-	-00-090-008".
	Adult Education			
	Special Component Plan for SC	TH DI AND		
	STATE PLAN (ANNUAL PLAN & XII Literacy Programme [EM]	III FLAN)		
20. 2= 332	O 3,60.00 R (-) 3,15.10	44.90	42.58	(-) 2.32
	Withdrawal of fund through re-appropria Reasons for final saving have not been int		the sub-head "2202-0	4-200-SP006".

(iv) Saving mentioned above was partly counter-balanced by excess mainly under:

Actual Excess (+) **Total grant** expenditure Saving (-) Head (₹ in lakh) 2202 General Education 04 Adult Education 200 Other Adult Education Programmes Plan STATE PLAN (ANNUAL PLAN & XII TH PLAN) 21. SP005 Support Educational Development including Teacher Training and Adult Education (Central Share) S 6,35.13 12,70.26 8,18.43 (-)4,51.836,35.13 R Creation of fund through supplementary provision obtained in March 2015 was stated to be required for educational development including teacher training and adult education. Enhancement of fund to the sub-head was made by way of re-appropriation from the sub-head at Sl. No. 17. Reasons for final saving have not been intimated (July 2015). Capital (Voted) (i) The grant exhibited a saving of ₹ 4,59.04 lakh (57.38 per cent of budget provision) (ii) No portion of saving of ₹ 4,59.04 lakh was surrendered by the department during the year. (iii) Similar saving was noticed during last five years as under: Savings Amount Year Percentage (₹ in lakh) 2013-2014 6,28.79 71.45 2012-2013 8,41.89 76.54 11,39.42 74.73 2011-2012 91.53 2010-2011 12,34.57 6,33.04 2009-2010 62.27 (iv) Saving occurred mainly under: Actual Excess (+) Head **Total grant** expenditure Saving (-) (₹ in lakh) 4202 Capital Outlay on Education, Sports, Art and Culture 04 Art and Culture 105 Public Libraries Plan STATE PLAN (ANNUAL PLAN & XII TH PLAN) 22. SP001 Development and Expansion of Library Services (MEE) [EM] O 8,00.00 3,40.96 8.00.00 (-)4,59.04

Reasons for saving have not been intimated (July 2015).

Grant No. 15 SCHOOL EDUCATION (All Voted)

Section and Major Head		Total grant	Actual expenditure	Excess (+) Saving (-)
			(₹ in thousand)	Saving ()
REVE	NUE -			
Major	Head			
2202	General Education			
2204	Sports and Youth Services			
2251	Secretariat-Social Services			
2551	Hill Areas			
Voted original	inal 1,79,41,50,65	1,79,41,50,65	1,68,83,00,88	(-) 10,58,49,77
Amo	unt surrendered during ear (31 March 2015)			Nil

CAPITAL -

Major Head

4202 Capital Outlay on Education, Sports, Art and Culture

Voted	-
-------	---

Original	17,97,90,00	17,97,90,00	71,50,32	(-) 17,26,39,68
Supplementary]			
Amount surrendered	during			Nil
the year (31 March 20)15)			

Notes and Comments -

Revenue (Voted)

- (i) The grant closed with a saving of ₹ 10,58,49.77 lakh (5.90 per cent of the total budget provision).
- (ii) No portion of saving of ₹ 10,58,49.77 lakh was surrendered by the department during the year 2015.
- (iii) Similar saving of $\ref{21,18,46.86}$ lakh (12.45 per cent of budget provision) occurred in the grant during 2014-2015

	(iv) Saving o	occurred mainly under:			
Head		5	Fotal grant	Actual expenditure (₹ in lakh)	Excess (+) Saving (-)
2202	General Ed	ucation			
80	General				
001	Direction an	nd Administration			
Non Plan					
1. 001	Directorate	of Accounts (School Educa	tion) [ES]		
	O R	5,45.28	5,47.38	4,31.65	(-) 1,15.73
Enhancement of fund by way of re-appropriation has been made without assigning any specific reason. Reasons for final saving have not been intimated (July 2015).					
2202	General Ed	ucation			
01	Elementary	Education			
102	Assistance to	o Non Government Primary	Schools		
Non Plan					
2. 003	Provision fo	or Pre-Primary (Basic Educa	ation) [ES]		
	O	1,38.67	1,38.67		(-) 1,38.67
	Reasons for	non-utilisation of entire bud	lgeted fund have not been	intimated (July 2015).	
2202	General Ed	ucation			
01	Elementary	Education			
789	Special Con	nponent Plan for SC			
Non Plan					
3. 004	Free and Co	mpulsory Primary Education	on (Universal) [ES]		
	O	1,74.37	1,74.37	••	(-) 1,74.37
Plan	STATE DI	AN (ANNUAL PLAN & X	ZII TH DI ANA		
		n of Kitchen Shed with Stor		ıl	
	O	4,80.00	4,80.00	••	(-) 4,80.00

I	Head		To	otal grant	Actual expenditure (₹ in lakh)	Excess (+) Saving (-)
	796	Tribal Areas	Sub-Plan		(VIII IAKII)	
Non	Plan					
5.	001		mpulsory Primary Education eaching and Non-Teaching S			
		O	2,35.61	2,35.61	••	(-) 2,35.61
			AN (ANNUAL PLAN & XI	•		
6. \$	SP033	Construction Scheme [ES	n of Kitchen Shed with store]	room for Mid-Day Meal		
		O	1,20.00	1,20.00	••	(-) 1,20.00
	800	Other Exper	nditure			
Non	Plan					
7.			mpulsory Primary Education ching and Non-Teaching Staf			
		O	2,04.46	2,04.46	••	(-) 2,04.46
	02	Secondary E	Education			
	105	Teachers Tr	aining			
Non	Plan					
8.	003	Improvemen	nt of Teachers' Training Facil	ities [ES]		
		O	7,10.55	7,10.55	••	(-) 7,10.55
	110	Assistance to	o Non-Government Secondar	ry Schools		
Non	Plan			•		
9.		Strengthenir	ng of Science Laboratories in	Secondary Schools [ES]		
		0	1,71.53	1,71.53	••	(-) 1,71.53
10.	029		providing education to Madra	· ·		(-) 1,/1.55
		0	1,00.00	1,00.00	••	(-) 1,00.00
	796 Plan	Tribal Areas	Sub-Plan LAN (ANNUAL PLAN & X	(II TH PLAN)		
11. 8	SP022	Provision fo Assets (ES)	r Improvement of School En	vironment and Creation of	of	
		O	3,30.00	3,30.00	••	(-) 3,30.00
	800	Other Exper	nditure			
Non	Plan					
12.		Selection for	r Central Scholarships in Res	idential Secondary School	ols [ES]	
-		O	1,19.90	1,19.90	••	(-) 1,19.90

I	Head	Total grant	Actual expenditure (₹ in lakh)	Excess (+) Saving (-)
	Plan	STATE PLAN (ANNUAL PLAN & XII TH PLAN)		
13. \$	SP007	Development of West Bengal Council of Higher Secondary Education [ES]		
		O 5,00.00 5,00.00	••	(-) 5,00.00
14. \$	SP023	West Bengal School Service Commission for the Recruitment Teachers in Non-Government Secondary Schools [ES]	of	
		O 1,20.00 1,20.00	••	(-) 1,20.00
15. S	SP051	Development of continuous comprehensive evaluation at the Primary and Secondary stage [ES]		
		O 1,00.00 1,00.00	••	(-) 1,00.00
	80	General		
	796	Tribal Areas Sub-Plan		
	Plan	STATE PLAN (ANNUAL PLAN & XII TH PLAN)		
16. \$	SP002	Implementation of e-Governance [ES]		
		O 90.00 90.00		(-) 90.00
	R	easons for non-utilisation of entire budgeted fund in the above	cases have not been int	imated (July 2015).
	2202	General Education		
	01	Elementary Education		
	053	Maintenance of Buildings		
Non	Plan			
17.	001	Maintenance and Repairs of Primary School Buildings [ES]		
		O 3,01.60 3,01.60	1,35.66	(-) 1,65.94
	101	Government Primary Schools		
Non	Plan			
18.	001	Government Primary Schools [ES]		
		O 6,78.15 6,78.15	4,28.56	(-) 2,49.59
	102	Assistance to Non-Government Primary Schools		
Non	Plan			
19.	001	Schools for Boys and Girls [ES]		
		O 44,20,44.22 44,20,44.22	40,85,04.01	(-) 3,35,40.21
	104	Inspection		
Non	Plan			
20.	001	Primary Schools [ES]		
		O 75,43.63 75,43.63	61,39.59	(-) 14,04.04

Head		Total grant	Actual expenditure	Excess (+) Saving (-)
107	Teachers Training		(₹ in lakh)	
Non Plan				
21. 001	Primary Teachers' Trair Sponsored and Non-Go	ning Institute (Government, Government vt. Aided) [ES]		
	O 16,94.48	16,94.48	11,17.87	(-) 5,76.61
		(AL PLAN & XII TH PLAN)		
22. SP006		as per NCTE Norms [ES]		
	O 7,00.00	7,00.00	1,65.59	(-) 5,34.41
108	Text Books			
Non Plan				
23. 001	Provision of Free Books	s etc. for Children of Primary Schools [E	S]	
	O 9,67.74	9,67.74	6,79.07	(-) 2,88.67
110	Examinations			
Non Plan				
24. 001	Examination Expenses	[ES]		
	O 3,54.33	3,54.33	0.26	(-) 3,54.07
111	Sarva Shiksha Abhiyan			
	•	AL PLAN & XII TH PLAN)		
		sha Abhiyan (State Share) [ES]		
	O 3,15,00.00	3,15,00.00	2,53,02.08	(-) 61,97.92
112	National Programme of	Mid Day Meals in Schools		
Non Plan		•		
	Mid-Day Meal for Chile	dren [ES]		
	O 3,18.02	3,18.02	1,60.13	(-) 1,57.89
		(AL PLAN & XII TH PLAN)		
27. SP002	Construction of Kitcher Scheme [ES]	a Shed with Store Room for Mid-Day Me	al	
	O 14,00.00	14,00.00	0.60	(-) 13,99.40
28. SP008	National Programme No (Mid-Day Meal) (Centr	utritional Support to Primary Education al Share) (OCASPS)		
	O 10,00,00.00	10,00,00.00	8,26,42.09	(-) 1,73,57.91
789	Special Component Plan	n for SC		
Plan	STATE PLAN (ANNU	AL PLAN & XII TH PLAN)		
29. SP021	Provision for Sarbasiksl	na Abhijan (State Share) [ES]		
	O 2,70,00.00	2,70,00.00	1,94,42.31	(-) 75,57.69
30. SP029	Strengthening of PTTIs	as per NCTE Norms [ES]		
	O 2,40.00	2,40.00	11.78	(-) 2,28.22
31. SP037	Sarbasiksha Abhijan (C	entral Share) (OCASPS) [ES]		
	O 4,50,00.00	4,50,00.00 110	1,95,60.00	(-) 2,54,40.00

Head		Total grant	Actual expenditure	Excess (+) Saving (-)
796	Tribal Areas Sub-Plan		(₹ in lakh)	
Plan	STATE PLAN (ANNUAL PLAN	& XII TH PLAN)		
32. SP021	Provision for Sarbasiksha Abhijan (S	State Share) [ES]		
	O 68,00.00	68,00.00	50,07.27	(-) 17,92.73
33. SP024	Printing of Nationalised Text Books [ES]	for Children at Primary Stag	e	
	O 12,00.00	12,00.00	8,99.89	(-) 3,00.11
800	Other Expenditure			
Non Plan				
34. 002	Mid-Day Meals for Children (ES)			
	O 1,08.84	1,08.84	28.55	(-) 80.29
35. 003	District Primary Schools Council/Bo	oard [ES]		
	O 37,06.68	37,06.68	30,14.17	(-) 6,92.51
	STATE PLAN (ANNUAL PLAN &			
36. SP024	Development of District Primary Sch			
	O 5,00.00	5,00.00	1,99.00	(-) 3,01.00
02	Secondary Education			
001	Direction and Administration			
Non Plan				
37. 003	Directorate of School Education [ES	5]		
	O 9,33.40	9,33.40	6,35.42	(-) 2,97.98
38. 005	Payment of Service Charges to Bank			
	O 29,83.20	29,83.20	28,21.42	(-) 1,61.78
101	Inspection			
Non Plan				
39. 001	Men's Branch [ES]			
	O 53,85.75	53,85.75	35,26.35	(-) 18,59.40
105	Teachers Training			
Non Plan				
40. 009	Support for Educational Developme & Adult Education [ES]	nt including Teachers Trainir	ng	
	O 1,70.00	1,70.00	0.16	(-) 1,69.84
107	Scholarships			
	STATE PLAN (ANNUAL PLAN &			
41. SP001	Provision for award of Prize to the n secondary school	neritorious students in		
	O 12,00.00	12,00.00	5.60	(-) 11,94.40

Head	Total grant	Actual expenditure (₹ in lakh)	Excess (+) Saving (-)
109	Government Secondary Schools	(*)	
Non Plan			
42. 004	Government Secondary Schools [ES]		
Plan	O 90,76.38 90,76.38 STATE PLAN (ANNUAL PLAN & XII TH PLAN)	76,20.95	(-) 14,55.43
43. SP001	Development of Government Secondary School [ES]		
	O 43,00.00 43,00.00	2,39.70	(-) 40,60.30
110	Assistance to Non-Government Secondary Schools		
Non Plan			
44. 002	School for Boys and Girls (Anglo Indian) [ES]		
	O 19,51.21 19,51.21	5,72.91	(-) 13,78.30
45. 004	Teaching and Educational Facilities for Children of Age Group 1 14 Years [ES]	1-	
	O 37,83.77 37,83.77	22,27.39	(-) 15,56.38
46. 006	Assistance to Non-Government Higher Secondary Institutions [ES	S]	
	O 32,21.49 32,21.49	17,35.48	(-) 14,86.01
	STATE PLAN (ANNUAL PLAN & XII TH PLAN)		
47. SP002	Strengthening of Science Laboratories in Secondary School [ES]		
40 CD004	O 7,00.00 7,00.00 Improvement of Libraries, Reading Rooms, etc. in Secondary	4,99.94	(-) 2,00.06
48. SP004	Schools [ES]		
	O 5,00.00 5,00.00	1,46.00	(-) 3,54.00
49. SP010	Assistance for Computer Education in Non-Government Seconda Schools [ES]		
an	O 24,50.00 24,50.00	9,97.50	(-) 14,52.50
50. SP020	Rashtrya Madhyamik Shiksha Abhiyan (RMSA) (State Share)		
CD026	O 1,30,00.00 1,30,00.00 Positive Medity on its Shilyaha Abbiyan (PMSA) (Control Shara)	35,54.18	(-) 94,45.82
51. SP026	Rashtrya Madhyamik Shiksha Abhiyan (RMSA) (Central Share) (OCASPS) [ES]		
	O 5,00,00.00 5,00,00.00	1,14,45.02	(-) 3,85,54.98
789	Special Component Plan for SC		
Plan	STATE PLAN (ANNUAL PLAN & XII TH PLAN)		
52. SP001	Strengthening of Science Laboratories in Secondary School [ES]		
	O 2,40.00 2,40.00	75.20	(-) 1,64.80
53. SP002	Improvement of Libraries, Reading Room, etc. in Secondary Schools [ES]		
	O 1,75.00 1,75.00	22.25	(-) 1,52.75
54. SP012	Improvement of Buildings of Secondary Schools [ES]		
	O 3,00,00.00 3,00,00.00	19,60.84	(-) 2,80,39.16
55. SP013	Provision for Incentive to the Development of Secondary Educati		() c == cc
	O 25,00.00 25,00.00	18,42.31	(-) 6,57.69

	Head			Total grant	Actual expenditure (₹ in lakh)	Excess (+) Saving (-)					
56.	SP018	Provision for Improvement of School Environment and Creation of Assets									
		O	13,20.00	13,20.00	20.00	(-) 13,00.00					
57.	SP021	Provision fo Schools [ES		n Non-Government Secondary							
		O	8,40.00	8,40.00	4,72.50	(-) 3,67.50					
58.	SP026	Rastriya Madhyamik Siksha Abhiyan (RMSA) (State Share) [ES]									
		O	36,00.00	36,00.00	6,77.95	(-) 29,22.05					
59.	SP028	Incentive to Level (Class	y								
		O	10,00.00	10,00.00	5,47.46	(-) 4,52.54					
	796	Tribal Areas	s Sub-Plan								
	Plan	STATE PLA	AN (ANNUAL PLAN 6	& XII TH PLAN)							
60.	SP012	Improvemen	Improvement of Buildings of Secondary Schools [ES]								
		0 1.	,10,00.00	1,10,00.00	50,14.47	(-) 59,85.53					
61.	SP030	-,	•	n (RMSA) (State Share) [ES]		() 57,05.55					
		0	9,00.00	9,00.00	52.78	(-) 8,47.22					
	800	Other Eyner		,		() - ,					
No	n Plan										
62.		The West Bo	The West Bengal Board of Secondary Education [ES]								
02.	015		_		32 60 83	(-) 5,42.07					
63.	021	O 38,11.90 38,11.90 32,69.83 (-) 5,43 West Bengal School Service Commission for the Recruitment of Teachers in Non-Government Secondary Schools [ES]									
		O	7,22.24	7,22.24	3,50.87	(-) 3,71.37					
	Plan	STATE PLAN (ANNUAL PLAN & XII TH PLAN)									
64.	SP003	Development of W.B. Board of Secondary Education [ES]									
		O	5,00.00	5,00.00	2,25.00	(-) 2,75.00					
65.	SP029	Improvemen	nt of Buildings of Jr. Hig	th Schools [ES]							
		O	30,00.00	30,00.00	3,81.76	(-) 26,18.24					
66.	SP037	Provision for Improvement of School Environment and Creation of Assets [ES]									
			38,50.00	38,50.00	13,30.00	(-) 25,20.00					
67.	SP048	Incentive for Poor Girl students at Secondary & H S Level (Class IX to XII) [ES]									
			24,00.00	24,00.00	1,19.26	(-) 22,80.74					
68.	SP050	Inclusive Education of the Disabled at the Secondary Stage [ES]									
		О	1,65.00	1,65.00	75.00	(-) 90.00					

Head			Total grant	Actual expenditure (₹ in lakh)	Excess (+) Saving (-)			
05	Language Development							
103	Sanskrit Ed	ucation						
Non Plan								
69. 003	Non-Government Sanskrit Tols (School) [ES]							
	0	6,22.73	6,22.73	4,18.54	(-) 2,04.19			
80	General							
	Direction and Administration							
	STATE PLAN (ANNUAL PLAN & XII TH PLAN)							
/0. SP00/	O	tion of e-Governance [ES] 10,50.00	10,50.00	5,24.02	() 5 25 00			
700			10,30.00	3,24.02	(-) 5,25.98			
	Special Component Plan for SC							
	STATE PLAN (ANNUAL PLAN & XII TH PLAN) Development and Expansion of Library Services [EM]							
71.	0	3,60.00	3,60.00	18.53	(-) 3,41.47			
2204	Sports and	Youth Services						
00								
101	Physical Education							
Non Plan								
72. 002	Youth Welfare Works under Physical Directorate (School Education) [ES]							
	0	3,64.84	3,64.84	2,75.79	(-) 89.05			
2251 <i>00</i>	Secretariat-Social Services							
090 Non Plan								
	O7 Department of School Education [ES]							
73. 001	0	5,67.48	5,67.48	4,67.40	(-) 1,00.08			
	Reasons for saving in the above cases have not been intimated (July 2015).							

(v) Saving mentioned above was partly counter-balanced by excess mainly under :

Head	Total gr	ant Actual expenditui (₹ in lakh	• , ,
2202	General Education		
01	Elementary Education		
111	Sarva Shiksha Abhiyan		
Plan	STATE PLAN (ANNUAL PLAN & XII TH I	PLAN)	
74. SP005	Sarbasiksha Abhijan (Central Share) (OCASPS) [ES]	
	O 3,58,50.00 3,58,	50.00 4,69,89.58	+1,11,39.58
789	Special Component Plan for SC		
Plan	STATE PLAN (ANNUAL PLAN & XII TH I	PLAN)	
75. SP024	Printing of Nationalised Text Book at Primary S	Stage [ES]	
	O 48,00.00 48,	,00.00 65,16.44	+17,16.44
796	Tribal Areas Sub-Plan		
Plan	STATE PLAN (ANNUAL PLAN & XII TH I	PLAN)	
76. SP013	Mid-day Meal for Children (State Share) [ES]		
	O 30,00.00 30,	,00.00 31,69.32	+1,69.32
77. SP037	Sarbasiksha Abhijan (Central Share) (OCASPS) [ES]	
	O 10,00.00 10,	00.00 51,31.79	+41,31.79
800	Other Expenditure		
Non Plan			
78. 009	State Board of Primary Education [ES]		
D.		62.99 1,80.01	+1,17.02
	STATE PLAN (ANNUAL PLAN & XII TH I Provision for Incentive to the Development of F		
79. 51 003		,00.00 80,34.12	+30,34.12
80. SP031	Development of Academic Infrastructure	00.00 00,34.12	130,34.12
	•	49.00 1,01,74.00	+69,25.00
02	Secondary Education	, ,	,
110	Assistance to Non-Government Secondary Scho	ools	
Non Plan		, o	
	Secondary Schools for Boys and Girls [ES]		
	O 78,93,72.61 78,93,	,72.61 81,49,18.85	+2,55,46.24
Plan	STATE PLAN (ANNUAL PLAN & XII TH I		, ,
82. SP027	Scheme for setting up of 6000 Model Schools a Benchmark of Exellence (State Share) (OCASP	PS) [ES]	40.02.2
83 CD020	O 33.33 Scheme for setting up of 6000 Model Schools a	33.33 19,26.60 t Block level as	+18,93.27
os. SPU28	Benchmark of Exellence (Central Share) (OCA		+56,80.40
	Reasons for excess in the above sub-heads have	•	•

Н	ead		To	otal grant	Actual expenditure (₹ in lakh)	Excess (+) Saving (-)
2	2202	General Education	1			
	01	Elementary Educat	tion			
	789	Special Componen	t Plan for SC			
I	Plan	STATE PLAN (A)	NNUAL PLAN & XI	I TH PLAN)		
84. SI	P001	Improvement of Bu	uildings of Existing Pr	imary School(BMS)		
					29,73.00	+29,73.00
85. SI	P036		ne Nutritional Support entral Share) (OCASP		on	
				••	2,10,27.09	+2,10,27.09
	796	Tribal Areas Sub-P	lan			
I	Plan	STATE PLAN (A)	NNUAL PLAN & XI	I TH PLAN)		
86. SI	P022	Development of Ac	cademic Infrastructure	e (ES)	18,51.36	+18,51.36
87. SI	P036		ne Nutritional Support entral Share)(OCASPS		on	
		Reasons for incurri	ng expenditure withou	 t budget provision ir	55,20.39 at the above cases have no	+55,20.39
		(July 2015).	ig expenditure withou	t oudget provision in	The above cases have no	t occii intimated
	02	Secondary Educat	tion			
	789	Special Componer	nt Plan for SC			
Non I 88.			-Government Higher Staff-Cost	•	1:	
		0	1,84.90	1,84.90	16,23.55	+14,38.65
		Reasons for exces	s in the above case hav	ve not been intimated	d (July 2015).	
1	Plan	STATE PLAN (A)	NNUAL PLAN & XI	I TH PLAN)		
89. SI	P029	Rastriya Madhyar	nik Shiksha Abhiyan (RMSA) (Central Sha	are)	
				••	28,86.24	+28,86.24
90. SI	P030		g up of 6000 Model Sc cellence (State Share)		as 9,63.30	+9,63.30
				••	9,03.30	19,03.30

Hea	ad	Total gra	nt	Actual expenditure (₹ in lakh)	Excess (+) Saving (-)
91. SP0		Scheme for setting up of 6000 Model Schools at Benchmark of Excellence (Central Share)	Block level as		
			••	28,90.20	+28,90.20
7	796	Tribal Areas Sub-Plan			
Pl	lan	STATE PLAN (ANNUAL PLAN & XII TH P	LAN)		
92. SP0	032	Rastriya Madhyamik Shiksha Abhiyan (RMSA)	(Central Share)		
			••	1,87.13	+1,87.13
93. SP0		Scheme for setting up of 6000 Model Schools at Benchmark of Excellence (State Share)	Block level as		
94. SP0		Scheme for setting up of 6000 Model Schools at Benchmark of Excellence (Central Share)	 Block level as	3,21.10	+3,21.10
			••	9,63.40	+9,63.40
8	300	Other Expenditure			
PI	lan	STATE PLAN (ANNUAL PLAN & XII TH P	LAN)		
95. SP0	049	Rastriya Madhyamik Siksha Abhiyan (RMSA) (S	State Share) [ES]		
			••	17,93.22	+17,93.22
		Reasons for incurring expenditure without budget (July 2015).	provision in the a	· ·	· ·
22	202	General Education			

- 01 Elementary Education
- 112 National Programme of Mid Day Meals in Schools

Plan STATE PLAN (ANNUAL PLAN & XII TH PLAN)

96. SP001 Mid-Day Meal for Children (State Share) [ES]

O 2,00,00.00 2,00,00.00 2,92,71.74 +92,71.74

Reasons for excess have not been intimated (July 2015).

Capital (Voted)

- (i) The grant closed with a saving of ₹ 17,26,39.68 lakh (96.02 per cent of the total budget provision).
- (ii) No portion of substantial saving of ₹ 17,26,39.68 lakh was surrendered by the department during the year.

(iii) Saving occurred mainly under:

	Head		,	Total grant	Actual expenditure (₹ in lakh)	Excess (+) Saving (-)
	4202	Capital O	utlay on Education, Sports,	, Art and Culture		
	01	General Ed	ducation			
	201	Elementary	/ Education			
	Plan	STATE PI	LAN (ANNUAL PLAN & X	XII TH PLAN)		
97.	SP005	Construction Sarva Shik	on /developement of school l sha Abhiyan (SSA) (Central	buildings under the fund of Share) (OCASPS) [ES]		
		0 9	9,00,00.00	9,00,00.00	••	(-) 9,00,00.00
98.	SP006		on /developement of school l sha Abhiyan (SSA) (State S			
		0 2	2,00,00.00	2,00,00.00	••	(-) 2,00,00.00
	789	Special Co	mponent Plan for SC			
	Plan	STATE PI	LAN (ANNUAL PLAN & X	XII TH PLAN)		
99.	SP001		ure Facilities for Elementary e under RIDF [ES]	/Secondary Education		
		O	6,20.00	6,20.00	••	(-) 6,20.00
100.	SP004	Construction Sarva Sikh	on/development of School B sha Abhiyan (SSA) (Central	uildings under the fund of Share) (OCASPS) [ES]		
			3,50,00.00	3,50,00.00	••	(-) 3,50,00.00
101.	SP005		on/development of School B sha Abhiyan (SSA) (State Sl			
		O	50,00.00	50,00.00	••	(-) 50,00.00
	796	Tribal Area	as Sub-Plan			
	Plan	STATE PI	LAN (ANNUAL PLAN & X	XII TH PLAN)		
102.	SP001		are Facilities for Elementary e under RIDF (RIDF) (ES)	/Secondary Education		
		O	5,30.00	5,30.00	••	(-) 5,30.00
103.	SP004		on/development of School B sha Abhiyan (SSA) (Central			
		0	50,00.00	50,00.00	••	(-) 50,00.00
104.	SP005	Sarva Shik	on /developement of school l sha Abhiyan (SSA) (State S	Share) (OCASPS) [ES]		
		O	20,00.00	20,00.00	••	(-) 20,00.00
	800	Other Expe	enditure			
	Plan	STATE PI	LAN (ANNUAL PLAN & X	XII TH PLAN)		
105.	SP005		ure Facilities for Elementary e under RIDF [ES]	Secondary Education		
		0	13,50.00	13,50.00	••	(-) 13,50.00

Reasons for non-utilisation of entire budgeted fund in the above cases have not been intimated (July 2015).

Head			Total grant	Actual expenditure (₹ in lakh)	Excess (+) Saving (-)
4202	Capital O	utlay on Education, Spor	rts, Art and Culture		
01	General E	ducation			
201	Elementar	y Education			
Plan	STATE P	LAN (ANNUAL PLAN &	& XII TH PLAN)		
106. SP001		ning of Administrative and dation, etc.) [ES]	l Supervisory Staff (includ	ling	
	O	10,00.00	10,00.00	1,05.00	(-) 8,95.00
202	Secondary	Education			
Plan	STATE P	LAN (ANNUAL PLAN &	& XII TH PLAN)		
107. SP002	Developm	ent of Government Second	dary Schools [ES]		
	O	24,40.00	24,40.00	5,20.69	(-) 19,19.31
108. SP003	-	ent of School Sports [ES]			
100 CD005	O Cirla Host	2,00.00	2,00.00	10.59	(-) 1,89.41
109. SP003	O O	el (State Share) [ES]	4 20 00	1 70 41	() 2 41 50
110 SP006		4,20.00 ent of Schools and Hostel	4,20.00 s under BRGF	1,78.41	(-) 2,41.59
110. 51 000	0	90,00.00	90,00.00	21,82.87	(-) 68,17.13
789	Special Co	omponent Plan for SC	, , , , , , , ,	,	() **,
Plan	STATE P	LAN (ANNUAL PLAN &	& XII TH PLAN)		
111. SP002	Girls Host	el (State Share) (RIDF) [E	ES]		
	O	1,68.00	1,68.00	19.40	(-) 1,48.60
112. SP003	Developm	ent of Schools and Hostel	s under BRGF		
	O	32,00.00	32,00.00	19,75.87	(-) 12,24.13
796	Tribal Are	as Sub-Plan			
Plan	STATE P	LAN (ANNUAL PLAN &	& XII TH PLAN)		
113. SP003	Developm	ent of Schools and Hostel	s under BRGF		
	O	28,00.00	28,00.00	15,60.73	(-) 12,39.27

Head			Total grant	Actual expenditure (₹ in lakh)	Excess (+) Saving (-)		
4202	Capital O	utlay on Education, Spo	rts, Art and Culture				
01	General E	ducation					
201	Elementary	y Education					
Plan	STATE P	STATE PLAN (ANNUAL PLAN & XII TH PLAN)					
114. SP002	Improvem	ent of Teachers' Training	Facilities [ES]				
	O	10,00.00	10,00.00	5,96.76	(-) 4,03.24		

Reasons for saving in the above cases have not been intimated (July 2015).

120

Grant No. 16 ENVIRONMENT (All Voted)

Section and Major Head		Total grant	Actual expenditure (₹ in thousand)	Excess (+) Saving (-)
REVENUE -				
Major Head				
2215 Water Supply and	Sanitation			
2251 Secretariat-Social	Services			
3425 Other Scientific R	esearch			
3435 Ecology and Envir	ronment			
Voted - Original Supplementary Amount surrendered during the year (31 March 2015)	35,27,93	35,27,93	28,53,16	(-) 6,74,77 Nil
Notes and Comments -				
Revenue (Voted)				

- (i) The grant closed with a saving of ₹ 6,74.77 lakh(19.13 per cent of budget provision). No portion of saving of ₹ 6,74.77 lakh was surrender by the department during the year.
- (ii) Similar saving was noticed in the grant during the last three years as under:

	Saving		
Year	Amount (₹in lakh)	Percentage	
2013-2014	18,15.65	53.62	
2012-2013	16,07.52	41.82	
2011-2012	17,16.55	56.06	

(iii) Saving occurred mainly under:

1	Head		Total	grant	Actual expenditure	Excess (+) Saving (-)		
					(₹ in lakh)			
	3425	Other Scienti	fic Research					
	01	Survey of Indi	а					
	003	Training						
Non	Plan							
1.	001	Research, Trai	ining and Awareness of IESW	M				
		O	97.88	97.88	••	(-) 97.88		
	800	Other Expendi	iture					
Non	Plan							
2.	002		Conservation of Biodiversity in Non-forest areas under West Bengal Biological Diversity Rules, 2005					
		O	59.99	59.99	••	(-) 59.99		

Grant No. 16 ENVIRONMENT

Head	Tot	tal grant	Actual expenditure (₹ in lakh)	Excess (+) Saving (-)		
3435	Ecology and Environment					
03	Environmental Research and Ecological F	Regeneration				
101	Conservation Programmes					
Plan	STATE PLAN (ANNUAL PLAN & XII	TH PLAN)				
3. SP002	Coastal Zone Management [EN]					
	O 50.00	50.00	••	(-) 50.00		
102	Environmental Planning and Coordination	ı				
	STATE PLAN (ANNUAL PLAN & XII	*				
4. SP003	Office-cum-laboratory of PCB at Haldia, N Land Extension of Office [EN]	Malda Acquired		(-) 50.00		
	O 50.00	50.00	••	(-) 30.00		
04	Prevention and Control of Pollution					
103	Prevention of Air and Water Pollution					
	STATE PLAN (ANNUAL PLAN & XII					
5. SP005	Capacity Building for Industrial Pollution (State Share) [EN]	Management Project				
	O 1,00.00	1,00.00	••	(-) 1,00.00		
800	Other Expenditure					
	STATE PLAN (ANNUAL PLAN & XII Subsidy to Three Wheeler Units for Retrot Fuel from Petrol to LPG [EN]	· · · · · · · · · · · · · · · · · · ·				
	O 1,00.00	1,00.00	••	(-) 1,00.00		
	Reasons for non-utilisation of entire budg (July 2015).	eted fund in the above	sub-heads have not b	een intimated		
3435	Ecology and Environment					
03	Environmental Research and Ecological I	Regeneration				
102	Environmental Planning and Coordination	l				
Plan	STATE PLAN (ANNUAL PLAN & XII	TH PLAN)				
7. SP002	Wetland Interpretation Centre [EN]					
	O 80.00	80.00	24.79	(-) 55.21		
103	Research and Ecological Regeneration					
	STATE PLAN (ANNUAL PLAN & XII TH PLAN) Research, Training and Awareness for Institute of Environmental Studies and Wetland Management [EN]					
	O 2,00.00	2,00.00	1,43.63	(-) 56.37		
	Reasons for saving in the above sub-heads have not been intimated (July 2015).					

Grant No. 16 ENVIRONMENT

Head		Total grant	Actual expenditure (₹ in lakh)	Excess (+) Saving (-)
221	Water Supply and Sanitation			
02	Sewerage and Sanitation			
100	Prevention of Air and Water Pollution	n		
Non Plan	ı			
9. 00	3 Equipments Necessary for Checking Various Other Environment Improve			
	O 1,57.10 R (-) 94.39	62.71		(-) 62.71
	Withdrawal of fund by way of re-app providing fund to the head '2251-00-0 the rest fund have not been intimated (90-NP-016' within the san (July 2015).	ne grant. Reasons for n	
	(iv) Saving mentioned above was part		-	
Head		Total grant	Actual expenditure	Excess (+) Saving (-)
			(₹ in lakh)	
225	Secretariat-Social Services			
00				
090	Secretariat Secretariat			
Non Plan	ı			
10. 01	6 Department of Environment [EN]			
	O 1,96.81 R 94.39	2,91.20	2,92.93	+1.72

Enhancement of fund by way of re-appropriation in the above sub-head was made from the sub-head of Sl. No. 9. Reasons for final excess have not been intimated (July 2015).

Grant No. 16 ENVIRONMENT

Head		To	otal grant	Actual expenditure (₹ in lakh)	Excess (+) Saving (-)			
3435	Ecology an	nd Environment						
03	Environme	Environmental Research and Ecological Regeneration						
101	Conservation	Conservation Programmes						
Plan	STATE PL	AN (ANNUAL PLAN & XI	I TH PLAN)					
11. SP005	Integrated of Share) (EN	coastal Zone Management Pro)	ject W.B.(State's					
	0	15,00.00	15,00.00	16,58.00	+1,58.00			
	Reasons for excess in the above sub-head have not been intimated (July 2015).							

Grant No. 17 EXCISE (All Voted)

Section and Major Head	Total grant	Actual expenditure	Excess (+) Saving (-)
REVENUE - Major Head 2039 State Excise 2052 Secretariat-General Services 2059 Public Works	(₹ in thousand)		
Voted - Original 1,15,64,21 Supplementary 9,40,93 Amount surrendered during the year (31 March 2015)	1,25,05,14	88,27,77	(-) 36,77,37 Nil

CAPITAL -

Major Head

4059 Capital Outlay on Public Works

\mathbf{V}	n	t	e	d	_

Original	9,90,00	9,90,00	4,70,02	(-) 5,19,98
Supplementary	\			.,,,,
Amount surrendered during				Nil
the year (31 March 2015)				

Notes and Comments -

Revenue (Voted)

- (i) In view of overall saving of $\stackrel{?}{\stackrel{?}{?}}$ 36,77.37 lakh (29.41 per cent of total budget provision) in the grant, supplementary provision of $\stackrel{?}{\stackrel{?}{?}}$ 9,40.93 lakh proved to be unnecessary.
- (ii) No portion of saving of $\stackrel{?}{\stackrel{?}{\stackrel{?}{$\sim}}}$ 36,77.37 lakh was surrendered by the department during the year. Similar saving was also observed in the grant since 2010-2011.

Grant No. 17 EXCISE

(iii) Saving occurred mainly under: Actual Excess (+) **Total grant** expenditure Saving (-) Head (₹ in lakh) 2039 State Excise 00 001 Direction and Administration Non Plan 001 Superintendence [EX] O 37,57.68 20,65.33 (-) 16,92.35 1,88.10 S 002 District Charges [EX] 2. O 79,06.34 62,82.12 (-) 16,24.22 S

Augmentation of fund in the above sub-heads through supplementary provision was obtained in March 2015 was stated to be required for additional fund of establishment charges and expenditure towards training. Reasons for final saving have not been intimated (July 2015). Similar saving was observed in the sub-head at Sl. No. 1.

2039 State Excise

00

800 Other Expenditure

Non Plan

3. 004 Allowable Molasses Transport Cost [Ex]

O 3,10.48 .. (-) 3,10.48

Reasons for non-utilisation entire budgeted fund have not been intimated (July 2015). Similar non-utilisation of entire fund was noticed in the sub-head since 2012-2013.

Grant No. 17 EXCISE

Head			Total grant	Actual expenditure (₹ in lakh)	Excess (+) Saving (-)	
2039	State Excise	;				
00						
001	Direction and	d Administration				
Plan	STATE PLA	AN (ANNUAL PI	LAN & XII TH PLAN)			
4. SP001	01 Superintendence					
	O	3,30.00	3,30.00	1,84.28	(-) 1,45.72	

Reasons for saving in the above case have not been intimated (July 2015). Similar saving was noticed in the sub-head during 2013-2014.

(iv) Saving mentioned above was partly counter-balanced by excess mainly under:

Head	d		Total grant	Actual expenditure (₹ in lakh)	Excess (+) Saving (-)
205	59	Public Works			
0)]	Office Buildings			
05	51	Construction			
Non Pla	ın				
5. 00	03	Stamps and Registration			
				1,07.44	+1,07.44

Reasons for incurring expenditure without budget provision have not been intimated (July 2015).

Capital (Voted)

- (i) The grant closed with a saving of $\stackrel{?}{\stackrel{?}{\stackrel{?}{?}}}$ 5,19.98 lakh (52.52 per cent of budget provision). No portion of saving of $\stackrel{?}{\stackrel{?}{\stackrel{?}{?}}}$ 5,19.98 lakh was surrendered by the department during the year.
- (ii) Similar saving and non-surrender of fund was observed in the grant since 2010-2011.

Grant No. 17 EXCISE

(iii) Saving occurred mainly under:

Head]	Total grant	Actual expenditure	Excess (+) Saving (-)
				(₹ in lakh)	
4059	Capital Outla	ay on Public Works			
01	Office Buildin	ngs			
051	Construction				
Plan	STATE PLA	N (ANNUAL PLAN & X	III TH PLAN)		
6. SP005	State Excise [EX]			
	0	9,90.00	9,90.00	4,70.02	(-) 5,19.98

Reasons for saving in the above case have not been intimated (July 2015).

128

	and Major Head	Total grant or appropriation	Actual expenditure (₹ in thousand)	Excess (+) Saving (-)			
REVE							
Major							
2014	Administration of Justice	no and Ermanditure					
2020	Collection of Taxes on Incom	ne and Expenditure					
2029	Land Revenue						
2030	Stamps and Registration	Duamanta and Canita	14				
2035	Collection of Other Taxes or	i Property and Capita	i transactions				
2040	Taxes on Sales, Trade etc.	C1'4'1 C	•				
2045	Other Taxes and Duties on C	commodities and Serv	ices				
2047	Other Fiscal Services	'1 CD 14					
2048	Appropriation for reduction	or avoidance of Debt					
2049	Interest Payments						
2051	Public Service Commission						
2052							
2054							
2058	Stationery and Printing						
2059	Public Works						
2070	Other Administrative Service						
2071	Pensions and Other Retirem						
2075	Miscellaneous General Servi	ices					
2235	Social Security and Welfare						
2250	Other Social Services						
3454	Census Surveys and Statistic						
3475	Other General Economic Se	rvices					
Voted -	-						
Origi		1,45,42,02,42	1,38,27,73,97	(-) 7,14,28,45			
	icinemaly)						
	unt surrendered during ear (31 March 2015)			2,19,80			
Charge Origi	ed -	2,25,64,61,12	2,15,51,40,07	(-) 10,13,21,05			
_	inal 2,16,61,91,81 plementary 9,02,69,31	2,20,01,01,12	_,,,	. ,			
	Amount surrendered during the year (31 March 2015) Nil						

The expenditure in the revenue section of the appropriation includes an amount of $\ref{13,05}$ thousand ($\ref{13,04,500}$) met out of an advance from the contingency fund dung the previous year and recouped during the current year.

4216 4885 5465 6003 6004	Head Capi Capi Othe Inves Inter Loar		stries and Minerals cial and Trading Instit vernment Central Government	Actual expenditure (₹ in thousand) utions	Excess (+) Saving (-)
	ementa nt surr	76,66,50 ary 17,60,00 rendered during March 2015)	94,26,50	70,37,52	(-) 23,88,98 Nil
Amou	nal Tement unt sur	3,53,42,24,36 ary 34,89,80,50 rendered during March 2015)	3,88,32,04,86	3,15,94,09,83	(-) 72,37,95,03 Nil
Revenu	ie (V	(i) Though the grant closed wit cent) of the total budget provis were noticed in some sub-head (ii) Saving occurred mainly und	sion, remarkable variations be		
	2054	Treasury and Accounts Adm	inistration		
	098	Local Fund Audit			
Nor	ı Plan				
1.		Examiner and Assistant Exami	iner [FA]		
		O 10,83.28	10,83.28		(-) 10,83.28
2.	002	Establishment Charges Payabl Cost of Local Fund Audit [FA	e to the Government of India	for the	
		O 9,47.71	9,47.71		(-) 9,47.71
3.		Comparison Contribution On 1,98.86 Expenditure awaiting Transfer	1,98.86	••	(-) 1,98.86
Nor 4.	n Plan		a [FA] 1,00.46 Tentire budgeted fund in the sation of entire budgeted fund	and was observed in the	

]	Head	Total grant		Actual expenditure	Excess (+) Saving (-)	
2	2 054 00	Treasury and Accounts Administration			(₹ in lakh)	
	800	Other Exper	nditure			
Non	Plan					
5.	004	Directorate	of Pension, Provident F	Fund and Group Insurance [FA]		
		O	15,15.22	15,15.22	4,65.22	(-) 10,50.00
	2014	Administra	ation of Justice			
Nor	00 116 Plan	State Admi	inistrative Tribunals			
6.	003	State Admi	inistrative Tribunal [FA]		
		O	3,80.33	3,80.33	2,40.94	(-) 1,39.39
		Collection	of Taxes on Income an	nd Expenditure		
Nor	00 104 Plan	Collection (Charges-Agricultural In	come-tax		
7.	001	Collection	of Charges on Agriculti	ural Income Tax [FT]		
		O	6,67.41	6,67.41	4,26.75	(-) 2,40.66
		Collection Employment		essions, Trades, Callings and		
	Plan	G 11 .:				
8.	001	Employme		fessions, Trades, Callings and		
		O	21,68.69	21,68.69	13,48.19	(-) 8,20.50
	2030	Stamps an	d Registration			
	01	Stamps-Jud	dicial			
	101	Cost of Sta	mps			
Non	Plan					
9.	001	Cost of Sta	mps Supplied to Centra	l Stamps Stores [FT]		
		O	1,49.33	1,49.33	67.94	(-) 81.39
	03	Registratio	on			
		Direction a	and Administration			
Non	Plan					
10.	002	District Ch				
		О	88,82.21	88,82.21	65,30.37	(-) 23,51.84

	Head			Total grant	Actual expenditure (₹ in lakh)	Excess (+) Saving (-)
	2040	Taxes on Sa	les, Trade etc.			
	00					
	001	Direction and	d Administration			
Noi	ı Plan					
11.	001	Commercial	Taxes Directorate [FT]			
		0	32,36.72	32,36.72	26,22.50	(-) 6,14.22
12.	002	Bureau of In	vestigation [FT]			
	DI.	O STATE DI	5,53.70	5,53.70	4,03.43	(-) 1,50.27
12			AN (ANNUAL PLAN & Intion for Sales Tax Complete	XII IH PLAN) ex at Beleghata, Calcutta [F	T]	
13.	51 001	O	4,40.00	4,40.00	2,08.17	(-) 2,31.83
14.	SP003		tion of Mission Mode Proj	· ·	2,00.17	(-) 2,31.83
		О	7,00.00	7,00.00	1,45.76	(-) 5,54.24
	101	Collection C	harges			
Noi	n Plan					
15.	001	General Esta	ablishment [FT]			
16.	003		81,10.15 Taxes Tribunal [FT]	1,81,10.15	1,31,31.55	(-) 49,78.60
10.		О	2,93.47	2,93.47	1,76.14	(-) 1,17.33
	2045	Other Taxes	s and Duties on Commod	•	,	() ,
	00					
	101	Collection C	harges-Entertainment Tax			
Noi	n Plan		C			
17.		Entertainmen	nt Tax [FT]			
		O	3,53.02	3,53.02	2,72.57	(-) 80.45
	103	Collection C	harges-Electricity Duty			
Nor	n Plan					
18.	004		nnected with the Administrative Act, 1935 [FT]	ration of the Bengal		(-) 83.43
		О	1,98.88	1,98.88	1,15.45	(-) 63.43
	104	Collection C	harges-Taxes on Goods a	nd Passengers		
Noi	n Plan					
19.	002		try of Goods in Calcutta N	Metropolitan Area [FT]		
		О	1,52.12	1,52.12	67.25	(-) 84.87

]	Head	Te	otal grant	Actual expenditure (₹ in lakh)	Excess (+) Saving (-)
	2047	Other Fiscal Services			
	00				
	103	Promotion of Small Savings			
Non	Plan				
20.	001	Promotion of Small Savings [FA]			
		O 39,07.81	39,07.81	6,32.68	(-) 32,75.13
	2052	Secretariat-General Services			
	00				
	090	Secretariat			
Non	Plan				
21.	007	Finance Department [FA]			
		O 80,00.15	80,00.15	59,34.85	(-) 20,65.30
22.	008	Finance Department Data Processing Cer			
		O 1,43.02	1,43.02	56.47	(-) 86.55
		Attached Offices			
	Plan				
23.	006	Central Despatch Section [FA]	4.02.00	1.00.55	
		O 4,83.89	4,83.89	1,82.77	(-) 3,01.12
		Treasury and Accounts Administration	1		
	00				
		Directorate of Accounts and Treasuries			
	Plan	Directorate of Accounts and Treasuries []	E A]		
24.	001	_	6,47.51	4,41.83	() 2.05.69
		O 6,47.51 Pay and Accounts Offices	0,47.31	4,41.03	(-) 2,05.68
Non 25.	Plan 001	Calcutta Pay and Accounts Office [FA] O 22,19.69	22,19.69	15,03.57	(-) 7,16.12
	097	Treasury Establishment			
Non 26.	Plan 001	Other Treasuries [FA] O 1,08,47.85	1,08,47.85	75,19.24	(-) 33,28.61

]	Head		Total grant	Actual expenditure (₹ in lakh)	Excess (+) Saving (-)
	2058	Stationery and Printing			
	00				
	101	Purchase and Supply of Stationery Sto	pres		
Non	Plan				
27.	002	Purchases of Stationery Stores [FA]			
		O 2,75.00	2,75.00	1,92.43	(-) 82.57
	2071	Pensions and Other Retirement bene	efits		
	01	Civil			
	102	Commuted value of Pensions			
Non	Plan				
28.	001	Fund Required for Payment of Commi			
		O 10,45,03.76	10,45,03.76	7,68,73.02	(-) 2,76,30.74
		Gratuities			
	Plan	Delia Control IDA			
29.	003	Retiring Gratuity [FA]	11 25 20 25	0.00.00.22	() 2 2 7 2 2 2 2 5
30.	004	O 11,35,28.27 Death Gratuity [FA]	11,35,28.27	8,98,08.22	(-) 2,37,20.05
50.		O 1,10,66.80	1,10,66.80	76,40.31	(-) 34,26.49
	105	Family Pension	, ,	,	, ,
Non	Plan	,			
31.		Requirement of Fund for Payment of I	Family Pension [FA]		
		O 10,63,28.90	10,63,28.90	9,82,25.58	(-) 81,03.32
	109	Pensions to Employees of State aided	Educational Institutions		
Non	Plan				
32.	001	Pension to Employees of Primary, Sec Inst./Orga. Colleges - Pension, Comut State-Aided Edu. Inst., Ad-hoc Relief	. Value of Pen. to Empl. of		
		O 56,34,52.16	56,34,52.16	47,34,03.68	(-) 9,00,48.48
		Leave Encashment Benefits			
Non 33.	Plan 001	Fund Required for Payment on Leave 1	Encashment Benefits [FA]		
		O 6,90,07.74	6,90,07.74	5,99,61.52	(-) 90,46.22

]	Head		Тоб	al grant	Actual expenditure (₹ in lakh)	Excess (+) Saving (-)		
	200	Other Pensi	ons					
Non	Plan							
34.	002	Pension to Sp Ministers [Fa	pecial Assistants and Confide A]	ntial Assistant to				
		O	1,40.80	1,40.80	20.81	(-) 1,19.99		
	2235	Social Secur	Social Security and Welfare					
	60	Other Social	Security and Welfare Progra	mmes				
	200	Other Progra	mmes					
Nor	ı Plan							
35.		Other Ex-gra	tia Payments [FA]					
		0	2,64.00	2,64.00	1,75.55	(-) 88.45		
36.	045		Monthly Allowance to the Rec Swatantrata Sainik Samman P	cipients (Freedom	,	· · ·		
		O 2	45,78.98	45,78.98	10,10.56	(-) 35,68.42		
	3454	Census Surv	veys and Statistics					
	02	Surveys and	Statistics					
	112	Economic Ac	dvice and Statistics					
Nor	ı Plan							
37.		Setting up of recommenda	Temployees and Pensioners D tion of the 13 th Finance Comm	atabase under the nission (13 th FC) [FA]				
		O	2,75.00	2,75.00	1,75.84	(-) 99.16		

Reasons for saving in the above cases have not been intimated (July 2015).

Head		Total grant	Actual expenditure (₹ in lakh)	Excess (+) Saving (-)		
2075	Miscellaneous General Services					
00						
103	State Lotteries					
Non Plan						
38. 001	State Lotteries [FT]					
	O 60,51.16 R (-) 2,19.80	58,31.36	37,42.32	(-) 20,89.04		
	R $(-)$ 2,19.80 \int					

Reasons for surrender of fund and final saving have not been specifically intimated (July 2015).

(iii) Saving mentioned above was partly counter-balanced by excess as under:

Head			Total grant	Actual expenditure (₹ in lakh)	Excess (+) Saving (-)
2030	Stamps and Regis	stration			
02	Stamps-Non-Judio	ial			
102	Expenses on Sale	of Stamps			
Non Plan					
39. 002	Expenses on Sale	of Stamps [FT]			
	O 2.	06	2.06	18,14.58	+18,12.52
03	Registration				
001	Direction and Adn	ninistration			
Non Plan					
40. 001	Superintendence [FT]			
	O 4,22.	36	4,22.36	5,15.20	+92.84
800	Other Expenditure				
Plan	STATE PLAN (A	NNUAL PLAN &	XII TH PLAN)		
41. SP001	Computerisation of	f the Process of Reg	sistration [FT]		
	O 90.	00	90.00	14,59.75	+13,69.75

	Head		Total grant	Actual expenditure (₹ in lakh)	Excess (+) Saving (-)
	2052	Secretariat-General Services			
	00				
	090	Secretariat			
		STATE PLAN (ANNUAL PLAN &	& XII TH PLAN)		
42.		Finance Department-Data processing Financial Management System (IFM	g Centre (DPC)-Integrated		
		O 5,50.00	5,50.00	25,98.24	+20,48.24
	2071	Pensions and Other Retirement be	anofits:		
		Civil	enents		
NI.		Superannuation and Retirement allo	wances		
43.	n Plan	Other Pensions [FA]			
43.	003	O 35,44,06.18	35,44,06.18	35,82,23.49	+38,17.31
	110	Pensions of Employees of Local Boo	, ,	33,02,23.47	130,17.31
No	n Plan	Tensions of Employees of Local Box	uics		
44.		Provision for Payment of Pension to [FA]	Employees of Local Bodies		
		O 1,04,37.36	1,04,37.36	1,12,51.38	+8,14.02
45.	002	Payment of Pension to the Employee	es of Panchayat Bodies [FA]		
		O 1,73,31.16	1,73,31.16	1,90,76.73	+17,45.57
46.	003	Pension to the employees of WBCA			
		O 8.59	8.59	6,05.39	+5,96.80
		Pensions to legislators			
	n Plan				
47.	001	Fund for Payment for Pension to Le			
		O 9,24.00	9,24.00	10,61.40	+1,37.40
		Other Expenditure			
	n Plan		The FDAT		
48.	001	Fund Required for Meeting Other Ex			
40	002	O 50,97.85 Re imbursement of Medical Expens	50,97.85	74,51.51	+23,53.66
49.	002	Re-imbursement of Medical Expens O 14.37.38		24.74.02	±10.27.54
		O 14,37.38	14,37.38	24,74.92	+10,37.54

	Head		Total grant	Actual expenditure (₹ in lakh)	Excess (+) Saving (-)	
	2235	Social Security and Welfare	;			
	60	Other Social Security and We	elfare Programmes			
	200	Other Programmes				
No	n Plan					
50.	069	Assistance to Freedom fighter	r's scheme [FA]			
		O 78.24	78.24	4,13.65	+3,35.41	
51.	071	Government Assistance towards Compensation under the West Bengal Compensation Scheme for affected persons under the Sharada Scam, 2013				
		O 1,00,00.00	1,00,00.00	1,20,05.00	+20,05.00	
	00	Other Social Services Other Expenditure				
52.		O 20,00.00	PLAN & XII TH PLAN) cilities Marketing Promotion [FT] 20,00.00 we cases have not been intimated (Ju	60,00.00 ıly 2015).	+40,00.00	
	2045 00	Other Taxes and Duties on Commodities and Services				
N	797 n Plan	Transfer to/from Reserve Fund	d and Deposit Account			
53.		West Bengal Compensatory E	Entry Tax Fund (WBCETF)	8,55,54.55	+8,55,54.55	

In pursuance of 'The West Bengal Tax on Entry of Goods into Local Areas Act, 2012' (hereinafter referred to as 'the Act'), the West Bengal Compensatory Entry Tax Fund Rules, 2012 has been framed vide Finance Department notification No. 766-F.B. dated 24.7.2012. As per provisions under sections 15 to 18 of the Act read with Rule 5 of the rules, the West Bengal Compensatory Entry Tax Fund has been created and its 'Accounting Procedure' have been prepared to maintain proper accounts and administration of the Fund. Book adjustment was made for creation of fund (WBCETF) as per Rule 5 of the above mentioned Rules. Details are given in note (v) below.

(iv) West Bengal Compensatory Entry Tax Fund

The West Bengal Compensatory Entry Tax Fund is a fund constituted under Section 15 of the West Bengal Tax on Entry of goods into Local Areas Act, 2012 (West Bengal Act 1 of 2012).

The accounting and financial procedures are provided in Rule 5 of the West Bengal Compensatory Entry Tax Fund Rules, 2012.

The proceeds of the levy under the Act shall be deposited under the Head of Account '0042 - Taxes on Goods and Passenger -00 - 106 Taxes on Entry of goods into local Areas -004 Tax collected under the West Bengal Taxes on Entry of goods into Local Areas Act, 2012'.

The total annual receipt of the entry tax under the aforesaid head of account shall be appropriated to the West Bengal Compensatory Entry Tax Fund in the Public Account under the Major Head of Account '8229 Development and Welfare Funds'.

The budget provision for the expenses from this fund shall be made under the budgets of the respective Departments as per decisions of the Committee.

The available amount in the fund shall be utilised for the purpose as provided under Section 18 of the Act. The details of realisation during 2014-2015 is giving below:

An amount of ₹ 8,55.55 crore was realised under the head '0042 Taxes on Goods and Passenger - 00 - 106 Taxes on Entry of goods into local Areas – 004 Tax collected under the West Bengal Taxes on Entry of goods into Local Areas Act 2012'during 2014-2015.

Total grant Actual Excess (+)
Head expenditure Saving (-)
(₹ in lakh)

2071 Pensions and Other Retirement benefits

01 Civil

101 Superannuation and Retirement allowances

Non Plan

54. 001 Payments to Central Govt. on account of Pensions Payable to Officers Appointed by the Secretary of State (Charged) [FA]

.. 87,19.79 +87,19.79

Though the revised budget provision was framed for the scheme, reasons for incurring expenditure without budget provision have not been intimated (July 2015).

2075 Miscellaneous General Services

00

797 Transfer to/from Reserve Fund and Deposit Account

Non Plan

55. 001 Contribution to Guarantee Redemption Fund

.. 46,00.00 +46,00.00

Expenditure booked in the sub-head on account of book adjustment for effecting necessary contribution to Guarantee Redemption Fund as per G.O. No. 417-FB/O/1M-78/13 dated 15.07.2015 of Finance Department (Budget Branch). Book adjustment was made for Creation of fund (WBGRF) as per Section 5 (c) of Notification No.1240-FB dated 02.01.2015 of Finance Department Government of West Bengal.

(vi) West Bengal Guarantee Redemption Fund (WBGRF):

In pursuance of the 'West Bengal Guarantee Redemption Fund, 2014 (there after referred to as the Fund)' of Government of West Bengal, a Fund had since been constituted in terms of this Department Notification No. 1240-F.B dated 02-01-2015.

As per provision under sections 2, 7 & 9 of the said Notification, a scheme for constitution and Administration of West Bengal Guarantee Redemption Fund 2014' and its Accounting Procedure' have been prepared to maintain proper accounts and administration of the Fund.

Revenue (Charged)

(i) Through the appropriation closed with a saving of $\ref{10,13,21.05}$ lakh which was less than 5 per cent (actual: 4.49 per cent) of the total budget provision, remarkable variations between budget provisions and actual expenditures were noticed in some sub-heads.

(ii) Saving occurred mainly under:

Head	Total	Actual	Excess (+)
	appropriation	expenditure	Saving (-)
00.40 X		(₹ in lakh)	

2049 Interest Payments

03 Interest on Small Savings, Provident Funds etc.

108 Interest on Insurance and Pension Fund (Charged)

Non Plan

56. 002 West Bengal State Government Employees Group Insurance Scheme of 1987: Interest on Savings Fund [FA]

60 Interest on Other Obligations

101 Interest on Deposits (Charged)

Non Plan

57. 002 Int. on Provident Fund Deposit of Emplys. of 1.Universities,2.non-govt.Arts,Sc,Com.Teachers trg.colle.,3.non-govt.g-i-a/sp Sec.Sch.,4.Pry.Sch.,5.Munc.corpn.,6.Munc,6.Panch.Bod

$$\begin{array}{ccc}
O & 5,25,00.00 \\
S & 3,61.80
\end{array} \qquad 5,28,61.80 \qquad 5,13,40.08 \qquad (-) 15,21.72$$

Augmentation of fund by supplementary provision obtained in March, 2015 in the above cases was stated to be required for providing additional provisions for payment of interest on fresh loan taken during 2014-2015. Reasons for final saving have not been intimated (July 2015).

2049 Interest Payments

01 Interest on Internal Debt

101 Interest on Market Loans (Charged)

Non Plan

58. 186 9.40 per cent West Bengal SDL 2024 received on 23.04.2014

S 84,60.00 .. (-) 84,60.00

Creation of fund through supplementary provision obtained in March 2015 was stated to be required for payment of interest on fresh loan taken during 2014-2015. Reasons for non-utilisation of entire budgeted fund have not been intimated (July 2015).

]	Head	ар	Total propriation	Actual expenditure (₹ in lakh)	Excess (+) Saving (-)		
	2049	Interest Payments					
	02	Interest on External Debt					
	249	Interest on Loans from Asian Developm	nent Bank				
Non	Plan						
59.	001	Kolkata Environmental Improvement Pr [2293-IND]	roject- Supplementary				
		S 7,05.95	7,05.95	3,42.26	(-) 3,63.69		
		,,,,,,,,,,	7,00.70	3, 72.20	() 3,03.0)		
	Creation of fund by supplementary provision obtained in March 2015 was stated to be required for payment of interest on fresh loan taken during 2014-2015. Reasons for saving have not been intimated (July 2015).						
	2049	Interest Payments					
	01	Interest on Internal Debt					
	101	Interest on Market Loans (Charged)					
Non	Plan						
60.	050	8.00 per cent West Bengal Loan (New I	Loan) [FA]				
	1.65	0 9,66,93.00	9,66,93.00	••	(-) 9,66,93.00		
61.	165	8.66 per cent West Bengal Govt. Stock 2)13	() 1.20.00.00		
62.	177	O 1,29,90.00 9.42 per cent West Bengal Govt. Stock 2	1,29,90.00 2023 received on 20 11 20)13 [FA]	(-) 1,29,90.00		
02.	1,,	O 94,20.00	94,20.00	••	(-) 94,20.00		
	115	Interest on Ways and Means Advance fr	•		() > 1,20.00		
Nor	Plan	Therese on ways and Freuns Havanee in	OII 10.D.1.				
63.		Cash Credit and Ways and Means Adva Means Advances from RBI	nces-Interest on Ways and	i			
		O 38,00.00	38,00.00	••	(-) 38,00.00		
	123	Interest on Special Securities issued to N the State Govt.	NSSF of the Central Govt	by			
Non	Plan						
64.	001	13.50 per cent Government of West Ber transferable) Special Securities, 1999 (I					
		O 2,40,26.31	2,40,26.31	••	(-) 2,40,26.31		
65.	002	12.50 per cent Government of West Ber transferable) Special Securities, 2000 (I					
		O 3,31,80.40	3,31,80.40	••	(-) 3,31,80.40		

]	Head			Total appropriation	Actual expenditure (₹ in lakh)	Excess (+) Saving (-)
66.			cent Government of W le) Special Securities,	est Bengal (NSSF) (Non- 2001 [FA]		
		0	3,91,45.33	3,91,45.33	••	(-) 3,91,45.33
67.	020	9.50 per c	ent West Bengal N.S.S	S.F, 2012		
		0	2,82,93.38	2,82,93.38		(-) 2,82,93.38
	200	Interest or	n Other Internal Debts	(Charged)		
Non	Plan					
68.	021	Interest or	n Loans from HUDCO	[FA]		
		O	20.91	20.91	••	(-) 20.91
69.	023	Guarantee	ed Loans given by WB	IDFC [FA]		
		0	20.00	20.00	••	(-) 20.00
	04	Interest of	n Loans and Advances	from Central Government		
	104	Interest or	n Loans for Non-Plan S	Schemes (Charged)		
Non	Plan					
70.	007		nsolidated in terms of t Commission [FA]	he recommendation of the 13th		
		0	1,07,60.59	1,07,60.59	••	(-) 1,07,60.59
	60	Interest of	n Other Obligations			
	101	Interest or	n Deposits (Charged)			
Non	Plan					
71.	005	Interest or	n Deposits of WBIDFC	C[FA]		
		O	2,00.00	2,00.00	••	(-) 2,00.00
72.	011		n Provident Fund Depo s (PROFLAL) [FA]	sit of Landless Agricultural		
		O	7,00.00	7,00.00	••	(-) 7,00.00
	2049	Interest P	ayments			
	60	Interest or	n Other Obligations			
	101	Interest or	n Deposits (Charged)			
Non	Plan					
73.		Interest or	n Deposits of Co-opera	tives [FA]		
		0	1,80.00	1,80.00	••	(-) 1,80.00

Reasons for non-utilisation of entire budgeted funds in the above cases have not been intimated (July 2015).

]	Head		Total appropriation	Actual expenditure (₹ in lakh)	Excess (+) Saving (-)
	2048	Appropriation for reduction or avo	idance of Debt		
	00				
	101	Sinking Funds			
Non	ı Plan				
74.	001	Consolidated Sinking Funds [FA]			
		O 3,00,00.00	3,00,00.00	1,00,00.00	(-) 2,00,00.00
	2049	Interest Payments			
	01	Interest on Internal Debt			
	101	Interest on Market Loans (Charged)			
Non	ı Plan				
75.	076	7.77 per cent West Bengal State Deve	elopment Loan, 2015 [FA]		
		O 49,06.99	49,06.99	48,95.22	(-) 11.77
76.	086	8.60 per cent West Bengal Govt. Sto	ck, 2018 [FA]		
	107	O 1,59,35.80	1,59,35.80	79,67.90	(-) 79,67.90
77.	107	7.70 per cent West Bengal Govt Stoc		20.72.20	() 1.02.50
78.	114	O 31,64.70 8.51 per cent West Bengal Govt. Stoo	<i>31,64.70</i> ck 2020 [FA]	29,72.20	(-) 1,92.50
70.		O 85,10.00	85,10.00	63,82.50	(-) 21,27.50
79.	126	8.61 per cent West Bengal Govt. Stoc			()21,27.00
		O 86,10.00	86,10.00	43,05.00	(-) 43,05.00
80.	160	8.89 per cent W.B. Govt. Stock 2022			
		O 44,45.00	44,45.00	22,22.50	(-) 22,22.50
81.	174	9.35 per cent West Bengal Govt. Stoc 09.10.2013 [FA]			
0.0	1.02	O 93,50.00 9.42 per cent West Bengal Govt. Stoo	93,50.00	73,23.01	(-) 20,26.99
82.	182	30.01.2014 [FA]	CK 2023 received on		
		O 94,20.00 Interest on Special Securities issued t the State Govt.	94,20.00 o NSSF of the Central Govt b	<i>47,10.00</i> py	(-) 47,10.00
	ı Plan		a Laugger St		
83.	004	10.50 per cent Government of West F transferable) Special Securities, 2002			
		O 5,75,66.67	5,75,66.67	5,29,97.21	(-) 45,69.46

]	Head		Total appropriation	Actual expenditure (₹ in lakh)	Excess (+) Saving (-)
84.	005	9.50 per cent Government of Wetransferable) Special Securities,	- '	(()	
		O 6,34,35.44	6,34,35.44	4,65,89.45	(-) 1,68,45.99
85.	006	9.5 per cent Government of We Special Securities, 2004 [FA]	est Bengal (NSSF) (Non-transfera	ble)	
		O 7,93,11.40	7,93,11.40	7,69,55.23	(-) 23,56.17
86.	007	9.5 per cent Government of We Special Securities, 2005 [FA]	est Bengal (NSSF) (Non-transfera	ble)	
		O 8,82,88.17	8,82,88.17	8,38,57.72	(-) 44,30.45
87.	010	9.50 per cent Govt of West Ben Special Securities,2008 [FA]	gal (NSSF) (Non-transferable)		
		O 1,57,10.53	1,57,10.53	97,98.94	(-) 59,11.59
88.	011	9.50 per cent Govt of West Ben Special Securities,2009 [FA]	gal (NSSF) (Non-transferable)		
		O 7,59,20.49	7,59,20.49	5,47,40.81	(-) 2,11,79.69
	200	Interest on Other Internal Debts	s (Charged)		
Non	Plan				
89.	022	Interest on Loans from W.B.I.D	D.F.C. [FA]		
		O 93,59.00	93,59.00	72,65.00	(-) 20,94.00
	305	Management of Debt (Charged))		
Non	Plan				
90.	002	Management of Debt [FA]			
		O 28,65.00	28,65.00	13,11.72	(-) 15,53.28
	03	Interest on Small Savings, Prov	vident Funds etc.		
	104	Interest on State Provident Fund	ds (Charged)		
Non	Plan				
91.	005	Interest on Contributory Provid	ent Fund [FA]		
		O 50.00	50.00	0.24	(-) 49.76
	04	Interest on Loans and Advances	s from Central Government		
	101	Interest on Loans for State/Uni (Charged)	ion Territory Plan Schemes		
Non	Plan	· · · · · · · · · · · · · · · · · · ·			
92.	001	Block Loans - Int. on (1) Loan Asst.IDA/IBRD Asstd. Sch. SP (3)Spl.adv. Assist. Irr. Prj.(C),(accl. Dev.H.Areas(C).(5)Adv. I	r(C) 4)Loan		
		O 8,72,02.58	8,72,02.58	2,70,63.19	(-) 6,01,39.39

Head			Total appropriation	Actual expenditure (₹ in lakh)	Excess (+) Saving (-)		
60	Interest on	Interest on Other Obligations					
101	Interest on	Deposits (Charged)					
Non Plan							
93. 012	Provident F	Fund Deposits of Un	organised Workers (SASPFUW)) [FA]			
	0	7,50.00	7,50.00	6,02.65	(-) 1,47.35		
701	Miscellane	ous					
Non Plan							
94. 006	West Benga	al Estate Acquisition	n Compensation Bond [FA]				
	0	20.00	20.00	7.11	(-) 12.89		
2051	Public Ser	vice Commission					
00							
102	State Publi	ic Service Commissi	on				
Non Plan							
95. 001	Establishm	nent of State Public S	Service Commission [FA]				
	0	25,66.85	25,66.85	19,22.37	(-) 6,44.48		

Reasons for saving in the above cases have not been intimated (July 2015).

(iii) Saving mentioned above was partly counter-balanced by excess as under:

Head		Total appropriation	Actual expenditure (₹ in lakh)	Excess (+) Saving (-)			
2049	Interest Payments						
03	Interest on Small Savings, Provident Funds etc.						
104	Interest on State Provident Fund	Interest on State Provident Funds (Charged)					
Non Plan							
96. 001	Interest on General Provident Fu	and [FA]					
	O 7,35,00.00	8 40 00 00	10.02.07.50	12 52 07 50			
	$ \begin{array}{ccc} O & & 7,35,00.00 \\ S & & 1,05,00.00 \end{array} $	8,40,00.00	10,93,07.50	+2,53,07.50			

108 Interest on Insurance and Pension Fund (Charged)

Non Plan

97. 001 West Bengal State Government Employees Group Insurance Scheme of 1983 : Interest on Savings Fund [FA]

$$\begin{array}{ccc}
O & & 32.00 \\
S & & 22.50
\end{array} \qquad 54.50 \qquad 1,00.00 \qquad +45.50$$

2049 Interest Payments

- 01 Interest on Internal Debt
- 123 Interest on Special Securities issued to NSSF of the Central Govt by the State Govt.

Non Plan

98. 022 9.50 per cent Government of West Bengal (NSSF) (Non-transferable) Special Securities, 2013 (FA)

Augmentation of fund by supplementary provision obtained in March 2015 in the above cases was stated to be required for providing additional funds for payment of interest on fresh loan taken during 2014-2015. Reasons for final excess in all the above cases have not been intimated (July 2015).

Head		Total appropriation	Actual expenditure (₹ in lakh)	Excess (+) Saving (-)		
2049	Interest Payments					
02	Interest on External Debt					
213	Interest on Loans from the International Development Association					
Non Plan						
99. 001	West Bengal Institutional Strenthening of Gram Panchayat Project [4758-IN]					
	S 5,92.16	5,92.16	6,64.53	+72.37		

Creation of fund by supplementary provision obtained in March 2015 was stated to be required for payment of interest on fresh loan taken during 2014-2015. Reasons for excess have not been intimated (July 2015).

2049 Interest Payments

- 01 Interest on Internal Debt
- 101 Interest on Market Loans (Charged)

Non Plan

100.	071	5.6 per cer	nt West Bengal Loan, 2014 [F.	A]		
		O	11,37.42	11,37.42	14,68.11	+3,30.69
101.	096	6.43 per ce	ent West Bengal Govt. Stock,	2018 [FA]		
		0	57,08.04	57,08.04	1,36,75.94	+79,67.90
102.	132	8.81 per ce	ent State Development Loan 2	021 [FA]		
		O	1,14,53.00	1,14,53.00	1,57,58.00	+43,05.00
103.	136	9.36 per ce	ent State Development Loan 2	022[FA]		
		O	62,48.74	62,48.74	93,73.10	+31,24.36
104.	162	8.64 per ce	ent W.B. Govt. Stock 2023			
		O	69,12.00	69,12.00	1,86,87.00	+1,17,75.00
105.	164		ent West Bengal Govt. Stock 2	2023 received on		
		06.03.2013 <i>O</i>	3 1,03,92.00	1,03,92.00	2,33,82.00	+1,29,90.00
106.	175		ent West Bengal Govt. Stock 2	2023 received on		
		23.10.2013 Q	3 [FA] 52.96.03	52,96.03	73,23.01	+20,26.98
107.	176		ent West Bengal Govt. Stock 2	2023 received on		
		06.11.2013 <i>O</i>	3 FA <i>1,41,30.00</i>	1,41,30.00	1,64,85.00	+23,55.00
108.	180	9.40 per ce	ent West Bengal Govt. Stock 2	2024 received on		
		01.01.2014 O	4 [FA] 75,20.00	75,20.00	1,59,80.00	+84,60.00
		J	75,20.00			•

I	Head		Total appropriation	Actual expenditure (₹ in lakh)	Excess (+) Saving (-)	
	115	Interest on Ways and Means	Advance from R.B.I.	,		
No	n Plaı	1				
109.	002	Cash Credit and Ways and Means Advance from R.B.I.	Means Advance - Interest on Ways ar [FA]	nd		
		O 5,02.01	5,02.01	19,57.05	+14,55.04	
	123	Interest on Special Securities by the State Govt.	s issued to NSSF of the Central Govt			
Non	Plan					
110.	008	9.50 per cent Government of transferable) Special Securi	- , , ,			
		O 7,43,86.62	7,43,86.62	8,04,89.86	+61,03.24	
111.	009	9.50 per cent Government of transferable) Special Securi				
		O 1,32,69.73	1,32,69.73	3,06,63.20	+1,73,93.47	
112.	018	9.50 per cent West Bengal N	I.S.S.F, 2010			
		O 11,57,97.78	11,57,97.78	12,40,27.16	+82,29.38	
113.	019	9.50 per cent West Bengal N	I.S.S.F, 2011			
		O 1,57,57.46	1,57,57.46	3,47,55.28	+1,89,97.82	
	200	Interest on Other Internal De	ebts (Charged)			
Non	Plan		, ,			
114.		Interest on Loans from Rura (RIDF) [FA]	l Infrastructure Development Fund			
		O 2,64,99.00	2,64,99.00	2,87,89.17	+22,90.17	
	03	Interest on Small Savings, P	rovident Funds etc.			
	104	Interest on State Provident Funds (Charged)				
Non	Plan					
115.	004	Interest on All India Service	Provident Fund [FA]			
		O 4,20.00	4,20.00	6,64.36	+2,44.36	
	60	Interest on Other Obligation	cs			
	701	Miscellaneous				
Non	Plan					
116.	007	8.5 per cent Tax Free Special Bonds (Power Bonds)				
		O 33,38.00	33,38.00	58,83.37	+25,45.37	
117.	008	Compensation Money Payable to Claimants on Various Grounds [FA]				
		O 25,00.00	25,00.00	41,35.31	+16,35.31	
		Reasons for excess in the above cases have not been intimated (July 2015).				

1	Head	Tot appropr		Actual expenditure (₹ in lakh)	Excess (+) Saving (-)
	2049	Interest Payments			
	01	Interest on Internal Debt			
	101	Interest on Market Loans (Charged)			
Non	Plan				
118.	145	9.50 per cent W.B. Loan,2003			
			••	22,22.50	+22,22.50
	123	Interest on Special Securities issued to NSSF by the State Govt.	of the Central Govt.		
Non	Plan				
119.	013	10.50 per cent Government of West Bengal (Itransferable) Special Securities, 2003 (FA)	NSSF) (Non-		
120.	016	10.50 per cent West Bengal N.S.S.F 2000		1,02,36.05	+1,02,36.05
				2,79,47.94	+2,79,47.94
121.	017	10.50 per cent West Bengal N.S.S.F. 1999		2,04,96.23	+2,04,96.23
122.	021	10.50 per cent West Bengal N.S.S.F 2001		4,02,41.29	+4,02,41.29
123.	023	9.50 per cent Government of West Bengal (Natransferable) Special Securities, 2014 (FA)	SSF) (Non-	3,37,87.46	+3,37,87.46
NT.	249	Interest on Loans from Asian Development B	ank		-,,
124.	Plan 003	Kolkata environment Improvement Investmen	nt Programme [3053-	[IND] 68.40	+68.40
		Reasons for incurring expenditure without intimated (July 2015).	budget provision i	n the above cases	have not been
	213	Interest on External Debt Interest on Loans from the International Devel	opment Association		
Non 125.	Plan 002	West Bengal Acclerated Development of Min (5014-IN)	or Irrigation Project		
	216	Interest on Loans from the International Bank	1,02.21 for Reconstruction	1,68.92	+66.71
Non	Plan	and Development			
126.	001	Coal Fired Generation Rehabilitation Project	[7687-IN]		
		S 14.18	14.18	97.02	+82.84
	217	Interest on Loans from the Government of Jap	oan		
Non	Plan				
127.	001	Purulia Pumped Storage Project (III) (IDP 167	7)		
			6,21.38	8,60.74	+2,39.36
128.	005	West Bengal Piped Water Supply Project (Pur	, -		
		S 14.40	14.40	83.66	+69.26

1	Head		Total appropriation	Actual expenditure (₹ in lakh)	Excess (+) Saving (-)		
	249 Interes	t on Loans from Asian	Development Bank				
No	n Plan						
129.	002 West	002 West Bengal Development Finance Programme [2926-IND]					
	S	8,73.63	8,73.63	10,76.34	+2,02.71		
	04 Interes	t on Loans and Advanc	es from Central Government				
	104 Interes	t on Loans for Non-Plan	n Schemes (Charged)				
Non	Plan						
130.	003 Interes	t on Loans for Share of	Small Savings Collections [FA]				
	S	90,00.00	90,00.00	5,16,98.54	+4,26,98.54		

Creation of fund by supplementary provision obtained in March 2015 in the above cases was stated to be required for payment of Interests on fresh loan taken during 2014-2015. Reasons for excess in the above cases have not been intimated (July 2015).

Capital (Voted)

(i) In view of overall saving of $\stackrel{?}{\stackrel{?}{?}}$ 23,88.98 lakh (25.34 per cent of budget provision) in the grant, supplementary provision of $\stackrel{?}{\stackrel{?}{?}}$ 17,60.00 lakh proved to be unjustified.

Savings

- (ii) No portion of saving of ₹ 23,88,98 lakh was surrendered by the department during the year.
- $(iii) \ Similar \ saving \ was \ observed \ and \ remained \ un-surrendered \ during \ the \ last \ four \ years \ as \ under:$

Year	Amount (₹ in lakh)	Percentage
2013-2014	36,37.64	53.49
2012-2013	39,06.11	26.01
2011-2012	87,89.65	93.10
2010-2011	88,47.69	96.38

(iv) Saving occurred mainly under:

Head		Total grant	Actual expenditure (₹ in lakh)	Excess (+) Saving (-)
4059	Capital Outlay on Public Works	s		
01	Office Buildings			
051	Construction			
Plan	STATE PLAN (ANNUAL PLAN	N & XII TH PLAN)		
131. SP006	Sales Tax [FT]			
	O 11,00.00	23,60.00	21,54.48	(-) 2,05.52
	S 12,60.00			

Augmentation of fund through supplementary provision obtained in March 2015 was stated to be required for providing additional fund for construction of New Buildings and repair work under Directorate of Commercial Taxes. Reasons for final saving have not been intimated (July 2015).

]	Head		To	otal grant	Actual expenditure (₹ in lakh)	Excess (+) Saving (-)				
	5465	Investments	Investments in General Financial and Trading Institutions							
	01	Investments is	n General Financial Institut	ions						
	190	Investments i	n Public Sector and Other U	Indertakings Banks, etc.						
	Plan	STATE PLA	N (ANNUAL PLAN & XI	I TH PLAN)						
132.	SP001		in West Bengal [IF]							
		S	5,00.00	5,00.00	••	(-) 5,00.00				
		Creation of fund through supplementary provision obtained in March 2015 was stated to be required for investment in Rural Bank in West Bengal. Reasons for non-utilisation of entire fund have not been intimated (July 2015).								
	7610	Loans to Government Servants, etc.								
	00									
	204	Advances for	purchase of Computers							
Nor	ı Plan									
133.	001	Purchase of C	Computers [FA]							
		O	93.50	93.50	2.40	(-) 91.10				

Reasons for saving have not been intimated (July 2015).

	Head			Total grant	Actual expenditure (₹ in lakh)	Excess (+) Saving (-)
	4059	Capital O	utlay on Public Wo	orks		
	01	Office Buil	ldings			
	051	Construction	on			
			`	LAN & XII TH PLAN)		
134.	SP007	Treasuries	and Accounts -Trea	asury Construction [FA]		
		O	3,00.00	3,00.00	2,07.52	(-) 92.48
	4885	Other Cap	oital Outlay on Ind	lustries and Minerals		
	01	Investment	ts in Industrial Fina	ancial Institutions		
	190	Investment	ts in Public Sector a	and Other Undertakings		
				LAN & XII TH PLAN)		
135.	SP003			ment Finance Corpn. Ltd. [FA]	10.00.00	() 20 00 00
		O	30,00.00	30,00.00	10,00.00	(-) 20,00.00
	7610	Loans to C	Government Serva	nts, etc.		
	00					
	202	Advances	for purchase of Mor	tor Conveyances		
No	n Plan					
136.	002		for Purchase of Mo . Employees [FA]	tor Cycles / Scooters / Auto-Cycles	to	
		О	5,22.50	5,22.50	1,52.74	(-) 3,69.76

Reasons for saving in the above cases have not been intimated (July 2015).

(v) Excess occurred mainly under:

Head			Total grant	Actual expenditure (₹ in lakh)	Excess (+) Saving (-)	
4885	Other Capital Outlay on Industries and Minerals					
01	Investments in Industrial Financial Institutions					
190	Investments in Public Sector and Other Undertakings					
Plan	1 STATE PLAN (ANNUAL PLAN & XII TH PLAN)					
137. SP001	West Bengal Financial Corporation Ltd [IF]					
	O	25,00.00	25,00.00	35,00.00	+10,00.00	

Reasons for excess have not been intimated (July 2015).

Capital (Charged)

- (i) The appropriation closed with a saving of ₹72,37,95,03 lakh (18.64 per cent of budget provision).
- (ii) In view of saving of ₹72,37,95.03 lakh, supplementary provision of ₹34,89,80.50 lakh proved to be unjustified.
- (iii) No portion of saving of ₹72,37,95.03 lakh was surrendered by the department during the year.
- (iv) Similar saving of $\ref{71,13,35.58}$ lakh (17.85 per cent of budget provision) was noticed in the appropriation during 2013-2014.

(v) Saving occurred mainly under:

	Total	Actual	Excess (+)
Head	appropriation	expenditure	Saving (-)
		(₹ in lakh)	

6003 Internal Debt of the State Government

00

109 Loans from other Institutions

Non Plan

138. 014 Loans from W.B. Infrastructure Development Finance Corporation

 $\begin{array}{ccc}
O & 4,00,00.00 \\
S & 5,00,00.00
\end{array} \qquad 9,00,00.00 \qquad 8,50,00.00 \qquad (-) 50,00.00$

110 Ways and Means Advances from the Reserve Bank of India

Non Plan

139. 002 Ways & Means Advances from the Reserve Bank of India -- Special [FA]

O 1,90,00,00.00 S 29,31,06.81 1,68,52,37.00 (-) 50,78,69.81

Augmentation of fund through supplementary provision obtained in March, 2015 was stated to be required for providing additional provisions for payment of (I) Loan of WBIDFC (II) Ways and Means advances taken form RBI. Reasons for saving in the above sub-heads have not been intimated (July 2015).

6004 Loans and Advances from the Central Government

02 Loans for State/Union Territory Plan Schemes

101 Block Loans

Non Plan

140. 001 Loans for State Plan Schemes [FA]

O 5,69,88.32 S 5,81,26.00 2,22,56.75 (-) 3,58,69.25

Augmentation of fund by supplementary provision obtained in March, 2015 was stated to be required for providing additional provisions for repayment of loans consolidated in terms of recommendation of the 13th Finance Commission. Reasons of final saving have not been intimated (July 2015).

1	Head			Total appropriation	Actual expenditure (₹ in lakh)	Excess (+) Saving (-)
	6003	Intern	al Debt of the State Go	overnment		
	00					
	106	Comp	ensation and other Bond	ls		
Non	Plan					
141.	001	West I [FA]	Bengal Estate Acquisition	on Compensation Bonds(Charged)		
		O	30.00	30.00	0.42	(-) 29.58
	110	Ways	and Means Advances from	om the Reserve Bank of India		
Non	Plan					
142.	001	Ways Norma		m the Reserve Bank of India		
		O	60,00,00.00	60,00,00.00	25,28,49.00	(-) 34,71,51.00
	111		al Securities issued to Na al Govt.	ational Small Savings Fund of the		
Non	Plan					
143.	006		per cent Government of Ferable) Special Securition	West Bengal (NSSF) (Non- es, 2002 [FA]		(-) 28,11.95
		0	3,91,61.00	3,91,61.00	3,63,49.05	(-) 20,11.93
144.	007		per cent Government of Ferable) Special Securition	West Bengal (NSSF) (Non- es, 1999 [FA]		(-) 30,56.35
		O	2,08,02.00	2,08,02.00	1,77,45.65	(-) 30,30.33
145.	008		per cent Government of Ferable) Special Securition	West Bengal (NSSF) (Non- es, 2000 [FA]		(-) 23,10.75
		O	2,47,46.35	2,47,46.35	2,24,35.60	(-) 23,10.73
146.	010		er cent Government of Verable) Special Securities	West Bengal (NSSF) (Non- es, 2003 [FA]		(-) 1,18,21.75
		O	4,45,16.10	4,45,16.10	3,26,94.35	(-) 1,10,21.73
147.	011	Transferable) Special Securities, 2004 [FA]				(-) 8,11.25
		O	5,21,78.55	5,21,78.55	5,13,67.30	(-) 0,11.23
148.	012		er cent Government of Verable) Special Securities	West Bengal (NSSF) (Non- es, 2005 [FA]		
		0	5,46,67.60	5,46,67.60	5,26,67.40	(-) 20,00.20

Reasons for saving in the above cases have not intimated (July 2015).

	Head			Total appropriation	Actual expenditure (₹ in lakh)	Excess (+) Saving (-)	
	6003	Interna	al Debt of the State Go	overnment			
	00						
	105	Loans f Develo		for Agricultural and Rural			
Noi	ı Plan						
149.	001		from the National Agric f India [FA]	cultural Credit Fund of the Reserv	/e		
		O	60,43.00	60,43.00	••	(-) 60,43.00	
	109	Loans f	from other Institutions				
Nor	ı Plan						
150.	003	Loans f	from the Housing and U	Jrban Development Corporation [[PN]		
		O	8,50.00	8,50.00	••	(-) 8,50.00	
	110	Ways a	nd Means Advances fr	om the Reserve Bank of India			
Noi	ı Plan						
151.	003	Ways & fall [FA		m the Reserve Bank of India Sh	nort		
		0	20,00.00	20,00.00	••	(-) 20,00.00	
152.	004	Ways a Overdra		om the Reserve Bank of India -			
		O	19,80,00.00	19,80,00.00	••	(-) 19,80,00.00	
		Reasons 2015).	for non-utilisation of	entire budgeted funds in the above	ve cases have not bee	en intimated (July	
	6003	Interna	al Debt of the State Go	overnment			
	00						
	111	Special Securities issued to National Small Savings Fund of the Central Govt.					
Nor	ı Plan						
153.	016		er cent Government of Verable) Special Securities	West Bengal (NSSF) (Non- es, 2009 [FA]			
		0	82,68.70	82,68.70	31,82.90	(-) 50,85.80	
			0 1 1 1 1		T 1 0015)		

Reasons for saving in the above case have not been intimated (July 2015).

(vi) Saving mentioned above was partly counter-balanced by excess as under:

	Total	Actual	Excess (+)
Head	appropriation	expenditure	Saving (-)
		(₹ in lakh)	

6003 Internal Debt of the State Government

00

109 Loans from other Institutions

Non Plan

154. 013 Loans from the Rural Infrastructure Development Fund [FA]

$$\begin{array}{ccc}
O & & 4,91,41.00 \\
S & & 47,36.00
\end{array} \right\} 5,38,77.00 5,73,27.92 +34,50.92$$

Augmentation of fund through supplementary provision obtained in March 2015 was stated to be required for payment of Loan of NABARD for RIDF. Reasons for excess have not been intimated (July 2015).

6004 Loans and Advances from the Central Government

01 Non-Plan Loans

102 Share of Small Savings Collections

Non Plan

155. 001 Share of Small Savings Collections [FA]

$$\begin{array}{ccc}
O & 84,39.68 \\
S & 0.01
\end{array} \qquad 84,39.69 \qquad 4,31,67.48 \qquad +3,47,27.79$$

Augmentation of fund by supplementary provision obtained in March 2015 was stated to be required for repayment of loans consolidated in terms of recommendation of the 13th Finance Commission. Reasons of excess have not been intimated (July 2015).

	Head		otal priation	Actual expenditure (₹ in lakh)	Excess (+) Saving (-)
	6003	Internal Debt of the State Government			
	00				
	111	Special Securities issued to National Small S Central Govt.	Savings Fund of the		
Noi	n Plan	Central Govt.			
156.	005	10.50 per cent Government of West Bengal Transferable) Special Securities, 2001 [FA]	(NSSF) (Non-		
		O 2,86,77.90 2,	86,77.90	2,98,93.65	+12,15.75
	012	9.50 per cent Government of West Bengal (1	NSSE) (Non		
157.	013	Transferable) Special Securities, 2006 [FA]	N331') (N0II-		
			35,00.95	4,78,83.05	+43,82.10
158.	014	9.50 per cent Government of West Bengal (I Transferable) Special Securities, 2007 [FA]	NSSF) (Non-		
		O 73,51.65	73,51.65	1,75,27.45	+1,01,75.80
		Reasons for excess expenditure in the above	cases have not been in	timated (July 2015).	
	6003	Internal Debt of the State Government			
Noi		Market Loans BEARING INTEREST			
159.	M062	5.85 per cent State Development Loan, 2015	i		
			••	5,00,00.00	+5,00,00.00
160.	M064	5.60 per cent State Development Loan, 2014	}		
161.	M065	5.70 per cent State Development Loan, 2014	•• !	4,06,22.20	+4,06,22.20
162.	M066	7.15 per cent State Development Loan, 2014		11,12,58.00	+11,12,58.00
163.	M067	7.32 per cent State Development Loan, 2014	.	2,59,00.00	+2,59,00.00
164.	M068	7.36 per cent State Development Loan, 2014	 L	1,82,91.80	+1,82,91.80
		7.02 per cent State Development Loan, 2015	••	2,89,30.60	+2,89,30.60
			••	5,42,21.00	+5,42,21.00
		BEARING INTEREST			
100.	M101	7.68 per cent W B G S-2019		90,00.00	+90,00.00

Excess in the above sub-heads occurred due to Book Adjustment of repayment of market loans from bearing interest to non-bearing interest. Details of adjustment of above transactions have been shown in Statement 17(a) of Finance Accounts of 2014-2015 and may be read with the notes below the statements.

Head	Total appropriation	Actual expenditure (₹ in lakh)	Excess (+) Saving (-)
111	Special Securities issued to National Small Savings Fund of the Central Govt.		
009	10.50 per cent Govt. of West Bengal (NSSF) Special Securities (non-transferable),2003	69,63.30	+69,63.30
n Plan			
015	9.50 per cent Government of West Bengal (NSSF) (Non-Transferable) Special Securities, 2008 [FA]		
		51,61.10	+51,61.10
6004	Loans and Advances from the Central Government		
02	Loans for State/Union Territory Plan Schemes		
101	Block Loans		
n Plan			
005	Additional Central Assistance for Externally Aided Project in the State Plan (FA)	26,18.02	+26,18.02
	111 009 n Plan 015 6004 02 101 n Plan	Additional Central Assistance for Externally Aided Project in the State Plan (FA)	Appropriation expenditure (₹ in lakh) 111 Special Securities issued to National Small Savings Fund of the Central Govt. 112 One of the Central Govt. 113 Special Securities issued to National Small Savings Fund of the Central Govt. 114 Special Securities issued to National Small Savings Fund of the Central Govt. 115 One of the Central Securities (non-transferable),2003 116 One of the Central Government of West Bengal (NSSF) (Non-Transferable) Special Securities, 2008 [FA] 117 One of the Central Government 118 One of the Central Government 119 One of the Central Government 110 One of the Central Government 111 One of the Central Government 112 One of the Central Government 113 One of the Central Government 114 One of the Central Government 115 One of the Central Government 116 One of the Central Government 117 One of the Central Government 118 One of the Central Government 119 One of the Central Government 110 One of the Central Government 111 One of the Central Government 112 One of the Central Government 113 One of the Central Government 115 One of the Central Government 116 One of the Central Government 117 One of the Central Government 118 One of the Central Government 119 One of the Central Government 110 One of the Central Government 111 One of the Central Government 112 One of the Central Government 112 One of the Central Government 113 One of the Central Government 114 One of the Central Government 115 One of the Central Government 116 One of the Central Government 117 One of the Central Government 118 One of the Central Government 119 One of the Central Government 110 One of the Central Government 111 One of the Central Government 111 One of the Central Government 112 One of the Central Government 112 One of the Central Government 113 One of the Central Government 114 One of the Central

Reasons for incurring expenditure without budget provision in the above cases have not been intimated (July 2015).

159

Grant No. 19 FIRE & EMERGENCY SERVICES

Section and Major Head	Total grant or appropriation	Actual expenditure (₹ in thousand)	Excess (+) Saving (-)		
REVENUE -					
Major Head					
2049 Interest Payments					
2052 Secretariat-General Services					
2059 Public Works					
2070 Other Administrative Service	es				
Voted - Original 2,20,35,81 Supplementary Amount surrendered during	2,20,35,81	1,86,45,96	(-) 33,89,85 Nil		
the year (31 March 2015)			1,11		
Charged - Original 10,00 Supplementary 1,90 Amount surrendered during the year (31 March 2015)	11,90	1,90	(-) 10,00 Nil		
CAPITAL - Major Head 4070 Capital Outlay on other Administrative Services 6003 Internal Debt of the State Government					
Voted - Original Supplementary Amount surrendered during the year (31 March 2015) 78,50,00	78,50,00	12,77,14	(-) 65,72,86 Nil		
Charged - Original Supplementary Amount surrendered during the year (31 March 2015) 20,00 20,00	40,00		(-) 40,00 Nil		

Notes and Comments -

Revenue (Voted)

- (i) Though the grant closed with a saving of ₹ 33,89.85 lakh (15.38 per cent of budget provision), no portion of saving was surrendered by the department during the year.
- (ii) Similar saving was noticed in the grant during the last three years as under :

Saving

		8
Year	Amount (₹ in lakh)	Percentage
2013-2014	19,67.81	9.47
2012-2013	37,06.77	17.15
2011-2012	15,20.18	8.09
	1.60	

Grant No. 19 FIRE & EMERGENCY SERVICES

(iii) Saving occurred mainly under:

Head			Total grant	Actual expenditure	Excess (+) Saving (-)			
2070	Other Adm	inistrative Services		(₹ in lakh)				
00								
106	Civil Defend	ce						
Non Plan								
1. 001	Fire Fightin	ng [FE]						
	O	74,86.77	74,86.77	60,59.44	(-) 14,27.33			
108	Fire Protect	ion and Control						
Non Plan								
2. 001	Direction an	nd Administration [FE]						
	O 1,	,37,81.28	1,37,81.28	1,21,94.48	(-) 15,86.80			
Plan	Plan STATE PLAN (ANNUAL PLAN & XII TH PLAN)							
3. SP002	Scheme for Setting up of a Training Centre and Up-gradation of the Fire Services [FE]							
	O	3,70.00	3,70.00	80.15	(-) 2,89.85			
4. SP005	Scheme for	Fire Preventation & Creati	ion of Fire Safety Awaren	ess [FE]				
	O	1,50.00	1,50.00	59.00	(-) 91.00			

Reasons for saving in the above cases have not been intimated (July 2015). Similar saving occurred in the sub-heads at Sl. No. 3 since 2009-2010 in the sub-head at Sl. No. 4 since 2012-2013 and in the sub-head at Sl. No. 1 during 2013-2014.

Revenue (Charged)

- (i) The appropriation closed with a saving of $\overline{\xi}10.00$ lakh (84.12 per cent of total budget provision). In view of saving of $\overline{\xi}10.00$ lakh supplementary proved to be unnecessary.
- (ii) No portion of saving of $\ref{10.00}$ lakh in the appropriation was surrendered by the department during the year.
- (iii) Similar saving of ₹9.30 lakh (78.15 per cent of the total budget provision) was observed in the appropriation during 2013-2014.

Capital (Voted)

- (i) The grant closed with a saving of ₹ 65,72.86 lakh (83.73 per cent of budget provision).
- (ii) No portion of saving of ₹ 65,72.86 lakh was surrendered by the department during the year.
- (iii) Persistent saving was noticed in the grant during last five years as under:

	Savi	ng
Year	Amount (₹ in lakh)	Percentage
2013-2014	32,97.90	45.65
2012-2013	49,71.13	75.90
2011-2012	54,63.99	88.13
2010-2011	11,59.34	42.94
2009-2010	4,63.77	18.55

Grant No. 19 FIRE & EMERGENCY SERVICES

(iv) Saving occurred mainly under:

Head			Total grant	Actual expenditure (₹ in lakh)	Excess (+) Saving (-)
4070	Capital O	utlay on other Adminis	crative Services		
00					
800	Other Expe	enditure			
Plan	STATE PI	LAN (ANNUAL PLAN	& XII TH PLAN)		
5. SP005	Construction	on and Upgradation of Fi	re Stations (FE)		
	O	41,00.00	41,00.00	8,72.81	(-) 32,27.19
6. SP013	Upgradation and Strengthening of Fire and Emergency Services under the recommendation of 13th Finance Commission (13-FC)[FE]				
	O	37,50.00	37,50.00	3,97.24	(-) 33,52.76

Reasons for saving in the above cases have not been intimated (July 2015). Similar saving occurred in the sub-head at Sl. No. 5 since 2004-2005 and in the sub-head at Sl. No. 6 since 2011-2012.

Capital (Charged)

S

- (i) In view of non-utilisation of original budget provision of ₹20.00 lakh, further augmentation of fund by supplementary provision in March 2015 proved to be unjustified.
- (ii) No portion of saving was surrendered by the department during the year.
- (iii) Saving occurred mainly under:

Head	aj	Total ppropriation	Actual expenditure	Excess (+) Saving (-)
6003	Internal Debt of the State Governme	nt	(₹ in lakh)	
00				
104	Loans from General Insurance Corpora	ntion of India		
Non Plan				
7. 00	Loans from General Insurance Corpora	ation of India		
	O 20.00			

Augmentation of fund by supplementary provision was stated to be required for repayment of loans taken from General Insurance Corporation of India. Reasons for non-utilisation of entire budgetary Fund have not been intimated (July 2015).

40.00

(-) 40.00

Section	and Major Head		Total grant or appropriation	Actual expenditure	Excess (+) Saving (-)
				(₹ in thousand)	
REVE					
Major					
2049	Interest Payments	5			
2235	Social Security an	d Welfare			
2401	Crop Husbandry				
2405	Fisheries				
2415	Agricultural Rese	arch and Ed	ucation		
2515	Other Rural Deve	lopment Pro	grammes		
2551	Hill Areas				
3451	151 Secretariat-Economic Services				
Voted Orig	- inal	2 35 08 13	2.47.14.22	2.06.06.20	() 10 27 02
_	olementary	2,35,08,13	2,47,14,22	2,06,86,30	(-) 40,27,92
Amo	ount surrendered during rear (31 March 2015)	12,00,07			Nil
Charge		0 00 00]			
Orig		9,00,00	9,00,30	4,28,12	(-) 4,72,18
	ount surrendered during	30)			Nil
	year (31 March 2015)				
CAPIT	AL -				
Major					
4401	Capital Outlay on	Crop Husba	ndry		
4405	Capital Outlay on	Fisheries			
6003	Internal Debt of the		ernment		
6405	Loans for Fisheric	es			
0100					
Voted		66.05.00			
Orig	olementary	66,05,00	66,05,00	43,31,56	(-) 22,73,44
	ount surrendered during	J			Nil
	rear (31 March 2015)				1111
Charge		15 50 00			
Orig		15,50,00 2,87	15,52,87	10,04,62	(-) 5,48,25
	ount surrendered during	2,07 J			Nil
	year (31 March 2015)				

Notes and Comments -

Revenue (Voted)

- (i) In view of overall saving of $\stackrel{?}{\stackrel{\checkmark}}$ 40,27.92 lakh (16.30 per cent of total budget provision) in the grant, supplementary provision of $\stackrel{?}{\stackrel{\checkmark}}$ 12,06.09 lakh proved to be unjustified.
- (ii) No portion of saving of ₹ 40,27.92 lakh was surrendered by the department during the year.

		(iii) Similar saving of ₹ 90,49.41 lakh and ₹ 80,49.54 lakh was also noticed in the grant during the year 2012-2013 and 2013-2014 respectively.				
		(iv) Savir	ng occurred mainly un	der :		
	Head			Total grant	Actual expenditure	Excess (+) Saving (-)
	2405	E. 1			(₹ in lakh)	
		Fisheries				
	00	a : 1.0				
		•	Component Plan for SC			
	Plan	STATE I	PLAN (ANNUAL PL	AN & XII TH PLAN)		
1.	SP021	from Nat		neme to be Implemented with Sup Old Name: Scheme for Contribut		
		О	3,00.00	3,00.00	••	(-) 3,00.00
	2515	Other Ru	ıral Development Pr	ogrammes		
	00					
	800	Other Ex	penditure			
No	n Plan					
2.	011	Intensive	Development of Fish	eries in C.D. Blocks [FI]		
		O	8,08.76	8,08.76	••	(-) 8,08.76
3.	012	Developn	ment of Tank Fisheries	s in the Selected C.D. Blocks in S	State [FI]	
		O	9,18.06	9,18.06	••	(-) 9,18.06
			5). Similar non-utilisa	entire budgeted fund in the a ation of entire budgeted fund wa		
	2235	Social Se	curity and Welfare			
	60	Other Soc	cial Security and Welf	fare Programmes		
	102	Pensions	under Social Security	Schemes		
No	n Plan					
4.	004	Grant of G	Old-age Pension to Ol	d and Infirm Fishermen		
		0	11,65.23	11,65.23	8,99.40	(-) 2,65.83

Head			Total grant	Actual expenditure (₹ in lakh)	Excess (+) Saving (-)	
2405	Fisheries					
00						
001	Direction as	nd Administration				
Non Plan						
5. 001	Directorate	of Fisheries [FI]				
	O	24,14.32	24,14.32	21,89.73	(-) 2,24.59	
6. 003		Augmenting Supervisor d Headquarters [FI]	y and Administrative Staff Bo	th		
	O	3,00.63	3,00.63	2,13.60	(-) 87.03	
101	Inland Fish	eries				
Non Plan						
7. 007	State Contri Operation	ibution as Grants to SFD	C / WBFC for Piscicultural			
	O	24,85.55	24,85.55	18,62.28	(-) 6,23.27	
8. 008		Development of Aquaculture (FFDA) (Formerly World Bank Project) and in Production of Aerators for Enhanced Fish Production				
	O	9,43.81	9,43.81	7,33.98	(-) 2,09.83	
Plan	STATE PL	AN (ANNUAL PLAN	& XII TH PLAN)			
9. SP003		Distribution of Minikits nt of Social Fisheries	, Water Conditioner Etc. and			
	О	30,00.00	30,00.00	22,33.58	(-) 7,66.42	
109	Extension a	and Training				
Non Plan						
10. 003		Training for Fish Farme Fish Farmer Field Day, I	rs and Unemployed Fishermer Educational Tour etc.	1,		
	O	3,57.12	3,57.12	2,52.31	(-) 1,04.81	
789	Special Cor	mponent Plan for SC				
Plan	STATE PL	AN (ANNUAL PLAN	& XII TH PLAN)			
11. SP003	Scheme for Developme	Distribution of Minikits nt of Social Fisheries and	, Water Conditioner etc. and d Integrated Fishing			
	О	5,00.00	5,00.00	3,69.53	(-) 1,30.47	

Head		Total grant	Actual expenditure (₹ in lakh)	Excess (+) Saving (-)
3451	Secretariat-Economic Se	rvices		
00				
090	Secretariat			
Non Plan				
12. 001	Fisheries Department [FI]			
	O 4,49.17	4,49.17	3,19.69	(-) 1,29.48
		bove cases have not been intimated (July 2015) bove cases have not been		
Head		Total grant	Actual expenditure (₹ in lakh)	Excess (+) Saving (-)
2401				
2401	Crop Husbandry			
00	Crop Husbandry			
00	Other Expenditure			
<i>00</i> 800	Other Expenditure	L PLAN & XII TH PLAN)		
00 800 Plan	Other Expenditure STATE PLAN (ANNUA	L PLAN & XII TH PLAN) ance Scheme under Rastriya Krishi Vi	kash	

Augmentation of fund by way of supplementary provision was stated to be required for implementation of RKVY Scheme. Reasons for excess have not been intimated (July 2015).

Actual

9,92.05

17,33.65

Excess (+)

+92.05

+9,33.65

Total grant

IIcau	1014	ır grant	expenditure	Saving (-)
			(₹ in lakh)	
2405	Fisheries			
00				
103	Marine Fisheries			
Plan	STATE PLAN (ANNUAL PLAN & XII 7	ΓΗ PLAN)		
14. SP001	Development of Marine Fisheries, Infrastru Operations (Central Share)	cture and Post H	Iarvest	
		••	1,51.88	+1,51.88
	Reasons for incurring expenditure without be	udget provision	have not been intimated (Ju	ıly 2015).
2405 <i>00</i>	Fisheries			
789	Special Component Plan for SC			
Plan	STATE PLAN (ANNUAL PLAN & XII T	TH PLAN)		

Reasons for excess in the above sub-heads have not been intimated (July 2015).

15. SP007 Scheme for Development of Infrastructural Facilities in Inland

9,00.00

8,00.00

16. SP028 Minor Fishing Harbour and Fish Landing Centres

Fishing Villages

Revenue (Charged)

O

Head

(i) In view of overall saving of $\not\in$ 4,72.18 lakh (52.45 per cent of total budget provision) in the appropriation, supplementary provision of $\not\in$ 0.30 lakh proved to be unjustified.

9,00.00

8,00.00

(ii) No portion of saving of ₹4,72.18 lakh was surrendered by the department during the year.

(iii) Saving occurred mainly under:

9,00.00

Hea	d	Total appropriation	Actual expenditure (₹ in lakh)	Excess (+) Saving (-)
204	19 Interest Payments			
0	I Interest on Internal Debt			
20	00 Interest on Other Internal Debts (C	Charged)		
Non Pla	n			
17. 00	09 Interest on Loans from National C Corporation [FI]	Co-operative Development		

Reasons for saving have not been intimated (July 2015).

Capital (Voted)

0

- (i) The grant closed with a saving of ₹22,73.44 lakh (34.42 per cent of total budget provision).
- (ii) No portion of the saving of ₹22,73.44 lakh was surrendered by the department during the year.

9,00.00

4,27.83

(-) 4,72.17

(iii) Similar persistant saving was noticed in the grant during the previous five years as under:

	Sav	rings
Year	Amount (₹ in lakh)	Percentage
2013-2014	28,17.86	48.05
2012-2013	15,71.99	28.76
2011-2012	12,29.15	18.64
2010-2011	21,75.00	31.28
2009-2010	6,51.93	13.70

(iv) Saving occurred mainly under:

Head	Total grant	Actual	Excess (+)
		expenditure	Saving (-)
		(₹ in lakh)	

4405 Capital Outlay on Fisheries

00

101 Inland Fisheries

Plan STATE PLAN (ANNUAL PLAN & XII TH PLAN)

18. SP003 Contribution to Fishermens Co-operative Societies for Exploitation of Marine Resources by Mechanisation and Improvement of Fishing Crafts (NCDC)

> (-) 2,00.00 O 2,00.00 2,00.00

Head			Total grant	Actual expenditure (₹ in lakh)	Excess (+) Saving (-)
6405	Loans for	Fisheries			
00					
789	Special Co	mponent Plan for SC			
			N & XII TH PLAN) coperative Societies to Avail		() 2 00 00
	O	2,00.00	2,00.00	••	(-) 2,00.00
796	Tribal Area	as Sub-Plan			
Plan	STATE PI	LAN (ANNUAL PLAN	N & XII TH PLAN)		
20. SP001	Primary / C	Central Fishermens Co-	operative (NCDC) [FI]		
	O	1,00.00	1,00.00	••	(-) 1,00.00
	Reasons for (July 2015)		tire budgeted fund in the ab	ove cases have not	been intimated
4405 <i>00</i>	Capital Ou	utlay on Fisheries			
789	Special cor	mponent plan for SC			
Plan	STATE PI	LAN (ANNUAL PLAN	N & XII TH PLAN)		
21. SP005	Infrastructu (RIDF)	ure Facilities for Fisher	ies Programme under RIDF		
	O	30,00.00	30,00.00	19,45.40	(-) 10,54.60
796	Tribal Area	as Sub-Plan			
		LAN (ANNUAL PLAN	*		
22. SP001	Developme excavation	ent of Infrastructural fac of beel fisheries	cilities (including housing) and		
	O	20,00.00	20,00.00	12,86.16	(-) 7,13.84
	Reasons fo	or saving in the above c	ases have not been intimated (J	uly 2015).	

Capital (Charged)

- (i) In view of saving $\stackrel{?}{\sim} 5,48.25$ lakh (35.31 per cent of total budget provision) in the appropriation, supplementary provision of $\stackrel{?}{\sim} 2.87$ lakh proved to be unjustified.
- (ii) No portion of the saving of ₹5,48.25 lakh was surrendered by the department during the year.

	(iii) Saving	occurred mainly under	:		
Head			Total appropriation	Actual expenditure (₹ in lakh)	Excess (+) Saving (-)
6003	Internal D	ebt of the State Govern	nment		
00					
108	Loans from	n National Co-operative	Development Corporation		
Non Plan					
23. 004	Loans from	n National Co-operative	Development Corporation [FI]		
	0	15,50.00	15,50.00	10,04.62	(-) 5,45.38
	Reasons fo	or saving have not been i	ntimated (July 2015).		

Section and Major Head	Total grant or appropriation	Actual expenditure (₹ in thousand)	Excess (+) Saving (-)
REVENUE -			
Major Head			
2052 Secretariat-General Services			
2235 Social Security and Welfare			
2408 Food, Storage and Warehousi	ing		
3456 Civil Supplies			
Voted - Original 29,25,02,23 Supplementary Amount surrendered during the year (31 March 2015)	29,25,02,23	11,44,97,35	(-) 17,80,04,88 Nil

CAPITAL -

Major Head

4408 Capital Outlay on Food Storage and Warehousing

Voted - Original Supplementary	1,27,20,00 21,58,57	1,48,78,57	1,43,36,65	(-) 5,41,92
Amount surrendered during the year (31 March 2015)	C			Nil
Charged - Original	.]	44,29	44,29	Nil
Supplementary	44,29 \$			
Amount surrendered duri the year (31 March 2015	•			Nil

Notes and Comments -

Revenue (Voted)

- (i) The Grant closed with a saving of ₹ 17,80,04.88 lakh (60.86 per cent of the total budget provision).
- (ii) No portion of the saving was surrendered by the department during the year.
- (iii) Similar saving of ₹ 3,63,19.98 lakh was noticed in the grant during 2013-2014.

(iv) Saving occurred mainly under:

	Head			Total grant	Actual expenditure (₹ in lakh)	Excess (+) Saving (-)
	2052	Secretaria	t-General Servic	es		
	00					
	090	Secretariat				
No	n Plan					
1.	015	Departmen	nt of Food & Supp	lies		
		O	13,52.50	13,52.50	5,95.88	(-) 7,56.62
	Plan	STATE PI	LAN (ANNUAL	PLAN & XII TH PLAN)		
2.	SP006		nt of Food & Supp e and Computeris	lies-Implementation of e-Governance ation of TPDS	:	
		О	31,00.00	31,00.00	17,95.18	(-) 13,04.82
	2235	Social Seco	urity and Welfar	e		
	02	Social Wel	fare			
	104	Welfare of	Aged, Infirm and	Destitute		
	Plan	STATE PI	LAN (ANNUAL I	PLAN & XII TH PLAN)		
3.	SP008	Implement	ation of Annapuri	na Scheme (ACA)		
		O	5,76.00	5,76.00	1,40.74	(-) 4,35.26
	60	Other Soci	al Security and W	Yelfare Programmes		
	200	Other Prog	grammes			
No	n Plan					
4.	041	Procureme	nt b) Transport Su	Cost towards - a) Initial Foodgrain absidy including Margin for Printing of Antyo. Ration Cards		
		O	55,12.50	55,12.50	36,11.00	(-) 19,01.50
5.	050			of subsidy for Procurement of Custor ECSC Ltd and other agencies under Pl		
		O	15,75.00	15,75.00	1,30.18	(-) 14,44.82
6.	052	State Subsi	idy for supply of r	rice to the APL/BPL families in the		
			6,70,33.00	6,70,33.00	6,59,79.00	(-) 10,54.00
				PLAN & XII TH PLAN)		
7.	SP010	Mass Awar	reness Campaign	for Improvement of TPDS		
		О	2,00.00	2,00.00	1,13.02	(-) 86.98

Head		Total grant		Actual expenditure (₹ in lakh)	Excess (+) Saving (-)	
	2408	Food,Storage and Warehousing				
	01	Food				
	001	Direction and Administration				
No	n Plan					
8.	001	Directorate of District Distribution	n, Procurement and Supply			
		O 13,51.43	13,51.43	7,21.45	(-) 6,29.98	
9.	002	Town Rationing (Other than Kolk	ata including Industrial Area)			
		O 3,61.79	3,61.79	2,03.82	(-) 1,57.97	
10.	003	Kolkata (including Industrial Area	a) Rationing			
		O 61,21.10	61,21.10	40,66.39	(-) 20,54.71	
11.	004	District Distribution[FS]				
10	005	O 1,06,31.62 Directorate of Transportation	1,06,31.62	80,80.91	(-) 25,50.71	
12.	003	_	9.66.01	5 70 20	() 2 07 71	
13.	006	O 8,66.91 Directorate of Storage	8,66.91	5,79.20	(-) 2,87.71	
13.		O 5,02.41	5,02.41	3,50.12	(-) 1,52.29	
14.	007	Office of the Controller of Finance		2,20.12	() 1,32.29	
		O 9,39.81	9,39.81	6,82.87	(-) 2,56.94	
15.	008	Office of the Senior Accounts Off	icer CDO/CRO		, , ,	
		O 7,69.10	7,69.10	4,13.71	(-) 3,55.39	
	800	Other Expenditure				
	Plan	STATE PLAN (ANNUAL PLAN	N & XII TH PLAN)			
16.	SP001	Implementation of e-Governance	Programme			
		O 2,00.00	2,00.00	1,09.12	(-) 90.88	
	3456	Civil Supplies				
	00					
	001	Direction and Administration				
No	n Plan					
17.	002	Directorate of Consumer Goods				
		O 7,41.10	7,41.10	6,06.27	(-) 1,34.83	
	800	0 Other Expenditure				
No	n Plan					
18.	001	Directorate of Inspection and Qua	lity Control [FS]			
		O 2,64.74	2,64.74	1,45.30	(-) 1,19.44	
		Reasons for saving in the above s occurred in the sub-heads at Sl. No			milar saving also	

Head			Total grant	Actual expenditure (₹ in lakh)	Excess (+) Saving (-)
2235	Social Secu	urity and Welfare			
02	Social Welj	fare			
789	Special cor	mponent plan for S	С		
Plan	STATE PI	LAN (ANNUAL P	LAN & XII TH PLAN)		
19. SP034	Implement	ation of Annapurna	Scheme (NSAP) [FS]		
	O	1,76.00	1,76.00	••	(-) 1,76.00
60	Other Socia	al Security and We	lfare Programmes		
200	Other Prog	rammes			
Non Plan					
20. 035	Supply of I Subsidised		3.P.L. Families in the T.P.D.S. at the	e	
	O 16	6,95,30.00	16,95,30.00		(-) 16,95,30.00
21. 066		Ration Caards and Ration Cards	Other Charges incidental to the		
	O	89.93	89.93	••	(-) 89.93
			entire budgeted fund in the above was noticed during 2013-2014.	cases have not bee	en intimated (July
	(v) Saving r	mentioned above w	as partly counter-balanced by exces	s mainly under :	
Head			Total grant	Actual expenditure (₹ in lakh)	Excess (+) Saving (-)
2235	Social Secu	urity and Welfare			
60	Other Social Security and Welfare Programmes				
200	Other Programmes				
Non Plan					
22. 051			of Subsidy for Non-Procurement S C Ltd under PDS		
	О	21,00.00	21,00.00	32,09.49	+11,09.49

Reasons for excess in the above sub-heads have not been intimated.

Head	Total grant	Actual expenditure (₹ in lakh)	Excess (+) Saving (-)
3456	Civil Supplies		
00			
102	Civil Supplies Scheme		
Plan	CENTRAL SECTOR (NEW SCHEMES)		
23. CN003	Financial Assistance for Computerisation of TPDS		
		8,09.26	+8,09.26

Reasons for incurring expenditure without budgeted fund in the above case have not been intimated (July 2015).

2235 Social Security and Welfare

- 60 Other Social Security and Welfare Programmes
- 200 Other Programmes

Non Plan

24. 053 Transport Subsidy on Distribution of Rice and Wheat to APL and BPL families

O 1,75,00.00 1,75,00.00 2,15,62.00 +40,62.00

Reasons for excess in the above sub-head have not been intimated (July 2015).

Capital (Voted)

(i) Though the grant closed with a saving of ₹ 5,41.92 lakh (3.64 per cent of total budget provision) i.e., below 5 per cent of the total provision, noticeable saving/excess occurred in some sub-heads.

(ii) Savings occurred mainly under: Actual Excess (+) **Total grant** expenditure Saving (-) Head (₹ in lakh) 4408 Capital Outlay on Food Storage and Warehousing 02 Storage and Warehousing 800 Other Expenditure Plan STATE PLAN (ANNUAL PLAN & XII TH PLAN) 25. SP004 Creation of accomodation for the different offices of food and supplies Department 14,00.00 20,50.00 19,49.43 0 (-) 1,00.57 6,50.00 S Augmentation of fund by supplementary provision obtained in March 2015 was stated to be required for creation of accommodation for the different offices of Food and Supplies Department. Reasons for final saving have not been intimated (July 2015). 4408 Capital Outlay on Food Storage and Warehousing 02 Storage and Warehousing 101 Rural Godown Programmes Plan STATE PLAN (ANNUAL PLAN & XII TH PLAN) 26. SP001 Enhancement of Storage Capicity with Technological Modernisation under RKVY S 13,65.00 8,60,42 (-) 5,04.58 13,65.00 789 Special component plan for SC Plan STATE PLAN (ANNUAL PLAN & XII TH PLAN) 27. SP001 Construction / Reconstruction / Repair of Food Storage Godowns and O2,00.00 2,00.00 82.07 (-) 1,17.93 28. SP003 Construction/Re-construction/Renovation of Food Storage Godowns and Allied Works (RIDF) [FS] O 46,00.00 46,00.00 45,10.29 (-)89.71796 Tribal Areas Sub-Plan Plan STATE PLAN (ANNUAL PLAN & XII TH PLAN) 29. SP001 Construction / Re-construction / Repair of G.F.D. Godowns for implementation of Targeted P.D.S. 0 1.50.00 1,50.00 32.66 (-) 1,17.34

Reasons for saving in the above sub heads have not been intimated (July 2015). Similar

saving occurred in the sub heads at Sl. No. 28 and 29 during 2013-2014.

(iii) Saving mentioned above was partly counter-balanced by excess mainly under :

Head			Total grant	Actual expenditure (₹ in lakh)	Excess (+) Saving (-)
4408	Capital O	utlay on Food Stora	ge and Warehousing		
02	Storage an	d Warehousing			
800	Other Expe	enditure			
		`	AN & XII TH PLAN)		
30. SP002	Construction and allied v		epair etc. of Food Storage Godov	vns	
	O	2,00.00	2,00.00	4,90.74	+2,90.74
31. SP012		on/Reconstruction/Roworks(RIDF)	epair etc. of Food Storage Godov	vns	
	O	61,20.00	61,20.00	62,77.21	+1,57.21

Reasons for excess in the above sub-heads have not been intimated (July 2015).

Section and Major	Head	Total grant	Actual expenditure	Excess (+) Saving (-)			
REVENUE -			(₹ in thousand)				
Major Head							
2049 Interest	Payments						
2401 Crop H	Crop Husbandry						
2408 Food, St	torage and Warehousin	ng					
2551 Hill Are	eas						
2851 Village	and Small Industries						
2852 Industri	ies						
3451 Secretar	riat-Economic Services						
Voted							
Voted - Original	1,45,44,88	1,45,44,88	67,86,70	(-) 77,58,18			
Supplementary	<u></u> J	1, 10, 11,00	07,00,70	() //,50,10			
Amount surrende the year (31 Mar	_			Nil			
Charged -	011 2013)						
Original	20,00	20,00	••	(-) 20,00			
Supplementary	··)			Nil			
Amount surrend the year (31 Ma	_			1411			
CAPITAL -							
Major Head							
•	Outlay on Crop Husba	ındry					
4860 Capital	Outlay on Consumer I	ndustries					
_	Debt of the State Gov	ernment					
	or Crop Husbandry						
	or Consumer Industrie	S					
Voted - Original	40,00,00	40.00.00	10.27.05	() 20 72 05			
Supplementary	40,00,00	40,00,00	10,27,05	(-) 29,72,95			
Amount surrende the year (31 Mar				Nil			
Charged - Original	30,00	30,00	27,40	(-) 2,60			
Supplementary	,			λ <i>1:1</i>			
Amount surrend the year (31 Ma	_			Nil			
Notes and Con	nments -						

Notes and Comments -

Revenue (Voted)

- (i) The grant closed with a saving of ₹77,58.18 lakh (53.34 per cent of the budget provision).
- (ii) No portion of the saving was surrendered by the department during the year.

Amount

Saving

Percentage

(iii) Similar saving was noticed in previous years in the grant as under :

Year

			1 (41	(₹in lakh)	1 ci centug	
			2013-2014	29,55.01	24.03	
			2012-2013	10,89.38	11.41	
			2011-2012	14,42.40	18.60	
		(iv) Saving	coccurred mainly under	:		
	Head			Total grant	Actual expenditure	Excess (+) Saving (-)
					(₹ in lakh)	
	2401	Crop Hush	bandry			
	00					
	119	Horticultur	re and Vegetable Crops			
	Plan	STATE PI	LAN (ANNUAL PLAN	& XII TH PLAN)		
1.	SP009	Marketing	and Price Support Scher	ne		
		O	1,00.00	1,00.00		(-) 1,00.00
		Reasons for	non-utilisation of entire	budgeted provision have not	been intimated (July	2015).
	2401	Crop Hush	bandry			
	00					
	119	Horticultur	re and Vegetable Crops			
	Plan	STATE PI	LAN (ANNUAL PLAN	& XII TH PLAN)		
2.	SP006	Subsidised	Distribution of Seeds Pl	anting Materials Etc.		
		O	2,00.00	2,00.00	1,03.22	(-) 96.78
3.	SP008	Assistance	for promotion of Hortic	ultural Projects		
		O	2,25.00	2,25.00	66.01	(-) 1,58.99
4.	SP042		orticulture Mission Went Society (State Share)	Vest Bengal State Horticultur	e	
		O	8,00.00	8,00.00	3,30.75	(-) 4,69.25
	800	Other Expe	enditure			
	Plan	STATE PI	LAN (ANNUAL PLAN	& XII TH PLAN)		
5.			Central Assistance Sche	eme under Rastriya Krishi Vil	kash	
		O	25,00.00	25,00.00	18,49.80	(-) 6,50.20

	Head			Total grant	Actual expenditure (₹ in lakh)	Excess (+) Saving (-)
:	2551	Hill Areas				
	60	Other Hill Area	d.S			
	101	Development o	f Hill Areas			
Nor	ı Plan					
6.	024	Directorate of C	inchona and other N	Medicinal Plants, West Ber	ngal [FP]	
		O 4,1	4.22	4,14.22	1,10.00	(-) 3,04.22
7.	025	Ipecac Cultivation	on [FP]			
		O 8,9	6.47	8,96.47	15.57	(-) 8,80.90
8.	030	Chinchona Plant	ation [FP]			
		O 14,2	6.24	14,26.24	88.98	(-) 13,37.26
9.	031	Chinchona Plant	ation-Operation an			
		O 20,9	1.41	20,91.41	97.38	(-) 19,94.03
10.	033	Chinchona Plant	ation-Other Expend			
		O 3,9	9.55	3,99.55	12.72	(-) 3,86.83
		Industries				
	08	Consumer Indus	tries			
		Others				
			ANNUAL PLAN	,		
11.	SP007			ng (state Share) [FP]	1.07.00	() 0.07.11
	an	ŕ	5.00	11,05.00	1,97.89	(-) 9,07.11
12.	SP008			ng (Central Share) (OCASI		() 12.05.50
	2451		0.00	20,00.00	6,04.41	(-) 13,95.59
		Secretariat-Eco	nomic Services			
	00	Coordaniat				
Nor	1 Plan	Secretariat				
13.		Department of F	ood Processing Ind	ustries (FP)		
		O 2,1	7.75	2,17.75	1,29.12	(-) 88.63
		Reasons for savin	ng in the above sub	-heads have not been intim	ated (July 2015).	

(v) Excess occurred mainly under :

Total grant
Actual
expenditure
(₹ in lakh)

Crop Husbandry

00

119 Horticulture and Vegetable Crops
Plan STATE PLAN (ANNUAL PLAN & XII TH PLAN)

14. SP046 National Horticulture Mission (Central Share)

.. 18,74.23 +18,74.23

Reasons for incurring expenditure without budget provision have not been intimated (July 2015).

Revenue (Charged)

- (i) The entire budget provision in the appropriation was neither utilised nor surrendered during the year
- (ii) Similar non-utilisation of entire fund was observed in the appropriation since 2011-2012.
- (iii) Saving occurred mainly under:

Head	ар	Total opropriation	Actual expenditure (₹ in lakh)	Excess (+) Saving (-)
2049	Interest Payments		(Cili lakii)	
01	Interest on Internal Debt			
200	Interest on Other Internal Debts (Charg	ed)		

Non Plan

15. 039 Loans from NCDC [FP]

O 20.00 20.00 .. (-) 20.00

Reasons for non-utilisation of entire budgeted provision have not been intimated (July 2015).

Capital (Voted)

- (i) No portion of saving of ₹ 29,72.95 lakh (74.32 per cent of budget provision) was surrendered by the department during the year.
- (ii) Similar persistent saving was observed in the grant during last five years as under:

	Saving		
Year	Amount	Percentage	
	(₹ in lakh)		
2013-2014	38.48.79	85.06	
2012-2013	18,83.79	42.57	
2011-2012	22,72.71	55.76	
2010-2011	29,83.14	80.08	
2009-2010	18,66.34	77.84	

(iii) Saving occurred mainly under:

Head		Total grant	Actual expenditure	Excess (+) Saving (-)
			(₹ in lakh)	
4401	Capital Outlay on Crop Husbandry	,		
00				
104	Agricultural Farms			
Plan	nn STATE PLAN (ANNUAL PLAN & XII TH PLAN)			
16. SP007	Schemes under RKVY (RKVY) [FP]			
	O 25,00.00	25,00.00	6,86.50	(-) 18,13.50
1860	Canital Outlay on Consumar Indus	trios		

4860 Capital Outlay on Consumer Industries

60 Others

102 Foods and Beverages

Plan STATE PLAN (ANNUAL PLAN & XII TH PLAN)

17. SP001 Infrastructure facilities for Food Processing Industries Development Programme under RIDF

O 10,00.00 10,00.00 2,50.11 (-) 7,49.89

18. SP003 Setting up of Radiation Processing Plant for Food & Agro Products at Chinsurah, Hoogly [FP]

O 3,99.00 3,99.00 40.44 (-) 3,58.56

Reasons for saving in the above sub-heads have not been intimated (July 2015).

Capital (Charged)

- (i) The appropriation closed with a saving of ₹2.60 lakh (8.67 per cent of the budget provision).
- (ii) No portion of the saving was surrendered by the department during the year.

Grant No. 23 FOREST

Section and Major Head	Total grant or appropriation	Actual expenditure (₹ in thousand)	Excess (+) Saving (-)
REVENUE -			
Major Head			
2049 Interest Payments			
2401 Crop Husbandry			
2402 Soil and Water Conservation			
2406 Forestry and Wild Life			
2415 Agricultural Research and Ed	ucation		
2551 Hill Areas			
3451 Secretariat-Economic Services	s		
Voted - Original 5,82,42,72 Supplementary Amount surrendered during the year (31 March 2015)	5,82,42,72	4,13,49,23	(-) 1,68,93,49 Nil
Charged - Original Supplementary Amount surrendered during the year (31 March 2015)	5,00		(-) 5,00 Nil

CAPITAL -

Major Head

4406 Capital Outlay on Forestry and Wild Life

V	oted	-
---	------	---

Original	15,70,00	15,70,00	12,60,33	(-) 3,09,67
Supplementary	. . J			
Amount surrendered during	5			Nil
the year (31 March 2015)				

Notes and Comments -

Revenue(Voted)

- (i) Out of saving of \mathbb{Z} 1,68,93.49 lakh (29.00 per cent of budget provision) in the grant, department surrendered nothing during the year.
- (ii) Similar saving occurred in the grant during the last three years as under:

2011-2012

	Saving		
Year	Amount (₹in lakh)	Percentage	
2013-2014	97,52.26	17.99	
2012-2013	1,14,95.33	24.15	

64,02.36

16.42

Grant No. 23 FOREST

(iii) Savings occurred mainly under: Actual Excess (+) **Total grant** expenditure Saving (-) Head (₹ in lakh) 2406 Forestry and Wild Life 01 Forestry 102 Social and Farm Forestry Plan STATE PLAN (ANNUAL PLAN & XII TH PLAN) 1 SP029 Integrated Forestry and Bio-Diversity Conservation (EAP) [FR] 36,00.00 36,00.00 (-) 36,00.00 789 Special Component Plan for SC Plan STATE PLAN (ANNUAL PLAN & XII TH PLAN) 2. SP012 Integrated Forestry & Bio-Diversity Conservation (EAP) [FR] O 26,60.00 26,60.00 (-) 26,60.00 796 Tribal Areas Sub-Plan Plan STATE PLAN (ANNUAL PLAN & XII TH PLAN) 3. SP023 Integrated Forestry & Bio-Diversity Conservation (EAP) [FR] O 11,56.00 11,56.00 (-) 11,56.00 Reasons for incurring expenditure without budget provision in the above cases have not been intimated (July 2015). 2401 Crop Husbandry 00 800 Other Expenditure Plan STATE PLAN (ANNUAL PLAN & XII TH PLAN) 4 SP014 Additional Central Assistance Scheme under Rastriya Krishi Vikash Yojana (RKVY) [FP] O 20,00.00 20,00.00 15,00.06 (-)4,99.942402 Soil and Water Conservation 00 102 Soil Conservation Non Plan 002 Protective Afforestation and Erosion Control on Landslides, Slips, 5. Steam Banks etc. in Forest Areas O 4,87.12 4,87.12 3,27.61 (-) 1,59.51

Grant No. 23 FOREST

	Head		Total grant	Actual expenditure (₹ in lakh)	Excess (+) Saving (-)
	2406	Forestry and Wild Life			
	01	Forestry			
	001	Direction and Administration			
Noi	ı Plan				
6.	002	Northern Circle			
		O 22,47.65	22,47.65	19,87.23	(-) 2,60.42
7.	003	Central Circle			
		O 30,40.75	30,40.75	22,28.65	(-) 8,12.10
8.	004	Western Circle			
		O 36,05.62	36,05.62	26,77.78	(-) 9,27.84
9.	009	Soil Conservation (North) Circle			
		O 6,44.20	6,44.20	5,61.00	(-) 83.20
10.	010	Soil Conservation (South) Circle			
		O 19,62.93	19,62.93	11,68.72	(-) 7,94.21
11.	012	Biosphere Reserve Wing			
		O 11,36.25	11,36.25	9,86.89	(-) 1,49.36
12.	014	Marketing Cell			
		O 1,04.15	1,04.15	10.72	(-) 93.43
13.	015	Working Plan and G. I. S.			
	0.1.5	O 3,78.47	3,78.47	2,85.10	(-) 93.37
14.	017	Social Forestry (North) Circle			
	0.1.0	0 5,16.89	5,16.89	4,06.69	(-) 1,10.20
15.	019	Social Forestry (South) Circle			
		O 20,02.85	20,02.85	16,27.51	(-) 3,75.34
	102	Social and Farm Forestry			
Noi	n Plan				
16.	005	West Bengal Forest Project			
		O 6,02.74	6,02.74	4,59.88	(-) 1,42.86
17.	007	Social Forestry Project			
	D.	O 24,11.43	24,11.43	18,26.26	(-) 5,85.17
1.0	Plan STATE PLAN (ANNUAL PLAN & XII TH PLAN) 18. SP031 Conservation of Natural Resources and Ecosystems (Central Share)				
18.	SP031	(OCASPS) [FP]			
	02	O 10,00.00 Environmental Forestm, and Wild Lie	10,00.00	86.61	(-) 9,13.39
	<i>02</i> 110				
	Non Plan				
19.	001			12 22 26	() 2 46 11
		O 15,79.37	15,79.37 186	13,33.26	(-) 2,46.11
			100		

Grant No. 23 FOREST

Head		Total grant		Actual expenditure (₹ in lakh)	Excess (+) Saving (-)
Plan	STATE	PLAN (ANNUAL PLA	N & XII TH PLAN)		
20. SP021	Project T	Giger (Central Share) (OC	CASPS) [FP]		
	0	16,00.00	16,00.00	5,44.52	(-) 10,55.48
21. SP023	Integrate (OCASP		Life Habitats (Central Share)		
	O	20,00.00	20,00.00	1,97.05	(-) 18,02.95
111	Zoologic	al Park			
Non Plan					
22. 001	Alipore 2	Zoological Garden			
	O	12,46.41	12,46.41	11,34.01	(-) 1,12.40
112	Public G	ardens			
Non Plan					
23. 001	Parks and	d Gardens Wing			
	O	17,08.69	17,08.69	15,16.20	(-) 1,92.49
800	Other Ex	penditure			
Non Plan					
24. 002	2 Rewards	for Control of Wild Ani	mals		
	O	4,79.30	4,79.30	3,49.49	(-) 1,29.81
	the sub-he		ases have not been intimated (8,19,22,23 and 24 during 2013		
2406	Forestry	and Wild Life			
01	Forestry				
789	Special C	Component Plan for SC			
Plan	STATE	PLAN (ANNUAL PLA	N & XII TH PLAN)		
25. SP001	Economi	ic Plantation			
	O R	4,60.00 (-) 2,09.74	2,50.26	2,85.64	+35.37

Reasons for withdrawal of fund by way of re-appropriation and final excess have not been intimated (July 2015).

Grant No. 23 FOREST

(iv) Excess occurred mainly under:

	Total grant	Actual	Excess (+)
Head		expenditure	Saving (-)
		(₹ in lakh)	

2406 Forestry and Wild Life

01 Forestry

789 Special Component Plan for SC

Plan STATE PLAN (ANNUAL PLAN & XII TH PLAN)

26. SP002 Plantation of Quick Growing Species

O 11,25.00 12,96.04 13,28.45 +32.41 R 1,71.04

Reasons for enhancement of fund by way of re-appropriation and final excess have not been intimated (July 2015).

2406 Forestry and Wild Life

01 Forestry

070 Communications and Buildings

Plan STATE PLAN (ANNUAL PLAN & XII TH PLAN)

27. SP002 Buildings

O 1,00.00 1,00.00 2,52.90 +1,52.90

101 Forest Conservation, Development and Regeneration

Plan STATE PLAN (ANNUAL PLAN & XII TH PLAN)

28. SP006 Preservation of Forest Wealth and Development under the

Recommendation of the 13th Finance Commission (13 FC) [FR]

O 19,76.00 19,76.00 25,56.21 +5,80.21

Reasons for excess in the above cases have not been intimated (July 2015).

Grant No. 23 FOREST

Actual Excess (+) **Total grant** expenditure Saving (-) Head (₹ in lakh) 2406 Forestry and Wild Life 02 Environmental Forestry and Wild Life 800 Other Expenditure Plan CENTRAL SECTOR (NEW SCHEMES) 29. CN001 Conservation and Management of Sunderban Mangrove in West +1,12.211,12.21 Reasons for incurring expenditure without budget provision have not been intimated (July 2015). Revenue (Charged) (i) The appropriation closed with the entire saving of ₹ 5.00 lakh. No portion of saving was surrendered by the department during the year. (ii) Similar saving and non surrender of entire budget provision of $\mathfrak{F}5.00$ lakh in the appropriation occurred during 2013-2014. Capital (Voted) (i) The grant closed with a saving of ₹ 3,09.67 lakh (19.72 per cent of budget provision). No portion of saving was surrendered by the department during the year. (ii) Similar saving occurred in the grant during the last five years as under: Saving Amount Year Percentage (₹in lakh) 2013-2014 10,34.74 51.74 2012-2013 32,16.85 91.91 2011-2012 14,17.24 47.24 2010-2011 19.30 8,87.93 2009-2010 12.73 3,63.75 (iii) Savings occurred mainly under: Head Actual Excess (+) **Total grant** expenditure Saving (-) (₹ in lakh) 4406 Capital Outlay on Forestry and Wild Life 01 Forestry 789 Special Component Plan for SC Plan STATE PLAN (ANNUAL PLAN & XII TH PLAN) 30. SP001 Infrastructural Facilities for Forestry Programmes under RIDF (RIDF) (FR) 6.97.08 0 5,66,59 (-) 1,30.49 6,97.08 800 Other Expenditure Plan STATE PLAN (ANNUAL PLAN & XII TH PLAN) 31. SP001 Infrastructural Facilities for Forestry Programmes under RIDF (RIDF) (FR) (-) 1,34.78 6,84.52 5.49.74 6.84.52 Reasons for saving in the above sub-heads have not been intimated (July 2014). Similar saving occurred in the sub-head at Sl. No. 30 during 2013-2014 and in the sub-head at Sl. No. 31 since 2012-

2013.

Section	and Major Head	Total grant or appropriation	Actual expenditure (₹ in thousand)	Excess (+) Saving (-)			
REVE	NUE -						
Major	Head						
2051	Public Service Commission						
2210	Medical and Public Health						
2211	Family Welfare						
2236	Nutrition						
2250	Other Social Services						
2251	Secretariat-Social Services						
2515	Other Rural Development Pr	ogrammes					
2551	Hill Areas						
Amo	inal 42,92,00,62 solution surrendered during the rear (31 March 2015)	51,20,84,05	51,93,20,69	+72,36,64 Nil			
Original " Supplementary 1,50 Amount surrendered during the year (31 March 2015)		1,50	1,50	Nil Nil			
CAPITAL - Major Head 4210 Capital Outlay on Medical and Public Health 6210 Loans for Medical and Public Health							
Amo	•	13,52,13,39	10,66,13,64	(-) 2,85,99,75 Nil			

Notes and Comments -

Revenue (Voted)

- (i) Expenditure exceeded the grant by $\ref{72,36.64}$ lakh (actual excess : $\ref{72,36,63,552}$). The excess requires regularisation.
- (ii) In view of excess of ₹72,36.64 lakh in the grant, supplementary provision of ₹8,28,83.43 lakh proved to be insufficient.

(iii) Excess occurred mainly under:

Head	()	Total grant	Actual expenditure (₹ in lakh)	Excess (+) Saving (-)
2210	Medical and Public Health			
03	Rural Health Services-Allopathy			
789	Special Component Plan for SC			
Plan	STATE PLAN (ANNUAL PLAN & 2	XII TH PLAN)		
1. SP011	National Health Mission including NR (OCASPS) [HF]	HM (Central Share)		
	$ \left.\begin{array}{ccc} O & & 1,00.00 \\ S & & 1,54,00.00 \end{array}\right\} $	1,55,00.00	1,59,80.24	+4,80.24
796 Non Plan	Tribal Areas Sub-Plan			
	Establishment of General Hospitals and Care Facilities in Tribal Areas	d Creation of Other Medical	I	
	$ \begin{array}{ccc} O & & 3,44.16 \\ S & & 71.83 \end{array} $	4,15.99	6,56.73	+2,40.74
	STATE PLAN (ANNUAL PLAN & 2) National Health Mission including NR (OCASPS) [HF]	HM (Central Share)		
	$ \begin{array}{ccc} O & & 1,00.00 \\ S & & 38,00.00 \end{array} $	39,00.00	41,35.08	+2,35.08
800	Other Expenditure			
	STATE PLAN (ANNUAL PLAN & 2 Special Programme under National Ru - State Share [HF]	· · · · · · · · · · · · · · · · · · ·)	
	$ \left.\begin{array}{cc} 0 & 1,34.00 \\ S & 1,39,66.00 \end{array}\right\} $	1,41,00.00	1,62,41.73	+21,41.73
5. SP015	National Health Mission including NR	HM (Central Share)		
	$ \begin{array}{ccc} O & & & & & \\ 1,00.00 & & & \\ S & & & & & \\ & & & & & \\ 3,29,99.99 \end{array} $	3,30,99.99	5,61,83.79	+2,30,83.80

Augmentation of fund through supplementary provision obtained in the month of March 2015 was stated to be required for meeting additional requirement for establishment charges and for National Rural Health Mission. Reasons for final excess in the above cases have not been intimated (July 2015).

Head		Total grant	Actual expenditure (₹ in lakh)	Excess (+) Saving (-)		
2210	Medical and Public Health					
01	Urban Health Services-Allopathy					
200	Other Health Schemes					
Plan	STATE PLAN (ANNUAL PLAN &	XII TH PLAN)				
6. SP005	Rastriya Swasthya Bima Yojana (RS	BY) (Central Share)				
	S 33,00.00	33,00.00	68,22.97	+35,22.97		
789	Special Component Plan for SC					
	STATE PLAN (ANNUAL PLAN &	•				
7. SP005	Rastriya Swasthya Bima Yojana (RS	BY) (Central Share)				
	S 13,00.00	13,00.00	26,10.46	+13,10.46		
796	Tribal Areas Sub-Plan					
Plan	STATE PLAN (ANNUAL PLAN &	XII TH PLAN)				
8. SP005	Rastriya Swasthya Bima Yojana (RS	BY) (Central Share)				
	S 4,00.00	4,00.00	7,31.90	+3,31.90		
	Creation of fund through supplementary provision obtained in the month of March 2015 was stated to be required for meeting additional requirement for establishment charges and for National Rural Health Mission. Reasons for final excess in the above cases have not been intimated (July 2015).					
2210	Medical and Public Health					
01	Urban Health Services-Allopathy					
110	Hospital and Dispensaries					
Non Plan						
9. 001	Kolkata Hospitals and Dispensaries [l	HF]				

9.	001	Kolkata Hos	Kolkata Hospitals and Dispensaries [HF]					
		O 1,	19,25.41	1,19,25.41	1,24,01.80	+4,76.39		
10.	006	R.G.Kar Me	edical Collage and Hospital, K	olkata [HF]				
		O	72,78.17	72,78.17	75,69.08	+2,90.91		
11.	025	Liability of	Completed S.H.S.D.P-II Proje	ect [HF]				
		O	39,95.93	39,95.93	42,90.48	+2,94.55		
12.	032	Establishme	nt of Murshidabad Medical C	ollege and Hospital				
		O	6,66.96	6,66.96	26,72.36	+20,05.40		
13.	033	Establishme	ent of College of Medicine and	l Sagore Dutta Hospital				
		O	4,84.44	4,84.44	8,37.18	+3,52.74		
14.	034	Establishme	ent of Malda Medical College	and Hospital				
		O	12,48.36	12,48.36	22,40.99	+9,92.63		
15.	036	Bangur Insti	itute of Neurosciences [HF]					
		O	9,30.96	9,30.96	10,67.94	+1,36.98		

	Head	Tot	al grant	Actual	Excess (+)
	02	Urban Health Services-Other Systems of M	<i>1edicine</i>	expenditure (₹ in lakh)	Saving (-)
	101	Ayurveda		(v m mun)	
No	n Plan				
16.	001	Ayurvedic Institution in Urban Areas [HF]	}		
		O 16,17.38	16,17.38	17,22.82	+1,05.44
	102	Homoeopathy			
No	n Plan				
17.	004	Development of Midnapore Homoeopathic Hospital [HF]	e Medical College &		
		O 3,86.91	3,86.91	4,86.53	+99.62
18.	006	Development of Mahesh Bhattacharya Hor College & Hospital [HF]	moeopathic Medical		
		O 4,86.84	4,86.84	5,67.55	+80.71
	03	Rural Health Services-Allopathy			
	110	Hospitals and Dispensaries			
No	n Plan				
19.	001	Mufassil Hoslpitals and Dispensaries [HF]			
		O 15,02.20	15,02.20	17,19.83	+2,17.63
	04	Rural Health Services - Other Systems of M	Medicine		
	198	Assistance to Gram Panchayats			
	Plan	STATE PLAN (ANNUAL PLAN & XII	TH PLAN)		
20.	SP003	Grants to Panchayati Raj Institution for Ay	rush Dispensaries (PRI)		
		O 15,12.00	15,12.00	17,23.37	+2,11.37
	05	Medical Education, Training and Research	h		
	105	Allopathy			
No	n Plan				
21.	004	R.G.Kar Medical College			
		O 37,07.09	37,07.09	38,32.23	+1,25.14
22.	005	Nilratan Sirkar Medical College, Kolkata			
		O 42,31.87	42,31.87	44,38.96	+2,07.09
23.	006	Dental College			
		O 18,31.99	18,31.99	25,46.33	+7,14.34
24.	007	Institute of P.G. Medical Education			
		O 38,02.17	38,02.17	59,34.62	+21,32.45
25.	010	Burdwan Medical College			
_	011	O 30,58.80	30,58.80	36,61.10	+6,02.30
26.	011	Bankura Sammilani Medical College O 22,79.00	22,79.00	26,94.78	+4,15.78
27.	012	North Bengal Medical College			
		O 22,97.10	22,97.10	25,48.08	+2,50.98
			193		

Head		Total grant	Actual expenditure (₹ in lakh)	Excess (+) Saving (-)
28. 029	Midnapore Medical Colle	ege [HF]		
20.	O 13,77.48	13,77.48	22,09.84	+8,32.36
29. 031	Malda Medical College			
30. 032	O 11,69.26 Murshidabad Medical Co	11,69.26 llege	15,65.33	+3,96.07
31. 033	O 6,74.26 Sagore Dutta College of M	6,74.26 Medicine	11,67.11	+4,92.85
	O 7,82.44	7,82.44	14,41.58	+6,59.14
06	Public Health			
001	Direction and Administra	tion		
Non Plan				
32. 001	Director of Health Service	es		
	O 8,85.68	8,85.68	10,12.91	+1,27.23
800	Other Expenditure			
		L PLAN & XII TH PLAN)		
33. SP003	Improvement of Urban H			
	O 1,00.00	1,00.00	17,06.22	+16,06.22
	Family Welfare			
00				
001	Direction and Administra			
	•	L PLAN & XII TH PLAN)	ana) Hiri	
34. SP004		(NHM) (Central Share) (OCA		.27.01.62
101	O 3,53,87.20	3,53,87.20	3,81,78.82	+27,91.62
	Rural Family Welfare Ser	vices		
Non Plan 35. 004	Accredited Social Health	Activities (ASHA) Scheme [I	HF1	
33. 004	O 48,00.00	48,00.00	81,39.21	+33,39.21
Plan	.0,00.00	L PLAN & XII TH PLAN)	01,57.21	133,39.21
36. SP008	Village Health Guide Sch	eme		
	O 7,20.00	7,20.00	9,63.93	+2,43.93

Reasons for excess in the above cases have not been intimated (July 2015).

Head	Total gran	exp	Actual penditure in lakh)	Excess (+) Saving (-)
2210	Medical and Public Health			
06	Public Health			
101	Prevention and Control of Diseases			
Plan	STATE PLAN (ANNUAL PLAN & XII TH PL	AN)		
37. SP018	Assistance to State Blood Transfusion Council (St	ate Share) [HF]		
38. SP030	National AIDS & STD Control Programme (Centrol (OCASPS) [HF]	ral Share)	1,99.31	+1,99.31
		 3	30,29.01	+30,29.01
2211	Family Welfare			
00				
101	Rural Family Welfare Services			
Plan	CENTRALLY SPONSORED (NEW SCHEME	S)		
39. CS002	Establishment and Maintenance of Rural Family V Sub-Centres	Velfare Planning		
DI.	COLUMN TO A NAME OF A NO. OF THE OWN OF THE OWN		24,71.42	+24,71.42
	STATE PLAN (ANNUAL PLAN & XII TH PL	AN)		
40. SP004	Comprehensive Area Development Programme			
		••	1,16.23	+1,16.23

Reasons for incurring expenditure without budget provision in the above cases have not been intimated (July 2015).

(iv) Excess mentioned above was partly off-set by saving as under :

		(IV) Excess I	nentioned above was part	ly off-set by saving as under			
	Head			Total grant	Actual expenditure (₹ in lakh)	Excess (+) Saving (-)	
	2210	Medical an	d Public Health				
	01	Urban Heal	th Services-Allopathy				
	001	Direction ar	nd Administration				
No	n Plan						
41.	001	District Med	dical Establishment [HF]				
		O S	31,61.42 60.31	32,21.73	26,48.55	(-) 5,73.18	
42.	002	Director of	Health Services				
		O S	63,65.64 28,18.78	91,84.42	84,70.21	(-) 7,14.21	
		Other Health		VII THI DI AND			
43.		Special Prog	AN (ANNUAL PLAN & gramme under National Uc) (C:S=75:25)	Trban Health Mission (NUHN	1 (1)		
		O S	16,00.00 34,30.43	50,30.43	43,07.36	(-) 7,23.07	
44.	Plan	Special Component Plan for SC STATE PLAN (ANNUAL PLAN & XII TH PLAN) Special Programme under National Urban Health Mission (NUHM) (State Share) (C:S=75:25)					
		O S	6,00.00 8,47.11	14,47.11	8,59.29	(-) 5,87.82	
	03	Rural Healt	h Services-Allopathy				
	789	Special Con	nponent Plan for SC				
			AN (ANNUAL PLAN &		2		
45.	SP009	Special Prog - State Share		ural Health Mission (NRHM	.)		
		O	2,94.00 31,06.00	34,00.00	32,45.90	(-) 1,54.10	

F	Iead			Total g		Actual expenditure (₹ in lakh)	Excess (+) Saving (-)
	796	Tribal Areas	Sub-Plan			(VIII IAKII)	
				UAL PLAN & XII TH			
46. \$	SP010	Special Prog - State Share	(HF)	der National Rural Hea	lth Mission (NRHM)		
		O	1,00.00 9,00.00	1	0,00.00	9,01.80	(-) 98.20
		S	9,00.00				
		stated to be	required f	through supplementary or meeting additional r Reasons for final saving	requirement for establ	ishment charges and	for National
Non	2051 00 103 Plan	Public Servi					
47.	002	Establishme	nt of Wes	Bengal Health Recruits	ment Board(WBHRS)		
		О	2,96.25		2,96.25	1,56.77	(-) 1,39.48
	2210 <i>01</i> 001	Medical and Urban Healt Direction an	th Service	s-Allopathy			
Non	Plan						
48.	003	Organisation and Ambula		tenance, Replacement a	nd Repair of Vehicles		
		О	9,67.82	!	9,67.82	6,76.75	(-) 2,91.07
	104	Medical Stor	res Depot				
Non	Plan						
49.	001	Medical Stor	res Depot				
		O	76,73.89	7	6,73.89	68,35.36	(-) 8,38.53

	Head		Total grant	Actual expenditure	Excess (+) Saving (-)
	110	Hospital and Dispensaries		(₹ in lakh)	
No	n Plan				
50.	002	Kolkata Hospitals and Dispensaries Kolkata [HF]	Medical Collage Hospital,		
51.	003	O 99,58.12 N.R.S. Medical Collage and Hospital,	99,58.12 Kolkata [HF]	98,13.28	(-) 1,44.84
52.		O 86,50.46 S.S.K.M. Hospital, Kolkata [HF]	86,50.46	85,41.36	(-) 1,09.10
32.	004	O 1,06,71.44	1,06,71.44	1,01,62.42	(-) 5,09.02
53.	005	Kolkata National Medical Collage and		1,01,02.42	(-) 3,09.02
00.		O 57,11.52	57,11.52	54,97.93	(-) 2,13.59
54.	009	T.B. Hospitals [HF]			
		O 36,31.41	36,31.41	24,99.68	(-) 11,31.73
55.	010	Mental Hospitals			
		O 27,94.50	27,94.50	24,44.20	(-) 3,50.30
56.	011	Other General Hospitals [HF]			
57.	012	O 1,75,16.38 Other General Hospitals Bankura S Hospital [HF]	1,75,16.38 ammilani Medical College &	1,38,32.16	(-) 36,84.22
		O 56,63.94	56,63.94	45,26.91	(-) 11,37.03
58.	013	District and Sub-Divisional Hospitals	[HF]		
		O 5,60,87.06	5,60,87.06	4,87,28.09	(-) 73,58.97
59.	014	District and Sub-Divisional Hospitals & Hospital [HF]	Burdwan Medical Collag	e	
		O 55,96.73	55,96.73	50,55.59	(-) 5,41.14
60.	015	Aid to non-Government Hospitals and	l Dispensaries		
		O 10,37.21	10,37.21	6,92.81	(-) 3,44.40
61.	018	Aid to Chittaranjan Cancer Hospital			
	Dlan	O 20,91.06 STATE PLAN (ANNUAL PLAN &	20,91.06	19,85.85	(-) 1,05.21
62		Development of Chittaranjan Nationa			
02.	51 00 .	O 5,00.00	5,00.00	1,65.00	(-) 3,35.00
63.	SP035	Medical Care Facilities for Urban Pop	· ·	1,03.00	(-) 3,33.00
		O 21,50.00	21,50.00	19,79.88	(-) 1,70.12
	200	Other Health Schemes			
	Plan	STATE PLAN (ANNUAL PLAN &	XII TH PLAN)		
64.		Rastriya Swasthya Bima Yojana (RSE			
		O 65,00.00	65,00.00	30,76.91	(-) 34,23.09

	Head	Total grant		Actual expenditure	Excess (+) Saving (-)		
		Urban Health Services-Other Systems of Medicine Homoeopathy (₹ in lakh)					
No. 65.	n Plan 001	Homoeopa	thic Institution in Urba	n Areas [HF]			
		0	10,65.23	10,65.23	8,84.92	(-) 1,80.31	
	03	Rural Heal	th Services-Allopathy				
	103	Primary He	ealth Centres				
No	n Plan						
66.	001	Health Uni	ts				
		O 5	5,53,88.79	5,53,88.79	5,06,69.12	(-) 47,19.67	
	110	Hospitals a	nd Dispensaries				
	Plan	STATE PI	LAN (ANNUAL PLAN	N & XII TH PLAN)			
67.	SP003	Medical Ca	are Facilities in Rural P	opulation (BMS) [HF]			
		O 1	1,39,84.50	1,39,84.50	1,33,15.95	(-) 6,68.55	
	789	Special Con	mponent Plan for SC				
No	n Plan						
68.	001		Medical Care Facilitie ulation [HF]	es in Areas Resided by Schedul			
	Dlan	O STATE DI	15,01.59 LAN (ANNUAL PLAN	15,01.59	13,87.55	(-) 1,14.04	
69.		Drugs for Mission (N					
		О	24,00.00	24,00.00	3,80.74	(-) 20,19.26	
	796	Tribal Area	as Sub-Plan				
	Plan	STATE PI	LAN (ANNUAL PLAN	N & XII TH PLAN)			
70.	SP011	Drugs for Mission (N		der National Rural Health			
		О	6,40.00	6,40.00	5,21.39	(-) 1,18.61	
	800	Other Expe	enditure				
No	n Plan						
71.	002		of the Primary Health	Care Services [HF]			
		О	23,52.53	23,52.53	18,79.10	(-) 4,73.43	
	04	Rural Heal	th Services - Other Sys	tems of Medicine			
	102	2 Homoeopathy					
No	n Plan						
72.	001	_	thic Institution in Rural				
		О	33,61.77	33,61.77	30,80.97	(-) 2,80.80	

	Head	Total grant	Actual expenditure	Excess (+) Saving (-)				
	05	(₹ in lakh) Medical Education, Training and Research						
	105	Allopathy						
No	n Plan							
73.	001	Medical College, Kolkata						
, , ,		O 42,14.21 42,14.21	39,86.46	(-) 2,27.75				
74.	002	School of Tropical Medicine, Kolkata		() =,=				
		O 14,20.57 14,20.57	11,33.19	(-) 2,87.38				
75.	003	State Blood Transfusion Service						
		O 6,04.37 6,04.37	4,72.80	(-) 1,31.57				
76.	800	National Medical College						
	000	O 32,64.92 32,64.92	31,60.88	(-) 1,04.04				
77.	009	Other Post-Graduate Medical Institutions	0.16.05	() 2 1 1 22				
78.	014	O 11,31.79 11,31.79 Mobile Unit Set-up under Re-orientation of Medical Educa	8,16.97	(-) 3,14.82				
/0.	014	O 2,35.66 2,35.66	1,33.87	(-) 1,01.79				
79.	018	Institute of Community Medical Services	1,55.67	(-) 1,01.79				
		O 5,49.48 5,49.48	4,53.03	(-) 96.45				
80.	019	Training of Nurses	,	()				
		O 17,10.03 17,10.03	13,97.79	(-) 3,12.24				
81.	020	Training of Medical Auxiliary and Para-Medical Personnel	[HF]					
		O 4,10.02 4,10.02	3,01.75	(-) 1,08.27				
02		STATE PLAN (ANNUAL PLAN & XII TH PLAN) Training of Nurses						
82.	SPUII	Training of Nurses O 3,54.32 3,54.32	2.41.65	() 1 12 (7				
83	SP015	O 3,54.32 3,54.32 Establishment of the West Bengal University of Health Ser	2,41.65	(-) 1,12.67				
02.		O 34,00.00 34,00.00	30,98.04	(-) 3,01.96				
84.	SP021	Nursing Education [HF]	,	()-,-				
		O 2,43.60 2,43.60	1,17.60	(-) 1,26.00				
	06	Public Health						
	001	Direction and Administration						
No	n Plan							
85.	002	District Public Health Administration						
		O 41,54.69 41,54.69	26,48.39	(-) 15,06.30				
	101	Prevention and Control of Diseases						
No	n Plan							
86.	001	Malaria Control and Eradication of Malaria [HF]						
		O 80,76.31 80,76.31	53,77.78	(-) 26,98.53				
87.	002	Tuberculosis Prevention and Control of Tuberculosis						
		O 20,24.19 20,24.19 200	10,67.11	(-) 9,57.08				

	Head			Total grant	Actual expenditure	Excess (+) Saving (-)
88.	003	Control of L	Leprosy		(₹ in lakh)	
		О	11,91.41	11,91.41	8,95.53	(-) 2,95.88
89.	005	Control of C	Other Epidemic Diseases			
		O	9,45.02	9,45.02	4,19.21	(-)5,25.81
90.	006	Calcutta Me	etropolitan Urban Health C	Organisation		
		O	19,85.93	19,85.93	12,39.88	(-) 7,46.05
91.	008	Prevention &	& Control of Visual Impai	rment & Blindness [HF]		
			18,96.45	18,96.45	18,04.91	(-) 91.54
92.	009	Provision fo	or Bio-Medical Waste Mar	nagement [HF]		
		O	13,20.00	13,20.00	5,07.45	(-) 8,12.55
	104	Drug Contro	ol			
No	on Plan					
93.	001	Drug Contro	ol			
		O	17,72.43	17,72.43	13,52.78	(-) 4,19.65
	106	Manufacture	e of Sera and Vaccine			
No	n Plan					
94.	001	Pasteur Insti	itute			
		O	2,93.68	2,93.68	1,26.33	(-) 1,67.35
	789	Special Con	nponent Plan for SC			
	Plan	STATE PL	AN (ANNUAL PLAN &	XII TH PLAN)		
95.	SP009	Improvemen	nt of Urban Health Service	es		
		O	7,97.22	7,97.22	5,97.92	(-) 1,99.31
	2211	Family Wel	lfare			
	00					
	101	Rural Famil	y Welfare Services			
No	n Plan					
96.	002	Establishme	ent and Maintenance of Ru	ıral Family Welfare [HF]		
		O	85,93.48	85,93.48	64,94.12	(-) 20,99.36
97.	003	Establishme	ent of Post Partum Unit			
		O	20,00.96	20,00.96	12,83.31	(-) 7,17.65
			AN (ANNUAL PLAN &	XII TH PLAN)		
98.	SP009	Trained Dai	S			
		O	6,55.00	6,55.00	5,28.89	(-) 1,26.11

	Head	Т		Total grant	Actual expenditure (₹ in lakh)	Excess (+) Saving (-)
	2515	Other Rui	ral Development Pro	grammes		
	00					
	102	Communit	y Development			
No	n Plan					
99.	009		ce of Health Centres I	Established under C.D.P. Blocks		
		O	2,87.11	2,87.11	1,89.49	(-) 97.62
	2210	Medical a	nd Public Health			
		Rural Hea Homoeopa	<i>lth Services - Other Sy</i> athy	vstems of Medicine		
No	n Plan					
100.	002	Aid for De	evelopment of Homoeo	opathy[HF]		
		O	2,32.00	2,32.00	48.60	(-) 1,83.40
	06	Public Hed	alth			
	101	Prevention	and Control of Disea	ses		
	Non Pla	an				
101.	004	Filaria	Filaria Control Progra	mme [HF]		
		O	2,02.88	2,02.88	78.02	(-) 1,24.86
		Other Exp		AN & XII TH PLAN)		
102.	SP004	National P	rogramme for Care of	the Elderly (NPHCE) [HF]		
		O	1,52.00	1,52.00	22.34	(-) 1,29.66
	80	General				
	004	Health Sta	tistics and Evaluation			
No	n Plan					
103.	001	Health Sta	tistics and Vital Statis	ties		
		0	3,01.41	3,01.41	94.68	(-) 2,06.73

Reasons for saving in the above sub-heads have not been intimated (July 2015).

Head			Total grant	Actual expenditure (₹ in lakh)	Excess (+) Saving (-)
2210	Medical a	and Public Health	ı		
01	Urban He	ealth Services-Allop	pathy		
001	Direction	and Administration	n		
Non Plan					
104. 007		to the Organisation ips (PPP) Consulta	ns engaged as Public Private		
	O	1,65.00	1,65.00	••	(-) 1,65.00
110	Hospital a	nd Dispensaries			
Plan	STATE P	PLAN (ANNUAL	PLAN & XII TH PLAN)		
105. SP033	Establishm	nent of West Benga	al Medical Services Corporation Ltd. [I	·IF]	
(O	1,77.16	1,77.16		(-) 1,77.16
05	Medical E	Education, Training	g and Research		
105	Allopathy	7			
Plan	STATE P	PLAN (ANNUAL	PLAN & XII TH PLAN)		
106. SP034	Human R	esource in Health I	Education (Central Share) (OCASPS) [HF]	
	O	1,00.00	1,00.00	••	(-) 1,00.00
200	Other Sys	stems			
Plan	STATE F	PLAN (ANNUAL	PLAN & XII TH PLAN)		
107. SP002		Mission on Ayush entral Share) (OCA	including Mission on Medicinal ASPS) [HF]		
	O	3,06.00	3,06.00		(-) 3,06.00

Не	ead			Total grant		Actu expendit (₹ in lal	ture	Excess (+) Saving (-)		
22	210	Medical and	l Public Health							
(06	Public Healt	Public Health							
8	800	Other Expen	diture							
Pl	an	STATE PLA	TATE PLAN (ANNUAL PLAN & XII TH PLAN)							
108. SP0	002	Other Prever	ntive Services in Schedule	ed Castes area	as					
		O	18,60.00		18,60.00			(-) 18,60.00		
00	6	Public Healt	h							
1	01	Prevention a	nd control of Diseases							
Pla	an ¦	STATE PLA	AN (ANNUAL PLAN &	XII TH PLA	AN)					
109. SP0		Viral Hepatit for Schedule	tis Control of Hepatitis SC Castes	C – Special C	omponent pla	an				
		O	2,65.74		2,65.74			(-) 2,65.74		
			Reasons for non-utilisation of entire budgeted fund in the above cases have not been intimated (July 2015).							

Capital (Voted)

- (i) In view of overall saving of $\ref{2,85,99.75}$ lakh (21.15 per cent of total budget provision) in the grant, supplementary provision of $\ref{2,80.00}$ lakh proved to be unnecessary.
- (ii) No portion of the saving of ₹2,85,99.75 lakh was surrendered by the department during the year.
- (iii) Similar persistent saving was noticed in the grant during last five years as under:

	Savi	ng
Year	Amount (₹ in lakh)	Percentage
2013-2014	11,84,44.57	67.45
2012-2013	2,23,98.31	65.39
2011-2012	75,32.39	16.04
2010-2011	97,74.07	35.01
2009-2010	66,27.21	23.76

(iv) Saving occurred mainly under:

I	Head	Total grant		Actual expenditure (₹ in lakh)	Excess (+) Saving (-)
	4210	Capital Outlay on Medical and Pu	ıblic Health		
	01	Urban Health Services			
	110	Hospital and Dispensaries (will incl	ude Pharmacy)		
	Plan	STATE PLAN (ANNUAL PLAN	& XII TH PLAN)		
110. S	SP004	Development of Infrastructure of Di Other Hospitals under BRGFS	istrict, Sub-Divisional and		
		O 1,51,91.40	1,51,91.40	90,00.00	(-) 61,91.40
	789	Special Component Plan for SC			
	Plan	STATE PLAN (ANNUAL PLAN	& XII TH PLAN)		
111. S	SP002	District, Sub-Divisional and Other U	Urban Hospitals [HF]		
		O 1,03,54.32	1,03,54.32	47,55.12	(-) 55,99.20
112. S	SP005	Development of Infrastructure of Di Other Hospitals under BRGFS	istrict, Sub-Divisional and		
		O 3,51,91.40	3,51,91.40	1,80,00.00	(-) 1,71,91.40
	796	Tribal Areas Sub-Plan			
	Plan	STATE PLAN (ANNUAL PLAN	& XII TH PLAN)		
113. S	SP005	Development of Infrastructure of Di Other Hospitals under BRGFS	istrict, Sub-Divisional and		
		O 59,17.20	59,17.20	30,00.00	(-) 29,17.20
	800	Other Expenditure			
	Plan	STATE PLAN (ANNUAL PLAN	& XII TH PLAN)		
114. S	SP022	Improvement of District Level Heal	th Administration [HF]		
		O 6,20.06	6,20.06	3,74.34	(-) 2,45.72
115. S	SP036	District Sub-Divisional and Other U	Jrban Hospitals [HF]		
		O 1,11,00.30	1,11,00.30	99,83.13	(-) 11,17.17
116. S	SP037	Setting up of Second Campus of CN	NCI at New Town, Rajarhat [[HF]	
		O 35,31.80	35,31.80	11,79.30	(-) 23,52.50
	03	Medical Education, Training and R	esearch		
	105	Allopathy			
	Plan	STATE PLAN (ANNUAL PLAN	& XII TH PLAN)		
117. S	SP005	Dental Education [HF]			
		O 7,00.00	7,00.00	1,95.77	(-) 5,04.23
118. S	SP014	Nursing Education [HF]			
		O 7,08.64	7,08.64	2,89.43	(-) 4,19.21

Reasons for saving in the above sub-heads have not been intimated (July 2015).

(v) Excess occurred mainly under:

	(V) Excess	occurred manny under		A I	I F(1)
Head			Total grant	Actual expenditure (₹ in lakh)	Excess (+) Saving (-)
4210	Capital Ou	ıtlay on Medical and I	Public Health		
01	Urban Hea	alth Services			
110	Hospital an	nd Dispensaries (will in	clude Pharmacy)		
Plan	STATE PI	LAN (ANNUAL PLAN	N & XII TH PLAN)		
119. SP003	the sub-div		ary health centres and addition to pitals under the recommendation		
	O	27,00.00	27,00.00	65,97.78	+38,97.78
789	Special Con	mponent Plan for SC			
Plan	STATE PI	LAN (ANNUAL PLAN	N & XII TH PLAN)		
120. SP004	the sub div		ary health centres and addition to itals under the recommendation		
	О	8,25.00	8,25.00	20,15.39	+11,90.39
796	Tribal Area	as Sub-Plan			
Plan	STATE PI	LAN (ANNUAL PLAN	N & XII TH PLAN)		
121. SP004	the sub-div		ary health centres and addition to pitals under the recommendation		
	O	2,25.00	2,25.00	5,49.64	+3,24.64
800	Other Expe	enditure			
Plan	STATE PI	LAN (ANNUAL PLAN	N & XII TH PLAN)		
122. SP021	Mental Hos	spitals [HF]			
	O	3,55.00	3,55.00	6,93.24	+3,38.24
02	Rural Heal	th Services			
110	Hospitals a	nd Dispensaries			
Plan	STATE PI	LAN (ANNUAL PLAN	N & XII TH PLAN)		
123. SP001	the sub-div		ary health centres and addition to pitals under the recommendation		
	O	27,00.00	27,00.00	65,97.79	+38,97.79
789	Special con	mponent plan for SC			
Plan	STATE PI	LAN (ANNUAL PLAN	N & XII TH PLAN)		
124. SP004	the sub-div		ary health centres and addition to		
	О	8,25.00	8,25.00	20,15.38	+11,90.38

	Head	Total grant		al grant	Actual expenditure (₹ in lakh)	Excess (+) Saving (-)
	796	Tribal Areas	s Sub-Plan			
125.		Construction the sub-divi	AN (ANNUAL PLAN & XII To an of sub-centres, primary health sional and district hospitals under ance Commission	centres and addition to		
		O	2,25.00	2,25.00	5,49.64	+3,24.64
	03	Medical Ed	ucation, Training and Research	1		
	105	Allopathy				
	Plan	STATE PL	AN (ANNUAL PLAN & XII	ΓH PLAN)		
126.	SP013	Medical Ed	ucation [HF]			
		0	51,00.00	51,00.00	1,41,38.06	+90,38.06
127.	SP016	•	f New Medical Colleges {HF]			
		О	19,00.00	19,00.00	2,21,75.00	+2,02,75.00
	789	Special com	ponent plan for SC			
			AN (ANNUAL PLAN & XII '	ΓH PLAN)		
128.	SP010	Medical Ed				
		0	12,00.00	12,00.00	16,30.44	+4,30.44
		Tribal Areas				
			AN (ANNUAL PLAN & XII '	ΓH PLAN)		
129.	SP010	Medical Ed		5.50.00	5 2 4 2 2	
	0.6	0	5,50.00	5,50.00	7,34.93	+1,84.93
		Public Heal				
		Other Progr				
130.			AN (ANNUAL PLAN & XII ' nt of Public Health Laboratories	ŕ		
		O	2,30.00	2,30.00	3,12.03	+82.03
	Reasons for excess in the above cases have not been intimated (July 2015).					

Head		Total grant	Actual expenditure (₹ in lakh)	Excess (+) Saving (-)
4210	Capital Outlay on Medical and P	Public Health		
03	Medical Education, Training and I	Research		
105	Allopathy			
	STATE PLAN (ANNUAL PLAN Up-gradation / Strengthening of No.			
		••	4,20.00	+4,20.00
789	Special component plan for SC			
	STATE PLAN (ANNUAL PLAN Up-gradation / Strengthening of No	<i>'</i>		
		••	1,38.00	+1,38.00
796	Tribal Areas Sub-Plan			
	STATE PLAN (ANNUAL PLAN	& XII TH PLAN)		
133. SP011	Nursing Education [HF]			
	Reasons for incurring expenditure v (July 2015).	without budget provision in the	1,05.41 e above cases have n	+1,05.41 ot been intimated
	(vi) Saving occurred mainly under	:		
Head		Total grant	Actual expenditure (₹ in lakh)	Excess (+) Saving (-)
4210	Capital Outlay on Medical and P	Public Health		
02	Rural Health Services			
101	Health sub-centres			
Non Plan				
134. 001	Reduction in the Infant Mortality R	Rate (IMR) [13 th F.C.]		
	O 19,15.74	19,15.74	••	(-) 19,15.74
110	Hospitals and Dispensaries			
Plan	STATE PLAN (ANNUAL PLAN	N & XII TH PLAN)		
135. SP002	Special Programme under National (Central Share) (OCASPS) [NRHM (incl. NRHM)] (OCASPS) [HF]		M)	
	O 2,06,13.00	2,06,13.00	••	(-) 2,06,13.00

Head	d		Actual expenditure (₹ in lakh)	Excess (+) Saving (-)				
4210	Capital Out	day on Medical and Pu	ıblic Health					
02	Rural Healt	Rural Health Services						
110	10 Hospitals and Dispensaries							
Plan	STATE PL	AN (ANNUAL PLAN	& XII TH PLAN					
136. SP003 Special Programme under National Rural Health Mission (NRHM) (State Share) (OCASPS) [NRHM-National Health Mission (incl. NRHM)] (OCASPS) [HF]				НМ)				
	О	1,06,00.00	1,06,00.00		(-) 1,06,00.00			
8	80 General							
190) Investmer	ats in Public Sector and	Other Undertakings					
Plan	STATE PI	AN (ANNUAL PLAN	& XII TH PLAN)					
137. SP001	Establishme	ent of West Bengal Med	lical Services Corporation L	_td				
	О	4,42.90	4,42.90		(-) 4,42.90			
	Reasons (July 2015		entire budgeted fund in th	ne above cases have i	not been intimated			
		ntlay on Medical and F						
03		ducation, Training and I	Researcn					
	-	nponent plan for SC LAN (ANNUAL PLAN	. e. vii tu di ana					
		lucation [HF]	& All TH FLAN)					
136. SFUL	i Nuisilig EC	iucation [rir]						
	О	2,21.45	2,21.45	93.85	(-) 1,27.60			
	Reasons fo	or saving in the above su	ub-head have not been intim	nated (July 2015).				

		Total grant or appropriation	Actual expenditure (₹ in thousand)	Excess (+) Saving (-)
REVE	NUE -			
Major	Head			
2052	Secretariat-General Services			
2059	Public Works			
2205	Art and Culture			
2216	Housing			
2250	Other Social Services			
3054	Roads and Bridges			
3451	Secretariat-Economic Services	S		
Amo the y	lementary lementary lementary	16,73,34,86	14,98,49,02	(-) 1,74,85,84 Nil
Charge Orig		9,66,27	4,29,55	(-) 5,36,72
Amo	ount surrendered during year (31 March 2015)	2,00,27	1,27,00	Nil
CAPIT	AL -			
Major	Head			
4059	Capital Outlay on Public Wor	ks		
4210	Capital Outlay on Medical and	d Public Health		
4220	Capital Outlay on Information	and Publicity		
5054	Capital Outlay on Roads and	Bridges		
7075	Loans for Other Transport Se	rvices		
Voted				
Voted Original	inal 27,56,84,00	31,48,48,94	22,49,43,99	(-) 8,99,04,95
Supp	inal 27,56,84,00 lementary 3,91,64,94	21,10,10,5		() 0,55,01,55
	unt surrendered during ear (31 March 2015)			Nil
Charge				
Orig	}	22,23	19,10	(-) 3,13
Amo	polementary 22,23 J bunt surrendered during year (31 March 2015)			Nil

The expenditure in the appropriation excludes $\ref{16,11}$ thousand (actual : $\ref{16,11,446}$) met out of contingency fund sanctioned in March 2015 but remained unrecouped till the close of the year.

Notes and Comments - Revenue (Voted)

Ο

2015).

86.00

Revenue (Voted)

(i) No portion of saving of ₹ 1,74,85.84 lakh (10.45 per cent of budget provision) lakh was surrendered by the department during the year.

(ii) Similar saving occurred in the grant during the last two years as under:

	Saving					
	Year	Amount (₹ in lakh)	Percentage			
	2012-201		34.29			
	2013-201		11.39			
	(iii) Saving occurred m	-				
Head		Total grant	Actual expenditure (₹ in lakh)	Excess (+) Saving (-)		
2059	Public Works		(VIII IAKII)			
80	General					
	Direction and Adminis	tration				
Non Plan						
1. 002	Direction Public Wo	rks Directorate [PW]				
	O 5,29.33 R 0.39	5,29.72	4,32.62	(-) 97.10		
	R 0.39					
		y way of re-appropriation from under the above sub-head. Rea				
3054	Roads and Bridges					
01	National Highways					
337	Road Works					
Non Plan						
2. 002	Provision or Meeting	Awarded Costs [PR]				
	O 95.89	95.89	••	(-) 95.89		
04	District and Other Roo	ıds				
800	Other Expenditure					
Non Plan	NON - PLAN (DEVE	LOPMENTAL)				
3. ND001	State Bridge Fund Wo	rk [PR]				
	O 83.17	83.17		(-) 83.17		
80	General					
797	Transfers to/from Rese	erve Fund - Deposit Account				
Non Plan	NON - PLAN (DEVE	LOPMENTAL)				
4. ND001	Transfer to State Bridg	ge Fund [PR]				
	O 1,55.78	1,55.78		(-) 1,55.78		
800	Other Expenditure					
Non Plan						
5. 009	Decorative Arrangeme Republic Day Parade [ent for Important Days and Perso PW]	ons (a)			

86.00

Reasons for non-utilisation of entire budgeted funds in the above cases have not been intimated (July

(-)86.00

]	Head			Total grant	Actual expenditure (₹ in lakh)	Excess (+) Saving (-)
	2052	Secretar	iat-General Services	S		
	00					
	090	Secretari	at			
Non	Plan					
6.	013	Public W	Orks Department			
		O	7,99.83	7,99.83	6,87.05	(-) 1,12.78
	2059	Public W	Vorks			
	01	Office Bi	uildings			
	799	Suspense				
Non	Plan					
7.	001	Public W	orks Department (Co	onstruction Board)		
		O	1,83.51	1,83.51	81.54	(-) 1,01.97
8.	002		orks Directorate			
		О	2,75,00.55	2,75,00.55	78,73.21	(-) 1,96,27.34
	80	General				
	001	Direction	n and Administration			
Non	Plan					
9.	001	Direction	n Construction Boa	rd [PW]		
		O	64,02.64	64,02.64	24,71.12	(-) 39,31.52
	004	Planning	and Research			
Non	Plan					
10.	001	Planning	and Research (PW)			
		O	5,38.48	5,38.48	3,66.45	(-) 1,72.03
	052	Machine	ry and Equipment			
Non	Plan					
11.	004	P.W. Dir	rectorate (Civil) - Rep	pairs [PW]		
		О	4,00.00	4,00.00	1,35.36	(-) 2,64.64

	Head			Total grant	Actual expenditure (₹ in lakh)	Excess (+) Saving (-)		
	053	Maintenance	e & Repairs		(VIII IAKII)			
	Plan	STATE PL	AN (ANNUAL PLAN &	XII TH PLAN)				
12.	SP002	Work Charged Establishment Cost of PW (CB) Department (PW)						
		O	3,08.00	3,08.00	68.10	(-) 2,39.90		
	105	Public Wor	ks Workshops					
No	n Plan							
13.	001	Public Wor	ks Workshops Establish	iment [PW]				
		O	4,11.27	4,11.27	41.50	(-) 3,69.77		
	2216	Housing						
	01	Governmen	t Residential Buildings					
	106	General Poo	ol Accommodation					
No	n Plan							
14.	002		ce and Repairs Government artment) (Civil) [PW]	at Residential Buildings by				
		O	12,00.00	12,00.00	10,61.65	(-) 1,38.35		
15.	003	(P.W. Depa	Maintenance and Repairs Government Residential Buildings [P.W. Department) a) Government Residential Buildings [Construction Board) [PW]					
		O	1,86.35	1,86.35	83.71	(-) 1,02.64		
16.	010	W.) [PW]	-	nent Residential Buildings (P.				
		О	1,40.00	1,40.00	48.48	(-) 91.52		
	107	Police Hous	sing					
No	n Plan							
17.	006	Police Hous	sing Scheme by PWD (CE	·		() 1.02.10		
	2054	0	3,43.86	3,43.86	2,40.76	(-) 1,03.10		
	03	Roads and State Highy Maintenance	_					
18.			_	XII TH PLAN) Works under PW (Roads) 25,00.00	23,67.60	(-) 1,32.40		
	337	Road Work				• • •		
	n Plan			Civil Wing [DW]				
19.	002	O Road Work	s under P W Department (34,00.00	29,60.74	(-) 4,39.26		
		J	34,00.00	34,00.00	49,00.7 4	(-) 4,39.20		

	Head			Total grant	Actual expenditure (₹ in lakh)	Excess (+) Saving (-)
	04	District and	d Other Roads			
	800	Other Expe	enditure			
Noi	ı Plan					
20.	001	Other Expe	enditure under P W Dep	partment [PW]		
		O	53,00.00	53,00.00	40,56.62	(-) 12,43.38
21.	004	Developme	ent of State Roads under	r P. W. Department [PW]		
		O	11,00.00	11,00.00	6,32.00	(-) 4,68.00
22.	007		ce of Roads and Bridge ce Commission	s under the recommendation o	f	
		O	77,00.00	77,00.00	67,70.26	(-) 9,29.74
	80	General				
	001	Direction a	nd Administration			
Noi	ı Plan					
23.	002	Public Wor	rks (Roads) Directorate	[PW]		
		O 1	1,63,25.30	1,63,25.30	1,10,74.23	(-) 52,51.07
24.	003		ent of State Roads (a) E s (Other than Special R	stablishment for Development oads) [PR]	of	
		O	27,77.02	27,77.02	16,81.59	(-) 10,95.43
	3451	Secretaria	t-Economic Services			
	00					
	090	Secretariat				
Noi	ı Plan					
25.	011	Departmen	t of Public Works (Roa	ds) [PR]		
		0	6,25.16	6,25.16	4,50.59	(-) 1,74.57

Reasons for saving in the above cases have not been intimated (July 2015).

Head		Total grant	Actual expenditure (₹ in lakh)	Excess (+) Saving (-)				
3054	Roads and Bridges							
03	State Highways							
337	Road Works	Road Works						
Non Plan								
26. 001	Road Works under P W (Roads)	Department [PR]						
	O 53,97.25 R (-) 27,16.16	26,81.09	37,19.65	+10,38.56				
	(-) 27,16.16							

Reduction of fund from the sub-head was made for providing additional fund to the sub-head '3054-03-337-NP-003' and Sl. No. 30 for meeting up liabilities for on-going/completed projects under Core-Plan. Reasons for final excess have not been intimated (July 2015).

2059 Public Works

80 General

001 Direction and Administration

Non Plan

27. 004 Execution [PW]

Withdrawal of fund by way of re-appropriation form the sub-head was made to provide additional fund to the sub-head at Sl. No. 1 for meeting up establishment charges under the above sub-head. Reasons for final saving have not been intimated (July 2015).

Head	To	tal grant	Actual expenditure (₹ in lakh)	Excess (+) Saving (-)				
2059	Public Works							
01	Office Buildings							
053	Maintenance and Repairs	Maintenance and Repairs						
Non Plan								
28. 001	Maintenance of Writer's Buildings, etc.							
	O 20,37.17	20,35.43	16,62.11	(-) 3,73.32				
	R (-) 1.74							

Withdrawal of fund by way of re-appropriation from this sub-head was made for providing additional fund to the head of account "2059-01-800-NP-001" to meet up establishment charges. Reasons for final saving have not been intimated (July 2015).

3054 Roads and Bridges

80 General

107 Railway Safety Works

Non Plan

29. 001 Railway Safety Works under P W (Roads) Deptt.

Withdrawal of fund by way of re-appropriation from the sub-head was made for providing additional fund under the head "3054-04-800-NP-002" for the purpose of meeting up liabilities of ongoing projects under Non-Plan Head for different district roads. Reasons for final saving have not been intimated (July 2015).

(iv) Saving mentioned above was partly counter-balanced by excess as under:

	Total grant	Actual expenditure (₹ in lakh)	Excess (+) Saving (-)				
Roads and Bridges							
District and Other Roads							
Other Expenditure	Other Expenditure						
Other Expenditure under P W (Roads) Department [PR]						
O 73,76.02	99,79.20	99,77.93	(-) 1.27				
R 26,03.18							
	Other Expenditure under P W (Roads O 73,76.02	Roads and Bridges District and Other Roads Other Expenditure Other Expenditure under P W (Roads) Department [PR]	expenditure (₹ in lakh) Roads and Bridges District and Other Roads Other Expenditure Other Expenditure under P W (Roads) Department [PR]				

Augmentation of fund by way of re-appropriation was made for meeting up liabilities of ongoing projects under Non-Plan Head for different district roads. Reasons for final saving have not been intimated (July 2015).

3054 Roads and Bridges

80 General

001 Direction and Administration

Non Plan

31. 001 Establishment charges transferred from the revenue head `2059' - Public Works

. 6,67.32 +6,67.32

Expenditure on the sub-head occurred due to transfer of establishment charges on a pro-rata basis to the Major Head '3054 Roads and Bridges' as there is a common establishment for 'Buildings and Roads' branches in the P.W.D. catering to 'Buildings' (both residential and non-residential) and 'Roads and Bridges'.

	Head			Total grant	Actual expenditure (₹ in lakh)	Excess (+) Saving (-)
	3054	Roads and I	Bridges			
	80	General				
	797	Transfers to/	from Reserve Fund	- Deposit Account		
Nor	ı Plan					
32.	001	Transfer to the Fund	he deposit account f	or subventions from Central Road	I	
				••	5,06.57	+5,06.57
		from CRF'.	This is an annual a	was transferred to Deposit head djustment based on Governmen been explained in the notes at (vi	t order. The nature	
	01	National Hig	ghways			
	337	Road Works				
Nor	ı Plan					
33.	003	Expenditure Highways[Pl		nintenance of National		
		R	1,88.72	1,88.72	2,77.43	+88.71
		No reasons fo 2015).	or creation of fund b	by way of re-appropriation and fin	nal excess have been	intimated (July

	Head			Total grant	Actual expenditure (₹ in lakh)	Excess (+) Saving (-)
	2059	Public Wo	orks			
	01	Office Buil	ldings			
	051	Construction	on			
Nor	ı Plan					
34.		Public Wo	rks Department			
		O	1,23.00	1,23.00	2,42.39	+1,19.39
	053	Maintenan	ce and Repairs			
Nor	ı Plan					
35.	003	Maintenan (Civil) [PV		ent non-Residential Buildings PW	D	
		O	58,29.14	58,29.14	80,83.54	+22,54.40
36.	005		ce of the Government Department [PW]	non-Residential Buildings by P.		
		0	10,06.75	10,06.75	11,45.25	+1,38.50
37.	014	Maintenan (Electrical)		-Residential Buildings by PWD		
		0	25,00.00	25,00.00	35,11.09	+10,11.09
38.	023		pair of Existing Old R Govt. Bldgs by PWD (Room A.C. and Central A.C. in [Electrical]		
		O	1,50.00	1,50.00	2,69.52	+1,19.52
39.	025		pair of Existing Old L ctrical) [PW]	cifts in Different Govt. Bldgs. by		
		O	1,50.00	1,50.00	2,32.13	+82.13
40.	028	(Electrical)		n-Residential Buildings by PWD		
		0	70.00	70.00	1,97.61	+1,27.61
41.	031		f Electricity Charges A by PWD (Electrical) [Associated with Maintenance of PW]		
		O	5,00.00	5,00.00	8,40.23	+3,40.23
	80	General				
	001	Direction a	and Administration			
Nor	ı Plan					
42.	003	Superinten	dence [PW]			
		О	20,00.50	20,00.50	22,33.71	+2,33.21

]	Head			Total grant	Actual expenditure (₹ in lakh)	Excess (+) Saving (-)	
	2250	Other Soci	al Services				
	00						
	800	Other Expe	nditure				
Non	Plan						
43.	031	Expenditure Deptt.	e in connection with Gar	ngasagar Mela P.W. (Roads)			
		O	4,47.68	4,47.68	12,19.91	+7,72.23	
	3054	Roads and	Bridges				
	03	State Highv	ways				
	800	Other Expe	nditure				
Non	Plan						
44.	003		ee of Roads and Bridges ee Commission	under the recommendation of			
		O 1	,15,50.00	1,15,50.00	1,21,76.19	+6,26.19	
	80	General					
	052	Machinery	and Equipment				
Non	Plan						
45.	001	Repairs and	d Carriage of Tools and I	Plants			
		O	72.26	72.26	1,56.21	+83.95	
	797	Transfers to/from Reserve Fund - Deposit Account					
Non	Plan						
46.	002	Transfer to (WBTIDF)		ucture Development Fund			
		O 1	,60,00.00	1,60,00.00	2,06,32.78	+46,32.78	

Head			Total grant	Actual expenditure (₹ in lakh)	Excess (+) Saving (-)		
800	Other Expendit	ure					
Non Plan							
47. 010		Decorative Arrangement for Important Days and Persons (b) Barricading on Important Roads during Durgapuja and Muharram [PW]					
	0	90.00	90.00	2,98.27	+2,08.27		
48. 011	Decorative Arrangement for Important Days and Persons (c) Construction of Rostum Barricade etc. for Visit and Tour of V.V.I.Ps [PW]						
	0	1,00.00	1,00.00	10,27.88	+9,27.88		
49. 013	Decorative Arrangement for Important Days and Persons for PWD Electrical Wing [PW]						
	O	40.00	40.00	5,04.29	+4,64.29		
	Reasons for exc	cess in the above ca	ses have not been intimated (Ju	ly 2015).			
3054	Roads and Br	ridges					
80	General						
797	Transfers to/fro	om Reserve Fund -	Deposit Account				
Plan	STATE PLAN	N (ANNUAL PLAN	N & XII TH PLAN)				
50. SP003	Transfer to the Fund (CRF) [P	Deposit Account for PR]	or subventions from Central Ro	ad			
			••	85,80.00	+85,80.00		

Reasons for excess in the sub-head have not been intimated (July 2015). Details of expenditure incurred in the sub-head have been explained in note (vi) of grant No. 53 under Revenue (Voted).

(v) Suspense: The expenditure under Revenue (Voted) grant included ₹ 79,54.75 lakh under the head "Suspense". The head accommodates interim transaction for purchase and supply of materials for construction and maintenance works of the Public Works Department. The nature and accounting procedure of "Suspense" transactions have been explained in note (vi) under the Revenue (Voted) Grant No. 32 – IRRIGATION AND WATERWAYS.

Major Head and Detailed Units		Opening Balance Debit (+)	Debit	Credit (₹in lakh)	Net Actuals	Closing Balance Debit(+)
2059 01 799 Non Plan 001	Public Works Office Buildings Suspense Public Works Department (Construction Board)	Credit(-)		(,		Credit (-)
65	Cash Settlement Suspense	+5,00.50	+0.00	+0.00	+0.00	+5,00.50
75	Purchase	(-)19,17.70	+0.00	+0.00	+0.00	(-)19,17.70
89	Stock	+24,45.05	+84.80	(-)1,90.35	(-)1,05.55	+23,39.50
90	Miscellaneous Works	+41,88.37	(-)3.26	(-)14.95	(-)18.21	+41,70.16
Total		+52,16.22	+81.54	(-)2,05.30	(-)1,23.76	+50,92.46
002	Public Works Directorate					
65	Cash Settlement Suspense	+5,81,48.79	+22,32.11	(-)38,11.70	(-)15,79.59	+5,65,69.20
75 89	Purchase Stock	(-)2,39,96.91 +6,71,36.11	+0.00 +51,87.92	+0.00 (-)54,31.84	+0.00 (-)2,43.92	(-)2,39,96.91 +6,68,92.19
90	Miscellaneous Works	+1,45,75.69	+4,53.18	(-)1,38.80	+3,14.38	+1,48,90.07
Total		+11,58,63.68	+78,73.21	(-)93,82.34	(-)15,09.13	+11,43,54.55
3054 80 799 Non Plan	Roads and Bridges General Suspense					
001 89	Suspense [PR] Stock	+9.14	+0.00	+0.00	+0.00	+9.14
Total		+9.14	+0.00	+0.00	+0.00	+9.14

(vi) Subvention from Central Road Fund:

The fund is constituted by the Government of India and additional revenue realised from the increase in Excise and Import duties on motor spirit is credited to this fund. Subventions are made from this fund to the State for expenditure on Schemes of Road Development approved by the Government of India and an equal amount is transferred to a Deposit Account against which provision is made in this grant under "8449-Other Deposits-Subvention from CRF" in statement No.21 of the Finance Accounts.

The Grant received from Government of India for Local Development is credited to the Major Head "1601-Grants-In-Aid from Central Government" during 2014-2015 which has been exhibited in statement No.14 of the Finance Accounts.

The opening balance and yearly transactions of the fund are detailed in statement No. 21 of the Finance Accounts for 2014-2015.

Revenue (Charged)

- (i) The appropriation closed with a saving of ₹ 5,36.72 lakh (55.55 per cent of budget provision).
- (ii) No portion of the saving of ₹5,36.72 lakh was surrendered by the department during the year.
- (iii) Similar saving was noticed in the appropriation during the last five years as under:

0		
\9	vin	•
\mathcal{L}^{α}	V 111	-

Year	Amount (₹in lakh)	Percentage
2013-2014	2,45.06	25.34
2012-2013	2,52.89	26.66
2011-2012	1,06.12	12.54
2010-2011	59.46	6.46
2009-2010	1,22.64	16.99

(iv) Saving occurred mainly under:

		(iv) Saving or	ccurred mainly under:			
	Head			Total appropriation	Actual expenditure	Excess (+) Saving (-)
	2059	Public Work	KS		(₹ in lakh)	
	01	Office Buildin	igs			
	053	Maintenance	and Repairs			
Noi	ı Plan					
51.	003	Maintenance PWD (Civil)		t non-Residential Buildings	by	
		0	2,76.50	2,76.50	0.37	(-) 2,76.13
52.	014	Maintenance (Electrical) [F		sidential Buildings by PWD		
		O	1,40.51	1,40.51	13.61	(-) 1,26.90
	80	General				
	001	Direction and	d Administration			
Noi	ı Plan					
53.	004	Execution [PV	W]			

Reasons for saving in the above cases have not been intimated (July 2015).

Capital (Voted)

0

(i) In view of overall saving of ₹ 8,99,04.95 lakh (28.55 per cent of budget provision) in the grant, supplementary provision of ₹ 3,91,64.94 lakh in March 2015 proved to be unjustified.

4,15.57

(-) 1,21.82

(ii) No portion of the saving of ₹ 8,99,04.95 lakh was surrendered by the department during the year.

5.37.39

(iii) Saving occurred mainly under:

5.37.39

Head	Total grant	Actual	Excess (+)
	_	expenditure	Saving (-)
		(₹ in lakh)	

5054 Capital Outlay on Roads and Bridges

03 State Highways

800 Other Expenditure

Plan STATE PLAN (ANNUAL PLAN & XII TH PLAN)

54. SP004 I. T. Investment [PW]

O 2,00.00
$$\left.\begin{array}{ccc} 2,00.00 \\ S & 2.00 \end{array}\right\}$$
 2,02.00 1,12.22 (-) 89.78

Additional provision by supplementary provision in March 2015 was required for payment of professional and special services. Reasons for final saving have not been intimated (July 2015).

Head			Total grant	Actual expenditure (₹ in lakh)	Excess (+) Saving (-)
5054	Capital Ou	ıtlay on Roads and	d Bridges		
04	District and	d Other Roads			
337	Road Work	ΣS			
Plan	STATE PI	LAN (ANNUAL P	LAN & XII TH PLAN)		
55. SP002	Developme	ent of State Roads -	· District Roads		
	O	32,00.00	74,50.00	67,55.77	(-) 6,94.23
	S	32,00.00 42,50.00			

Augmentation of fund by supplementary provision in March 2015 was stated to be required for development of state roads. Reasons for final saving have not been intimated (July 2015).

4059 Capital Outlay on Public Works

- 01 Office Buildings
- 051 Construction

Plan STATE PLAN (ANNUAL PLAN & XII TH PLAN)

56. SP012 Construction of Office Buildings of PWD Civil

O	30,00.00	1,42,88.16	90,00.92	(-) 52,87.24
S	93,00.00			
R	19,88.16			

Augmentation of fund by way of supplementary provision in March 2015 was stated to be required for additional provision under the sub-head. Further augmentation of fund in the sub-head was made by way of re-appropriation of ₹ 2,57.81 lakh from the sub-head at Sl. No. 76 and ₹ 17,30.35 lakh from the sub-head at Sl. No. 77. Reasons for final saving have not been intimated (July 2015).

Head		Tota	l grant	Actual expenditure (₹ in lakh)	Excess (+) Saving (-)
7075	Loans for O	Other Transport Services			
01	Roads and B	Bridges			
190	Loans to Public Sector and Other Undertakings				
Plan	STATE PLA	AN (ANNUAL PLAN & XII T	TH PLAN)		
57. SP003	Loans to Bri	tannia Engineering Ltd			
	S	6,00.00	6,00.00	4,50.00	(-) 1,50.00
58. SP005	Loans to We	estinghouse Saxby Farmer Ltd			
	S	8,00.00	8,00.00	6,22.19	(-) 1,77.81

Creation of fund by way of supplementary provision in March 2015 in the above sub-heads was stated to be required for providing loans to Britannia Engineering Ltd. and Westinghouse Saxby Farmer Ltd. Reasons for final saving have not been intimated (July 2015).

4059 Capital Outlay on Public Works

01 Office Buildings

800 Other Expenditure

Plan STATE PLAN (ANNUAL PLAN & XII TH PLAN)

59. SP001 Works related to system for Data, Voice, Internet connectivity and ICT Services

S 1,10.00 1,10.00 .. (-) 1,10.00

Creation of fund through supplementary provision in March 2015 was stated to be required for providing necessary fund in the new sub-head. Reasons for non-utilisation of entire budgeted fund have not been intimated (July 2015).

Hea	d		Total grant	Actual expenditure (₹ in lakh)	Excess (+) Saving (-)	
505	54 Capital	Outlay on Roads and	d Bridges			
0)4 Districi	t and Other Roads				
78	89 Special	component plan for S	SC			
Pla	n STATE	C PLAN (ANNUAL P	LAN & XII TH PLAN)			
60. SP0	01 Constru					
	0	5,00.00	5,95.00	3,69.70	(-) 2,25.30	
	R	95.00 J				
61. SP0		pment of State Roads -				
	O R	8,00.00 (-)5,94.48	2,05.52	4,57.40	+2,51.88	
	K	(-)5,94.48 J				
No specific reasons for enhancement/withdrawal of fund by way of re-appropriation and final saving /excess in the above cases have been intimated (July 2015).						
505	54 Capital	Outlay on Roads and	d Bridges			
0	3 State H	ighways				
79	7 Transfe	r To /From Reserve fu	ands And Deposit Account			
Pla	n STATE	PLAN (ANNUAL P	LAN & XII TH PLAN)			
62. SP0	02 West B	West Bengal Compensatory Entry Tax fund (WBCETF) [PW]				
	O	3,50,00.00	3,50,00.00	••	(-) 3,50,00.00	
63. SP0			Entry Tax fund (WBCETF) [PR]			
	О	3,81,00.00	3,81,00.00	••	(-) 3,81,00.00	

Reasons for non-utilisations entire budgeted fund in the above cases have not been intimated

(July 2015).

	Head		Tot	al grant	Actual expenditure (₹ in lakh)	Excess (+) Saving (-)
	4059	Capital Outla	y on Public Works			
	01	Office Building	gs			
	051	Construction				
	Plan	STATE PLAN	N (ANNUAL PLAN & XII	TH PLAN)		
64.	SP020	Construction of	of Office Buildings of PWD	(Electrical) [PW]		
		O 15	5,00.00	15,00.00	10,74.64	(-) 4,25.36
	5054	Capital Outla	y on Roads and Bridges			
	03	State Highway	?S			
	337	Road Works				
			N (ANNUAL PLAN & XII	· · · · · · · · · · · · · · · · · · ·		
65.	SP012		of State Roads & Bridges by entry Tax Fund (WBCETE)			
		O 1,35	5,00.00	1,35,00.00	1,14,62.13	(-) 20,37.87
	796	Tribal Areas S	ub-Plan			
			N (ANNUAL PLAN & XII	· · · · · · · · · · · · · · · · · · ·		
66.	SP004		of State Roads and Bridges b Entry Tax Fund (WBCETF			
		O 1,05	5,00.00	1,05,00.00	99,56.17	(-) 5,43.83
	800	Other Expendi	ture			
	Plan	STATE PLAN	N (ANNUAL PLAN & XII	TH PLAN)		
67.	SP005	Payment of Co	ompensation for land acquisi	tion		
			2,00.00	2,00.00	47.01	(-) 1,52.99
	04	District and O	ther Roads			
	337	Road Works				
			N (ANNUAL PLAN & XII			
68.	SP021	Widening and [P R]	Strengthening of Roads in the	ne Districts under BRGF		
		O 1,68	3,00.00	1,68,00.00	1,47,01.06	(-) 20,98.94
	789	Special component plan for SC				
			N (ANNUAL PLAN & XII			
69.	SP014	Widening and BRGF(P R)	Strengthening of Roads in the	ne Districts under		
		O 1,61	,00.00	1,61,00.00	1,40,74.61	(-) 20,25.39

Head			Total grant	Actual expenditure (₹ in lakh)	Excess (+) Saving (-)
796	Tribal Area	as Sub-Plan		(()	
Plan	STATE PI	LAN (ANNUAL PL	AN & XII TH PLAN)		
70. SP014	Widening a BRGF(P R		Roads in the Districts under		
	O	21,00.00	21,00.00	18,35.75	(-) 2,64.25
80	General				
797	Transfer to	/from Reserve Funds	s and Deposit Account		
Plan	STATE PI	LAN (ANNUAL PL	AN & XII TH PLAN)		
71. SP001	West Beng	al Transport Infrastr	ucture Development Fund(WBTI	DF)	
	O 2	2,91,33.00	2,91,33.00	88,43.54	(-) 2,02,89.46
800	Other Expe	enditure			
Plan	STATE PI	LAN (ANNUAL PL	AN & XII TH PLAN)		
72. SP010	Programme [PR]	e for Roads and Brid	ges under Central Road Fund (CF	RF)	
	O 1	1,43,36.00	1,43,36.00	88,39.96	(-) 54,96.04
-	Reasons for	saving in the above	cases have not been intimated (Ju	ly 2015).	
5054	Capital Ou	ıtlay on Roads and	Bridges		
03	State High	ways			
337	Road Work	ζS			
Plan	STATE PI	LAN (ANNUAL PL	AN & XII TH PLAN)		
73. SP013			Bridges by West Bengal (WBCETE) (WBETF)[PR]		
	O 1	1,51,00.00 }	80,51.70	87,79.83	+7,28.13

Reduction of fund by way of re-appropriation from the sub-head was made for providing additional fund under the head '5054-03-789-SP004' for meeting up liabilities of ongoing projects under Core-Plan. Reasons for final excess have not been intimated (July 2015).

Head		Total grant	Actual expenditure (₹ in lakh)	Excess (+) Saving (-)
5054	Capital Outlay on Roads and Br	idges		
04	District and Other Roads			
337	Road Works			
	STATE PLAN (ANNUAL PLAN	,		
74. SP020	Railway Safety Works under Publ Department (Roads)[PR]	ic Works (Roads)		
	$ \begin{array}{ccc} O & & 14,00.00 \\ R & & (-)7,39.53 \end{array} $	6,60.47	5,30.73	(-) 1,29.74
	R (-) 7,39.53			

Withdrawal of fund by way of re-appropriation in the sub-head was made for providing additional fund of $\stackrel{?}{\stackrel{\checkmark}{=}} 6,00.00$ lakh under the head '5054-03-337-SP001' and $\stackrel{?}{\stackrel{\checkmark}{=}} 1,39.53$ lakh under the head '5054-04-789-SP005' for meeting up liabilities for ongoing/completed project under Core-Plan. Reasons for final saving have not been intimated (July 2015).

5054 Capital Outlay on Roads and Bridges

04 District and Other Roads

796 Tribal Areas Sub-Plan

Plan STATE PLAN (ANNUAL PLAN & XII TH PLAN)

75. SP001 Development of State Roads (Construction) [PR]

Withdrawal of fund from this sub-head by way of re-appropriation was made for providing additional fund of ₹ 1,05.82 lakh under the head '5054-04-796-SP004' and ₹ 94.00 lakh under the head '5054-04-789-SP005' for meeting up liabilities of these projects. Reasons for final excess have not been intimated (July 2015).

	Head		Total grant	Actual expenditure (₹ in lakh)	Excess (+) Saving (-)
	5054	Capital Outlay on Roads and B	ridges		
	03	State Highways			
	789	Special component plan for SC			
	Plan	STATE PLAN (ANNUAL PLA	N & XII TH PLAN)		
76.	SP005	Development of State Roads and Compensatory Entry Tax Fund (V	Bridges by West Bengal WBCETF) (WBETF) [PR]		
		O 1,00,00.00 R (-) 2,57.81	97,42.19	75,16.87	(-) 22,25.32
		R $(-)$ 2,57.81 \int			
		Withdrawal of fund of ₹ 2,57.81 providing additional fund under the intimated (July 2015).			
	5054	Capital Outlay on Roads and B	ridges		
	03	State Highways			
	796	Tribal Areas Sub-Plan			
	Plan	STATE PLAN (ANNUAL PLA	N & XII TH PLAN)		
77.	SP005	Development of State roads & Br Compensatory entry Tax fund (W			
		O 1,15,00.00 R (-) 17,30.35	97,69.65	75,20.03	(-) 22,49.62
		R $(-)$ 17,30.35 \int			
		Withdrawal of fund of ₹ 17,30.3: providing additional fund under t intimated (July 2015).			
	5054	Capital Outlay on Roads and B	ridges		
	03	State Highways			
	800	Other Expenditure			
	Plan	STATE PLAN (ANNUAL PLA	N & XII TH PLAN)		
78.	SP001	Development of State Roads (oth	er than BMS) [PR]		
		O 10,00.00 R (-) 6,99.86	3,00.14	1,57.41	(-) 1,42.73
		Reasons for withdrawal of fund b	y way of re-appropriation and f	inal saving have not	been specifically

intimated (July 2015).

(iv) Savings mentioned above was partly counter-balanced by excess as under:

Total grant Actual Excess (+)
Head expenditure Saving (-)
(₹ in lakh)

5054 Capital Outlay on Roads and Bridges

- 03 State Highways
- 789 Special component plan for SC

Plan STATE PLAN (ANNUAL PLAN & XII TH PLAN)

79. SP004 Development of State Roads and Bridges by West Bengal Compensatory Entry TaxyFund (WBCETF) (WBETF) [PR]

Augmentation of fund by supplementary provision in March 2015 was stated to be required for providing additional provision for development of State Roads and Bridges by WBCETF. Further augmentation of fund by way of re-appropriation was made for meeting up liabilities of ongoing projects under Core Plan Head. Reasons for final saving have not been intimated (July 2015)

5054 Capital Outlay on Roads and Bridges

- 03 State Highways
- 337 Road Works

Plan STATE PLAN (ANNUAL PLAN & XII TH PLAN)

80. SP011 Improvement of State Roads & Bridges

O	40,00.00	1,80,00.00	1,90,74.25	+10,74.25
S	1,40,00.00			

Augmentation of fund was stated to be required for Additional provision for Improvement of State Roads and Bridges. Reasons for final excess have not been intimated (July 2015).

Head		Total grant	Actual expenditure (₹ in lakh)	Excess (+) Saving (-)
5054	Capital Outlay on Roads and Br	idges		
04	District and Other Roads			
337	Road Works			
	STATE PLAN (ANNUAL PLAN Scheme under RIDF P.W. (Roads)			
	O 47,60.00 S 11,36.64	58,96.64	1,02,06.38	+43,09.74
5054	Augmentation of fund was stated (Roads). Reasons for final excess h	nave not been intimated (Ju		ne under RIDF
04	District and Other Roads			
789	Special component plan for SC			
	STATE PLAN (ANNUAL PLAN	& XII TH PLAN)		
82. SP003	Development of State Roads [PR] O 10,00.00 R 2,33.53	12,33.53	38,68.35	+26,34.82
796	Tribal Areas Sub-Plan			
	STATE PLAN (ANNUAL PLAN			
83. SP004	Development of State Roads Dis	strict Roads [PR]		
	$ \begin{array}{ccc} O & & 16,00.00 \\ R & & 3,99.82 \end{array} $	19,99.82	18,50.77	(-) 1,49.05

Reasons for enhancement of funds by way of the re-appropriation and final saving/excess in the above cases have not been intimated (July 2015).

Head	Total grant	Actual expenditure (₹ in lakh)	Excess (+) Saving (-)
5054	Capital Outlay on Roads and Bridges		
03	State Highways		
789	Special component plan for SC		
	STATE PLAN (ANNUAL PLAN & XII TH PLAN)		
84. SP003	Improvement of state Roads & Bridges [PW] O 7.50.00 7.50.00	12.05.60	15.45.60
706	,,,,,,,,,,,,,,,,,,,,,,,,,,,,,,,,,,,,,,,	12,95.60	+5,45.60
	Tribal Areas Sub-Plan		
	STATE PLAN (ANNUAL PLAN & XII TH PLAN) Improvement of State Roads & Bridges [PW]		
	O 7,50.00 7,50.00	13,64.18	+6,14.18
04	District and Other Roads		
337	Road Works		
Plan	STATE PLAN (ANNUAL PLAN & XII TH PLAN)		
86. SP003	Development of State Roads Rural Roads [PR]		
	O 26,00.00 26,00.00	36,07.06	+10,07.06
87. SP007	Scheme under RIDF P.W. Deptt.(RIDF)		
88. SP022	O 16,00.00 16,00.00 Widening and Strengthening of Roads in the Districts und (P W)	56,61.52 der BRGF	+40,61.52
	O 50,00.00 50,00.00	1,04,91.04	+54,91.04
789	Special component plan for SC		
	STATE PLAN (ANNUAL PLAN & XII TH PLAN) Scheme under RIDF (Roads)		
	O 18,20.00 18,20.00	38,79.38	+20,59.38
90. SP011	Scheme under RIDF (RIDF) [PW]		
91. SP015	O 11,20.00 11,20.00 Widening and Strengthening of Roads in the Districts und BRGF(P R)	19,81.78 der	+8,61.78
	O 45,00.00 45,00.00 Tribal Areas Sub-Plan STATE PLAN (ANNUAL PLAN & XII TH PLAN)	83,99.96	+38,99.96
92. SP003	Schemes under RIDF (Roads) [PR] O 4,20.00 4,20.00 Schemes under RIDF (RIDF) [PW]	9,56.30	+5,36.30
	O 4,80.00 4,80.00	15,25.37	+10,45.37
94. SP015	Widening and Strengthening of Roads in the Districts und	der	
	BRGF(P W) O 5,00.00 5,00.00	10,96.25	+5,96.25
	Reasons for excess in the above cases have not been intim	ated (July 2015).	

	Head	Total gran	t	Actual expenditure (₹ in lakh)	Excess (+) Saving (-)
	5054	Capital Outlay on Roads and Bridges			
	03	State Highways			
	799	Suspense			
	Plan	STATE PLAN (ANNUAL PLAN & XII TH PLAN	AN)		
95.	SP001	Development of State Roads [PR]			
				52,52.36	+52,52.36
	04	District and Other Roads			
	789	Special component plan for SC			
	Plan	STATE PLAN (ANNUAL PLAN & XII TH PLAN	AN)		
96.	SP010	West Bengal Corridor Development Project [PR]			
			••	12,30.10	+12,30.10

Reasons for incurring expenditure without budget provision in the above cases have not been intimated (July 2015).

(v) Suspense:

The expenditure under Capital (Voted) grant included ₹ 52,52.36 lakh under the head "Suspense". The head accommodates interim transaction for purchase and supply of materials for construction and maintenance works of the Public Works Department. The nature and accounting procedures of "Suspense" transactions have been explained in note (vi) under the Revenue (Voted) of Grant No. 32 – IRRIGATION AND WATERWAYS.

The transactions under the various sub-heads of "Suspense" are given below:

Major Head and Detailed Units		Opening Balance Debit (+) Credit(-)	Debit	Credit (₹in lakh)	Net Actuals	Closing Balance Debit (+) Credit(-)
5054	Capital Outlay on					
03	Roads and Bridges State Highway					
799	Suspense					
Plan	•					
SP001	Development of State Roa	ıds [PR]				
65	Cash Settlement Suspense	+2,03,82.30	+21,22.22	(-)28,42.28	(-)7,20.06	+1,96,62.24
75	Purchase	(-) 61,51.63	+0.00	+0.00	+0.00	(-)61,51.63
89	Stock	+4,14,67.03	+30,14.94	(-)28,91.82	+1,23.12	+4,15,90.15
90	Miscellaneous Works	+1,54,80.89	+1,15.20	(-)89.67	+25.53	+1,55,06.42
Total		+7,11,78.59	+52,52.36	(-)58,23.77	(-)5,71.41	+7,06,07.18

Capital (Charged)

- (i) The appropriation closed with a saving of ₹3.13 lakh (14.08 per cent of budget provision).
- (ii) No portion of the saving was surrendered by the department during the year.

235

Grant No. 26 HILL AFFAIRS (All Voted)

2001	jor Head Areas etariat-Economic Services	Total grant	Actual expenditure (₹ in thousand)	Excess (+) Saving (-)
Voted - Original Supplementa Amount surr the year (31	endered during	8,06,83,80	7,96,66,63	(-) 10,17,17 Nil
Notes and C Revenue (V				
	low 5 per cent of the total budge) Saving occurred mainly under:		Actual expenditure	Excess (+) Saving (-)
Head			(₹ in lakh)	····· B ()
2551	Hill Areas			
60	Other Hill Areas			
193	Assistance to Nagar Panchayats equivalent thereof	s/Notified Area Committees	or	
Non Plan				
1. 011	Hill Affairs Sector [HA]			
	O $13,68.86$ S $63,92.00$	77,60.86	77,60.85	(-) 0.01
Plan	STATE PLAN (ANNUAL PL	AN & XII TH PLAN)		
	Hill Affairs Sector other than H	,		
	O 90,80.00 S 9,08.00	99,88.00	68,10.00	(-) 31,78.00

Grant No. 26 HILL AFFAIRS

Head			Total grant	Actual expenditure (₹ in lakh)	Excess (+) Saving (-)
3. SP059	Infrastruct RIDF (RII		Hill Affairs Programmes under		
	O S	28,00.00 60,00.00	88,00.00	71,76.19	(-) 16,23.81
796	Tribal Are	as Sub-Plan			
Plan	STATE P	LAN (ANNUAL PLA	AN & XII TH PLAN)		
4. SP009	Hill Affair	rs Sector (State Share)	(HADP)		
	О	10.00 95.04	1,05.04	1,05.04	••
	S	95.04			
2551		re not been intimated (as under GTA. Reasons for final July 2015).	saving in the sub-ne	aus at 51. 1005. 1,
60	Other Hill	Areas			
193	Assistance equivalent		Notified Area Committees or		
Plan	STATE P	LAN (ANNUAL PLA	AN & XII TH PLAN)		
5. SP063	-		aland Territorial Administration		
	S	81,00.00	81,00.00	81,00.00	••
789	Special Co	omponent Plan for SC			
			AN & XII TH PLAN)		
6. SP013	_		aland Territorial Administration		
	S	19,50.00	19,50.00	19,50.00	••
	stated to be development	e required for clear	ses by way of supplementary pring the outstanding surrendere infrastructure under the area of Cas under GTA.	d amount of erstw	hile DGHC, for

Grant No. 26 HILL AFFAIRS

	Head			Total grant	Actual expenditure (₹ in lakh)	Excess (+) Saving (-)
	2551	Hill Ar	eas			
	60	Other I	Hill Areas			
	193		nce to Nagar Panchaya ent thereof	ts/Notified Area Committees or		
	Plan	STATE	E PLAN (ANNUAL PI	LAN & XII TH PLAN)		
7.	SP060		Central Assistance (Somme (Central Share) [I	C A) for Hill Areas Development HADP]		
		O	22,00.00	22,00.00	15,46.94	(-) 6,53.06
8.	SP061		Central Assistance (Somme (State Share) [HA	C A) for Hill Areas Development ADP]		
		O	3,00.00	3,00.00	1,71.88	(-) 1,28.12
	796	Tribal A	Areas Sub-Plan			
	Plan	STATE	E PLAN (ANNUAL PI	LAN & XII TH PLAN)		
9.	SP002	Hill Af	fairs Sector			
		O	12,00.00	12,00.00	9,45.35	(-) 2,54.65
			for saving in the abov heads during 2013-2014	e cases have not been intimated (J4.	uly 2015). Similar sa	aving occurred in
		(iii) Sav	ring mentioned above w	was partly counter-balanced by exce	ess mainly under :	
	Head			Total grant	Actual expenditure (₹ in lakh)	Excess (+) Saving (-)
	2551	Hill Ar	eas			
	60	Other I	Hill Areas			
	789	Special	Component Plan for S	C		
	Plan	STATE	E PLAN (ANNUAL PI	LAN & XII TH PLAN)		
10.			fairs Sector	,		
		O S	1,20.00 2,52.41	3,72.41	3,72.41	••

Augmentation of fund in the above sub head through supplementary provision obtained in March 2015 was stated to be required for clearing the outstanding surrendered amount of erstwhile DGHC, for development of socio-economic infrastructure under the area of GTA and implementation of different development schemes in hill areas under GTA.

Grant No. 26 HILL AFFAIRS

Head			Total grant	Actual expenditure (₹ in lakh)	Excess (+) Saving (-)	
2551	Hill Areas					
60	Other Hill A	1reas				
796	Tribal Areas	s Sub-Plan				
Plan	Plan STATE PLAN (ANNUAL PLAN & XII TH PLAN)					
11. SP010	11. SP010 Development of areas of Gorkhaland Territorial Administration					
	S	2,83.97	2,83.97	49,50.00	+46,66.03	

Creation of fund in the above sub head through supplementary provision obtained in March 2015 was stated to be required for clearing the outstanding surrendered amount of erstwhile DGHC, for development of socio-economic infrastructure under the area of GTA and implementation of different development schemes in hill areas under GTA. Reasons for final excess have not been intimated (July 2015).

2551 Hill Areas

- 60 Other Hill Areas
- 193 Assistance to Nagar Panchayats/Notified Area Committees or equivalent thereof

Non Plan

12. 024 Other Departmental Sector [HA]

O 3,95,09.74 3,95,09.74 3,96,67.42 +1,57.68

Reasons for excess have not been intimated (July 2015).

239

Section and Major Head		Total grant or appropriation	Actual expenditure (₹ in thousand)	Excess (+) Saving (-)			
REVE							
Major 2015	Head Elections						
2015	Interest Payments						
2049	Secretariat-General Services						
2052	Police						
2059	Public Works						
2070	Other Administrative Service	es					
2075	Miscellaneous General Service						
2216	Housing						
2235	Social Security and Welfare						
2250	Other Social Services						
2575	Other Special Areas Programmes						
3451	Secretariat-Economic Service	es					
3454	Census Surveys and Statistics	S					
Amo	1	46,78,12,34	47,38,75,74	+60,63,40 57,66,47			
Charg Orig Sup Am		4,42,24	2,38,74	(-) 2,03,50 Nil			
CAPIT	CAPITAL -						
Major	Head						
4055	Capital Outlay on Police						
4059	Capital Outlay on Public Wo	rks					
4216	Capital Outlay on Housing						
4250	Capital Outlay on Other Soci						
4575	Capital Outlay on other Spec	<u> </u>					
6004	Loans and Advances from the	e Central Government	t				

Section and Major Head	Total grant or appropriation	Actual expenditure (₹ in thousand)	Excess (+) Saving (-)
Voted - Original 4,39,43,19 Supplementary Amount surrendered during the year (31 March 2015)	4,39,43,19	2,41,76,08	(-) 1,97,67,11 Nil
Charged - Original 3,07,08 Supplementary 2,98 Amount surrendered during the year (31 March 2015)	3,10,06	1,69,80	(-) 1,40,26 Nil

Notes and Comments -

Revenue (Voted)

- (i) Expenditure exceeded the grant by ₹ 60,63.40 lakh (actual excess: ₹ 60,63,39,719); the excess requires regularisation.
- (ii) In view of excess in the grant, supplementary provision of ₹ 1,97,85.81 lakh obtained in March 2015 proved insufficient.
- (iii) In view of excess, surrender of ₹ 57,66.47 lakh proved injudicious.
- (iv) Excess occurred mainly under:

Head	Total grant	Actual expenditure (₹ in lakh)	Excess (+) Saving (-)
2015	Elections		
00			
105	Charges for conduct of elections to Parliament		
Non Plan			
1 001	Lok Sabha Election [CE]		

1.

Augmentation of fund by supplementary provision obtained in March 2015 was stated to be required for meeting the expenditure towards parliamentary election 2015. Reasons for surrender of fund and final excess have not been intimated (July 2015).

	Head	Total gran	nt Actual expenditu (₹ in lakh	• , ,
	2055	Police		
	00			
	109	District Police		
No	n Plan			
2.	001	West Bengal Police		
		O 21,41,74.89 S 25,66.38 21,70,94	24.50.01.05	2 00 06 54
		S 25,66.38 R 3,53.24 21,70,94	1.51 24,59,81.05	+2,88,86.54
)		
		Augmentation of fund by supplementary provis additional requirement of establishment charges an purpose. Reasons for enhancement of fund by wa intimated (July 2015).	nd also for expenditure on mo	tor vehicles for election
	2052	Secretariat-General Services		
	00			
	091	Attached Offices		
		STATE PLAN (ANNUAL PLAN & XII TH PL	AN)	
3.	SP001	Moderization of West Bengal Sectt. Library	20000	
	2055	O 10.00 10 Police	3,00.00	+2,90.00
	00			
	109	District Police		
No	n Plan			
4.	006	Directorate of Security [HP]		
		O 9,92.15 9,92	2.15 12,73.29	+2,81.14
5.	010	Commissionerate at Barrackpore [HP]		
		O 57,26.10 57,26	5.10 74,91.30	+17,65.20
	111	Railway Police		
No	n Plan			
6.	002	Railway Police-Howrah G.R.P.[HP]		
		O 45,98.54 45,98	3.54 48,16.89	+2,18.35
7.	004	Railway Police-Siliguri G.R.P.[HP]		
		O 13,42.32 13,42		
		Reasons for excess in the above sub-heads have r	not been intimated (July 2015	().

F	Iead	Total g	rant Actua expenditu (₹ in laki	re Saving (-)
	00	Police District Police		
Non 8.	Plan 008	Asansol Durgapur Police Commissionerate O 77,92.37 R (-) 4.50	7,87.87 81,78.4	1 +3,90.54
9.	009	Howrah Police Commissionerate O 78,25.25 R (-) 4.50	3,20.75 1,07,39.6	6 +29,18.91
10.	011	Commissionerate at Bidhannagar[HP] O 51,73.57 R (-) 1.24	1,72.33 54,56.9	2 +2,84.58
111 Railway Police Non Plan				
11.	005	Railway Police-Kharagpur G.R.P. O 17,89.45 R (-) 18.71	7,70.74 21,25.0	3 +3,54.29

Reasons for reduction of fund through re-appropriation/surrender and final excess in the above cases have not been intimated (July 2015).

(v) Excess mentioned above was partly off-set by saving mainly under :

]	Head		Total grant	Actual expenditure (₹ in lakh)	Excess (+) Saving (-)	
	2055	Police				
	00					
	101	Criminal Investigation ar	d Vigilance			
Non	Non Plan					
12.	001	•	epartment (Excluding Forensic Sc	cience Laboratory)		
		O 59,85.70				
		O 59,85.70 S 4,66.58 R (-) 93.28	63,59.00	55,40.95	(-) 8,18.04	
		R (-) 93.28				
13.	004	State Crime Records Bur	eau			
		O 1,61.84				
		O 1,61.84 S 4,66.67	6,26.21	1,34.44	(-) 4,91.77	
		R (-) 2.30				
	108	State Headquarters Police	·			
Non	Plan					
14.	001	Calcutta Police [HP]				

No

Augmentation of fund through supplementary provision obtained in March 2015 in the above cases was stated to be required for additional fund for establishment charges and also for expenditure on Motor vehicles for election purposes. Reasons for reduction of fund through re-appropriation / surrender and final saving in the cases have not been intimated (July 2015).

Head		Total grant	Actual expenditure (₹ in lakh)	Excess (+) Saving (-)
2055	Police		(v in iakii)	
00				
003	Education and Training			
Non Plan	C			
15. 002	District Police			
	O 9,31.92			
	S 1,79.62	11,11.54	10,29.56	(-) 81.98

Augmentation of fund through supplementary provision obtained in March 2015 was stated to be required for additional fund for establishment charges and also for expenditure on motor vehicles for election purposes. Reasons for final saving have not been intimated (July 2015).

2052 Secretariat-General Services

00

091 Attached Offices

Non Plan

16. 008 Agency Functions of Ministry of Home Affairs relating to Registration and Surveillance of Foreigner (Secretariat)

Reasons for enhancement of fund through re-appropriation/surrender and final saving have not been intimated (July 2015).

2055 Police

00

800 Other Expenditure

Plan STATE PLAN (ANNUAL PLAN & XII TH PLAN)

17. SP005 Renovation of Police lock-ups [HP]

Reasons for non-utilisation of entire budgeted fund have not been intimated (July 2015).

2015 Elections

00

102 Electoral Officers

Non Plan

18. 001 Election Establishment

Reasons for reduction of fund through re-appropriation/surrender and final excess have not been intimated (July 2015).

Head		Total grant	Actual expenditure (₹ in lakh)	Excess (+) Saving (-)
2055	Police			
00				
112	Harbour Police			
Non Plan				
19. 001	Port Police			
	O 32,67.86 R (-) 7,82.99	24,84.87	27,46.02	+2,61.16
113 Non Plan	Welfare of Police Personnel			
	Hospitals for State Headquarters' Po	olice [HP]		
20.	•	7,40.07	7,68.36	+28.29
	O 10,74.97 R (-) 3,34.90	,	,	
	Reasons for reduction of fund throu have not been intimated (July 2015)		nder and final excess in t	he above cases
2015	Elections			
00				
103	Preparation and Printing of Electors	al rolls		
Non Plan				
21. 001	Parliamentary/ Assembly Constitue	ency [CE]		
	O 57,20.00 R (-) 10,07.98	47,12.02	46,98.45	(-) 13.57
	Charges for conduct of election to S	State/Union Territory Legi	slature	
Non Plan	Assambly Flactions [CE]			
22. 001	Assembly Elections [CE] O 11,00.00	5 A9 OC	2.71.52	() 2 77 42
	R (-) 5,51.04	5,48.96	2,71.53	(-) 2,77.42

Head	Total grant		Actual expenditure (₹ in lakh)	Excess (+) Saving (-)
108	Issue of Photo Identity Cards to Vote	ers		
Non I	Plan			
23. 001	Photo Identity Cards [CE] O 19,78.35 R (-) 12,89.92	6,88.43	1,94.72	(-) 4,93.71
	Secretariat-General Services			
00	Secretariat			
Non Plan	Secretarial			
24. 001	Home Department [PL] O 24,35.30 R (-) 2.39	24,32.91	18,51.01	(-) 5,81.90
2055	D.F.			
00	Police			
001	Direction and Administration			
Non Plan				
25. 001	State Headquarters' Police O 49,92.43 R (-) 1,54.30	48,38.13	44,00.30	(-) 4,37.83
26. 002	District Police O 37,13.61 R (-) 44.41	36,69.20	31,73.49	(-) 4,95.71

F	Iead	Total s	e	Actual kpenditure ₹ in lakh)	Excess (+) Saving (-)
	104 n Pla i	Special Police			
27.	002	Raising of India Reserve Battalion (I.R.Battal	ion)		
		O 31,35.61 R (-) 1,60.55	9,75.06	5,61.33	(-) 24,13.73
		R (-) 1,60.55			
	108	State Headquarters Police			
Non	Plan				
28.	002	Public Vehicles Department (Service Depot)			
		O 8,06.87 R (-) 1,89.40	6,17.47	5,54.62	(-) 62.84
		R (-) 1,89.40 \int			
	109	District Police			
Non	Plan				
29.	013	Siliguri Police Commissionerate			
			7,20.75	53,28.67	(-) 3,92.08
		R (-) 4.54 J			
	111	Railway Police			
Non	Plan				
30.	003	Railway Police-Sealdah G.R.P.			
		· • • • • • • • • • • • • • • • • • • •	4,59.12	39,53.73	(-) 5,05.39
		R (-) 7.84			
	800	Other Expenditure			
Non	Plan				
31.	004	Additional Police Force for Enforcement Bran	nch		
		(2,67.23	25,88.27	(-) 6,78.96
		R (-) $1.00 \int$			
32.	005	Cost of Police Force etc. Employed for Cordo			
		O 9,06.65 R (-) 8.57	8,98.08	1,95.01	(-) 7,03.07
		R (-) 8.57			

Reasons for reduction of fund through re-appropriation/surrender and final saving in the above cases have not been intimated (July 2015).

	Head	Tota	ıl grant	Actual expenditure (₹ in lakh)	Excess (+) Saving (-)
	2055	Police			
	00				
	101	Criminal Investigation and Vigilance			
No	n Plan				
33.	002	Forensic Science Laboratory (including Jal	paiguri)		
		O 5,30.20	5,30.20	4,44.34	(-) 85.86
	108	State Headquarters Police			
No	n Plan				
34.	010	Agency Functions of Ministry of Home Aff Registration and Surveillance of Foreigners			() 2 20 57
		O 24,56.36	24,56.36	21,25.79	(-) 3,30.57
	109	District Police			
No	n Plan				
35.	004	Agency Function of Ministry of Home Affa Immigration Checkpost on International Bo			
		O 12,05.89	12,05.89	9,49.49	(-) 2,56.40
36.	005	Security related expenditure in Naxal affect			
		O 38,17.14	38,17.14	29,46.42	(-) 8,70.72
	113	Welfare of Police Personnel			
No	n Plan				
37.	002	Hospitals for District Police			
		O 9,50.86	9,50.86	7,49.05	(-) 2,01.81
	800	Other Expenditure			
	n Plan				
38.	009	Agency Functions of Ministry of External A Passport and Emigration[HP]			
2.0	010	O 11,55.64 Additional Police deployed for the perform	11,55.64	9,74.44	(-) 1,81.20
39.	010	of Ministry of Home Affairs for Registration Foreigners (HP)			
		O 11,05.22	11,05.22	6,76.35	(-) 4,28.87
40.	012	Development of Traffic in the area of West Jurisdiction			
		O 4,80.29	4,80.29	2,00.00	(-) 2,80.29
41.	014	Agency Functions of the Ministry of Home infiltration under MTF /PIF Scheme [HP]	•		
	Plan	O 3,58.48 STATE PLAN (ANNUAL PLAN & XII T	3,58.48 FH PLAN)	2,55.52	(-) 1,02.96
42		Construction /Renovation of Female Lock to	· · · · · · · · · · · · · · · · · · ·		
r2.		O 5,00.00	5,00.00	41.10	(-) 4,58.90

]	Head			Total grant	Actual expenditure (₹ in lakh)	Excess (+) Saving (-)
	2575	Other Special	Areas Programmes			
	60	Others				
	800	Other Expendi	ture			
			N (ANNUAL PLAN &	· · · · · · · · · · · · · · · · · · ·		
43.	SP009		Engineering Sector- C I Share) (BADP) [PL]	Creation of Source of Portable	2	
		O 13	,00.00	13,00.00	9,50.81	(-) 3,49.19
44.	SP011	Health & Fami	ily Welfare Sector (Ce	entral Share) (BADP) [PL]		
			7,00.00	7,00.00	2,79.00	(-) 4,21.00
45.	SP014			truction / Expansion of Scho	ols	
		O 18	3,50.00	18,50.00	4,58.80	(-) 13,91.20
		Reasons for sav	ring in the above cases	s have not been intimated (Ju	ly 2015).	
	2055	Police				
	00					
	102	Central Reser	ve Police			
	Plan					
46	. 001	Adjustment fo	or Deployment of Cen	tral Reserve Police Force [H	PJ	
		О	3,37.55	3,37.55	7.80	(-) 3,29.75
	2059	Public Work	s			
	01	Office Building	gs			
	051	Construction				
Noi	n Plan					
47.	018	Police - Other	rs [HP]			
		О	2,74.45	2,74.45	47.71	(-) 2,26.74
	2070 00	Other Admini	istrative Services			
	105	Special Comr	nission of Enquiry			
Noi	n Plan					
48.	040		radha Group of Comp	ission of Inquiry to look into vanies and other such financia		
		O	1,79.00	1,79.00	93.15	(-) 85.85

Head			Total grant	Actual expenditure (₹ in lakh)	Excess (+) Saving (-)
2575	Other Spo	ecial Areas Progran	nmes		
60	Others				
800	Other Exp	penditure			
Plar	STATE P	LAN (ANNUAL PL	AN & XII TH PLAN)		
49. SP008	3 Transport	Sector (Central Shar	re) (BADP) [PL]		
	О	1,60.00	1,60.00	30.00	(-) 1,30.00
50. SP013	General A in Border	Administration Sector Areas	Creation of Infrastructure Facilitie	es	
	О	13,50.00	13,50.00	36.99	(-) 13,13.01
3454	Census Su	urveys and Statistics	s		
01	Census				
800	Other Exp	penditure			
Non Plan					
51. 004	Honararia	Enumerators/Superv	visors		
	О	11,99.00	11,99.00	••	(-) 11,99.00
52. 003	Census Es	stablishment-2011 [C	E[
	O	1,48.75	1,48.75	45.24	(-) 1,03.51
02	Surveys a	and Statistics			
206	Unique Id	entification Scheme			
Plar	STATE P	LAN (ANNUAL PL	AN & XII TH PLAN)		
53. SP00	Incentive 13th Finar	for Unique Identificance Commission	tion under the recommendation of		() .
	O	34,18.00	34,18.00	••	(-) 34,18.00

Reasons for saving / non-utilisation of entire budgeted fund in the above cases have not been intimated (July 2015).

Revenue (Charged)

(i) The appropriation closed with a saving of $\mathcal{F}2,03.50$ lakh (46.02 per cent of budget provision).

(ii) Saving occurred mainly under:

Head		Total appropriation	Actual expenditure (₹ in lakh)	Excess (+) Saving (-)
2049	Interest Payments			
04	Interest on Loans and Adva			
104	Interest on Loans for Non-Plan Schemes (Charged)			
Non Plan				
54. 004	Interest on loans for modernisation of Police Force [HP]			
	O 4,35.24	4,35.24	2,38.74	(-) 1,96.50

Reasons for saving have not been intimated (July 2015).

Capital (Voted)

- (i) The grant closed with a saving of ₹ 1,97,67.11 lakh (44.98 per cent of the budget provision).
- (ii) No portion of saving of ₹ 1,97,67.11 was surrendered by the department during the year.
- (iii) Similar saving and non-surrender of funds was observed in the grant during the last four years as under :

	Savin	ıg	
Year	Amount (₹in lakh)	Percentage	
2013-2014	1,20,74.09	37.58	
2012-2013	54,96.45	19.58	
2011-2012	92,17.06	34.08	
2010-2011	27,88.90	20.55	

(iv) Saving occurred mainly under:

Head		Total grant	Actual expenditure (₹ in lakh)	Excess (+) Saving (-)
4055	Capital Outlay on Poli	ce		
00				
207	State Police			
Plan	STATE PLAN (ANNU	UAL PLAN & XII TH PLAN)		
55. SP009	(OCASPS) [HP]	tion of Police Force (Central Share)		
	O 38,75.00	12,55.75	7,94.32	(-) 4,61.43
	O 38,75.00 R (-) 26,19.25			
56. SP010	Schemes for Modernisa (OCASPS) [HP]	tion of Police Force (State Share)		
	O 29,60.00 R 4,66.56	34,26.56	17,79.19	(-) 16,47.38
	R 4,66.56	-,	,	() -,

Head			Total grant	Actual expenditure (₹ in lakh)	Excess (+) Saving (-)		
57. SP011		Policing the Megacity of Kolkata under Modernisation of Police Force (Central Share) (OCASPS) [HP]					
	O R	12,00.00 }	9,10.94	3,88.14	(-) 5,22.80		
	Reasons for enhancement/reduction of fund through re-appropriation/surrender and final saving in the above cases have not been intimated (July 2015).						
4055	Capital O	utlay on Police					
00							
207	State Polic	e					
Plan	STATE PLAN (ANNUAL PLAN & XII TH PLAN)						
58. SP008	Coastal Security Scheme for Management of other Border (Excluding Indo-Pak and Indo-Bangladesh Border) (100 per cent Central Assistance Grant)						
	О	7,00.00	7,00.00	2,00.49	(-) 4,99.51		
4059	4059 Capital Outlay on Public Works						
		Office Buildings					
051	Construction	Construction					
Plan	STATE PLAN (ANNUAL PLAN & XII TH PLAN)						
59. SP008	Police S	tate Head Quarters Po	lice				
	O	12,00.00	12,00.00	7,02.52	(-) 4,97.48		
60. SP009	Police D	vistrict Police					
	O	17,40.00	17,40.00	10,04.53	(-) 7,35.47		
61. SP064		Creation of Training School for West Bengal Police under the recommendation of 13th Finance Commission [HP]					
	O	15,00.00	15,00.00	8,00.16	(-) 6,99.84		

	Head			Total grant	Actual expenditure (₹ in lakh)	Excess (+) Saving (-)	
	4216	Capital O	utlay on Housing				
	01	Governmen	nt Residential Buildin	egs .			
	107	Police Hou	ising				
	Plan	STATE PI	LAN (ANNUAL PLA	AN & XII TH PLAN)			
62.	SP001		Schemes of the Police Housing - Construction of Residential Buildings in respect of ongoing projects				
		О	5,00.00	5,00.00	1,62.95	(-) 3,37.05	
	4250	Capital O	utlay on Other Socia	ll Services			
	00						
	800	Other Expe	enditure				
	Plan	STATE PI	LAN (ANNUAL PLA	AN & XII TH PLAN)			
63.	SP003	Construction	on of Morgues [HP]				
		О	5,00.00	5,00.00	1,03.02	(-) 3,96.98	
	4575	Capital Outlay on other Special Areas Programmes					
	60	Others					
	800	Other Expe	enditure				
	Plan	STATE PLAN (ANNUAL PLAN & XII TH PLAN)					
64.	SP005	Irrigation a	and Flood Control Sec	ctor (Central Share)			
		O	5,00.00	5,00.00	2,40.00	(-) 2,60.00	
65.	SP009	Jetty (Cent	tral Share)	engthening of Road, Bridge, Culv			
	CD014	O A omioultum	70,00.00	70,00.00	49,05.61	(-) 20,94.39	
66.	SP014	Share)	e Sector- Construction	n of Market Complex (Central			
		O	8,00.00	8,00.00	2,81.50	(-) 5,18.50	
67.	SP024			eture in Border Areas under the e Commission(13th FC) [DP]			
		О	45,00.00	45,00.00	37,85.42	(-) 7,14.58	
		Reasons for saving in the above cases have not been intimated (July 2015).					

Head		Total grant	Actual expenditure (₹ in lakh)	Excess (+) Saving (-)	
4055 00	Capital Outlay on Police		(CIII IAKII)		
207	State Police				
Plan	STATE PLAN (ANNUAL PLAN & X	XII TH PLAN)			
68. SP007	Construction work under special Infras	structure Scheme [HP]			
	O 1,50.00	1,50.00	24.38	(-) 1,25.62	
	Reasons for saving have not been intin	mated (July 2015)			
69. SP013	Forensic Science Laboratory under Modernisation of Police Force (central Share) (OCASPS) [HP]				
	O 4,00.00 R (-) 2,50.00	1,50.00		(-) 1,50.00	
	R $(-) 2,50.00$	1,50.00	••	(-) 1,30.00	
70. SP014					
	O 3,60.00 R (-) 2,89.14	70.06		70.06	
	R (-) 2,89.14	70.86	••	70.86	
4055	Reasons for reduction of fund by wa funds in the above cases have not been Capital Outlay on Police		aving / non-utilisation	of the residual	
789	Special Component Plan for Schedule	Castes			
Plan	STATE PLAN (ANNUAL PLAN &	XII TH PLAN)			
71. SP001	Schemes for Modernisation of Police I	Force (Central Share) (OC	CASPS) [HP]		
	O 6,73.00				
	O 6,73.00 R (-) 6,73.00	••	••	••	
4055	Capital Outlay on Police				
<i>00</i> 796	Tribal Area Sub-Plan				
Plan	STATE PLAN (ANNUAL PLAN &	XII TH			
72. SP001	Schemes for Modernisation of Police F	orce (central Share) (OCA	ASPS) [HP]		
	O 2,94.00 R (-) 2,94.00	<u></u>			
	R $(-)$ 2,94.00				
	Reasons for withdrawal of entire fund	by way re-appropriation	in the above cases ha	ive not been	

intimated (July 2015.)

Head			Total grant	Actual expenditure (₹ in lakh)	Excess (+) Saving (-)
4059	Capital Ou	utlay on Public Work	s	(\ m lakn)	
01	Office Build	dings			
051	Construction	on			
		LAN (ANNUAL PLA	· · · · · · · · · · · · · · · · · · ·		
73. SP063	-	Police Training School dation of 13th Finance	ol for Kolkata Police under the e Commission		
	O	30,00.00	30,00.00	••	(-) 30,00.00
4216	Capital O	outlay on Housing			
01	Governme	ent Residential Building	gs		
107	Police Ho	using			
Plan	STATE P	LAN (ANNUAL PLA	AN & XII TH PLAN)		
74. SP003	Construction of Police Housing for West Bengal Police under the recommendation of the 13th F.C (13 FC) [HP]				
	O	8,25.00	8,25.00	••	(-) 8,25.00
75. SP004	Construction of Police Housing for Kolkata Police under the recommendation of the 13th F.C (13 FC) [HP]				
	O	10,00.00	10,00.00	••	(-) 10,00.00
	Capital Ou	ıtlay on other Special	Areas Programmes		
800	Other Expe	enditure			
Plan	STATE PLAN (ANNUAL PLAN & XII TH PLAN)				
76. SP007	P.W.(Road	s) Sector (Central Shar			
	O	60,00.00	60,00.00	••	(-) 60,00.00
	Reasons for non-utilisation of entire budgeted fund in the above cases have not been intimated (July 2015).				een intimated

(v) Saving mentioned above was partly counter-balanced by excess mainly under:

Head Actual Excess (+) **Total grant** Saving (-) expenditure (₹ in lakh) 4055 Capital Outlay on Police 00 190 Investment in Public Sector and other Undertakings Plan STATE PLAN (ANNUAL PLAN & XII TH PLAN) 77. SP002 Share Capital Contribution to the West Bengal State Police Housing Corporation Limited 5,07.96 +5,07.96 Reasons for incurring expenditure without budget provision have not been intimated (July 2015). 4055 Capital Outlay on Police 00 207 State Police Plan STATE PLAN (ANNUAL PLAN & XII TH PLAN) 78. SP003 Civil Construction Work at Regional Forensic Science Laboratory, jalpaiguri and Forensic science Laboratory Head Quarters [HP] 5.39.14 5.39.14 R 5,39.14 Reasons for creation of fund by way of re-appropriation based on actual expenditure have not been intimated (July 2015). 4055 Capital Outlay on Police 00 207 State Police Plan STATE PLAN (ANNUAL PLAN & XII TH PLAN) 79. SP001 Construction of different Police Stations etc. under the scheme of Modernisation of Police Force 21,80.00 O 55,75.00 48,41.61 (-)7,33.39R Reasons for enhancement of fund through re-appropriation/surrender and final saving have not been intimated (July 2015). 4575 Capital Outlay on other Special Areas Programmes 60 Others 800 Other Expenditure Plan STATE PLAN (ANNUAL PLAN & XII TH PLAN) 80. SP004 Social Welfare Sector (Central Share) O 10,00.00 10,00.00 20,20.51 +10,20.5181. SP010 Power Sector- Creation of Energy Services (Central Share) (BADP) [PL] ()1,32.00 1,32.00 2,13.00 +81.00

Reasons for excess in the above sub-heads have not been intimated (July 2015).

Capital (Charged)

- (i) The appropriation closed with a saving of ₹1,40.26 lakh. (45.24 per cent of budget provision).
- (ii) No portion of saving of ₹1,40.26 lakh was surrendered by the department during the year.
- (iii) Saving occurred mainly under:

Head	Total	Actual	Excess (+)
	appropriation	expenditure	Saving (-)
		(₹ in lakh)	

6004 Loans and Advances from the Central Government

01 Non-Plan Loans

800 Other Loans

Non Plan

82. 006 Loans for other Administrative Services :Modernisation of Police Force [HP]

O 3,07.08 1,66.82 (-) 1,40.26

Reasons for saving have not been intimated (July 2015).

258

Section and Major Head	Total grant or appropriation	Actual expenditure (₹ in thousand)	Excess (+) Saving (-)
REVENUE -			
Major Head			
2049 Interest Payments			
2216 Housing			
2251 Secretariat-Social Services			
2852 Industries			
2032			
Voted - Original 1,23,38,92 Supplementary Amount surrendered during the year (31 March 2015)	1,23,38,92	85,86,93	(-) 37,51,99 Nil
Charged -			
Original 1,26,00	1,26,00	60,54	(-) 65,46
Supplementary J Amount surrendered during the year (31 March 2015)			Nil
CAPITAL -			
Major Head			
4210 Capital Outlay on Medical ar	nd Public Health		
4216 Capital Outlay on Housing			
5452 Capital Outlay on Tourism			
6003 Internal Debt of the State Go	vernment		
Voted -			
Original 6,93,40,12	6,93,40,12	6,48,15,57	(-) 45,24,55
Supplementary Amount surrendered during the year (31 March 2015)			Nil
Charged -			
Original 3,00,00	3,00,00	2,33,79	(-) 66,21
Supplementary			λ7:1
Amount surrendered during the year (31 March 2015)			Nil

Notes and Comments -

Revenue (Voted)

(i) The grant closed with a saving of ₹ 37,51.99 lakh (30.41 per cent of budget provision). No portion of saving was surrendered by the department during the year.

Savings

Percentage

35.91

27.28

23.42

Amount

(₹in lakh)

44,76.83

30,33.71

23,98.39

(ii) Similar saving occurred in the grant during the last four years as under :

Year

2013-2014

2012-2013

2011-2012

			2010-2	2011	9,01.90	0.44
		(''') G			-,	
		(111) Saving (occurred mainly under:			
	Head			Total grant	Actual expenditui	Excess (+) re Saving (-)
	2216	II			(₹ in lakh	
		Housing	t Dosidontial Duildings			
	01		t Residential Buildings			
N.T.		Other Hous	ing			
	n Plan	G				
1.	009	Suspense	26.21	26.21	() 42 77	7 () 90 09
		O Minus ava	36.31	36.31	(-) 43.77 spense transactions of Pul	**
		Minus exp	enditure in the sub-nead	is auributed to sus	spense transactions of Put	one works.
	2216	Housing				
	01	Governmen	t Residential Buildings			
	700	Other Hous	ing			
No	n Plan					
2.	002	Governmen	t Housing Scheme [HO]]		
		O	3,89.68	3,89.68	1,06.94	(-) 2,82.74
3.	005	Estate Mana	agement Estate Director	ate		
		O	47,51.78	47,51.78	35,69.19	(-) 11,82.59
	80	General				
	001	Direction as	nd Administration			
No	n Plan					
4.	001	Housing Di	rectorate			
		O	42,35.89	42,35.89	29,93.67	(-) 12,42.22
	800	Other Expe	nditure			
	Plan	STATE PL	AN (ANNUAL PLAN	& XII TH PLAN)	
5.	SP001	Work Charg	ged Establishment			
		0	5,00.00	5,00.00	3,15.33	(-) 1,84.67
				260		

	Head			Total grant	Actual expenditure (₹ in lakh)	Excess (+) Saving (-)
	2251	Secretariat-	Social Services			
	00					
	090	Secretariat				
No	n Plan					
6.	014	Department	of Housing [HO]			
		O	5,35.35	5,35.35	3,81.54	(-) 1,53.81
	2852	Industries				
	08	Consumer In	ndustries			
	600	Others				
No	n Plan					
7.	002	Developmer Production	nt and Administration (i) I	Directorate of Brick		
		O	4,12.30	4,12.30	2,68.89	(-) 1,43.41
8.	004	Operation a	nd Maintenance			
		О	8,00.53	8,00.53	5,83.90	(-) 2,16.63
	Plan	STATE PLA	AN (ANNUAL PLAN &	XII TH PLAN)		
9.	SP001	Improvemen	nt and Expansion of Mecha	anised Brick Factory at Palta	a	
		O	1,50.00	1,50.00	36.99	(-) 1,13.01

Reasons for saving in the above cases have not been intimated (July 2015).

Revenue (Charged)

- (i) Out of total saving of $\ref{65.46}$ lakh (51.95 per cent of budget provision) in the appropriation, the department surrendered nothing during the year.
- (ii) Similar saving occurred in the appropriation during the last five years as under :

Saving			
Amount (₹in lakh)	Percentage		
94.57	69.54		
7.73	24.73		
64.59	25.33		
68.99	21.55		
1,27.62	30.02		
	Amount (₹in lakh) 94.57 7.73 64.59 68.99		

(iii) Saving occurred mainly under:

He	ead			Total appropriation	Actual expenditure (₹ in lakh)	Excess (+) Saving (-)
2	049	Interest Payn	nents			
	01	Interest on In	ternal Debt			
,	200	Interest on Ot	her Internal Debts (C	Charged)		
Non P	lan					
10.	004	Other Items of India [HO]		rom Life Insurance Corporation		
		O	80.00	80.00	33.28	(-) 46.72
11.	005	Other Items Corporation o		om the General Insurance		
		0	46.00	46.00	27.26	(-) 18.74

Reasons for saving in the above cases have not been intimated (July 2015).

Capital (Voted)

- (i) No portion of saving of $\ref{45,24.55}$ lakh (6.53 per cent of budget provision) was surrendered by the department during the year.
- (ii) Similar saving occurred in the grant during the last five years as under:

Saving

Year	Amount (₹in lakh)	Percentage
2013-2014	1,01,91.13	15.27
2012-2013	2,58,33.49	40.27
2011-2012	4,81,38.55	81.10
2010-2011	4,59,45.73	80.37
2009-2010	4,56,80.25	87.65

(iii) Saving occurred mainly under:


Head			Total grant	Actual expenditure	Excess (+) Saving (-)
4216	Capital Out	tlay on Housing		(₹ in lakh)	
02	Urban Hous	sing			
103	Housing Sch Community		lly Weaker Sections of the		
Plan	STATE PLA	AN (ANNUAL PLA	AN & XII TH PLAN)		
12. SP001	Housing Sch Community		ally Weaker Sections of the		
	O	6,50.00	6,50.00	5,40.78	(-) 1,09.22
104	Middle Inco	me Group Housing	Scheme		
Plan	STATE PLA	AN (ANNUAL PLA	AN & XII TH PLAN)		
13. SP001	Construction Schemes	n of Houses under M	liddle Income Group Housing		
	O	2,00.00	2,00.00	68.43	(-) 1,31.57
			262		

	Head			Total grant	Actual expenditure (₹ in lakh)	Excess (+) Saving (-)
	103	5 Rental H	Iousing Scheme			
	Plan	STATE I	PLAN (ANNUAL PLA	N & XII TH PLAN)		
14.	SP001		ion of Houses under Re ent Employees	ental Housing schemes for State		
		O	8,00.00	8,00.00	6,74.27	(-) 1,25.73
15.	SP002	Rental Ho	using Scheme for Work	ing Women-One room Apartme	ent	
		O	2,00.00	2,00.00	68.45	(-) 1,31.55
	106	Low Incom	ne Group Housing Scho	eme		
	Plan	STATE PI	LAN (ANNUAL PLAN	N & XII TH PLAN)		
16.	SP001	Construction Schemes	on of Houses under Lov	w Income Group Housing		
		O	2,00.00	2,00.00	93.05	(-) 1,06.95
	800	Other Exp	enditure			
	Plan	STATE PI	LAN (ANNUAL PLAN	N & XII TH PLAN)		
17.	SP003		ative Improvement (a) Complex for Field Of	Construction of Office-cum ficers		
		O	5,00.00	5,00.00	3,72.22	(-) 1,27.78
18.	SP006	(d) Replac	ement and Renovation	of Existing Housing Estates		
		O	40,00.00	40,00.00	29,11.82	(-) 10,88.18
	03	Rural Hou	sing			
	103	Housing S Communit		y Weaker Sections of the		
	Plan	STATE PI	LAN (ANNUAL PLAN	N & XII TH PLAN)		
19.	SP001	Housing S Communit		y Weaker Sections of the		
		0	5,02,00.00	5,02,00.00	4,98,58.55	(-) 3,41.45
	5452	Capital O	utlay on Tourism			
	01	Tourist Inf	rastructure			
	102	Tourist Ac	commodation			
	Plan	STATE PI	LAN (ANNUAL PLAN	N & XII TH PLAN)		
20.	SP001	Constructi	on of Motel			
		O	30,00.00	30,00.00	10,62.68	(-) 19,37.32
]	Reasons for	saving in the above ca	ses have not been intimated (Jul	ly 2015).	

Capital (Charged)

- (i) No portion of saving of $\ref{66.21}$ lakh (22.07 per cent of budget provision) in the appropriation was surrendered by the department during the year.
- (ii) Similar saving of $\stackrel{?}{\sim}$ 33.17 lakh (8.23 per cent of budget provision) was noticed in the appropriation during 2013-2014.

(iii) Saving occurred mainly under:



Withdrawal of fund of ₹ 14.44 lakh from the sub-head was stated to be made by way of reappropriation for providing additional fund in the sub-head at Sl No. 22 to meet up the repayment of GIC Loan. Reasons for final saving have not been intimated (July 2015).

(iv) Excess occurred mainly under:

Head	Total appropriation	Actual expenditure (₹ in lakh)	Excess (+) Saving (-)
6003	Internal Debt of the State Government		
00			
104	Loans from General Insurance Corporation of India		
Non Plan			
22. 002	Loans from General Insurance Corporation of India [HO]		
	O 50.00		

Enhancement of fund of $\ref{14.44}$ lakh was stated to be made by way of re-appropriation from the sub-head at Sl. No. 21 above for the purpose of providing additional fund in the sub-head to meet up the repayment of GIC Loan.

64.44

64.44

264

Grant No. 29 INDUSTRIAL RECONSTRUCTION (All Voted)

Section and Major Head	Total grant	Actual expenditure (₹ in thousand)	Excess (+) Saving (-)
REVENUE -			
Major Head 2852 Industries 3451 Secretariat-Econom	ic Services		
Voted - Original Supplementary Amount surrendered during the year (31 March 2015)	4,47,82 } 4,	47,82 1,68,5	(-) 2,79,23 2,88,78

CAPITAL -

Major Head

4858 Capital Outlay on Engineering Industries

4860 Capital Outlay on Consumer Industries

4875 Capital Outlay on Other Industries

4885 Other Capital Outlay on Industries and Minerals

6858 Loans for Engineering Industries

6860 Loans for Consumer Industries

Voted -

Original	4,00,00	4,25,00	••	(-) 4,25,00
Supplementary	25,00			.,,,,
Amount surrendered during				4,00,00
the year (31 March 2015)				, ,

Notes and Comments -

Revenue (Voted)

- (i) The grant closed with a saving of ₹2,79.23 lakh (62.35 per cent of budget provision).
- (ii) Out of overall saving of ₹ 2,79.23 lakh in the grant the department surrendered an amount of ₹ 2,88.78 lakh.
- (iii) Similar saving of $\stackrel{?}{\stackrel{?}{?}}$ 2,47.13 lakh (59.73 per cent of budget provision) occurred in the grant during 2013-2014.

(iv) Saving occurred mainly under:

	Total grant	Actual expenditure (₹ in lakh)	Excess (+) Saving (-)
Industries			
Engineering Industries			
Direction and Administration			
STATE PLAN (ANNUAL PLAN &	XII TH PLAN)		
Restructuring of the Industrial Recons	struction Deptt.		
O 2,00.00 R (-) 1 99 99	0.02	0.02	
	Restructuring of the Industrial Recond	Industries Engineering Industries Direction and Administration STATE PLAN (ANNUAL PLAN & XII TH PLAN) Restructuring of the Industrial Reconstruction Deptt.	expenditure (₹ in lakh) Industries Engineering Industries Direction and Administration STATE PLAN (ANNUAL PLAN & XII TH PLAN) Restructuring of the Industrial Reconstruction Deptt.

No specific reasons for surrender of fund based on actual expenditure have been intimated (July 2015)

3451 Secretariat-Economic Services

00

090 Secretariat

Non Plan

2. 015 Department of Industrial Reconstruction [IR]

No specific reasons for surrender of fund of $\stackrel{?}{\stackrel{\checkmark}{=}}$ 65.13 lakh and final excess have been intimated (July 2015).

2852 Industries

06 Engineering Industries

001 Direction and Administration

Non Plan

3. 002 Commissioner of Payments

O 23.56 R
$$\cdot \cdot \cdot$$

Reasons for surrender of the entire fund have not been intimated (July 2015).

Capital (Voted)

- (i) In view of non-utilisation of original budget provision of ₹ 4,00.00 lakh, further supplementary provision of ₹ 25.00 lakh proved to be unjustified.
- (ii) Out of saving of ₹4,25.00 lakh in the grant, the department surrendered ₹4,00.00 lakh during the year.
- (iii) Similar saving and non-utilisation of entire funds was observed in the grant during the last five years as under:

Year	Total Provision	Expenditure	Saving	Percentage
	(₹ ir	ı lakh)		
2013-2014	9,15.00	Nil	9,15.00	100.00
2012-2013	7,50.00	Nil	7,50.00	100.00
2011-2012	7,40.00	Nil	7,40.00	100.00
2010-2011	11,50.00	2,29.63	9,20.37	80.03
2009-2010	11,50.00	1,55.97	9,94.03	86.44

(iv) Saving occurred mainly under:

Head	Total grant	Actual	Excess (+)
		expenditure	Saving (-)
		(₹ in lakh)	

6860 Loans for Consumer Industries

- 60 Others
- 190 Loans to Public Sector and other Undertakings

Plan STATE PLAN (ANNUAL PLAN & XII TH PLAN)

4. SP006 New Incentive Schemes for Loan Assistance to the Entrepreneurs for opening the closed industries

Augmentation of fund by Supplementary grants in March 2015 was stated to be required for new incentive scheme of loan assistance to the entrepreneurs for opening the closed industries. Reasons for surrender of fund of $\stackrel{?}{\sim}$ 20.00 lakh and non-utilisation of the residual fund have not been intimated (July 2015).

4858 Capital Outlay on Engineering Industries

- 60 Others
- 190 Investments in Public Sector and Other Undertakings

Plan STATE PLAN (ANNUAL PLAN & XII TH PLAN)

5. SP001 Revival of closed and Sick Industrial Units [IR]

O 90.00 R (-) 90.00

Head	Total grant	Actual expenditure (₹ in lakh)	Excess (+) Saving (-)
4860	Capital Outlay on Consumer Industries		
60	Others		
600	Others		
Plan	STATE PLAN (ANNUAL PLAN & XII TH PLAN)		
6. SP001	Revival of Closed and Sick Industrial Units		
	O 90.00 R (-) 90.00	••	
	R (-) 90.00		
4875	Capital Outlay on Other Industries		
60	Other Industries		
190	Investments in Public Sector and Other Undertakings		
Plan	STATE PLAN (ANNUAL PLAN & XII TH PLAN)		
7. SP006	Acquisition of Industries		
	O 25.00 R (-) 25.00	••	••
	R $(-)$ 25.00 \int		
4885	Other Capital Outlay on Industries and Minerals		
60	Others		
800	Other Expenditure		
Plan	STATE PLAN (ANNUAL PLAN & XII TH PLAN)		
8. SP011	Industrial Reconstruction Corporation [IR]		
	O 1,20.00 }	••	••
	R $(-)$ 1,20.00		

Head		Total grant	Actual expenditure (₹ in lakh)	Excess (+) Saving (-)
6858	Loans for Engineering Industries			
60	Other Engineering Industries			
190	Loans to Public Sector and Other Un	idertakings		
Plan	STATE PLAN (ANNUAL PLAN &	& XII TH PLAN)		
9. SP004	New Incentive Scheme of Loan Assistopening the Closed Industries	stance to the Entrepreneu	urs for	
	O 55.00	••	••	••
	R (-) 55.00			

No specific reason for surrender of entire fund in the above cases have been intimated (July 2015).

269

Grant No. 30 INFORMATION AND CULTURAL AFFAIRS (All Voted)

Section and Major Head		Total grant	Actual expenditure (₹ in thousand)	Excess (+) Saving (-)
REVE	NUE -			
Major	Head			
2059	Public Works			
2202	General Education			
2205	Art and Culture			
2220	Information and Publicity			
2235	Social Security and Welfare			
2250	Other Social Services			
2251	Secretariat-Social Services			
2551	Hill Areas			
Voted Orig		2.66.02.95	2.05.29.65	() 60 74 20
•	$ \begin{array}{ccc} \text{cinal} & 2,29,62,23 \\ \text{blementary} & 36,40,62 \end{array} $	2,66,02,85	2,05,28,65	(-) 60,74,20
Amo	ount surrendered during year (31 March 2015)			46,71,95

CAPITAL -

Major Head

- 4059 Capital Outlay on Public Works
- 4202 Capital Outlay on Education, Sports, Art and Culture
- 4220 Capital Outlay on Information and Publicity
- 6220 Loans for Information and Publicity
- 6875 Loans for other Industries

Voted -

Original	59,19,64			
Supplementary	32,29,46	91,49,10	25,05,90	(-) 66,43,20
Amount surrendered during the year (31 March 2015)				27,98,18

Notes and Comments -

Revenue (Voted)

- (i) In view of saving of ₹ 60,74.20 lakh (22.83 per cent of total budget provision) in the grant, supplementary provision of ₹ 36,40.62 lakh proved unnecessary.
- (ii) Out of saving of $\stackrel{?}{\stackrel{?}{\stackrel{?}{$\sim}}}$ 60,74.20 lakh in the grant, an amount of $\stackrel{?}{\stackrel{?}{\stackrel{?}{$\sim}}}$ 46.71.95 lakh was surrendered by the department during the year.
- $\mbox{(iii)}$ Similar persistent saving occurred in the grant during the last three years as under :

	Savin	ıg
Year	Amount	Percentage
	(₹in lakh)	
2013-2014	96,67.75	44.39
2012-2013	66,47.68	35.61
2011-2012	63,17.39	42.19

(iv) Saving occurred mainly under:

	Total grant	Actual	Excess (+)
Head		expenditure	Saving (-)
		(₹ in lakh)	

2220 Information and Publicity

01 Films

800 Other Expenditure

Plan STATE PLAN (ANNUAL PLAN & XII TH PLAN)

1. SP003 Film Festivals

$$\begin{array}{ccc}
O & 2,65.00 \\
S & 22,00.00 \\
R & (-) 2,65.00
\end{array}$$

$$\begin{array}{cccc}
22,00.00 & 6,93.00 & (-) 15,07.00 \\
\end{array}$$

Additional provision by supplementary grant in March 2015 was stated to be required for Film Festivals. Reasons for further reduction of fund by way of re-appropriation/surrender and final saving have not been intimated (July 2015).

2205 Art and Culture

00

107 Museums

Plan STATE PLAN (ANNUAL PLAN & XII TH PLAN)

2. SP002 State Archaeological Museum

$$\begin{array}{ccc}
O & 1,00.00 \\
S & 2,50.00 \\
R & (-) 33.52
\end{array}$$
3,16.48
44.56
(-) 2,71.92

800 Other Expenditure

Plan STATE PLAN (ANNUAL PLAN & XII TH PLAN)

3. SP006 Financial Assistance to cultural institutions for promotion of drama, music and other cultural activities

$$\begin{array}{ccc}
O & & 1,10.00 \\
S & & 90.00 \\
R & & (-)1,06.45
\end{array}$$

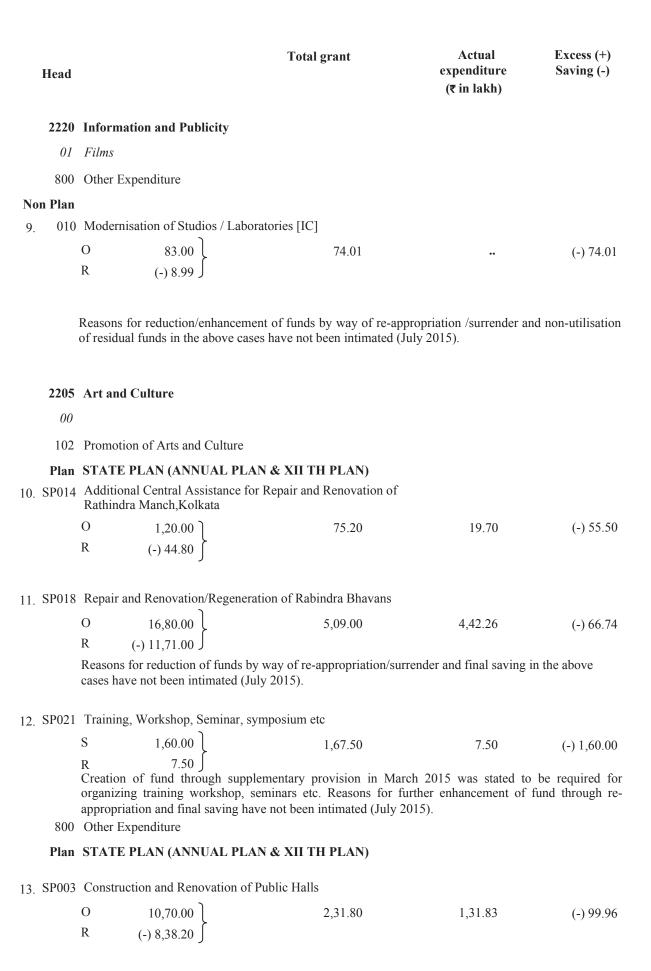
$$\begin{array}{cccc}
93.55 & & 3.55 & & (-)90.00 \\
\end{array}$$

4. SP050 Rajya Charukala Parsad

O 50.00
S 60.00
R (-) 30.79
$$79.21$$
 21.30 (-) 57.91

Augmentation of fund by supplementary provision in March 2015 was made for providing additional provision under the sub-head. Reasons for further reduction of fund and final saving have not been intimated (July 2015).

	Head	7	Cotal grant	Actual expenditure (₹ in lakh)	Excess (+) Saving (-)
	2205	Art and Culture			
5.	Plan	Other Expenditure STATE PLAN (ANNUAL PLAN & XII THE Lok Prasar Prakalpa S 2,55.49	H PLAN) 2,55.49		(-) 2,55.49
		Creation of fund by supplementary provision remuneration of folk artists under Lok Prasar fund have not been intimated (July 2015).	in March 2015 was st		or payment of
	2205	Art and Culture			
		Promotion of Arts and Culture			
		STATE PLAN (ANNUAL PLAN & XII TI			
6.	SP019	Repair and Renovation of Rathindra Mancha O 1,20.00 R 1,22.05	, Kolkata (State Share) 2,42.05		(-) 2,42.05
7.	Plan	Archaeology STATE PLAN (ANNUAL PLAN & XII TI Grants-in-aid to West Bengal Heritage Comm O 3,32.60 R (-) 2,94.34	, and the second		(-) 38.26
8.	Plan	Other Expenditure STATE PLAN (ANNUAL PLAN & XII TO Construction and Development of Rabindra CO 9,00.00 R (-) 2,49.91			(-) 6,50.09



Head		Total grant	Actual expenditure (₹ in lakh)	Excess (+) Saving (-)
14 SP007	Award(for drama, music etc.,)			
14. 51 007		53.53	68.77	+15.23
	O 3,00.00 R (-) 2,46.47			10.20
	•			
15. SP049	Jatra Academy			
	O 3,30.00	58.81	24.39	(-) 34.41
	O 3,30.00 R (-) 2,71.19			
2220	Information and Publicity			
01	•			
800	Other Expenditure			
Plan	STATE PLAN (ANNUAL PLAN &	XII TH PLAN)		
16. SP002	Modernisation of Studios/Laboratories	S		
	O 9,00.00 R (-) 5,93.59	3,06.41	1,96.54	(-) 1,09.87
	R (-) 5,93.59			
60	Others			
101	E ,			
Non Plan		m aaa		
17. 001	Advertising, Sales and Publicity Exper		16,93.05	() 451.05
	O 33,23.27 R (-) 11,78.26	21,45.01	10,93.03	(-) 4,51.95
	, , ,			
102	Information Centres			
Non Plan				
	Offices at Head Quarters			
		15,78.17	12,91.70	(-) 2,86.47
	O 17,17.34 R (-) 1,39.17			
19. 002	2 District and Sub-Division Offices			
	O 25,85.40 R (-) 9,46.30	16,39.10	17,98.36	+1,59.27
	R $(-)$ 9,46.30			

1	Head	Total grant	Actual expenditure	Excess (+) Saving (-)
	106	Field Publicity	(₹ in lakh)	
Non	Plan	ricid rubileity		
20.		Appointment of Field Workers at Block Level Information Centr	res [[C]	
20.	002			
		O 2,85.67 R $(-)$ 2,33.46 $\}$ 52.21	1,05.40	+53.19
		Secretariat-Social Services		
	00			
	090	Secretariat		
Non	Plan			
21.	012	Information and Cultural Affairs Department		
		O 7,00.27 R $(-) 2.36$ $(-) 2.36$	5,99.54	(-) 98.37
		Reasons for reduction of funds by way of re-appropriation/sur above cases have not been intimated (July 2015).	render and final savii	ng/excess in the
	2205	Art and Culture		
	00			
	800	Other Expenditure		
	Plan	STATE PLAN (ANNUAL PLAN & XII TH PLAN)		
22. 5		Setting up of a Cultural Complex at Rawdon Square		
		O 5,00.00 R (-) 5,00.00		

Reasons for surrender of entire fund have not been intimated (July 2015).

(iv) Excess occurred mainly under:

Head		Total grant	Actual expenditure (₹ in lakh)	Excess (+) Saving (-)
2220	Information and Publicity			
60	Others			
106	Field Publicity			
Plan	STATE PLAN (ANNUAL PI	LAN & XII TH PLAN)		
. SP011	Implementation of Awareness	Raising Action Plan [IC]		
	O 86.40)			
	S 65.06 }	7,37.59	9,76.94	+2,39.35
	R 5,86.13	•	•	,

Additional provision by supplementary in March 2015 was stated to be required for implementation of Awareness Raising Action Plan (ARAP). Reasons for further augmentation of fund by way of reappropriation and final excess have not been intimated (July 2015).

2205 Art and Culture

00

23.

800 Other Expenditure

Plan STATE PLAN (ANNUAL PLAN & XII TH PLAN)

24. SP047 Bangla Sangeet Mela

Additional provisions through supplementary in March 2015 in the above sub-head was stated to be required for organising Training, Workshops, Seminars etc. Reasons for further augmentation of funds by way of re-appropriation and final saving in above case have not been intimated (July 2015).

]	Head			Total grant	Actual expenditure (₹ in lakh)	Excess (+) Saving (-)
	2205	Art and Cu	ılture			
	00					
	800	Other Expe	nditure			
	Plan	STATE PL	AN (ANNUAL PLAN	& XII TH PLAN)		
25.	SP056	Financial A	ssistance to Folk Artists	3		
		R	22,46.44	22,46.44	27,50.74	+5,04.30
		Reasons for intimated (J		way of re-appropriation of fu	and final excess	s have not been
	<i>01</i> 800	Films Other Expe		e vii tii di ano		
26 5			AN (ANNUAL PLAN of Roopkala Kendra	& XII 1H PLAN)		
20.		0	1,20.00	1,20.00	2,00.53	+80.53
		Reasons for	excess have not been in	ntimated (July 2015).		
	2205	Art and Cu	ılture			
	00					
	102	Promotion of	of Arts and Culture			
Non	l Plan					
27.	020	Rabindra C	ultural Institutions			
		O R	73.67 (-) 54.89	18.78	3,53.95	+3,35.17

Hand		Total grant	Actual expenditure	Excess (+) Saving (-)
Head			(₹ in lakh)	
103	Archaeology			
Plan 28. SP016	STATE PLAN (ANNUAL PLAN & XII TH PLAN) Maintenance of historical monuments, museums, archives and archaeological sites under the recommendation of 13th Finance Commission			
	O 25,00.00 R (-) 1,86.21	23,13.79	45,43.65	+22,29.86

Reasons for reduction of fund by way of re-appropriation/surrender and final excess in the above cases have not been intimated (July 2015).

800 Other Expenditure

Plan STATE PLAN (ANNUAL PLAN & XII TH PLAN)

29. SP051 Fairs & Festivals [IC]

O
$$6,60.00$$

S $3,40.00$
R $7.82.67$ $14,58.62$ (-) $3,24.05$

Supplementary provision in March 2015 was stated to be required for additional provisions in the subhead. Reasons for further augmentation of fund by way of re-appropriation and final saving have not been intimated (July 2015).

Capital (Voted)

- (i) In view of saving of ₹ 66,43.20 lakh (72.61 per cent of total budget provision) in the grant, supplementary provision of ₹ 32,29.46 lakh proved unnecessary.
- (ii) Out of total saving of ₹ 66,43.20 lakh, the department surrendered ₹ 27,98.18 lakh during the year.
- (iii) Similar saving of ₹ 22,13.42 lakh (41.03 per cent) was observed in the grant during 2013-2014.
- (iv) Saving occurred mainly under:

Head	Total grant	Actual expenditure	Excess (+)
		expenditure	Saving (-)
		(₹ in lakh)	

4059 Capital Outlay on Public Works

01 Office Buildings

051 Construction

Plan STATE PLAN (ANNUAL PLAN & XII TH PLAN)

30. SP044 Construction of Buildings at Mahajati Sadan and Other Manchas

Additional provision through supplementary in March 2015 was stated to be required for repair and renovation of theatre building. Reasons for withdrawal of fund by way of re-appropriation/surrender and final saving have not been intimated (July 2015).

Н	Iead			Total grant	Actual expenditure (₹ in lakh)	Excess (+) Saving (-)
	4220	Capital Ou	ıtlay on Informatio	n and Publicity		
	01	Films				
	190	Investments	s in Public Sector an	d Other Undertakings		
	Plan	STATE PL	AN (ANNUAL PL	AN & XII TH PLAN)		
31. S	P002	Video Com	plex			
		S	7,03.90	7,03.90	••	(-) 7,03.90
	200	Other Build	dings			
	Plan	STATE PL	LAN (ANNUAL PL	AN & XII TH PLAN)		
32. S	P002	Developme	ent of Integrated Film	n Cities		
		S	21,25.56	21,25.56	••	(-) 21,25.56
		required for	r setting up of Vide	ntary provision in March 2015 in o Complex and Integrated Film e cases have not been intimated (Cities. Reasons for	
	6875	Loans for o	other Industries			
	60	Other Indu	stries			
	800	Other Loan	as			
	Plan	STATE PL	LAN (ANNUAL PL	AN & XII TH PLAN)		
33. S	P001	Loans to Ba	asumati Corporation			
		O R (3,85.00 -) 3,30.65	54.35	54.35	

Reasons for reduction of fund by way of re-appropriation/surrender have not been intimated (July 2015).

Head		Total grant	Actual expenditure (₹ in lakh)	Excess (+) Saving (-)
4220	Capital Outlay on Informat	tion and Publicity		
60	Others			
101	Buildings			
Plan	STATE PLAN (ANNUAL I	PLAN & XII TH PLAN)		
34. SP005	Setting up of a New Office B	Building in District [IC]		
	O $6,19.10$ R $(-) 63.72$	5,55.38	1,26.62	(-) 4,28.76
	Reasons for reduction of fun- intimated (July 2015).	d by way of re-appropriation /surr	ender and final savin	g have not been
	Capital Outlay on Informat	tion and Publicity		
190	Investments in Public Sector	and Other Undertakings		
	STATE PLAN (ANNUAL I	PLAN & XII TH PLAN)		
35. SP003	Centenary Buildings			
	O 3,00.00 R (-) 1,96.67	1,03.33	49.53	(-) 53.80
200	Other Buildings			
Plan	STATE PLAN (ANNUAL I	PLAN & XII TH PLAN)		
36. SP001	Construction/Renovation for	Nandan		
	O 1,10.00 R (-) 51.97	58.03	28.04	(-) 29.99
4220	Capital Outlay on Informat	ion and Publicity		
101 Plan	Others Buildings STATE PLAN (ANNUAL I Construction of New Floors a	PLAN & XII TH PLAN) and Renovation of Technicians Stud	lio- I	
	O 24,65.34	3,16.98	5,52.20	+2,35.22
	O 24,65.34 R (-) 21,48.36			

Reasons for reduction of funds by way of re-appropriation/surrender and final saving/excess in the above cases have not been intimated (July 2015).

Head		Total grant	Actual expenditure (₹ in lakh)	Excess (+) Saving (-)
4220	Capital Outlay on Information and	l Publicity		
01	Films			
201	Studios			
Plar	STATE PLAN (ANNUAL PLAN &	& XII TH PLAN)		
38. SP00	1 Acquisition of Studios			
	O 1.00 R 4,97.32	4,98.32	2,39.48	(-) 2,58.84
	R 4,97.32			
	Augmentation of fund by way of re 2015).	e-appropriation and fina	I saving have not been i	ntimated (July
	(v) Excess occurred mainly under :			
Hea	d	Total grant	Actual Expenditure (₹ in lakh)	Excess (+) Saving (-)
6220	Loans for Information and Publici	ty		
01	Films			
190 Non Plar	Loans to Public Sector and Other Un	dertakings		
39. 00	l Loans to West Bengal Film Develop	ment Corporation		
	O 2,92.00	25424	4.24.52	11.70.00
	O 2,92.00 R (-) 37.76	2,54.24	4,24.52	+1,70.28
	Reasons for reduction of fund by w	ay of re-appropriation/su	arrender and final excess	have not been

intimated (July 2015).

Grant No. 31 INFORMATION TECHNOLOGY (All Voted)

Section and Major Head	Total grant	Actual expenditure	Excess (+)
		(₹ in thousand)	Saving (-)
REVENUE -			
Major Head			
2251 Secretariat-Social Services			
Voted -			
Original 1,16,15,27	1,16,15,27	94,41,38	(-) 21,73,89
Supplementary			
Amount surrendered during the year (31 March 2015)			Nil

CAPITAL -

Major Head

4070 Capital Outlay on other Administrative Services

4859 Capital Outlay on Telecommunication and Electronic Industries

6859 Loans for Telecommunication and Electronic Industries

Original	12,00,00	12,00,00	12,61,53	+61,53
Supplementary	 J			
Amount surrendered during the year (31 March 2015)				Nil

Notes and Comments -

Revenue (Voted)

(i) The grant closed with a saving of $\stackrel{?}{\stackrel{?}{\stackrel{?}{?}}}$ 21,73.89 lakh (18.72 per cent of budget provision). No portion of saving of $\stackrel{?}{\stackrel{?}{\stackrel{?}{?}}}$ 21,73.89 lakh was surrendered by the department during the year.

Grant No. 31 INFORMATION TECHNOLOGY

(ii) Saving occurred mainly under:

Head		•	Total grant	Actual expenditure	Excess (+) Saving (-)
				(₹ in lakh)	
2251	Secretariat-	Social Services			
00					
090	Secretariat				
Plan	STATE PL	AN (ANNUAL PLAN &	& XII TH PLAN)		
1. SP006		nt of IT culture in the star in Schools, Colleges & c	te through IT literacy other educational Institutions		
	O	6,00.00	6,00.00	••	(-) 6,00.00
789	Special Com	nponent Plan for SC			
Plan	STATE PL	AN (ANNUAL PLAN &	& XII TH PLAN)		
2. SP001	Promotion o	f Information Technolog	gy based Industries		
	O	2,50.00	2,50.00	••	(-) 2,50.00
796	Tribal Areas	s Sub-Plan			
Plan	STATE PL	AN (ANNUAL PLAN &	& XII TH PLAN)		
3. SP001	National e-C	Governance Action Plan			
	O	1,00.00	1,00.00	••	(-) 1,00.00
	Reasons for 1 2015).	non-utilisation of entire	budgeted fund in the above	cases have not been	intimated (July
2251	Secretariat-	Social Services			
00					
090	Secretariat				
Plan	STATE PLA	AN (ANNUAL PLAN &	& XII TH PLAN)		
4. SP005	Promotion o	f Information Technolog	gy based industries		
		80,00.00	80,00.00	62,20.09	(-) 17,79.91
5. SP007		of institutions imparting stion & Electronics	specialized education in IT,		
	O	7,50.00	7,50.00	2,28.28	(-) 5,21.72

Reasons for saving in the above sub-heads have not been intimated (July 2015).

Grant No. 31 INFORMATION TECHNOLOGY

(iii) Saving mentioned above was partly counter-balanced by excess mainly under :

Head		Tota	l grant		Excess (+) Saving (-)
2251	Secretariat-So	cial Services			
00					
090	Secretariat				
Plan	STATE PLAN	(ANNUAL PLAN & XII T	TH PLAN)		
6. SP008	e-Governance	and Citizen - Government int	erface (IT)		
	O 2	,00.00	2,00.00	3,12.32	+1,12.32
7. SP010		or Video-conference with Disection with Districts [IT]	strict Headquarters,		.1.11.22
	O 2	,00.00	2,00.00	3,11.33	+1,11.33
8. SP013	Network conne	ection with Delhi and other St	tates		
	O	75.00	75.00	7,56.28	+6,81.28
789	Special Compo	onent Plan for SC			
Plan	STATE PLAN	(ANNUAL PLAN & XII T	TH PLAN)		
9. SP002	National e-Gov	vernance Action Plan			
	O 2	,70.00	2,70.00	5,56.00	+2,86.00
		scess in the above cases has noticed in the sub-head at S		· •	ir excess of

Capital (Voted)

(i) Expenditure exceeded the grant by \ref{thm} 61.53 lakh (actual excess : \ref{thm} 61,52,922); the excess requires regularisation.

Grant No. 31 INFORMATION TECHNOLOGY

(ii	Excess occurred mainly und	ler:		
Head		Total grant	Actual expenditure	Excess (+) Saving (-)
			(₹ in lakh)	
4070	Capital Outlay on other Ac	dministrative Services		
00				
800	Other Expenditure			
Plan	STATE PLAN (ANNUAL	PLAN & XII TH PLAN)		
10. SP002	Infrastructure projects for In under RIDF (RIDF) (IT)	formation Technology in rural area	as	
		••	2,61.53	+2,61.53
	Reasons for incurring expend	liture without budget provision hav	ve not been intimated (J	uly 2015).
	(iii) Saving occurred mainly	under:		
Head		Total grant	Actual expenditure	Excess (+) Saving (-)
Head		Total grant		
	Capital Outlay on other Ac		expenditure	
	Capital Outlay on other Ac		expenditure	
4070 <i>00</i>	Capital Outlay on other Ac		expenditure	
4070 <i>00</i> 800		dministrative Services	expenditure	` '
4070 <i>00</i> 800 Plan	Other Expenditure	dministrative Services	expenditure	` '
4070 <i>00</i> 800 Plan	Other Expenditure STATE PLAN (ANNUAL	dministrative Services	expenditure	
4070 00 800 Plan 11. SP006	Other Expenditure STATE PLAN (ANNUAL Venture Capital Fund [IT] O 2,00.00	dministrative Services PLAN & XII TH PLAN)	expenditure (₹ in lakh) 	Saving (-) (-) 2,00.00

Section and Major Head	Total grant or appropriation	Actual expenditure (₹ in thousand)	Excess (+) Saving (-)	
REVENUE -				
Major Head				
2049 Interest Payments				
2250 Other Social Services				
2551 Hill Areas				
2700 Major Irrigation				
2701 Medium Irrigation				
2711 Flood Control and Drainage				
3451 Secretariat-Economic Service	es			
Voted - Original 7,96,59,47 Supplementary Amount surrendered during the year (31 March 2015)	7,96,59,47	5,13,03,59	(-) 2,83,55,88 2,07,74,08	
Charged -				
Original 89,80,55 Supplementary 62.25	90,42,80	82,87,68	(-) 7,55,12	
Supplementary 62,25 J Amount surrendered during the year (31 March 2015)			89,41,19	
CAPITAL -				
Major Head				
4700 Capital Outlay on Major Irri	gation			
4701 Capital Outlay on Medium Ir	rigation			
4711 Capital Outlay on Flood Cont	trol Projects			
6004 Loans and Advances from the	e Central Government			
Voted -				
Original 17,50,22,00 Supplementary 2,31,43,73	19,81,65,73	10,29,35,50	(-) 9,52,30,23	
	, , ,	, , ,	() -) -)) -	
Amount surrendered during the year (31 March 2015)			10,77,33,81	
Charged -				
Original 40,12 Supplementary 94,00	1,34,12	96,80	(-) 37,32	
	1,57,12	70,00		
Amount surrendered during the year (31 March 2015)			3,65	
Notes and Comments -				

Revenue (Voted)

- (i) The grant closed with a substantial saving of ₹ 2,83,55.88 lakh (35.6 per cent of the budget provision).
- (ii) Out of total saving of $\ref{2,83,55.88}$ lakh, the department surrendered an amount of $\ref{2,07,74.08}$ lakh during the year.

(iii) Similar saving occurred in the grant during the last five years as under :

	Savin	g
Year	Amount (₹ in lakh)	Percentage
2013-2014	2,25,65.13	30.00
2012-2013	1,92,09.65	28.25
2011-2012	81,75.76	14.11
2010-2011	25,96.98	5.13
2009-2010	7,21.56	1.54

(iv) Saving occurred mainly under:

	(iv) Saving occurred mainly under:				
Head		Total grant	Actual expenditure	Excess (+) Saving (-)	
2700	Major Irrigation		(₹ in lakh)		
01	Mayurakshi Reservoir Project				
001	Direction and Administration				
Non Plan	21.000.01 4.10 1 14.11.11.01.44.01				
	Regular Establishment				
02	O 31,37.35 R (-) 4,47.47 S Kangsabati Reservoir Project	26,89.88	23,66.03	(-) 3,23.85	
	Direction and administration				
Non Plan	Da aylan Establishmant				
03	Regular Establishment O 35,88.53 R (-) 2,65.22 Damodar Valley Project	33,23.31	27,12.59	(-) 6,10.72	
	Direction and Administration				
Non Plan 3. 001	Direction & Administration				
	O 86,14.19 R (-) 13,52.74 }	72,61.45	49,28.88	(-) 23,32.57	
Non Plan	_				
04	Other Maintenance Expenditure O 18,73.26 R (-) 2,93.96 Teesta Barrage Project (Commerci	15,79.30 <i>al</i>)	16,33.39	+54.09	
Non Plan	Direction and Administration				
5. 001	Regular Establishment [IW] O 68,10.19 R (-) 10.25	67,99.94	38,36.58	(-) 29,63.36	
0.5					
	Subarnarekha Barrage Project (Co Direction and Administration	mmerciai)			
Non Plan	Direction and Administration				
	Regular Establishment [IW] O 4,60.89	4.50.00	2.92.57	() 1.7(.25	
80	R (-) $1.07 \int$ General	4,59.82	2,83.57	(-) 1,76.25	
	Direction and Administration				
	STATE PLAN (ANNUAL PLAN				
/. SP001	Maintenance Expenditure in Irrigat O 12,25.00	tion Sector [IW]			
	R (-) 3,84.35	8,40.65	8,98.19	+57.54	

1	Head		Total grant		Excess (+) Saving (-)	
	2701	Medium Irrigation				
	03	Medium Irrigation-(Commerci	ial)			
	101	Old Damodar Canals				
Non	Plan					
8.	001	Direction and Administration				
		O 5,09.51 R (-) 64.94	4,44.57	2,28.42	(-) 2,16.15	
	104		,	,	() =,10.10	
Non	Plan	Midnapore Irrigation Canals				
9.	001	Direction and Administration				
		O 7,04.99 R (-) 1,50.57	5,54.42	3,36.47	(-) 2,17.95	
		-			.,,,	
Non		Medium Irrigation-(Non-Comn Medium Irrigation Schemes in				
10.	001	Direction and Administration				
		O 7,28.00 R (-) 50.68	6,77.32	5,20.17	(-) 1,57.15	
•		Medium Irrigation Scheme in F	Purulia District			
Non 11.	Plan 001	Direction and Administration O 1,93.97 R (-) 1,26.77	67.20	74.91	+7.71	
	001 Plan	General Direction and Administration				
12.	001	General Administration O 76,66.98 R (-) 61,52.67	15,14.31	8,82.05	(-) 6,32.26	
13.	005	Establishment charges of Centro O 4,67.43	ral Design Office [IW]			
		R (-) 18.33	4,49.10	3,02.13	(-) 1,46.97	
14.	006	Maintenance Grant under the r	ecommendation of 13th Finance	e Commission		
		O 9,59.20 R (-) 7,26.23	2,32.97	0.20	(-) 2,32.77	
	Plan	STATE PLAN (ANNUAL PI	LAN & XII TH PLAN)			
15.	SP010	Work Charged Establishment	Cost of I&W Department under	Irrigation Sector		
		O 22,04.00 R (-) 4,86.13	17,17.87	20,02.51	+2,84.64	
16. \$	SP012	Maintenance Expenditure in Irr	rigation Sector [IW]			
		O 2,45.00 R (-) 1,82.51	62.49	1,23.43	(-) 60.94	

Head		Total grant	Actual expenditure (₹ in lakh)	Excess (+) Saving (-)
005 Non Plan	Survey and Investigation			
	Establishment charges of Investigation O 11,19.28			
	R $(-)45.21$	10,74.07	7,85.06	(-) 2,89.01
Plan	STATE PLAN (ANNUAL PLAN	& XII TH PLAN)		
18. SP003	Investigation and Planning Organis investigation works) [IW]	ation (including field		
	O 1,19.35 R (-) 82.83	26.52	25.77	() 10.75
	R $(-) 82.83$	36.52	25.77	(-) 10.75
799 Non Plan	Suspense			
	Cash Settlement Suspense Account	s [IW]		
	O 17,13.56		34.54	+34.54
0811	R (-) 17,13.56	••	54.54	134.34
	Flood Control and Drainage			
<i>01</i> 001	Flood Control Direction and Administration			
Non Plan				
20. 001	General Administration [IW]			
	O 1,08,40.00	1,02,80.19	91,91.29	(-) 10,88.90
	R (-) $5,59.81$			
Plan	STATE PLAN (ANNUAL PLAN	& XII TH PLAN)		
21. SP002	Maintenance Expenditure in Flood	Control [IW]		
	O 60,30.00 R (-) 4,99.78	55,30.22	56,68.80	+1,38.58
103	R (-) 4,99.78 J Civil Works			
Non Plan				
22. 00	2 Mahananda Embankment Scheme			
	O 3,39.78 R (-) 0.93	3,38.85	2,06.08	(-) 1,32.77
23 003		ontrol Schemes in Malda Ut	tar	
23. 003	& Dakshin Dinajpur Districts	mitor schemes in Maida, Ot	ıtaı	
	O 2,65.61	2,65.42	1,44.06	(-) 1,21.36
24. 004	R (-) 0.19 J Establishment charges for Flood Co	ntral Schamas in Murchidah	had	
24. 004	& Nadia Districts	nuoi schemes in wursindau	au	
	O 5,53.52 R (-) 50.28	5,03.24	2,92.96	(-) 2,10.28
03	R (-) 50.28 <i>Drainage</i>			
001	Direction and Administration			
Non Plan 25. 001	Direction and Administration			
	O 6,04.85 }	3,43.93	2,23.59	(-) 1,20.34
100	R $(-) 2,60.92$	-,	_,	() 1,20.01
Non Plan	Civil Works			
26. 002	Calcutta and Eastern Canal O 1,37.40			
	}	1,37.26	55.62	(-) 81.64
	R (-) 0.14	289		
		407		

	Head			Total grant	Actual expenditure (₹ in lakh)	Excess (+) Saving (-)	
27.	008	Dubda Basin	Drainage Scheme in	Midnapore Dist.			
		O	3,26.69 (-) 24.32	3,02.37	1,71.80	(-) 1,30.57	
		R	(-) 24.32 \int	3,02.37	1,71.00	(-) 1,50.57	
28.	009	East Mograh	at Basin Drainage Sc	cheme, South 24-Parganas			
		O	4,39.08 }	3,71.39	1,86.77	(-) 1,84.62	
		R	(-) 67.69	2,, 2,2,	-,00	() -,==	
29.	011		nt charges for Lower	Damodar Basin Drainage Sche	me		
		0	3,03.19 (-) 24.92	2,78.27	2,13.32	(-) 64.95	
	=00	R	(-) 24.92 J				
Nor	799 Plan	Suspense					
30.			nent Suspense Accoun	nts			
		0	2,10.66 }	••	52.82	+52.82	
		R	(-) 2,10.66 J				
	80	General					
	004	Research					
				N & XII TH PLAN)			
31.	SP003	Model Exper Damodar are		Flood Problems in Trans-			
		O	1,25.00 (-) 83.72	41.28	39.92	(-) 1.36	
		R	(-) 83.72	11.20	37.72		
	3451	Secretariat-I	Economic Services				
	00	Secretariat					
Nor	1 Plan	Secietalial					
32.	018	Department of	of Irrigation and Wat	erways [I W]			
		O	5,80.65	4 60 00	4 76 29	() 15 50	
		R	5,80.65 \\ (-) 1,19.77 \}	4,60.88	4,76.38	(-) 15.50	

Reasons for surrender of funds and final excess \prime saving in the above cases have not been intimated (July 2015).

	Head	Total grant	Actual expenditure (₹ in lakh)	Excess (+) Saving (-)
	2551	Hill Areas		
	60	Other Hill Areas		
	193	Assistance to Nagar Panchayats/Notified Area Committees or equivalent thereof		
	Plan	STATE PLAN (ANNUAL PLAN & XII TH PLAN)		
33.	SP003	Irrigation and Waterways Sector [IW]		
		O 1,00.00		
		$ \begin{array}{ccc} O & & & & & \\ 1,00.00 \\ R & & & & & \\ \end{array} $	••	••
	2700	Major Irrigation		
	80	General		
	001	Direction and Administration		
No	n Plan			
34.		Maintenance Grant under the recommendation of 13th Finance Commission		
		О 39,56.70]		
		O $(-)$ 39,56.70 $(-)$ 39,56.70 $(-)$	••	••
	2701	Medium Irrigation		
	80	General		
	001	Direction and Administration		
	Plan	STATE PLAN (ANNUAL PLAN & XII TH PLAN)		
35.	SP011	Computerisation of Different Offices of the I&W Directorate [I	[W]	
		O 5,05.00 R (-) 5,05.00	••	

Head		Total grant	Actual expenditure (₹ in lakh)	Excess (+) Saving (-)
2711	Flood Control and Drainage			
80	General			
005	Survey and Investigation			
Plan	STATE PLAN (ANNUAL PLAN	& XII TH PLAN)		
36. SP001	Flood Warning Cell for North Beng	gal Rivers		
	O 5,00.00 R (-) 500.00	••		••
	Reasons for surrender of entire bud	geted funds in the above case	es have not been intima	ated (July 2015).
	(v) Saving mentioned above was pa	artly counter-balanced by exc	ess as under:	
Head		Total grant	Actual expenditure (₹ in lakh)	Excess (+) Saving (-)
01	Major Irrigation Mayurakshi Reservoir Project Maintenance and Repairs		((iii iakii)	
	Other Maintenance Expenditure O 1,93.32 R (-) 38.71	1,54.61	2,85.74	+1,31.13
101	R (-) 38.71 J Teesta Barrage Project (Commercial Maintenance and Repairs	al)		
Non Plan 38. 001	Other Maintenance Expenditure O 4,43.40 R (-) 0.13	4,43.27	6,56.55	+2,13.28
2711 01 103 Non Plan	Flood Control and Drainage Flood Control Civil Works			
	Flood Control Schemes O 26,81.90 R (-) 56.88	26,25.02	28,26.13	+2,01.11
Non Plan	Suspense			
40. 001	Cash Settlement Suspense Account O 38.23 R (-) 38.23		5,23.47	+5,23.47
103 Non Plan	Drainage Civil Works			
41. 007	Drainage and Navigation Schemes O 27,06.52 R (-) 1,71.65	25,34.87	32,75.44	+7,40.57

Reasons for surrender of funds and final excess in the above cases have not been intimated (July 2015).

(vi) Suspense: The expenditure under Revenue(voted) section of the grant included ₹ 6,10.83 lakh under the head "Suspense". The minor head "Suspense" is not a final head of account. It accommodates interim transactions for which further operations (generally of payment or adjustment of value) are necessary before the transaction can be considered complete and finally accounted for. The operations in 2014-2015 under the minor head were under the sub-heads (1) Cash Settlement Suspense Account (2) Purchase (3) Stock and (4) Miscellaneous Works Advance.

The transactions under each of the heads are explained below:

- (1) Cash Settlement Suspense Account: The present Cash Settlement Suspense Account embraces debits for which advance payment has been made to Resources Division/Procuring Organisations for procurement of materials. This sub-head is cleared (credited) on receipt of the materials from the concerned Division/ organisation.
- Purchase: When materials are received from a supplier or from another division or department either for a specific work or for stock, their value is credited to "Purchase". The cost may per contra be included at once in the accounts of the works or stock when materials are transferred from Suspense "Purchase". When payment is made, the head "Purchase" is debited. The head "Purchase", therefore, shows a negative (credit) balance which indicates that the stores were received but the value thereof was not paid for.
- (3) Stock: This head is debited with all expenditures connected with acquisition of stock of materials and with manufacturing operations relating thereof. It is credited with the value of materials issued to works or sold or otherwise disposed of and the balance represents the book value of materials in stock plus the unadjusted charges, etc. connected with the manufacture.
- (4) Miscellaneous Works Advances: Accommodate (a) sales on credit, (b) expenditure incurred on deposit works in excess of deposit received (c) losses, retrenchment, errors etc. and (d) other items. The balance under this head is cleared by debit to the concerned functional major head.

The transactions during 2014-2015 under the various sub-heads under "Suspense" operated in the grant are given below :

Major Head ar Detailed Units	nd	Opening Balance Debit + Credit (-)	Debit	Credit (₹in lakh)	Net Actuals	Closing Balance Debit + Credit (-)
2700 01 799 Non Plan	Major Irrigation Mayurakshi Reservoir Proje Suspense	ct				
001	Settlement of Suspense Account					
43 Total	Suspense	+ 19.81 + 19.81	+ 0.00	+ 0.00	+ 0.00 + 0.00	+ 19.81 + 19.81
02 799 Non Plan	Kangsabati Reservoir Project Suspense	t				
001	Settlement of Suspense Account					
43 Total	Suspense	+ 9.28	+ 0.00	+ 0.00	+ 0.00	+ 9.28
Non Plan		+ 9.28	+ 0.00	+ 0.00	+ 0.00	+ 9.28
2701 80	Medium Irrigation General					
799 Non Plan	Suspense					
001	Cash Settlement Suspense Accounts[IW]					
50 65	Other Charge Cash Settlement Suspense	+ 40.12 + 0.27	+ 0.00 + 0.00	+ 0.00 (-)13,42.90	+ 0.00 (-)13,42.90	+40.12 (-)13,42.63
75 89	Purchase Stock	+ 2,13.52	+ 0.00 + 34.54	+ 0.00 + 0.00	+ 0.00 + 34.54	+2,13.52
90	Miscellaneous Works	+ 29,82.08 + 85,77.09	+ 0.00	+0.00	+0.00	+30,16.62 +85,77.09
Total		+ 1,18,13.08	+34.54	(-)13,42.90	(-)13,08.36	+1,05,04.72
2711 01 799	Flood Control and Drainage Flood Control Suspense					
Non Plan 001	Cash Settlement Suspense A	ccounts				
50	Other Charges	+ 61.27	+ 0.00	+ 0.00	+ 0.00	+61.27
65 75	Cash Settlement Suspense Purchase	+ 2,99.20 (-) 57.30	+ 0.00 + 0.00	(-)13,04.17 + 0.00	(-)13,04.17 + 0.00	(-)10,04.97 (-)57.30
89	Stock	+ 16,44.65	+ 5,23.47	+ 0.00	+ 5,23.47	+21,68.12
90 Total	Miscellaneous Works	+ 1,93.24 + 21,41.06	+ 0.00 + 5,23.47	+ 0.00 (-)13,04.17	+ 0.00 (-) 7,80.70	+1,93.24 + 13,60.36
03 799 Non Plan	Drainage Suspense					
Non Plan 001	Cash Settlement Suspense Accounts					
50 65	Other Charges	+ 50.38	+ 0.00	+ 0.00	+ 0.00	+50.38
65 75	Cash Settlement Suspense Purchase	(-) 3,07.54 (-) 19,69.28	+ 0.00 + 0.00	(-)1,28.13 + 0.00	(-)1,28.13 + 0.00	(-)4,35.67 (-)19,69.28
89	Stock	+ 10,57.82	+ 17.66	+0.00	+ 17.66	+10,75.48
90	Miscellaneous Works	+ 27,76.90	+ 35.16	+ 0.00	+ 35.16	+28,12.06
Total		+ 16,08.28	+52.82	(-)1,28.13	(-)75.31	+15,32.97

Revenue (Charged)

- (i) In view of saving of ₹7,55.12 lakh in the appropriation, supplementary provision of ₹62.25 lakh proved unjustified.
- (ii) Out of total saving of ₹7,55.12 lakh the department surrendered an amount of ₹89,41.19 lakh.
- (iii) Saving occurred mainly under:

2049 Interest Payments

- 04 Interest on Loans and Advances from Central Government
- 104 Interest on Loans for Non-Plan Schemes (Charged)

Non Plan

42. 037 Interest on loans for Flood Control Projects : Loans for emergent flood protection/anti-erosion works

 $\begin{array}{ccc}
O & 43.81 \\
S & 61.19 \\
R & (-) 4.45
\end{array}$ 1,00.55
39.35
(-) 61.20

Augmentation of fund through supplementary provision obtained in March 2015 was stated to be required for payment of interest on loans from Central Government. Reasons for surrender of fund and final saving have not been intimated (July 2015).

(iv) Excess occurred mainly under:

Head		Total appropriation	Actual expenditure (₹ in lakh)	Excess (+) Saving (-)
2049	Interest Payments			
60	Interest on Other Obligations			
701	Miscellaneous			
Non Plan				
43. 010	Interest on Capital Expenditure of	n Major Irrigation Schemes-		
	Mayurakshi Reservior Project			
	O 46,29.88	••	37,89.70	+37,89.70
	$ \begin{array}{ccc} O & & 46,29.88 \\ R & & (-)46,29.88 \end{array} $			
44. 011	Interest on Capital Expenditure or	n Medium Irrigation Schemes-		
	Kangsabati Reservior Project	C		
	O = 2,00.00 $R = (-) 2,00.00$	••	1,28.05	+1,28.05
	$R \qquad \qquad (-) \ 2,00.00 \ \int$			

2049 Interest Payments

- 60 Interest on Other Obligations
- 701 Miscellaneous

Non Plan

45. 012 Interest on Capital Expenditure on Flood Control Schemes-

Damodar Valley Project

$$O = \{41,06.86\}$$
 $R = \{-341,06.86\}$
 $R = \{43,30.58\}$
 $R = \{43,30.58\}$

Reasons for withdrawal of entire fund and final excess in the above cases have not been intimated (July 2015).

Capital (Voted)

- (i) Expenditure was well below the original budget provision as such supplementary provision of $\stackrel{?}{\stackrel{?}{$\sim}} 2,31,43.73$ lakh proved unnecessary.
- (ii) Against the final saving of $\stackrel{?}{\stackrel{?}{?}}$ 9,52,30.23 lakh (48 per cent of the budget provision), surrender of fund of $\stackrel{?}{\stackrel{?}{?}}$ 10,77,33.81 lakh proved to be unjustified.
- (iii) Similar saving was noticed in the grant during the last five years as under:

	Saving	g
Year	Amount (₹ in lakh)	Percentage
2013-2014	15,15,46.23	71.39
2012-2013	16,06,98.67	74.47
2011-2012	19,20,74.19	84.27
2010-2011	9,95,76.72	68.25
2009-2010	3,48,89.66	48.52

(iv) Saving occurred mainly under:

Head	Total grant	Actual expenditure (₹ in lakh)	Excess (+) Saving (-)				
4700	Capital Outlay on Major Irrigation						
06	Major Irrigation Project under Accerlated Irrigation Benefit Programme (AIBP)						
001	Direction and Administration						
Plan	STATE PLAN (ANNUAL PLAN & XII TH PLAN)						
46. SP001	Major Irrigation Projects under AIBP (Central Share)						
	S 11,70.00 11,70.00	7,88.42	(-) 3,81.58				
07	Irrigation Projects under One time Additional central Assista (OTACA)	ince					
001	Direction and Administration						
Plan	STATE PLAN (ANNUAL PLAN & XII TH PLAN)						
47. SP002	Schemes in Irrigation sector under OTACA (State Share)						
	S 31,21.70 31,21.70	26,49.80	(-) 4,71.90				
	Creation of fund through supplementary provision obtained if for releasing Central Fund and State's matching share on A assistance. Reasons for saving have not been intimated (July 2)	I B P and one time ad					
4711	Capital Outlay on Flood Control Projects						
01	Flood Control						
001	Direction and Administration						
Plan	STATE PLAN (ANNUAL PLAN & XII TH PLAN)						
48. SP568	Schemes in Flood Control Sector under OTACA (Central Sha	are)					
	S 37,75.25 37,75.25	29,77.94	(-) 7,97.31				
49. SP569	Schemes in Flood Control Sector under OTACA (State Share						
	S 88,08.91 88,08.91	61,08.91	(-) 27,00.00				
103	Civil Works						
Plan	CENTRAL SECTOR (NEW SCHEMES)						
50. CN002	River Management Activities and Works related to Border A	reas					
	S 45,00.00 45,00.00	12,59.70	(-) 32,40.30				
	Creation of fund through supplementary provision obtained in March 2015 was stated to be required for meeting of the liabilities on different schemes in flood control sector and river management activities and works related two border area. Reasons for savings have not been intimated (July 2015).						

	Head		Total grant	Actual expenditure (₹ in lakh)	Excess (+) Saving (-)
	4700	Capital Outlay on Major Irrigati	on		
	01	Mayurakshi Reservoir Project			
	800	Other Expenditure			
	Plan	STATE PLAN (ANNUAL PLAN	& XII TH PLAN)		
51.	SP001	Special Repair to Mayurakshi Rese	ervoir Project		
		O 3,45.00 R (-) 2,93.23	51.77	61.73	+9.96
	800	Kangsabati Reservoir Project Other Expenditure STATE PLAN (ANNUAL PLAN	& XII TH PLAN)		
52.	SP001	Special Repair to Kangsabati Reser	rvoir Project		
		O 2,36.00 R (-) 2,21.59	14.41	28.42	+14.01
	800	Damodar Valley Project Other Expenditure STATE PLAN (ANNUAL PLAN	& XII TH PLAN)		
53.		Special Repair to Barrage & Irrigat Project		lley	
		O 4,93.00 R (-) 1,25.50	3,67.50	3,90.58	+23.08
	796	Teesta Barrage Project Tribal Areas Sub-Plan STATE PLAN (ANNUAL PLAN	& XII TH PLAN)		
54.	SP002	Teesta Barrage Project Works under	er Accelerated Irrigation Be	nefit Programme	
		O 59,20.00 R (-) 59,20.00	**	4.73	+4.73
55.	Plan	Other Expenditure STATE PLAN (ANNUAL PLAN Works for Teesta Barrage Project O 11.92.00)	& XII TH PLAN)		
		O 11,92.00 R (-) 10,68.39	1,23.61	1,66.43	+42.82
56.	SP002	Teesta Barrage Project works unde O 1,50,30.00	r Accelerated Irrigation Ber	nefit Programme 5,74.12	+5,74.12
		R (-) 1,50,30.00			
57.	Plan	General Other Expenditure STATE PLAN (ANNUAL PLAN Schemes under Rural Infrastructure O 85,00.00			
		R (-) 37,60.74	47,39.26	50,38.65	+2,99.39
58.	SP004	Infrastructure development includin	ng special repair to buildings	s in Irrigation Sector	
		O 3,50.00 R (-) 3,00.38	49.62	54.84	+5.22

Head		Total grant	Actual expenditure (₹ in lakh)	Excess (+) Saving (-)
-	tion-Non-Commerci		(t m iakn)	
101 Medium Irriga Plan STATE PLAN 59. SP086 Liabilities and	N (ANNUAL PLAN Land Acquisition ch	& XII TH PLAN) narges of completed schemes in	n irrigation sector	
O R	4,00.00 (-) 3,94.75	5.25	5.25	
60. SP096 Special Repair O R	to Completed Media 6,57.00 (-) 3,26.32	um Irrigation Schemes 3,30.68	4,50.99	+1,20.31
61. SP097 Schemes under		Irrigation Sector (RKVY) [IW	7]	
O R	5,00.00 (-) 65.67	4,34.33	4,01.01	(-) 33.32
4711 Capital Out l	lay on Flood Contro ol	ol Projects		
62. SP001 North Bengal Flood Control	l River/Flood Contro l Schemes	N & XII TH PLAN) ol Commission and Execution	of	
О	28,55.00 \\((-) 15,97.50 \)	12,57.50	13,92.24	+1,34.74
	-			,
63. SP455 Liabilities and O	`	arges schemes in flood control	sectors	
R	10,00.00	57.20	57.20	
	,	ement of embankments on 1 Nadia		
R	(-) 4,00.14	2.86	4.11	+1.25
		ement of embankments in Purl	oa	
O R	4,33.00 }	2,21.40	2,32.29	+10.89
	rdwan and Hooghly	kment and other flood protecti under Damodar Irrigation Circ		
O R	$\left. \begin{array}{c} 2,52.00 \\ (-) \ 2,16.36 \end{array} \right\}$	35.64	37.29	+1.65
works in Hoog	shly & Howrah under	kment and other flood protecti r Western Circle	ve	
O R	6,90.00 (-) 4,71.64	2,18.36	2,33.38	+15.02
	k protection works i	vement of embankment along in North & South 24-Parganas	under Eastern Circle	
R	$\left\{\begin{array}{c} 4,02.00 \\ (-) \ 1,71.75 \end{array}\right\}$	2,30.25	2,46.41	+16.16
69. SP559 Infrastructural Flood Control	Sector	ing special repair to buildings	in	
O R	8,81.00 (-) 5,89.16	2,91.84	3,36.88	+45.04

	Head		Total grant	Actual expenditure (₹ in lakh)	Excess (+) Saving (-)
70.	SP560	Centrally Assisted Flood Man	iver Management Works under nagement Programme during XIth P		
		O 3,60.00 R (-) 3,48.02	11.98	12.22	+0.24
71.	SP564	O 1,02,00.00	ment Programme (FMP) of AIBP (S		
		R (-) 85,28.39	16,71.61	12,84.05	(-) 3,87.56
72.	SP565		ement Programme (FMP) of AIBP (C	Central Share) (AIB	3P) [IW]
		O 2,46,00.00 R (-) 1,64,87.31	81,12.69	90,95.22	+9,82.53
73.	SP566	Schemes in Flood Control Sec O 35,01.00	tor under Special BRGF [I W]		
		R (-) 12,17.45	22,83.55	18,81.90	(-) 4,01.65
		Special Component Plan for So STATE PLAN (ANNUAL Pl			
74.		Schemes sanctioned under NA	BARD in Flood Control Sector(RID	OF)	
		O 55,98.00 R (-) 1,33.81	54,64.19	44,93.69	(-) 9,70.50
75.	SP004	ACA for flood control and Gar	nga/Padma erosion (ACA)		
		O 66,76.00 R (-) 16,27.48	50,48.52	53,26.91	+2,78.39
76.	SP011	recommendation of 13th Finar	re in Sunderban region under the		
		O 27,00.00 R (-) 44.52	26,55.48	10,78.02	(-) 15,77.46
77.	SP012	5	ement Programme (FMP) of AIBP (S	tate Share) (AIBP) [I	W]
		O 51,00.00 R (-) 40,80.33	10,19.67	12,48.96	+2,29.29
78.	SP013	1	ement Programme (FMP) of AIBP (Central Share) (AIBP) [IW]
		O 1,23,00.00 R (-) 92,51.29	30,48.71	37,46.89	+6,98.18
79.	SP014		tor under Special BRGF [I W]		
		O 16,49.00 R (-) 15,40.90	1,08.10	9,22.14	+8,14.04
80.	Plan	Tribal Areas Sub-Plan STATE PLAN (ANNUAL Pl ACA for flood control and Gar			
		O 14,93.00 R (-) 8,98.64	5,94.36	12,18.19	+6,23.83
81.	SP012		ement Programme (FMP) of AIBP (S	State Share) (AIBP) [I	W]
		O 17,00.00 R (-) 13,66.82	3,33.18	1,49.40	(-) 1,83.78
82.	SP013	-	ment Programme (FMP) of AIBP (C	entral Share) (AIBP)	[IW]
		O 41,00.00 R (-) 31,04.61	9,95.39	4,48.19	(-) 5,47.20
83.	SP014	Schemes in Flood Control Sec	etor under Special BRGF [I W]		
	21011	O 6,50.00 R (-) 4,45.74	2,04.26	16.49	(-) 1,87.77
		• • • • •	200		

Head		Total grant	Actual expenditure (₹ in lakh)	Excess (+) Saving (-)
	Anti-sea Erosion Projects Civil Works STATE PLAN (ANNUAL PLAN	(& XII TH PLAN)	(III IIIIII)	
	Beach and esturine protection works O 2,69.00			
	R (-) 2,50.87	18.13	19.29	+1.16
Plan	Drainage Civil Works STATE PLAN (ANNUAL PLAN) Remodelling of the Pumping Machi in Greater Calcutta Area including U	nery in Connection with Pump	Drainage Scheme	
	O 5,40.00 R (-) 1,95.40	3,44.60	4,09.77	+65.17
86. SP107	Dredging of drainage channels inclumachinery and equipment	nding purchase of new		
	O 74,13.00 R (-) 34,74.33	39,38.67	36,30.21	(-) 3,08.46
87. SP164	Construction of sluice on Drainage Howrah, Hooghly, Midnapore O 2,32.00	channel under Western Circle,		
	$ \begin{array}{ccc} O & & 2,32.00 \\ R & & (-) 2,13.29 \end{array} $	18.71	20.67	+1.96
88. SP231	Re-excavation of Tolly's Nullah inc excavation and lining,South 24-Parg O 7,27.00			
	O 7,27.00 R (-) 6,43.23	83.77	1,90.96	+1,07.19
89. SP282	Replacement of Timber Bridges on Bridges in Howrah, Hooghly and M			
	O 39,88.00 R (-) 31,63.96	8,24.04	12,16.28	+3,92.24
90. SP294	Kandi Area integrated Flood Contro	ol-cum-Drainage Scheme, Mu	rshidabad	
	O 2,09.00 R (-) 1,97.81	11.19	10.85	(-) 0.34
91. SP308	Construction of RCC Bridges at No Districts under Greater Calcutta Dra			
	O 3,99.00 R (-) 3,05.99	93.01	92.35	(-) 0.66
92. SP312	Reconstruction of RCC Stell Bridge Pgs Districts under Metropolitan Dr		4	
	O 9,04.00 R (-) 6,62.97	2,41.03	3,10.20	+69.17
93. SP313	Drainage schemes including constru North & South 24 pgs Dists under E Calcutta Drainage Circle [IW]		1	
	O 3,92.00	1,36.31	1,75.23	+38.92
	R $(-) 2,55.69 \int$			

Reasons for surrender of funds and final excess/saving in the above cases have not been intimated (July 2015).

	Head	Total grant	Actual expenditure (₹ in lakh)	Excess (+) Saving (-)
94.	<i>04</i> 789 Plan	Capital Outlay on Major Irrigation Teesta Barrage Project Special Component Plan For SC STATE PLAN (ANNUAL PLAN & XII TH PLAN) Works for Teesta Barrage Project		
	51 001	O 2,12.00 R (-) 2,12.00 $\left.\begin{array}{c} \cdot \cdot \cdot \cdot \\ \cdot \cdot \cdot \cdot \cdot \cdot \\ \cdot \cdot \cdot \cdot \cdot \cdot \cdot $		
95.	SP002	Teesta Barrage Project Works under Accelerated Irrigation Ber O 90,50.00 R (-) 90,50.00	nefit Programme 	
96.	Plan	Tribal Areas Sub-Plan STATE PLAN (ANNUAL PLAN & XII TH PLAN) Works for Teesta Barrage Project O 1,40.00		
	789	R (-) 1,40.00 \int Subarnarekha Barrage Project Special Component Plan for SC STATE PLAN (ANNUAL PLAN & XII TH PLAN)		
97.	SP001	Works for Subarnarekha Barrage Project under AIBP		
		O 2,50.00 R (-) 2,50.00 $\left.\begin{array}{ccc} & & & & & & & & & & & & & \\ & & & & & $		
98.	Plan	Tribal Areas Sub-Plan STATE PLAN (ANNUAL PLAN & XII TH PLAN) Works for Subarnarekha Barrage Project under AIBP		
		O 2,50.00 R (-) 2,50.00 $\left.\begin{array}{ccc} & & & & & & & & & & & & & \\ & & & & & $		
	800	Other Expenditure		
	Plan	STATE PLAN (ANNUAL PLAN & XII TH PLAN)		
99.	SP002	Works for Subarnarekha Barrage Project under AIBP		
		O 5,00.00 R (-) 5,00.00		••
100.	Plan	General Other Expenditure STATE PLAN (ANNUAL PLAN & XII TH PLAN) Schemes in Irrigation Sector under special BRGF [IW]		
		O $(-)$ 1,20.00 $(-)$ 1,20.00 $(-)$		

	Head		Total grant	Actual expenditure (₹ in lakh)	Excess (+) Saving (-)
	4701	Capital Outlay on Medium Irri	igation	,	
		Major Irrigation-Commercial			
		Tribal Areas Sub-Plan	N. O. WILL THE D. A. A.		
101		STATE PLAN (ANNUAL PLA Works for Patloi Irrigation Schen			
101.	31001	O 1,00.00			
		· }		••	••
		R (-) 1,00.00]			
	03	Medium Irrigation-Commercial			
		Special Component Plan for SC			
100		STATE PLAN (ANNUAL PLA			
102.	SP001	Works for Tatko Irrigation Scher	ne		
		7,20.00	••	••	••
		R (-) 1,20.00 J			
		Tribal Areas Sub-Plan			
102		STATE PLAN (ANNUAL PLA			
103.	SP001	Works for Tatko Irrigation Scher O 1,20.00			
		1,20.00	••	••	••
		R (-) 1,20.00 J			
	04	Medium Irrigation-Non-Comme	rcial		
		Medium Irrigation Schemes			
		STATE PLAN (ANNUAL PLA	N & XII TH PLAN)		
104.	SP010	Futiary Irrigation Scheme, Purul	ia		
		O 2,50.00	••	••	••
		R $(-) 2,50.00$			
105.	SP047	Patloi Irrigation Scheme			
		O 2,20.00	••	••	••
		R $(-) 2,20.00$			
		-			
106.	SP052	Tatko Irrigation Scheme			
		O 3,60.00 R (-) 3,60.00	••	••	••
107.	SP095	Construction of mini Barrage &	Canal System		
107.		over River Kuia in PS-Sainthia,			
		O 2,86.00 R (-) 2,86.00	••	••	••
		R $(-) 2,86.00 \int$			
		Reasons for surrender of entire by	udgeted fund in the above cases l	have not been intimated	(July 2015).
	05	Medium Irrigation Projects unde	er AIBP		
	796	Tribal Area Sub-Plan			
100		STATE PLAN (ANNUAL PLA			
108.	SP001	Medium Irrigation Projects under	AIBP (Central Share)		
		S 2,70.00	2,70.00	••	(-) 2,70.00

Creation of fund by way of supplementary provision was stated to be required for Medium Irrigation Projects under AIBP. Reasons for non-utilisation of entire fund have not been intimated (July 2015).

	Head		Total grant	Actual expenditure (₹ in lakh)	Excess (+) Saving (-)
	01 103 Plan	Capital Outlay on Flood C Flood Control Civil Works STATE PLAN (ANNUAL	PLAN & XII TH PLAN)		
109.	SP007	Anti-erosion Schemes at dift O 1,62.00 R (-) 1,62.00	ferent location in Sundarbans area,24	parganas(S) 	••
110.	SP024	_	t under Kandi Irrigation Sub-Division uices in the Dist.of Murshidabad		
111.	SP164		erent reaches on the left bank of river	Rupnarayan	
112.	SP547	Embankment Scheme on riv O 2,00.00 R (-) 2,00.00	, .		
113.		Tribal Areas Sub-Plan STATE PLAN (ANNUAL Execution of Flood Control			
		O 1,70.00 R (-) 1,50.84	19.16	••	(-) 19.16
114.	103 Plan	Parganas	er Drainage Channels, South 24		
		O 88.00 R (-) 88.00		••	••
115.	SP316	[Central : State= 35:65]	er JNNURM Funding (JNURM) [IW]	
		O 10,00.00 R (-) 10,00.00	}		••

Reasons for surrender of entire/part budgeted fund and final saving in the above cases have not been intimated (July 2015).

(v) Saving mentioned above was partly counter-balanced by excess as under :

		(v) Saving mentioned above was partly of	ounter-baranced by exces	ss as under .	
	Head	Т	otal grant	Actual expenditure (₹ in lakh)	Excess (+) Saving (-)
116.	05 800 Plan	Capital Outlay on Major Irrigation Subarnarekha Barrage Project Other Expenditure STATE PLAN (ANNUAL PLAN & XI Works for Subarnarekha Barrage Project O 23.00		6,10.58	+5,87.58
				,	,,,,,,,,,,
117.	789 Plan	Reasons for excess have not been intimat General Special Component Plan for SC STATE PLAN (ANNUAL PLAN & XI Additional Central Assistance for Irrigate O 5,55.00 R (-) 1,38.75	II TH PLAN)	9,53.87	+5,37.62
118.	Plan	Tribal Areas Sub-Plan STATE PLAN (ANNUAL PLAN & XI Additional Central Assistance for Irrigate O 1,36.00 R (-) 34.00		2,24.58	+1,22.58
119.	Plan	Other Expenditure STATE PLAN (ANNUAL PLAN & XI Additional Central Assistance for Irrigate O 6,94.00 R (-) 1,73.52	5,20.48	7,89.33	+2,68.85
120.	<i>01</i> 103 Plan	Reasons for surrender of funds and final 2015). Capital Outlay on Flood Control Projection Control Civil Works STATE PLAN (ANNUAL PLAN & XI Bank protection works on both banks of of Murshidabad and Nadia O 23.00	ects II TH PLAN)		+1,31.21
121.	SP475	Scheme sanction under NABARD RIDF O 58,48.00 Reasons for excess in the above cases h	58,48.00	99,18.96 July 2015).	+40,70.96
100	GD520	ACAC CLI III IC MI	•		
		ACA for flood control and Ganga/Padma O 13,79.00 R (-) 11,16.53	2,62.47	36,76.14	+34,13.67
123.	SP562	Special Repair to Flood Damaged Infrast O 30,23.00 R (-) 1,19.34	29,03.66	36,10.03	+7,06.37
		Reasons for surrender of funds and fina	l excess in the above case	es have not been intim	nated (July 2015).
124.	. SP563	Strengthening of embankments as well renovation of drainage structure in Suncrecommendation of 13th Finance Commo 78,75.00	derban region under the	1,17,65.20	+38,90.20
		Reasons for excess have not been intimated		1,17,03.20	150,70.20

Head			Total grant	Actual expenditure (₹ in lakh)	Excess (+) Saving (-)
789	Special Co	omponent Plan for SC			
Plan	STATE P	PLAN (ANNUAL PLAN	N & XII TH PLAN)		
125. SP001	Execution	of Flood Control Schem	nes under NBFCC		
	O	4,75.00	••	7,46.70	+7,46.70
	R	4,75.00 (-) 4,75.00			
			final excess have not been i	ntimated (July 2015).	
796	Tribal Ar	eas Sub-Plan			
Plan	STATE I	PLAN (ANNUAL PLAN	N & XII TH PLAN)		
126. SP002	Schemes	sanctioned under NABA	RD in Flood Control (RIDF	7)	
	O	16,70.00	16,70.00	45,82.92	+29,12.92
127. SP011	renovatio		well as construction and a Sunderban region under th Commission	e	
	O	6,75.00	6,75.00	24,09.24	+17,34.24

Reasons for excess in the above cases have not been intimated (July 2015).

(vi) Suspense:

No expenditure was made in Capital (voted) grant under the head "Suspense" during the year. The head accommodates interim transaction for purchase and supply of materials for construction and maintenance works of the Public Works Department. The nature and accounting procedures of "Suspense" transactions have been explained in note (vi) under the Revenue (voted) section of Grant No. 32 – IRRIGATION AND WATERWAYS.

The transactions under the various sub-heads of "Suspense" are given below:

Major Hea Detailed U		Opening Balance Debit + Credit (-)	Debit	Credit (₹ in lakh)	Net Actuals	Closing Balance Debit + Credit (-)
4700	Capital Outlay on Major Irrigation					
04	Teesta Barrage Project					
799	Suspense					
Plan	State Plan (Annual Plan and Twelfth Plan)					
SP001	Cash Settlement Suspense Accounts					
75 Total	Purchase	+ 1,21.60 + 1,21.60	+ 0.00	+ 0.00 + 0.00	+ 0.00	+ 1,21.60 + 1,21.60
75	Cash Settlement Suspense Accounts					

Capital (Charged)

(i) The appropriation exhibits a saving of ₹37.32 lakh (27.83 per cent of budget provision).

(ii) Out of total saving of $\stackrel{?}{\sim}$ 37.32 lakh, the department surrendered a meager amount of $\stackrel{?}{\sim}$ 3.65 lakh during the year.

(iii) Saving occurred mainly under:

Head Total Actual Excess (+) appropriation expenditure Saving (-) (₹ in lakh)

6004 Loans and Advances from the Central Government

01 Non-Plan Loans

800 Other Loans

Non Plan

128. 011 Loans for Irrigation, Navigation, Flood control and Drainage Projects

 $\begin{array}{ccc}
O & 40.12 \\
S & 32.82 \\
R & (-) 3.65
\end{array}$ 69.29
36.47 (-) 32.82

Augmentation of fund through supplementary provision obtained in March 2015 was stated to be required for repayment of loan taken from Government of India under emergent flood protection/antierosion works. Reasons for final saving have not been intimated (July 2015).

Grant No. 33 CORRECTIONAL ADMINISTRATION (All Voted)

Section and Major Head	Total grant	Actual expenditure (₹ in thousand)	Excess (+) Saving (-)
REVENUE - Major Head 2052 Secretariat-General Services 2056 Jails 2058 Stationery and Printing 2059 Public Works			
Voted - Original 2,27,32,35 Supplementary Amount surrendered during the year (31 March 2015)	2,27,32,3:	5 1,94,97,68	(-) 32,34,67 Nil

CAPITAL -

Major Head

4059 Capital Outlay on Public Works

4216 Capital Outlay on Housing

Voted -

Original	10,25,89	10,25,89	11,52,86	+1,26,97
Supplementary]			
Amount surrendered during				Nil
the year (31 March 2015)				

Notes and Comments -

Revenue (Voted)

- (i) The grant closed with a saving of ₹ 32,34.67 lakh (14.23 per cent of budget provision).
- (ii) No portion of saving was surrendered by the department during the year. Similar saving was observed in the grant during the year 2013-2014.

Grant No. 33 CORRECTIONAL ADMINISTRATION

	Head	(iii) Saving occurred mainly under: Total grant		Total grant	Actual expenditure (₹ in lakh)	Excess (+) Saving (-)	
	2056	Jails					
	00						
	101	Jails					
No	n Plan						
1.		Presidency	Jail				
		О	23,08.46	23,08.46	15,93.09	(-) 7,15.37	
2.	002	Central Jail	*	,	,	() ,	
		O	70,00.57	70,00.57	57,97.67	(-) 12,02.90	
3.	003	District Jail	S				
		O	52,21.84	52,21.84	48,37.45	(-) 3,84.39	
	800	Other Expe	nditure				
No	n Plan						
4.	008	Miscellaneo	ous Development Works [JL]			
		O	8,23.35	8,23.35	0.17	(-) 8,23.18	
5.	009	Schemes of	Prison Reforms (Central	Share) [JL]			
		O	2,33.29	2,33.29	2.54	(-) 2,30.75	
	Plan	STATE PL	AN (ANNUAL PLAN &	x XII TH PLAN)			
6.	SP002	Miscellaneo	ous Development Works				
		O	11,95.00	11,95.00	7,60.74	(-) 4,34.26	
7.	SP005	Expansion of Teaching and Educational Facilities to Children of Women Inmates up to 6 Years [JL]					
		O	1,00.00	1,00.00	11.76	(-) 88.24	
	2058	Stationery and Printing					
	00						
	102	Printing, St	orage and Distribution of	Forms			
No	n Plan	Ç,	-				
8.		Press and F	orms Department				
		О	4,34.75	4,34.75	3,08.81	(-) 1,25.94	
			7	- ···	- ,	() -, !	

Reasons for saving in the above cases have not been intimated (July 2015). Similar saving occurred in the sub-heads at Sl. Nos. 3, 4, and 6 since 2011-2012, in the sub-heads at Sl. Nos. 2 and 8 since 2012-2013 and in the sub-head at Sl. No. 1 during 2013-2014.

Grant No. 33 CORRECTIONAL ADMINISTRATION

(iv) Saving mentioned above was partly counter-balanced by excess mainly under:

	Head		То	tal grant	Actual expenditure (₹ in lakh)	Excess (+) Saving (-)
	2056	Jails				
	00					
	101	Jails				
Nor	ı Plan					
9.	004	Subsidiary Jai	1			
		O 30	0,61.24	30,61.24	31,50.66	+89.42
10.	009	Wages to the	convicts sentenced under rig	orous imprisonment		
		0	3,08.78	3,08.78	6,63.86	+3,55.08
	800	Other Expend	iture			
	Plan	STATE PLA	N (ANNUAL PLAN & XII	TH PLAN)		
11.	SP001	Modernisation	n of Prison Administration			
		0	4,60.00	4,60.00	12,36.56	+7,76.56
		Reasons for ex	cess in the above cases have	not been intimated (July	2015).	

Capital (Voted)

- (i) Expenditure exceeded the grant by $\ref{1,26.97}$ lakh (actual excess : $\ref{1,26,96,807}$); the excess requires regularisation.
- (ii) Excess occurred mainly under:

Head			Total grant	Actual expenditure (₹ in lakh)	Excess (+) Saving (-)			
4059	Capital O	utlay on Public Wo	rks					
01	Office Buil	Office Buildings						
051	Construction	on						
Plan	Plan STATE PLAN (ANNUAL PLAN & XII TH PLAN)							
12. SP010	Jails Oth	ners						
	O	6,00.00	6,00.00	9,00.76	+3,00.76			

Reasons for excess have not been intimated (July 2015).

Grant No. 33 CORRECTIONAL ADMINISTRATION

(iii) Excess mentioned above was partly off-set by saving mainly under:

Head			Total grant	Actual expenditure (₹ in lakh)	Excess (+) Saving (-)		
4216	Capital Out	tlay on Housing					
01	Government	Government Residential Buildings					
106	General Pool Accommodation						
Plan	STATE PLAN (ANNUAL PLAN & XII TH PLAN)						
13. SP029	Barracks for Female Warders in Different Jails [JL]						
	O	1,20.00	1,20.00		(-) 1,20.00		

Reasons for non-utilisation of entire budgeted fund have not been intimated (July 2015).

311

Section and Major Head	Total grant or appropriation	Actual expenditure (₹ in thousand)	Excess (+) Saving (-)
REVENUE -			
Major Head			
2014 Administration of Justice			
2029 Land Revenue			
2052 Secretariat-General Services			
2059 Public Works			
2070 Other Administrative Services	S		
2216 Housing			
2235 Social Security and Welfare			
3454 Census Surveys and Statistics			
Voted - Original 4,28,70,58 Supplementary 75,62,69 Amount surrendered during the year (31 March 2015) Charged - Original 1,11,31,72 Supplementary Amount surrendered during the year (31 March 2015)	5,04,33,27 1,11,31,72	3,65,97,23 96,36,61	(-) 1,38,36,04 Nil (-) 14,95,11 Nil
CAPITAL - Major Head 4059 Capital Outlay on Public Wor	ks		

Capital Outlay on Housing 4216

Voted -

Original	70,00,00	77,95,79	55,36,34	(-) 22,59,45
Supplementary	7,95,79	,,,,,,,,	22,20,21	() 22,59,15
Amount surrendered during				Nil
the year (31 March 2015)				

Notes and Comments -

Revenue (Voted)

(i) In view of saving of ₹ 1,38,36.04 lakh (27.43 per cent of total provision), supplementary provision of ₹ 75,62.69 lakh proved unnecessary.

- (ii) No portion of saving of ₹ 1,38,36.04 lakh was surrendered by the department during the year.
- (iii) Similar saving occurred in the grant during the last five years as under:

Saving

		_
Year	Amount (₹ in lakh)	Percentage
2013-2014	1,02,65.32	22.70
2012-2013	93,90.65	21.27
2011-2012	89,12.18	21.99
2010-2011	44,53.07	12.66
2009-2010	53,49.69	19.66

(iv) Saving occurred mainly under:

Head			Total grant	Actual expenditure (₹ in lakh)	Excess (+) Saving (-)
2014	Administr	ration of Justice			
00					
105	Civil and S	Session Courts			
Non Plan					
1. 015	Establishm	nent of Fast Track Court			
	S	54,30.23	54,30.23	24,65.21	(-) 29,65.02

Creation of fund by supplementary provision in March 2015 was stated to be required for payment of salaries and other establishment charges of Fast Track Court. Reasons for final saving have not been intimated (July 2015).

2216 Housing

01 Government Residential Buildings

700 Other Housing

Plan STATE PLAN (ANNUAL PLAN & XII TH PLAN)

2. SP001 Maintenance and Repairs of Bijan Bhavan (JD)

Ο	2,00.00	2,50.00	14.57	(-) 2,35.43
S	50.00			

Enhancement of fund by supplementary provision in March 2015 was stated to be required for providing additional provision for maintenance and repair works of Bijan Bhavan. Reasons for huge saving of ₹ 2,35.43 lakh have not been intimated (July 2015).

I	Head		Total grant	Actual expenditure (₹ in lakh)	Excess (+) Saving (-)
	2052	Secretariat-General S	Services		
	00				
	090	Secretariat			
Non	Plan				
3.	009	Judicial Department			
		O 4,00.43 S 2,60.88	6,61.31	0.17	(-) 6,61.14
		providing additional f	by supplementary provision in March und for additional requirement of esta ire budgeted fund have not been intimate	ablishment charges. Re	be required for easons for non-
	2014	Administration of Ju	stice		
	00				
	105	Civil and Session Cou	rts		
Non	Plan				
4.	001	Civil and Sessions Cor O 1,48,62.61 S 11,79.24	1,60,41.85	1,47,84.67	(-) 12,57.18
5.	002	Process and Serving E	stablishment		
		O 13,28.50 S 3,11.61	16,40.11	13,66.91	(-) 2,73.20
6.	014	Establishment of Cour 13th Finance Commis	t Manager under the Recommendation o sion (13th FC) [JD]	f	
		O 2,71.12 S 1,44.97	4,16.09	18.79	(-) 3,97.30

Enhancement of fund in the above sub-heads by way of supplementary grants in March 2015 was stated to be required for providing additional funds for payment of salaries and other establishment charges of Civil and Session Courts and establishment of Court Manager. Reasons for final saving have not been intimated (July 2015). Similar saving occurred in the sub-heads at Sl. Nos. 4 and 6 since 2012-2013.

	Head		Total grant	Actual expenditure (₹ in lakh)	Excess (+) Saving (-)
	2014	Administration of Justice			
	00				
	105	Civil and Session Courts			
Nor	n Plan				
7.	012		and Evening Courts under the Finance Commission (13th FC) [JD]		
		O 2,23.43	2,23.43	••	(-) 2,23.43
8.	013		Dispute Resolution (ADR) Centre under th Finance Commission (13th FC) [JD]		
		O 25,91.60	25,91.60	••	(-) 25,91.60
	2235	Social Security and Welfa	ire		
	60	Other Social Security and	Welfare Programmes		
	200	Other Programmes			
Nor	n Plan				
9.	059	Lok Adalat & Legal Aid ur Finance Commission (13th	nder the Recommendation of 13th FC) [JD]		
		O 3,14.86	3,14.86	••	(-) 3,14.86
			of entire budget in the above cases have tire fund occurred in the sub-head at Sl.		
	2014	Administration of Justice			
	00				
	105	Civil and Sessions Courts			
Nor	n Plan				
10.	004	City Civil and Sessions Co	urts		
		O 12,10.80	12,10.80	9,77.43	(-) 2,33.37
11.	005	Judicial Magistrates' Court	S		
		O 84,58.89	84,58.89	67,82.84	(-) 16,76.05
12.	006	O 4,95.68	nent of Judicial Magistrates Courts 4,95.68	1,75.51	(-) 3,20.17
13.	009		of Administration Recommended by the on (i) New District and Subordinate cour	ts	
		O 10,07.81	10,07.81	7,51.69	(-) 2,56.12
14.	010	Family Courts-Calcutta O 1,80.70	1,80.70	57.08	(-) 1,23.62

	Head			Total grant	Actual expenditure (₹ in lakh)	Excess (+) Saving (-)
	106	Small Cause	es Courts			
No	n Plan					
15.	001	Presidency	Courts			
		О	5,41.94	5,41.94	4,09.48	(-) 1,32.46
	110	Administrat	tors General and Official	Trustees		
No	n Plan					
16.	001	Administrat	tors General and Official	Trustees		
		О	3,44.30	3,44.30	2,39.96	(-) 1,04.34
	114	Legal Advis	sers and Counsels			
No	n Plan					
17.	002	Legal Reme	embrancer			
		O	21,12.51	21,12.51	18,37.98	(-) 2,74.53
18.	003	Governmen	t Pleader and Public Pro	secutors etc.		
		О	21,34.31	21,34.31	17,71.76	(-) 3,62.55
	2059	Public Wor	rks			
	01	Office Build	lings			
	051	Construction	n			
No	n Plan					
19.	023		e of Heritage Court Buildation of 13th Finance C	dings under the ommission (13th FC) [JD]		
		O	5,50.00	5,50.00	20.30	(-) 5,29.70
20			AN (ANNUAL PLAN	& XII TH PLAN)		
20.	SP001		tion of Justice (JD)	10.00.00	2.00.20	() 5 0 0 - 0
		О	10,00.00	10,00.00	3,09.30	(-) 6,90.70
	2070	Other Adm	ninistrative Services			
	00					
	003	Training				
No	n Plan					
21.	004	Establishme	ent of State Judicial Acad	lemy		
		О	2,68.70	2,68.70	93.40	(-) 1,75.30
22.	007		State Judicial Academy use Commission (13th FC)	under the Recommendation of [JD]		
		0	3,78.40	3,78.40	20.00	(-) 3,58.40

	Head		Total grant	Actual expenditure (₹ in lakh)	Excess (+) Saving (-)
	3454	Census Surveys and Stati	stics		
	02	Surveys and Statistics			
	111	Vital Statistics			
Noi	n Plan				
23.	001	Registration of Births, Dea	ths and Marriages (JD)		
		O 2,48.85	2,48.85	56.49	(-) 1,92.36
	Head		Total grant	Actual expenditure (₹ in lakh)	Excess (+) Saving (-)
	2235	Social Security and Welfa	are		
	60	Other Social Security and	Welfare Programmes		
	200	Other Programmes			
Noi	n Plan				
24.	037	Legal Services Authority for	or West Bengal		
		O 1,03.09 S 43.52	1,46.61	4,36.00	+2,89.39

Enhancement of fund by supplementary provision in March 2015 was stated to be required for additional provision for payment of salaries of Legal Services Authority for West Bengal. Reasons for final excess have not been intimated (July 2015).

He	ead		,	Total grant	Actual expenditure (₹ in lakh)	Excess (+) Saving (-)
2	014	Administra	tion of Justice			
	00					
;	800	Other Exper	nditure			
Non P	lan					
25.	005	Setting up o	f Special Court for C.B.I. C	Cases in West Bengal.		
		O	1,03.92	1,03.92	2,21.29	+1,17.37
26.	006	Assistance t	o the National University o	f Juridical Sciences		
		O	3,88.30	3,88.30	10,26.12	+6,37.82

Reasons for excess in the above cases have not been intimated (July 2015).

Revenue (Charged)

- (i) The appropriation closed with a saving of ₹14,95.11 lakh (13.43 per cent of budget provision).
- (ii) No portion of saving of ₹14,95.11 lakh was surrendered by the department during the year.
- (iii) Similar saving and non-surrender of fund of ₹24,32.18 lakh (21.53 per cent of budget provision) observed in the grant during 2013-2014.
- (iv) Saving occurred mainly under:

Head		Total appropriation	Actual expenditure (₹ in lakh)	Excess (+) Saving (-)
2014	Administration of Justice			
00				
102	High Court			
Non Plan				
27. 002	Original Side			
	O 21,95.62	21,95.62	19,51.78	(-) 2,43.84
28. 003	Appellate Side			
	O 70,68.29	70,68.29	59,09.88	(-) 11,58.41
29. 004	Circuit Bench of Calcutta I	High Court at Jalpaiguri		
	O 3,53.45	3,53.45	27.68	(-) 3,25.77
	Sheriffs and Reporters			
Non Plan 30. 002	Reporters (JD)			
	O 27.65	27.65	11.35	(-) 16.30

Reasons for saving in the above cases have not been intimated (July 2015). Similar saving occurred in the sub-heads at Sl. Nos. 27,28 and 29 since 2009-2010 and in the sub-head at Sl. No. 30 since 2012-2013.

(v) Excess occurred mainly under:

Head			Total appropriation			Excess (+) Saving (-)
2014	Administra	ntion of Justice				
00						
102	High Court					
Non Plan						
31. 001	Judges					
	0	14,86.37	14,86.3	7	17,35.92	+2,49.55

Reasons for excess have not been intimated (July 2015).

Capital (Voted)

- (i) The grant closed with a saving of ₹ 22,59.45 lakh(28.98 per cent of total budget provision). No portion of saving was surrendered by the department during the year.
- (ii) In view of saving of ₹ 22,59.45 lakh in the grant, supplementary provision of ₹ 7,95.79 lakh proved unnecessary.
- (iii) Similar saving was also observed in the grant during the last five years as under:

	Sa	aving
Year	Amount (₹ in lakh)	Percentage
2013-2014	39,31.83	57.44
2012-2013	34,46.17	56.55
2011-2012	28,42.14	54.80
2010-2011	30,39.94	80.00
2009-2010	19,08.73	60.02
aving occurred mainly under:	Total grant	Actual expenditure

(iv) Saving occurred mainly under :

Head

Total grant

Actual
expenditure
saving (-)

(₹ in lakh)

4059 Capital Outlay on Public Works

01 Office Buildings

051 Construction

Non Plan

32. 012 Construction of Judicial Academy under the recommendation of 13-th F.C. [JD]

Creation of fund through supplementary provision obtained in March 2015 was stated to be required for construction works of Judicial Academy. Reasons for non-utilisation of entire budgeted fund have not been intimated (July 2015).

Head		Total grant	Actual expenditure (₹ in lakh)	Excess (+) Saving (-)
4059	Capital Outlay on Pu	ıblic Works		
01	Office Buildings			
051	Construction			
Plan	STATE PLAN (ANN	IUAL PLAN & XII TH PLAN)		
33. SP035	Construction of Court Bengal[JD]	Buildings in Different Places in West		
	O 11,00.00	11,00.00	6,20.73	(-) 4,79.27
34. SP043	Administration of Just Bench of Kolkata Hig	tice - Construction of Buildings for Circuit th Court at Jalpaiguri		
	O 2,00.00	2,00.00	13.85	(-) 1,86.15
35. SP072		structure Facilities for Judiciary including entral Share) (OCASPS) [JD]		
	O 15,00.00	15,00.00	4,70.10	(-) 10,29.90
4216	Capital Outlay on He	ousing		
01	Government Resident	ial Buildings		
106	General Pool Accomm	nodation		
Plan	STATE PLAN (ANN	IUAL PLAN & XII TH PLAN)		
36. SP023		es for Judiciary Construction of Quarters for ading High Court Judges [State Share) [JD]		
	O 5,00.00	5,00.00	1,55.36	(-) 3,44.64
37. SP025		structure Facilities for Judiciary including entral Share) (OCASPS) [JD]		
	O 15,00.00	15,00.00	3,48.58	(-) 11,51.42

Reasons for saving in the above cases have not been intimated (July 2015). Similar saving occurred in the sub-heads at Sl. Nos. 33 and 34 since 2010-2011 and in the sub-head at Sl. No. 36 since 2012-2013.

(v) Excess occurred mainly under:

Head		Total grant	Actual expenditure (₹ in lakh)	Excess (+) Saving (-)
4059	Capital Outlay on Public Wo	orks		
01	Office Buildings			
201	Acquisition of Land			
Plan	STATE PLAN (ANNUAL PI	LAN & XII TH PLAN)		
38. SP008	Administration of Justice - Con Academy Complex	nstruction of West Bengal Judicial		
	O 2,00.00	2,00.00	14,37.97	+12,37.97
	Reasons for excess have not bee	en intimated (July 2015).		
4216	Capital Outlay on Housing			
01	Government Residential Build	ings		
106	General Pool Accommodation			
	CENTRALLY SPONSORED			
39. CS001	Administration of Justice Int Construction of Judicial Office			
		••	1,34.05	+1,34.05
4059	Capital Outlay on Public W	orks		
01	Office Buildings			
051	Construction			
Plan	CENTRALLY SPONSORED	(NEW SCHEMES)		
40. CS001	Administration of Justice C Different Places in West Beng	Construction of Court Buildings at gal		
			3,12.19	+3,12.19
	Reasons for incurring expendit	ure without budget provision in the	above cases have a	not been intimated

Reasons for incurring expenditure without budget provision in the above cases have not been intimated (July 2015).

321

Grant No. 35 LABOUR (All Voted)

Section	and Major Head	Total grant	Actual expenditure	Excess (+)
			(₹ in thousand)	Saving (-)
REVE	NUE -			
Major	Head			
2014	Administration of Justice			
2210	Medical and Public Health			
2230	Labour and Employment			
2235	Social Security and Welfare			
2251	Secretariat-Social Services			
Voted	-			
Orig	inal 6,86,78,76 olementary 32,05,75	7,18,84,51	6,99,09,18	(-) 19,75,33
Supp	olementary $32,05,75$			
	ount surrendered during year (31 March 2015)			Nil

CAPITAL -

Major Head

4250 Capital Outlay on Other Social Services

Voted -

Original	14,00,00	14,00,00	7,96,32	(-) 6,03,68
Supplementary	. . J			
Amount surrendered during	g			Nil
the year (31 March 2015)				

Notes and Comments -

Revenue (Voted)

(i) Though the grant closed with a saving of ₹ 19,75.33 lakh which was less than 5 per cent (actual 2.75 per cent) of the total budget provision, remarkable variations between budget provision and actual expenditure were noticed in some sub-heads.

(ii) Saving occurred mainly under:

]	Head			Total grant	Actual expenditure (₹ in lakh)	Excess (+) Saving (-)
	2210	Medical and	Public Health			
	01	Urban Healt	h Services-Allopathy			
	102	Employees S	tate Insurance Scheme			
Nor	ı Plan					
1.		Employees S	State Insurance Scheme (N	Medical Benefit)[LB]		
			28,96.05	28,96.05	20,82.10	(-) 8,13.95
2.	002	Medical Ben	efit Scheme			
		O 1	11,30.36	11,30.36	6,97.00	(-) 4,33.36
3.	003	Supervisory of for Insured P	Organisation for Hospital erson	l Planning		
		О	1,44.26	1,44.26	54.13	(-) 90.13
4.		0 1,3	t for the Insured workers 34,66.89	1,34,66.89	1,08,05.61	(-) 26,61.28
5.	005	_	he Rajyabima Ousadhala	yas		
		О	5,43.60	5,43.60	3,03.59	(-) 2,40.01
			Employment			
	01	Labour				
	001	Direction and	d Administration			
	Plan					
6.	001	Labour Com		12.04.04	0.04.06	() 100 F0
7.	002		13,84.84 of Minimum Wages for	13,84.84 Agricultural Labours [LB]	9,84.26	(-) 4,00.58
7.	002		40,42.98	40,42.98	23,67.22	(-) 16,75.76
	101	Industrial Re		70,72.70	23,07.22	(-) 10,73.70
Non 8.	Plan					
٥.	001	O	on of Trade Disputes Act. 4,07.06	4,07.06	3,26.31	(-) 80.75
9.	002			ops and Establishment Act		(-) 60.73
,.	002	O	5,22.08	5,22.08	2,22.22	(-) 2,99.86
			,	,	,	· · · · · · · · · · · · · · · · · · ·

	Head			Total grant	Actual expenditure (₹ in lakh)	Excess (+) Saving (-)
	Plan	STATE PI	LAN (ANNUAL PLAN &	& XII TH PLAN)		
10.	SP003	Bidi Work	ers' Welfare Scheme			
		O	8,00.00	8,00.00	1,23.58	(-) 6,76.42
	102	Working C	Conditions and Safety			
Nor	l Plan					
11.	001	Inspection	of Factories			
		O	7,82.33	7,82.33	5,79.11	(-) 2,03.22
12.	002	Inspection	of Steam Boilers [LB]			
		O	4,93.73	4,93.73	3,23.15	(-) 1,70.58
	02	Employme	ent			
	001	Direction a	and Administration			
Nor	ı Plan					
13.	001	Directorate	e of National Employment	t Services		
		O	4,37.29	4,37.29	3,36.51	(-) 1,00.78
14.	002	Extension	of Employment Services	[LB]		
		O	2,11.97	2,11.97	1,05.76	(-) 1,06.21
	789	Special Co	mponent Plan for SC			
	Plan	STATE PI	LAN (ANNUAL PLAN &	& XII TH PLAN)		
15.	SP003	Extension	of Employment Services			
		О	1,00.00	1,00.00	0.15	(-) 99.85
Nor	004 Plan	Research, S	Survey and Statistics			
16.	006	Udiyaman	Swanirbhar Karmasanstha	an Prakalpa(USKP)-2008		
		O	7,54.79	7,54.79	5,53.62	(-) 2,01.17
Nor	101 Plan	Employme	nt Services			
17.	001	Employme	ent Exchange			
		O	25,07.23	25,07.23	14,15.59	(-) 10,91.64
	2235	Social Sec	urity and Welfare			
	60	Other Soci	ial Security and Welfare P	Programmes		
	200	Other Prog	grammes			
Nor	ı Plan		-			
18.			r Financial Assistance to t Units (FAWLOI)	the Workers in Locked out		
		O	51,26.56	51,26.56	35,65.46	(-) 15,61.10

	Head			Total grant	Actual expenditure (₹ in lakh)	Excess (+) Saving (-)
	2251	Secretariat-S	Social Services			
	00					
	090	Secretariat				
Noi	n Plan					
19.	013	Department of	of Labour [LB]			
		О	7,93.90	7,93.90	6,27.94	(-) 1,65.96
		Reasons for	saving in the above case	es have not been intimated	(July 2015).	
	2230	Labour and	Employment			
	01	Labour				
	789	Special Com	nponent Plan for SC			
	Plan	STATE PL	AN (ANNUAL PLAN 6	& XII TH PLAN)		
20.	SP001	Bidi Worker	rs Welfare Scheme [LB]			
		0	2,00.00	2,00.00		(-) 2,00.00
		Reasons for	non-utilisation of entire	budgeted fund have not b	een intimated (July 2015).	

(iii) Saving mentioned above was partly counter-balanced by excess as under:

Head			Total grant	Actual expenditure	Excess (+) Saving (-)
				(₹ in lakh)	
2230	Labour a	and Employmen	t		
02	Employme	ent			
004	Research,	, Survey and Stat	tistics		
Plan	STATE F	PLAN (ANNUA	L PLAN & XII TH PLAN)		
21. SP003	Udiyamaı	n Swanirbhar Ka	rmasansthan Prakalpa-2008		
	O S	3,00.00 32,05.75	35,05.75	99,70.89	+64,65.14
	providing		y supplementary provision in March ance to the unemployed youth. Reas		
2235	Social Se	curity and Welf	fare		
02	Social We	elfare			
800	Other Exp	penditure			
Non Plan					
22. 009	Social W	elfare Scheme f	for the unemployed persons [LB]		
	О	1,09,73.55	1,09,73.55	1,26,46.36	+16,72.81
60	Other Soc	cial Security and	Welfare Programmes		
200	Other Pro	ogrammes			
			L PLAN & XII TH PLAN)		
23. SP008			for Unorganised Workers		
	0	10,00.00	10,00.00	19,45.25	+9,45.25
789	Special C	Component Plan f	for SC		
		,	L PLAN & XII TH PLAN)		
24. SP003	Provident Rural Are		or Unorganised Workers in Urban and		
	O	40,00.00	40,00.00	47,57.22	+7,57.22
	Reasons of	f excess in the ab	pove cases have not been intimated (Jul	y 2015).	

Capital (Voted)

- (i) The grant closed with a saving of ₹ 6,03.68 lakh (43.12 per cent of budget provision).
- (ii) No portion of saving of ₹ 6,03.68 lakh was surrendered by the department during the year.
- (iii) Saving occurred mainly under:

Head			Total grant	Actual expenditure	Excess (+) Saving (-)
				(₹ in lakh)	
4250	Capital O	utlay on Other So	cial Services		
00					
201	Labour				
Plan	STATE PI	LAN (ANNUAL P	LAN & XII TH PLAN)		
25. SP006	Construction Department		of Buildings under Labour		
	O	12,00.00	12,00.00	6,14.21	(-) 5,85.79

Reasons for saving have not been intimated (July 2015).

327

Grant No. 36 LAND AND LAND REFORMS

Section and Major Head		Total grant or appropriation	Actual expenditure	Excess (+) Saving (-)		
REVE	NUF _		(₹ in thousand)			
Major						
2029	Land Revenue					
2049	Interest Payments					
2052	Secretariat-General Services					
2053	District Administration					
2059	Public Works					
2070	Other Administrative Service	es				
2216	Housing					
2250	Other Social Services					
2401	Crop Husbandry					
2402	Soil and Water Conservation					
2506	Land Reforms					
3604	Compensation and Assignments to Local Bodies and Panchayati Raj Institutions					
Voted	-					
Orig Supp	inal 11,05,64,26 elementary 1,67,37	11,07,31,63	7,87,84,15	(-) 3,19,47,48		
Amo	unt surrendered during ear (31 March 2015)			Nil		
Charge	ed -					
Orig Sun	inal $1,00,00$ blementary $1,50,00$	2,50,00	16,08,23	+13,58,23		
Amo	ount surrendered during year (31 March 2015)			Nil		
CAPIT	`AL -					
Major						
4059	Capital Outlay on Public Wor	rks				
5475	5475 Capital Outlay on other General Economic Services					
Voted	-					
Original 31,21,61		53,21,61	40,30,02	(-) 12,91,59		
Amo	ear (31 March 2015)			Nil		
	Notes and Comments -					

Revenue (Voted)

- (i) In view of overall saving of ₹ 3,19,47.48 lakh (28.85 per cent of total budget provision) in the grant, supplementary provision of ₹ 1,67.37 lakh proved to be unjustified.
- (ii) No portion of saving was surrendered by the department during the year.

Grant No. 36 LAND AND LAND REFORMS

(iii) Similar saving was noticed in the grant during the last four years as given below:

	Saving		
Year	Amount (₹in lakh)	Percentage	
2013-2014	1,84,19.01	18.67	
2012-2013	2,46,34.97	23.80	
2011-2012	2,00,68.08	20.44	
2010-2011	1,13,57.87	12.88	

(iv) Saving occurred mainly under:

Head	Total grant	Actual	Excess (+)
		expenditure	Saving (-)
		(₹ in lakh)	

2401 Crop Husbandry

00

111 Agricultural Economics and Statistics

Plan STATE PLAN (ANNUAL PLAN & XII TH PLAN)

1. SP015 Agriculture Census Scheme (Central Share)

S 1,67.37 1,67.37 73.60 (-) 93.77

Creation of fund through supplementary provision was stated to be required for releasing additional Central Fund for implementation of Agricultural census scheme. Reasons for saving have not been intimated (July 2015).

2029 Land Revenue

00

102 Survey and Settlement Operations

Non Plan

2. 007 Demarcation of Boundary Between West Bengal and Bangladesh

O 1,05.42 1,05.42 .. (-) 1,05.42

Reasons for non-utilisation of entire budgeted fund have not been intimated (July 2015).

Grant No. 36 LAND AND LAND REFORMS

	Head		Total grant	Actual expenditure (₹ in lakh)	Excess (+) Saving (-)		
	2029	Land Revenue					
	00						
	001	Direction and Administratio	n				
No	n Plan						
3.	001	THE STATE OF THE S					
		O 55,76.48	55,76.48	31,19.52	(-) 24,56.96		
4.	003	Certificate Establishment					
		O 10,31.98	10,31.98	5,90.21	(-) 4,41.77		
5.	004	Record-room Establishment	[LR]				
		O 4,63.47	4,63.47	3,23.96	(-) 1,39.51		
6.	009	Calcutta Thika Tenancy Esta					
-	012	O 2,86.41	2,86.41	1,49.30	(-) 1,37.11		
7.	012	West Bengal Land Reform a		1.00.17	() 1 20 05		
		O 3,37.22	3,37.22	1,99.17	(-) 1,38.05		
		Collection Charges					
	n Plan						
8.	001	Establishment and other cha					
		O 14,86.97	14,86.97	6,02.78	(-) 8,84.19		
	102	Survey and Settlement Oper	rations				
	n Plan						
9.	003	Settlement Operation in Cor Land Reforms Schemes	nnection with Estate Acquisition and				
		O 6,44,01.77	6,44,01.77	4,57,26.17	(-) 1,86,75.60		
		STATE PLAN (ANNUAL					
10.	SP004	Setting up of State-level Ana at Kalyani	alysis, Research and Training Institute				
		O 1,00.00	1,00.00	3.55	(-) 96.45		
11.	SP006		Administration and Updating of Land f Survey Works Construction of wel Office [LR]				
		O 90.00	90.00	9.67	(-) 80.33		
12.	SP016	Introduction of new scheme	'Nijo Griho Nijo Bhumi' [LR]				
		O 30,00.00	30,00.00	7,73.18	(-) 22,26.82		
	103	Land Records					
	Plan	STATE PLAN (ANNUAL	PLAN & XII TH PLAN)				
13.	SP001	Survey & Resurvey and Upounder NLRMP (State Share)	dating of Survey & Settlement Records [LR]	S			
		O 10,00.00	10,00.00	3,63.23	(-) 6,36.77		
			220				

Н	[ead			Total grant	Actual expenditure (₹ in lakh)	Excess (+) Saving (-)
	105	Managemen	t of Ex-Zamindari Estates			
Non 1	Plan					
14.	002		establishment and other ch on/Final compensation[LR			
		O	17,38.04	17,38.04	10,33.50	(-) 7,04.54
	796	Tribal Areas	Sub-Plan			
]	Plan	STATE PLA	AN (ANNUAL PLAN &	XII TH PLAN)		
15. S	P004	Modernisatio Jalpaiguri	on of ARTI, Salboni & RT	ГСs at Baharampur &		
		O	1,00.00	1,00.00	15.55	(-) 84.45
2	2052	Secretariat-	General Services			
	00					
	090	Secretariat				
Non 1	Plan					
16.	012	Department	of Land & Land Reforms			
		0	14,47.34	14,47.34	10,58.22	(-) 3,89.12
2		District Adn	ninistration			
	00					
		District Esta	blishments			
Non 1		C 1 F	1.12. do			
17.	001	General Esta		1 25 25 10	1 07 42 27	() 17 01 00
			25,25.19	1,25,25.19	1,07,43.37	(-) 17,81.82
		Other Establ	ishments			
Non 1		Sub division	al Establishment			
18.	001			60.82.75	49,22.45	() 11 (0 20
	101		60,82.75	60,82.75	47,22.43	(-) 11,60.30
NI 1	101	Commission	CIS			
Non 1		General Esta	ahlishment			
17.	001	O O	6,29.91	6,29.91	4,04.09	() 2 25 92
			0,47.71	0,47.71	4,04.07	(-) 2,25.82

]	Head		Tot	al grant	Actual expenditure (₹ in lakh)	Excess (+) Saving (-)
	2070	Other Adm	inistrative Services			
	00					
	112	Rent Contro	1			
Non	Plan					
20.	001	Headquarter	rs and District Establishment			
		O	7,39.83	7,39.83	5,06.18	(-) 2,33.65
	2506 <i>00</i>	Land Refor	rms			
	101	Regulation of	of Land Holding and Tenancy			
Non	Plan					
21.	001	Integrated S	cheme on Land Reforms			
		O	40,98.20	40,98.20	24,27.37	(-) 16,70.83

Reasons for saving in the above cases have not been intimated (July 2015).

(v) Saving mentioned above was partly counter-balanced by excess mainly under :

Head			Total grant	Actual expenditure (₹ in lakh)	Excess (+) Saving (-)
2029	Land Reve	nue			
00					
102	Survey and	Settlement Operations			
Non Plan					
22. 002	Drawing O	ffice [LR]			
	O	3,24.33	3,24.33	5,05.34	+1,81.01
103	Land Recor	rds			
Plan	STATE PL	AN (ANNUAL PLAN & 2	XII TH PLAN)		
23. SP003		and Record Management Pr ASPS) [LR]	rogramme (NRLMP) (Centr	ral	
	O	15,00.00	15,00.00	21,72.01	+6,72.01
800	Other Expe	nditure			
Plan	STATE PL	AN (ANNUAL PLAN & 2	XII TH PLAN)		
24. SP002		ation of the Project e-Gover capacity Building exercise		.]	
	O	2,30.00	2,30.00	3,29.33	+99.33
	Reasons for	excess in the above cases h	ave not been intimated (Jul	y 2015).	

Revenue (Charged)

(i) The expenditure exceeded the appropriation by $\ref{13,58.23}$ lakh (actual excess : $\ref{13,58,22,545}$); the excess requires regularisation.

(ii) Excess occurred mainly under:

Head	Total	Actual	Excess (+)
	appropriation	expenditure	Saving (-)
		(₹ in lakh)	

2049 Interest Payments

- 01 Interest on Internal Debt
- 305 Management of Debt (Charged)

Non Plan

25. 004 Payment of Management Charges of Compensation Bonds [LR]

S 1,50.00 15,89.99 +14,39.99

Creation of fund through supplementary provision obtained in March 2015 was stated to be required for payment of management charges of compensation bonds to RBI. Reasons for excess have not been intimated (July 2015).

2049 Interest Payments

- 60 Interest on Other Obligations
- 911 Deduct- Recoveries of Overpayments

Non Plan

26. 001 Interest on Compensation Money Payable to Land-holders[LR]

·· 13.89 +13.89

Reasons for incurring expenditure without budget provision have not been intimated (July 2015).

(iii) Excess mentioned above was partly off-set by saving as under:

Head		Total appropriation	Actual expenditure (₹ in lakh)	Excess (+) Saving (-)		
2049	Interest Payments					
60	Interest on Other Obligat	ions				
701	Miscellaneous					
Non Plan						
27. 001	Interest on Compensation Money Payable to Land-holders [LR]					
	O 50.00	50.00	••	(-) 50.00		

Reasons for non-utilisation of entire budgeted fund have not been intimated (July 2015).

2049 Interest Payments

60 Interest on Other Obligations

701 Miscellaneous

Non Plan

28. 005 Other items [LR]

O 50.00 50.00 4.35 (-) 45.65

Reasons for saving in the above case have not been intimated (July 2015).

Capital (Voted)

- (i) In view of overall saving of $\stackrel{?}{\stackrel{?}{?}}$ 12,91.59 lakh (24.27 per cent of total budget provision) in the grant, supplementary provision of $\stackrel{?}{\stackrel{?}{?}}$ 22,00.00 lakh proved to be excessive.
- (ii) No portion of saving was surrendered by the department during the year.

(iii) Saving occurred mainly under:

29.

Head		Total grant	Actual expenditure (₹ in lakh)	Excess (+) Saving (-)
4059	Capital Outlay on Public Work	KS		
01	Office Buildings			
051	Construction			
Plan	STATE PLAN (ANNUAL PLA	AN & XII TH PLAN)		
SP004	Land Revenue - Others [LR]			
	O 30,00.00	52,00.00	39,70.76	(-) 12,29.24
	$ \begin{array}{ccc} O & & 30,00.00 \\ S & & 22,00.00 \end{array} $			

Enhancement of fund through supplementary provision was stated to be required for construction of office buildings of BL & LRO/SDLRO/DL & LRO etc at different Districts. Reasons for saving have not been intimated (July 2015).

336

Grant No. 37 LAW (All Voted)

Section and Major Head		Total grant		Actual expenditure	Excess (+) Saving (-)
REVENUE - Major Head 2052 Secretariat-Gener	al Services		(₹	in thousand)	
Voted - Original 6,24,00 Supplementary 1,19,78 Amount surrendered during the year (31 March 2015)		7,4	43,78	6,42,56	(-) 1,01,22 Nil

Notes and Comments -

S

Revenue (Voted)

- (i) In view of saving of ₹ 1,01.22 lakh (13.61 per cent of the grant), supplementary provision of ₹ 1,19.78 lakh proved to be excessive.
- (ii) No portion of the savings of ₹ 1,01.22 lakh was surrendered by the Department during the year. Similar saving occurred in the grant during the last four years as under:

	Savin	ıg
Year	Amount (₹ in lakh)	Percentage
2013-2014	2,67.32	36.31
2012-2013	1,13.67	19.22
2011-2012	2,41.39	38.04
2010-2011	1,28.59	24.12

(iii) Saving occurred mainly under:

Head		Total grant	Actual expenditure	Excess (+) Saving (-)
2052	Secretariat-General Services		(₹ in lakh)	
00				
090	Secretariat			
Non Plan				
1. 010	Law Department			
	O 6,24.00			

Augmentation of fund by supplementary provision obtained in March 2015 was stated to be required for additional requirement of establishment charges. Reasons for final saving have not been intimated (July 2015).

7,43.78

6,42.56

(-) 1,01.22

Grant No. 38 MINORITY AFFAIRS AND MADRASAH EDUCATION (All Voted)

Section and Major Head		Total grant	Actual expenditure (₹ in thousand)	Excess (+) Saving (-)		
REVEN	NUE -					
Major	Head					
2052	Secretariat-General Services					
2202	General Education					
2204	Sports and Youth Services					
2225	Welfare of Scheduled Castes, Scheduled Tribes, Other Backward Classes and Minorities					
2235	Social Security and Welfare					
2250	Other Social Services					
2251	Secretariat-Social Services					
2515	Other Rural Development Prog	grammes				
Amou		14,84,27,54	13,10,89,74	(-) 1,73,37,80 Nil		

CAPITAL -

Major Head

- 4202 Capital Outlay on Education, Sports, Art and Culture
- 4216 Capital Outlay on Housing
- 4235 Capital Outlay on Social Security and Welfare
- 4250 Capital Outlay on Other Social Services

Voted -



Notes and Comments -

Revenue (Voted)

- (i) In view of overall saving of ₹ 1,73,37.80 lakh (11.68 per cent of total budget provision) in the grant, supplementary provision of ₹ 37,85.43 lakh proved to be unjustified.
- (ii) No portion of the saving of ₹ 1,73,37.80 lakh was surrendered by the department during the year.

(iii) Saving occurred mainly under:

Head		Total grant	Actual expenditure (₹ in lakh)	Excess (+) Saving (-)	
2202	General Education				
03	University and Higher Education				
103	Government Colleges and Institutes				
Plan	STATE PLAN (ANNUAL PLAN	& XII TH PLAN)			
1. SP011	Curriculum Support and Research a	and Training of Teachers [MD]		
	O 1,00.00	2,00.72	••	(-) 2,00.72	
	S 1,00.72				

Augmentation of fund by way of supplementary provision was stated to be required for additional provisions for salaries and wages of employees of the Directorate of Madrasah Education. Reasons for non-utilisation of entire fund have not been intimated (July 2015).

2202 General Education

- 02 Secondary Education
- 001 Direction and Administration

Non Plan

1

2. 006 Payment of Service Charges to Banks [MD]
O 2,26.09 2,26.09 ... (-) 2,26.09

Head		Total grant	Actual expenditure (₹ in lakh)	Excess (+) Saving (-)
2202	General Education			
02	Secondary Education			
110	Assistance to Non-Government S	econdary Schools		
	STATE PLAN (ANNUAL PLA) Improvement of Libraries, Readir [MD]	· ·		
	O 1,40.00	1,40.00	••	(-) 1,40.00
03	University and Higher Education			
103	Government Colleges and Institut	es		
Non Plan				
4. 015	Calcutta Madrasah (MD)			
0.0	O 91.81	91.81	••	(-) 91.81
80	General			
107	Scholarships	N O WH TH DI AND		
	STATE PLAN (ANNUAL PLAN Pre-Matric Scholarship for Studer Community – 25 per cent State Sl	nts belonging to Minority		
	O 60,00.00	60,00.00	••	(-) 60,00.00
2235	Social Security and Welfare			
02	Social Welfare			
200	Other Programmes			
	STATE PLAN (ANNUAL PLA			
6. SP011	Grants-in-Aid to Wakf Board /W Wakf Properties [MD]			
7. SP028	O 1,00.00 Multi-Sectoral Development Sche (OCASPS) [MD]	1,00.00 eme for Minorities (Central Share		(-) 1,00.00
	O 3,40,00.00	3,40,00.00	••	(-) 3,40,00.00
2251	Secretariat-Social Services			
00				
090	Secretariat			
Non Plan				
8. 020	Minority Affairs and Madrasah E	ducation Department [MD]		
	O 2,83.82	2,83.82	••	(-) 2,83.82
	Reasons for non-utilisation of e (July 2015). Similar non-utilisatio during 2013-2014.			
		240		

Head		To	otal grant	Actual expenditure (₹ in lakh)	Excess (+) Saving (-)	
2202	General E	ducation				
02	Secondary	Education				
110	Assistance	to Non-Government Secondar	ry Schools			
Non Plan						
9. 013	Assistance	to Non-Government Madrasal	h [MD]			
	0 3	3,74,19.23	3,74,19.23	3,39,34.63	(-) 34,84.60	
800	Other Expe	Other Expenditure				
Plan	STATE PI	LAN (ANNUAL PLAN & XI	I TH PLAN)			
10. SP046	Incentive for Poor Girl Students of the Madrasahs under Pre-Matric Scheme [MD]					
	О	12,00.00	12,00.00	10,22.92	(-) 1,77.08	
11. SP047	Incentives for poor girl students of High Madrasahs (from class-XI to Class-XII)					
	O	6,00.00	6,00.00	3,80.94	(-) 2,19.06	
2235	Social Security and Welfare					
02	Social Welfare					
200	Other Programmes					
Plan	STATE PI	LAN (ANNUAL PLAN & XI	I TH PLAN)			
12. SP010		Aid to NGO's Implementing Proceeding of Minorities [MD]	rojects for Development			
	O	5,00.00	5,00.00	4,02.03	(-) 97.97	
13. SP018	Schemes for	or Development and Welfare o	of Minorities			
	О	52,00.00	52,00.00	43,27.19	(-) 8,72.81	
14. SP019		r Housing (EWS) for destitute Iinority Womens' Rehabilitation				
	O	20,00.00	20,00.00	18,87.00	(-) 1,13.00	

Head		Total grant	Actual expenditure (₹ in lakh)	Excess (+) Saving (-)			
2250	Other Social Services						
00							
800	Other Expenditure						
Non Plan							
15. 017	Contribution to the Board of Wakfs, West Bengal						
	O 1,41,35.91	1,41,35.91	1,14,68.90	(-) 26,67.01			
2515	Other Rural Development Programmes						
00							
800	Other Expenditure						
Plan	STATE PLAN (ANNUAL PLAN & XII TH PLAN)						
16. SP034	Assistance for running Sishu Sh	niksha Kendras (MD)					
	O 11,00.00	11,00.00	5,48.13	(-) 5,51.87			

Reasons for saving in the above cases have not been intimated (July 2015).

(iv) Saving mentioned above was partly counter-balanced by the excess as under :

Head		Tot	al grant	Actual expenditure (₹ in lakh)	Excess (+) Saving (-)			
2202	General E	General Education						
80	General							
107	Scholarship	os						
Plan	CENTRAI	L SECTOR (NEW SCHEME	S)					
17. CN009		Pre-matric Scholarship to students belonging to Minority Communities [MD]						
	S	32,85.83	32,85.83	2,25,31.22	+1,92,45.39			
	Creation of fund by way of supplementary provision was stated to be required for Pre-Matric Scholarship for students belonging to Minority Communities (Central Fund). Reasons for excess have not been intimated (July 2015).							
	General Ed							
01	Elementary							
108	Text Books							
		AN (ANNUAL PLAN & XII	ŕ					
18. SP005		Nationlised Text Book for Chil		4.00.40	.1.00.40			
02	O Secondary	3,00.00	3,00.00	4,08.48	+1,08.48			
	•		0.11					
		to Non-Government Secondary						
		AN (ANNUAL PLAN & XII for Common Rooms for Girls, T lities [MD]						
	O	2,00.00	2,00.00	4,64.40	+2,64.40			
03	University	and Higher Education						
103	Governmen	nt Colleges and Institutes						
Non Plan								
20. 017	Aliah Univ	ersity						
	0	42,53.31	42,53.31	48,26.01	+5,72.70			

	Head		То	tal grant	Actual expenditure (₹ in lakh)	Excess (+) Saving (-)	
	2235	Social Secu	urity and Welfare				
	02	Social Wel	fare				
	200	Other Prog	Other Programmes				
	Plan	STATE PI	STATE PLAN (ANNUAL PLAN & XII TH PLAN)				
21.	SP016	Multi-Secto (OCASPS)	oral Development Scheme for I [MD]	Minorities (State Share)			
		O	50,00.00	50,00.00	99,64.09	+49,64.09	
22.	SP022	Integrated	Minority Development Scheme				
		O	50,00.00	50,00.00	51,12.32	+1,12.32	
23.	SP027	Talent Support Programme for Meritorious Minority Students [MD]					
		O	70,00.00	70,00.00	1,24,65.61	+54,65.61	
	2515	Other Rural Development Programmes					
	00						
	800	Other Expe	enditure				
	Plan	STATE PI	LAN (ANNUAL PLAN & XII	TH PLAN)			
24.	SP033	Assistance	for running Madrasha Shiksha	Kendras (MD)			
		O	17,00.00	17,00.00	33,92.83	+16,92.83	

Reasons for excess in the above cases have not been intimated (July 2015). Similar excess was occurred in the sub-head at Sl. No. 20 during 2013-2014.

Capital (Voted)

- (i) The grant closed with a saving of ₹ 2,02,23.59 lakh (23.38 per cent of budget provision).
- (ii) No portion of the saving of ₹ 2,02,23.59 lakh was surrendered by the department during the year.
- (iii) Similar persistent saving was noticed in the grant during the last five years as under :

Saving

V	Amount	D
Year	(₹in lakh)	Percentage
2013-2014	3,12,85.81	71.43
2012-2013	1,43,83.73	65.68
2011-2012	63,86.20	65.17
2010-2011	99,14.12	93.98
2009-2010	24,85.03	54.01

(iv) Saving occurred mainly under:

	Head			Total grant	Actual expenditure (₹ in lakh)	Excess (+) Saving (-)		
	4202	Capital (Outlay on Education,	Sports, Art and Culture				
	01	General	Education					
	201	Elementary Education						
	Plan	STATE PLAN (ANNUAL PLAN & XII TH PLAN)						
25.	SP004	Development of Aliah University [MD]						
		O	1,25,00.00	1,25,00.00	1,24,14.32	(-) 85.68		
	4235 <i>02</i>	Capital Outlay on Social Security and Welfare Social Welfare						
	800	Other Expenditure						
	Plan	STATE PLAN (ANNUAL PLAN & XII TH PLAN)						
26.	SP002							
		O	2,17,00.00	2,17,00.00	6,00.80	(-) 2,10,99.20		
27.	SP004	Setting u	p of new Educational l	Institutions for Minorities (MD)				
		O	10,00.00	10,00.00	4,53.74	(-) 5,46.26		
28.	SP006	Multi-Se (OCASP		heme for Minorities (Central Sha	re)			
		О	4,00,00.00	4,00,00.00	3,86,31.91	(-) 13,68.09		

Reasons for saving in the above cases have not been intimated (July 2015).

(v) Saving mentioned above was partly counter-balanced by excess as under :

Н	lead		To	Actual expenditure (₹ in lakh)	Excess (+) Saving (-)		
4	4250	Capital Ou	ıtlay on Other Social Service	es			
	00						
	800	O Other Expenditure					
]	Plan	n STATE PLAN (ANNUAL PLAN & XII TH PLAN)					
29. S	P001	Scheme for construction of hostels for Minority Students in the districts					
		O	32,00.00	32,00.00	36,00.53	+4,00.53	

Reasons for excess in the above case have not been intimated (July 2015).

4235 Capital Outlay on Social Security and Welfare

02 Social Welfare

800 Other Expenditure

Plan STATE PLAN (ANNUAL PLAN & XII TH PLAN)

30. SP007 Multi-Sectoral Development scheme for Minorities (State Share) (OCASPS) [MD]

·· 25,63.06 +25,63.06

Reasons for incurring expenditure without budget provision have not been intimated (July 2015).

Section and Major Head	Total grant or appropriation	Actual expenditure (₹ in thousand)	Excess (+) Saving (-)				
REVENUE -							
Major Head							
2049 Interest Payments							
2052 Secretariat-General Services	S						
2215 Water Supply and Sanitation	5 Water Supply and Sanitation						
2217 Urban Development	217 Urban Development						
	3604 Compensation and Assignments to Local Bodies and Panchayati Raj Institutions						
Voted - Original 44,10,94,68	44,10,94,68	39,92,52,80	(-) 4,18,41,88				
Supplementary \(\) Amount surrendered during the year (31 March 2015)							
Charged - Original Supplementary Amount surrendered during the year (31 March 2015)		1,69,59	+1,69,59 Nil				
CAPITAL -							
Major Head							
4059 Capital Outlay on Public Wo	orks						
4215 Capital Outlay on Water Su	pply and Sanitation						
4217 Capital Outlay on Urban De	velopment						
6217 Loans for Urban Developme	ent						
Voted - Original 2,13,42,00 Supplementary Amount surrendered during the year (31 March 2015)	2,13,42,00	57,73,55	(-) 1,55,68,45 1,43,79,89				

Notes and Comments -

Revenue (Voted)

- (i) The grant closed with a saving of ₹4,18,41.88 lakh (9.49 per cent of budget provision).
- (ii) Out of overall saving ₹ 4,18,41.88 lakh, surrender of ₹ 4,24,84.85 lakh proved injudicious.
- (iii) Similar saving of $\stackrel{?}{\stackrel{\checkmark}{}}$ 11,81,69.05 lakh (28.06 per cent of budget provision) occurred in the grant during 2013-2014.

(iv) Saving occurred mainly under:

Head Companies Companie	+)
05 Other Urban Development Schemes 051 Construction Plan STATE PLAN (ANNUAL PLAN & XII TH PLAN) 1. SP003 Construction/Re-development of Housing of the Urban Poor [MA] O 36,00.00 R (-) 9,00.00 Plan 2. 019 Fixed Grant to the Municipal Corporations and other Urban Local Bodies towards Salaries of their Employees. O 4,50,00.00 R (-) 28,43.61 4,21,56.39 4,21,56.39	
O51 Construction Plan STATE PLAN (ANNUAL PLAN & XII TH PLAN) 1. SP003 Construction/Re-development of Housing of the Urban Poor [MA] O 36,00.00 R (-) 9,00.00 Plan (-) 9,00.00 O 36,00.00 R (-) 9,00.00 O 36,00.00 R (-) 9,00.00 O 4,50,00.00 R (-) 28,43.61 O 4,50,00.00 R (-) 28,43.61 O 4,50,00.00 O 5,50.00 O 5,50.0	
Plan STATE PLAN (ANNUAL PLAN & XII TH PLAN) 1. SP003 Construction/Re-development of Housing of the Urban Poor [MA] O 36,00.00 R (-) 9,00.00 Plan 27,00.00 Non Plan 2. 019 Fixed Grant to the Municipal Corporations and other Urban Local Bodies towards Salaries of their Employees. O 4,50,00.00 R (-) 28,43.61 4,21,56.39 4,21,56.39 3. 023 Urban Primary Health Care Service [MA]	
1. SP003 Construction/Re-development of Housing of the Urban Poor [MA] O 36,00.00 R (-) 9,00.00 191 Assistance to Municipal Corporation Non Plan 2. 019 Fixed Grant to the Municipal Corporations and other Urban Local Bodies towards Salaries of their Employees. O 4,50,00.00 R (-) 28,43.61 3. 023 Urban Primary Health Care Service [MA]	
O 36,00.00 R (-) 9,00.00 191 Assistance to Municipal Corporation Non Plan 2. 019 Fixed Grant to the Municipal Corporations and other Urban Local Bodies towards Salaries of their Employees. O 4,50,00.00 R (-) 28,43.61 3. 023 Urban Primary Health Care Service [MA]	
191 Assistance to Municipal Corporation Non Plan 2. 019 Fixed Grant to the Municipal Corporations and other Urban Local Bodies towards Salaries of their Employees. O 4,50,00.00 R (-) 28,43.61 3. 023 Urban Primary Health Care Service [MA]	
Non Plan 2. 019 Fixed Grant to the Municipal Corporations and other Urban Local Bodies towards Salaries of their Employees. O 4,50,00.00 R (-) 28,43.61 3. 023 Urban Primary Health Care Service [MA]	••
 O19 Fixed Grant to the Municipal Corporations and other Urban Local Bodies towards Salaries of their Employees. O 4,50,00.00 R (-) 28,43.61 4,21,56.39 4,21,56.39 4,21,56.39 4,21,56.39 O23 Urban Primary Health Care Service [MA] 	
Bodies towards Salaries of their Employees. O	
3. 023 Urban Primary Health Care Service [MA]	
3. 023 Urban Primary Health Care Service [MA]	••
$ \begin{array}{cccccccccccccccccccccccccccccccccccc$	
()=,==:==	••
Plan STATE PLAN (ANNUAL PLAN & XII TH PLAN)	
4. SP005 Development of Municipal areas-Water Supply facilities (spot sources) to the Urban Local Bodies outside CMDA	
O 35,00.00 R (-) 4,53.31 $30,46.69$ 30,46.69	
R (-) 4,53.31	
5. SP043 Grants for ongoing Schemes of erstwhile BMS Programme	
$ \begin{array}{ccc} O & 2,50.00 \\ R & (-) 1,18.25 \end{array} \} $ 1,31.75	
R (-) $1,18.25$	••
6. SP063 Rajib Awas Yojana (Central Share)	
_	
$ \begin{array}{ccc} O & 20,00.00 \\ R & (-) 13,12.49 \end{array} $ 6,87.51 6,87.51	••
7. SP064 Rajib Awas Yojana (State Share)	
$ \begin{array}{ccc} O & 7,50.00 \\ R & (-)2,50.00 \end{array} $ 5,00.00 5,00.00	••

	Head		Total grant	Actual expenditure (₹ in lakh)	Excess (+) Saving (-)
8.	SP068	Urban Primary Health Care Service[M	[A]		
		O 1,92.00 R (-) 93.72	98.28	98.28	
9.	SP073	Kolkata Municipal Corporation for Ko Improvement Investment Program (KE [EAP] [MA]			
		O 24,65.00 R (-) 15,15.00	9,50.00	9,50.00	
10.	SP076	National Urban Livelihood Mission (S	tate Share) (OCASPS) [MA	\]	
		O 9,70.00 R (-) 4,92.49	4,77.51	4,77.51	
	192	Assistance to Municipalities / Municip	al Councils		
		STATE PLAN (ANNUAL PLAN & 2			
11.	SP007	Grants to Municipalities for ongoing so programmes	chemes of erstwhile BMS		
		O 45,40.00 R (-) 1,42.62	43,97.38	43,97.38	
12.	SP009	Grants to Municipalities for UIDSSM7 (State Share)(JNURM) [MA]	Γ & IHSDP under JNNURN	Л	
		O 91,00.00 R (-) 69,80.97	21,19.04	21,19.04	••
13.	SP016	West Bengal Urban Employment Sche	me [MA]		
		O 1,66,27.35 R (-) 38,96.75	1,27,30.61	1,27,30.61	
14.	SP018	Rajib Awas Yojana (State Share)			
		O 15,90.00 R (-) 12,81.28	3,08.72	3,08.72	••

Head	Total	grant	Actual expenditure (₹ in lakh)	Excess (+) Saving (-)
15. SP019	Urban Primary Health Care Service[MA]			
	O 6,08.00 R (-) 2,99.79	3,08.21	3,08.21	
16. SP024	National Urban Livelihood Mission (State S	hare) (OCASPS) [MA]	
	O 19,00.00 R (-) 9,65.33	9,34.67	9,34.67	
193	Assistance to Nagar Panchayats/Notified Ar equivalent thereof	ea Committees or		
Non Plan				
17. 006	Fixed Grant to the Notified Authorities towaremployees	ards Salaries of their		
	O 2,50.00 R (-) 91.30	1,58.70	1,58.70	
18. 007	Dearness concession to the employees of the	e Notified Authorities		
	O 2,00.00 R (-) 96.81	1,03.19	1,03.19	••
	(-) 96.81			
Plan	STATE PLAN (ANNUAL PLAN & XII T	H PLAN)		
19. SP006	Development of Notified Areas [MA]			
	O 15,60.00 R (-) 8,33.13	7,26.87	7,26.87	••
20. SP007	Grants to Notified Authorities for ongoing s BMS Programmes [MA]	chemes of erstwhile		
	O 1,10.00 R (-) 1,05.24	4.76	4.76	
Plan	Special Component Plan for SC STATE PLAN (ANNUAL PLAN & XII T	*		
21. SP023	Construction/Re-development of Housing of O 11,00.00 R (-) 2,75.00	f the Urban Poor [MA] 8,25.00	8,25.00	

Head	1	Total grant	Actual expenditure (₹ in lakh)	Excess (+) Saving (-)
22. SP02	26 Rajib Awas Yojana (Central Share)			
	O 17,60.00 R (-) 13,02.92	4,57.08	4,57.08	
23. SP02	27 Rajib Awas Yojana (State Share)			
	$ \begin{array}{ccc} O & & 6,60.00 \\ R & & (-) 3,71.30 \end{array} $	2,88.70	2,88.70	
24. SP02	9 National Urban Livelihood Mission	ı (State Share) (OCASPS)	[MA]	
	O 8,80.00 R (-) 4,47.03	4,32.97	4,32.97	••
25. SP03	National Urban Livelihood Mission [MA]			
	O 71,40.00 R (-) 62,14.18	9,25.82	9,25.82	
79	6 Tribal Areas Sub-Plan			
Pla	n STATE PLAN (ANNUAL PLAN	& XII TH PLAN)		
26. SP00	9 Grants for UIDSSMT & IHSDP und [MA]	der JNNURM (State Share)	
	O 9,00.00 R (-) 7,23.42	1,76.59	1,76.59	
27. SP01	0 Grants for UIDSSMT & IHSDP une [MA]	der JNNURM (Central Sha	are)	
	O 15,00.00 R (-) 14,60.67	39.33	39.33	••
28. SP01	6 National Urban Livelihood Mission	n (State Share) (OCASPS)	[MA]	
	O 2,40.00 R (-) 1,19.00	1,21.00	1,21.00	

Head	Total		Actual xpenditure (₹ in lakh)	Excess (+) Saving (-)
29. SP017	National Urban Livelihood Mission (Central [MA] O 7,20.00 R (-) 6,26.64	93.36 (OCASPS)	93.36	
001	General Direction and Administration STATE PLAN (ANNUAL PLAN & XII T	H PLAN)		
30. SP001	Establishment of an institute of Local Gover Studies O 2,00.00 R (-) 1,13.60	nment and Urban 86.40	86.40	
Plan	Assistance to Municipal Corporations STATE PLAN (ANNUAL PLAN & XII T Grants to Urban Local Bodies as per Recom State Finance Commission (GLB) [MA] O 78,27.94 R (-) 11,00.09	, and the second	67,27.85	
Plan	Assistance to Municipalities /Municipal Course STATE PLAN (ANNUAL PLAN & XII T) Grants to Urban Local Bodies as per Recom State Finance Commission (GLB) [MA] O 1,39,22.87 R (-) 43,69.05	H PLAN)	95,53.82	
Plan	Special Component Plan for SC STATE PLAN (ANNUAL PLAN & XII T Grants to Urban Local Bodies as per recommodinate Commission (GLB) [MA] O 74,87.89 R (-) 17,36.13		57,51.77	

	Head	Tota	al grant	Actual expenditure (₹ in lakh)	Excess (+) Saving (-)
	79	6 Tribal Areas Sub-Plan		(v m mun)	
	Plai	STATE PLAN (ANNUAL PLAN & XII	TH PLAN)		
34.	SP003	Grants to Urban Local Bodies as per Recor State Finance Commission (GLB) [MA]	mmendation of Third		
		O 9,30.12 R (-) 1,81.40	7,48.72	7,48.72	
	800	Other Expenditure			
	Plan	STATE PLAN (ANNUAL PLAN & XII	TH PLAN)		
35.	SP002	Construction of Municipal Buildings [MA]			
		O 15,00.00 R (-) 6,65.64	8,34.36	8,34.36	••
	00	Compensation and Assignments to Local Bodies and Panchayati Raj Institutions Entertainment Tax	I		
Nor	ı Plan				
36.		Grantsin-Aid to the Municipal Corporation Bodies	on and other Local		
		O 86,46.50 R (-) 17,59.32	68,87.18	68,87.18	••
N I		Taxes on Vehicles			
	Plan	Grants-in-aid to Calcutta Municipal Corpor	ration		
37.	001	• •		7 06 75	
		$ \begin{array}{ccc} O & & 10,49.00 \\ R & & (-) 2,62.25 \end{array} $	7,86.75	7,86.75	••
38.	002	Grants-in-aid to Municipalities			
		O 27,99.21 R (-) 5,46.52	22,52.69	22,52.69	

				Total grant	Actual	Excess (+)
Н	Iead				expenditure	Saving (-)
					(₹ in lakh)	
	200	Other Mis	cellaneous Compen	sations and Assignments		
Non	Plan					
39.	021	realised on	trades, professions	cipal Corporation in lieu of taxes and callings		
		O	8,00.00	6,00.00	6,00.00	••
		R (8,00.00			
40.	024	C.M.D.A. A callings [M	Area in lieu of taxes	/Urban Local Bodies Outside realised on trades, professions and 4,75.28	4,75.28	

Reasons for surrender of funds based on actual expenditure in the above cases have not been intimated (July 2015).

2217 Urban Development

- 05 Other Urban Development Schemes
- 191 Assistance to Municipal Corporation

Plan STATE PLAN (ANNUAL PLAN & XII TH PLAN)

41. SP056 Grants for UIDSSMT & IHSDP under JNNURM (Central Share) [MA]

O 75,00.00 ... (-) 75,00.00

Reasons for non-utilisation of entire budgeted fund have not been intimated (July 2015).

Head	Total grant	Actual expenditure (₹ in lakh)	Excess (+) Saving (-)
2215	Water Supply and Sanitation		
02	Sewerage and Sanitation		
789	Special Component Plan for SC		
Plan	STATE PLAN (ANNUAL PLAN & XII TH PLAN)		
42. SP001	Programme for Liberation of Scavengers by conversion of privies into Sanitary Latrines in Municipal Towns (State Share) [MA]	.	
	O 5,00.00 R (-) 5,00.00		
2217	Urban Development		
01	State Capital Development		
101	Greater Calcutta Development Scheme		
Non Plan			
43. 008	Grants to Kolkata Municipal Corporation to supplement its water supply, sewerage and drainage account $ \begin{array}{ccccccccccccccccccccccccccccccccccc$		
05	Other Urban Development Schemes		
191	Assistance to Municipal Corporation		
Non Plan			
44. 022	Assistance to ULBs as General Performance Grant as recommend by the 13th Finance Commission O 65,62.00 R (-) 65,62.00		
Plan	STATE PLAN (ANNUAL PLAN & XII TH PLAN)		
	Grants for UIDSSMT & IHSDP under JNNURM (State Share) [MA]		
	O 57,00.00 R (-) 57,00.00	••	
	R (-) $57,00.00$		
46. SP066	State Share for construction of Sports Complex at Deshbandhu Park, Kolkata O 1,50.00		
	R (-) 1,50.00	••	••

Head	Total grant	Actual expenditure (₹ in lakh)	Excess (+) Saving (-)
47. SP070	ACA for Construction of Booster Pumping Station near Lag Road Kolkata under ACA (State Share) O 1,00.00 R (-) 1,00.00	yalka 	
48. SP071	Grants towards Urban Statistics for Human Resources and Assessment (USHA) Scheme (Central Share) O 1,00.00 R (-) 1,00.00		
Non Plan	Assistance to Municipalities / Municipal Councils Ad-hoc Bonus to the employees of Municipalities O 1,50.00 " R (-) 1,50.00		
50. 019	Assistance to ULBs as General Performance Grant as recomby the 13th Finance Commission O 1,28,43.00 R (-) 1,28,43.00	nmended ••	
	STATE PLAN (ANNUAL PLAN & XII TH PLAN) Italian Govt. Aided Liquid & Solid Waste Management in s 14 ULBs in West Bengal(EAP) [MA] O 4,00.00 R (-) 4,00.00	selected 	
52. SP014	Italian Govt Aided Liquid & Solid Waste Management in s 14 ULBs in West Bengal (State Share) O 1,00.00 R (-) 1,00.00	elected 	

Head	Total grant	Actual expenditure	Excess (+) Saving (-)		
193	Assistance to Nagar Panchayats /Notified Area Commequivalent thereof	nittees or (₹ in lakh)			
Plar	STATE PLAN (ANNUAL PLAN & XII TH PLAN	1)			
53. SP010	Grants to the Notified Authorities for UIDSSMT & IH JNNURM (State Share) (JNURM) [MA]	SDP under			
	O 5,00.00 \	••	••		
	O 5,00.00 R (-) 5,00.00				
54. SP011	Grants to the Notified Authorities for UIDSSMT & IH JNNURM (Central Share)	SDP under			
	O 8.00.00	••	••		
	O 8,00.00 R (-) 8,00.00				
	Reasons for withdrawal of entire funds by way of re-appropriation / surrender in the above c have not been intimated (July 2015).				
2217	Urban Development				
05	Other Urban Development Schemes				
789	Special Component Plan for SC				
Plan	n STATE PLAN (ANNUAL PLAN & XII TH PLAN)				
55. SP022	Grants to UDISSMT & IHSDP under JNNURM (Cent [MA]	ral Share)			
	O 55,00.00 \ 1,44.21	••	(-) 1,44.21		
	$ \begin{array}{ccc} O & 55,00.00 \\ R & (-) 53,55.79 \end{array} $				

Reasons for withdrawal of fund by way of surrender / re-appropriation and non-utilisation of residual fund have not been intimated (July 2015).

Head	נ	Fotal grant	Actual expenditure (₹ in lakh)	Excess (+) Saving (-)
2052	Secretariat-General Services			
00				
090	Secretariat			
Non Plan				
56. 011	Department of Municipal Affairs			
	O 5,45.80 R (-) 1,25.85	4,19.95	4,20.00	+0.05
	,			
2215	Water Supply and Sanitation			
01	Water Supply			
101	Urban Water Supply Programmes			
Non Plan				
57. 005	O & M of Municipal Water Supply Sch			
	O 17,60.01 R (-) 4,09.23	13,50.78	14,17.51	+66.74
2217	Urban Development			
05	Other Urban Development Schemes			
191	Assistance to Municipal Corporation			
	STATE PLAN (ANNUAL PLAN & X West Bengal Urban Employment Schen	· ·		
	O 84,93.75 R (-) 38.39	84,55.37	49,55.37	(-) 35,00.00
	R (-) 38.39 \int			
59. SP077	National Urban Livelihood Mission (Ce [MA]	entral Share) (OCASPS	5)	
	O 79,10.00 R (-) 84.33	78,25.67	10,25.67	(-) 68,00.00
	R (-) 84.33			

	Head		Total grant	Actual expenditure	Excess (+) Saving (-)
	192	Assistance to Municipalities / Mu	nicipal Councils	(₹ in lakh)	
No	n Plan				
60.	007	Fixed Grant to the Municipalities employees	s towards Salaries of their		
			2,27,27.96	2.27.36.22	+8.27
		O 3,15,00.00 R (-) 87,72.04	, , ,	, .,	
61.	008	Dearness concession to the emplo	oyees of Municipalities [MA]		
		O 1,60,50.00 R (-) 6,13.42	1,54,36.58	1,55,01.50	+64.92
		R $(-) 6,13.42$			
62.	022	Urban Primary Health Care Serv	ice (MA)		
		O 44,47.07 R (-) 8,43.53	36,03.54	34,33.95	(-) 1,69.59
		(-) 8,43.53			
	Dlan	STATE PLAN (ANNUAL PLA	N. P. VII TH DI AND		
63.		Grants to Municipalities for UID (Central Share)		RM	
			1,51,94.49	21,94.49	(-) 1,30,00.00
		O 1,52,00.00 R (-) 5.51			.,,,,
64.	SP017	Rajib Awas Yojana (Central Sha	re) [MA]		
		O 42,40.00	42,35.87	9,35.87	(-) 33,00.00
		R $(-) 4.13$			
65.	SP025	National Urban Livelihood Missi [MA]	ion (Central Share) (OCASPS)		
		O 1,07,45.00 R (-) 24,74.61	82,70.39	13,93.28	(-) 68,77.11
		R $(-)$ 24,74.61			
	789	Special Component Plan for SC			
		STATE PLAN (ANNUAL PLA			
66.	SP018	Grants for UIDSSMT & IHSDP [MA]	under JNNURM (State Share)		
		O 33,00.00 R (-) 26,52.52	6,47.48	6,51.01	+3.53
		R $(-)$ 26,52.52			

Hea	ad		Total grant	Actual expenditure (₹ in lakh)	Excess (+) Saving (-)
67. SP0)25	West Bengal Urban Employment Sc	heme [MA]		
		O 77,00.00 R (-) 23,20.82	53,79.19	53,91.32	+12.14
79	96	Tribal Areas Sub-Plan			
Pla	an	STATE PLAN (ANNUAL PLAN 6	& XII TH PLAN)		
68. SP0)13	West Bengal Urban Employment Sc	heme [MA]		
		O 21,00.00 \	14,57.05	14,56.83	(-) 0.22
		O 21,00.00 R $(-)$ 6,42.95			
ć	80	General			
0	01	Direction and Administration			
		Direction and Administration			
Non Pla		Municipal Administration [MA]			
69. 0			0.15.02	7.00.61	() 25 42
		O 11,69.71 R (-) 3,54.68	8,15.03	7,89.61	(-) 25.42
70. 0	002	Directorate of Municipal Engineerin	ıg [MA]		
		O 28,72.15	21,83.48	21,89.24	+5.76
		O 28,72.15 R (-) 6,88.67			
71. 0	003	Planning, execution and supervision	of Municipal Development		
		O 4,62.61	2,67.65	2,94.58	+26.93
		R (-) 1,94.96			

Withdrawal of funds by way of re-appropriation / surrender and final saving / excess in the above cases have not been intimated (July 2015).

(v) Saving mentioned above was partly counter-balanced by excess as under:

Excess (+) Actual **Total grant** expenditure Saving (-) Head (₹ in lakh) 2217 Urban Development 05 Other Urban Development Schemes 191 Assistance to Municipal Corporation Non Plan 020 Dearness Concession to the employees of Municipal Corporations 72. & other U.L. Bodies in KMD & Non-KMD Areas [MA] 2,94,25.00 } O 2,96,42.84 2,96,42.84 R

Enhancement of fund by way of re-appropriation was stated to be required to meet up the dearness grant for March 2015 to the employees of Municipal Corporations.

2217 Urban Development

05 Other Urban Development Schemes

191 Assistance to Municipal Corporation

Plan STATE PLAN (ANNUAL PLAN & XII TH PLAN)

73. SP001 Development of Municipal areas

 $\begin{array}{ccc}
O & 78,00.00 \\
R & 1,48,96.23
\end{array}$ 2,26,96.23
2,26,96.23

192 Assistance to Municipalities / Municipal Councils

Plan STATE PLAN (ANNUAL PLAN & XII TH PLAN)

74. SP006 Development of Municipal Areas (Municipalities)

O 79,40.00 R 1,24,47.28 1,24,80.30 +33.02

Enhancement of funds in the above sub-heads by way of re-appropriation to and from the different sub-heads within the grant was stated for implementing various on going projects under KMC & HMC for Development of Municipal Area. Reasons for final excess in the sub-head at Sl. No. 74 have not been intimated (July 2015).

1	Head			Total grant	Actual expenditure (₹ in lakh)	Excess (+) Saving (-)		
	2217	Urban Dev	elopment					
	05	Other Urba	an Development Schemes					
	192	Assistance	Assistance to Municipalities / Municipal Councils					
Non	Plan							
75.	023		ther Urban Local Bodies ex of electricity charges/dues	xcept KMC & HMC for payable to WBSEDCL/CES	SC			
		O	10,00.00	61,49.00	4,71,50.11	+4,10,01.11		
		R	10,00.00 } 51,49.00 }					
	Reasons for enhancement of fund in the sub-head by way of re-appropriation from different sub-heads under 'Non-Plan' within the grant and final excess have not been intimated (July 2015).							
	2217	Urban Development						
	05	Other Urba	Other Urban Development Schemes					
	191	Assistance	to Municipal Corporation					
Non	Plan							
76.	009	Grants to L	ocal Bodies in Connection	with their Election				
		O	1,00.00 32,41.89	33,41.89	33,41.89	••		
		R	32,41.89					
77.	021		to Urban Local Bodies as gled by the 13th Finance C					
		O	96,41.00 10,68.45	1,07,09.45	1,07,09.45	••		
		R	10,68.45					
	192 Assistance to Municipalities / Municipal Councils							
Non	Plan							
78.	003	Grants to M	Sunicipalities to meet in co	nnection with their election				
		O R	1,65.00 44,49.22	46,14.22	46,14.22			
79.	009			grant as recommended by the	;			
			ce Commission [MA]	2,09,64.84	2,09,64.84	••		
		R	20,94.84					

I	Head		Total grant	Actual expenditure (₹ in lakh)	Excess (+) Saving (-)
		Assistance to Nagar Panchaya equivalent thereof	nts/Notified Area Committees or		
Non	Plan				
80.	003	Grants to Notified Authorities election [MA]	to meet in connection with their		
		O 35.00	2,68.89	2,68.89	
		O 35.00 R $2,33.89$			
	80	General			
	800	Other Expenditure			
Non	Plan				
81.	001	Grant to CMC / HMC for adju	ustment of Energy Bills of CESC		
		O 1,19,90.00	3,37,88.00	3,37,88.00	••
		$ \begin{array}{ccc} O & & 1,19,90.00 \\ R & & 2,17,98.00 \end{array} $, ,	, ,	
		Reasons for enhancement of fi specifically intimated (July 20)	unds based on actual expenditure i 15).	n the above sub-head	ls have not been

2217 Urban Development

05 Other Urban Development Schemes

789 Special Component Plan for SC

Plan STATE PLAN (ANNUAL PLAN & XII TH PLAN)

82. SP004 Basic Minimum Service

. 1,14.00 +1,14.00

Reasons for incurring expenditure without budget provision have not been intimated (July 2015).

Head		Total grant	Actual expenditure (₹ in lakh)	Excess (+) Saving (-)		
2217	Urban Development					
05	Other Urban Development Schemes					
789	Special Component Plan for SC					
	an STATE PLAN (ANNUAL PLAN & XII TH PLAN) 101 Development of Municipal Areas [MA]					
	O 77,00.00 R (-) 2,20.80	74,79.20	80,32.18	+5,52.98		
Reasons for surrender of fund and final excess have not been intimated (July 2015).						

Revenue (Charged)

- (i) Expenditure of ₹1,69.59 lakh (actual excess: ₹ 1,69,58,541) in the appropriation without any budget provision requires regularisation.
- (ii) Excess occurred mainly under:

Head		Total appropriation	Actual expenditure (₹ in lakh)	Excess (+) Saving (-)
2049	Interest Payments			
60 101	Interest on Other Obligations Interest on Deposits (Charged)			
Non Plan				
84. 009	. 009 Interest on Finance Commission Grants relating to MA Deptt [MA]			
		••	1,69.59	+1,69.59

Reasons for incurring expenditure without budget provision have not been intimated (July 2015).

Capital (Voted)

- (i) The grant closed with a saving of ₹ 1,55,68.45 lakh (72.95 per cent of budget provision). Out of overall saving of ₹ 1,55,68.45 lakh, the department surrendered ₹ 1,43,79.89 lakh during the year.
- (ii) Similar persistent saving was noticed in the grant during the last five years as under :

	Sav	rings
Year	Amount (₹ in lakh)	Percentage
2013-2014	70,78.18	22.77
2012-2013	1,75,24.09	40.70
2011-2012	1,14,72.63	38.48
2010-2011	59,90.34	25.73
2009-2010	1,19,08.32	60.87

(iii) Saving occurred mainly under:

Head		Total grant	Actual expenditure (₹ in lakh)	Excess (+) Saving (-)	
4217	Capital Outlay on Urban Devel	lopment			
60	Other Urban Development Schen	nes			
192	Assistance to Municipalities / Municipal Councils				
Plan	STATE PLAN (ANNUAL PLAN & XII TH PLAN)				
. SP001	Water Supply Schemes for Urban	n Local Bodies			
	O 40,00.00	31,39.74	32,92.56	+1,52.82	

Reasons for surrender of fund and final excess have not been intimated (July 2015).

6217 Loans for Urban Development

(-) 8,60.26

85.

60 Other Urban Development Schemes

191 Loans to Municipal Corporation

Plan STATE PLAN (ANNUAL PLAN & XII TH PLAN)

86. SP017 Loans to Kolkata Municipal Corporation for Kolkata Environmental Improvement Program (KEIIP) (ADB) [EAP] [MA]

Reasons for surrender of fund and non-utilisation of the rest fund have not been intimated (July 2015).

4215 Capital Outlay on Water Supply and Sanitation

01 Water Supply

101 Urban Water Supply

Plan STATE PLAN (ANNUAL PLAN & XII TH PLAN)

87. SP003 Piped Water Supply Scheme under BRGF

$$\begin{array}{ccc}
O & 36,00.00 \\
R & (-) 26,13.08
\end{array}$$
9,86.92
9,86.92

Head		Total grant	Actual expenditure (₹ in lakh)	Excess (+) Saving (-)			
789	Special component plan for SC		(\makii)				
Plan	Plan STATE PLAN (ANNUAL PLAN & XII TH PLAN)						
88. SP011	Piped Water Supply Scheme under Bl	RGF					
	O 11,00.00 R (-) 7,98.44	3,01.56	3,01.56	••			
796	Tribal Areas Sub-Plan						
	STATE PLAN (ANNUAL PLAN & XII TH PLAN)						
89. SP012	Piped Water Supply Scheme under Bl	RGF					
	O 3,00.00 R (-) 2,17.76	82.24	82.24				
	-						
4217	Capital Outlay on Urban Development						
60	Other Urban Development Schemes						
050	Land						
Plan	STATE PLAN (ANNUAL PLAN & XII TH PLAN)						
90. SP001	SP001 Purchase of land for Implementation of Development Schemes under JNNURM [MA]						
	O 10,00.00 R (-) 2,50.00	7,50.00	7,50.00	••			
91. SP002	91. SP002 Purchase of land for Implementation of Development Schemes other than JNNURM [MA]						
	O 10,00.00 R (-) 6,39.73	3,60.27	3,60.27	••			

Reasons for surrender of funds based on actual expenditure in the above cases have not been specifically intimated (July 2015).

Section and Major Head		Total grant or appropriation	Actual expenditure (₹ in thousand)	Excess (+) Saving (-)
REVE	NUE -			
Major	Head			
2049	Interest Payments			
2217	Urban Development			
2235	Social Security and Welfar	e		
2401	Crop Husbandry			
2501	Special Programmes for Ru	ıral Development		
2505	Rural Employment			
2515	Other Rural Development	Programmes		
2575	Other Special Areas Progra	ammes		
3451	Secretariat-Economic Serv	ices		
3604	Compensation and Assignm Bodies and Panchayati Raj			
Voted				
Orig	}	1,42,32,54,96	1,38,82,97,08	(-) 3,49,57,88
	olementary 42,65,11,53 Junt surrendered during			22,73,93,24
	ear (31 March 2015)			22,13,73,24
Charge				
Orig Sun	inal $40,00$ plementary $1,05,86$	1,45,86	15,39,90	+13,94,04
Amo	pount surrendered during year (31 March 2015)			36,52
CAPIT	CAL -			
Major				
4059	Capital Outlay on Public W	Vorks		
4401	Capital Outlay on Crop Hu	ısbandry		
4515	Capital Outlay on other Ru	ıral Development Prog	rammes	
6003	Internal Debt of the State C	Government		
Vatad				
Voted Original	inal 50,00	53,21,00	1,88,10	(-) 51,32,90
·	inal $50,00$ slementary $52,71,00$. 55,21,00	1,00,10	(-) 31,32,90
	ount surrendered during ear (31 March 2015)			49,50,00
Charge Orig		2,15,00	1,80,26	(-) 34,74
				.,
	ount surrendered during year (31 March 2015)			76,80

Notes and Comments -Revenue (Voted)

11,97.44 7,81.40 (-) 13,25.62

saving/ excess have not been intimated (July 2015).

O S

R

(i) Though the overall saving in the grant was below 5 per cent (actual per cent : 2.46), noticeable saving and excess observed in some sub-heads

	excess observed in some sub-heads			
	(ii) Saving occurred mainly under:			
Head		Total grant	Actual expenditure (₹ in lakh)	Excess (+) Saving (-)
2235	Social Security and Welfare			
60	Other Social Security and Welfare	Programmes		
102	Pensions under Social Security Sch	hemes		
Plan	STATE PLAN (ANNUAL PLAN	& XII TH PLAN)		
1. SP003	Provision against ACA for Nationa (Central Share)	al Family Benefit Scheme		
	$ \begin{array}{ccc} O & & 34,92.56 \\ S & & 22,79.06 \\ R & & (-) 19,54.60 \end{array} $	38,17.03	23,08.32	(-) 15,08.70
	Special Component Plan for SC			
Plan	STATE PLAN (ANNUAL PLAN	& XII TH PLAN)		
2. SP002	Provision against ACA for Nationa (Central Share) (NSAP) [PN]	al Old Age Pension Scheme		
	O 93,30.10 S 70,04.25 R (-) 18,75.77	1,44,58.58	1,44,58.85	+0.27
3. SP004	National Old Age Pension Scheme	e [NOAPS] (State Share) (N	ISAP) [PN]	
	O 93,30.10 S 70,04.25 R (-) 11,05.62	1,52,28.73	1,52,26.73	(-) 2.00
4. SP005	Provision against ACA for Nationa Scheme (Central Share) (NSAP) [F	•		

Augmentation of fund by supplementary provision in March 2015 in the above cases was stated to be required for additional provision for payment of Pensions under National Old Age Pensions Scheme (NOAPS) and National Family Benefit Scheme (NFBS). Reasons for surrender of funds and final

6,53.22

(-) 6,53.22

Total grant Actual Excess (+) expenditure Saving (-) Head (₹ in lakh) 2505 Rural Employment 60 Other Programmes 106 National Rural Employment Guarantee Scheme Plan STATE PLAN (ANNUAL PLAN & XII TH PLAN) 5. SP004 National Rural Employment Guarantee Scheme (MGNREGA) (Central Share) (OCASPS) [PN] O 15,38,49.41 15,38,49.41 6,50,00.00 8,90,00.00 S (-) 1,50.59 R

Augmentation of fund by supplementary provision in March 2015 in the above sub-head was stated to be required for additional provision for Mahatma Gandhi National Rural Employment Guarantee Scheme (MGNREGS). Reasons for surrender of entire fund based on actual expenditure in the above case have not been intimated (July 2015).

Head	To	otal grant	Actual expenditure (₹ in lakh)	Excess (+) Saving (-)
2235	Social Security and Welfare			
60	Other Social Security and Welfare Progr	ammes		
796	Tribal Areas Sub-Plan			
Plan	STATE PLAN (ANNUAL PLAN & XI	I TH PLAN)		
6. SP004	Provision against ACA for National Fam [NFBS] (Central Share) (NSAP) [PN]	ily Benefit Scheme		
	O 2,99.36 S 1,95.35 $\}$			
	S 1,95.35	2,36.06	2,36.06	••
	R $(-)2,58.65$			
2505	for surrender of fund based on actual expe Rural Employment National Programmes	nditure have not been int	imated (July 2015).	
789	Special Component Plan for SC			
Plan	STATE PLAN (ANNUAL PLAN & XI	I TH PLAN)		
7. SP001	State Share of Indira Awas Yojana (State	Share) (OCASPS) [PN]		
	O 31,97.20 S 4,60,02.80 R (-) 99.84	4,91,00.16	4,91,00.16	
8. SP002	Indira Awas Yojana (IAY) (Central Shar	re) (OCASPS) [PN]		
	O 1,09,00.00 S 13,65,00.00 R (-) 99.50	14,73,00.50	14,73,00.50	

Head			Total grant	Actual expenditure (₹ in lakh)	Excess (+) Saving (-)
796	Tribal Are	as Sub-Plan			
Plan	STATE PI	LAN (ANNUAL PLA	N & XII TH PLAN)		
9. SP002	State Share	e for Indira Awas Yoja	ana (State Share) (OCASPS) [PN]		
	O	19,99.60			
	S	19,99.60 51,00.40 (-) 85.69	70,14.31	70,14.31	••
	R	(-) 85.69			
	Augmentation of funds by supplementary provision in March 2015 in the above sub-heads was stated to be required for additional provisions for implementation of Indira Awas Yojana (IAY). Reasons for surrender of fund based on actual expenditure in all the cases have not been intimated (July 2015).				
2515	Other Rui	ral Development Prog	grammes		
00					
101	Panchayati	i Raj			
Non Plan					
10. 010		on towards Salaries of	the Panchayat Samities - the Employees of Panchayat		
	O	63,92.30	63,92.30	63,02.08	(-) 90.22
11. 012			e Zilla Parishad – Contributions es of the Zilla Parishads [PN]		
	O	66,22.46	66,22.46	61,88.16	(-) 4,34.30
196	Assistance	to Zilla Parishad/Dist	rict Level Panchayat		
Plan	STATE PI	LAN (ANNUAL PLA	N & XII TH PLAN)		
12. SP003		Panchayat Bodies as pommission (GLB) [PN	per recommendation of third State []	e	
	O	83,27.40	83,27.40	75,21.41	(-) 8,05.99

Reasons for saving in the above cases have not been intimated (July 2015).

]	Head		Total grant	Actual expenditure (₹ in lakh)	Excess (+) Saving (-)
	2235	Social Security and Welfare			
	60	Other Social Security and Welfare Pr	rogrammes		
	800	Other Expenditure			
Nor	n Plan				
13.	002	Implementation of Sahay Programme	2		
		O 14,74.77	11.06.00	11 17 00	.0.01
		O 14,74.77 R (-) 3,68.69	11,06.08	11,15.09	+9.01
		Rural Employment			
		National Programmes			
		Jawahar Gram Samridhi Yojana			
	Plan 001	Dural Works Programmes			
14.	001	Rural Works Programmes			
		O 51,98.83 R (-) 2,19.46	49,79.37	30,57.35	(-) 19,22.02
		R (-) 2,19.46 J			
	2515	Other Rural Development Program	nmes		
	00				
	001	Direction and Administration			
Non	ı Plan				
15.	001	Head Quarter-Supervision [PN]			
		O 4,80.82 R (-) 2.03	4,78.79	3,20.49	(-) 1,58.30
		R $(-) 2.03$,	,	(, ,
16.	002	District Establishment [PN]			
		O 47,43.69			,,
		O 47,43.69 R (-) 74.67	46,69.02	34,75.72	(-) 11,93.29
		· ·			

Н	ead	Total gra	ant	Actual expenditure (₹ in lakh)	Excess (+) Saving (-)	
	101	Panchayati Raj		(X III IAKII)		
Non 117.		Contribution towards Salaries of Employees of C[PN]	Gram Panchayats			
		O 5,14,45.18 R (-) 1,57.86 5,12,8	37.32	5,00,49.70	(-) 12,37.62	
18.	008	Contribution towards Allowance of Sarkars under [PN]	er Gram Panchayat	s		
		O 3,59.70 R $(-)$ 1,21.87 $\left.\begin{array}{ccc} 2,3 & & & \\ 2,3 & & & \\ \end{array}\right.$	37.83	2,25.46	(-) 12.37	
19.	009	Grants-in-aid/Contribution to the Gram Panchay Cost of TA, DA etc. of their Members & Remun Bearers and other Contingent Expenditure [PN]		,		
		O 43,35.42 R (-) 10,98.28 32,3	37.14	30,04.74	(-) 2,32.40	
20.	011	Grants-in-aid/Contribution to Panchayat Samitie cost of TA, DA etc.of their Members and Remur Bearers and other Contingent Expenditure [PN]				
		O 15,23.61 R $(-)$ 3,80.90 11,4	42.71	10,44.82	(-) 97.88	
21.	014	Grants-in-aid/Contributions to the Zilla Parishad Cost of TA, DA etc. of their Members and Remu Bearers and other Contingent Expenditure[PN]				
		O $2,76.10$ R $(-) 69.03$ $(-) 69.03$	07.08	1,87.79	(-) 19.29	
22. 0)17	Incentive Grant to Panchayati Raj Institutions for and Good Governance [PN]	r Revenue Efforts			
		O 7,70.00 R (-) 7,70.00				
1	Plan STATE PLAN (ANNUAL PLAN & XII TH PLAN)					
23. SI	P011	Rajiv Gandhi Panchayat Sashaktikaran Abhiyan per cent (OCASPS) [PN]	(State Share) 25			
		O $22,89.04$ R $(-) 14,66.99$	22.05	8,52.23	+30.18	

	Head		Total grant	Actual expenditure	Excess (+) Saving (-)
No	102 n Plan	Community Development		(₹ in lakh)	
24.	001	Block Headquarters [PN] O 1,66,85.75 R (-) 1,77.35	1,65,08.40	1,39,21.99	(-) 25,86.41
25.	007	Training-cum-Development Project O 4,58.65 R (-) 1,65.67	ect Composite Training Center 2,92.98	er [PN] 2,69.89	(-) 23.09
	193	Assistance to Nagar Panchayats /	Notified Area committees or eq	uivalent thereof	
Non 26.		Special Area Performance Grant a	as recommended by the 13 th Fina	ance Commission	
		R (-) 87.29	72.71	72.71	••
27.	Plan	Special Component Plan for SC STATE PLAN (ANNUAL PLA Schemes under RIDF in SC Area	· · · · · · · · · · · · · · · · · · ·		
		O 1,10,00.00 R (-) 12,42.22	97,57.78	97,31.66	(-) 26.12
	796	Tribal Areas Sub-Plan			
	Plan	STATE PLAN (ANNUAL PLA	N & XII TH PLAN)		
28.	SP001	Schemes under RIDF (RIDF) [PN O 25,00.00] R (-) 2,29.83	N] 22,70.17	22,64.23	(-) 5.94
	800	Other Expenditure			
29.		STATE PLAN (ANNUAL PLA Assistance to Panchayati Raj Boo Sanitation [PN]			
		O 40,67.00 R (-) 24,73.15	15,93.85	14,67.98	(-) 1,25.87
30.	SP008	Assistance to Panchayati Raj Boo Provident Fund Scheme for Land		1]	
		O 20,00.00 R (-) 3,31.14	16,68.86	14,13.32	(-) 2,55.53

Head		Total grant	Actual expenditure (₹ in lakh)	Excess (+) Saving (-)
31. SP018	Scheme under RIDF [PN] O 1,15,00.00 R (-) 13,58.29	1,01,41.71	1,01,14.41	(-) 27.30
2575	Other Special Areas Programm	nes		
02	Backward Areas			
101	Area Development			
Non Plan 32. 009	Comprehensive Area Developme O 53,33.84	ent Project [PN]		
	O 53,33.84 R (-) 2,74.35	50,59.49	49,91.00	(-) 68.48
3451	Secretariat-Economic Services			
00	Secretariae Debroance Services			
090 Non Plan	Secretariat			
33. 020	Department of Panchayat and C Panchayat Branch	Community Development		
	O 4,28.58 R (-) 1.94	4,26.64	2,73.93	(-) 1,52.71
	R (-) 1.94 J	1,20.01	2,73.73	() 1,52.71
34. 021	Department of Panchayat and Co Community Development Branc	ommunity Development - th		
	O 5,63.53 R (-) 3.87	5,59.66	4,19.28	(-) 1,40.38
	Reasons for surrender of funds (July 2015).	and final saving / excess in	the above cases have no	ot been intimated
35. 033	Rural Development – Strengther	ning of Development Branch ((IRDP) [PN]	
	O 86.75	86.75		(-) 86.75

Reasons for non-utilisation of entire fund have not been intimated (July 2015).

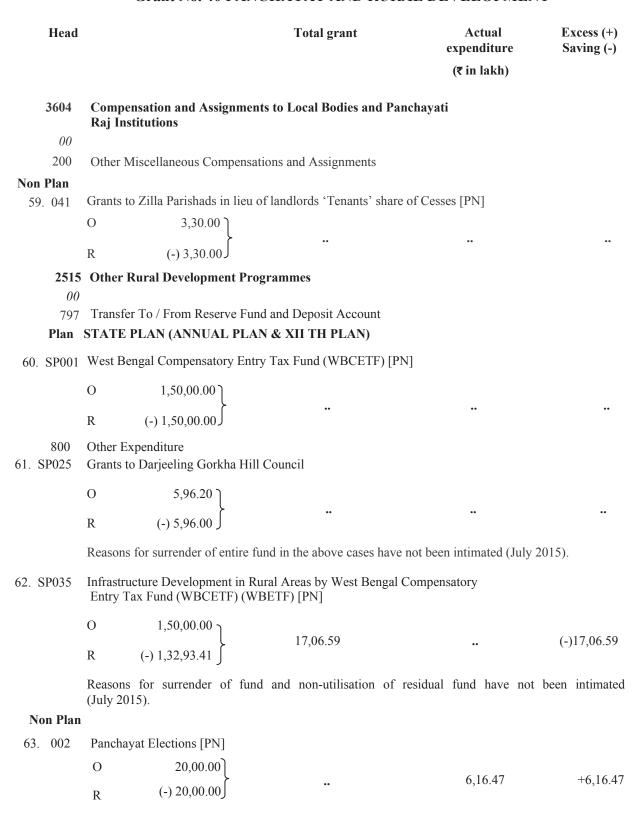
Head	Т	otal grant	Actual expenditure (₹ in lakh)	Excess (+) Saving (-)
2501	Special Programmes for Rural Develo	pment		
01	Integrated Rural Development Programs	те		
789	Special Component Plan for SC			
	STATE PLAN (ANNUAL PLAN & X	· ·		
36. SP004	Backward Region Grant Fund (Central S	Share) [PN]		
	O 1,72,00.00 R (-) 1,17,60.00	54,40.00	54,40.00	
796	Tribal Areas Sub-Plan			
	STATE PLAN (ANNUAL PLAN & X			
37. SP003	Backward Region Grant Fund (Central S	Share) [PN]		
	O 1,03,20.00 R (-) 82,93.00	20,27.00	20,27.00	••
	(-) 82,93.00)			
06	Self Employment Programme			
102	National Rural Livelihood Mission			
	STATE PLAN (ANNUAL PLAN & XI	· ·		
38. SP001	National Rural Livelihood Mission for V O 14.00.00	vomen (PN)		
	O 14,00.00 R (-) 3,50.02	10,49.98	10,49.98	••
	· · · · · · · · · · · · · · · · · · ·			
39. SP002	National Rural Livelihood Mission (NRI (OCASPS) [PN]	LM) (Central Share)		
	O 2,50,00.00 R (-) 1,93,06.28	56,93.72	56,93.72	
	R (-) 1,93,06.28	,	,	
2505	Rural Employment			
01	National Programmes			
702	Jawahar Gram Samridhi Yojana			
	STATE PLAN (ANNUAL PLAN & X	· ·		
40. SP002	Indira Awas Yojona (IAY) (Central Sha	are) (OCASPS) [PN]		
	O 6,74,50.00 R (-) 2,53,64.14	4,20,85.86	4,20,85.86	••
	(-) 2,33,04.14)			

Head	Tot	al grant	Actual expenditure (₹ in lakh)	Excess (+) Saving (-)
60	Other Programmes		,	
789	Special Component Plan for SC			
Plan	STATE PLAN (ANNUAL PLAN & XII	TH PLAN)		
41. SP002	National Rural Employment Guarantee Sc (State Share) (OCASPS) [PN]	heme (MGNREGA)		
	O 49,50.00	45,86.88	45,86.88	
	O 49,50.00 R (-) 3,63.12	45,00.00	45,60.88	••
796	Tribal Areas Sub-Plan			
Plan	STATE PLAN (ANNUAL PLAN & XII	TH PLAN)		
42. SP004	National Rural Employment Guarantee Sci (State	heme (MGNREGA)		
	O 15,75.00 R (-) 1,33.33	14,41.67	14,41.67	
	R $(-) 1,33.33$	14,41.07	14,41.07	••
2515	Other Rural Development Programmes			
00				
101	Panchayati Raj			
Plan	STATE PLAN (ANNUAL PLAN & XII	TH PLAN)		
43. SP010	World Bank Assisted Project "Institutional Panchayats (ISGP) " in West Bengal (EAP		n	
	O 2,72,46.25 R (-) 2,47,80.57	24,65.68	24,65.68	
	R (-) 2,47,80.57			
44. SP012	Rajiv Gandhi Panchayat Sashaktikaran Ab 75 per cent (OCASPS) [PN]	hiyan (Central Share)		
	O 91,37.70 R (-) 71,69.98	19,67.72	19,67.72	••
	(-) /1,09.98]			
196	Assistance to Zilla Parishad/District Level	Panchavat		
Non Plan		y		
	Assistance to PRI Bodies as General Basic by the 13 th finance Commission [PN]	Grant as recommended	d	
	O 88,04.40 R (-) 50,01.15	38,03.25	38,03.25	

Head		Total grant	Actual expenditure (₹ in lakh)	Excess (+) Saving (-)
Plan	STATE PLAN (ANNUAL PLA	N & XII TH PLAN)		
46. SP005	Nirmal Bharat Abhiyan (NBA) (Cer	ntral Share) (OCASPS) [PN]		
	O 2,50,00.00 R (-) 34,49.51	2,15,50.49	2,15,50.49	
197	Assistance to Block Panchayats			
Non Plan				
47. 002	Assistance to PRI Bodies as Genera by the 13 th finance Commission [P			
	O 1,32,06.60 R (-) 75,01.72	57,04.88	57,04.88	
	R $(-)$ 75,01.72	37,04.00	37,04.00	
Plan	STATE PLAN (ANNUAL PLAN (& XII TH PLAN)		
	Grant to Panchayat Bodies as per re- Finance Commission (GLB) [PN]	· · · · · · · · · · · · · · · · · · ·		
	O 83,27.40 R (-) 8,05.99	75,21.41	75,21.41	••
	R (-) 8,05.99	, 0,21.11	, 5,21.11	
198	Assistance to Gram Panchayats			
Non Plan				
49. 002	Assistance to PRI Bodies as Genera by the 13 th finance Commission [P			
	O 5,13,59.00 R (-) 2,91,73.36	2,21,85.64	2,21,85.64	
	R (-) 2,91,73.36	_,,	_,,	
Plan	STATE PLAN (ANNUAL PLAN o	& XII TH PLAN)		
50. SP001	Grant to Panchayat Bodies as per re Finance Commission (GLB) [PN]	commendation of third State		
	O 2,46,03.80 R (-) 23,81.08	2,22,22.72	2,22,22.72	
789	Special Component Plan for SC			
Plan	STATE PLAN (ANNUAL PLAN	& XII TH PLAN)		
51. SP005	World Bank Assisted Project " Instir Panchayats (ISGP) "in West Benga			
	O 90,64.75 R (-) 83,42.86	7,21.89	7,21.89	••
	R (-) 83,42.86	, y == 1.00	.,	

]	Head		Fotal grant	Actual expenditure (₹ in lakh)	Excess (+) Saving (-)
52.	SP006	Grant to Panchayat Bodies as per Recor Finance Commission (GLB) [PN]	mmendation of Third State	•	
		O 2,99,03.00 R (-) 28,95.09	2,70,07.91	2,70,07.91	••
53.	SP007	Rajiv Gandhi Sashaktikaran Abhiya (St (OCASPS) [PN]	tate Share) 25 per cent		
		O 7,09.28 R (-) 4,61.42	2,47.86	2,47.86	
54.	SP008	Rajiv Gandhi Sashaktikaran Abhiya (C (OCASPS) [PN]	entral Share)75 per cent		
		O 28,31.40 R (-) 22,77.11	5,54.29	5,54.29	••
55.	Plan	Tribal Areas Sub-Plan STATE PLAN (ANNUAL PLAN & X Grant to Panchayat Bodies as per recon			
		Finance Commission (GLB) [PN] O	41,02.56	41,02.56	••
56. S	SP005	Rajiv Gandhi Panchayat Sashaktikaran	Abhiyan (State Share) 25	per cent (OCASPS) [P]	N]
		O 2,25.68 R (-) 1,27.45	98.23	98.23	••
57.	SP006	Rajiv Gandhi Panchayat Sashaktikarar cent (OCASPS) [PN]	n Abhiyan (Central Share) 75 per	
		O 9,00.90 R (-) 6,51.47	2,49.43	2,49.43	••
	3604	Compensation and Assignments to Le Raj Institutions	ocal Bodies and Panchay	ati	
Non	00 103 Plan	Entertainment Tax			
58.	006	Grants-in-aid to the Panchayats from Pa	anchayat Fund [PN]		
		O 21,61.00 R (-) 5,40.25	16,20.75	16,20.75	••
		Reasons for surrender of funds based or	actual expenditure in the	above cases have not b	een intimated

(July 2015).



Though the expenditure was incurred in the sub-head, reasons for surrender of entire fund have not been intimated (July 2015).

(iii) Saving mentioned above was partly counter-balanced by excess as under :

Head	Total grant	Actual Expenditure (₹ in lakh)	Excess (+) Saving (-)			
2235	Social Security and Welfare					
	Other Social Security and Welfare Programme. Pensions under Social Security Schemes	Other Social Security and Welfare Programmes Pensions under Social Security Schemes				
Plan	STATE PLAN (ANNUAL PLAN & XII TH PLAN)					
64. SP001	National Old Age Pension Scheme (State Shar	e)				
	O $2,74,20.81$ S $2,02,21.05$ $4,76$	4,78,97.07	+2,55.21			
65. SP002	Provision against ACA for National Old Age P (Central Share) (NSAP) [PN]	ension Scheme				
	O $2,74,20.81$ S $2,02,21.05$ $4,76$	4,78,97.07	+2,55.21			
796	Tribal Areas Sub-Plan					
Plan	STATE PLAN (ANNUAL PLAN & XII TH	PLAN)				
66. SP002	Provision against ACA for National Old Age P [NOAPS] (Central Share) (NSAP) [PN]	ension Scheme				
	$ \begin{array}{ccc} O & 23,32.52 \\ S & 17,51.07 \end{array} $ 40	54,22.26	+13,38.67			

Head			Total grant	Actual expenditure (₹ in lakh)	Excess (+) Saving (-)
67. SP003	National O [PN]	old Age Pension Scheme [No	OAPS] (State Share) (NSAI	9)	
	O S	23,32.52 17,51.07	40,83.59	54,28.57	+13,44.98

Augmentation of fund by supplementary provision in March 2015 in the above cases was stated to be required for additional provisions for payment of pension under National Old Age Pensions Scheme (NOAPS). Reasons for final excess have not been intimated (July 2015).

2505 Rural Employment

60 Other Programmes

789 Special Component Plan for SC

Plan STATE PLAN (ANNUAL PLAN & XII TH PLAN)

68. SP006 National Rural Employment Guarantee Scheme (MGNREGA) (Central Share) (OCASPS) [PN]

Augmentation of fund by supplementary provision obtained in March 2015 was stated to be required for implementation of Mahatma Gandhi National Rural Employment Guarantee Scheme (MGNREGS). Reasons for final excess have not been intimated (July 2015).

Head		Total grant	Actual expenditure (₹ in lakh)	Excess (+) Saving (-)
2515	Other Rural Development Progra	ammes		
00				
789	Special Component Plan for SC			
Plan	STATE PLAN (ANNUAL PLAN	& XII TH PLAN)		
69. SP009	Nirmal Bharat Abhiyan (CS)			
	S 71,00.00	71,00.00	1,37,43.73	+66,43.73
70. SP010	Nirmal Bharat Abhiyan (SS)			
	S 24,00.00	24,00.00	45,81.24	+21,81.24
796	Tribal Areas Sub-Plan			
Plan	STATE PLAN (ANNUAL PLAN	& XII TH PLAN)		
71. SP007	Nirmal Bharat Abhiyan (CS)			
	S 10,00.00	10,00.00	18,57.81	+8,57.81
72. SP008	Nirmal Bharat Abhiyan (SS)			
	S 3,50.00	3,50.00	6,19.26	+2,69.26
	Creation of fund by supplementary be required for implementation of been intimated (July 2015).	•		

2401 Crop Husbandry

00

800 Other Expenditure

Plan STATE PLAN (ANNUAL PLAN & XII TH PLAN)

73. SP017 Additional Central Assistance Scheme under Rastriya Krishi Vikas Yojana (RKVY)

S 6,65.00 6,65.00 13,00.19 +6,35.19

Creation of fund by supplementary provision in March 2015 was stated to be required for implementation of Rastriya Krishi Vikas Yojana. Reasons for excess have not been intimated (July 2015).

Head	Т	otal grant	Actual expenditure (₹ in lakh)	Excess (+) Saving (-)
2501	Special Programmes for Rural Develop	pment		
01	Integrated Rural Development Programm	me		
800	Other Expenditure			
Plan	STATE PLAN (ANNUAL PLAN & XI	II TH PLAN)		
74. SP007	Backward Region Grant Fund (Central S	hare) [PN]		
	O 68,80.00	68,80.00	1,51,97.00	+83,17.00
06	Self Employment Programme			
789	Special Component Plan for SC			
	STATE PLAN (ANNUAL PLAN & XI	,		
75. SP003	National Rural Livelihood Mission for D Scheduled Castes areas	Development of Women in	l	
	O 5,00.00	5,00.00	7,33.26	+2,33.26
2505	Rural Employment			
01	National Programmes			
702	Jawahar Gram Samridhi Yojana			
Plan	STATE PLAN (ANNUAL PLAN & XI	II TH PLAN)		
76. SP001	State Share of Indira Awas Yojona (State	e Share) (OCASPS) [PN]		
	O 29,99.20	29,99.20	1,40,28.62	+1,10,29.42
60	Other Programmes			
796	Tribal Areas Sub-Plan			
	STATE PLAN (ANNUAL PLAN & XI National Rural Employment Gurantee So (Central Share) (OCASPS) [PN]	*		
	O 2,00,75.00	2,00,75.00	4,80,30.17	+2,79,55.17
2515	Other Rural Development Programme	es		
00				
196	Assistance to Zilla Parishad/District Lev	el Panchayat		
Non Plan				
78. 003	Assistance to PRI Bodies as General Per recommended by the 13th Finance Comm			
	O 59,92.20	59,92.20	95,48.21	+35,56.01
	STATE PLAN (ANNUAL PLAN & XI Assistance to Zilla Parishad for Impleme	· · · · · · · · · · · · · · · · · · ·	i	
/9. SFUUI	Gram Sadak Yojana (PMGYSY) Scheme			
	O 1,92,40.00	1,92,40.00	3,92,40.00	+2,00,00.00
80. SP006	Nirmal Bharat Abhiyan (NBA) (State Sh			
	O 10,00.00	10,00.00	71,83.50	+61,83.50

Head	Total	grant	Actual expenditure (₹ in lakh)	Excess (+) Saving (-)	
197	Assistance to Block Panchayats		((in lakir)		
Non Plan 81. 003	Assistance to PRI Bodies as General Perform recommended by the 13th Finance Commission				
	O 89,88.30	39,88.30	1,43,22.31	+53,34.01	
198	Assistance to Gram Panchayats				
Non Plan					
82. 003	Assistance to PRI Bodies as General Perform recommended by the 13th Finance Commission				
	O 3,49,54.50 3,4	19,54.50	5,56,97.91	+2,07,43.41	
800	Other Expenditure				
Plan	STATE PLAN (ANNUAL PLAN & XII TI	H PLAN)			
83. SP013	Assistance to Panchayati Raj Bodies for Run Kendra (CECs)	ning Sishu Siksha			
	*	70,00.00	81,72.00	+11,72.00	
84. SP026	Assistance to West Bengal State Rural Development Agency (WBSRDA)				
	O 7,00.00	7,00.00	9,40.00	+2,40.00	
	Reasons for excess in the above cases have no	t been intimated (Ju	aly 2015).		
2235	Social Security and Welfare				
60	Other Social Security and Welfare Programm	nes			
102	Pensions under Social Security Schemes				
Plan	STATE PLAN (ANNUAL PLAN & XII TI	H PLAN)			
85. SP007	National Family Benefit Scheme (NFBS) (St	ate Share) (NSAP)	[PN]		
		••	15,31.34	+15,31.34	
789	Special Component Plan for SC				
Plan	STATE PLAN (ANNUAL PLAN & XII TI	H PLAN)			
86. SP006	National Family Benefit Scheme (NFBS) (St	ate Share) (NSAP)	[PN]		
			7.52.22	17.52.22	
706	Tribal Areas Sub-Plan	••	7,53.22	+7,53.22	
		T DI AND			
	STATE PLAN (ANNUAL PLAN & XII TI National Family Benefit Scheme (NFBS) (St		ΓΡΝΊ		
67. SI UII	ranonai i aimiy benefit benefite (141 Bb) (St	accondition (NOAL)	[* * 1]		
		••	2,36.06	+2,36.06	

Head	Total gra	ant	Actual expenditure (₹ in lakh)	Excess (+) Saving (-)
2515	Other Rural Development Programmes			
00				
800	Other Expenditure			
Non Plan				
88. 001	Production of Panchayati Raj Journal in Region	al Language		
			5,44.71	+5,44.71
	Reasons for incurring expenditure without buintimated (July 2015).	dget provisions i	n the above cases h	ave not been
2515 00	Other Rural Development Programmes			
196	Assistance to Zilla Parishad/District Level Panc	hayat		
	STATE PLAN (ANNUAL PLAN & XII TH F Pradhan Mantri Gram Sadak Yojana (PMGSY)	· · · · · · · · · · · · · · · · · · ·		
	(OCASPS) [PN] O 11,69,10.00 R (-) 1,60,10.00 10,09,		11,93,80.00	+1,84,80.00

Reasons for surrender of funds and final excess in the above cases have not been intimated (July 2015).

Revenue (Charged)

- (i) Expenditure exceeded the appropriation by $\ref{13,94.04}$ lakh (actual excess : $\ref{13,94,04,108}$); the excess requires regularisation.
- (ii) In view of excess of ₹13,94.04 lakh in the appropriation, supplementary provision of ₹1,05.86 lakh proved insufficient.
- (iii) Similar excess of ₹9.73 lakh was also noticed in the appropriation during 2013-2014.

(iv) Excess occurred mainly under:

Total Actual Excess (+)
Head appropriation expenditure Saving (-)
(₹ in lakh)

2049 Interest Payments

- 60 Interest on Other Obligations
- 101 Interest on Deposits (Charged)

Non Plan

90 010 Interest on Finance Commission's Grants for PRIs

.. 14,25.56 +14,25.56

20.24

Reasons for incurring expenditure without budget provision have not been intimated (July 2015).

(v) Saving occurred mainly under:

	Total	Actual	Excess (+)
Head	appropriation	expenditure	Saving (-)
		(₹ in lakh)	

2049 Interest Payments

- 01 Interest on Internal Debt
- 200 Interest on Other Internal Debts (Charged)

Non Plan

91. 036 Loans from HUDCO (PN)

$$\begin{array}{ccc}
O & 30.00 \\
S & 20.00 \\
R & (-) 29.76
\end{array}$$
20.24

Augmentation of fund by supplementary provision in March 2015 was stated to be required for additional provision for payment of interest to HUDCO. Reasons for surrender of fund based on actual expenditure have not been intimated (July 2015).

Capital (Voted)

- (i) The grant closed with a saving of ₹51,32.90 lakh (96.46 per cent of total saving).
- (ii) In view of saving of ₹ 51,32.90 lakh, supplementary provision ₹ 52,71.00 lakh proved to be excessive.
- (iii) Out of overall saving of ₹ 51,32.90 lakh, the department surrendered an amount of ₹ 49,50.00 lakh.
- (iv) Saving of ₹ 9,23.64 lakh (13.10 per cent of budget provision) was also noticed in the grant during 2013-2014.

(v) Saving occurred mainly under:

Head			Fotal grant	Actual Expenditure (₹ in lakh)	Excess (+) Saving (-)	
4401 <i>00</i>	Capital Outl	ay on Corp H	usbandry			
104	Agricultural Far	Agricultural Farms				
Plai	STATE PLAN	(ANNUAL PLAN	N & XII TH PLAN)			
92. SP010	Schemes under	Schemes under RKVY (Central Share) (RKVY) [PN]				
	S 3,21.00	3,21.00	3,21.00		(-)	
	for implementar		Krishi Vikash Yojana	tained in March 2015 was (RKVY). Reasons for no		
4515	Capital Outl	ay on Other R	Rural Developme	nt Programme		
00		1				
102	Community Dev	velopment				
Plan	STATE PLAN (ANNUAL PLAN	& XII TH PLAN)			
93. SP00	1 Housing Scheme	e in converted Blo	ocks			
	O S	50.00 49,50.00	50.00	50.00		
		49,50.00	50.00	50.00	••	

Augmentation of fund through supplementary provision obtained in March 2015 was stated to be required for implementation of Housing Scheme in converted Blocks. Reasons for surrender of fund based on actual expenditure have not been intimated (July 2015).

	(vi) Excess occurred mainly under	:		
Head		Total grant	Actual expenditure (₹ in lakh)	Excess (+) Saving (-)
4059	Capital Outlay on Public Works			
01	Office Buildings			
051	Construction			
Plan	STATE PLAN (ANNUAL PLAN	& XII TH PLAN)		
94. SP070	Construction of Joint Administrative	ve Buildings at Salt Lake (PN	1)	
			1,38.10	+1,38.10
	Reasons for incurring expenditure v (July 2015).	vithout budget provisions in	the above case have no	ot been intimated
Capital (<i>Ch</i>	arged)(i) The appropriation under Capital budget provision).	Section closed with a saving	of ₹34.74 lakh (16.16	o per cent of total
	(ii) Though there was an overall say	ving of ₹34.74 lakh, the depa	artment surrendered ₹	76.80 lakh.
	(iii) Similar saving of ₹34.74 lakh	was noticed in the grant duri	ng 2013-2014.	
	(iv) Saving occurred mainly under			
Head		Total appropriation	Actual expenditure (₹ in lakh)	Excess (+) Saving (-)
6003	Internal Debt of the State Govern	nment		
00				
109	Loans from other Institutions			
Non Plan				
95. 023	Loans from NABARD from the W	atershed Development Fund	[PN]	
	O 65.00	65.00	33.86	(-) 31.14
	Reasons for saving have not been in	intimated (July 2015).		

Grant No. 41 PARLIAMENTARY AFFAIRS (All Voted)

Section and Ma	njor Head	Total grant	Actual expenditure (₹ in thousand)	Excess (+) Saving (-)			
REVENUE - Major Head							
2052 Secr	etariat-General	Services					
2070 Oth	er Administrativ	ve Services					
Voted -							
Original	1	0,76,52 4,35,79	5 12 21 7.00	0.80 () 7.12.42			
Supplement	ary	4,35,79	5,12,31 7,99	9,89 (-) 7,12,42			
	rendered during March 2015)			Nil			
Notes and Comments -							
Revenue (V	ŕ						
	• •	closed with a saving of ₹ 7, ovision of ₹ 4,35.79 lakh prove	, -	of the total budget provision),			
	(ii) No portion of s	saving of ₹7,12.42 lakh was si	urrendered by the department	during the year.			
	(iii) Saving occurr	ed mainly under:					
Head		Total gra	ant Actua expendit (₹ in lak	ure Saving (-)			
2070	Other Administr	rative Services					
00							
800	Other Expenditure	e					
Plan	STATE PLAN (A	ANNUAL PLAN & XII TH F	PLAN)				
1. SP005	West Bengal You Institutions [PA]	th Parliament Competition Scl	neme in Educational				
	O 8,00 S 4,35	→ 12,	35.79 5,94.2	(-) 6,41.51			

Additional fund obtained in March 2015 by supplementary provision was stated to be required for implementation of West Bengal Youth Parliament Competition Scheme in Educational Institutions. Reasons for final saving have not been intimated (July 2015).

Grant No. 41 PARLIAMENTARY AFFAIRS

Head		Total grant	Actual expenditure (₹ in lakh)	Excess (+) Saving (-)
2052	Secretariat-General Service	S		
00				
090	Secretariat			
Non Plan				
2. 017	Department of Parliamentary	Affairs		
	O 2,76.52	2,76.52	2,05.61	(-) 70.91

Reasons for saving in the above sub-head have not been intimated (July 2015). Saving was also noticed in the sub-head since 2011-2012.

•		Total grant or appropriation	Actual expenditure	Excess (+) Saving (-)		
REVE	NUE -			(₹ in thousand)		
Major	Head					
2049	Interest Payments					
2051	Public Service Con	mmission				
2052	Secretariat-Gener	al Services				
2070	Other Administra	tive Services	S			
Vatad	\$7 / 1					
Voted Orig		50,12,80	50,14,80	33,94,56	(-) 16,20,24	
_	olementary	50,12,80	30,14,00	33,94,30	(-) 10,20,24	
	ount surrendered during lear (31 March 2015)				Nil	
Charge		21 08 02]				
Orig	unai plementary	21,98,02	22,01,02	15,35,27	(-) 6,65,75	
Amo	ount surrendered during year (31 March 2015)	3,00			Nil	
CAPIT	CAL -					
Major	Head					
4059	Capital Outlay on	Public Wor	rks			
4216	Capital Outlay on	Housing				
6004	Loans and Advance	ces from the	Central Government	t		
Vatad						
Voted Orig		63,00,00	63,00,00	23,36,95	(-) 39,63,05	
_	olementary	∫	03,00,00	25,50,75	(-) 39,03,03	
	ount surrendered during ear (31 March 2015)				Nil	
Charge		72]				
Orig		72 31	1,03	37	(-) 66	
	ount surrendered during	<i>31</i>)			Nil	
	year (31 March 2015)					

Notes and Comments -

Revenue (Voted)

- (i) In view of saving of ₹ 16,20.24 lakh (32.31 per cent of total budget provision) in the grant, supplementary provision of ₹ 2.00 lakh proved unnecessary.
- (ii) No portion of saving of ₹ 16,20.24 lakh was surrendered by the department during the year.

(iii) Similar persistent saving occurred in the grant during the last five years as under:

	Savi	ing
Year	Amount (₹ in lakh)	Percentage
2013-2014	17,55.67	33.59
2012-2013	16,13.93	34.00
2011-2012	13,09.91	33.29
2010-2011	10,04.96	29.09
2009-2010	6,14.61	20.52

(iv) Saving occurred mainly under:

	Head		Total grant	Actual expenditure	Excess (+) Saving (-)
				(₹ in lakh)	
	2052	Secretariat-General Services			
	00				
	090	Secretariat			
Nor	ı Plan				
1.	021	Personnel & Administrative Res	forms Department (HR)		
		O 21,11.68	21,11.68	16,35.41	(-) 4,76.27
	2070	Other Administrative Services	8		
	00				
	003	Training			
Noi	ı Plan				
2.	005	Maintenance of A. T. I. Bidhan	Nagar [HR]		
		O 5,41.01	5,41.01	3,82.90	(-) 1,58.11
		Vigilance			
Noi	ı Plan				
3.	001	State Headquarters[HR]			
		O 13,05.85	13,05.85	7,28.74	(-) 5,77.11
4.	002	District Charges[HR]			
		O 4,97.50	4,97.50	3,73.15	(-) 1,24.35

Reasons for saving in the above cases have not been intimated (July 2015). Similar saving occurred in the sub-head at Sl. No. 03 since 2010-2011 and in the sub-heads at Sl. Nos. 01 and 02 during 2013-2014.

Revenue (Charged)

- (i) In view of saving of $\stackrel{?}{\sim} 6,65.75$ lakh (30.25 per cent of total budget provision) in the appropriation, supplementary provision of $\stackrel{?}{\sim} 3.00$ lakh proved unnecessary.
- (ii) No portion of saving of ₹6,65.75 lakh was surrendered by the department during the year.
- (iii) Similar saving of ₹11,54.48 lakh (56.04 per cent of budget provision) was observed in the appropriation during 2013-2014.

(iv) Saving occurred mainly under: **Total** Actual Excess (+) expenditure Saving (-) appropriation Head (₹ in lakh) 2051 Public Service Commission 00 800 Other Expenditure Non Plan 001 West Bengal Staff Selection Commission 5. 0 21,97.95 21,97.95 15,35.21 (-) 6,62.74 Reasons for saving have not been intimated (July 2015). Similar saving occurred in the sub-head during 2013-2014. Capital (Voted) (i) The grant closed with a saving of ₹ 39,63.05 lakh (62.91 per cent of budget provision). (ii) Out of saving of ₹ 39,63.05 lakh, no portion was surrendered by the department during the year. (iii) Saving occurred mainly under: Head **Total grant** Actual Excess (+) expenditure Saving (-) (₹ in lakh) 4216 Capital Outlay on Housing 01 Government Residential Buildings 789 Special Component Plan for SC Plan STATE PLAN (ANNUAL PLAN & XII TH PLAN) 6. SP001 Provision for the Areas of SC Dominance for Renovation & construction of Administrative Buildings [HR] O 49.65 0.90 (-)48.75(-) 50.35 R

No specific reasons for withdrawal of fund by way of re-appropriation and final saving have been intimated (July 2015).

Head		Total grant	Actual expenditure (₹ in lakh)	Excess (+) Saving (-)
4059	Capital Outlay on Public Wor	ks		
01	Office Buildings			
051	Construction			
Plan	STATE PLAN (ANNUAL PLA	AN & XII TH PLAN)		
7. SP015	Other Administrative Services[F	HR]		
	O 55,00.00	55,00.00	16,65.41	(-) 38,34.59
	Reasons for saving have not been	n intimated (July 2015).		

Capital (Charged)

- (i) The appropriation closed with a saving of ₹0.66 lakh (63.59 per cent of total budget provision).
- (ii) In view of saving of $\ref{0.66}$ lakh in the appropriation, supplementary provision of $\ref{0.31}$ lakh proved unnecessary.
- (iii) No portion of saving of ₹0.66 lakh was surrendered by the department during the year.

Section and Major Head	Total grant or appropriation	Actual expenditure (₹ in thousand)	Excess (+) Saving (-)
REVENUE -			
Major Head			
2045 Other Taxes and Duties on Co	ommodities and Service	ces	
2049 Interest Payments			
2575 Other Special Areas Program	mes		
2801 Power			
2810 New and Renewable Energy			
3451 Secretariat-Economic Service	s		
Voted - Original 6,85,39,45 Supplementary 99,05,00 Amount surrendered during the year (31 March 2015) Charged -	7,84,44,45	3,60,48,53	(-) 4,23,95,92 Nil
Original 35,00,00	35,00,00	30,09,52	(-) 4,90,48
Supplementary J Amount surrendered during the year (31 March 2015)			Nil
CAPITAL -			
Major Head			
4801 Capital Outlay on Power Proj	iects		
6003 Internal Debt of the State Gov	vernment		
6801 Loans for Power Projects			
Voted -			
Original 10,97,53,00	15,97,53,00	12,05,98,89	(-) 3,91,54,11
Original $10,97,53,00$ Supplementary $5,00,00,00$, , ,	, , ,	(, , , ,
Amount surrendered during the year (31 March 2015)			Nil
Charged -			
Original 45,50,00 Supplementary	45,50,00	63,98,98	+18,48,98
Supplementary Amount surrendered during the year (31 March 2015)			Nil
Notes and Comments -			

Revenue (Voted)

- (i) In view of overall saving of ₹ 4,23,95.92 lakh (54.05 per cent of budget provision) in the grant, supplementary provision of ₹ 99,05.00 lakh proved to be unjustified.
- (ii) No portion of saving of ₹ 4,23,95.92 lakh was surrendered by the department during the year.
- (iii) Similar saving of ₹2,65,77.55 lakh (20.41 per cent of budget provision) was noticed in the grant during 2013-2014.

(iv) Saving occurred mainly under:

	(iv) Saving occurred mainly under:		
Head	Total grant	Actual expenditure (₹ in lakh)	Excess (+) Saving (-)
2801	Power		
06	Rural Electrification		
789	Special Component Plan for SC		
	STATE PLAN (ANNUAL PLAN & XII TH PLAN Grants to WBSEDCL for implementation of RE So districts which have not been covered by RGGVY	chemes in the	
	O 20,00.00 S 28,90.00 \}	00 27,45.33	(-) 21,44.67
796	Tribal Areas Sub-Plan		
Plan	STATE PLAN (ANNUAL PLAN & XII TH PLA	AN)	
	Grants to WBSEDCL for implementation of RE So districts which have not been covered by RGGVY	chemes in the	
	O 5,40.00 S 4,38.00 }	7,49.95	(-) 2,28.05
800	Other Expenditure		
Plan	STATE PLAN (ANNUAL PLAN & XII TH PLA	AN)	
	Grants to WBSEDCL for implementation of RE So districts which have not been covered by RGGVY	chemes in the	
	O 37,60.00 S 65,77.00	00 83,22.50	(-) 20,14.50
	Augmentation of fund by way of supplementary proto be required for providing grants to WBSEDCL		

Augmentation of fund by way of supplementary provision in March 2015 in the above cases was stated to be required for providing grants to WBSEDCL for implementation of RE schemes in the Districts which have not been covered by RGGVY schemes. Reasons for saving have not been intimated (July 2015).

Head		T	otal grant	Actual expenditure (₹ in lakh)	Excess (+) Saving (-)
3451	Secretariat-E	conomic Services			
00					
090	Secretariat				
		N (ANNUAL PLAN & XI	II TH PLAN)		
4. SP017	Department of	f Power			
	O 1	1,22.00	1,22.00		(-) 1,22.00
	Reasons for nor	n-utilisation of entire budg	eted fund have not been ir	ntimated (July 2015).	
2801	Power				
	General				
101	Assistance to I	Electricity Boards			
Non Plan		,			
5. 003	Subsidy to WE consumers	BSEDCL for subsidisation	in power tariff to its		
	O 6,00	0,00.00	6,00,00.00	2,35,26.00	(-) 3,64,74.00
2810	New and Reno	ewable Energy			
02	Solar				
102	Photo Voltaic				
Plan	STATE PLAN	N (ANNUAL PLAN & XI	II TH PLAN)		
6. SP002	Procurement/I	nstallation of P. V. Street I	Light/P. V. Pumps		
		0,80.00	10,80.00	74.20	(-) 10,05.80
	Others				
	Other Expendi	iture			
Non Plan	Satting up of N	Nodal Cell for NSRE			
7. 001		1,60.50	1,60.50	10.00	(-) 1,50.50
	- 1				() 1,50.50

Reasons for saving in the above sub-heads have not been intimated (July 2015).

Revenue (Charged)

- (i) The appropriation closed with a overall saving of ₹4,90.48 lakh (14.01 per cent of appropriation).
- (ii) No portion of saving of ₹4,90.48 lakh was surrendered by the department during the year.
- (iii) Similar saving of ₹4,96.90 lakh (14.20 per cent of budget provision) was noticed in the appropriation during the 2013-2014.
- (iv) Saving occurred mainly under:

Head	Total	Actual	Excess (+)
	appropriation	expenditure	Saving (-)
		(₹ in lakh)	

2049 Interest Payments

- 01 Interest on Internal Debt
- 200 Interest on Other Internal Debts (Charged)

Non Plan

8. 014 Interest on Loans from Rural Electrification Corporation of India

O 35,00.00 35,00.00 30,09.52 (-) 4,90.48

Reasons for saving have not been intimated (July 2015).

Capital (Voted)

- (i) In view of overall saving of $\stackrel{?}{\stackrel{?}{\stackrel{?}{?}}}$ 3,91,54.11 lakh (24.51 per cent of budget provision) in the grant, supplementary provision of $\stackrel{?}{\stackrel{?}{\stackrel{?}{?}}}$ 5,00,00.00 lakh proved to be excessive.
- (ii) No portion of the saving of ₹ 3,91,54.11 lakh was surrendered by the department during the year.
- (iii) Saving occurred mainly under:

Head			Total grant	Actual expenditure (₹ in lakh)	Excess (+) Saving (-)
6801	Loans for P	ower Projects			
00					
202	Thermal Pov	wer Generation			
Plan	STATE PLA	AN (ANNUAL	PLAN & XII TH PLAN)		
9. SP050	Loans to WE	BSEDCL on ac	count of OECF Purulia Plant (EAP)		
	О	10,60.00	10,60.00	••	(-) 10,60.00
789	Special Com	ponent Plan fo	r SC		
Plan	STATE PLA	AN (ANNUAL	PLAN & XII TH PLAN)		

10. SP016 Loans to WBSEDCL on account of OECF Purulia Plant (EAP) [PO]

O 3,60.00 3,60.00 .. (-) 3,60.00

	Head			Total grant	Actual expenditure (₹ in lakh)	Excess (+) Saving (-)
	796	Tribal Areas S	Sub-Plan			
	Plan	STATE PLAN	N (ANNUAL PLAN &	XII TH PLAN)		
11.	SP016	Loans to WBS	SEDCL on account of (DECF Purulia Plant (EAP)		
		0	92.00	92.00	••	(-) 92.00
		Reasons for no (July 2015).	on-utilisation of entire	budgeted fund in the above	sub-heads have no	ot been intimated
	4801	Capital Outla	ay on Power Projects			
	02	Thermal Powe				
	190	Investments in	n Public Sector and Oth	ner Undertakings		
	Plan	STATE PLAN	N (ANNUAL PLAN &	& XII TH PLAN)		
12.	SP012	Equity Participof Bandel TPS	pation of the State Gov S (EAP) [PO]	rernment for R&M of Unit-V		
		O 30	0,80.00	30,80.00	23,10.00	(-) 7,70.00
	789	Special Comp	onent Plan for SC			
	Plan	STATE PLAN	N (ANNUAL PLAN &	& XII TH PLAN)		
13.	SP007	Equity Participof BTPS (EAI		rernment for R&M of Unit-V		
		0	8,50.00	8,50.00	6,37.50	(-) 2,12.50
	06	Rural Electrif	îcation			
	789	Special Comp (Annual Plan		ed Castes SP-State Plan		
	Plan	STATE PLAN	N (ANNUAL PLAN &	& XII TH PLAN)		
14.	SP001		Alo" under BRGF (Ceregions Grant Fund (Spe	ntral Share) (BRGFS) [BRGF ecial)] (BRGFS) [PO]	S	
		O 5,97	7,83.22	5,97,83.22	3,03,00.00	(-) 2,94,83.22
	796	Tribal Areas S	Sub-Plan SP-State Plan	(Annual Plan & XII th Plan)		
			N (ANNUAL PLAN &			
15.	SP001		Alo" under BRGF (Ceregions Grant Fund (Spe	ntral Share) (BRGFS) [BRGF ecial)] (BRGFS) [PO]	S	
		O 54	4,00.00	54,00.00	19,75.00	(-) 34,25.00

Head		Total grant	Actual expenditure (₹ in lakh)	Excess (+) Saving (-)		
800	Other Expenditure					
Plan	lan STATE PLAN (ANNUAL PLAN & XII TH PLAN)					
16. SP004	"Sabar Ghare Alo" under BRGF (C - Backward Regions Grant Fund (S		GFS			
	O 2,48,16.78	2,48,16.78	1,27,25.00	(-) 1,20,91.78		
6801	Loans for Power Projects					
00						
202	Thermal Power Generation					
Plan	STATE PLAN (ANNUAL PLAN	& XII TH PLAN)				
17. SP008	Loans to Durgapur Project Ltd.					
	O 10,75.20	10,75.20	4,62.00	(-) 6,13.20		
789	Special Component Plan for SC					
Plan	STATE PLAN (ANNUAL PLAN	& XII TH PLAN)				
18. SP004	Loans to Durgapur Projects Ltd.					
	O 5,04.00	5,04.00	2,17.00	(-) 2,87.00		
	Reasons for saving in the above sub	heads have not been intima	ted (July 2015).			

(iv) Excess occurred mainly under:

Head		Total grant	Actual expenditure (₹ in lakh)	Excess (+) Saving (-)
6801	Loans for Power Projects			
00				
202	Thermal Power Generation			
Plan	STATE PLAN (ANNUAL P	LAN & XII TH PLAN)		
19. SP058	World Bank Project- Loans to	WBPDCL (EAP) [PO]		
	O 28,64.00	28,64.00	65,32.58	+36,68.58
789	Special Component Plan for S	C		
Plan	STATE PLAN (ANNUAL P	LAN & XII TH PLAN)		
20. SP022	World Bank Project - Loans to	WBPDCL (EAP) [PO]		
	O 2,80.00	2,80.00	6,24.16	+3,44.16
796	Tribal Areas Sub-Plan			
Plan	STATE PLAN (ANNUAL P	LAN & XII TH PLAN)		
21. SP022	World Bank Project - Loans to	WBPDCL (EAP) [PO]		
	O 2,56.00	2,56.00	6,20.15	+3,64.15

Reasons for excess in the above cases have not been intimated (July 2015).

6801 Loans for Power Projects

00

202 Thermal Power Generation

Non Plan

22. 006 Other Misc. Loans

		••	15,00.00	+15,00.00
23.	008 Durgapur Projects for Adjustment of Coal dues			
		••	35,00.00	+35,00.00

Reasons for incurring expenditure without budget provision in the above cases have not been intimated (July 2015).

Capital (Charged)

(i) Excess expenditure of ₹18,48.98 lakh (actual excess: ₹18,48,98,086) over the appropriation requires regularisation.

Grant No. 43 POWER AND NON-CONVENTIONAL ENERGY SOURCES

(ii) Excess occurred mainly under:

Head			otal priation		Excess (+) Saving (-)
6003	Internal Debt	of the State Government			
00					
109	Loans from oth	ner Institutions			
Non Plan					
24. 009	Loans from Ru	ral Electrification Corporation	n of India [PO]		
	O 45,	.50.00	45,50.00	63,98.98	+18,48.98

Reasons for excess have not been intimated (July 2015).

Grant No. 44 PUBLIC ENTERPRISES (All Voted)

Section and Major Head

Total grant

Actual
expenditure

(₹ in thousand)

REVENUE
Major Head

2852 Industries

3451 Secretariat-Economic Services

Voted -

Original 2,58,73 \ Supplementary 1,52,73 \ Amount surrendered during 1,56,47

the year (31 March 2015)

CAPITAL -

Major Head

4857 Capital Outlay on Chemicals and Pharmaceutical Industries

6857 Loans for Chemical and Pharmaceutical Industries

6858 Loans for Engineering Industries

6860 Loans for Consumer Industries

Voted -

Original	71,67,40	90,92,40	30,73,36	(-) 60,19,04
Supplementary	19,25,00			
Amount surrendered during	,			20,06,26
the year (31 March 2015)				-,,

Notes and Comments -

Revenue (Voted)

- (i) The grant closed with a saving of ₹ 1,72.70 lakh (41.97 per cent of total budget provision).
- (ii) In view of saving of $\stackrel{?}{\stackrel{?}{\stackrel{?}{$\sim}}}$ 1,72.70 lakh in the grant, supplementary provision of $\stackrel{?}{\stackrel{?}{\stackrel{?}{\stackrel{?}{$\sim}}}}$ 1,52.73 lakh proved to be unjustified.
- (iii) Out of overall saving of $\stackrel{?}{\stackrel{?}{$\sim}}$ 1,72.70 lakh in the grant, an amount of $\stackrel{?}{\stackrel{?}{\stackrel{?}{$\sim}}}$ 1,56.47 lakh was surrendered by the department during the year.
- (iv) Similar saving of $\stackrel{?}{\stackrel{?}{$\sim}}$ 31.16 lakh (11.97 per cent of budget provision) occurred in the grant during 2013-2014.

Grant No. 44 PUBLIC ENTERPRISES

(v) Saving occurred mainly under:

Head Total grant Actual Excess (+) expenditure Saving (-)

2852 Industries

80 General

800 Other Expenditure

Plan STATE PLAN (ANNUAL PLAN & XII TH PLAN)

1. SP021 State Share of the DFID Assisted Restructuring of Public Sector Enterprises in West Bengal (EAP) [PU]

$$\begin{array}{ccc}
S & & 1,36.38 \\
R & & (-)1,36.38
\end{array}$$

Creation of fund by supplementary provision in March 2015 was stated to be required for additional provision to increase state share of DFID assisted restructuring public sector enterprises in West Bengal. Surrender of entire fund was stated to be made due to release of the same at the fag end of the financial year 2014-2015 for which allotment could not be made.

Capital (Voted)

- (i) In view of overall saving of ₹ 60,19.04 lakh (66.20 per cent of total budget provision) in the grant, supplementary provision of ₹ 19,25.00 lakh in March 2015 proved to be unjustified.
- (ii) Out of total saving of ₹ 60,19.04 lakh in the grant, the department surrendered ₹ 20,06.26 lakh during the year.
- (iii) Similar persistent saving occurred in the grant during the last five years as under:

	Savi	ng
Year	Amount (₹ in lakh)	Percentage
2013-2014	13,91.82	20.32
2012-2013	17,44.85	28.26
2011-2012	9,68.14	21.59
2010-2011	6,34.87	15.08
2009-2010	15,15.23	8.34

(iv) Saving occurred mainly under:

Head	Total grant	Actual expenditure	Excess (+) Saving (-)
		(₹ in lakh)	

4857 Capital Outlay on Chemicals and Pharmaceutical Industries

- 01 Chemical and Pesticides Industries
- 190 Investments in Public Sector and Other Undertakings

Plan STATE PLAN (ANNUAL PLAN & XII TH PLAN)

2. SP001 Durgapur Chemicals Ltd.

$$\begin{array}{ccc}
O & & 14,60.00 \\
S & & 9,25.00 \\
R & & (-) 9,25.00
\end{array}$$
14,60.00 14,60.00 ...

Augmentation of fund by supplementary provision in March 2015 was stated to be required for additional provision for investment in Durgapur Chemical Ltd. Surrender of fund of $\stackrel{?}{\stackrel{?}{\sim}}$ 9,25.00 lakh was stated to be made due to release of the same at the fag end of the financial year for which allotment could not be made.

Grant No. 44 PUBLIC ENTERPRISES

	Head	Total grant		Actual expenditure (₹ in lakh)	Excess (+) Saving (-)		
	4857	Capital Out	tlay on Chemicals	and Pharmaceutical Industries	(Cili lakii)		
	01	•	ıd Pesticides Indust				
	190	Investments	in Public Sector an	nd Other Undertakings			
	Plan	STATE PLA	AN (ANNUAL PL	AN & XII TH PLAN)			
3.		Gluconate H	`	,			
			6,00.00 10,00.00 10,00.00	6,00.00	6,00.00		
		Augmentation of fund by supplementary provision in March 2015 was stated to be required for additional provision for investment in Gluconate Health Ltd. Surrender of fund of ₹ 10,00.00 lakh was stated to be made due to release of the same at the fag end of the financial year for which allotment could not be made.					
	6858	Loans for E	ngineering Indust	ries			
	02	Other Indus	trial Machinery Ind	lustries			
	800	Other Loans	;				
No	n Plan						
4.	004	Britania Eng	gineering Ltd.				
		O	3,12.00	3,12.00		(-) 3,12.00	
5.	012	Electro Med	lical and Allied Indi	ustries Ltd.			
		O	1,64.00	1,64.00		(-) 1,64.00	
	Plan	STATE PLA	AN (ANNUAL PL	AN & XII TH PLAN)			
6			gineering Ltd.	,			
0.	31 004	O	6,00.00	6,00.00		(-) 6,00.00	
					••	() 3,00.00	
	03	_	quipment Industries				
3 . 7		Loans to Pul	blic Sector and Oth	er Undertakings			
	n Plan	Loons to We	estinghouse Saxby l	Former Ltd [DII]			
7.	004	O	3,06.40	3,06.40		(-) 3,06.40	
	Plan		,	AN & XII TH PLAN)	••	(-) 3,00.40	
8			estinghouse Saxby l				
٥.	51 001	0	8,00.00	8,00.00		(-) 8,00.00	
	<i>04</i> 800		eering Industries				
No 9.	n Plan 001	Loans for Sh	nalimar Works (198	30) Ltd			
		О	4,09.00	4,09.00		(-) 4,09.00	

Grant No. 44 PUBLIC ENTERPRISES

	Head		То	tal grant	Actual expenditure (₹ in lakh)	Excess (+) Saving (-)	
	Plan	STATE PL	AN (ANNUAL PLAN & XII	TH PLAN)			
10.	SP001	Loans to Sh	nalimar Works (1980) Ltd.				
		O	14,00.00	14,00.00	••	(-) 14,00.00	
	60	Other Engin	neering Industries				
	190	Loans to Public Sector and Other Undertakings					
	Plan	Plan STATE PLAN (ANNUAL PLAN & XII TH PLAN)					
11.	SP002	Electro Med	dical & Allied Industries				
		O	1,00.00	1,00.00	••	(-) 1,00.00	

Reasons for non-utilisation of entire budgeted funds in the above cases have not been intimated (July 2015).

407

Section and Major Head	Total grant or appropriation	Actual expenditure (₹ in thousand)	Excess (+) Saving (-)					
REVENUE -	REVENUE -							
Major Head								
2049 Interest Payments								
2059 Public Works								
2215 Water Supply and Sanitation	1							
2250 Other Social Services								
2251 Secretariat-Social Services								
2551 Hill Areas								
Voted - Original 15,14,88,41	19 04 74 29	12.16.60.44	() 5 70 04 04					
Original 15,14,88,41 Supplementary 3,79,85,87	18,94,74,28	13,16,69,44	(-) 5,78,04,84					
Amount surrendered during the year (31 March 2015)			7,12,27,12					
Charged -								
Original 55,00 Supplementary 1,10	56,10	21,98	(-) 34,12					
Amount surrendered during the year (31 March 2015)			39,70					
CAPITAL - Major Head								
4215 Capital Outlay on Water Sup	oply and Sanitation							
6003 Internal Debt of the State Go	overnment							
6004 Loans and Advances from th	e Central Government							
Voted								
Voted - Original 1,90,00,00 }	1,90,00,00	1,11,70,29	(-) 78,29,71					
Supplementary	1,50,00,00	1,11,70,27	(-) 70,23,71					
Amount surrendered during the year (31 March 2015)			89,45,00					
Charged - Original 81,24								
Original 81,24 Supplementary 37,20	1,18,44	83,02	(-) 35,42					
Amount surrendered during the year (31 March 2015)		16,86						
Notes and Comments -								

Revenue (Voted)

(i) In view of saving of $\ref{5,78,04.84}$ lakh (30.51 per cent of total budget provision) in the grant, supplementary provision of $\ref{3,79,85.87}$ lakh in March 2015 proved unjustified.

(ii) Out of saving of ₹ 5,78,04.84 lakh, surrender of fund of ₹ 7,12,27.12 lakh proved unjustified.

(iii) Saving occurred mainly under:

	(iii) Saving occurred mainly under .			
Head	То	tal grant	Actual expenditure (₹ in lakh)	Excess (+) Saving (-)
2551	Hill Areas			
60	Other Hill Areas			
193	Assistance to Nagar Panchayats/Notified equivalent thereof	Area Committees or		
Plan	STATE PLAN (ANNUAL PLAN & XII	I TH PLAN)		
	Public Health Engineering Sector Rural V NRDWP) [PH]		:-	
	O 1,30.00	••	••	••
	O 1,30.00 R (-) 1,30.00			
	Reasons for surrender of entire budgeted fi	und have not been intimat	ted (July 2015).	
2215	Water Supply and Sanitation			
01	Water Supply			
102	Rural Water Supply Programmes			
Plan	STATE PLAN (ANNUAL PLAN & XII	I TH PLAN)		
2. SP013	National Rural Drinking Water Programm (OCASPS)[PH]	ne (Central Share)		
	O 3,48,60.00	2,74,59.31	2,74,59.31	••
	O 3,48,60.00 R (-) 74,00.69			
789	Special Component Plan for SC			
Plan	STATE PLAN (ANNUAL PLAN & XII	I TH PLAN)		
3. SP022	Recurring Expenditure for Laboratories([PH]	NRDWP-State Share)		
	O 2,93.53 R (-) 2,93.53	••	••	••
	R $(-)$ 2,93.53			
. CD027	National Dural Drinking Water Dresses	an (Control Share)		
4. SP025	National Rural Drinking Water Programm (OCASPS)[PH]	ne (Central Share)		
	O 1,34,08.00 R (-) 13,59.20	1,20,48.80	1,20,48.80	
	R (-) 13,59.20 J			

Head		Total grant	Actual expenditure (₹ in lakh)	Excess (+) Saving (-)
796	Tribal Areas Sub-Plan			
Plan	STATE PLAN (ANNUAL PLAN &	& XII TH PLAN)		
5. SP026	National Rural Drinking Water Prog (OCASPS)[PH]	gramme (Central Share)		
	O 53,64.00	44,02.82	44,02.82	••
	O 53,64.00 R (-) 9,61.18			
2215 01 005	Directorate	& XII TH PLAN)		
	O 1,00.00 R (-) 1,00.00 Surrender of entire fund was stated t fund for survey work from NRDWP		nd on account of arran	gement of the
2215	Water Supply and Sanitation			
01	Water Supply			
001	Direction and Administration			
Non Plan				
7. 001	Public Health Engineering[PH]			
	O 2,03,48.22 R (-) 69,25.34	1,34,22.88	1,52,01.52	+17,78.64

	Head	Total grant		Actual expenditure (₹ in lakh)	Excess (+) Saving (-)	
	800	Other Expenditure				
	Plan	STATE PLAN (ANNUAL PLAN &	· ·			
8.	SP028	Water Supply Schemes for Arsenic-difforher works[PH]	ficult areas (iv) Arsenic and	l		
		O 6,21.01 R $(-)$ 3,19.29	3,01.72	3,03.10	+1.38	
9.	SP029	Monitoring Cell and Investigation unit				
		O 2,69.41 R (-) 1,64.49	1,04.92	1,18.71	+13.79	
		R (-) 1,64.49				
	2059	Surrender of funds in the above cases win salary component which could not be intimated (July 2015). Public Works				
		Office Buildings				
		Maintenance and Repairs				
No 10.	n Plan 006	Maintenance of the Government non-re	esidential buildings (Public			
		Health Engineering) O 7.84.15	5,02.84	5,03.72	+0.88	
		O 7,84.15 R (-) 2,81.31	3,02.04	3,03.72	10.00	
		(7, 3,)				
	2215	Water Supply and Sanitation				
	01	Water Supply				
	052	Machinery and Equipment				
No	n Plan					
11.	001	Purchase of Machinery and Equipment	in P.H.E. Dte.			
		O $10,27.42$ R $(-) 3,68.73$	6,58.69	6,86.13	+27.44	

Head		Total grant		Actual expenditure (₹ in lakh)	Excess (+) Saving (-)
	101	Urban Water Supply Programmes		((111 111111)	
Non	Plan				
12.	002	Neoravally Water Supply Scheme			
		O 6,07.72 R (-) 2,17.84	3,89.88	3,89.31	(-) 0.57
		R (-) 2,17.84 \int			
13.	004	Operation and Maintenance of other De Schemes	epartments Water Supply		
			4,54.66	4,54.67	+0.01
		O 7,08.74 R (-) 2,54.08	,	,	
	102	Rural Water Supply Programmes			
Non	Plan				
14.	003	Raniganj Coalfields Area Water Supply	y Scheme Phase-II		
		O 13,08.65 R (-) 4,69.43	8,39.22	8,39.19	(-) 0.03
		R (-) 4,69.43 ∫			
15.	008	Other Rural Water Supply Programme water Scheme	- North 24 Parganas surfa	ce	
		O 8,90.49 R (-) 3,19.47	5,71.02	5,71.23	+0.21
		R (-) 3,19.47			
16.	012	Operation & Maintenance of Nadia (N	orthern Sector) P W S S [I	РН]	
		O 2,61.38 R (-) 93.83	1,67.55	1,67.55	••
		R (-) 93.83 ∫			
	192	Assistance to Municipalities/Municipal	Councils		
Non	Plan				
17.	001	O & M of Municipal Water Supply [PI	·I]		
		O 11,76.22 R (-) 4,22.05	7,54.17	7,39.28	(-) 14.89
		R $(-)$ 4,22.05			

Head 796	Tribal A	reas Sub-Plan	Total grant	Actual expenditure (₹ in lakh)	Excess (+) Saving (-)
Plan	STATE	PLAN (ANNUAL PL	AN & XII TH PLAN)		
18. SP025	Grants to Sources	o PRIs for Execution of (State Share-NRDWI	of Rural Water Supply Schemes (P) [PH]	Spot	
	O R	8,00.00 (-) 2,00.00	6,00.00	6,00.00	••
800	Other Ex	xpenditure			
Non Plan					
19. 001	Works				
	O R	5,68.26 (-) 2,04.00 }	3,64.26	3,66.96	+2.70
20. 002	Piped W	ater Supply Scheme (f	for rural areas)		
	O R	5,49.18 (-) 2,64.14	2,85.04	2,75.64	(-) 9.40
2215	the schen		e cases was stated due to release excess/saving in the schemes hav		
	Water St		•		
		ater Supply Programm			
			LAN & XII TH PLAN) of Rural Water Supply Schemes (Snot	
Z1. SF000		(State Share-NRDWI		Орос	
	O R	18,94.00 (-) 4,73.50	14,20.50	14,22.60	+2.10
22. SP009	Surface	Water based Water sup	pply Scheme at Purbasthali		
	O R	4,00.00 }	1,06.00	1,05.41	(-) 0.59
23. SP010	Surface V		pply Scheme at Raghunathganj-I	Block	
	O R	4,00.00 (-) 3,05.00	95.00	94.62	(-) 0.38
		() 5,05.00)			

Head		Total grant	Actual expenditure (₹ in lakh)	Excess (+) Saving (-)
24. SP011	Surface Water based Water Supply So	cheme for Murshidabad		
	O 6,00.00 R (-) 3,91.00	2,09.00	2,08.71	(-) 0.29
	Surrender of funds in the above sch excess/saving in the above cases have			Reasons for final
	Water Supply and Sanitation			
	Water Supply			
102	Rural Water Supply Programmes			
	STATE PLAN (ANNUAL PLAN &			
25. SP004	Management Information System and Share-NRDWP) [PH]	Computerisation (State		
		••	••	••
	O 34,03.73 R (-) 34,03.73			
26. SP005	Piped Water Supply Schemes for Run NRDWP) [PH]	al Areas (State Share-		
	O 1,86,03.23 R (-) 1,76,54.53	9,48.70	8,92.04	(-) 56.66
	,			
27. SP007	Rural Water Supply Schemes Rig Bor NRDWP) [PH]	red tubewells (State Share-		
	O 56,12.29 R (-) 55,07.41	1,04.88	87.14	(-) 17.74
	R (-) 55,07.41 J			
28. SP008	Recurring Expenditure for Laboratoric	es (NRDWP-State Share)[Pl	H]	
	O 43,20.32 R (-) 43,20.32	••	••	
	R $(-)$ 43,20.32			

Head	Total grant		Actual expenditure (₹ in lakh)	Excess (+) Saving (-)
789	Special Component Plan for SC		,	
Plan	STATE PLAN (ANNUAL PLAN &	x XII TH PLAN)		
29. SP020	Piped Water supply Schemes (NRDV	WP-State Share) [PH]		
	O 35,35.34 R (-) 34,05.30	1,30.04	1,21.06	(-) 8.98
30. SP021	Spares/Implements for Rig Bored Tu	bewells (NRDWP-State Sha	re)	
	O 19,47.49 R (-) 19,07.17	40.32	36.27	(-) 4.05
31. SP023	Water Supply Schemes for Arsenic-o Share) [PH]	lifficult Areas (NRDWP-Stat	e	
	O 1,13,65.00 R (-) 1,13,65.00			
796	Tribal Areas Sub-Plan			
	STATE PLAN (ANNUAL PLAN &	· · · · · · · · · · · · · · · · · · ·		
32. SP022	Piped Water supply Scheme for Tribs State Share) [PH]	al Areas Sub plan (NRDWP	-	
	O 50,17.64 R (-) 49,68.20	49.44	46.26	(-) 3.18
33. SP023	Rural Water Supply Schemes for Tril Share) [PH]	bal Area Sub-Plan (RBTW) (NRDWP-State	
	O $6,54.07$ R $(-) 6,32.95$	21.12	20.98	(-) 0.14
34. SP024	Recurring Expenditure for Laborator [PH] O 1,86.55 R (-) 1,86.55	ies (ARDWP- State Share)		

Withdrawal of funds by way of re-appropriation/ surrender in the above cases was stated to be required mainly for provisions of matching Stated Shares towards Central Shares under the head of accounts newly created during the financial year 2014-2015.

(iv) Saving mentioned above was partly counter-balanced by excess as under :

Actual Excess (+) Total grant expenditure Saving (-) Head (₹ in lakh) 2215 Water Supply and Sanitation 01 Water Supply 102 Rural Water Supply Programmes Plan STATE PLAN (ANNUAL PLAN & XII TH PLAN) 35. SP014 National Rural Drinking Water Programme (State Share) (OCASPS) [PH] 2,11,32.66 S 2,42,25.79 2,42,25.79 R 789 Special Component Plan for SC Plan STATE PLAN (ANNUAL PLAN & XII TH PLAN) 36. SP026 National Rural Drinking Water Programme (State Share) (OCASPS) [PH] 1,20,82.26 S 1,42,65.02 1,42,65.02 796 Tribal Areas Sub-Plan 37. SP027 National Rural Drinking Water Programme (State Share) (OCASPS) [PH] 47,70.95 (-) 3,97.76 43,73.19 43,73.19 R

Creation of fund by supplementary provision in March 2015 in the above schemes was stated to be required for implementation of National Rural Drinking Water Programme (NRDWP). Withdrawal of funds in both the cases was stated due to reduction of matching state shares for want of Central Shares. Further augmentation of fund in both cases by way of re-appropriation was stated to be required for release of matching state shares towards Central shares under NRDWP during the financial year 2014-2015.

	Head			Total grant	Actual expenditure (₹ in lakh)	Excess (+) Saving (-)
	2215	Water Sup	ply and Sanitation	n		
	01	Water Supp	ly			
	102	Rural Water	r Supply Programn	nes		
	Plan	STATE PL	AN (ANNUAL PI	LAN & XII TH PLAN)		
38.	SP015	Temporary	Water supply arrar	ngement in different Occasions		
		R	10,72.50	10,72.50	10,71.33	(-) 1.17
		Creation of fopened schero		appropriation was stated to be rec	quired for release of f	und in the newly
	2215	Water Sup	ply and Sanitation	n		
	01	Water Supp	ly			
	102	Rural Water	r Supply Programn	nes		
Nor	ı Plan					
39.	004	South 24 Pa	rganas Arsenic Ar	rea Water Supply Scheme		
		O	19,38.87	19,38.87	27,04.03	+7,65.16
40.	005	•	ghunathpur Water			
41.	007	O Malda Arse	6,76.98 nic Area Water Su	6,76.98	11,22.67	+4,45.69
41.	007	O	8,52.05	8,52.05	13,36.74	+4,84.69
Noi	2250 00 800 1 Plan	Other Social	al Services			
42.	030			h Gangasagar Mela Expenditure in Mela Public Health Engg. Deptt.	1	
		O	6,60.00	6,60.00	11,41.50	+4,81.50

Reasons for excess in the above cases have not been intimated (July 2015).

Head	Total	l grant	Actual expenditure (₹ in lakh)	Excess (+) Saving (-)
2215	Water Supply and Sanitation			
01	Water Supply			
799	Suspense			
Non Plan				
43. 001	1 11 2			
	O $6,35.72$ R $(-) 6,35.72$	••	49,41.93	+49,41.93
	R $(-) 6,35.72 $			
	Reasons for surrender of entire fund and fina	l excess have not been in	ntimated (July 2015).	
2215	Water Supply and Sanitation			
01	Water Supply			
102	Rural Water Supply Programmes			
Non Plan				
44. 001	Piped Water Supply Scheme (for rural areas)		
	O 7,76.33 R (-) 2,37.46	5,38.87	41,98.48	+36,59.61
	R $(-)$ 2,37.46 \int			

Surrender of funds in the above cases was due to saving in establishment charges but the final excess in both the cases was stated due to payment to WBSEDCL liquidate liabilities on electric charges.

17,08.45

26,50.20

+9,41.75

002 Ranigunj Coalfields Area Water Supply Scheme-Phase I

45.

O

R

(v) Suspense:

The expenditure under Revenue (voted) grant included + ₹ 49,41.93 lakh under the head "Suspense". The head accommodates interim transaction for purchase and supply of materials for construction and maintenance of Public works under Public Health Engineering Department. The nature and accounting procedures of "Suspense" transactions have been explained in note (vi) under the Revenue (Voted) of Grant No. 32 – IRRIGATION AND WATERWAYS.

The transactions under the various sub-heads of "Suspense" are given below:

Major Head and Detailed Units		Opening Balance Debit (+) Credit (-)	Debit Credit (₹in lakh)		Net Actuals	Closing Balance Debit (+) Credit (-)
2215	Water Supply and Sanitation					
01 799 Non Plan	Water Supply Suspense					
001	Suspense under Rural Water Supply					
43	Suspense	+ 11,76.30	(-) 5,28.38	+0.00	(-) 5,28.38	+6,47.92
75	Purchase	+ 16,56.39	+0.00	+0.00	+0.00	+16,56.39
89	Stock	+ 20,98.74	+16,22.18	+0.00	+16,22.18	+37,20.92
90	Miscellaneous Works	+ 15,76.09	+38,48.13	+0.00	+38,48.13	+54,24.22
Total		+ 65,07.52	+49,41.93	+0.00	+49,41.93	+1,14,49.45

Revenue(Charged)

- (i) In view of saving of $\stackrel{?}{\sim} 34.12$ lakh (60.82 per cent of total budget provision), supplementary provision of $\stackrel{?}{\sim} 1.10$ lakh in the appropriation proved unjustified.
- (ii) Though the appropriation closed with a saving of $\stackrel{?}{\sim} 34.12$ lakh (60.82 per cent of total budget provision) surrender of fund of $\stackrel{?}{\sim} 39.70$ lakh proved unjustified.

	(iii) Saving occurred mainly und	ler :				
Head		Total appropriation	Actual expenditure (₹ in lakh)	Excess (+) Saving (-)		
2049	Interest Payments					
04	Interest on Loans and Advances from Central Government					
104	104 Interest on Loans for Non-Plan Schemes (Charged)					
Non Plan						
46. 013	Interest on loans for Public Healt Supply :Neorakhola Water Suppl					
	$ \begin{array}{ccc} O & & 50.00 \\ R & & (-) 35.99 \end{array} $	14.01	19.42	+5.41		
	No tangible reasons for surrender	of fund and final excess have	been intimated (July 20	015).		
Capital(Vot	red)					
	(i) Though the grant closed with surrender of fund of ₹89,45.00 la			lget provision),		
	(ii) The grant closed with a substa	ntial saving for the last five y	ears as under:			
	Year	A4	Savings	_		
		Amount (₹ in lakh)	Percentag	e		
	2013-2014	93,47.22	21.99			
	2012-2013	1,65,74.85	40.95			

1,77.91

1,80,37.76

2,00,20.39

29.49

99.54

31.03

11.58

(-) 6.42

(iii)	Saving	occurred	mainly	under .

5,00.00 (-) 4,82.00

Ο

R

2011-2012

2010-2011

2009-2010

	(iii) saving occarred mainly und	or .		
Head	I	Total grant	Actual expenditure (₹ in lakh)	Excess (+) Saving (-)
421	5 Capital Outlay on Water Supp	ly and Sanitation		
0.	l Water Supply			
10	2 Rural Water Supply			
Pla	n STATE PLAN (ANNUAL PLA	AN & XII TH PLAN)		
47. SP00	7 Water Supply Scheme-Surface V	Water Based under BRGF		
	O 48,00.00 R (-) 14,14.28	33,85.73	38,14.83	+4,29.10
	R $(-)$ 14,14.28 \int			
48. SP00	8 Externally aided Water Supply I	Project in West Bengal (EAP) [PH]	

18.00

Head	Total grant		Actual expenditure (₹ in lakh)	Excess (+) Saving (-)
789	Special component plan for SC		(1)	
Plan	STATE PLAN (ANNUAL PLAN &	& XII TH PLAN)		
49. SP010	Water Supply Scheme-Surface Water	Based under BRGF		
	O 65,00.00 R (-) 19,15.20	45,84.80	51,54.96	+5,70.16
	R $(-)$ 19,15.20			
50. SP012	Externally aided Water Supply Project	t in West Bengal (EAP) [PH	[]	
	O 15,00.00 R (-) 14,46.00	54.00	34.75	(-) 19.25
	R $(-)$ 14,46.00			
796	Tribal Areas Sub-Plan			
Plan	STATE PLAN (ANNUAL PLAN &	XII TH PLAN)		
51. SP011	Water Supply Scheme-Surface Water	Based under BRGF		
	O 27,00.00 R (-) 7,95.53	19,04.48	20,84.61	+1,80.13
	R $(-)$ 7,95.53			
52. SP013	Externally aided Water Supply Projec	t in West Bengal (EAP) [PH	[]	
	O 30,00.00 R (-) 28,92.00	1,08.00	69.57	(-) 38.43
	R $(-)$ 28,92.00 \int			

No tangible reasons for surrender of funds vis-a-vis final saving/excess in the above schemes have been intimated (July 2015).

Capital (Charged)

- (i) The appropriation closed with a saving of ₹ 35.42 lakh (29.91 per cent of total budget provision).
- (ii) In view of saving of ₹35.42 lakh, supplementary provision of ₹37.20 lakh proved excessive.
- (iii) Out of overall saving of ₹35.42 lakh, the department surrendered of ₹16.86 lakh during the year.

(iv) Saving occurred mainly under:

Head	Total appropriation	Actual expenditure	Excess (+) Saving (-)
		(₹ in lakh)	

6004 Loans and Advances from the Central Government

01 Non-Plan Loans

800 Other Loans

Non Plan

53. 009 Loans for Neorakhola Water Supply Scheme [PH]

$$\begin{array}{ccc}
O & & 68.24 \\
S & & 37.20 \\
R & & (-) 9.94
\end{array}$$

Augmentation of fund by supplementary provision in March 2015 was stated to be required for additional provision for repayment of loan taken from Government of India for the scheme. Reasons for surrender of fund and final saving have not been intimated (July 2015).

95.50

58.30

(-) 37.20

(v) Excess occurred mainly under:

	Head			Total appropriation	Actual expenditure	Excess (+) Saving (-)
	6003	Internal Deb	ot of the State Go	vernment	(₹ in lakh)	
	00					
		Loans from L	ife Insurance Cor	poration of India		
Non	ı Plan					
54.	004	Loans from I	Life Insurance Con	rporation of India [PH]		
		0	13.00	6.08	24.72	+18.64
		R	(-) 6.92			

Reasons for surrender of fund of ₹6.92 lakh and final excess of ₹18.64 lakh in the sub-head have not been intimated (July 2015).

		Total grant or appropriation	Actual expenditure (₹ in thousand)	Excess (+) Saving (-)
REVENUE -				
Major Head				
2235 Social Security and	l Welfare			
2251 Secretariat-Social S	Services			
Voted -				
	48,22,45	48,22,45	29,45,76	(-) 18,76,69
Supplementary	48,22,45	10,22,13	27,10,70	() 10,70,09
Amount surrendered during the year (31 March 2015)				3,32,23
Charged -	70			
Original	79	79		(-) 79
Supplementary Amount surrendered during	••)			79
the year (31 March 2015)				
CAPITAL -				
Major Head				
4235 Capital Outlay on S	Social Secur	rity and Welfare		
Voted -				
	59,74,00	59,74,00	26,97,44	(-) 32,76,56
Supplementary	59,74,00	39,74,00	20,97,44	(-) 32,70,30
Amount surrendered during				39,74,00
the year (31 March 2015)				
Charged - Original	5.26.00	45.00.01	41.02.40	() 20451
Supplementary	5,26,00 39,74,91	45,00,91	41,06,40	(-) 3,94,51
Amount surrendered during the year (31 March 2015)	,-,,,,,			Nil
) (1.1 41 - 11 -0 10)				

Notes and Comments -

Revenue(Voted)

- (i) Out of total saving of $\stackrel{?}{\stackrel{?}{\stackrel{?}{$\sim}}}$ 18,76.69 lakh (38.92 per cent of budget provision), an amount of $\stackrel{?}{\stackrel{?}{\stackrel{?}{$\sim}}}$ 3,32.23 lakh only was surrendered by the department during the year.
- (ii) Similar saving was noticed in the grant during the last three years as under :

Saving

Year	Amount (₹ in lakh)	Percentage
2013-2014	18,26.70	38.14
2012-2013	30,21.43	50.28
2011-2012	24,93.15	46.50

		(iii) Saving occurred mainly under:			
He	ad	Tot	al grant	Actual expenditure (₹ in lakh)	Excess (+) Saving (-)
22	235	Social Security and Welfare			
	01	Rehabilitation			
2	202	Other Rehabilitation Schemes			
Non P	lan				
1.	021	One Time Payment of Compensation For I	Rehabilitation (RE)		
		O 3,12.49 R (-) 3,12.49		••	••
		()3,12.17			
]	No specific reasons for withdrawal of entire	e fund have been intimat	red (July 2015).	
22	235	Social Security and Welfare			
	01	Rehabilitation			
8	300	Other Expenditure			
Non Pl	lan				
2. (004	Expenditure in connection with supply of	goods [RE]		
		O 4,31.55	4,31.55	••	(-) 4,31.55
]	Reasons for non-utilisation of entire budget	ed fund have not been in	ntimated (July 2015).	
22	235	Social Security and Welfare			
	01	Rehabilitation			
		Displaced Persons from former East Pakis	tan		
Non Pl 3. (Defines Palisfond Dehabilitation Directo	roto Establishmant		
3. (001	Refugee Relief and Rehabilitation Directo O 10,53.63	10,53.63	8,52.54	(-) 2,01.09
		10,55.05	10,55.05	0,52.51	() 2,01.05
4. (003	District and Sub-divisional Establishments	s [RE]		
		O 19,41.70	19,41.70	13,37.59	(-) 6,04.11
2	202	Other Rehabilitation Schemes			
Non Pl 5. (Advance to Industries-Government Produc	etion Centre [RE]		
		O 4,44.19	4,44.19	2,65.97	(-) 1,78.22

Reasons for saving in the above cases have not been intimated (July 2015).

Revenue (Charged)

- (i) Entire budget provision of ₹79.00 lakh in the appropriation was neither utilised nor surrendered by the department during the year.
- (ii) Similar non-utilisation and non-surrender of entire budget provision was observed in the appropriation since 2011-2012.

Capital(Voted)

- (i) The grant closed with a saving of ₹ 32,76.56 lakh (54.85 per cent of budget provision).
- (ii) Against the saving of ₹ 32,76.56 lakh the department surrendered an amount of ₹ 39,74.00 lakh during the year.
- (iii) Saving occurred mainly under:

Head Total grant Actual Excess (+) expenditure Saving (-) (₹ in lakh)

4235 Capital Outlay on Social Security and Welfare

- 01 Rehabilitation
- 201 Other Rehabilitation Schemes

Plan STATE PLAN (ANNUAL PLAN & XII TH PLAN)

6. SP004 Construction of new buildings creation of State Level Archives and Office of the R.R.& R. Dte.

O 6,00.00 R (-) 6,00.00

No specific reasons for withdrawal of entire fund have been intimated (July 2015).

	Head	Total grant	Actual expenditure (₹ in lakh)	Excess (+) Saving (-)				
	4235	Capital Outlay on Social Security and Welfare						
	01	Rehabilitation						
	201	Other Rehabilitation Schemes						
	Plan	STATE PLAN (ANNUAL PLAN & XII TH PLAN)						
7.	SP001	Outlay on Infrastructural development in refugee colonies througother agencies	gh					
		O 17,00.00 R 10,00.00	10,00.00					
	789	Special Component Plan for SC						
	Plan	STATE PLAN (ANNUAL PLAN & XII TH PLAN)						
8.	SP001	Infrastructure Development in Refugee Colonies through other agencies						
		$ \begin{array}{ccc} O & & 8,50.00 \\ R & & (-) 3,50.00 \end{array} $ 5,00.00	5,00.00					
9.	SP003	Infrastructural Development in Refugee Colonies						
		O 8,50.00 R $(-)$ 3,50.00 $\left.\begin{array}{cccccccccccccccccccccccccccccccccccc$	5,00.00					
	No tangible reasons for surrender of entire fund in the above cases have been intimated (July 2015).							
	4235	Capital Outlay on Social Security and Welfare						
	01	Rehabilitation						
	201	Other Rehabilitation Schemes						
		STATE PLAN (ANNUAL PLAN & XII TH PLAN)						
10.	SP005	Acquisition of Land for Refugee Colony [RE]						
		$ \begin{array}{ccc} O & & 19,74.00 \\ R & & & (-) & 19,74.00 \end{array} $	1,73.58	+1,73.58				

Reasons for surrender of entire fund and final excess have not been intimated (July 2015).

(iv) Excess occurred mainly under:

Total grant Actual Excess (+)
Head expenditure Saving (-)
(₹ in lakh)

- 4235 Capital Outlay on Social Security and Welfare
 - 01 Rehabilitation
- 201 Other Rehabilitation Schemes

Plan STATE PLAN (ANNUAL PLAN & XII TH PLAN)

11. SP006 Development of Infrastructure facilities in rural plots for displaced persons' colonies in West Bengal

·· 5,23.86 +5,23.86

Reasons for incurring expenditure without budget provision have not been intimated (July 2015).

Capital (Charged)

- (i) In view of the overall saving of $\stackrel{?}{\sim} 3,94.51$ lakh, supplementary provision in charged appropriation of $\stackrel{?}{\sim} 39,74.91$ lakh obtained in March 2015 proved excessive.
- (ii) No portion of saving of $\ref{3,94.51}$ lakh (8.76 per cent of budget provision) in the appropriation was surrendered by the department during the year. Similar saving was noticed in the appropriation during the year 2013-2014.
- (iii) Saving occurred mainly under:

Head	Total appropriation	Actual expenditure	Excess (+) Saving (-)
	SPP-SP-SM-SE	(₹ in lakh)	, e

4235 Capital Outlay on Social Security and Welfare

- 01 Rehabilitation
- 201 Other Rehabilitation Schemes

Plan STATE PLAN (ANNUAL PLAN & XII TH PLAN)

12. SP005 Acquisition of Land for Refugee Colony [RE]

Augmentation of fund through supplementary provision obtained in March 2015 was stated to be required for payment of decretal dues for regularisation of Hridaypur railway site colony, Anandapally squatters Colony and Kanpur Squatters Colony and Uttar Bosudevpur Squatters Colony. Reasons for final saving have not been intimated (July 2015).

Section and Major Head		Total grant or appropriation	Actual expenditure	Excess (+) Saving (-)	
REVE	NUE -			(₹ in thousand)	
Major	Head				
2049	Interest Payments				
2059	Public Works				
2235	Social Security an	d Welfare			
2245	Relief on Account	of Natural (Calamities		
2251	Secretariat-Social	Services			
Amo the y	inal gulementary unt surrendered during ear (31 March 2015)	0,16,20,75	9,16,20,75	8,26,63,87	(-) 89,56,88 63,29,38
Charged - Original 21,21,87 Supplementary Amount surrendered during the year (31 March 2015)		21,21,87		(-) 21,21,87 40,00	
CAPIT					
Major 4059	Capital Outlay on	Public Wor	ks		
4235	Capital Outlay on				
6003	Internal Debt of the		•		
0003		ie state Gov			
Amo		21,35,00 7,93,00	29,28,00	26,62,16	(-) 2,65,84 1,98,04
Charge Origi Supp Amo	ed -	7,00,00	7,00,00		(-) 7,00,00 7,00,00
	and Comments - ue (Voted)				

- (i) The grant closed with a substantial saving of ₹89,56.88 lakh (9.78 per cent of the budget provision).
 - (ii) Out of total saving of $\stackrel{?}{\stackrel{\checkmark}}$ 89,56.88 lakh, the department surrendered an amount of $\stackrel{?}{\stackrel{\checkmark}}$ 63,29.38 lakh during the year.

(iii) Saving occurred mainly under:

]	Head	(m) Saving occurred mainly under .	Total grant	Actual expenditure (₹ in lakh)	Excess (+) Saving (-)
	2235	Social Security and Welfare			
	02	Social Welfare			
	001	Direction and Administration			
Non	Plan				
1.	004	Directorate of Relief and District Esta	blishment (Relief) [RL]		
		O 47,00.48 R (-) 85.85	46,14.63	35,94.18	(-) 10,20.45
	800	Other Expenditure			
Non	Plan				
2.	004	Provision for Normal G.RFood and	• • •		
		O 47,00.00 R (-) 1,12.80	45,87.20	45,15.91	(-) 71.29
		(-) 1,12.00)			
	60	Other Social Security and Welfare Pr	ogrammes		
	200	Other Programmes			
	Plan				
3.	011	Expenditure on account of distribution indigent persons through M.L.As.	n of clothing etc. among the	2	
		O 40,00.00 R (-) 11,05.59	28,94.41	28,87.49	(-) 6.92
		R (-) 11,05.59 J			
	2245	Relief on Account of Natural Calam	nities		
	02	Floods, Cyclones etc.			
	101	Gratuitous Relief			
Non	Plan				
4.	001	Cash doles			
		O 2,00.00 R (-) 1,28.97	71.03	65.91	(-) 5.12
		R (-) 1,28.97 J			
5.	004	Housing			
		O 1,03,00.00 R (-) 92,18.02	10,81.98	8,79.72	(-) 2,02.26
		R (-) 92,18.02			

(-) 0.54
(-) 0.54
(-) 0.54
(-) 0.54
(-) 13,50.04
••
(-) 19.84

Reasons for anticipated as well as final saving in the above cases have not been intimated (July 2015).

I	Iead	Total grant	Actual expenditure (₹ in lakh)	Excess (+) Saving (-)
	2245	Relief on Account of Natural Calamities		
	02	Floods, Cyclones etc.		
	102	Drinking Water Supply		
Non	Plan			
10.	002	Repair / Resinking of Tubewells [RL]		
		$ \begin{array}{ccc} O & 3,00.00 \\ R & (-)3,00.00 \end{array} $	••	••
		R $(-)$ 3,00.00 \int		
	193	Assistance to Local Bodies and other non - Government Bodies/Institutions		
Non	Plan			
11.	001	Assistance to local bodies for restoration of supply of drinking water		
		$ \begin{array}{ccc} O & & 2,00.00 \\ R & & (-) 2,00.00 \end{array} $	••	••
		R (-) 2,00.00		
12.	002	Emergency repair of Panchayat properties damaged/destroyed by natural calamities		
		O 3,50.00 R (-) 3,50.00	••	••
		R $(-)$ 3,50.00 \int		
	80	General		
	102	Management of Natural Disasters, Contingency Plans in disaster prone areas		
	Plan	STATE PLAN (ANNUAL PLAN & XII TH PLAN)		
13. S	SP001	Assistance for Development of Cyclone Risk Mitigation Project		
		O 5,00.00 \	••	••
		R (-) 5,00.00		

Reasons for reduction of entire fund through re-appropriation $\!\!/$ surrender in the above cases have not been intimated (July 2015).

Head			Total grant	Actual expenditure (₹ in lakh)	Excess (+) Saving (-)		
	2245	Relief	on Account of Natural	Calamities			
	02	Floods	, Cyclones etc.				
	101	Gratuit	ous Relief				
Non	Plan						
14.	002	Food a	nd Clothings - Food				
		O R	50,00.00 \ (-) 48,79.37	1,20.63	11,92.23	+10,71.60	
	Reasons for reduction of fund through re-appropriation/surrender and final excess have not been intimated (July 2015). (iv) Saving mentioned above was partly counter-balanced by excess mainly under:						
]	Head			Total grant	Actual expenditure (₹ in lakh)	Excess (+) Saving (-)	
	2245	Relief	on Account of Natural	Calamities			
	02	Floods	, Cyclones etc.				
	122	Repairs works	s and restoration of dam	naged Irrigation and flood contro	1		
	Plan						
15.	002	_		rotective Embankments [RL]			
		O R	30,00.00 88,96.26	1,18,96.26	1,19,88.28	+92.02	

No specific reasons for augmentation of fund by way of re-appropriation / surrender in the above case have been furnished. Reasons for final excess have not been intimated (July 2015).

	Head		Total grant	Actual expenditure (₹ in lakh)	Excess (+) Saving (-)				
	2235	Social Security and Welfare							
	60	Other Social Security and Welj	Other Social Security and Welfare Programmes						
	200	Other Programmes							
Noi	ı Plan								
16.	042	Ex-gratia payments to the famicaused by sunstroke/snakebite	ilies of indigent victims due to dear [RL]	th					
		O 8,00.00 R 3,56.02	11,56.02	10,97.48	(-) 58.54				
		R $3,56.02$							
	2245	Relief on Account of Natural	Calamities						
	01	Drought	Catamitics						
	101	_							
No	ı Plan	Gratuitous Rener							
17.	007	Subsidy for agricultural inputs agricultural labourers	to small and marginal farmers and	I					
		O 2.00	15,22.41	15,12.82	(-) 9.59				
		R 15,20.41 \int							
	02	Floods, Cyclones etc.							
	101	Gratuitous Relief							
	ı Plan								
18.	003	Food and Clothings - Clothing							
		O 36,00.00 R 2,49.76	38,49.76	38,49.11	(-) 0.65				
		2,49.76							
	106	Repairs and restoration of dam	naged roads and bridges						
No	ı Plan	repairs and restoration of dam	laged roads and oritiges						
19.		Emergent Repair of Roads, Cu Destroyed by Natural Calamiti							
			52,94.69	45,14.70	(-) 7,79.99				
		$ \begin{array}{ccc} O & & 31,00.00 \\ R & & 21,94.69 \end{array} $							

]	Head			Total grant	Actual expenditure (₹ in lakh)	Excess (+) Saving (-)		
	111	Ex-gratia pay	yments to bereaved far	milies	(
Non	Plan							
20.	001	Ex-gratia pa cyclone etc.		dead / missing persons to flood,				
		O	7,00.00 3,44.52	10,44.52	9,79.40	(-) 65.12		
		R	3,44.52					
		General						
	102	Managemen prone areas	it of Natural Disasters,	Contingency Plans in disaster				
Non	Plan	1						
21.	001	Capacity Bu Commission	ı [RL]	mmendation of 13th Finance				
		O	5,00.00 3,34.34	8,34.34	7,81.64	(-) 52.70		
		R	3,34.34]					
	No tangible reasons for enhancement of fund by way of re-appropriation and final saving have been intimated (July 2015).							
			rity and Welfare	D				
			l Security and Welfare	Programmes				
	200	Other Progra	ammes					
Non	Plan							
22.	017	Expenditure State	on sanctioning specia	l G.R. for destitute lepers of the				
		O	1,90.00	2,81.78	2,81.78			
		R	91.78	,				
	2245	Relief on Ac	ccount of Natural Cal	amities				
		General Other Expen	diture					
	Plan							
23.	010		ted by Flood, Cyclone	oration of Power Supply in the etc. [RL]				
		O	0.15 6,49.85	6,50.00	6,50.00	••		
		R	6,49.85]					

Reasons for augmentation of fund through re-appropriation have not been intimated (July 2015).

(v) STATE DISASTER RESPONSE FUND (SDRF):

The State Disaster Response Fund (SDRF) is a fund constituted under section 48(1)(a) of the Disaster Management Act.2005.

Similarly the Central Govt. has constituted the National Disaster Response Fund(NDRF)under section 46 Sub-section (1) of Disaster management Act.2005 for meeting any threatening disaster situation or disaster. The Thirteenth Finance Commission (TFC) has made provision of fund for SDRF in its recommendation which has been accepted by GOI. In keeping with the above provision of TFC and Disaster management Act.2005 the Govt. of India has framed guidelines for administration and constitution of NDRF at the National level and SDRF at the State level and guidelines in constitution and administration thereof were communicated vide Ministry of Home Affair's letter dated 28.09.2010.

The SDRF has been constituted by the Govt. of West Bengal from the year 2010-2011 in the Public Account under the Revenue Fund bearing interest. Balances under erstwhile Calamity relief fund has since been transferred to SDRF and has been reflected in statement No. 21 of Finance Accounts 2014-2015.

The year wise flow of fund from Centre and State is as per the table below:

(₹ in Crore)

Year	2010-11	2011-12	2012-13	2013-14	2014-15	Total
Central Share	228.62	240.05	252.05	264.65	277.88	1263.25
State Share	76.21	80.02	84.02	88.22	92.63	421.10
Total	304.83	320.07	336.07	352.87	370.51	1684.35

During the financial year 2014-2015, a sum ₹ 3,70.51 crore has been credited to "8121-General and Other Reserve Fund-122-SDRF" by giving debit to Demand No-47 under the Major head: 2245-Relief of account of Natural Calamities-05-State Disaster Response Fund-101-Transfer to Reserve Funds and Deposit Accounts-SDRF. The details of the amount credited is given below:

States Contribution to SDRF ₹ 92,63,00 thousand

Centres Contribution to SDRF ₹ 2,77,88,00 thousand

At the end of the year 2014-2015, a sum of ₹ 3,20,55,49 thousand has been debited to the Fund under the major head "8121-General and Other Reserve Fund-122-SDRF" by giving Deduct debit to "2245-Relief on Account of Natural Calamities-05 SDRF-901-Transfer to Reserve Fund and Deposit Accounts".

Details of expenditure would be reflected in statement No. 15 of the Finance Accounts under the Major Head "2245-Relief on Account of Natural Calamities". Similarly details of Receipts and Disbursements to/from the Fund have been reflected in Statement No. 21 of the Finance Accounts.

Revenue (Charged)

- (i) The appropriation exhibited a saving of $\mathcal{F}21,21.87$ lakh (100 per cent of budget provision).
- (ii) Out of total saving of $\mathcal{F}21,21.87$ lakh the department surrendered $\mathcal{F}40.00$ lakh during the year.
- (iii) Saving occurred mainly under:

Head Total Actual Excess (+)
appropriation expenditure Saving (-)

(₹ in lakh)

2049 Interest Payments

- 05 Interest on Reserve Funds
- 105 Interest on General and other Reserve Funds

Non Plan

24. 002 Interest on State Disaster Response Fund [RL]

Reasons for non-utilisation of entire budget provision have not been intimated (July 2015).

- 01 Interest on Internal Debt
- 200 Interest on Other Internal Debts (Charged)

Non Plan

25. 008 Interest on Loans from Housing and Urban Development

Corporation [RL]

 $O = \{0.00\}$ $R = \{0.00\}$

Reasons for surrender of entire fund have not been intimated (July 2015).

Capital (Voted)

- (i) The grant closed with a saving of ₹2,65.85 lakh (9.08 per cent of the total budget provision).
- (ii) Out of total saving of ₹ 2,65.85 lakh the department surrendered ₹ 1,98.04 lakh during the year.
- (iii) Saving occurred mainly under:

Total grant Actual Excess (+)
Head expenditure Saving (-)
(₹ in lakh)

4059 Capital Outlay on Public Works

- 60 Other Buildings
- 051 Construction

Plan STATE PLAN (ANNUAL PLAN & XII TH PLAN)

26. SP013 Construction of Multipurpose Cyclone Shelter (MPCS) (State Share 25 per cent)

Creation of fund through supplementary provision in March 2015 was stated to be required for construction of flood shelters in five districts of West Bengal. Reasons for anticipated as well as final saving have not been intimated (July 2015).

Head		Total grant	Actual expenditure (₹ in lakh)	Excess (+) Saving (-)			
4059	Capital Outlay on Public Works						
60	Other Buildings						
051	Construction						
Plan	STATE PLAN (ANNUAL PLAN & XII TH PLAN)						
27. SP004	Construction of Relief Godowns / Stores at District Level [RL]						
	O 7,00.00 R (-) 2,00.38	4,99.62	6,13.47	+1,13.85			
	Reasons for reduction of fund through re-appropriation/surrender and final excess have not been intimated (July 2015).						
 Capital (<i>Charged</i>) (i) Entire budget provision of ₹7,00.00 lakh in the appropriation was un-utilised. (ii) The total budget appropriation of ₹7,00.00 lakh was surrendered by the department. 							
	(iii) Saving occurred mainly under:						
Head		Total appropriation	Actual expenditure (₹ in lakh)	Excess (+) Saving (-)			
6003	Internal Debt of the State Governm	ent					
00							
109	Loans from other Institutions						
Non Plan							
28. 022	Loans from the Housing and Urban D	evelopment Corporation [R]	L]				
	$ \begin{array}{ccc} O & & 7,00.00 \\ R & & (-) & 7,00.00 \end{array} $			••			
	Reasons for surrender of entire fund l	nave not been intimated (July	y 2015).				

Grant No. 48 SCIENCE AND TECHNOLOGY (All Voted)

Section and Major Head	Total grant	Actual expenditure	Excess (+)
		(₹ in thousand)	Saving (-)
REVENUE -			
Major Head			
3425 Other Scientific Research			
3451 Secretariat-Economic Services			
Voted -			
Original 22,54,06	22,54,06	19,83,12	(-) 2,70,94
Supplementary			
Amount surrendered during			1,15,95

Notes and Comments -

the year (31 March 2015)

Revenue (Voted)

- (i) Against final saving of ₹ 2,70.94 lakh (12.02 per cent of budget provision), the department surrendered ₹ 1,15.95 lakh during the year.
- (ii) Similar saving was noticed in the grant during the last five years as under:

Saving

Year	Amount (₹ in lakh)	Percentage
2013-2014	4,73.53	23.12
2012-2013	3,97.34	22.37
2011-2012	7,70.28	49.44
2010-2011	6,20.54	44.04
2009-2010	2,37.17	22.80

(iii) Saving occurred mainly under:

Head	Total grant	Actual	Excess (+)
	_	expenditure	Saving (-)
		(₹ in lakh)	

3425 Other Scientific Research

60 Others

004 Research and Development

Plan STATE PLAN (ANNUAL PLAN & XII TH PLAN)

1. SP001 Financial Assistance to Govt. bodies for Scientific Research Projects/Survey/Training/Science Awareness & Science Popularisation Programme [ST]

O 3,60.00 3,60.00 2,94.67 (-) 65.33

Reasons for saving have not been intimated (July 2015).

Grant No. 48 SCIENCE AND TECHNOLOGY

Head		Total grant	Actual expenditure (₹ in lakh)	Excess (+) Saving (-)
3425	Other Scientific Research			
60	Others			
600	Other Schemes			
	e - Governance Initiative [ST] O 1,00.00 R (-) 2.45	& XII TH PLAN) 97.55	47.55	(-) 50.00
	Reasons for surrender of anticipated	saving as well as final savi	ing have not been intima	ated (July 2015).
3451 00	Secretariat-Economic Services			

Non Plan

090 Secretariat

3. 024 Science and Technology Department (ST)

O 4,90.57
R (-) 42.10

4,48.47 2,99.69 (-) 1,48.78

Reasons for surrender of anticipated saving as well as final saving have not been intimated (July 2015). Similar saving occurred in the sub-head since 2011-2012.

Grant No. 48 SCIENCE AND TECHNOLOGY

(iv) Excess occurred mainly under:

Head Total grant Actual Excess (+) expenditure Saving (-) (₹ in lakh)

- 3425 Other Scientific Research
 - 60 Others
- 200 Assistance to other Scientific bodies

Plan STATE PLAN (ANNUAL PLAN & XII TH PLAN)

4. SP001 Financial Assistance to other scientific bodies for undertaking scientific projects/surveys/research/training and science awarness & science popularisation programme (ST)

 $\begin{array}{ccc}
O & 4,00.00 \\
R & (-) 0.04
\end{array}$ 3,99.96
4,96.58

+96.62

Reasons for surrender of fund and final excess have not been intimated (July 2015).

440

Grant No. 49 SPORTS AND YOUTH SERVICES (All Voted)

Section and Major Head	Total grant	Actual expenditure	Excess (+) Saving (-)
		(₹ in thousand)	, , , , , , , , , , , , , , , , , , ,
REVENUE -			
Major Head			
2059 Public Works			
2204 Sports and Youth Services			
2251 Secretariat-Social Services			
Voted -			
Original $3,24,72,49$ Supplementary $4,79,21$	3,29,51,70	3,04,14,13	(-) 25,37,57
_			
Amount surrendered during the year (31 March 2015)			Nil
the year (31 March 2013)			

CAPITAL -

Major Head

4202 Capital Outlay on Education, Sports, Art and Culture

Voted Original ... 1,50,58 +1,50,58 Supplementary ... Amount surrendered during the year (31 March 2015)

Notes and Comments -

Revenue (Voted)

- (i) In view of overall saving of ₹ 25,37.58 lakh (7.70 per cent of budget provision), supplementary provision of ₹ 4,79.21 lakh proved to be unjustified.
- (ii) No portion of the saving was surrendered by the department during the year.
- (iii) Persistant saving was noticed in the grant during the preceding five years as under :

Saving

Year	Amount (₹ in lakh)	Percentage
2013-2014	35,98.26	12.62
2012-2013	61,23.31	26.11
2011-2012	37,45.38	28.06
2010-2011	48,52.21	41.01
2009-2010	21,22.07	23.43

(iv) Saving occurred mainly under:

Head		Total grant	Actual expenditure (₹ in lakh)	Excess (+) Saving (-)
2204	Sports and Youth Services			
00				
104	Sports and Games			
Plan	STATE PLAN (ANNUAL PL	AN & XII TH PLAN)		
1. SP016	Rajib Gandhi Khel Abhiyan			
	S 1,92.61	1,92.61	••	(-) 1,92.61

Creation of fund through supplementary provision was stated to be required for sports and games activities under Rajiv Gandhi Khel Abhiyan and development of rural sports. Reasons for non-utilization of entire fund have not been intimated (July 2015).

2204 Sports and Youth Services

00

104 Sports and Games

Plan STATE PLAN (ANNUAL PLAN & XII TH PLAN)

2. SP002 Development and Maintenance of Khudiram and Ranji Stadium [SP]

O 4,00.00 4,00.00 .. (-) 4,00.00

796 Tribal Areas Sub-Plan

Plan STATE PLAN (ANNUAL PLAN & XII TH PLAN)

3. SP005 Construction of Gymnasium in Block Youth Centre [YS]

O 2,66.80 .. (-) 2,66.80

Reasons for non-utilization of entire budgeted fund in the above cases have not been intimated (July 2015).

Head	Total gra	ex	Actual xpenditure ₹ in lakh)	Excess (+) Saving (-)
2204	Sports and Youth Services			
00				
102	Youth Welfare Programmes for Students			
Plan	STATE PLAN (ANNUAL PLAN & XII TH PI	LAN)		
4. SP008	Setting up of Youth Hostels outside and inside the	e state		
	O 46,00.00 R (-) 15,00.00	0.00	37,38.33	+6,38.33
103	Youth Welfare Programmes for Non Students			
	STATE PLAN (ANNUAL PLAN & XII TH PI	*		
5. SP006	Promotion of Mountaineering Including Formatic West Bengal Mountaineering Foundation	on and Working of		
	0 225.00	5.00	1,04.40	+49.40
	Reasons for reduction of fund by way of re-approbeen intimated (July 2015).	priation and final ex	cess in the above ca	ases have not
2204	Sports and Youth Services			
00				
102	Youth Welfare Programmes for Students			
	STATE PLAN (ANNUAL PLAN & XII TH PI			
6. SP006	Construction of Gymnasium and Distribution of Equipment	Symnastic		
	O 13,33.20 R (-) 4,60.00 8,7	3.20	5,26.00	(-) 3,47.20
	Youth Welfare Programmes for Non Students	(AND		
	STATE PLAN (ANNUAL PLAN & XII TH Pl Vocational Training and Self-Employment Scher			
7. 51 005		[10]		
	,	5.00	5.70	(-) 1,09.30

Head		Total grant	Actual expenditure (₹ in lakh)	Excess (+) Saving (-)
789	Special component plan for SC			
Plan	STATE PLAN (ANNUAL PLAN	& XII TH PLAN)		
8. SP003	3 Gymnasium and Purchase of Gymna	astic Equipments [YS]		
	O 4,00.00 R (-) 2,80.00	1,20.00	1,10.00	(-) 10.00
	Reasons for reduction of fund by wa been intimated (July 2015).	y of re-appropriation and fi	nal saving in the abov	ve cases have not
	been mumated (July 2013).			
2204	Sports and Youth Services			
00				
001	Direction and Administration			
Non Plan				
9. 001	Directorate of Youth Services			
	O 31,37.25	31,37.25	19,67.10	(-) 11,70.15
102	Youth Welfare Programmes for Stud	dents		
Non Plan				
10. 016	Youth Centre Schemes [YS]			
	O 6,63.26	6,63.26	3,79.26	(-) 2,84.00
104	Sports and Games			
Non Plan				
11. 006	Yuba Bharati Kriangan			
	O 4,64.56	4,64.56	2,45.01	(-) 2,19.55
	STATE PLAN (ANNUAL PLAN of Campus Works, Stadium, Playgrour	ŕ		
12. SP003		`	21.00.06	() 2 24 04
13 SP004	O 24,15.00 Expansion of Sports and Games for	24,15.00 Women [SP]	21,90.96	(-) 2,24.04
13. 22.0	O 20,00.00	20,00.00	7.90	(-) 19,92.10
14. SP006	5 Development and Maintenance of N	· ·	,.,,	() ->,>2.10
	O 6,00.00	6,00.00	2,15.38	(-) 3,84.62

Head		Tota	l grant	Actual expenditure (₹ in lakh)	Excess (+) Saving (-)
15. SP007	Stadium Co	mplex at Bidhan Nagar [SP]			
	О	9,30.00	9,30.00	7,38.45	(-) 1,91.55

Reasons for saving in the above sub-heads have not been intimated (July 2015). Similar saving was observed against the sub-heads at Sl. No. 9 since 2009-2010, at Sl No. 10 since 2011-2012 and at Sl. No. 11 and 15 since 2012-2013.

(v) Saving mentioned above was counter-balanced by excess as under:

Head	Total			Excess (+) Saving (-)
2204	Sports and Youth Services			
00				
102	Youth Welfare Programmes for Students			
Plan	STATE PLAN (ANNUAL PLAN & XII T	H PLAN)		
16. SP003	Development of Rural Sports			
	O 16,38.00			
	S 2,09.82 }	38,37.82	31,63.49	(-) 6,74.33
	R 19,90.00			

Augmentation of fund through supplementary provision was stated to be required for sports and games activities under Rajiv Gandhi Khel abhiyan and development of rural sports. Reasons for enhancement of fund through re-appropriation and final saving have not been intimated (July 2015).

Head	d			Total grant	Actual expenditure (₹ in lakh)	Excess (+) Saving (-)
220)4	Sports and	Youth Services			
0	0					
78	39	Special com	nponent plan for SC			
			AN (ANNUAL PLAN &	XII TH PLAN)		
17. SP00)1	Developmen	nt of Rural Sports [YS]			
		O	3,36.00 3,70.00	7,06.00	8,82.00	+1,76.00
		R	3,70.00	,	,	,
		Reasons for July 2015).	enhancement of fund by w	ay of re-appropriation	and final excess have not b	peen intimated
220)4	Sports and	Youth Services			
0		1				
79	06	Tribal Areas	s Sub-Plan			
Pla	n	STATE PL	AN (ANNUAL PLAN & 1	XII TH PLAN)		
18. SP00)2	Developmen	nt of Rural Sports [YS]			
		O	1,26.00			
		R	1,26.00 3,50.00	4,76.00	4,49.00	(-) 27.00
	(July 2015).		ough re-appropriation	and final saving have not b	peen intimated
		Sports and	Youth Services			
0						
			are Programmes for Studen			
			AN (ANNUAL PLAN & In the Festivals at State Level	XII TH PLAN)		
		O	17,00.00	17,00.00	20,14.95	+3,14.95
10)3	Youth Welf	are Programmes for Non S	tudents		
Pla	n	STATE PL	AN (ANNUAL PLAN &	XII TH PLAN)		
20. SP01	15	Mini Indoor	r Games / Recreation Comp	olexes		
		О	16,00.00	16,00.00	25,58.62	+9,58.62

Head			Total grant	Actual expenditure (₹ in lakh)	Excess (+) Saving (-)
104	Sports and	Games			
Plan	STATE PI	LAN (ANNUAL PLA)	N & XII TH PLAN)		
21. SP001	Improveme	ent of Sports and Game	es		
	O	64,05.00	64,05.00	79,31.07	+15,26.07
22. SP008	Swimming	Pool at Subhas Saroba	ar and Rabindra Sarobar Stadiu	ım [SP]	
	O	1,20.00	1,20.00	3,07.74	+1,87.74
789	Special cor	mponent plan for SC			
Plan	STATE PL	LAN (ANNUAL PLA)	N & XII TH PLAN)		
23. SP010	Campus W	orks, Stadium, Playgro	ounds etc. [SP]		
	O	5,60.00	5,60.00	6,48.75	+88.75
	Reasons for	excess in the above ca	ses have not been intimated (Ju	uly 2015).	
2204	Sports and	I Youth Services			
00					
104	Sports and	Games			
Plan	STATE PI	LAN (ANNUAL PLA	N & XII TH PLAN)		
24. SP014		for Development activ ACA for 1997-98)	rities of Bidhan Sishu Udyan,		
			••	3,64.58	+3,64.58

Reasons for incurring expenditure without budget provision have not been intimated (July 2015).

Capital (Voted)

(i) Expenditure incurred in the grant without any budget provision. Excess expenditure of $\stackrel{?}{\stackrel{?}{$\sim}}$ 1,50.58 lakh (actual excess: $\stackrel{?}{\stackrel{?}{$\sim}}$ 1,50,58,248) requires regularisation.

(ii) Excess occurred mainly under:

Head	Total grant	Actual expenditure (₹ in lakh)	Excess (+) Saving (-)
4202	Capital Outlay on Education, Sports, Art and Culture		
03	Sports and Youth Services		
102	Sports Stadium		
Plan	STATE PLAN (ANNUAL PLAN & XII TH PLAN)		
25. SP001	Construction related to Sports Stadium etc.		
		1,30.58	+1,30.58

Reasons for incurring expenditure without budget provision have not been intimated (July 2015). This attracts the criteria of New Service.

448

Grant No. 50 SUNDERBAN AFFAIRS (All Voted)

Section and Major Head	Total grant	Actual expenditure (₹ in thousand)	Excess (+) Saving (-)
REVENUE - Major Head			
2575 Other Special Areas	Programmes		
Voted - Original 2,3 Supplementary Amount surrendered during the year (31 March 2015)	1,17,42	1,87,07,86	(-) 44,73,50 Nil

CAPITAL -

Major Head

4575 Capital Outlay on other Special Areas Programmes

₩ 7				
V	O	te	a	_

Original	1,00,00,00	1,00,00,00	42,13,53	(-) 57,86,47
Supplementary	.			
Amount surrendered during	g			Nil
the year (31 March 2015)				

Notes and Comments -

Revenue (Voted)

- (i) In view of saving of ₹ 44,73.50 lakh (19.30 per cent of the budget provision) in the grant, supplementary provision of ₹ 63.94 lakh proved to be unnecessary.
- (ii) No portion of the saving was surrendered by the department during the year.
- (iii) Similar persistent saving was observed in the grant during the last four years as under :

	Sav	vings
Year	Amount (₹ in lakh)	Percentage
2013-2014	9,29.26	5.44
2012-2013	64,49.40	32.37
2011-2012	75,21.29	43.33
2010-2011	58,32.59	53.62

Grant No. 50 SUNDERBAN AFFAIRS

(iv) Saving occurred mainly under:

789 Special Component Plan for SC

1,03,89.00

4. SP001 Development of Sunderban

Ο

Plan STATE PLAN (ANNUAL PLAN & XII TH PLAN)

	(17	v) Saving o	ccurred mainly under:			
Head	d		Т	otal grant	Actual expenditure (₹ in lakh)	Excess (+) Saving (-)
257	5 0	ther Speci	al Areas Programmes			
0.	2 B	ackward Ai	reas			
10	1 A	rea Develo	pment			
Non Pla	ın					
1. 00)1 D	evelopmen	t of Sunderban			
	S) 2	63.94	27,13.35	20,15.89	(-) 6,97.46
			n of fund by way of suppler Area. Reasons for final sav			
257	75 O	ther Speci	al Areas Programmes			
8	0 G	General				
79	9 S	uspense				
Non Pla						
2. 00			Pevelopment Board [SA]			
	C)	4,68.01	4,68.01		(-) 4,68.01
Reasons for non-utilisation of entire budgeted fund have not been intimated (July 2015).						
257	5 O	ther Specia	al Areas Programmes			
0.	2 B	ackward Ai	reas			
10	1 A	rea Develo	pment			
Pla	n S'	TATE PLA	AN (ANNUAL PLAN & XI	II TH PLAN)		
3. SP00)1 D	evelopmen	t of Sunderban [SA]			
	C)	75,61.00	75,61.00	65,18.75	(-) 10,42.25

1,03,89.00

90,02.93

(-) 13,86.07

Grant No. 50 SUNDERBAN AFFAIRS

Head	Total grant	Actual	Excess (+)
	_	expenditure	Saving (-)
		(₹ in lakh)	

796 Tribal Areas Sub-Plan

Plan STATE PLAN (ANNUAL PLAN & XII TH PLAN)

5. SP008 Development of Sunderban

O 20,50.00 20,50.00 11,70.28 (-) 8,79.72

Reasons for saving in the above sub-heads have not been intimated (July 2015). Similar saving was observed in the sub-head at Sl. No. 5 since 2010-2011.

(v) Suspense:

The expenditure under Revenue (Voted) grant included (+) ₹ 0.00 lakh under the head "Suspense". The head accommodates interim transaction for purchase and supply of materials for construction and maintenance works of the Public Works Department. The nature and accounting procedures of "Suspense" transactions have been explained in note (vi) under the Revenue section of Grant No. 32 – IRRIGATION AND WATERWAYS.

The transactions under the various sub-heads of "Suspense" are given below:

	Major Head and Detailed Units	Opening Balance Debit (+) Credit (-)	Debit	Credit (₹ in lakh)	Net Actuals	Closing Balance Debit (+) Credit (-)
2575	Other Special Areas Programmes					
80	General					
799	Suspense					
Non Plan	•					
001	Sunderban Development Board					
75	Purchase	(-) 20.58	+ 0.00	+ 0.00	+ 0.00	(-) 20.58
89	Stock	+ 1,38.61	+ 0.00	+ 0.00	+ 0.00	+ 1,38.61
90	Miscellaneous Works	+ 2,64.90	+ 0.00	+ 0.00	+ 0.00	+ 2,64.90
Total		+ 3,82.93	+ 0.00	+ 0.00	+ 0.00	+ 3,82.93

Grant No. 50 SUNDERBAN AFFAIRS

Capital (Voted)

- (i) The grant closed with a saving of ₹ 57,86.47 lakh (57.86 per cent of the budget provision).
- (ii) No portion of the saving was surrendered by the department during the year.
- (iii) Similar saving of ₹ 36,93.40 lakh (31.03 per cent of budget provision) and ₹ 76,87.87 lakh (57.71 per cent of budget provision) was noticed in the grant during 2012-2013 and 2013-2014 respectively.
- (iv) Saving occurred mainly under:

Head	Total grant	Actual	Excess (+)
		expenditure	Saving (-)
		(₹ in lakh)	

4575 Capital Outlay on other Special Areas Programmes

- 02 Backward Areas
- 789 Special Component Plan for SC

Plan STATE PLAN (ANNUAL PLAN & XII TH PLAN)

 SP001 Infrastructure Facilities for Development of Sunderban Areas under RIDF (RIDF) (SA)

O 43,50.00 43,50.00 6,38.94 (-) 37,11.06

800 Other expenditure

Plan STATE PLAN (ANNUAL PLAN & XII TH PLAN)

7. SP001 Infrastructure facilities for development of Sunderban areas under RIDF (RIDF) (SA)

O 49,50.00 49,50.00 28,98.21 (-) 20,51.79

Reasons for saving in the above sub-heads have not been intimated (July 2015). Similar saving was observed in the sub-head at Sl. No. 6 since 2010-2011 and at Sl. No. 7 since 2011-2012.

Grant No. 51 TECHNICAL EDUCATION AND TRAINING (All Voted)

Section and Major Head	Total grant	Actual expenditure (₹ in thousand)	Excess (+) Saving (-)
REVENUE - Major Head 2203 Technical Education 2230 Labour and Employment 2251 Secretariat-Social Services			
Voted - Original 3,80,23,99 Supplementary 59,61,23 Amount surrendered during the year (31 March 2015)	4,39,85,22	3,55,12,06	(-) 84,73,16 Nil

CAPITAL -

Major Head

4202 Capital Outlay on Education, Sports, Art and Culture

4250 Capital Outlay on Other Social Services

Voted -

Original	3,59,01,00	3,77,86,18	2,87,84,58	(-) 90,01,60
Supplementary	18,85,18			
Amount surrendered d	uring			Nil
the year (31 March 20	15)			

Notes and Comments -

Revenue (Voted)

- (i) In view of overall saving of ₹ 84,73.16 lakh (19.26 per cent of budget provision), supplementary provision of ₹ 59,61.23 lakh obtained in March 2015 proved to be unjustified.
- (ii) No portion of saving was surrendered by the department during the year.
- (iii) Similar persistant saving was noticed in the grant during last five years as under:

	Saving		
Year	Amount (₹ in lakh)	Percentage	
2013-2014	76,10.23	19.54	
2012-2013	63,08.73	17.33	
2011-2012	85,67.51	24.71	
2010-2011	59,27.23	19.42	
2009-2010	47,75.02	15.72	

(iv) Saving occurred mainly under :

Total grant

Actual
expenditure
(₹ in lakh)

2230 Labour and Employment

03 Training

003 Training of Craftsmen & Supervisors

Plan STATE PLAN (ANNUAL PLAN & XII TH PLAN)

1. SP008 Skill Development Mission (Central Share) (OCASPS)[ET]

S 53,00.00 53,00.00 38,82.91 (-) 14,17.09

Creation of fund by way of supplementary provision was stated to be required for meeting establishment charges and skill development scheme. Reasons for final saving have not been intimated (July 2015).

2230 Labour and Employment

03 Training

003 Training of Craftsmen & Supervisors

Non Plan

2. 001 Vocational Training Centres [ET]

O 50,52.26R 4.72 50,56.98 41,85.92 (-) 8,71.06

Plan STATE PLAN (ANNUAL PLAN & XII TH PLAN)

3. SP002 National Apprenticeship Training [ET]

O 2,26.00 R (-) 17.14 2,08.86 64.86 (-) 1,44.00

Reasons for enhancement/withdrawal of fund by way of re-appropriation in the above cases and final saving have not been intimated (July 2015).

	Head		Total grant	Actual expenditure (₹ in lakh)	Excess (+) Saving (-)
	2203	Technical Education			
	00				
	103	Technical Schools			
No	n Plan				
4.	005	Rashtriya Madhyamik Sh	iksha Abhiyan (RMSA) [ET]		
		O 1,00.00	1,00.00		(-) 1,00.00
		Reasons for non-utilization	n of entire budgeted fund have not been	intimated (July 2015).	
	2203	Technical Education			
	00				
	001	Direction and Administra	tion		
No	n Plan				
5.	002	Directorate of Technical	Education		
		O 3,08.79	3,08.79	1,65.44	(-) 1,43.35
	103	Technical Schools			
No	n Plan				
6.	001	Grants to Non-Governme	ent Technical Schools [ET]		
		O 10,70.66	10,70.66	6,99.47	(-) 3,71.19
	105	Polytechnics			
No	n Plan				
7.	001	Polytechnics [ET]			
	0.05	O 96,91.19	96,91.19	89,77.67	(-) 7,13.52
8.	003	Grants to Non-Governme		. == ==	
	Plan	O 6,87.15 STATE PLAN (ANNUA	6,87.15 AL PLAN & XII TH PLAN)	4,77.59	(-) 2,09.56
9.		Polytechnic Diploma C			
		O 27,00.00	27,00.00	18,20.04	(-) 8,79.96
	789	Special Component Plan			
			L PLAN & XII TH PLAN)		
10.		Polytechnics-Diploma Co			
		O 5,29.99	5,29.99	2,88.83	(-) 2,41.16

Head			Total grant	Actual expenditure (₹ in lakh)	Excess (+) Saving (-)	
11. SP004	Introduction WBSCVE&	n of Vocational Education	n & Training under			
	О	12,00.00	12,00.00	6,13.88	(-) 5,86.12	
796	Tribal Area	ıs Sub-Plan				
Plan	STATE PL	AN (ANNUAL PLAN &	& XII TH PLAN)			
12. SP004	Introduction WBSCVE&	n of Vocational Education &T [ET]	n and Training under			
	О	1,90.00	1,90.00	66.75	(-) 1,23.25	
800	Other Expe	enditure				
Plan	STATE PL	AN (ANNUAL PLAN &	& XII TH PLAN)			
13. SP007	Strengtheni	ing of Technical Education	on Services [ET]			
	O	4,00.00	4,00.00	2,46.05	(-) 1,53.95	
14. SP010			n & Training under West Education & Training [ET]			
		,24,00.00	1,24,00.00	92,13.97	(-) 31,86.03	
15. SP012	National V	ocational Education Qual	ification Framework			
	O	3,50.00	3,50.00	81.83	(-) 2,68.17	
	Reasons for	saving in the above cases	s have not been intimated (J	uly 2015).		
2230	Labour an	d Employment				
03	Training					
003	Training of	Craftsmen & Supervisor	s			
Plan	STATE PL	AN (ANNUAL PLAN &	& XII TH PLAN)			
16. SP001	Craftsmen	Training [ET]				
	O	6,20.00	6.07.11		() 5.01 .00	
	R	6,20.00	6,37.14	1,16.11	(-) 5,21.03	
	Reasons for enhancement of fund by way of re-appropriation and final saving have not been intimated (July 2015).					
102		ship Training				
Non Plan	1 Ippromute	op 11g				
	National A	pprenticeship Training [E	ET1			
				E 24 C2	()17704	
	О	7,12.56	7,12.56	5,34.62	(-) 1,77.94	
	Reasons for	saving have not been inti	mated (July 2015).			

(v) Excess occurred mainly under:

	Total grant	Actual	Excess (+)
Head		expenditure	Saving (-)
		(₹ in lakh)	

2230 Labour and Employment

03 Training

789 Special Component Plan for S C

Plan STATE PLAN (ANNUAL PLAN & XII TH PLAN)

18. SP001 Skill Development Mission (Central Share) (OCASPS)

S 1,99.73 1,99.73 21,54.02 +19,54.29

796 Tribal Areas Sub-Plan

Plan STATE PLAN (ANNUAL PLAN & XII TH PLAN)

19. SP001 Skill Development Mission (Central Share) (OCASPS)

S 4,50.00 5,90.07 +1,40.07

Creation of fund by way of supplementary provision in the above cases was stated to be required for meeting establishment charges and skill development scheme. Reasons for final excess have not been intimated (July 2015).

2203 Technical Education

00

105 Polytechnics

Plan CENTRALLY SPONSORED (NEW SCHEMES)

20. CS001 Scheme of Community Development through Polytechnics (CDTP)

.. 1,22.99 +1,22.99

Reasons for incurring expenditure without budget provision have not been intimated (July 2015).

Capital (Voted)

- (i) In view of overall saving of ₹ 90,01.60 lakh (23.82 per cent of budget provision), supplementary provision of ₹ 18,85.18 lakh obtained in March 2015 proved to be unjustified.
- (ii) No portion of saving was surrendered by the department during the year.
- (iii) Similar persistant saving was noticed in the grant during the last five years as under:

	Sav	ving
Year	Amount (₹ in lakh)	Percentage
2013-2014	1,35,10.02	45.24
2012-2013	2,14,57.04	75.74
2011-2012	1,27,26.02	65.12
2010-2011	1,51,58.80	74.53
2009-2010	42,77.95	46.21

	(iv) Saving	occurred mainl			F (1)
Head			Total grant	Actual expenditure (₹ in lakh)	Excess (+) Saving (-)
4202	Capital Ou	tlay on Educa	tion, Sports, Art and Culture		
02	Technical E	Education			
104	Polytechnic	es			
Plan	STATE PL	AN (ANNUAI	L PLAN & XII TH PLAN)		
21. SP009	Rastriya Uc	char Shiksha A	Abhiyan (Central Share)		
	S	14,39.52	14,39.52	8,08.53	(-) 6,30.99
			E supplementary provision was stated stels in Polytechnics etc. Reasons fo		
4202	Capital Ou	tlay on Educa	tion, Sports, Art and Culture		
02	Technical E	Education			
104	Polytechnic	es :			
Plan	STATE PL	AN (ANNUAI	L PLAN & XII TH PLAN)		
22. SP008 Introduction of Vocational Education & Training under WBSCVE&T [ET]					
	O	2,00.00	2,00.00		(-) 2,00.00

Reasons for non-utilization of entire budgeted fund have not been intimated (July 2015).

Head			Total grant	Actual expenditure (₹ in lakh)	Excess (+) Saving (-)		
4202	Capital O	Capital Outlay on Education, Sports, Art and Culture					
01	General E	General Education					
800	Other Exp	enditure					
Plan	STATE P	LAN (ANNUAL PL	AN & XII TH PLAN)				
23. SP006		ture Facilities for Tecl ne under RIDF [ET]	hnical Education Extension				
	O	1,59,00.00	1,59,00.00	1,27,46.93	(-) 31,53.07		
02	Technical	Education					
104	Polytechn	ics					
Plan	STATE P	LAN (ANNUAL PL	AN & XII TH PLAN)				
24. SP001	Polytechn	ic Diploma Course (T	ech.) [ET]				
	О	32,00.00	32,00.00	16,95.60	(-) 15,04.40		
25. SP007		of New Polytechnics ent Institute, etc. [ET	, New ITIs, Entrepreneurship				
	O	69,00.00	69,00.00	44,51.65	(-) 24,48.35		
800	Other Exp	enditure					
Plan	STATE P	LAN (ANNUAL PL	AN & XII TH PLAN)				
26. SP002	Constructi	ion of Vocational Trai	ining Centres [ET]				
	О	2,00.00	2,00.00	1,12.59	(-) 87.41		
4250	Capital O	outlay on Other Socia	al Services				
00							
201	Labour						
Plan	STATE P	LAN (ANNUAL PL	AN & XII TH PLAN)				
27. SP003	National A	Apprenticeship Schem	ne [ET]				
	O	4,00.00	4,00.00	1,29.89	(-) 2,70.11		
203	Employme	ent					
Plan	STATE P	LAN (ANNUAL PL	AN & XII TH PLAN)				
28. SP001	Craftsmen	Training [ET]					
	О	19,05.00	19,05.00	3,96.06	(-) 15,08.94		
	Reasons fo	Reasons for saving in the above sub-heads have not been intimated (July 2015).					

	Head	Total gr	ant	Actual expenditure (₹ in lakh)	Excess (+) Saving (-)		
	4250	Capital Outlay on Other Social Services					
	00						
	201	Labour					
	Plan	STATE PLAN (ANNUAL PLAN & XII TH	PLAN)				
29.	SP004	Craftsmen Training [ET]					
		O 22,80.00 } R (-) 12,00.00 }	80.00	1,97.16	(-) 8,82.84		
		Withdrawal of fund of ₹ 12,00.00 lakh from the sub-head was made for providing additional fund in the sub-head at Sl. No. 30. Reasons for final saving have not been intimated (July 2015). (v) Excess occurred mainly under:					
	Head	Total gr	ant	Actual expenditure (₹ in lakh)	Excess (+) Saving (-)		
	4202	Capital Outlay on Education, Sports, Art an	l Culture				
	02	Technical Education					
	104	Polytechnics					
	Plan	STATE PLAN (ANNUAL PLAN & XII TH	PLAN)				
30.	SP004	Estt. of New Government Politechnics [ET]					
		O $\left\{ \begin{array}{cc} 42,00.00 \\ R & 12,00.00 \end{array} \right\}$ 54	00.00	45,24.62	(-) 8,75.38		

Enhancement of fund of ₹ 12,00.00 lakh in the sub-head was made by way of re-appropriation from the sub-head at Sl. No. 29. Reasons for final saving have not been intimated (July 2015).

Head		Total grant	Actual expenditure (₹ in lakh)	Excess (+) Saving (-)
4202	Capital Outlay on Education, Sport	s, Art and Culture		
02	Technical Education			
103	Technical Schools			
Plan	STATE PLAN (ANNUAL PLAN &	XII TH PLAN)		
31. SP004	Schemes under Additional Central As	ssistance (State Share)	[ACA] (ET)	
	O 3,00.00	3,00.00	13,21.79	+10,21.79
	Reasons for excess have not been intin	nated (July 2015).		
4202	Capital Outlay on Education, Sport	s, Art and Culture		
02	Technical Education			
103	Technical Schools			
Plan	STATE PLAN (ANNUAL PLAN &	XII TH PLAN)		
32. SP002	Establishment of S.D.Cs & I. T. Is un	der BRGF		
		**	4,26.33	+4,26.33
104	Polytechnics			
	CENTRALLY SPONSORED (NEW	· · · · · · · · · · · · · · · · · · ·		
33. CS001	Establishment of New Govt Polytechi	nics [ET]		
4.5.50			8,75.00	+8,75.00
	Capital Outlay on Other Social Serv	vices		
00				
	Labour			
	CENTRALLY SPONSORED (NEW		ara)	
54. CS002	Up-gradation of ITIs into Centres of I		5,01.54	±5 01 54
		••	3,01.34	+5,01.54
	Reasons for incurring expenditure with (July 2015).	nout budget provision	in the above cases have not	been intimated

Grant No. 52 TOURISM (All Voted)

Section and Major H	ead	Total grant	Actual expenditure	Excess (+) Saving (-)
			(₹ in thousand)	
REVENUE -				
Major Head				
2250 Other Soc	cial Services			
2551 Hill Areas	S			
3451 Secretaria	at-Economic Services			
3452 Tourism				
Voted - Original Supplementary	77,07,07	77,07,07	50,54,58	(-) 26,52,49
Amount surrendere the year (31 March	•			Nil
CAPITAL -				
Major Head				

5452 Voted -

Original	2,01,00,00	2,01,00,00	98,15,27	(-) 1,02,84,73
Supplementary	 J			
Amount surrendered	during			Nil
the year (31 March 20	015)			

Notes and Comments -

Capital Outlay on Tourism

Revenue(Voted)

- (i) The grant closed with a saving of ₹ 26,52.49 lakh (34.42 per cent of total budget provision).
- (ii) No portion of the saving was surrendered by the department during the year.
- (iii) Similar saving of $\stackrel{?}{\stackrel{?}{\stackrel{?}{$\sim}}}$ 16,30.25 lakh (25.26 per cent of total budget provision) was noticed in the grant during the year 2013-2014.

	(iv Head	y) Saving occ	curred mainly under :	Total grant	Actual expenditure (₹ in lakh)	Excess (+) Saving (-)
	3452	Tourism				
	80	General				
	800	Other Expe	enditure			
Noi	n Plan	-				
1.	001	Regional E	stablishment			
		O	4,59.09	4,75.50	3,10.31	(-) 1,65.19
		R	4,59.09 16.41	.,	2,2002	() -,***
		Reasons for (July 2015). Hill Areas		nrough re-appropriation and	d final saving have no	t been intimated
		Other Hill	Areas			
				ified Area Committees or		
		equivalent t	thereof			
2			LAN (ANNUAL PLAN &	& XII TH PLAN)		
2.	SP043	Tourism Se O		12 00 00	3,01.11	() 0 00 00
		O	12,00.00	12,00.00	3,01.11	(-) 8,98.89
	3452	Tourism				
	01	Tourist Infr	rastructure			
	101	Tourist Cer	ntre			
	Plan	STATE PL	AN (ANNUAL PLAN &	& XII TH PLAN)		
3.	SP003	Improveme		maintenance, expansion & Tourist Spots including repa	air &	
		O	7,90.00	7,90.00	4,79.44	(-) 3,10.56
	80	General				
	789	Special Con	mponent Plan for SC			
			LAN (ANNUAL PLAN &			
4.	SP002	Tourist Pub Expenses [7]		Advertising as Publicity)		
		О	6,00.00	6,00.00	4,57.99	(-) 1,42.01

Head		Т	otal grant	Actual expenditure (₹ in lakh)	Excess (+) Saving (-)
800	Other Exper	nditure			
Plan	STATE PL	AN (ANNUAL PLAN & X	II TH PLAN)		
5. SP007	77 Tourist Publicity (including Festival Advertising as Publicity) Expenses [TM]				
	O	17,00.00	17,00.00	12,61.25	(-) 4,38.75
6. SP011	1 Incentives to Private Sector for Construction of Tourism Units as Defined under W.B. Incentive Scheme-2000 (for Large and Medium Industries) [TM]				
	O	1,00.00	1,00.00	15.85	(-) 84.15

Reasons for saving in the above sub-heads have not been intimated (July 2015).

3452 Tourism

01 Tourist Infrastructure

800 Other Expenditure

Plan STATE PLAN (ANNUAL PLAN & XII TH PLAN)

7. SP005 Provision of Developed Sites, Construction of Ancillary Works, Furniture and Furnishing Equipments, Commissioning and Operation of Tourist Lodges Etc. [TM]

Reasons for withdrawal of fund by way of re-appropriation and final saving have not been intimated (July 2015).

Capital (Voted)

- (i) The grant closed with a saving of ₹ 1,02,84.73 lakh (51.17 per cent of total budget provision).
- (ii) No portion of the saving was surrendered by the department during the year.
- (iii) Similar saving was observed during the last four years as under:

	Savir	ng
Year	Amount (₹ in lakh)	Percentage
2013-2014	25,81.86	36.88
2012-2013	26,71.33	51.84
2011-2012	7,88.15	38.45
2010-2011	10,27.37	72.91

I	Head	(iv) Saving occurred mainly under:	Total grant	Actual expenditure (₹ in lakh)	Excess (+) Saving (-)
	5452	Capital Outlay on Tourism			
	01	Tourist Infrastructure			
	797	Trans to Reserve Funds / Deposits Ac	ecount		
	Plan	STATE PLAN (ANNUAL PLAN &	XII TH PLAN)		
8. 8	SP001	West Bengal Compensatory Entry Ta	x Fund (WBCETF)		
		O 43,00.00	43,00.00		(-) 43,00.00
		Reasons for non-utilisation of entire bu Capital Outlay on Tourism	udgeted fund have not been i	ntimated (July 2015).	
	01	Tourist Infrastructure			
	789	Special component plan for SC			
	Plan	STATE PLAN (ANNUAL PLAN &	XII TH PLAN)		
9. \$	SP001	Creation of New Attraction for Touris Projects [TM]	sm and Development of New	7	() 2 42 25
		O 10,00.00	10,00.00	7,56.65	(-) 2,43.35
10. \$	SP002	Infrastructure Facilities for promotion of new projects (RIDF) [TM]	n of tourism and developmen	t	(-) 14,97.33
		O 15,00.00	15,00.00	2.67	() 1 1,77.55
	796	Tribal Areas Sub-Plan			
		STATE PLAN (ANNUAL PLAN &			
11. \$	SP001	Creation of New Attraction for Touris Projects [TM]	sm and Development of New	7	
_		O 5,00.00	5,00.00	3,61.56	(-) 1,38.44
12. \$	SP002	Infrastructure Facilities for promotion			
		O 15,00.00	15,00.00	2.67	(-) 14,97.33
	800	Other Expenditure			
		STATE PLAN (ANNUAL PLAN &	ŕ		
13. \$	SP001	Infrastructure Facilities for Promotion			
	nnoo2	O 30,00.00 Creation of New Attraction for Touris	30,00.00	7,04.95	(-) 22,95.05
14. \$	SP002	Creation of New Attraction for Touris Projects [TM]	siii and Development of New	,	
		O 30,00.00	30,00.00	25,39.66	(-) 4,60.34

	Head			Total grant	Actual expenditure (₹ in lakh)	Excess (+) Saving (-)	
	5452	Capital Ou	tlay on Tourism				
	80	General					
	800	Other Expe	nditure				
	Plan	STATE PL	AN (ANNUAL PLA	N & XII TH PLAN)			
15.	SP001	Provision to Zilla Parishads /Urban Local Bodies for Capital Works (GLB)					
		O	10,00.00	10,00.00	7,34.67	(-) 2,65.33	
	Head		occurred mainly under	ib-heads have not been intimated: Total grant	Actual expenditure (₹ in lakh)	Excess (+) Saving (-)	
	5452	Capital Ou	tlay on Tourism				
	01	Tourist Infr	rastructure				
	789	Special con	nponent plan for SC				
		STATE PLAN (ANNUAL PLAN & XII TH PLAN)					
16. SP003 Infrastructure development for tourism under West Bengal Compensatory Entry Tax Fund (WBETF) [TM]							
		O	43,00.00	43,00.00	47,12.42	+4,12.42	
		Reasons for	excess have not been i	intimated (July 2015).			

Grant No. 53 TRANSPORT (All Voted)

Section and Major Head	Total grant	Actual expenditure (₹ in thousand)	Excess (+) Saving (-)
REVENUE - Major Head 2041 Taxes on Vehicles 2070 Other Administrative 2235 Social Security and W 2250 Other Social Services 2251 Secretariat-Social Ser 3051 Ports and Light Hous 3053 Civil Aviation 3055 Road Transport 3056 Inland Water Transp 3075 Other Transport Serv 3451 Secretariat-Economic	Velfare rvices ses ort vices		
Voted - Original 8,10, Supplementary 20, Amount surrendered during the year (31 March 2015)	97,79 8,31,90,03	8,78,56,21	+46,66,18 Nil
•	ad Transport and Water Transport ner Transport Services sport ter Transport		
Original 2,82, Supplementary 20, Amount surrendered during the year (31 March 2015)	29,67 82,50 3,03,12,17	1,90,64,17	(-) 1,12,48,00 Nil

Notes and Comments -

Revenue (Voted)

- (i) Expenditure exceeded the grant by ₹ 46,66.18 lakh (actual excess : ₹ 46,66,18,340), the excess requires regularisation.
- (ii) In view of over all excess of $\stackrel{?}{\stackrel{\checkmark}}$ 46,66.18 lakh in the grant, supplementary provision of $\stackrel{?}{\stackrel{\checkmark}}$ 20,92.24 lakh obtained in March 2015 proved to be inadequate.
- (iii) Similar excess of ₹ 28,21.58 lakh occurred in the grant during 2013-2014.
- (iv) Excess occurred mainly under:

	Total grant	Actual	Excess (+)
Head		expenditure	Saving (-)
		(₹ in lakh)	

3055 Road Transport

00

190 Assistance to Public Sector and Other Undertakings

Non Plan

1. 001 Subsidy to the Calcutta State Transport Corporation

Augmentation of fund through supplementary provision obtained in March 2015 was stated to be required for payment of salaries and pensionary benefits to the employees of C.S.T.C. Reasons for final excess have not been intimated (July 2015).

2070 Other Administrative Services

00

114 Purchase and Maintenance of Transport

Non Plan

2. 003 Hire Charges of Helicopters

O 2.52 S 7,00.64 8,56.96
$$+1,56.32$$

Augmentation of fund through supplementary provision obtained in March 2015 was stated to be required for accommodating the excess expenditure for hiring of helicopter Services. Reasons for final excess have not been intimated (July 2015).

Head		Total grant	Actual expenditure (₹ in lakh)	Excess (+) Saving (-)			
2041	Taxes on Vehicles						
00							
101	Collection Charges						
Non Plan							
3. 002	Cost of Laminated Card Type Driving	License [TR]					
	$ \begin{array}{ccc} O & 96.42 \\ R & 1,46.70 \end{array} $	2,43.12	2,80.44	+37.32			
	Enhancement of fund by way of re-app for final excess have not been intimated	-	from the sub head at Sl. No	o. 20. Reasons			
3055	Road Transport						
00							
190	Assistance to Public Sector and Other	Undertakings					
Non Plan							
4. 004	Subsidy to North Bengal State Transpo	ort Corporation					
	O 1,25,23.58	1,25,23.58	1,34,25.40	+9,01.82			
	STATE PLAN (ANNUAL PLAN & X	· · · · · · · · · · · · · · · · · · ·					
5. SP001	Grants to Different State Transport Corporations for Procurement of Buses under JNNURM(State Share) [TR]						
	O 1,00,00.00	1,00,00.00	1,20,00.00	+20,00.00			
	Reasons for excess in the above cases ha	ave not been intimated	d (July 2015).				
3055	Road Transport						
<i>00</i> 800	Other Expenditure						
Non Plan 6. 005	Grants to CTC for Adjustment of Energ	gy Bills of CESC	4,00.00	+4,00.00			
F	Reasons for incurring expenditure without	ut budget provision ha	ŕ				
797	Transfer to/from Reserve Funds and De	eposit Account					
Plan	STATE PLAN (ANNUAL PLAN & X	XII TH PLAN)	nt Fund				
7. SP001	Transfer to West Bengal Transport Infr	astructure Developme	III FUIIG				

Expenditure based on amount credited under the head as explained in Item (vi) below.

(v) Excess mentioned above was partly off-set by saving as under :

Head	Total grant	Actual expenditure	Excess (+) Saving (-)
		(₹ in lakh)	

2070 Other Administrative Services

00

114 Purchase and Maintenance of Transport

Non Plan

8. 001 Motor Vehicles [TR]

Enhancement of fund through re-appropriation was made from the sub-head "2070-00-114-002". Reasons for final saving have not been intimated (July 2015).

Head		То	tal grant	Actual expenditure (₹ in lakh)	Excess (+) Saving (-)	
3055	Road Tran	sport				
00						
190	Assistance to Public Sector and Other Undertakings					
Plan	STATE PL	AN (ANNUAL PLAN & XI	I TH PLAN)			
9. SP004		ifferent State Transport Corpo procurement of buses under J		t		
	O	42,00.00	42,00.00	••	(-) 42,00.00	
797	Transfer to/	from Reserve Funds and Depo	osit Account			
Non Plan						
10. 001	Transfer to (WBTIDF)	W.B Transport Infrastructure [TR]	Development Fund			
	O	25,00.00	25,00.00	••	(-) 25,00.00	
3056	Inland Wa	ter Transport				
00						
789	Special con	nponent plan for SC				
Plan	STATE PL	AN (ANNUAL PLAN & XI	I TH PLAN)			
11. SP001	Scheduled (nt /Purchasing of boats for the Castes in Sundarban Areas in arganas [TR]				
	O	1,00.00	1,00.00	••	(-) 1,00.00	
796	Tribal Area	s Sub-Plan				
Plan	STATE PLAN (ANNUAL PLAN & XII TH PLAN)					
12. SP001	Procurement /Purchasing of boats for the people belonging to Scheduled Castes in Sundarban Areas in the district of North and South 24 Parganas [TR]					
	O	1,50.00	1,50.00	••	(-) 1,50.00	

Reasons for non-utilisation of entire budgeted fund have not been intimated (July 2015).

]	Head	ead		Total grant	Actual expenditure (₹ in lakh)	Excess (+) Saving (-)
	2041	Taxes on V	Vehicles			
	00					
	101	Collection	Charges			
Non	Plan		-			
13.	001	Collection	of Charges [TR]			
		O	12,73.11	12,41.10	10,01.80	(-) 2,39.30
		R	(-) 32.01			
		Reasons for intimated (J		ough re-appropriation / surre	ender and final saving	have not been
	2041	Taxes on V	Vahicles			
	00	1 axes on v	venicles			
		Direction	and Administration			
Non	Plan	Direction a	and Administration			
14.		Public Veh	nicles Department			
		O	12,55.79	12,55.79	9,83.74	(-) 2,72.05
			,	,	,	() ,
		Road Trai	nsport			
	00					
		Direction a	and Administration			
	Plan	TE CC 1	I.T			
15.	001		d Transportation Wing	2.05.11	1.50.47	() 1.26.64
	100	0	2,85.11	2,85.11	1,58.47	(-) 1,26.64
190 Assistance to Public Sector and Other Undertakings						
	Plan 003	Subsidy to	South Bengal State Tran	asport Cornoration		
16.	003	O Subsidy to	72,64.37	72,64.37	70,78.03	(-) 1,86.34
			14,04.31	12,04.31	10,10.03	(-) 1,00.34

Head		Tot	al grant	Actual expenditure (₹ in lakh)	Excess (+) Saving (-)
800	Other Exper	nditure			
Plan	Plan STATE PLAN (ANNUAL PLAN & XII TH PLAN)				
17. SP007	Implementation of Decentralised Plan Programme by Zilla Parishad/ Urban Local Bodies Construction of Manned Level crossing at New Barrackpore and Madhyagram Railway Station				
	O 2	24,52.00	24,52.00	18,11.93	(-) 6,40.07
3056	Inland Wate	r Transport			
00					
796	Tribal Areas	Sub-Plan			
Plan	STATE PLA	N (ANNUAL PLAN & XII	TH PLAN)		
18. SP002 Construction /Development /Modernisation of Ferry Ghats in Sunderban Areas in the district of North and South 24 Parganas [TR]					
	0	1,50.00	1,50.00	41.22	(-) 1,08.78
3055	Reasons for sa	aving in the above cases have	not been intimated (Jul	y 2015).	
00					
	Other Expend	diture			
Non Plan	С		C ([FTD]		
19. 006		R.B.C. for Maintenance of Vic			
	O R	7,92.15 -) 59.40	7,32.75	••	(-) 7,32.75
	Reduction of to of outstanding modified align	fund by way of re-appropriations dues to M/S RITES Ltd in comment on Techno-financial Distributions. Read Section Research	onnection with Topogr PR of the alternate rou	aphical Survey Plans te of East West Met	s showing draft ro Rail between

Sealdah and Brabourne Road Section. Reasons for non-utilisation of residual fund have not been

intimated (July 2015).

Head **Total grant** Actual Excess (+) expenditure Saving (-) (₹ in lakh) 3055 Road Transport 00 800 Other Expenditure Non Plan 009 Payment of Toll Tax for Passage of Government Vehicles through Vidyasagar Setu [TR] O 4,63.47 2,51.43 (-) 2,51.43 (-) 2,12.04 R Reduction of fund was made by re-appropriation for the sub head at Sl. No. 3. Reasons for non-

utilisation of residual fund have not been intimated (July 2015).

(vi) West Bengal Transport Infrastructure Development Fund:

West Bengal Transport Infrastructure Development Fund was established from the financial year 2002-2003 for financing creation, development, maintenance, improvement of transport infrastructure etc. with the levied and collected cess on sale of motor spirit commonly known as Petrol, high speed diesel oil and liquefied petroleum gas used for commercial and individual purposes. The fund has been constituted in the Public Account under '8225-Roads and Bridges Fund-02-State Roads and Bridges Fund-101-State Roads and Bridges Fund' in the State Government Account.

Transport Department and Public Works Department would appropriate their share in the ratio of 25:75 of the total yearly net proceeds of cess levied under the Act out of the Consolidated Fund.

Equivalent amount will be transferred to the Fund out of the net proceeds under the Act by making suitable Budget provision on the expenditure side of the Budget under '3055-Road Transport-00-797-Transfer to/from Reserve Fund- Deposit Account-Non Plan' and '3054-Roads and Bridges-80-General-797-Transfer to/from Reserve Fund-Deposit Account-Non Plan' for effecting the transfer to the Fund in the same financial year.

Details of Receipts and Disbursements from the Fund are available in Statement No. 21 of the Finance Accounts.

Capital (Voted)

- (i) Out of total saving of ₹ 1,12,48.00 lakh (37.10 per cent of budget provision) in the grant, the department surrendered nothing during the year.
- (ii) In view of final saving of ₹ 1,12,48.00 lakh in the grant supplementary provision of ₹ 20,82.50 lakh proved unnecessary.
- (iii) Saving occurred mainly under:

Head	Total grant	Actual	Excess (+)
	_	expenditure	Saving (-)
		(₹ in lakh)	

7056 Loans for Inland Water Transport

00

190 Loans to Public Sector and Other Undertakings

Plan STATE PLAN (ANNUAL PLAN & XII TH PLAN)

21. SP002 Loans to Shalimar Works (1980) Ltd

14,00.00 14.00.00 (-) 14,00.00

Creation of fund through supplementary provision obtained in March 2015 was stated to be required for payment of salaries and wages of the Shalimar Works (1980) Ltd. Reasons for non-utilisation of entire budget provision have not been intimated (July 2015).

Grant No. 53 TRANSPORT

	Head			Total grant	Actual expenditure (₹ in lakh)	Excess (+) Saving (-)
	5055	Capital O	utlay on Road Transpor	t		
	00	_				
	797	Transfer to	/from Reserve Funds / Do	eposits Account		
	Plan	STATE PI	LAN (ANNUAL PLAN	& XII TH PLAN)		
22.	SP001	West Beng	al Transport Infrastructur	re Development Fund(WBTID	OF)	
		O	31,76.92	31,76.92	••	(-) 31,76.92
	5075	Capital O	utlay on other Transpor	t Services		
	60	Others				
	797	Transfer to	/ from Reserve Funds an	d Deposit Accounts		
	Plan	STATE PI	LAN (ANNUAL PLAN	& XII TH PLAN)		
23.	SP001	West Beng	al Transport Infrastructur	re Development Fund(WBTID	OF)	
		O	27,00.00	27,00.00	••	(-) 27,00.00
		Reasons for	non-utilisation of entire	budgeted fund have not been i	ntimated (July 2015).	
	5055	Capital O	utlay on Road Transpor	rt		
		Other Expe	enditure LAN (ANNUAL PLAN (& XII TH PLAN)		
24.	SP003	Setting up and Calcut		Depots in District Headquarters	3	
		O	2,50.00	2,50.00	1,60.51	(-) 89.49
25.	SP004			nent Programme, Road Safety,		
		O Setting up o	of Check Posts 40,00.00	40,00.00	28,79.65	(-) 11,20.35
26.	SP006		cy/ Setting up of Road Sar cy Education, Acquisition	fety Division/ Rescue Aid Pos of necessary equipment	ts,	
		O	15,00.00	15,00.00	11,12.33	(-) 3,87.67
27.	SP008	Computeri	sation & maintenance of	computers [TR]		
		O	2,00.00	2,00.00	1,16.98	(-) 83.02
28.	SP012	Pollution C	Control of Motor Vehicles	s and Purchase of equipments		
		O	2,00.00	2,00.00	43.12	(-) 1,56.88

Grant No. 53 TRANSPORT

Head			Total grant	Actual expenditure (₹ in lakh)	Excess (+) Saving (-)		
5056	Capital Ou	ıtlay on Inland Water Tr	ansport				
00							
800	Other Expe	enditure					
Plan	STATE PL	AN (ANNUAL PLAN &	XII TH PLAN)				
29. SP002	Expansion	of IWT and Infrastructure I	Development of IWT				
CD000	O	5,00.00	5,00.00	3,75.00	(-) 1,25.00		
30. SP008		of Ferry Vessels/LCTs	7.00.00	4.60.70	() 2 20 21		
	0	7,00.00	7,00.00	4,69.79	(-) 2,30.21		
7055	Loans for l	Road Transport					
00							
190	Loans to Pu	ablic Sector and Other Und	ertakings				
		AN (ANNUAL PLAN &					
31. SP002	Loans for E Corporation	Development of North Beng n	gal State Transport				
	O	20,00.00	20,00.00	14,00.50	(-) 5,99.50		
32. SP003	Loans for E Corporation	Development of South Beng n	gal State Transport				
	O	16,00.00	16,00.00	13,36.92	(-) 2,63.08		
	Reasons for saving in the above cases have not been intimated (July 2015).						
5053	Capital Ou	ıtlay on Civil Aviation					
02	Air Ports						
102	02 Aerodromes						
		AN (ANNUAL PLAN &	<i>'</i>				
33. SP003		on of a box culvert over Mo ar air port (State Share)	ra Torsa attached to				
	O	5,00.00	2,26.50	••	(-) 2,26.50		
		-) 2,73.50 					
	Reduction of fund by way of re-appropriation was made for providing fund for the purpose of payment						

476

Grant No. 54 URBAN DEVELOPMENT (All Voted)

Section and Major Head		Total grant	Actual expenditure (₹ in thousand)	Excess (+) Saving (-)			
REVE	NUE -						
Major	Head						
2059	Public Works						
2215	Water Supply and San	nitation					
2216	Housing						
2217	Urban Development						
2551	Hill Areas						
3451	Secretariat-Economic	Services					
3475	Other General Econor	mic Services					
3604	Compensation and As	signments to Local Bodies	s and Panchayati Raj Ins	titutions			
Voted	- 	50.01					
Original 6,32,59,01 Supplementary 2,35,87		6,34,94,8	5,26,39,87	(-) 1,08,55,01			
	elementary 2,3 unt surrendered during	55,87 J		Nil			
the y	the year (31 March 2015)						

CAPITAL -

Major Head

- 4216 Capital Outlay on Housing
- 4217 Capital Outlay on Urban Development
- 6217 Loans for Urban Development

Voted -

Original	15,64,35,47	15,96,10,47	12,28,02,67	() 2 69 07 90
Supplementary	31,75,00	13,90,10,47	12,28,02,07	(-) 3,68,07,80
Amount surrendered duri the year (31 March 2015)	C			Nil

Notes and Comments -

Revenue (Voted)

- (i) In view of overall saving of $\stackrel{?}{\stackrel{?}{\stackrel{?}{$\sim}}}$ 1,08,55.01 lakh (17.10 per cent of budget provision), supplementary provision of $\stackrel{?}{\stackrel{?}{\stackrel{?}{\stackrel{?}{$\sim}}}}$ 2,35.87 lakh proved to be unjustified.
- (ii) No portion of the saving of ₹ 1,08,55.01 lakh was surrendered by the department during the year.
- (iii) Similar saving was observed in the grant during the last four years as under:

Saving

Amount (₹in lakh)	Percentage
3,63,86.38	15.80
1,20,05.02	7.33
5,20,09.53	27.27
7,67,39.28	40.96
	(₹ in lakh) 3,63,86.38 1,20,05.02 5,20,09.53

(iv) Saving occurred mainly under:

Head		Total grant	Actual expenditure (₹ in lakh)	Excess (+) Saving (-)			
2215	Water Supply and Sanitation						
02	Sewerage and Sanitation						
106	Prevention of Air and Water Pollut	tion					
Non Plan							
1. 002	Maintenance Cost of Ganga Action	n Plan [UD]					
DI.	O 9,39.73	9,39.73	8,54.30	(-) 85.43			
	STATE PLAN (ANNUAL PLAN Implementation of schemes under Authority (NGRBA) (State Share)	National Ganga river Basin					
	O 26,00.00	26,00.00	9,00.00	(-) 17,00.00			
2216	Housing						
01	Housing Government Residential Buildings						
	Other Housing						
Non Plan	Office Flousing						
	Maintenance of Government House	sing Estates					
	O 2,44.17	2,44.17	1,57.39	(-) 86.78			
02	Urban Housing						
110	Administration of Bidhan Nagar						
Non Plan							
4. 001	Administration of Bidhan Nagar						
	O 12,23.06	12,23.06	7,27.72	(-) 4,95.34			
111	Salt Lake Scheme						
Non Plan		D1					
5. 001	Salt Lake Reclamation Scheme [U	_	10.67.60	() 5 5 5 00			
2215	O 24,23.58	24,23.58	18,67.60	(-) 5,55.98			
	Urban Development						
05	Other Urban Development Schemes						
	Assistance to Municipalities / Mun						
	Grants to KMDA for JBIC Assister Share) (EAP) [UD]		State				
	O 8,00.00	8,00.00	4,60.00	(-) 3,40.00			
193 Non Plan	Assistance to Nagar Panchayats/No equivalent thereof	otified Area Committees or					
	Grants to Digha Sankarpur Develo	pment Authority					
	O 2,16.97	2,16.97 478	21.67	(-) 1,95.30			

Head		Tota	l grant	Actual expenditure (₹ in lakh)	Excess (+) Saving (-)
8. 014	Fixed Grant	to HIT in lieu of Additional Sta	mp Duty [UD]		
	0	9,54.44	9,54.44	7,15.83	(-) 2,38.61
Plan	STATE PLA	AN (ANNUAL PLAN & XII T	*	,,10.00	() 2,30.01
9. SP023		evelopment Authority for ongoin MS Programme [UD]	ng schemes under the		
	O	6,00.00	6,00.00	5,19.77	(-) 80.23
10. SP025	Grants to HI	T for Development of Howrah	[UD]		
	O	9,00.00	9,00.00	8,10.00	(-) 90.00
789	Special Com	nponent Plan for SC			
Plan	STATE PLA	AN (ANNUAL PLAN & XII T	H PLAN)		
		rban Planning Development Aut	ŕ		
	O	10,00.00	10,00.00	5,13.03	(-) 4,86.97
12. SP015		evelopment Authority for Ongoi MS Programme [UD]	ng Schemes under the		(, ,
	O	1,50.00	1,50.00	39.47	(-) 1,10.53
80	General				
191	Assistance to	o Municipal Corporations			
Non Plan					
13. 001		e Corporations, Municipalities, l Maintenance of Civic Assets Cre		1	
	O	40,16.66	40,16.66	37,54.51	(-) 2,62.15
3451	Secretariat-	-Economic Services			
00					
090	Secretariat				
Non Plan					
		nt and Planning Department Urby Planning Branch	an Dev. Deptt. Town		
	O	7,72.17	7,72.17	5,62.78	(-) 2,09.39
Plan	STATE PLAN (ANNUAL PLAN & XII TH PLAN)				
15. SP008		Computer for the Sectt. for motate Share) [UD]	nitoring the Plan		
	О	2,00.00	2,00.00	31.95	(-) 1,68.05

	Head			Total grant	Actual expenditure (₹ in lakh)	Excess (+) Saving (-)			
	3475	Other General Economic Services							
	00								
	201	Land Ceilings (other than agricultural land)							
No	n Plan								
16.	003		Administration of Urban Land Ceiling Law under the Urban Land (Ceiling and Regulation) at 1976 [UD]						
		О	5,15.93	5,15.93	2,48.98	(-) 2,66.95			
	00	Compensation and Assignments to Local Bodies and Panchayati Raj Institutions Other Miscellaneous Compensations and Assignments							
No	n Plan								
17.	030	Fixed gran	t to Calcutta Metrop	politan Development Authority [M.	A]				
		0 2	2,06,75.22	2,06,75.22	1,89,02.31	(-) 17,72.91			
	Reasons for saving in the above sub-heads have not been intimated (July 2015). Similar saving was noticed in the sub-heads at Sl. Nos. 3, 4, 7, 8, 10, 11, 14 and 16 during 2013-2014.								
	3004	Raj Institu		ents to Local Bodies and Panchay	ati				
	00								
	200	Other Misc	cellaneous Compens	sations and Assignments					
			`	LAN & XII TH PLAN)					
18.	SP004		aid to Calcutta Metro ent Schemes/Activit 65,00.00 2,25.00	opolitan Development Authority for ies 67,25.00	58,50.00	(-) 8,75.00			

Augmentation of fund by way of supplementary provision was stated to be required for providing Grants-in-Aid to CMDA for development Schemes/Activities. Reasons for final saving in the sub-head have not been intimated (July 2015).

Head			Total grant	Actual expenditure (₹ in lakh)	Excess (+) Saving (-)		
2217	Urban Deve	elopment					
05	Other Urban	n Development Schemes					
193	Assistance to equivalent the		tified Area Committees or				
Plan	STATE PLA	AN (ANNUAL PLAN	& XII TH PLAN)				
19. SP018	Grants to Ur [UD]	ban Planning Developn	nent Authorities (State Share)				
	O	72,00.00	72,10.87	66,02.68	(-) 6,08.19		
	S	10.87					
	Augmentation of fund by way of supplementary provision was stated to be required for providing additional grants to Urban Planning Development Authorities. Reasons for final saving in the sub-hear have not been intimated (July 2015).						
2217	Urban Deve	elopment					
05	Other Urban	n Development Schemes					
051	Construction	Construction					
		STATE PLAN (ANNUAL PLAN & XII TH PLAN) Development of Haldia [UD]					
	0	6,00.00	6,00.00	3,98.00	(-) 2,02.00		

Reasons for saving have not been intimated (July 2015). Similar saving was noticed in the sub-head during 2013-2014.

	Head		Tota	l grant	Actual expenditure (₹ in lakh)	Excess (+) Saving (-)
	2217	Urban Deve	elopment			
	01	State Capita	al Development			
	193	Assistance to equivalent the	o Nagar Panchayats/Notified Ar hereof	ea Committees or		
No	n Plan					
21.	001		o KMDA for servicing of HUDO n of Housing Component of BSU			
		O	2,07.92	2,07.92	••	(-) 2,07.92
	04	Slum Area I	mprovement			
	193	Assistance to equivalent the	o Nagar Panchayat / Notified Anhereof	rea Committees or		
	Plan	STATE PL	AN (ANNUAL PLAN & XII T	TH PLAN)		
22.	SP009	Assistance to	o KMDA for Repair of Roads in	Salt Lake City [UD]		
		O	4,25.00	4,25.00	••	(-) 4,25.00
23.	SP010		o KMDA for ongoing Schemes in KMDA Area [UD]	of Erstwhile BMS		
		O	5,00.00	5,00.00	••	(-) 5,00.00
	05	Other Urban	n Development Schemes			
	193	Assistance to equivalent the	o Nagar Panchayats/Notified Ar hereof	ea Committees or		
No	n Plan					
24.	017	Siliguri-Jalp	paiguri Development Authority [UD]		
		O	2,43.13	2,43.13	••	(-) 2,43.13
	789	Special Com	nponent Plan for SC			
	Plan	STATE PLAN (ANNUAL PLAN & XII TH PLAN)				
25.	SP019	Grants to HI	IT for Targeted Development Sc	hemes (JNURM) [UD]]	
		O	5,00.00	5,00.00	••	(-) 5,00.00
	796	Tribal Areas	s Sub-Plan			
	Plan	STATE PLAN (ANNUAL PLAN & XII TH PLAN)				
26.	SP006	Grants to De Erstwhile Bl	evelopment Authority for Ongoi MS Programme [UD]	ng Schemes under the		
		О	1,00.00	1,00.00	••	(-) 1,00.00

Reasons for non-utilisation of entire budgeted fund in the above cases have not been intimated (July 2015). Similar saving was noticed in the sub-head at Sl. No. 21 during 2013-2014.

(v) Excess occurred mainly under:

Head Total grant Actual Excess (+) expenditure Saving (-) (₹ in lakh)

2217 Urban Development

- 05 Other Urban Development Schemes
- 193 Assistance to Nagar Panchayats/Notified Area Committees or equivalent thereof

Non Plan

27. 016 Asansol Durgapur Development Authority (UD)

O 5,78.90 5,78.90 8,29.84 +2,50.94

Reasons for final excess in the sub-head have not been intimated (July 2015).

Capital (Voted)

- (i) In view of overall saving of ₹ 3,68,07.80 lakh (23.06 per cent of budget provision), supplementary provision of ₹ 31,75.00 lakh proved to be unnecessary.
- (ii) No portion of the saving of $\ref{3}$,68,07.80 lakh was surrendered by the department during the year.
- (iii) Similar saving of ₹ 17,30.21 lakh (42.67 per cent of budget provision) was noticed in the grant during 2013-2014.

(iv) Saving occurred mainly under:

		(iv) Suving (secured manny ander .	T-4-14	Actual	Evans (+)
	Head			Total grant	Actual expenditure (₹ in lakh)	Excess (+) Saving (-)
	4217	Capital Out	tlay on Urban Developm	ient		
	01	-	l Development			
	051	Construction	1			
	Plan	STATE PL	AN (ANNUAL PLAN &	XII TH PLAN)		
28.		Jawaharlal N	,	ewal Mission for B.S.U.P		
		O 2,	00,00.00	2,00,00.00	1,27,00.31	(-) 72,99.69
	60	Other Urban	n Development Schemes			
	051	Construction	1			
	Plan	STATE PL	AN (ANNUAL PLAN &	XII TH PLAN)		
29.	SP010		and (WBCETF) (WBETF	y West Bengal Compensator [) [WBETF-Entry Tax Fund]	y	
		O 2,	50,00.00	2,50,00.00	2,32,35.46	(-) 17,64.54
		Reasons for	saving in the above sub-l	heads have not been intimated	l (July 2015).	
30.	60 797 Plan	Other Urban Transfer To STATE PL West Benga [WBETF-EI	tlay on Urban Development Schemes Reserve Funds/ Deposit A AN (ANNUAL PLAN & 1 Compensatory Entry Ta NTRY Tax Fund] (WBET	Accounts XII TH PLAN) x (WBCETF) (WBETF)		(-) 2,50,00.00
31.	60 193 Plan	7 Loans for Urban Development Other Urban Development Schemes 13 Loans to Nagar Panchayats / Notified Area Committees or equivalent thereof 15 STATE PLAN (ANNUAL PLAN & XII TH PLAN) 16 Loans to Haldia Development Authority for integrated				
		Developmer O	7,00.00	7,00.00		(-) 7,00.00
			r non-utilisation of entir	re budgeted fund in the above	ove cases have not	

Head	Tot	al grant	Actual expenditure (₹ in lakh)	Excess (+) Saving (-)		
4217	Capital Outlay on Urban Development					
01	State Capital Development					
051	Construction					
Plan	STATE PLAN (ANNUAL PLAN & XII	TH PLAN)				
32. SP003	Jawaharlal Nehru National Urban renewal Mission for U.I.G.S. (Central Share)J.N.U.R.M (JNURM) [UD]					
	O 2,00,00.00 R (-) 21,00.00	1,79,00.00	1,32,09.68	(-) 46,90.32		
60	Other Urban Development Schemes					
	Construction STATE PLAN (ANNUAL PLAN & XII	TH PLAN)				
33. SP009	Construction of State Govt. Office Comple	ex				
	O 14,00.00 R (-) 5,26.00	8,74.00	3,18.53	(-) 5,55.47		

Withdrawal of fund by way of re-appropriation from the above sub-heads were made for providing additional funds to the sub-heads at Sl. Nos. 34 and 35 respectively. Reasons for final saving have not been intimated (July 2015). Similar saving was noticed in the sub-head at Sl. No. 30 during 2013-2014.

(v) Excess occurred mainly under:

		(v) Encess occurred manny c					
Head		Total grant		Actual expenditure (₹ in lakh)	Excess (+) Saving (-)		
	4216	Capital Outlay on Housing					
	02	Urban Housing					
	101	Salt Lake Scheme					
	Plan	STATE PLAN (ANNUAL I	PLAN & XII TH PLAN)				
34.	SP021	Development of Infrastructure in Salt Lake					
		O 26,75.00 R 5,26.00	32,01.00	32,46.87	+45.87		
		R $5,26.00$					
	4217	Capital Outlay on Urban D	evelopment				
	01	State Capital Development					
	051	Construction					
	Plan	STATE PLAN (ANNUAL I	PLAN & XII TH PLAN)				
35.	SP004	Jawaharlal Nehru National U (State Share)J.N.U.R.M (JNU	Urban renewal Mission for U.I.G.S URM) [UD]				

Enhancement of funds through re-appropriation in the above sub-heads was made by withdrawal of fund from the sub-heads at Sl. Nos. 32 and 33 respectively. Reasons for final excess have not been intimated (July 2015).

5,21,00.00

5,46,44.49

+25,44.49

4217 Capital Outlay on Urban Development

5,00,00.00

01 State Capital Development

051 Construction

O

R

Plan STATE PLAN (ANNUAL PLAN & XII TH PLAN)

36. SP001 Jawaharlal Nehru National Urban renewal Mission for B.S.U.P (Central Share)J.N.U.R.M (JNURM) [UD]

O 1,00,00.00 1,00,00.00 1,06,61.27 +6,61.27

Reasons for excess have not been intimated (July 2015).

Section	and Major Head	Total grant	Actual expenditure (₹ in thousand)	Excess (+) Saving (-)			
REVE	NUE -						
Major	Head						
2401	Crop Husbandry						
2402	Soil and Water Conservation						
2408	Food, Storage and Warehousing						
2415	Agricultural Research a	and Education					
2551	Hill Areas						
2702	Minor Irrigation						
2705	Command Area Develo	pment					
3451	Secretariat-Economic S	ervices					
		6,3	3,64,16 4,83,09,				
AIIIO	unt surrenuered during			Nil			

CAPITAL -

the year (31 March 2015)

Major Head

4401 Capital Outlay on Crop Husbandry

4702 Capital Outlay on Minor Irrigation

4705 Capital Outlay on Command Area Development

Voted -

Original	4,36,28,35	6,06,27,86	3,72,62,72	(-) 2,33,65,14
Supplementary	1,69,99,51			
Amount surrendered dur the year (31 March 2015	· ·			Nil

Notes and Comments -

Revenue (Voted)

- (i) In view of saving of ₹ 1,50,54.29 lakh (23.76 per cent of total budget provision) in the grant, supplementary provision of ₹ 1,10.00 lakh proved to be unnecessary.
- (ii) No portion of substantial saving of ₹ 1,50,54.29 lakh was surrendered by the department during the year.
- (iii) Similar persistent saving was noticed in the grant during the last four years as under :

	Savin	g
Year	Amount (₹in lakh)	Percentage
2013-2014	91,28.25	15.74
2012-2013	1,58,46.00	27.32
2011-2012	1,56,40.23	28.84
2010-2011	91,73.28	19.25

	(iv) Saving	occurred mainly under:					
Head			Total grant	Actual expenditure (₹ in lakh)	Excess (+) Saving (-)		
2402	Soil and Wa	ater Conservation					
00							
102	Soil Conserv	vation					
		AN (ANNUAL PLAN &	ŕ				
1. SP024	National Mi	ssion for Sustainable Agr	riculture (Central Share)				
	S	1,00.00	1,00.00		(-) 1,00.00		
	Creation of fund by Supplementary provision in March 2015 was stated to be required for National Mission Sustainable Agriculture. Reasons for non-utilisation of entire fund have not been intimated (July 2015).						
2702	Minor Irrig	ation					
80	General						
800	Other Expen	nditure					
Non Plan 2. 005							
	O	1,37.23	1,37.23		(-) 1,37.23		
	Reasons for non-utilisation of entire budgeted fund have not been intimated (July 2015).						

E	Iead	Total grant		Total grant	Actual expenditure (₹ in lakh)	Excess (+) Saving (-)		
	2702	Minor Irri	gation					
	02	Ground Wa	uter					
	005	Investigation	on					
Non	Plan							
3.	001	Survey and resources	Investigation of grou	und water and Surface water				
		O	21,96.17	21,96.17	13,51.72	(-) 8,44.45		
	103	Tube Wells	3			• • • • • • • • • • • • • • • • • • • •		
	Plan	STATE PL	LAN (ANNUAL PLA	AN & XII TH PLAN)				
4. S	SP005	Shallow Tu	bewells with Submer	rsible Pumps				
		O	4,76.00	4,76.00	2,21.18	(-) 2,54.82		
	789	Special Con	Special Component Plan for SC					
	Plan	STATE PL	LAN (ANNUAL PLA	AN & XII TH PLAN)				
5. S	SP002	Shallow Tubewells with Submersible Pumps						
		O	1,63.20	1,63.20	75.88	(-) 87.32		
	03	Maintenand	ce					
	101	Water Tank	KS .					
Non								
6.	001	Tank Irriga	tion [W]					
		О	5,28.85	5,28.85	2,86.18	(-) 2,42.67		
	102	Lift Irrigati	on Schemes					
	Plan	D: 1:0.1						
7.	001		rrigation [W]		1.10.00.16	() = c o = = o		
	102		1,75,71.74	1,75,71.74	1,18,88.16	(-) 56,83.58		
3. 7		Tube Wells	3					
Non		Doon Tubo	well Irrigation [W]					
8.	001	_		1 21 64 67	77.01.64	() 52 92 02		
9.	002	_	1,31,64.67 te of State-owned Sh	1,31,64.67 nallow Tubewells	77,81.64	(-) 53,83.03		
		О	8,99.84	8,99.84	2,24.25	(-) 6,75.59		
	80	General	,	•	•	() // //		
001 Direction and Administration								
Non 10.			Strengthening, Externol of Water Resources	ension and Administration of the Development				
		O	88,37.96	88,37.96	58,73.86	(-) 29,64.10		

Head			Total grant	Actual expenditure (₹ in lakh)	Excess (+) Saving (-)
11.004	Maintenance Commission		mmendation of 13th Finance	(\maxii)	
	O	33,00.00	33,00.00	0.06	(-) 32,99.94
190	Assistance t	to Public Sector and Ot	ther Undertakings		
Non Plan					
12. 002		al State Minor Irrigation ministrative expenses (n Corporation Grants-in-aid for (WI)		
	O	50,40.60	50,40.60	36,46.31	(-) 13,94.29
Plan	STATE PL	AN (ANNUAL PLAN	& XII TH PLAN)		
13. SP001	West Benga	al minor irrigation corp	oration water rate subsidy		
	O	2,60.43	2,60.43	1,33.43	(-) 1,27.00
789	Special Con	nponent Plan for SC			
Plan	STATE PL	AN (ANNUAL PLAN	& XII TH PLAN)		
14. SP001	West Benga	al State M.I. Corporation	on water rate subsidy		
	O	1,98.00	1,98.00	9.61	(-) 1,88.39
800	Other Exper	nditure			
Plan	STATE PL	AN (ANNUAL PLAN	& XII TH PLAN)		
15. SP006		rublication and Exhibiting of Minor Irrigation	ion for extension and		
	O	1,50.00	1,50.00	15.26	(-) 1,34.74
2705	Command .	Area Development			
00					
001	Direction an	nd Administration			
Plan	STATE PL	AN (ANNUAL PLAN	& XII TH PLAN)		
16. SP001	Command Area Development and Water Management Programme (State Share) [WI]				
	O	9,50.00	9,50.00	8,13.91	(-) 1,36.09
17. SP002	Command A (Central Sha		Water Management Programme	2	
	0	1,50.00	1,50.00	0.06	(-) 1,49.94
3451	Secretariat-Economic Services				
00					
090	Secretariat				
Non Plan					
	Deptt. of W	ater Investigation & Do	evelopment [WI]		
	O	4,01.79	4,01.79	2,81.46	(-) 1,20.33

Reasons for saving in the above cases have not been intimated (July 2015).

Head		Total grant	Actual expenditure (₹ in lakh)	Excess (+) Saving (-)		
2702	Minor Irrigation					
80	General					
800	Other Expenditure					
Non Plan						
19. 003	Purchase of Diesel Mobile from	IOC for Minor Irrigation Scher	nes			
	O 31,32.34 R (-) 1,48.78	29,83.56	24,14.34	(-) 5,69.22		
	Withdrawal of fund by way of refund to the Sub-head "2702-03-12015).					
	(v) Excess occurred mainly under					
Head		Total grant	Actual expenditure (₹ in lakh)	Excess (+) Saving (-)		
2702	Minor Irrigation					
80	General					
800	Other Expenditure					
	Plan O01 Electricity Charges payable to WBSEB on account of Minor Irrigation Schemes					
	O 46,76.91	46,76.91	1,23,32.18	+76,55.27		
	Reasons for excess in the above of	case have not been intimated (Ju	uly 2015).			
2702	Minor Irrigation					
80	General					
005	Investigation					
Plan	CENTRAL SECTOR (NEW S	CHEMES)				
21. CN001	5 th Census of Minor Irrigation Sc	cheme [WI]				
			1,80.67	+1,80.67		

Reasons for incurring expenditure without budget provision have not been intimated (July 2015).

(vi) Suspense:

The expenditure under Revenue (voted) grant included ₹ (+) 0.00 lakh under the head "Suspense". The head accommodates interim transaction for purchase and supply of materials for construction and maintenance works of the Public Works Department. The nature and accounting procedures of "Suspense" transactions have been explained in note (vi) under the Revenue section of Grant No. 32 – IRRIGATION AND WATERWAYS.

The transactions under the various sub-heads of "Suspense" are given below :-

Major Head Detailed Uni		Opening Balance Debit + Credit (-)	Debit	Credit (₹in lakh)	Net Actuals	Closing Balance Debit + Credit (-)
2702	Minor Irrigation					
80	General					
799	Suspense					
Non Plan	-					
001	Agricultural Engineering Directorate					
90	Miscellaneous Works	+ 2,17.23	+ 0.00	+ 0.00	+ 0.00	+ 2,17.23
Total		+ 2,17.23	+ 0.00	+ 0.00	+ 0.00	+ 2,17.23

Capital (Voted)

- (i) In view of saving of ₹ 2,33,65.14 lakh (38.54 per cent of total budget provision) in the grant, Supplementary provision of ₹ 1,69,99.51 lakh proved to be unnecessary.
- (ii) No portion of substantial saving of ₹ 2,33,65.14 lakh was surrendered by the department during the year.
- (iii) Similar persistent saving was noticed in the grant during the last five years as under:

	Savi	ing
Year	Amount (₹in lakh)	Percentage
2013-2014	2,84,23.48	71.27
2012-2013	2,59,35.30	71.90
2011-2012	4,08,74.01	86.91
2010-2011	3,48,26.25	80.90
2009-2010	69,18.59	36.02

(iv) Saving occurred mainly under:

	Head	(11) Suring occurred mainly	Total grant	Actual expenditure (₹ in lakh)	Excess (+) Saving (-)
	4401	Capital Outlay on Crop H	Iusbandry		
	00				
	800	Other Expenditure			
		STATE PLAN (ANNUAL			
22.	SP008	Scheme under RKVY (Cen	tral Share)		
		O 1,00.00 S 34,00.00	35,00.00	28,58.96	(-) 6,41.04
		S 34,00.00	,	,	· · ·
		providing additional provision	Supplementary provision in March 2 on for completion of ongoing schemes re not been intimated (July 2015).		
	4702	Capital Outlay on Minor	Irrigation		
	00				
	101	Surface water			
	Plan	STATE PLAN (ANNUAL	PLAN & XII TH PLAN)		
23.	SP003	Surface Drainage And Irrig	ation Schemes		
		O 8,75.00 S 43,65.11	52,40.11	23,37.20	(-) 29,02.91
		43,05.11			
2.4	CD004	River Lift Irrigation			
24.	31 004	_	54,34.56	15,19.37	(-) 39,15.19
		$ \begin{array}{ccc} O & 4,20.00 \\ S & 50,14.56 \end{array} $	34,34.30	13,17.37	(-) 39,13.19
		·			
25.	SP006	Conversion of Diesel run R Electrically Operated Scher	iver Lift Irrigation Schemes into		
		O 4,20.00	4,55.00	96.76	(-) 3,58.24
	102	S 35.00	1,00.00	70.70	() 5,50.24
		Ground Water	DI AN P. VII TH DI AN		
26.		STATE PLAN (ANNUAL Deep Tubewell Irrigation	TLAN & AH IN PLAN)		
		O 2,10.00	11,30.19	4,57.08	(-) 6,73.11
		S 9,20.19 J			

Head			Total grant	Actual expenditure (₹ in lakh)	Excess (+) Saving (-)	
27 SP006	5 Drilling of 1	New Tubewell in Place o	f Defunct Ones [WI]			
-7.	_	8,40.00 6,99.15	15,39.15	8,19.11	(-) 7,20.04	
789	Special Cor	mponent Plan for SC				
Plan	STATE PL	AN (ANNUAL PLAN &	& XII TH PLAN)			
28. SP001	River Lift I					
	O	1,44.00 17,19.27	18,63.27	4,91.64	(-) 13,71.63	
	S	17,19.27				
29. SP002	2 Surface Dra	ninage and Irrigation Sch	emes			
	О	3,00.00 8,46.23	11,46.23	7,56.39	(-) 3,89.84	
	S	8,46.23				
Augmentation of fund by supplementary provisions in March 2015 in the above cases stated to be required for providing additional provisions for different infrastructural development projects under various schemes for implementation of River Lift Irrigation, Deep Tubewell Irrigation, Surface Drainage and Irrigation Schemes. Reasons for final saving have not been intimated (July 2015).						
	-	tlay on Minor Irrigatio	n			
00						
102	Ground Wa	ter				
		AN (ANNUAL PLAN &	· · · · · · · · · · · · · · · · · · ·			
30. SP024	Accelerated resources pr	l irrigation benefit progra rogrammes (Central Shar	mme (AIBP) & other water re) (AIBP) [WI]			
	О	2,00.00	2,00.00	••	(-) 2,00.00	
31. SP025		l irrigation benefit progra rogrammes (State Share)	mme (AIBP) & other water (AIBP) [WI]			
	О	1,00.00	1,00.00	••	(-) 1,00.00	

Reasons for non-utilisation of entire budgeted fund have not been intimated (July 2015).

	Head	Total grant	Actual expenditure (₹ in lakh)	Excess (+) Saving (-)
	4702	Capital Outlay on Minor Irrigation		
	00			
	789	Special Component Plan for SC		
	Plan	STATE PLAN (ANNUAL PLAN & XII TH PLAN)		
32.	SP003	Conversion of Diesel run River Lift Irrigation Schemes into Electrically Operated Schemes		
		O 1,44.00 1,44.00	33.17	(-) 1,10.83
33.	SP025	ADMIP-Irrigation System Development and Improvement (EAP)(WI)		
		O 59,04.00 59,04.00	19,31.29	(-) 39,72.71
34.	SP026	ADMIP-Agriculture Support Services-Agriculture (EAP)(WI)		
		O 1,33.26 1,33.26	38.96	(-) 94.30
35.	SP029	ADMIP-Project Management & Institutional Development (EAP)(WI)		
		O 10,08.00 10,08.00	5,27.63	(-) 4,80.37
	796	Tribal Areas Sub-Plan		
	Plan	STATE PLAN (ANNUAL PLAN & XII TH PLAN)		
36.	SP038	ADMIP-Irrigation System Development and Improvement (EAP)(WI)		
		O 31,59.00 31,59.00	10,65.05	(-) 20,93.95
37.	SP042	ADMIP-Project Management & Institutional Development (EAP)(WI)		
		O 5,46.00 5,46.00	3,35.06	(-) 2,10.94
	800	Other Expenditure		
	Plan	STATE PLAN (ANNUAL PLAN & XII TH PLAN)		
38.	SP021	Development of Water Bodies Directly Linked to Agriculture (Share) [WI]	State	
		O 1,40.00 1,40.00	34.01	(-) 1,05.99
39.	SP022	Artificial Recharge to Ground Water and Rain Water Harvestin		
40.	SP029	O 2,52.00 2,52.00 ADMIP-Strengthening of Community Based Institution (EAP)(O 3,82.54 3,82.54	(WI) 1,19.48 (WI) 2,61.80	(-) 1,32.52 (-) 1,20.74
<i>1</i> 1	CD020	ADMIP-Irrigation System Development and Improvement (EA		() 1,20.71
		O 1,53,09.00 1,53,09.00 ADMIP-Agriculture Support Services-Agriculture (EAP)(WI)	51,94.75	(-) 1,01,14.25
		O 3,49.80 3,49.80	1,02.77	(-) 2,47.03
43.	SP032	ADMIP-Agriculture Support Services-Horticulture (EAP)(WI)		
44.	SP034	O 1,43.95 1,43.95 ADMIP-Project Management & Institutional Development (EA	19.59 AP)(WI)	(-) 1,24.36
		O 26,46.00 26,46.00	14,04.70	(-) 12,41.30

Total grant Actual expenditure (₹ in lakh)	Excess (+) Saving (-)
4705 Capital Outlay on Command Area Development	
00	
800 Other Expenditure	
Plan STATE PLAN (ANNUAL PLAN & XII TH PLAN)	
45. SP002 Command Area Development and Water Management Programme (State Share) [WI]	
O 5,60.00 5,60.00 4,64.18	(-) 95.82
46. SP003 Command Area Development and Water Management Programme (Central Share) [WI	
O 5,60.00 5,60.00 4,42.36	(-) 1,17.64
Reasons for saving in the above cases have not been intimated (July 2015). (v) Saving mentioned above was partly counter-balanced by excess as under:	
Total grant Actual Head expenditure (₹ in lakh)	Excess (+) Saving (-)
4702 Capital Outlay on Minor Irrigation	
00	
789 Special Component Plan for SC	
Plan STATE PLAN (ANNUAL PLAN & XII TH PLAN)	
47. SP004 Deep Tubewell Irrigation	
O 72.00 72.00 1,57.61	+85.61
48. SP023 Implementation of RIDF Projects [WI]	
O 15,88.56 15,88.56 28,36.05	+12,47.49
796 Tribal Areas Sub-Plan	
Plan STATE PLAN (ANNUAL PLAN & XII TH PLAN)	
49. SP001 Minor Irrigation Surface Drainage and Irrigation Scheme	+1.14.10
O 75.00 75.00 1,89.10 50. SP002 River Lift Irrigation	+1,14.10
O 36.00 36.00 1,19.88	+83.88
51. SP036 Implementation of RIDF Projects [WI] O 3,97.14 3,97.14 12,76.05 800 Other Expenditure	+8,78.91
Plan STATE PLAN (ANNUAL PLAN & XII TH PLAN)	
52. SP028 Implementation of RIDF Projects [WI] O 46,33.30 46,33.30 1,00,29.23	+53,95.93
Reasons for excess in the above cases have not been intimated (July 2015).	23,72.73

(vi) Suspense:

The expenditure under Capital (voted) grant included + ₹ 0.00 lakh under the head "Suspense". The head accommodates interim transaction for purchase and supply of materials for construction and maintenance works of the Public Works Department. The nature and accounting procedures of "Suspense" transactions have been explained in note (vi) under the Revenue section of Grant No. 32 – IRRIGATION AND WATERWAYS. The transactions under the various sub-heads of "Suspense" are given below:

The transactions under t	ne various sub-heads of	Suspense	are given below:	

Major Head and Detailed Units		Opening Balance Debit (+) Credit (-)	Debit	Credit (₹in lakh)	Net Actuals	Closing Balance Debit (+) Credit (-)
4705	Minor Irrigation					
00						
799	Suspense					
Plan	STATE PLAN (ANNUAL PLAN & XII TH PLAN)					
SP003	Command Area Development and Water management Programme (Central Share) [WI]					
90	Miscellaneous Works	(-) 15.95	+ 0.00	+ 0.00	+ 0.00	(-) 15.95
Total		(-) 15.95	+ 0.00	+ 0.00	+ 0.00	(-) 15.95

497

Grant No. 56 WOMEN DEVELOPMENT AND SOCIAL WELFARE (All Voted)

Section and Major Head	Total grant	Actual expenditure	Excess (+) Saving (-)
REVENUE -		(₹ in thousand)	
Major Head 2235 Social Security and Welfare 2236 Nutrition 2250 Other Social Services			
Voted - Original 10,40,81,26 Supplementary Amount surrendered during the year (31 March 2015)	10,40,81,26	8,82,06,23	(-) 1,58,75,03 Nil

CAPITAL -

Major Head

4235 Capital Outlay on Social Security and Welfare

Voted -

Original	15,42,80	15,42,80	10,84,75	(-) 4,58,05
Supplementary	••			Nil

Amount surrendered during the year (31 March 2015)

Notes and Comments -

Revenue (Voted)

- (i) The grant closed with a saving of ₹ 1,58,75.03 lakh (15.25 per cent of the budget provision). No portion of saving was surrendered by the department during the year.
- (ii) Similar saving was exhibited in the grant during the last four years as under :

	Saving	
Year	Amount (₹in lakh)	Percentage
2013-2014	1,45,74.23	23.08
2012-2013	3,58,84.59	13.70
2011-2012	60,38.52	2.69
2010-2011	1,10,13.36	5.92

(iii) Saving occurred mainly under:

Head			Total grant	Actual expenditure (₹ in lakh)	Excess (+) Saving (-)	
2235	Social Secu	urity and Welfare				
02	Social Wel	fare				
796	Tribal Area	as Sub-Plan				
Plan	STATE PI	LAN (ANNUAL PLA	AN & XII TH PLAN)			
1. SP052	Rajiv Gandhi Scheme for Empowerment of Adolescent Girls (RGSEAG) (SABLA) (Central Share) [SW]					
	О	32,00.00	32,00.00		(-) 32,00.00	
	Reasons for non-utilisation of entire budgeted fund have not been intimated (July 2015).					
2235	Social Secu	urity and Welfare				
02	Social Wel	fare				
001	Direction a	and Administration				
Non Plan						
2. 007		Training and Strengthe of Social Welfare	ening of the set up of the Dept.a	nd		
	O	14,78.41	14,78.41	8,34.46	(-) 6,43.95	
3. 008		ing of District Set up				
	O	2,95.70	2,95.70	1,84.74	(-) 1,10.96	
101	Welfare of	Handicapped				
Non Plan						
4. 005	Assistance Pensions) [to Physically Handica [SW]	apped in all Districts (Disability			
	O	55,64.00	55,64.00	33,62.22	(-) 22,01.78	
102	Child Welf	fare				
	STATE PLAN (ANNUAL PLAN & XII TH PLAN)					
5. SP023			werment of Adolescent Share) (OCASPS) [SW]			
	O	15,00.00	15,00.00	1.03	(-) 14,98.97	
103 Non Plan	Women's V	Welfare				
			rojects under the West Bengal			
	Social Wel	fare Advisory Board 7,00.34	7,00.34	3,74.37	(-) 3,25.97	
7. 007	-	7,00.34 ension to the Destitute	•	5,17.51	(-) 3,43.91	
	O	58,85.00	58,85.00	37,80.13	(-) 21,04.87	

	Head	Total	Actual expenditure (₹ in lakh)	Excess (+) Saving (-)	
	Plan	STATE PLAN (ANNUAL PLAN & XII T	TH PLAN)		
8.	SP003	Grant of Pension to Destitute Widows			
		, and the second	11,48.00	2,14.61	(-) 9,33.39
9.	SP026	Implementation of Kanyashree Prakalpa			
		O 3,30,43.00 3,3	30,43.00	2,60,70.00	(-) 69,73.00
	104	Welfare of Aged, Infirm and Destitute			
No	n Plan				
10.	001	Control of Vagrancy			
		•	12,89.23	9,42.74	(-) 3,46.49
11.	008	Establishment of training Centres for the Pro and Cutting Destitute and Poor Girls and Wo			
		O 7,93.51	7,93.51	4,47.62	(-) 3,45.89
	Plan	STATE PLAN (ANNUAL PLAN & XII TI	H PLAN)		
12.	SP003	Grant of Pension of Destitute Old People			
		O 18,37.30	18,37.30	2,99.35	(-) 15,37.95
	789	Special component plan for SC			
	Plan	STATE PLAN (ANNUAL PLAN & XII TI	H PLAN)		
13.	SP011	Grants of Pension to Destitute Old People [S	W]		
		O 6,31.00	6,31.00	1,12.82	(-) 5,18.18
14.	SP036	Awareness Generating Programmes against S	Social Evils [SW]		
		O 1,62.50	1,62.50	70.20	(-) 92.30
15.	SP048	Implementation of Kanyashree Prakalpa			
		O 2,70,00.00 2,7	70,00.00	2,48,56.58	(-) 21,43.42
	796	Tribal Areas Sub-Plan			
	Plan	STATE PLAN (ANNUAL PLAN & XII TI	H PLAN)		
16.	SP003	Grant of Pension to Destitute Old People [SV	V]		
		O 1,58.00	1,58.00	22.10	(-) 1,35.90
17.	SP049	Implementation of Kanyashree Prakalpa			
		O 33,87.60	33,87.60	30,90.09	(-) 2,97.51
	800	Other Expenditure			
	Plan	STATE PLAN (ANNUAL PLAN & XII TI	H PLAN)		
18.	SP010	Awareness Generating Programmes against S	Social Evils [SW]		
		O 4,73.90	4,73.90	2,79.26	(-) 1,94.64

	Head			Total grant	Actual expenditure (₹ in lakh)	Excess (+) Saving (-)
	2235	Social Secu	ırity and Welfare			
	60	Other Social Security and Welfare Programmes				
	102	Pensions ur	nder Social Securit	y Schemes		
Nor	ı Plan					
19	9. 001	Grant of Ol	d-Age Pension to t	the old and infirm[SW]		
		0	99,51.01	99,51.01	59,18.84	(-) 40,32.17
	200	Other Progr	rammes			
	ı Plan					
20.	001	Rajya Saini	k and Airmen's Bo	oard [SW]		
		O	1,33.43	1,33.43	53.29	(-) 80.14
21.	003	Zilla Sainik	Board [SW]			
		О	3,88.95	3,88.95	2,20.66	(-) 1,68.29
	800	Other Expe	nditure			
Nor	ı Plan					
22.	001	Maintenanc	ee of Homes and B	uildings		
		O	1,98.00	1,98.00	39.18	(-) 1,58.82
	2235	Social Security and Welfare				
	02	Social Welfare				
	796	Tribal Areas Sub-Plan				
	Plan	STATE PL	AN (ANNUAL P	LAN & XII TH PLAN)		
23.	SP002	Grant of Pe	ension to Destitute	Widows [SW]		
		0	97.50	97.50	15.91	(-) 81.59

Reasons for saving in the above sub-heads have not been intimated (July 2015). Similar saving was observed in the sub-heads at Sl. Nos. 5, 6, 7, 9, 10, 11, 12, 13, 19, 20, 22 and 23 during 2013-2014.

(iv) Saving mentioned above was partly counter-balanced by excess as under:

	Head			Total grant	Actual expenditure (₹ in lakh)	Excess (+) Saving (-)
	2235	Social Secur	rity and Welfare			
	02	Social Welfa	are			
	102	Child Welfa	re			
	Plan	STATE PL	AN (ANNUAL PLAN &	XII TH PLAN)		
24.	SP002	Remodeling	and Renovation of Cottag	ges at Digha		
		O	8.00	8.00	1,85.90	+1,77.90
	103	Women's W	elfare			
	Plan	STATE PL	AN (ANNUAL PLAN &	XII TH PLAN)		
25.	SP027		ssion for Empowerment for ritav Sahyog Yojana (Cent	or women including Indira tral Share) (OCASPS) [SW]		
		O	23,76.00	23,76.00	26,18.03	+2,42.03
	2236	Nutrition				
	02	Distribution	of Nutritious Food and Bo	everages		
	101	Special Nutr	rition programmes			
No	n Plan					
26.	004		ary Nutrition Programme f Mothers [SW]	for Children and Expectant		
		O	8.97	8.97	10,93.64	+10,84.67
	2251	Secretariat	-Social Services			
	00		Social Services			
		Secretariat				
No	n Plan	Secretariat				
27.		n Department of Women Development and Social Welfare [SW]				
		O	2,54.72	2,54.72	3,62.85	+1,08.13

Reasons for excess in the above cases have not been intimated (July 2015).

Head	Total grant	Actual expenditure (₹ in lakh)	Excess (+) Saving (-)
2235	Social Security and Welfare		
02	Social Welfare		
101	Welfare of Handicapped		
Plan	STATE PLAN (ANNUAL PLAN & XII TH PLAN)		
28. SP002	Schollarships to Handicapped Students Studying Class- I	X	
		85.10	+85.10
29. SP005	Assistance to Physically Handicapped in all Districts (Di Persons)	sability	
		99.19	+99.19
2236	Nutrition		
02	Distribution of Nutritious Food and Beverages		
101	Special Nutrition programmes		
Non Plan			
30. 006	Assistance to Destitute Children of Govt. Homes under S Nutrition Programme[SW]	pecial	
	••	1,48.82	+1,48.82
789	Special Component Plan for SC		
Plan	STATE PLAN (ANNUAL PLAN & XII TH PLAN)		
31. SP006	Nutrition Programmes under DFID assisted HSDI Project	t (EAP)	
		95,37.04	+95,37.04
796	Tribal Areas Sub-Plan		
Plan	STATE PLAN (ANNUAL PLAN & XII TH PLAN)		
32. SP006	Nutrition Programmes under DFID assisted HSDI Project	t	
		8,50.55	+8,50.55

Reasons for incurring expenditure without budget provision have not been intimated (July 2015).

Capital (Voted)

- (i) No portion of overall saving of $\ref{4,58.05}$ lakh (29.69 per cent of total budget provision) was surrendered by the department during the year.
- (ii) Similar saving of $\ref{7}$,57.51 lakh (50.50 per cent of budget provision) was noticed in the grant during 2013-2014.

	Head	(iii) Savir	ng occurred mainly u	nder : Total grant	Actual expenditure (₹ in lakh)	Excess (+) Saving (-)
	4235	Capital (Outlay on Social Sec	curity and Welfare		
	60	Other So	ocial Security and We	elfare Programmes		
	800	Other Ex	penditure			
	Plan	STATE	PLAN (ANNUAL P	PLAN & XII TH PLAN)		
33.	SP003	Special F	Repair & Renovation	of Govt. Homes & Buildings [SV	V]	
		О	14,21.00	14,21.00	9,58.22	(-) 4,62.78

Reasons for saving in the above sub-head have not been intimated (July 2015). Similar saving was observed in the sub-head during 2013-2014.

504

Grant No. 57 BIO-TECHNOLOGY (All Voted)

Section and Major Head	Total grant	Actual expenditure (₹ in thousand)	Excess (+) Saving (-)
REVENUE -		,	
Major Head			
2052 Secretariat-General Services			
3425 Other Scientific Research			
Voted -			
>	15,33,13	10,77,83	(-) 4,55,30
e e			4,46,25
3425 Other Scientific Research Voted - Original 15,19,88	15,33,13	10,77,83	

CAPITAL -

Major Head

5425 Capital Outlay on other Scientific and Environmental Research

Voted	_
-------	---

voteu -	_			
Original	3,40,00	3,40,00	1,94,40	(-) 1,45,60
Supplementary	 \			.,,,,
Amount surrendered during				1,45,60
the year (31 March 2015)				, ,

Notes and Comments -

Revenue (Voted)

- (i) As the expenditure was less than original grant, supplementary provision of ₹ 13.25 lakh in March 2015 proved to be injudicious.
- (ii) The grant closed with a saving of $\stackrel{?}{\stackrel{\checkmark}}$ 4,55.30 lakh (29.70 per cent of total budget provision). Out of saving of $\stackrel{?}{\stackrel{\checkmark}}$ 4,55.30 lakh, an amount of $\stackrel{?}{\stackrel{\checkmark}}$ 4,46.25 lakh was surrendered by department.
- (iii) Similar saving was noticed in the grant during the last five years as under :

	Savings			
Year	Amount (₹ in lakh)	Percentage		
2013-2014	2,97.88	29.89		
2012-2013	5,54.47	57.66		
2011-2012	6,13.87	69.19		
2010-2011	9,43.93	74.75		
2009-2010	50.56	5.89		

Grant No. 57 BIO-TECHNOLOGY

(iv) Saving occurred mainly under:

Head Total grant Actual Excess (+) expenditure Saving (-) (₹ in lakh)

3425 Other Scientific Research

- 60 Others
- 004 Research and Development

Plan STATE PLAN (ANNUAL PLAN & XII TH PLAN)

1. SP007 Scientific Research in Biotechnology

O
$$\left.\begin{array}{c} 4,00.00 \\ R \end{array}\right\}$$
 2,98.44 2,88.55 (-) 9.89

No specific reasons for surrender of fund and final saving have been intimated (July 2015).

3425 Other Scientific Research

- 60 Others
- 001 Direction and Administration

Plan STATE PLAN (ANNUAL PLAN & XII TH PLAN)

2. SP001 Promotion of Biotechnology

O
$$10,00.00$$
 R $(-)3,01.57$ $6,98.43$ $6,98.43$.

No specific reasons for surrender of fund based on actual expenditure have been intimated (July 2015).

Capital (Voted)

(i) The grant closed with a saving of ₹ 1,45.60 lakh (42.82 per cent of budget provision). The entire saving was surrendered by the department during the year.

Grant No. 57 BIO-TECHNOLOGY

(ii) Saving occurred mainly under:

Head Total grant Actual Excess (+) expenditure Saving (-) (₹ in lakh)

5425 Capital Outlay on other Scientific and Environmental Research

00

190 Investment in Public Sector and Other Undertakings

Plan STATE PLAN (ANNUAL PLAN & XII TH PLAN)

3. SP001 State Contribution to West Bengal Biotech Development Corporation

O 3,40.00 R (-) 1,45.60

1,94.40

1,94.40

No specific reasons for surrender of fund based on actual expenditure have been intimated (July 2015).

507

Grant No. 58 PASCHIMANCHAL UNNAYAN AFFAIRS (All Voted)

Section and Major Head REVENUE -	Total grant	Actual expenditure (₹ in thousand)	Excess (+) Saving (-)
Major Head 2052 Secretariat-General Services 2575 Other Special Areas Programm	ies		
Voted - Original 2,03,07,36 Supplementary Amount surrendered during the year (31 March 2015)	2,03,07,36	2,02,74,03	(-) 33,33 Nil

CAPITAL -

Major Head

4575 Capital Outlay on other Special Areas Programmes

T 7		4 -	.1	
v	n	Te	а	_

Original	71,42,00	71,42,00	1,77,51	(-) 69,64,49
Supplementary	. ∫	, ,		
Amount surrendered during				Nil
the year (31 March 2015)				

Notes and Comments -

Revenue (Voted)

(i) The grant closed with a saving of ₹ 33.33 lakh which was less than 5 per cent (actual per cent of saving : 0.16) of budget provision.

Capital (Voted)

- (i) No portion of substantial saving of $\stackrel{?}{\stackrel{?}{?}}$ 69,64.49 lakh (97.51 per cent of budget provision) was surrendered by the department during the year.
- (ii) Similar persistent saving was observed in the grant during the last five years as under:

	Sav	ing
Year	Amount (₹ in lakh)	Percentage
2013-2014	45,78.88	99.13
2012-2013	39,99.43	97.49
2011-2012	12,45.54	83.04
2010-2011	13,57.44	90.50
2009-2010	77.68	25.89

Grant No. 58 PASCHIMANCHAL UNNAYAN AFFAIRS

(iii) Saving occurred mainly under:

	Head			Total grant	Actual expenditure (₹ in lakh)	Excess (+) Saving (-)
	4575	Capital O	utlay on other Special A	reas Programmes		
	60	Others				
	789	Special Co	mponent Plan for SC			
	Plan	STATE PI	LAN (ANNUAL PLAN &	& XII TH PLAN)		
1.	SP002	Infrastructo RIDF [PM		nanchal Unnayan Parshad und	er	
		O	28,46.00	28,46.00	38.49	(-) 28,07.51
	796	Tribal Area	as Sub-Plan			
	Plan	STATE PI	LAN (ANNUAL PLAN	& XII TH PLAN)		
2.	SP001	Infrastructi RIDF [PM		nanchal Unnayan Parishad und	der	
		O	28,56.00	28,56.00	30.91	(-) 28,25.09
	800	Other Expe	enditure			
	Plan	STATE PI	LAN (ANNUAL PLAN &	& XII TH PLAN)		
3.	SP021	Infrastructo RIDF [PM		nanchal Unnayan Parshad und	er	
		O	14,40.00	14,40.00	1,08.11	(-) 13,31.89

Reasons for saving in the above cases have not been intimated (July 2015). Similar saving was noticed in the sub heads during 2013-2014.

509

Grant No. 59 SELF-HELP GROUPS & SELF-EMPLOYMENT (All Voted)

Section a	and Major Head	Total grant	Actual expenditure (₹ in thousand)	Excess (+) Saving (-)
REVE	NUE -			
Major	Head			
2052	Secretariat-General Servi	ces		
2204	Sports and Youth Service	s		
2435	Other Agricultural Progr	ammes		
2515	Other Rural Developmen	t Programmes		
Voted - Origi		2,93,30,7	1 2,32,72,42	(-) 60,58,29
Amo	unt surrendered during ear (31 March 2015)	J		Nil

CAPITAL -

Major Head

4435 Capital Outlay on other Agricultural Programmes

V	oted	۱-
---	------	----

Original	21,00,00	21,00,00	5,21,83	(-) 15,78,17
Supplementary	. . J			
Amount surrendered during				Nil
the year (31 March 2015)				

Notes and Comments -

Revenue (Voted)

- (i) No portion of saving of $\ref{0.58.29}$ lakh (20.66 per cent of budget provision) was surrendered by the department during the year.
- (ii) Similar saving occurred in the grant during the last five years :

0			٠		
	Я	V	П	n	σ
\sim	**	•			-

Year	Amount (₹in lakh)	Percentage
2013-2014	85,14.59	30.45
2012-2013	90,74.31	36.41
2011-2012	80,14.49	37.19
2010-2011	63,71.24	32.68
2009-2010	17,94.20	15.62

Grant No. 59 SELF-HELP GROUPS & SELF-EMPLOYMENT

(iii) Saving occurred mainly under:

	Head			Total grant	Actual expenditure (₹ in lakh)	Excess (+) Saving (-)
	2435	Other Agri	cultural Programmo	es		
	01	Marketing d	and Quality Control			
	101	Marketing I	Facilities			
	Plan	STATE PL	AN (ANNUAL PLA	AN & XII TH PLAN)		
1.	SP015	Infrastructu SHGs [SH]		ining & Marketing Support to		
		O	9,57.50	9,57.50	6,41.36	(-) 3,16.14
	789	Special Cor	mponent Plan for SC			
	Plan	STATE PL	AN (ANNUAL PLA	AN & XII TH PLAN)		
2.	SP008	Infrastructu SHGs [SH]		ining & Marketing Support to		
		О	5,74.50	5,74.50	3,68.75	(-) 2,05.75
	796	Tribal Area	s Sub-Plan			
			•	AN & XII TH PLAN)		
3.	SP006	Infrastructu SHGs [SH]	re Development, Trai	ining & Marketing Support to		
		О	3,83.00	3,83.00	2,45.60	(-) 1,37.40
	2515	Other Rura	al Development Prog	grammes		
	00					
	789	Special Cor	mponent Plan for SC			
4.			AN (ANNUAL PLA der RIDF (RIDF) [SH	N & XII TH PLAN)		
		O	11,06.00	11,06.00	22.31	(-) 10,83.69
	796	Tribal Area	s Sub-Plan			
	Plan	STATE PL	AN (ANNUAL PLA	AN & XII TH PLAN)		
5.	SP003	Scheme und	der RIDF (RIDF) [SH	[]		
		O	5,53.00	5,53.00	11.16	(-) 5,41.84
	800	Other Expe	nditure			
	Plan	STATE PL	AN (ANNUAL PLA	N & XII TH PLAN)		
6.	SP030	Schemes ur	nder RIDF (RIDF) [SI	H]		
		O	38,71.00	38,71.00	2,04.63	(-) 36,66.37

Reasons for saving in the above cases have not been intimated (July 2015). Similar saving was noticed in the sub-heads since 2008-2009.

Grant No. 59 SELF-HELP GROUPS & SELF-EMPLOYMENT

Capital (Voted)

		(i) The grain	t closed with a huge sa	aving 01 \ 13,78.17 lakii (73.1	5 per cent of budget pr	ovision).
		(ii) No porti	on of saving of ₹ 15,7	8.17 lakh was surrendered by	the department during	g the year.
		(iii) Similar	saving was noticed in	the grant since 2009-2010.		
		(iv) Saving	occurred mainly unde	er:		
	Head			Total grant	Actual expenditure	Excess (+) Saving (-)
					(₹ in lakh)	
	4435	Capital Ou	ıtlay on other Agricu	ltural Programmes		
	01	Marketing o	and Quality Control			
	101	Marketing f	facilities			
	Plan	STATE PL	AN (ANNUAL PLA	N & XII TH PLAN)		
7.	SP008		of a State Level Marke and Entrepreneurs unde	et Complex for the Sale of Pro r SEPs [SH]	oducts	
		O	4,00.00	4,00.00	••	(-) 4,00.00
8.	SP009		of two Large Sized Tr or Self-Help Groups (S	aining Centres-cum-Markettir SHG & SE) [SH]	ng	
		0	3,00.00	3,00.00		(-) 3,00.00
				ire budgeted fund have not be ed in the sub head at Sl. No. 8	, ,	15). Similar non-
	4435	Capital Ou	ıtlay on other Agricu	ltural Programmes		
	01	Marketing o	and Quality Control			
	101	Marketing f	facilities			
	Plan	STATE PL	AN (ANNUAL PLA	N & XII TH PLAN)		
9.	SP010	State Contr	ribution to Swarojgar [[SH]		
		0	14,00.00	14,00.00	5,21.83	(-) 8,78.17
		Reasons for	or saving have not been	n intimated (July 2015). Simil	ar saving was noticed of	luring 2013-2014.

Grant No. 60 CIVIL DEFENCE (All Voted)

Section and Major Head	Total grant	Actual expenditure	Excess (+) Saving (-)
REVENUE - Major Head 2052 Secretariat-General Services 2070 Other Administrative Services 2235 Social Security and Welfare	(₹ in thousand)		
Voted - Original 3,38,86,36 Supplementary 19,99,88 Amount surrendered during the year (31 March 2015)	3,58,86,24	3,08,97,74	(-) 49,88,50 Nil

CAPITAL -

Major Head

4070 Capital Outlay on other Administrative Services

4216 Capital Outlay on Housing

Original	17,50,00	17,50,00	1,25,68	(-) 16,24,32
Supplementary	. . J			
Amount surrendered during				Nil
the year (31 March 2015)				

Notes and Comments -

Revenue (Voted)

- (ii) As the expenditure in the grant did not match even upto the budget provision, supplementary provision of ₹ 19,99.88 lakh proved to be unnecessary.
- (ii) No portion of the saving of ₹ 49,88.50 lakh (13.90 per cent of total budget provision) was surrendered by the department during the year.

(iii) Saving occurred mainly under :

Total grant Actual

Total grant Actual Excess (+)
Head expenditure Saving (-)
(₹ in lakh)

2070 Other Administrative Services

00

107 Home Guards

Non Plan

1. 004 Headquarters-Home Guards Raised in Connection with Emergency

O
$$\left.\begin{array}{c} 42,63.04 \\ S & 18,58.92 \end{array}\right\}$$
 $61,21.96$ $58,15.65$ $(-)3,06.31$

Augmentation of fund by supplementary provision in March 2015 was stated to be required for meeting expenses towards wages for Headquarters-Home Guard and District Home Guard raised in connection with emergency. Reasons for final saving have not been intimated (July 2015).

2070 Other Administrative Services

00

106 Civil Defence

Plan STATE PLAN (ANNUAL PLAN & XII TH PLAN)

2. SP001 Purchase of Modern Equipment Like Rescue Toy Boats etc. for Water Wing of Civil Defence & WB Civil Emergency Force [CV]

O 1,50.00 1,50.00 .. (-) 1,50.00

Reasons for non-utilization of entire budgeted fund have not been intimated (July 2015).

]	Head		Tot	al grant	Actual expenditure (₹ in lakh)	Excess (+) Saving (-)
	2070	Other Admi	nistrative Services			
	00					
	106	Civil Defenc	e			
Non	Plan					
3.	012	Air Raid Pre	caution - Direction and Organ	isation[CV]		
		O 3	31,40.58	31,40.58	22,47.17	(-) 8,93.41
4.	013	Air Raid Pre	caution - Medical Relief[CV]			
		0	2,17.56	2,17.56	1,35.04	(-) 82.52
5.	015		nt of West Bengal Civil Emerg			
	016	O Watan Wina	6,11.64	6,11.64	4,25.27	(-) 1,86.37
6.	016	_	of Civil Defence [CV]	15 (2.94	11.71.24	() 2.02.60
	107		15,63.84	15,63.84	11,71.24	(-) 3,92.60
3 .7		Home Guard	S			
	Plan	Border Wing	g, Home Guard Battalion			
7.	000	Border Willig	s, Home Guard Battanon			
		0 3	30,80.04	30,80.04	24,78.55	(-) 6,01.49
	800	Other Expen	diture			
Non	Plan					
8.	032	National Vol Mobilisation	lunteer Force District Battalion [CV]	n Emergency		
		O	1,17.62	1,17.62	3.70	(-) 1,13.92
9.	033		lunteer Force District Battalion rma Battalion [CV]	n Bangia Agragami Dal	-	
		O	7,35.13	7,35.13	3,12.47	(-) 4,22.66
10.	034		lunteer Force District Battalion arma Battalion [CV]	1 Bangia Agragami Dal	-	
		0	13,34.52	13,34.52	3,33.36	(-) 10,01.16
11.	036	National Cad	det Corps. (NCC) [CV]			
		O 2	21,86.30	21,86.30	16,35.54	(-) 5,50.76
12.	037	NVF District	t Battalions - Administration of	of Regular Establishmen	at [CV]	
		O	3,55.24	3,55.24	2,59.35	(-) 95.89

Н	lead		Total grant	Actual expenditure (₹ in lakh)	Excess (+) Saving (-)	
	2235	Social Security and Welfard	e			
	60	Other Social Security and Welfare Programmes				
	200	Other Programmes				
Non	Plan					
13.	057	Payment of one time Ex-Gratia on Demobilisation to the Volunteers of WBNVF[CV]				
		O 3,26.73	3,26.73	2.00	(-) 3,24.73	
		Reasons for saving in the above cases have not been intimated (July 2015).				
		(iv) Saving mentioned above was partly counter-balanced by excess mainly under:				

Head	Total grant	Actual	Excess (+)
		expenditure	Saving (-)
		(₹ in lakh)	

2070 Other Administrative Services

00

107 Home Guards

Non Plan

14. 005 District Home Guard raised in Connection with Emergency

Augmentation of fund by supplementary provision in March was stated to be required for meeting expenses towards wages for District Home Guard raised in connection with emergency. Reasons for final excess have not been intimated (July 2015).

Capital (Voted)

- (i) The grant closed with a huge saving of ₹ 16,24.32 lakh (92.82 per cent of budget provision).
- (ii) No portion of saving was surrendered by the department during the year.
- (iii) Similar type of saving was noticed in the grant during the last five years as under :

	Savin	g
Year	Amount	Percentage
	(₹in lakh)	
2013-2014	8,16.56	52.68
2012-2013	4,46.19	37.18
2011-2012	6,20.47	48.47
2010-2011	9,77.82	81.35
2009-2010	6,93.06	82.51

(iv) Saving occurred mainly under: Head **Total grant Actual** Excess (+) expenditure Saving (-) (₹ in lakh) 4216 Capital Outlay on Housing 01 Government Residential Buildings 106 General Pool Accommodation Plan STATE PLAN (ANNUAL PLAN & XII TH PLAN) 15. SP085 Construction of Boundary Wall, Office & Store Building of different 2,50.00 0.24 (-) 2,49.76 O 2,50.00 16. SP086 Construction of Boundary Wall, Administrative Building of WCD, WBCEF & Civil Defence Organisation (CV) 12,35.00 12,35.00 69.08 (-) 11,65.92 Reasons for saving in the above cases have not been intimated (July 2015). 4216 Capital Outlay on Housing 01 Government Residential Buildings 106 General Pool Accommodation Plan STATE PLAN (ANNUAL PLAN & XII TH PLAN) 17. SP072 Upgradation C.C.D.T.I. including Construction of Hostel Rescue Tower etc. [CV] 1,00.00 (-) 1,00.00 O 1,00.00

517

Reasons for non-utilisation of entire budgeted fund have not been intimated (July 2015).

Grant No. 61 CHIEF MINISTER'S OFFICE (All Voted)

Section and Major Head	Total gra		Actual expenditure in thousand)	Excess (+) Saving (-)
REVENUE - Major Head 2052 Secretariat-Genera	l Services			
Voted - Original Supplementary Amount surrendered during the year (31 March 2015)	3,23,29 40,78	3,64,07	2,57,85	(-) 1,06,22 Nil

Notes and Comments -

Revenue (Voted)

- (i) The grant closed with a saving of ₹ 1,06.22 lakh (29.18 per cent of total budget provision).
- (ii) In view of saving of ₹ 1,06.22 lakh in the grant, supplementary provision ₹ 40.78 lakh obtained in March 2015 proved to be totally unjustified.
- (iii) No portion of saving of ₹ 1,06.22 lakh was surrendered by the department during the year. Similar saving occurred in the grant during the last four years as under:

	Savir	ıg
Year	Amount	Percentage
	(₹ in lakh)	
2013-2014	43.26	14.27
2012-2013	28.85	10.58
2011-2012	19.27	9.64
2010-2011	28.46	15.03

(iv) Saving occurred mainly under:

Head	Total grant	Actual expenditure (₹ in lakh)	Excess (+) Saving (-)
2052 Secretariat-General Services		(\ III Iakii)	
00			
090 Secretariat Non Plan			

1. 032 Department of Chief Minister's Office [CH]

Augmentation of fund by supplementary provision in March 2015 was stated to be required for additional requirement of establishment charges. Reasons for final saving have not been intimated (July 2015).

Grant No. 62 NORTH BENGAL DEVELOPMENT (All Voted)

Section and Major Head	Total grant	Actual expenditure (₹ in thousand)	Excess (+) Saving (-)
REVENUE - Major Head 2052 Secretariat-General Services 2575 Other Special Areas Programs	nes		
Voted - Original 2,12,96,64 Supplementary Amount surrendered during the year (31 March 2015)	2,12,96,64	9,37,00	(-) 2,03,59,64 1,35,00,00

CAPITAL -

Major Head

4575 Capital Outlay on other Special Areas Programmes

Voted -

oteu -				
Original	2,40,00,00	3,35,00,00	2,72,15,48	(-) 62,84,52
Supplementary	95,00,00			
Amount surrendered du	ıring			63,51,20
the year (31 March 201	5)			

Notes and Comments -

Revenue (Voted)

- (i) The grant closed with a saving of $\stackrel{?}{\stackrel{\checkmark}}$ 2,03,59.64 lakh (95.60 per cent of the budget provision). Similar saving of $\stackrel{?}{\stackrel{\checkmark}}$ 39,61.37 lakh and $\stackrel{?}{\stackrel{\checkmark}}$ 1,77,54.28 lakh occurred in the grant during the year 2012-2013 and 2013-2014 respectively.
- (ii) Out of saving of $\stackrel{?}{\stackrel{?}{$\sim}}$ 2,03,59.64 lakh, an amount of $\stackrel{?}{\stackrel{?}{$\sim}}$ 1,35,00.00 lakh was surrendered by the department during the year.

(iii) Saving occurred mainly under:

	Head	Total grant	Actual expenditure (₹ in lakh)	Excess (+) Saving (-)
	2575	Other Special Areas Programmes		
	02	Backward Areas		
	101	Area Development		
	Plan	STATE PLAN (ANNUAL PLAN & XII TH PLAN)		
1.	SP034	Development of North Bengal		
		O 15,00.00 R (-) 15,00.00	••	••
		R (-) 15,00.00 J		
2.	SP035	Infrastructure Development in North Bengal by West Bengal Compensatory Entry Tax Fund (WBCETF) (WBETF) [NB]		
		O 60,00.00 R (-) 60,00.00	••	
		(-) 60,00.00		
		Special Component Plan for SC		
		STATE PLAN (ANNUAL PLAN & XII TH PLAN)		
3.	SP018	Development of North Bengal		
		O 35,00.00 R (-) 35,00.00		
4.	SP019	Infrastructure Development in North Bengal by West Bengal Compensatory Entry Tax Fund (WBCETF) (WBETF) [NB]		
		9,00.00	••	••
		R (-) 9,00.00 ∫		
	796	Tribal Areas Sub-Plan		
		STATE PLAN (ANNUAL PLAN & XII TH PLAN)		
5.	SP018	Development of North Bengal		
		O 10,00.00 R (-) 10,00.00		
6.	SP019	Infrastructure Development in North Bengal by West Bengal Compensatory Entry Tax Fund (WBCETF) (WBETF) [NB]		
		O 6,00.00 R (-) 6,00.00	••	••
		R (-) 6,00.00		
		No specific reasons for surrender of entire funds in the above case	es have been intimated	d (July 2015).

Head	I		Total grant	Actual expenditure (₹ in lakh)	Excess (+) Saving (-)
2575 02 797	Backward Area		es s And Deposit Account	(
			N & XII TH PLAN)		
7. SP001		,	ry Tax Fund (WBCETF) [N	B]	
	О	75,00.00	75,00.00	••	(-) 75,00.00
		n-utilisation of enti during 2013-2014	ire fund have not been intin	nated (July 2015). Simila	r saving occurred
		_	s partly counter-balanced by	excess mainly under:	
Head			Total grant	Actual expenditure (₹ in lakh)	Excess (+) Saving (-)
2052 00	Secretariat-G	eneral Services			
	Secretariat				
Non Plan 8. 033	North Bengal	Development Depa	rtment [NB]		
	O 2	2,96.64	2,96.64	9,37.00	+6,40.36
	Reasons for ex during 2013-20		n intimated (July 2015).	Similar excess occurred	in the sub-head
Capital(Vot	ted)				
	(i) The grant cl	osed with a saving	of ₹ 62,84.52 lakh (18.76 p	er cent of total budget pr	ovision).
	(ii) Out of total	saving of ₹ 62,84.	52 lakh, surrender of fund o	f ₹ 63,51.22 lakh proved	excessive.
	(iii) Saving occ	curred mainly under	r:		
Head			Total grant	Actual expenditure (₹ in lakh)	Excess (+) Saving (-)
4575	Capital Outla	y on other Special	Areas Programmes		
02	Backward Are	as			
101	Area Developr	nent			
Plan	STATE PLAN	N (ANNUAL PLA	N & XII TH PLAN)		
9. SP001		Development in No Entry Tax Fund (V	orth Bengal by West Bengal WBCETF)		
		0,00.00	39,61.29	39,61.29	••
),38.71			
Plan	STATE PLAN Infrastructure I Compensatory	Development in No Entry Tax Fund (V			
		2,38.53	6,61.47	6,61.47	••
	Creation of fu	and through supply	ementary provision in Ma	rah 2015 was stated to	he required for

Creation of fund through supplementary provision in March 2015 was stated to be required for infrastructure development in North Bengal Compensatory Entry Tax Fund and implementation of the schemes for development of North Bengal. Reasons for withdrawal of entire fund have not been intimated (July 2015).

Head	Others	Total grant	Actual expenditure (₹ in lakh)	Excess (+) Saving (-)
796	Tribal Areas Sub-Plan			
Plan	STATE PLAN (ANNUAL PLAN &	XII TH PLAN)		
11. SP023	Schemes for Development of North B	engal [NB]		
	O 15,00.00 R (-) 84.63	14,15.37	14,15.37	••
	No specific reasons for surrender of fintimated (July 2015).	und based on actual expen	diture in the above ca	ases have been
4575	Capital Outlay on other Special Are	as Programmes		
60	Others			
789	Special Component Plan for SC			
Plan	STATE PLAN (ANNUAL PLAN &	XII TH PLAN)		
12. SP004	Development of North Bengal			
	O 35,00.00 R (-) 9,32.77	25,67.23	11,67.23	(-) 14,00.00
796	Tribal Areas Sub-Plan			
	STATE PLAN (ANNUAL PLAN &			
13. SP022	Development of North Bengal (RIDF)		7.40.20	() 12 00 00
	O 30,00.00 R (-) 10,59.61	19,40.39	7,40.39	(-) 12,00.00
800	Other Expenditure			
Plan	STATE PLAN (ANNUAL PLAN &	XII TH PLAN)		
14. SP026	Development of North Bengal			
	O 35,00.00	16,26.65	2,26.65	(-) 14,00.00
	R (-) 18,73.35 No specific reasons for surrender of (July 2015).	funds and final saving in t	the above cases have	been intimated

(iv) Saving mentioned above was partly counter-balanced by excess as under:

Head		Total grant	Actual expenditure (₹ in lakh)	Excess (+) Saving (-)	
4575	Capital Outlay on other Special	Areas Programmes			
60	Others				
001	Direction and Administration				
Plan	STATE PLAN (ANNUAL PLAN	N & XII TH PLAN)			
15. SP001	Schemes for Development of Nor	th Bengal [NB]			
	O 1,15,00.00	1,34,32.34	1,74,99.49	+40,67.15	
	S 20,00.00 }				
	R (-) 67.66				

Augmentation of fund by supplementary provision in March 2015 was stated to be required for additional provision for implementation of schemes for development of North Bengal. Reasons for surrender of fund of $\stackrel{?}{\stackrel{\checkmark}}$ 67.66 lakh and final excess of $\stackrel{?}{\stackrel{\checkmark}}$ 40,67.15 lakh in the sub-head have not been specifically intimated (July 2015).

523

Grant No. 63 STATISTICS AND PROGRAMME IMPLEMENTATION (All Voted)

Section and Major Head	Total grant	Actual expenditure (₹ in thousand)	Excess (+) Saving (-)
REVENUE -		(*	
Major Head			
2401 Crop Husbandry			
3451 Secretariat-Economic Services			
3454 Census Surveys and Statistics			
Voted - Original 1,07,93,36 Supplementary 1,54,03	1,09,47,39	53,44,79	(-) 56,02,60
Amount surrendered during the year (31 March 2015)			Nil

CAPITAL -

Major Head

4059 Capital Outlay on Public Works

\mathbf{V}	n	te	d	_

Original	2,00,00	2,60,00	2,10,00	(-) 50,00
Supplementary	60,00			
Amount surrendered during				Nil
the year (31 March 2015)				

Notes and Comments -

Revenue (Voted)

- (i) In view of saving of ₹ 56,02.60 lakh (51.18 per cent of total budget provision), supplementary provision of ₹ 1,54.03 lakh proved to be unnecessary.
- (ii) No portion of substantial saving of ₹ 56,02.60 lakh was surrendered by the department during the year.
- (iii) Similar persistent saving was noticed in the grant during the last two years as under:

	Savin	g
Year	Amount (₹in lakh)	Percentage
2013-2014	64,43.95	48.49
2012-2013	74,02.36	65.06

Grant No. 63 STATISTICS AND PROGRAMME IMPLEMENTATION

(iv) Saving occurred mainly under:

Head		Total grant	Actual expenditure (₹ in lakh)	Excess (+) Saving (-)
2401	Crop Husbandry			
00				
111	Agricultural Economics and Statistic	es		
Non Plan				
1. 009	Crop Survey [SI] [SI]			
	O 18,98.24	18,98.27	14,67.71	(-) 4,30.56
	S 0.03			

Augmentation of fund by supplementary provision obtained in March 2015 was stated to be required for additional requirement of establishment charges. Reasons for final saving have not been intimated (July 2015).

3454 Census Surveys and Statistics

- 02 Surveys and Statistics
- 112 Economic Advice and Statistics

Plan STATE PLAN (ANNUAL PLAN & XII TH PLAN)

2. SP006 Rajiv Awas Yojana-Capacity Building /Preparatory Activities/IEC Activities (Central Share)

S 1,54.00 1,54.00 14.70 (-) 1,39.30

Creation of fund by supplementary provision in March 2015 was stated to be required for implementation of Rajiv Awas Yojana. Reasons for saving have not been intimated (July 2015).

Grant No. 63 STATISTICS AND PROGRAMME IMPLEMENTATION

Head			Total grant	Actual expenditure (₹ in lakh)	Excess (+) Saving (-)
3454	Census Su	rveys and Statistics			
02	Surveys ar	nd Statistics			
112	Economic	Advice and Statistics			
Plan	STATE PI	LAN (ANNUAL PLAN	& XII TH PLAN)		
3. SP005	Support fo	r Statistical Strengthening	g (Central Share) (OCASPS) [SI]	
	O	53,80.00	53,80.00		(-) 53,80.00
3454	Census Su	rveys and Statistics	budgeted fund have not been i	inimated (July 2013).	
02	Surveys at	nd Statistics			
800	Other Expo	enditure			
Non Plan	-				
4. 009		Applied Economics and S			
	0	25,06.41	25,06.41	16,44.14	(-) 8,62.27
	Reasons for	saving have not been int	imated (July 2015).		

Grant No. 63 STATISTICS AND PROGRAMME IMPLEMENTATION

(v) Saving mentioned above was partly counter-balanced by excess as under:

Head		1	Cotal grant	Actual expenditure (₹ in lakh)	Excess (+) Saving (-)	
3454	Census Surv	veys and Statistics				
02	Surveys and	! Statistics				
112	Economic A	dvice and Statistics				
Non Plan						
5. 003	Improvemen (13 F C) [SI]	t in Statistical System Und [[SI]	er 13th Finance Commission	on		
	O	3,80.00	3,80.00	5,45.03	+1,65.03	
	Reasons for final excess have not been intimated (July 2015).					
3454	Census Surv	veys and Statistics				

Plan CENTRAL SECTOR (NEW SCHEMES)

6. CN003 Conduct of 6th Economic Census [SI]

01 Census

800 Other Expenditure

.. 12,13.36 +12,13.36

Reasons for incurring expenditure without budget provision have not been intimated (July 2015).

Capital (Voted)

- (i) In view of saving of \ref{total} 50.00 lakh in the grant (19.23 per cent of total budget provision), supplementary provision of \ref{total} 60.00 lakh proved excessive.
- (ii) No portion of saving of ₹ 50.00 lakh was surrendered by the department during the year.

Grant No. 64 CHILD DEVELOPMENT (All Voted)

Section and Major Head	Total grant	Actual expenditure (₹ in thousand)	Excess (+) Saving (-)
REVENUE -			
Major Head 2235 Social Security and Welfare 2236 Nutrition 2251 Secretariat-Social Services			
Voted - Original 24,43,87,08 Supplementary 1,39,46,24 Amount surrendered during the year (31 March 2015)	25,83,33,32	22,77,35,79	(-) 3,05,97,53 Nil

CAPITAL -

Major Head

4235 Capital Outlay on Social Security and Welfare

T 7	- 4 -	.1
v	ote	a -

Original	86,74,00	1,18,31,80	99,88,52	(-) 18,43,28
Supplementary	31,57,80			.,,,,,
Amount surrendered during				Nil
the year (31 March 2015)				

Notes and Comments -

Revenue (Voted)

- (i) In view of overall saving of ₹ 3,05,97.53 lakh (11.84 per cent of total budget provision), supplementary provision of ₹ 1,39,46.24 lakh obtained in March 2015 proved to be unjustified.
- (ii) No portion of saving of $\ref{3}$,05,97.53 lakh was surrendered by the department during the year.
- (iii) Similar saving of $\ref{3}$,16,58.28 lakh (12.65 per cent of total budget provision) was noticed in the grant during 2013-2014.

(iv) Saving occurred mainly under:

Head		Total grant	Actual expenditure (₹ in lakh)	Excess (+) Saving (-)	
2235	Social Security and Welfare				
02	Social Welfare				
102	Child Welfare				
Plan	an STATE PLAN (ANNUAL PLAN & XII TH PLAN)				
1. SP033	Assistance for Continuation of ICDS Training Programme- anganwadi Workers (Central share)				
	S 11,81.00	11,81.00	4,32.09	(-) 7,48.91	

Creation of fund through supplementary provision obtained in March 2015 was stated to be required for Anganwadi Workers for continuation of ICDS Training Programme. Reasons for saving have not been intimated (July 2015).

2235 Social Security and Welfare

- 02 Social Welfare
- 102 Child Welfare

Plan STATE PLAN (ANNUAL PLAN & XII TH PLAN)

2. SP031 ICDS Programme [I.E.C] (Central Share)

S 3,00.00 3,00.00 91.75 (-) 2,08.25

Creation of fund through supplementary provision obtained in March 2015 was stated to be required for implementation of ICDS Schemes. Reasons for saving have not been intimated (July 2015).

2236 Nutrition

- 02 Distribution of Nutritious Food and Beverages
- 101 Special Nutrition programmes

Plan STATE PLAN (ANNUAL PLAN & XII TH PLAN)

3. SP009 Supplementary Nutrition Programme for Children and Expectant and Nursing Mothers [CW]

S 1,23,90.24 1,04,05.51 (-) 19,84.73

Creation of fund through supplementary provision obtained in March 2015 was stated to be required for providing fund under the sub-head. Reasons for saving have not been intimated (July 2015).

]	Head			Total grant	Actual expenditure (₹ in lakh)	Excess (+) Saving (-)
	2235	Social Sec	urity and Welfare			
	02	Social Wel	lfare			
	001	Direction a	and Administration			
Non	Plan					
4.	013	Directorate	e of Child Development	[CW]		
		O	3,34.80	3,34.80	••	(-) 3,34.80
	789	Special con	mponent plan for SC			
	Plan	STATE PI	LAN (ANNUAL PLAN	& XII TH PLAN)		
5.	SP052	Integrated (OCASPS)		neme (ICDS) (Central Share)		() 1 20 46 00
		O	1,29,46.08	1,29,46.08		(-) 1,29,46.08
	60	Other Soci	ial Security and Welfare	Programmes		
	800	Other Expe	enditure			
Non	Plan					
6.	005	Maintenan	ce of Homes and Buildi	ngs [CW]		
		O	1,98.00	1,98.00	••	(-) 1,98.00
	2251	1 Secretariat-Social Services				
	00					
	090	Secretariat				
Non	l Plan					
7.	003	Departmen	nt of Child Development	t [CW]		
		O	2,38.12	2,38.12	••	(-) 2,38.12

Reasons for non-utilisation of entire fund in the above cases have not been intimated (July 2015). Similar non-utilisation of entire fund occurred in the sub-head at Sl. No. 4 and 6 during 2013-2014.

	Head	Total grant	Actual expenditure (₹ in lakh)	Excess (+) Saving (-)	
	2235	Social Security and Welfare			
	02	Social Welfare			
	101	Welfare of Handicapped			
	Plan	STATE PLAN (ANNUAL PLAN & XII TH PLAN)			
8.	SP020	Scholarship to Handicapped Child Students [CW]			
		O 1,14.70 1,14.70	5.71	(-) 1,08.99	
9.	SP023	Assistance to Physically Handicapped Children in all Districts (Disability Pensions) [CW]			
		O 2,58.30 2,58.30	0.17	(-) 2,58.13	
	102	Child Welfare			
	Plan	STATE PLAN (ANNUAL PLAN & XII TH PLAN)			
10.	SP006	Grants-in-aid to Voluntary Organisations for Welfare of Children in need of Care and Protection [CW]			
		O 6,56.60 6,56.60	5,38.66	(-) 1,17.94	
11.	SP020	Establishment of I.C.D.S. Project [CW]			
		O 2,99,21.50 2,99,21.50	2,12,78.02	(-) 86,43.48	
12.	SP021	Administrative cost of I.C.D.S. Project [General] (State Share) [CW]			
	GD004	O 1,64,34.00 1,64,34.00	75,69.58	(-) 88,64.42	
13.	SP024	West Bengal Commission for Protection of Child Rights [CW]			
		O 3,19.00 3,19.00	79.32	(-) 2,39.68	
	789	Special component plan for SC			
	Plan	n STATE PLAN (ANNUAL PLAN & XII TH PLAN)			
14.	SP016	Establishment of I.C.D.S. Project(State Share) [CW]			
		O 1,05,28.50 1,05,28.50	76,76.17	(-) 28,52.33	
15.	SP046	Assistance to Physically Handicapped Children in all Districts (Disability Pensions) [CW]			
		O 88.60 88.60	0.24	(-) 88.36	
16.	SP049	Integrated Child Development Services (ICDS) (Central Share) (OCASPS) [CW]			
		O 6,00,00.00 6,00,00.00	12,32.06	(-) 5,87,67.94	
17.	Plan	Tribal Areas Sub-Plan STATE PLAN (ANNUAL PLAN & XII TH PLAN) Integrated Child Development Scheme [ICDS] (Central Share) (OCASPS) [CW] O 1,41,00.00 1,41,00.00	8,01.87	(-) 1,32,98.13	
		Other Expenditure STATE PLAN (ANNUAL PLAN & XII TH PLAN)			
18.	SP011	Awareness Generating Programmes against Social Evils [CW]			
		O 4,10.20 4,10.20	2,89.38	(-) 1,20.82	

Н	ead	Total grant		Actual expenditure (₹ in lakh)	Excess (+) Saving (-)	
2	2236	Nutrition				
	02	Distributio	on of Nutritious Food	and Beverages		
	101	Special Nu	itrition programmes			
1	Plan	STATE PI	LAN (ANNUAL PL	AN & XII TH PLAN)		
19. SI	P007	Grants to F RIDF(RID		of Anganwadi Centres under		
		O	35,00.00	35,00.00	42.40	(-) 34,57.60
	789	Special Co	omponent Plan for SO	C		
1	Plan	STATE PI	LAN (ANNUAL PL	AN & XII TH PLAN)		
20. SI	P005	Grants to F [CW]	PRIs for construction	of Anganwadi Centres under R	IDF	
		O	12,00.00	12,00.00	14.54	(-) 11,85.46
	796	Tribal Area	as Sub-Plan			
]	Plan	STATE PI	LAN (ANNUAL PL	AN & XII TH PLAN)		
21. SI	P005	Grants to F [CW]	PRIs for construction	of Anganwadi Centres under R	IDF	
		O	3,00.00	3,00.00	3.63	(-) 2,96.37
		Reasons for	saving in the above	cases have not been intimated (.	July 2015).	
		(v) Saving	mentioned above was	s partly counter-balanced by exc	cess mainly under:	
Н	ead			Total grant	Actual expenditure (₹ in lakh)	Excess (+) Saving (-)
2	2235	Social Sec	urity and Welfare			
	02	Social Wel	lfare			
	102	Child Welf	fare			
Non 1	Plan					
22.	001	Govt. of In	ndia's Crash Programi	me of Nutrition for Children [C	W]	
		O	75,77.42	75,77.42	1,37,73.26	+61,95.84
23.	003	Family and	d Child Welfare Proje	ects [CW]		
		O	12,29.60	12,29.60	15,65.03	+3,35.43
			`	AN & XII TH PLAN)		
24. SI	P026	(OCASPS)) [CW]	Scheme [ICDS] (Central Share)		
_	DO = -		3,29,53.92	3,29,53.92	7,47,28.72	+4,17,74.80
25. SI	0.00	Intograted	Libild Drotootion Cab	ama a III 'III' I (I 'amtra Chara)		
	FU29	(OCASPS)		eme [ICPS] (Central Share) 10,00.00	20,74.04	+10,74.04

	Head		Total grant		Actual expenditure (₹ in lakh)	Excess (+) Saving (-)		
	106	Correctiona	al Services		(
	Plan	STATE PI	STATE PLAN (ANNUAL PLAN & XII TH PLAN)					
26.	SP003	Integrated	Integrated Child Protection scheme (State Share) [CW]					
		O	4,10.20	4,10.20	6,69.02	+2,58.82		
	796	Tribal Area	as Sub-Plan					
	Plan	STATE PI	LAN (ANNUAL P	PLAN & XII TH PLAN)				
27.	SP021	Establishm	nent of I.C.D.S. Pro	oject (State Share) [CW]				
		O	29,40.00	29,40.00	44,55.50	+15,15.50		
	2236	Nutrition						
	02	Distributio	on of Nutritious Foo	od and Beverages				
	101	Special Nu	itrition programme	S				
No	n Plan							
28.	005		to Destitute Childs Programme [CW]	ren of Govt. Homes under Special				
		0	44.00	44.00	13,23.22	+12,79.22		
29.		Supplemen	,	PLAN & XII TH PLAN) gramme for Children and Expectant				
		0	2,69,59.00	2,69,59.00	5,62,41.85	+2,92,82.85		
	789	Special Co	omponent Plan for	SC				
	Plan	STATE PI	LAN (ANNUAL P	PLAN & XII TH PLAN)				
30.	SP002	Supplement and Nursin	ntary Nutrition Prog ng Mothers (State S	gramme for Children and Expectant Chare) [CW]				
		0	1,41,16.00	1,41,16.00	1,42,90.38	+1,74.38		
	796	Tribal Area	as Sub-Plan					
	Plan	STATE PI	LAN (ANNUAL P	PLAN & XII TH PLAN)				
31.	SP002	Supplement and Nursin	ntary Nutrition Prog ng Mothers (State S	gramme for Children and Expectant hare) [CW]				
		О	25,10.00	25,10.00	42,52.32	+17,42.32		

Reasons for excess in the above cases have not been intimated (July 2015). Similar excess occurred in the sub-heads at Sl. Nos. 23 & 29 during 2013-2014.

Head	Total grant	Actual expenditure (₹ in lakh)	Excess (+) Saving (-)
2235	Social Security and Welfare		
02	Social Welfare		
102	Child Welfare		
Plan	STATE PLAN (ANNUAL PLAN & XII TH PLAN)		
32. SP030	Rajiv Gandhi Scheme for Employment of Adolescent Girls (RGSEAG) (SABLA) (Central Share) (OCASPS) [SW]		
		3,26.26	+3,26.26
2236	Nutrition		
02	Distribution of Nutritious Food and Beverages		
101	Special Nutrition programmes		
Plan	CENTRALLY SPONSORED (NEW SCHEMES)		
33. CS001	Supplementary Nutrition Programme for Children and Expectanged Nutring Mother [CW]	nt	

Reasons for incurring expenditure without budget provision in the above cases have not been intimated (July 2015).

13,32.91 +13,32.91

Capital (Voted)

and Nursing Mother [CW]

(i) Out of total saving of ₹ 18,43.28 lakh (15.58 per cent of the total budget provision) in the grant, the department surrendered nothing during the year.

(ii) Saving occurred mainly under:

	Head			Total grant	Actual expenditure (₹ in lakh)	Excess (+) Saving (-)	
	4235	Capital Out	tlay on Social Security	and Welfare			
	60	Other Socia	l Security and Welfare F	Programmes			
	800	Other Exper	nditure				
	Plan	STATE PLAN (ANNUAL PLAN & XII TH PLAN)					
34.	SP005	Construction of Office buildings of ICDS projects (central Share)					
		S	1,00.00	1,00.00		(-) 1,00.00	
		for construct		tary provision obtained in Ma under APIP of ICDS Scheme July 2015).			
	4235	Capital Out	tlay on Social Security	and Welfare			
	02	Social Welfa					
		Child Welfa					
			AN (ANNUAL PLAN 6	& XII TH PLAN)			
35.		Construction	•	under the recommendation of			
		O	75,00.00	75,00.00	67,10.38	(-) 7,89.62	
	60	Other Social	l Security and Welfare F	Programmes			
	789	Special Com	nponent Plan for SC				
	Plan	STATE PL	AN (ANNUAL PLAN	& XII TH PLAN)			
36.	SP004	Special Repa	air & Renovation of Gov	vt. Homes & Buildings [CW]			
		О	2,81.80	2,81.80	3.02	(-) 2,78.78	
	800	Other Exper	nditure				
	Plan	STATE PL	AN (ANNUAL PLAN	& XII TH PLAN)			
37.	SP004	Special Repa	air & Renovation of Gov	vt. Homes & Buildings [CW]			
		O	8,21.80	8,21.80	1,45.64	(-) 6,76.16	

Reasons for saving in the above cases have not been intimated (July 2015).

(iii) Excess occurred mainly under:

Head	Total grant	Actual expenditure (₹ in lakh)	Excess (+) Saving (-)
4235	Capital Outlay on Social Security and Welfare		
02	Social Welfare		
102	Child Welfare		
Plan	STATE PLAN (ANNUAL PLAN & XII TH PLAN)		

38. SP006 Construction / Up-gradation of AWC buildings under APIP on ICDS Scheme (State Share)

S 4,02.80 4,02.80 5,40.25 +1,37.45

Creation of fund through supplementary provision in March 2015 was stated to be required for construction and up-gradation of various AWC buildings under APIP on ICDS Scheme. Reasons for excess have not been intimated (July 2015).

536

Grant No. 65 TRIBAL DEVELOPMENT (All Voted)

Section and Major Head		Total grant	Actual expenditure	Excess (+) Saving (-)
			(₹ in thousand)	Saving (-)
REVENUE -				
Major Head				
Welfare of Scheduled Castes, Scheduled Tribes, Other Backward Classes and Minorities				
2251 Secretariat-Soc				
Voted -)			
Original	4,37,76,32 1,50,75,10	5,88,51,42	4,82,67,25	(-) 1,05,84,17
Supplementary				
Amount surrendered duri the year (31 March 2015)	· ·			95,37,90
the year (31 March 2013)	1			

CAPITAL -

Major Head

4225 Capital Outlay on Welfare of Scheduled Castes, Scheduled Tribes, Other Backward **Classes and Minorities**

V	0	te	d	_
---	---	----	---	---

oted -)			
Original	58,75,00	58,75,00	11,95,79	(-) 46,79,21
Supplementary	 J			
Amount surrendered during				47,30,98
the year (31 March 2015)				, ,

Notes and Comments -

Revenue (Voted)

- (i) In view of saving of ₹ 1,05,84.17 lakh (17.98 per cent of total provision) in the grant, supplementary provision of ₹ 1,50,75.10 lakh proved excessive.
- (ii) Out of total saving of ₹ 1,05,84.17 lakh in the grant the department surrendered ₹ 95,37.90 lakh (90.11 per cent of saving) during the year.

(iii) Saving occurred mainly under :

Total grant

Actual

Excess (+)

expenditure

Saving (-)

(₹ in lakh)

2225 Welfare of Scheduled Castes, Scheduled Tribes, Other Backward Classes and Minorities

- 02 Welfare of Scheduled Tribes
- 796 Tribal Areas Sub-Plan

Head

Plan STATE PLAN (ANNUAL PLAN & XII TH PLAN)

1. SP078 Grants to Tamang Development and Cultural Board

S 15,00.00 15,00.00 10,00.00 (-) 5,00.00

Creation of fund through supplementary provision in March 2015 was stated to be required for providing provisions on Grant to Tamang Development and Cultural Board. Reasons for saving have not been intimated (July 2015).

2225 Welfare of Scheduled Castes, Scheduled Tribes, Other Backward Classes and Minorities

- 02 Welfare of Scheduled Tribes
- 277 Education

Non Plan

2. 011 Block Grants and Examination Fees [TW]

O 4,37.50 R (-) 81.50

3,56.00

(-) 3,56.00

No specific reasons for reduction of fund by way of re-appropriation / surrender and non-utilisation of the rest fund have been intimated (July 2015).

2225 Welfare of Scheduled Castes, Scheduled Tribes, Other Backward Classes and Minorities

- 02 Welfare of Scheduled Tribes
- 277 Education

Non Plan

3. 015 Payment of maintenance charges to the students belonging to families having income not exceeding ₹ 36000/- p.a-Maintenance of hostels and School Buildings [TW]

O 10,50.00 R (-) 10,50.00

	Head			Total grant	Actual expenditure	Excess (+) Saving (-)
	796	Tribal Areas	Sub-Plan		(₹ in lakh)	
N	on Plar					
4.	019	Education Pa	ayment of Compulsory Cl	harges [TW]		
		О	1,13.30	••	••	••
		R (-)	1,13.30) 1,13.30			
	Plan	STATE PLA	AN (ANNUAL PLAN &	XII TH PLAN)		
5.			Govt. Hostels for Boys (St	· · · · · · · · · · · · · · · · · · ·		
		О	4,00.00	••	••	••
		R (-)	4,00.00) 4,00.00			
			-			
6	SP067	Roads Bride	ges & Culverts [TW]			
0.	51 007					
		R (-	4,00.00		••	••
			, , <u>,</u>			
	80	General				
	800	Other Expen	diture			
			AN (ANNUAL PLAN &			
7.	SP028	and XII [TV	V]	stellers reading in classes XI		
		O	1,36.00 1,36.00	••	••	••
		R (-)	1,36.00			
		No specific r	reasons for withdrawal of	entire fund in the above case	s have been intimated	(July 2015).
			Scheduled Castes, Sched Classes and Minorities	uled Tribes, Other		
	02	Welfare of So	cheduled Tribes			
	796	Tribal Areas	Sub-Plan			
8.			AN (ANNUAL PLAN & and examination Fees [7]	· · · · · · · · · · · · · · · · · · ·		
		O	9,00.00	9,00.00	••	(-) 9,00.00
9.	SP057		Maintenance Charges to t aving income <₹ 36000/-			
		O	12,00.00	12,00.00	••	(-) 12,00.00
10.	SP061	Payment of	compulsory charges [TW]		
		O	2,50.00	2,50.00	••	(-) 2,50.00

Reasons for non-utilisation of entire budgeted funds in the above cases have not been intimated (July 2015).

Head	Tot	al grant	Actual expenditure (₹ in lakh)	Excess (+) Saving (-)	
2225	Welfare of Scheduled Castes, Scheduled Backward Classes and Minorities	Tribes, Other			
02	Welfare of Scheduled Tribes				
277	Education				
Non Plan					
11. 013	Hostel Charges [TW]				
	O 12,56.25 R (-) 3,14.06	9,42.19	7,07.43	(-) 2,34.76	
12. 014	Scholarships to student reading in post sec	condary stage etc[TW]			
	O 8,50.00 R (-) 5,69.50	2,80.50	2,80.44	(-) 0.06	
Plan	STATE PLAN (ANNUAL PLAN & XII	TH PLAN)			
	Sikhshashree for ST students S	27,43.74	20,29.20	(-) 7,14.54	
796 Tribal Areas Sub-Plan Plan STATE PLAN (ANNUAL PLAN & XII TH PLAN)					
14. SP066	Tribal Research & Training [TW]				
	O 1,20.00 R (-) 1,16.80	3.20	2.40	(-) 0.80	

Head		Total grant	Actual expenditure (₹ in lakh)	Excess (+) Saving (-)
15. SP068	Promotion of Tribal Literacy & Cultu	ıral activities [TW]		
	O 26,00.00 R (-) 4,35.36	21,64.64	1,61.63	(-) 20,03.01
16. SP070	Infrastructure Development Program	me [TW]		
	O 8,00.00 R (-) 3,50.59	4,49.41	4,61.72	+12.31
17. SP074	Stipend for Tribal Boys and Girls for level as feeder to Eklabya Model Prin	Quality Education at Priman	у	
	O 4,00.00 R (-) 1,04.61	2,95.39	2,46.81	(-) 48.58
80	General			
001	Direction and Administration			
Non Plan				
18. 003	Headquarters Establishment [TW]			
	O 1,97.54 R (-) 1,88.51	9.03	4.84	(-) 4.19
19. 004	District Organisation [TW]			
	O 14,19.79 R (-) 14,03.58	16.21	11.61	(-) 4.60
800	Other Expenditure			
Plan	STATE PLAN (ANNUAL PLAN &	x XII TH PLAN)		
20. SP021	Maintenance of Govt managed Hoste	els [TW]		
	O 1,50.00 R (-) 1,09.41	40.59	23.64	(-) 16.95
21. SP025	Additional Financial Assistance to Po	ost Matric Hostellers [TW]		
	O 12,80.00 R (-) 3,20.00	9,60.00	9,05.78	(-) 54.22

Head		Total grant	Actual expenditure (₹ in lakh)	Excess (+) Saving (-)
2251	Secretariat-Social Serv	vices		
00				
090	Secretariat			
Non Plan				
22. 023	Department of Tribal D			
	O 2,29.25 R (-) 3.74	2,25.51	39.80	(-) 1,85.71
	R $(-) 3.74 \int$			
		f funds through re-appropriation easons for final saving/excess h		
2225	Welfare of Scheduled	Castes, Scheduled Tribes, Oth	er	

Backward Classes and Minorities

02 Welfare of Scheduled Tribes

796 Tribal Areas Sub-Plan

Plan STATE PLAN (ANNUAL PLAN & XII TH PLAN)

23. SP056 Hostel Charges [TW]

Ο 22,00.00 22,00.00 19,16.96 (-) 2,83.04

Reasons for saving have not been intimated (July 2015).

(iv) Saving mentioned above was partly counter-balanced by excess as under:

Actual Excess (+) **Total grant** expenditure Saving (-) Head (₹ in lakh) 2225 Welfare of Scheduled Castes, Scheduled Tribes, Other **Backward Classes and Minorities** 02 Welfare of Scheduled Tribes 796 Tribal Areas Sub-Plan Plan STATE PLAN (ANNUAL PLAN & XII TH PLAN) 24. SP077 Distribution of Bi-cycles to Tribal Girl Students S 26,29.28 23,70.72 (-) 2,58.56 R

Creation of fund by supplementary provision in March 2015 was stated to be required for distribution of Bi-Cycles to be Tribal Girls Students. Further enhancement of fund by way of re-appropriation was stated to be required for distribution of bicycles among S.T Girls in the Alipurduar District. Reasons for final saving have not been intimated (July 2015).

2225 Welfare of Scheduled Castes, Scheduled Tribes, Other Backward Classes and Minorities

02 Welfare of Scheduled Tribes

796 Tribal Areas Sub-Plan

Plan STATE PLAN (ANNUAL PLAN & XII TH PLAN)

25. SP072 Provision against SCA for TSP (Central Share) (TSP) [TW]

O 45,12.00 S 50,94.86 65,27.36 +14,32.50

Enhancement of fund by supplementary provision in March 2015 was stated to be required for additional provisions required for Special Central Assistance (SCA) under Tribal Sub Plan (TSP). Reasons for final excess have not been intimated (July 2015).

Head			Total grant	Actual expenditure (₹ in lakh)	Excess (+) Saving (-)
2225		f Scheduled Caste Classes and Mine	s, Scheduled Tribes, Other orities		
02	Welfare of	Scheduled Tribes			
796	Tribal Area	as Sub-Plan			
Plan	STATE PI	LAN (ANNUAL P	PLAN & XII TH PLAN)		
26. SP071		against Grants-in-Ans (Central Share)	Aid received under Art 275(1) of the (A2751) [TW]		
	O	40,00.00	68,15.86	72,73.00	+4,57.14
	S	28,15.88			
	R	(-) 0.02			
	providing a withdrawal	additional Central	pplementary provision in March 2 Fund received under Article 275 (lakh by way of surrender / re-app	(I) of the Constitut	ion. Reasons for

2225 Welfare of Scheduled Castes, Scheduled Tribes, Other **Backward Classes and Minorities**

02 Welfare of Scheduled Tribes

796 Tribal Areas Sub-Plan

Plan STATE PLAN (ANNUAL PLAN & XII TH PLAN)

27. SP073 Old Age Pension to Scheduled Tribes [TW]

Ο	1,11,88.00	1,16,56.00	1,47,36.99	+30,80.99
S	26,65.00			
R	(-) 21,97.00			

Enhancement of fund by supplementary provision in March 2015 was stated to be required for providing additional provisions for payment of Old Age pension to Scheduled Tribes. Reasons for reduction of fund by way of surrender / re-appropriation and final excess have not been specifically intimated (July 2015).

Head			Total grant	Actual expenditure (₹ in lakh)	Excess (+) Saving (-)	
2225	Welfare of Scheduled Castes, Scheduled Tribes, Other Backward Classes and Minorities					
02	Welfare of	Scheduled Tribes				
277	Education					
		cheme for education of	AN & XII TH PLAN) of students (Central share) 18,93.40	26,12.32	+7,18.92	

Reasons for excess have not been intimated (July 2015).

2225 Welfare of Scheduled Castes, Scheduled Tribes, Other Backward Classes and Minorities

- 02 Welfare of Scheduled Tribes
- 796 Tribal Areas Sub-Plan

Plan CENTRAL SECTOR (NEW SCHEMES)

29. CN005 Institutional Support for Marketing and Development of Tribal Products / Produce

·· 3,56.00 +3,56.00

Reasons for incurring expenditure without budget provision have not been intimated (July 2015).

Capital (Voted)

- (i) The grant closed with a substantial saving of ₹ 46,79.21 lakh (79.65 per cent of budget provision).
- (ii) Surrender of fund of ₹ 47,30.98 lakh by the department was more than actual saving of ₹ 46,79.21 lakh.

(iii) Saving occurred mainly under:

Head	Total grant	Actual expenditure (₹ in lakh)	Excess (+) Saving (-)				
4225	Capital Outlay on Welfare of Scheduled Castes, Scheduled Tribes, Other Backward Classes and Minorities						
02	Welfare of Scheduled Tribes						
796	Tribal Area Sub-Plan						
	STATE PLAN (ANNUAL PLAN & XII TH PLAN) Construction, Maintenance and Improvement of Ashram Hostels and establishment of Ashram type school [TW]						
	O 2,34.00						
	O 2,34.00 R (-) 1,22.74	1,09.24	(-) 2.03				
	No specific reasons for reduction of fund by way of re-appropriate been intimated (July 2015).	ation / surrender and	final saving have				
4225	25 Capital Outlay on Welfare of Scheduled Castes, Scheduled Tribes, Other Backward Classes and Minorities						
02	Welfare of Scheduled Tribes						
190	Investments in Public Sector and Other Undertakings						
Plan 31. SP008	STATE PLAN (ANNUAL PLAN & XII TH PLAN) Share Capital contribution to the West Bengal Scheduled Tribes Development and Finance Corporation [TW]						
	O 3,00.00						
	$ \begin{array}{ccc} O & & 3,00.00 \\ R & & (-)3,00.00 \end{array} $	••	•				
	Tribal Area Sub-Plan						
	STATE PLAN (ANNUAL PLAN & XII TH PLAN) Provision against Create in Aid received under Art 275(1) of						
32. SP005	Provision against Grants-in-Aid received under Art. 275(1) of constitution [TW]						
	O 21,04.00 \						
	$ \begin{array}{ccc} O & & 21,04.00 \\ R & & (-) 21,04.00 \end{array} $	••	••				
33. SP007	Provision against SCA for TSP [TW]						
	O 15,12.00 \	••	••				
	$ \begin{array}{ccc} O & & 15,12.00 \\ R & & (-) & 15,12.00 \end{array} $						
	No specific reasons for withdrawal of entire fund by way of re-appropriation in the above cases have been intimated (July 2015).						

546

Head	Total	0	Actual expenditure (₹ in lakh)	Excess (+) Saving (-)
4225	Capital Outlay on Welfare of Scheduled Carribes, Other Backward Classes and Mino			
02	Welfare of Scheduled Tribes			
190	Investments in Public Sector and Other Unde			
Plan	STATE PLAN (ANNUAL PLAN & XII TH	I PLAN)		
34. SP009	Construction of Pandit Raghuneth Murmu Re Buildings and Hostels [TW]	sidential School		
	O 13,30.00 R (-) 5,67.24	7,62.76	7,62.76	••

Reasons for reduction of fund by way of re-appropriation / surrendered based on actual expenditure have not been specifically intimated (July 2015).

547

	Number and name of grant or appropriation	Budget Estimates	Actuals	Actuals compared with budget estimates More (+)/ Less (-)
		(₹	in thousand)	
1	LEGISLATIVE ASSEMBLY SECRETARIAT			
	Revenue			
	Voted		54,46	+ 54,46
2	GOVERNOR'S SECRETARIAT			
	Revenue			
	Charged	18	1,18	+ 1,00
3	COUNCIL OF MINISTERS			
	Revenue			
	Voted	33,48	21,46	(-) 12,02
4	AGRICULTURAL MARKETING			
	Revenue			
	Voted	5,86	9,30	+ 3,44
5	AGRICULTURE			
	Revenue			
	Voted	61,73	36,50	(-) 25,23
6	ANIMAL RESOURCES DEVELOPMENT			
	Revenue			
	Voted	5,92,96	2,15,89	(-) 3,77,07
7	BACKWARD CLASSES WELFARE			
	Revenue			
	Voted	45,76	11,18,38	+ 10,72,62
8	CO-OPERATION			
	Revenue			
	Voted	4,53	22,13	+ 17,60
	Capital			
	Voted		1,72,17	+ 1,72,17

	Number and name of grant or appropriation	Budget Estimates	Actuals	Actuals compared with budget estimates More (+)/ Less (-)
		(₹	in thousand)	
9	COMMERCE AND INDUSTRIES			
	Revenue			
	Voted	1,00,16,56	84,41,71	(-) 15,74,85
10	CONSUMER AFFAIRS			
	Revenue			
	Voted	1,56	5,68	+ 4,12
11	MICRO & SMALL SCALE ENTERPRIS	ES AND TEXTILES		
	Revenue			
	Voted	1,26,25,36	33,96,09	(-) 92,29,27
12	PLANNING			
	Revenue			
	Voted	62,82	3,69	(-) 59,13
13	HIGHER EDUCATION			
	Revenue			
	Voted	1,24,50	7,94,86	+ 6,70,36
14	MASS EDUCATION EXTENSION AND	LIBRARY SERVICES		
	Revenue			
	Voted	14,53	24,65	+ 10,12
15	SCHOOL EDUCATION			
	Revenue			
	Voted	7,86,10,82	3,61,98,52	(-) 4,24,12,30
16	ENVIRONMENT			
	Revenue			
	Voted	45	7	(-) 38
17	EXCISE			
	Revenue			
	Voted	9,63	12,66	+ 3,03

Actuals compared

	Number and name of grant or appropriation	Budget Estimates	Actuals	with budget estimates More (+)/ Less (-)
		(₹	in thousand)	
18	FINANCE			
	Revenue			
	Voted	18,28,98	29,81,44	+ 11,52,46
	Charged		61,89	+ 61,89
19	FIRE & EMERGENCY SERVICES			
	Revenue	7.70		() -
	Voted	7,70	5,56	(-) 2,14
20	FISHERIES			
	Revenue			
	Voted	16,53	1,01	(-) 15,52
21	FOOD AND SUPPLIES			
	Revenue			
	Voted	30,98	11,49	(-) 19,49
	Capital			
	Voted		31,68	+ 31,68
22	FOOD PROCESSING INDUSTRIES AND Revenue			
	Voted	58	3,11	+ 2,53
23	FOREST			
	Revenue			
	Voted	12,92	20,19	+ 7,27
24	HEALTH AND FAMILY WELFARE			
	Revenue Voted	9,42,82	6,91,57	(-) 2,51,25
	Capital Voted		8	+ 8
25	PUBLIC WORKS			
	Revenue			
	Voted	3,55,30,57	3,19,50,04	(-) 35,80,53
	Capital			
	Voted	10,22,33,00	8,88,22,00	(-) 1,34,11,00

	Number and name of grant or appropriation	Budget Estimates	Actuals	Actuals compared with budget estimates More (+)/ Less (-)
		(₹	in thousand)	
26	HILL AFFAIRS			
	Revenue			
	Voted	1	5	+ 4
27	НОМЕ			
	Revenue			
	Voted	4,78,76	23,18,69	+ 18,39,93
	Capital			
	Voted		27,91	+ 27,91
28	HOUSING			
	Revenue			
	Voted	9,96	6,37	(-) 3,59
	Capital			
	Voted	2,39	1,13,02	+ 1,10,63
29	INDUSTRIAL RECONSTRUCTION			
	Revenue Voted		8	+ 8
30	INFORMATION AND CULTURAL AFFAIRS			
	Revenue			
	Voted	4,33	15,48	+ 11,15
31	INFORMATION TECHNOLOGY			
	Revenue			
	Voted	30	19	(-) 11
	Capital			
	Voted		9,77	+ 9,77
32	IRRIGATION AND WATERWAYS			
	Revenue			
	Voted	24,00,08	27,91,98	+ 3,91,90
33	CORRECTIONAL ADMINISTRATION			
	Revenue	11,15	12,12	+ 97
	Voted	11,13	12,12	T 91

	Number and name of grant or appropriation	Budget Estimates	Actuals	Actuals compared with budget estimates More (+)/ Less (-)
		(₹	in thousand)	
34	JUDICIAL			
	Revenue			
	Voted	97,44	46,05	(-) 51,39
	<i>Charged</i> Capital		12,49	+ 12,49
	Voted		2,77	+ 2,77
35	LABOUR			
	Revenue			
	Voted	60,40	67,11	+ 6,71
36	LAND AND LAND REFORMS			
	Revenue			
	Voted	1,00,69	3,45,10	+ 2,44,41
	Charged Capital		5,41	+ 5,41
	Voted		7,00	+ 7,00
37	LAW			
	Revenue			
	Voted	3	11,63	+ 11,60
38	MINORITY AFFAIRS AND MADRASAH EDUC		,	,
30	Revenue	CATION		
	Voted	25,82	8,03	() 17.70
	Capital	23,82	8,03	(-) 17,79
	Voted		1,55	+ 1,55
39	MUNICIPAL AFFAIRS		1,33	1,33
39				
	Revenue			
	Voted	5	63,29	+ 63,24
40	PANCHAYAT AND RURAL DEVELOPMENT			
	Revenue			
	Voted	1,51,46,06	4,93,47	(-) 1,46,52,59
41	PARLIAMENTARY AFFAIRS			
	Revenue			
	Voted	40	36,60	+ 36,20
42	PERSONNEL AND ADMINISTRATIVE REFOR	RMS		
	Revenue			
	Voted	1,82	3,64	+ 1,82
	Charged		1,01	+ 1,01

	Number and name of grant or appropriation	Budget Estimates	Actuals	Actuals compared with budget estimates More (+)/ Less (-)
		(₹	in thousand)	
43	POWER AND NON-CONVENTIONAL ENERG	GY SOURCES		
	Revenue			
	Voted	55	16	(-) 39
44	PUBLIC ENTERPRISES Revenue			
	Voted	25	34	+ 9
45	PUBLIC HEALTH ENGINEERING			
	Revenue			
	Voted	52,68	12,43	(-) 40,25
46	REFUGEE RELIEF AND REHABILITATION			
	Revenue			
	Voted		5,89	+ 5,89
	Capital			
	Voted		3,08	+ 3,08
47	DISASTER MANAGEMENT			
	Revenue			
	Voted	3,76,05,57	3,22,62,81	(-) 53,42,76
48	SCIENCE AND TECHNOLOGY			
	Revenue			
	Voted	35	4,14	+ 3,79
49	SPORTS AND YOUTH SERVICES			
	Revenue			
	Voted	5,45	3,46,84	+ 3,41,39
50	SUNDERBAN AFFAIRS			
	Revenue			
	Voted	1,05,94	23,85	(-) 82,09
51	TECHNICAL EDUCATION AND TRAINING			
	Revenue			
	Voted	15,05	1,45,85	+ 1,30,80

	Number and name of grant or appropriation	e Summary Appropriation Acc Budget Estimates	Actuals	Actuals compared with budget estimates More (+)/ Less (-)		
		(₹	in thousand)			
52	TOURISM					
	Revenue					
	Voted	1,05	2,52	+ 1,47		
	Capital Voted	43,00,00	47,12,42	+ 4,12,42		
53	TRANSPORT					
	Revenue					
	Voted	25,05,43	98,32,01	+ 73,26,58		
	Capital	58,76,92	10	(-) 58,76,82		
	Voted	36,70,92	10	(-) 38,70,82		
54	URBAN DEVELOPMENT					
	Revenue					
	Voted	90	1,74,17	+ 1,73,27		
	Capital Voted	2,50,00,00	2,32,35,67	(-) 17,64,33		
55	WATER RESOURCES INVESTIGATION AND DEVELOPMENT					
	Revenue					
	Voted	59,78	54,87	(-) 4,91		
	Capital					
	Voted		10	+ 10		
56	WOMEN DEVELOPMENT AND SOCI	AL WELFARE				
	Revenue					
	Voted	3,31,36	6,12,53	+ 2,81,17		
57	BIO-TECHNOLOGY Revenue					
	Voted		8,64	+ 8,64		
			0,04	' 0,04		
58	PASCHIMANCHAL UNNAYAN AFFAI	IRS				
	Revenue					
	Voted	32,69	6,43,09	+ 6,10,40		
59	SELF-HELP GROUPS & SELF-EMPLO	DYMENT				
	Revenue Voted	46	2,76	+ 2,30		
60	CIVIL DEFENCE					
	Revenue					
	Voted	48,80	1,37,58	+ 88,78		
	Capital					
	Voted		37	+ 37		

Number and name of grant or appropriation	Budget Estimates	Actuals	Actuals compared with budget estimates More (+)/ Less (-)
	(₹	in thousand)	
61 CHIEF MINISTER'S OFFICE			
Revenue			
Voted	47	83	+ 36
62 NORTH BENGAL DEVELOPMENT			
Revenue			
Voted	75,00,00	10,39	(-) 74,89,61
63 STATISTICS AND PROGRAMME IMPL	EMENTATION		
Revenue			
Voted	2,98	85,76	+ 82,78
64 CHILD DEVELOPMENT			
Revenue			
Voted		91,42	+ 91,42
Capital			
Voted		7	+ 7
65 TRIBAL DEVELOPMENT			
Revenue			
Voted		69,30	+ 69,30
Total:-			
REVENUE -			
Voted	20,71,88,69	13,67,68,52	(-) 7,04,20,17
Charged	18	81,98	+ 81,80
CAPITAL			
Voted	13,74,12,31	11,71,39,76	(-) 2,02,72,55
GRAND TOTAL	34,46,01,18	25,39,90,26	(-) 9,06,10,92

Notes and Comments

Reasons for significant variations in the above cases have not been intimated (July 2015).