GOVERNMENT OF MADHYA PRADESH

FINANCE ACCOUNTS

2007-2008

TABLE OF CONTENTS

		Pages
Certificate of the Con	nptroller and Auditor General of India	iii
Introductory		1-3
	Part I - Summarised Statements	
Statement No.1	Summary of transactions	6-22
Statement No.2	Capital Outlay outside the Revenue Account Progressive capital outlay to end of 2007-08	23-28
Statement No.3	Financial results of irrigation works	29
Statement No.4	Debt position -	
	(i) Statement of borrowings	30-32
	(ii) Other obligations	32
	(iii) Service of debt	33
Statement No.5	Loans and advances by State Government -	
	(i) Statement of loans and advances	34-35
	(ii) Recoveries in arrears	35-37
Statement No.6	Guarantees given by the Government of Madhya Pradesh in respect of loans, etc. raised by Statutory Corporations, Government Companies, local bodies and Other Institutions	38-46
Statement No.7	Cash balances and investments of cash balances	47-49
Statement No.8	Summary of balances under Consolidated Fund, Contingency Fund and Public Account	50-53
	Part II - Detailed accounts and other Statements	
	SECTION-A -REVENUE AND EXPENDITURE	
Statement No.9	Statement of revenue and expenditure for the year 2007-08 expressed as a percentage of total revenue/total expenditure	56-58
Statement No.10	Statement showing the distribution between charged and voted expenditure	59
Statement No.11	Detailed account of revenue receipts and capital receipts by minor heads	60-81
Statement No.12	Detailed account of expenditure by minor heads	82-126

TABLE OF CONTENTS-concld.

		Pages
Statement No.13	Detailed statement of capital expenditure during and to end of the year 2007-08	127-282
Statement No.14	Details of investments of Government in Statutory Corporations, Government Companies, Other Joint-stock Companies, Co-operative banks and Societies, etc. to the end of 2007-08	283-319
Statement No.15	Statement showing the capital and other expenditure (other than on revenue account) to the end of 2007-08 and the principal sources from which funds were provided for that expenditure	320-322
SECTION-	B - DEBT, CONTINGENCY FUND AND PUBLIC ACCOUNT	
Statement No.16	Detailed statement of receipts, disbursements and balances under heads of account relating to Debt, Contingency Fund and Public Account	324-337
Statement No.17	Detailed statement of debt and other interest bearing obligations of Government	338-350
Statement No.18	Detailed statement of loans and advances by Government	351-382
Statement No.19	Statement showing details of earmarked balances	383-386
	APPENDICES	
Appendix I	Statement showing dividend/interest received on investments of Government	388-389
Appendix II	Statement showing details relating to Contingency Fund	390
Appendix III	Important cases of unreconciled differences between closing balances shown in Statement No.16 and in records maintained in Accounts Office/departmental offices	391
Appendix IV	Statement of Commitments-List of Incomplete Capital Works	392
Appendix V	Details of Grants-in-aid given by the State Government to the Local Bodies	393-394
Appendix VI	Expenditure on Salaries, organized by Major Heads during the year 2007-08	395-399
Appendix VII	Expenditure on Subsidies disbursed during the year 2007-08	400
Appendix VIII	Maturity profile of Major heads 6003- Internal Debt of the State Government and 6004- Loans and Advances from Central Government	401-402
Appendix IX	Changes in Financial Assets of the Government of Madhya Pradesh for the year 2007-08	403

CERTIFICATE OF THE COMPTROLLER AND AUDITOR GENERAL OF INDIA

This compilation containing the Finance Accounts of the Government of Madhya Pradesh for the

year 2007-2008 presents the accounts of the receipts and outgoings of the Government for the year,

together with the financial results disclosed by the revenue and capital accounts, the accounts of the

public debt and the liabilities and assets as worked out from the balances recorded in the accounts. The

Appropriation Accounts of the Government for the year for Grants and Charged Appropriations,

presented separately, supplement this compilation.

These accounts have been prepared and examined under my direction in accordance with the

requirements of the Comptroller and Auditor General's (Duties, Powers and Conditions of Service) Act,

1971 read with the provisions of the Madhya Pradesh Re-organisation Act, 2000. According to the best

of my information, as a result of audit of these accounts, the accounts now presented read with the

observations in this compilation, are correct statements of receipts and outgoings of the Government of

Madhya Pradesh for the year 2007-2008. Points of interest arising out of the study of these accounts as

well as test audit conducted during the year or earlier years are contained in my Report (s) being

presented separately for the year ended 31st March 2008, Government of Madhya Pradesh.

New Delhi The (VINOD RAI) Comptroller and Auditor General of India

INTRODUCTORY

1. The accounts of Government are kept in the following three parts:-

Part I Consolidated Fund

Part II Contingency Fund

Part III Public Account

In Part I, namely Consolidated Fund, there are two main divisions, viz:-

- (1) Revenue consisting of sections for `Receipt Heads (Revenue Account)' and `Expenditure Heads (Revenue Account)';
- (2) Capital, Public Debt, Loans, etc. consisting of sections for `Receipt Heads (Capital Account)' 'Expenditure Heads (Capital Account)' and `Public Debt, Loans and Advances, etc.'

The Revenue division deals with the proceeds of taxation and other receipts classed as revenue and the expenditure met therefrom, the net result of which represents the revenue surplus or deficit for the year.

In Capital division, the section 'Receipt Heads (Capital Account)' deals with receipts of capital nature which cannot be applied as a set-off to capital expenditure.

The section 'Expenditure Heads (Capital Account)' deals with expenditure met usually from borrowed funds with the object of increasing concrete assets of a material and permanent character. It also includes receipts of a capital nature intended to be applied as a set-off against expenditure.

The section 'Public Debt, Loans and Advances, etc.' comprises loans raised and their repayments by Government such as 'Internal Debt' and 'Loans and Advances' made (and their recoveries) by Government. This section also includes certain special types of heads for transactions relating to appropriation to the 'Contingency Fund' and 'Inter-State Settlement'.

In Part II, namely Contingency Fund, of the accounts, the transactions connected with the Contingency Fund established under Article 267 of the Constitution of India are recorded.

In Part III, namely Public Account, of the accounts, the transactions relating to 'Debt' (other than those included in Part I), 'Deposits', 'Advances', 'Remittances' and 'Suspense' are recorded. The transactions under 'Debt', 'Deposits' and 'Advances', in this Part are those in respect of which Government incurs a liability to repay the moneys received or has a claim to recover the amounts paid, together with the repayments of the former ('Debt' and 'Deposits') and the recoveries of the latter ('Advances'). The transactions relating to 'Remittances' and 'Suspense' in this Part embrace all merely adjusting heads under which appear such transactions as remittances of cash between treasuries and currency chests, transfers between different accounting circles, etc. The initial debits or credits to these heads will be cleared eventually by corresponding receipts or payments either within the same circle of account or in another account circle.

2. Sections and Heads of Accounts

Within each of the sections in Part I mentioned above, the transactions are grouped into sectors such as 'Tax Revenue', 'Non-Tax Revenue' and 'Grants-in-aid and Contributions' for the receipt heads (revenue account), and 'General Services', 'Social Services', 'Economic Services' and 'Grants-in-aid and Contributions' for expenditure heads. Specific functions or services (such as Education, Sports, Art and Culture, Health and Family Welfare, Water Supply, Sanitation, Housing and Urban Development, etc., in respect of Social Services) are grouped in Sectors for expenditure heads. In Part III (Public Account) also, the transactions are grouped into sectors, such as 'Small Savings', 'Provident Funds', 'Reserve Funds', etc.

The Sectors are sub-divided into major heads of account. In some cases, the Sectors are, in addition, sub-divided into sub-sectors before their division into major heads of account.

The major heads are divided into minor heads, with a number of subordinate heads, generally known as sub-heads. The sub-heads are further divided into detailed heads. Under each of these heads, the expenditure is shown distributed between charged and voted. Sometimes major heads are also divided into sub-major heads before their further division into minor heads. Apart from the Sectoral and sub-sectoral classification, the Major Heads, Sub-Major Heads, Minor Heads, Sub-Heads, Detailed Heads and Object Heads together constitute a six-tier arrangement of the classification structure of the Government Accounts. The major, minor and sub-heads prescribed for the classification of expenditure in the general accounts are not necessarily identical with the Grants, sub-heads and other units of allotments which are adopted by the Governments for Demands for Grants presented to the Parliament or Legislatures but in general a certain degree of correlation is maintained between the Demands for Grants and the Finance Accounts.

The major heads of accounts, falling within the sectors for expenditure heads, generally correspond to functions of Government, while the minor heads, subordinate to them, identify the programmes undertaken to achieve the objective of the function represented by the major head. The sub-head represents the scheme, the detailed head, the sub-scheme and object head of the object level of classification.

3. <u>Coding Pattern</u>

Major Heads:

From 1st April 1987, a four digit Code has been allotted to the major heads, the first digit indicating whether the major head is a Receipt head or Revenue Expenditure head or Capital Expenditure head or a Loan head.

The first digit of code for Revenue Receipt heads is either '0' or '1'. Adding 2 to the first digit of the code of the Revenue Receipt head will give the number allotted to corresponding Revenue Expenditure head; adding another 2, the Capital Expenditure head; and another 2, the Loan head of Account. For example, for Crop Husbandry code 0401 represents the Receipt head, 2401, the Revenue expenditure head, 4401, Capital Outlay head and 6401, Loan head.

Such a pattern is, however, not relevant for those departments which are not operating Capital/Loan heads of accounts e.g. Department of Supply. In a few cases, where receipt and expenditure are not heavy, certain functions have been combined under a single major head, the functions themselves forming sub-major heads under that Major head.

Sub-Major Heads:

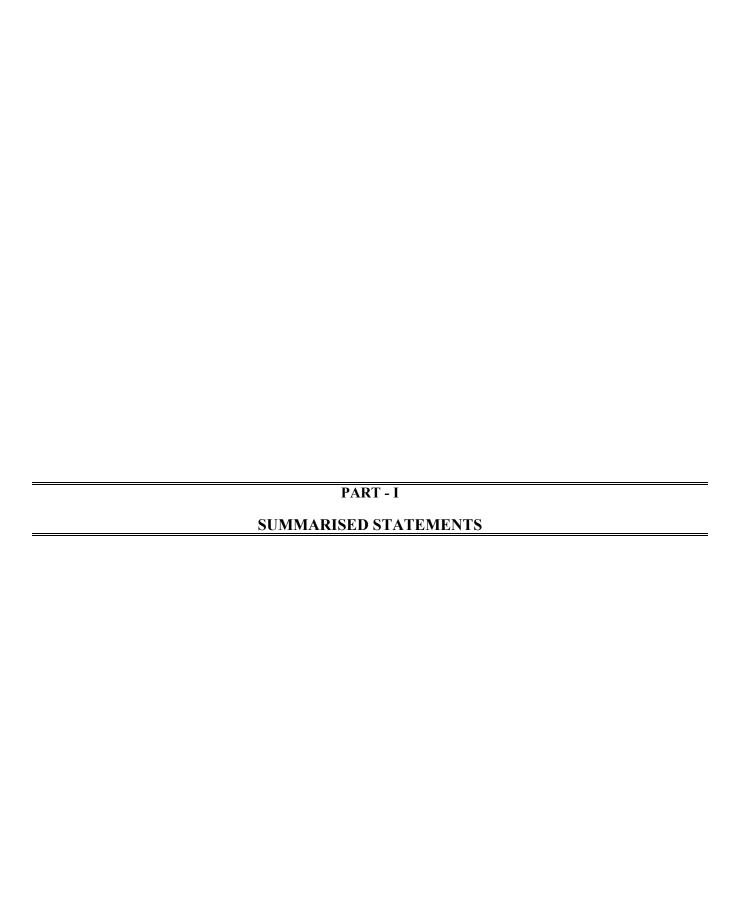
A two digit code has been allotted, the code starting from 01 under each major head. Where no sub-major head exists it is allotted a code `00'. The nomenclature `General' has been allotted code `80` so that even after further sub-major heads are introduced the Code for `General' will continue to remain the last one.

Minor Heads:

These have been allotted a three digit code, the codes starting from `001' under each sub-major/major head (Where there is no sub-major head). Codes from `001' to `100' and few codes `750' to `900' have been reserved for certain standard minor heads. The coding pattern for minor heads has been designed in such a way that in respect of certain minor heads having a common nomenclature under many major/sub-major heads, the same three digit code is adopted as far as possible.

Under this scheme of codification, the receipt major heads (revenue account) are assigned the block numbers from 0020 to 1606, expenditure major heads (revenue account) from 2011 to 3606, expenditure major heads (capital account) from 4046 to 5475, major heads under 'Public Debt' from 6001 to 6004 and those under 'Loans and Advances', Inter-State settlement and 'Transfer to Contingency Fund' from 6075 to 7999. The code number 4000 has been assigned for Capital receipt major head. The only major head 'Contingency Fund' in Part II 'Contingency Fund' has been assigned the code number 8000. The major heads in the Public Account are assigned the code numbers from 8001 to 8999.

- 4. In terms of the Madhya Pradesh Reorganisation Act, 2000 (No.28 of 2000), the State of Madhya Pradesh was reorganised and a new State known as State of Chhattisgarh had been formed with effect from 1st November 2000 (i.e. appointed day). The apportionment of assets and liabilities of the composite State of Madhya Pradesh immediately prior to the appointed day as also other financial adjustments are to be undertaken in each case with reference to the provision of the Madhya Pradesh Reorganisation Act, 2000 (No.28 of 2000). Wherever such progressive expenditure and the closing balances have been allocated and transfers made, such amounts have been shown in these accounts. In other cases, the allocations and transfers and also readjustment will be made in the Finance Accounts of the subsequent years on receipt of further details/information from the concerned Institution/Government. Explanatory notes have been appropriately incorporated in these accounts to indicate the allocations and transfers of progressive expenditures and the closing balances to the extent possible. Care has been taken to reconcile the progressive expenditures and the closing balances with the authorities concerned.
- 5. The transactions included in these accounts represent mainly the actual cash receipts and disbursements during the financial year April to March as distinguished from amounts due to or from Government during the same period. The cash basis system is, however, not entirely suitable for recording the transactions and presenting the true state of affairs of Government commercial undertakings run on commercial principles. The detailed accounts of this class of undertakings are, therefore, maintained outside the regular accounts in proper commercial form and are subject to test check by the Indian Audit and Accounts Department.
- 6. The figures of actuals shown in these accounts are net, after taking into account the recoveries, although the Demands for Grants presented to Legislature and the Appropriation Accounts are for gross expenditure and exclude credits and recoveries which are otherwise taken as reduction of expenditure.



Receipts

Actuals

Previous year Current year 2006-07 2007-08

(Rupees in lakh)

Part I - Consolidated Fund

(1) Revenue

RECEI	PT HEADS (Revenue Account) -		
A -	TAX REVENUE -		
(a)	Taxes on Income and Expenditure -		
0020 -	Corporation Tax	25,24,48.00	32,38,14.00
0021 -	Taxes on Income Other than Corporation Tax	15,32,99.00	21,73,40.00
0023 -	Hotel Receipts Tax	4,91.72	7,79.13
0028 -	Other Taxes on Income and Expenditure	1,63,39.92	1,85,02.19
Total -	(a) Taxes on Income and Expenditure	42,25,78.64	56,04,35.32
(b)	Taxes on Property and Capital Transactions -		
0029 -	Land Revenue	1,32,20.77	1,29,14.54
0030 -	Stamps and Registration Fees	12,51,09.85	15,31,54.15
0032 -	Taxes on Wealth	3,18.00	3,59.00
0035 -	Taxes on Immovable Property other than		
	Agricultural Land	0.00	0.00
Total -	(b) Taxes on Property and Capital Transactions	13,86,48.62	16,64,27.69
(c)	Taxes on Commodities and Services -		
0037 -	Customs	15,77,63.00	19,28,56.00
0038 -	Union Excise Duties	16,75,23.00	18,41,06.00
0039 -	State Excise	15,46,67.65	18,53,82.53
0040-	Taxes on Sales, Trade etc.	52,61,40.77	60,45,07.00
0041 -	Taxes on Vehicles	6,34,29.66	7,02,62.12
0042 -	Taxes on Goods and Passengers	7,44,59.85	9,16,43.50
0043 -	Taxes and Duties on Electricity	7,14,55.36	6,26,07.64
0044 -	Service Tax	7,75,96.00	10,18,76.00
0045 -	Other Taxes and Duties on Commodities and Services	19,04.73	20,10.32
Total	(c) Taxes on Commodities and Services	1,29,49,40.02	1,49,52,51.11
TOTAI	A - TAX REVENUE	1,85,61,67.28	2,22,21,14.12
В -	NON-TAX REVENUE -		
(a)	Fiscal Services -		
0047 -	Other Fiscal Services	1.14	3.41
Total	(a) Fiscal Services	1.14	3.41
(b)	Interest Receipts, Dividends and Profits -		
0049 -	Interest Receipts	1,32,73.27	2,06,97.96
0050 -	Dividends and Profits	14,43.82	59,22.81
Total	(b) Interest Receipts, Dividends and Profits	1,47,17.09	2,66,20.77

SUMMARY OF TRANSACTIONS

I	Disbursements	Previous year 2006-07	Actuals (Rupees in lakh)	Current year 2007-08
EXPEN	IDITURE HEADS (Revenue Account) -			
A - (a)	GENERAL SERVICES - Organs of State -			
2011 -	Parliament/State/Union Territory Legislatures	22,31.57		23,69.29
2012 -	President, Vice President/Governor, Administrator of Union Territories	3,23.95		3,20.03
2013 -	Council of Ministers	19,57.81		21,81.66
2014 -	Administration of Justice	1,52,46.98		1,56,30.59
2015 -	Elections	12,03.83		15,37.47
Total	(a) Organs of State	2,09,64.14		2,20,39.04
(b)	Fiscal Services -			
(i)	Collection of Taxes on Income and Expenditure -			
2020 -	Collection of Taxes on Income and Expenditure	19.43		21.31
Total	(i) Collection of Taxes on Income and Expenditure	19.43		21.31
(ii)	Collection of Taxes on Property and Capital Transactions -			
2029 -	Land Revenue	1,67,87.46		1,90,93.05
2030 -	Stamps and Registration	1,19,00.53		1,74,41.76
Total	(ii) Collection of Taxes on Property and			
	Capital Transactions	2,86,87.99		3,65,34.81
(iii)	Collection of Taxes on Commodities and Services -			
2039 -	State Excise	3,03,79.29		3,96,62.89
2040 -	Taxes on Sales, Trade etc.	48,20.09		54,66.47
2041 -	Taxes on Vehicles	26,29.17		28,50.52
2045 -	Other Taxes and Duties on Commodities and Services	2,78,51.89		2,74,03.26
Total -		2,78,31.89		2,74,03.20
	Commodities and Services	6,56,80.44		7,53,83.14
(iv)	Other Fiscal Services -			
2047 -	Other Fiscal Services	11,44.97		2,08.92
Total	(iv) Other Fiscal Services	11,44.97		2,08.92
Total	(b) Fiscal Services	9,55,32.83		11,21,48.18
(c)	Interest payment and servicing of debt -			
2049 -	Interest Payments	40,28,95.29		41,90,76.94
Total	(c) Interest payment and servicing of Debt	40,28,95.29		41,90,76.94
(d)	Administrative services -			
2051 -	Public Service Commission	5,72.69		4,12.21
2052 -	Secretariat - General Services	47,99.80		84,63.27

Receipts

Actuals Previous year

Previous year 2006-07

Current year 2007-08

(Rupees in lakh)

Part I - Consolidated Fund

(1) Revenue

RECEIPT HEADS (Revenue	Account)	- contd.
TELEBER T TIESTED O		1 10000	,

RECEI	PT HEADS (Revenue Account) - contd.		
В -	NON-TAX REVENUE -contd.		
(c)	Other Non-Tax Revenue-		
(i)	General Services -		
0051 -	Public Service Commission	3,40.15	94.39
0055 -	Police	24,25.57	25,03.18
0056 -	Jails	2,04.62	2,05.59
0058 -	Stationery and Printing	14,01.12	10,86.97
0059 -	Public Works	16,39.49	20,32.86
0070 -	Other Administrative Services	59,54.60	68,15.00
0071 -	Contributions and Recoveries towards Pension and Other Retirement Benefits	5,67.49	6,91.90
0075 -	Miscellaneous General Services	7,36,58.10	$3,74,60.32^{(x)}$
Total -	(i) General Services	8,61,91.14	5,08,90.21
(ii)	Social Services -		
0202 -	Education, Sports, Art and Culture	11,05.53	13,74.50
0210 -	Medical and Public Health	20,88.35	21,93.21
0211 -	Family Welfare	50.85	15.74
0215 -	Water Supply and Sanitation	5,13.45	5,91.06
0216 -	Housing	13,75.80	14,01.57
0217 -	Urban Development	1,80.75	1,82.74
0220 -	Information and Publicity	15.59	14.32
0230 -	Labour and Employment	4,73.45	8,60.98
0235 -	Social Security and Welfare	3,10.74	7,35.41
0250 -	Other Social Services	13,91.26	22,10.72
	Total (ii) Social Services	75,05.77	95,80.25

Includes Rs. 3,63,05.92 lakh received by the State Government on account of Debt Consolidation and Relief Facility to State under recommendations of the Twelfth Finance Commission from Government of India.

contd.

Total (d) Information and Broadcasting

	Disbursements	Actua	ıls
		Previous year 2006-07	Current year 2007-08
		(Rupees i	in lakh)
contd.			
EXPEN	NDITURE HEADS (Revenue Account) - contd. GENERAL SERVICES - concld.		
(d)	Administrative Services -concld.		
2053 -	District Administration	1,46,57.54	1,67,95.00
2054 -	Treasury and Accounts Administration	40,92.24	41,91.70
2055 -	Police	9,39,12.56	10,47,10.10
2056 -	Jails	73,37.50	83,19.21
2058 -	Stationery and Printing	21,52.57	22,62.88
2059 -	Public Works	1,83,02.70	2,15,13.61
2070 -	Other Administrative Services	87,96.90	90,11.70
Total	(d) Administrative Services	15,46,24.50	17,56,79.68
(e)	Pensions and Miscellaneous General services -		
2071 -	Pensions and other Retirement Benefits	17,51,68.94	19,64,28.47
2075 -	Miscellaneous General Services	1,10,25.52	1,00,62.34
Total	(e) Pensions and Miscellaneous	10 (1 0 1 1 6	• 0 64 00 04
TOTAL	General services L A- GENERAL SERVICES	18,61,94.46	20,64,90.81
		86,02,11.22	93,54,34.65
B -	SOCIAL SERVICES-		
(a)	Education, Sports, Art and culture -		
2202 -	General Education	35,20,17.63	35,82,72.55
2203 -	Technical Education	83,47.77	88,24.27
2204 -	Sports and Youth Services	40,82.62	40,72.95
2205 -	Art and Culture	29,55.94	56,14.60
Total	(a) Education, Sports, Art and culture	36,74,03.96	37,67,84.37
(b)	Health and Family Welfare -		
2210 -	Medical and Public Health	8,98,00.42	9,78,14.29
2211 -	Family Welfare	1,12,10.41	1,60,46.51
Total	(b) Health and Family Welfare	10,10,10.83	11,38,60.80
(c)	Water Supply, Sanitation, Housing and Urban Development -		
2215 -	Water Supply and Sanitation	2,78,02.64	3,51,99.71
2216 -	Housing	1,11,07.74	1,45,70.39
2217 -	Urban Development	5,13,28.58	3,97,12.84
Total	(c) Water Supply, Sanitation, Housing and Urban Development	9,02,38.96	8,94,82.94
(d)	Information and Broadcasting -	, ,	- 2- 2
2220 -	Information and Publicity	31,87.92	40,84.70
	······································	,	. 0,0 0

31,87.92

40,84.70

STATEMENT NO. 1 -

Receipts Actuals

Previous year Current year 2006-07 2007-08

(Rupees in lakh)

Part I - Consolidated Fund

(1) Revenue

RECEIPT HEADS (Revenue Account) - contd.

B - NON-TAX REVENUE -concld.		
(c) Other Non-Tax Revenue- concld.		
(iii) Economic Services -		
0401 - Crop Husbandry	16,01.28	15,05.86
0403 - Animal Husbandry	3,30.97	2,60.68
0404 - Dairy Development	0.69	0.00
0405 - Fisheries	1,75.30	1,82.52
0406 - Forestry and Wild Life	5,36,49.92	6,08,89.38
0408- Food, Storage and Warehousing	22.11	1,03.73
0425 - Co-operation	18,53.99	29,28.50
0435 - Other Agricultural Programmes	10,02.32	7,90.74
0515 - Other Rural Development Programmes	5,40.05	3,94.73
0700- Major Irrigation	11,21.83	17,23.96
0701 - Medium Irrigation	18,59.69	20,17.89
0702 - Minor Irrigation	8,93.21	13,40.36
0801 - Power	1.37	0.71
0802 - Petroleum	0.54	0.17
0810- Non-conventional Sources of Energy		
0851 - Village and Small Industries	2,94.73	2,39.46
0852 - Industries	5,31.59	$4,82.60^{(x)}$
0853 - Non-ferrous Mining and Metallurgical Industries	9,23,91.03	11,25,39.32
0875 - Other Industries	0.00	0.00
1054 - Roads and Bridges	3,35.87	3,37.01
1425 Other Scientific Research		
1452 - Tourism	0.10	0.09
1475 - Other General Economic Services	8,24.39	9,86.12
Total (iii) Economic Services	15,74,30.98	18,67,23.83
Total (c) Other Non-Tax Revenue	25,11,27.89	24,71,94.29
TOTAL - B - NON-TAX REVENUE	26,58,46.12	27,38,18.47

Includes transfer of Rs.1,60.00 lakh to Major Head 6885-Other Loans to Industries and Minerals misclassified in 1995-96.

contd.

D	visbursements	Previous year 2006-07	Actuals (Rupees in lakh)	Current year 2007-08
contd.				
EXPEN	NDITURE HEADS (Revenue Account) - contd.			
В -	SOCIAL SERVICES-concld.			
(e)	Welfare of Scheduled Castes, Scheduled Tribes and Other Backward Classes -			
2225 -	Welfare of Scheduled Castes, Scheduled Tribes and other Backward classes	7,27,45.87		9,91,79.98
Total	(e) Welfare of Scheduled Castes, Scheduled Tribes and Other Backward Classes	7,27,45.87		9,91,79.98
(f)	Labour and Labour Welfare -			
2230 -	Labour and Employment	69,62.79		82,86.99
Total	(f) Labour and Labour Welfare	69,62.79		82,86.99
(g)	Social Welfare and Nutrition -			
2235 -	Social Security and Welfare	5,87,53.31		6,77,05.07
2236 -	Nutrition	2,17,93.58		3,13,64.25
2245 -	Relief on account of Natural Calamities	3,43,53.76		2,19,41.79
Total	(g) Social Welfare and Nutrition	11,49,00.65		12,10,11.11
(h)	Others -			
2250 -	Other Social Services	3,38.58		9,35.28
2251 -	Secretariat-Social Services	8,57.95		9,20.12
Total	(h) Others	11,96.53		18,55.40
Total TOTAI	(h) Others L - B- SOCIAL SERVICES			
Total TOTAI C -	(h) Others L - B- SOCIAL SERVICES ECONOMIC SERVICES -	11,96.53		18,55.40
Total TOTAL C - (a)	(h) Others L - B- SOCIAL SERVICES ECONOMIC SERVICES - Agriculture and Allied Activities -	11,96.53 75,76,47.51		18,55.40 81,45,46.29
Total TOTAI C - (a) 2401 -	(h) Others L - B- SOCIAL SERVICES ECONOMIC SERVICES - Agriculture and Allied Activities - Crop Husbandry	11,96.53 75,76,47.51 3,24,21.34		18,55.40 81,45,46.29 5,78,76.32
Total TOTAI C - (a) 2401 - 2402 -	(h) Others L - B- SOCIAL SERVICES ECONOMIC SERVICES - Agriculture and Allied Activities - Crop Husbandry Soil and Water Conservation	11,96.53 75,76,47.51 3,24,21.34 31,07.12		18,55.40 81,45,46.29 5,78,76.32 32,27.17
Total TOTAI C - (a) 2401 - 2402 - 2403 -	(h) Others L - B- SOCIAL SERVICES ECONOMIC SERVICES - Agriculture and Allied Activities - Crop Husbandry Soil and Water Conservation Animal Husbandry	11,96.53 75,76,47.51 3,24,21.34 31,07.12 1,83,68.80		18,55.40 81,45,46.29 5,78,76.32 32,27.17 2,16,76.06
Total TOTAI C - (a) 2401 - 2402 - 2403 - 2405 -	(h) Others L - B- SOCIAL SERVICES ECONOMIC SERVICES - Agriculture and Allied Activities - Crop Husbandry Soil and Water Conservation Animal Husbandry Fisheries	11,96.53 75,76,47.51 3,24,21.34 31,07.12 1,83,68.80 17,27.21		18,55.40 81,45,46.29 5,78,76.32 32,27.17 2,16,76.06 20,14.08
Total TOTAI C - (a) 2401 - 2402 - 2403 - 2405 - 2406 -	(h) Others L - B- SOCIAL SERVICES ECONOMIC SERVICES - Agriculture and Allied Activities - Crop Husbandry Soil and Water Conservation Animal Husbandry Fisheries Forestry and Wild Life	11,96.53 75,76,47.51 3,24,21.34 31,07.12 1,83,68.80 17,27.21 6,66,57.48		18,55.40 81,45,46.29 5,78,76.32 32,27.17 2,16,76.06 20,14.08 8,24,25.14
Total TOTAI C - (a) 2401 - 2402 - 2403 - 2405 - 2406 - 2408 -	(h) Others L - B- SOCIAL SERVICES ECONOMIC SERVICES - Agriculture and Allied Activities - Crop Husbandry Soil and Water Conservation Animal Husbandry Fisheries Forestry and Wild Life Food, Storage and Warehousing	11,96.53 75,76,47.51 3,24,21.34 31,07.12 1,83,68.80 17,27.21 6,66,57.48 1,57,29.34		18,55.40 81,45,46.29 5,78,76.32 32,27.17 2,16,76.06 20,14.08 8,24,25.14 1,03,43.12
Total TOTAI C - (a) 2401 - 2402 - 2403 - 2405 - 2406 -	(h) Others L - B- SOCIAL SERVICES ECONOMIC SERVICES - Agriculture and Allied Activities - Crop Husbandry Soil and Water Conservation Animal Husbandry Fisheries Forestry and Wild Life Food, Storage and Warehousing Agricultural Research and Education	11,96.53 75,76,47.51 3,24,21.34 31,07.12 1,83,68.80 17,27.21 6,66,57.48		18,55.40 81,45,46.29 5,78,76.32 32,27.17 2,16,76.06 20,14.08 8,24,25.14
Total TOTAI C - (a) 2401 - 2402 - 2403 - 2405 - 2406 - 2408 -	(h) Others L - B- SOCIAL SERVICES ECONOMIC SERVICES - Agriculture and Allied Activities - Crop Husbandry Soil and Water Conservation Animal Husbandry Fisheries Forestry and Wild Life Food, Storage and Warehousing	11,96.53 75,76,47.51 3,24,21.34 31,07.12 1,83,68.80 17,27.21 6,66,57.48 1,57,29.34		18,55.40 81,45,46.29 5,78,76.32 32,27.17 2,16,76.06 20,14.08 8,24,25.14 1,03,43.12
Total TOTAI C - (a) 2401 - 2402 - 2403 - 2406 - 2408 - 2415 -	(h) Others L - B- SOCIAL SERVICES ECONOMIC SERVICES - Agriculture and Allied Activities - Crop Husbandry Soil and Water Conservation Animal Husbandry Fisheries Forestry and Wild Life Food, Storage and Warehousing Agricultural Research and Education	11,96.53 75,76,47.51 3,24,21.34 31,07.12 1,83,68.80 17,27.21 6,66,57.48 1,57,29.34 55,78.60		18,55.40 81,45,46.29 5,78,76.32 32,27.17 2,16,76.06 20,14.08 8,24,25.14 1,03,43.12 66,93.57
Total TOTAI C - (a) 2401 - 2402 - 2403 - 2406 - 2408 - 2415 - 2425 -	(h) Others L - B- SOCIAL SERVICES ECONOMIC SERVICES - Agriculture and Allied Activities - Crop Husbandry Soil and Water Conservation Animal Husbandry Fisheries Forestry and Wild Life Food, Storage and Warehousing Agricultural Research and Education Co-operation	11,96.53 75,76,47.51 3,24,21.34 31,07.12 1,83,68.80 17,27.21 6,66,57.48 1,57,29.34 55,78.60 2,02,52.90		18,55.40 81,45,46.29 5,78,76.32 32,27.17 2,16,76.06 20,14.08 8,24,25.14 1,03,43.12 66,93.57 1,02,33.86
Total TOTAI C - (a) 2401 - 2402 - 2403 - 2405 - 2406 - 2408 - 2415 - Total	(h) Others L - B- SOCIAL SERVICES ECONOMIC SERVICES - Agriculture and Allied Activities - Crop Husbandry Soil and Water Conservation Animal Husbandry Fisheries Forestry and Wild Life Food, Storage and Warehousing Agricultural Research and Education Co-operation (a) Agriculture and Allied Activities	11,96.53 75,76,47.51 3,24,21.34 31,07.12 1,83,68.80 17,27.21 6,66,57.48 1,57,29.34 55,78.60 2,02,52.90		18,55.40 81,45,46.29 5,78,76.32 32,27.17 2,16,76.06 20,14.08 8,24,25.14 1,03,43.12 66,93.57 1,02,33.86
Total TOTAI C - (a) 2401 - 2402 - 2403 - 2406 - 2408 - 2415 - 2425 - Total (b)	(h) Others L - B- SOCIAL SERVICES ECONOMIC SERVICES - Agriculture and Allied Activities - Crop Husbandry Soil and Water Conservation Animal Husbandry Fisheries Forestry and Wild Life Food, Storage and Warehousing Agricultural Research and Education Co-operation (a) Agriculture and Allied Activities Rural Development -	11,96.53 75,76,47.51 3,24,21.34 31,07.12 1,83,68.80 17,27.21 6,66,57.48 1,57,29.34 55,78.60 2,02,52.90 16,38,42.79		18,55.40 81,45,46.29 5,78,76.32 32,27.17 2,16,76.06 20,14.08 8,24,25.14 1,03,43.12 66,93.57 1,02,33.86 19,44,89.32
Total TOTAI C - (a) 2401 - 2402 - 2403 - 2405 - 2408 - 2415 - 2425 - Total (b) 2501 -	(h) Others L - B- SOCIAL SERVICES ECONOMIC SERVICES - Agriculture and Allied Activities - Crop Husbandry Soil and Water Conservation Animal Husbandry Fisheries Forestry and Wild Life Food, Storage and Warehousing Agricultural Research and Education Co-operation (a) Agriculture and Allied Activities Rural Development - Special Programmes for Rural Development	11,96.53 75,76,47.51 3,24,21.34 31,07.12 1,83,68.80 17,27.21 6,66,57.48 1,57,29.34 55,78.60 2,02,52.90 16,38,42.79		18,55.40 81,45,46.29 5,78,76.32 32,27.17 2,16,76.06 20,14.08 8,24,25.14 1,03,43.12 66,93.57 1,02,33.86 19,44,89.32 6,28,21.58

STATEMENT NO. 1-

(1) Revenue

Receipts Actuals Previous year Current year 2006-07 2007-08 (Rupees in lakh) Part I - Consolidated Fund

RECEIPT HEADS (Revenue Account) - concld.

C - GRANTS-IN-AID AND CONTRIBUTIO

C - GRANTS-IN-AID AND CONTRIBUTIONS -		
1601 - Grants-in-aid from Central Government	44,74,15.07	57,29,40.97
TOTAL - C - GRANTS-IN-AID AND CONTRIBUTIONS	44,74,15.07	57,29,40.97
TOTAL - RECEIPT HEADS (Revenue Account)	2,56,94,28.47	3,06,88,73.56
		(*)
Revenue Surplus (+)/ Revenue Deficit (-)	+33,31,67.09	+50,87,62.58

^(*) Revenue Surplus of Rs. 50,87,62.58 lakh includes Rs. 3,63,05.92 lakh received by the State Government on account of Debt Consolidation and Relief Facility to States under recommendations of the Twelfth Finance Commission from Government of India and credited to Major Head 0075- Miscellaneous General Services- 800-Other Receipts.

contd.

D	visbursements	Actua	ıls
		Previous year 2006-07	Current year 2007-08
		(Rupees i	n lakh)
contd.			
EXPEN	NDITURE HEADS (Revenue Account) - concld.		
C -	ECONOMIC SERVICES -concld.		
(d)	Irrigation and Flood Control –		
2700-	Major Irrigation	64,48.85	75,68.68
2701 -	Medium Irrigation	2,16,10.23	2,37,96.62
2702 -	Minor Irrigation	58,85.94	79,44.47
2705 -	Command Area Development	1,06.36	1,04.46
Total	(d) Irrigation and Flood Control	3,40,51.38	3,94,14.23
(e)	Energy -		
2801 -	Power	6,82,43.98	10,84,16.85
Total	(e) Energy	6,82,43.98	10,84,16.85
(f)	Industry and Minerals -		
2851 -	Village and Small Industries	98,96.11	1,03,74.29
2852 -	Industries	14,50.59	39,54.75
2853 -	Non- ferrous Mining and Metallurgical Industries	46,37.18	1,05,08.16
2885 -	Other outlays on Industries and Minerals		28,38.00
Total	(f) Industry and Minerals	1,59,83.88	2,76,75.20
(g)	Transport -		
3053 -	Civil Aviation	24.92	44.56
3054 -	Roads and Bridges	4,37,88.83	6,08,62.50
3055 -	Road Transport		
Total	(g) Transport	4,38,13.75	6,09,07.06
(i)	Science Technology and Environment -		
3425 -	Other Scientific Research	7,50.40	42,52.74
Total	(i) Science Technology and Environment	7,50.40	42,52.74
(j)	General Economic Services -		
3451 -	Secretariat - Economic Services	7,60.56	8,57.70
3452 -	Tourism	10,12.97	11,26.12
3454 -	Census Surveys and Statistics	19,69.92	22,59.33
3475 -	Other General Economic Services	5,64.82	6,32.19
Total	(j) General Economic Services	43,08.27	48,75.34
-	L-C - ECONOMIC SERVICES	48,80,17.32	65,37,46.46
D -	GRANTS-IN-AID AND CONTRIBUTIONS -		
3604 -	Compensation and Assignments to Local	40.00	,
TOTAL	Bodies and Panchayati Raj Institutions	13,03,85.33	15,63,83.58
	L D - GRANTS-IN-AID AND CONTRIBUTIONS L EXPENDITURE HEADS(Revenue Account)	13,03,85.33 2,23,62,61.38	15,63,83.58 2,56,01,10.98
TOTAL	L LAI LADII OKE HEADS(KEVEHUE ACCOUNT)	4,43,04,01.30	2,30,01,10.30

STATEMENT NO. 1 -

Receipts

Actuals

Previous year 2006-07

Current year 2007-08

(Rupees in lakh)

Part I - Consolidated Fund

(2) Capital, Public Debt, Loans etc.

RECEI	PT HEADS (CAPITAL ACCOUNT)-		(@)
4000-	Miscellaneous Capital Receipts	9,18.92	11,06.85
TOTAL	L-RECEIPT HEADS (Capital Account)	9,18.92	11,06.85
E -	PUBLIC DEBT – (c)		
6003 -	Internal Debt of the State Government	41,71,62.25	28,31,93.32
6004 -	Loans and Advances from the Central		
	Government	4,31,34.49	5,39,01.44
TOTAL	L-E - PUBLIC DEBT	46,02,96.74	33,70,94.76
F -	LOANS AND ADVANCES -(*)		
	Loans and Advances	28,12.47	1,05,24.13
TOTAL	L-F - LOANS AND ADVANCES	28,12.47	1,05,24.13
G-	INTER-STATE SETTLEMENT-		
7810-	Inter State Settlement ^(x)	1,11.09	1,78.97
	L –G-INTER-STATE SETTLEMENT	1,11.09	1,78.97
TOTAL	L – CONSOLIDATED FUND	3,03,35,67.69	3,41,77,78.27
Part -	· II - Contingency		
8000 -	Contingency Fund	68,14.36	0.00
Total-	Contingency Fund	68,14.36	0.00
Part -	III - Public Account		
I -	SMALL SAVINGS, PROVIDENT FUNDS ETC (c)-		
(a)	National Small Savings Fund		
(b)	State Provident Funds	11,99,10.59	12,24,34.31
(c)	Other Accounts	2,20,22.19	2,14,52.24
TOTAL	L-I-SMALL SAVINGS, PROVIDENT		
	FUNDS ETC.	14,19,32.78	14,38,86.55
J -	RESERVE FUNDS - (d)		
(a)	Reserve Funds bearing Interest		
(b)	Reserve Funds not bearing Interest	8,19,17.92	7,16,06.62
TOTA	L-J- RESERVE FUNDS	8,19,17.92	7,16,06.62

See details at Page 81.

^(*) For details, refer Statement No. 18.

⁽x) This head closes to Government Account.

For details, refer Statement No. 17.

For details, refer Statement No. 16.

contd.

Disbursements	Previous year 2006-07	cuals Current year 2007-08 es in lakh)
11	(Rupec	in lukily
concld.		
EXPENDITURE HEADS (CAPITAL ACCOUNT)		
	-1 (0.00 -1	50 00 50 04
(Figures for each major head are given in Statement No. 2) TOTAL - EXPENDITURE HEADS (Capital Account)	51,69,93.71 51,69,93.71	68,32,69.84 68,32,69.84
E - PUBLIC DEBT – (c)	21,00,00.71	00,52,05.01
6003 - Internal Debt of the State Government	9,88,86.57	12,40,13.56
	9,00,00.37	12,40,13.30
6004 - Loans and Advances from the Central Government	7,42,66.35	4,36,86.26
TOTAL-E - PUBLIC DEBT	17,31,52.92	16,76,99.82
F - LOANS AND ADVANCES -(*)		
Loans and Advances	9,53,06.96	11,54,87.54
TOTAL-F - LOANS AND ADVANCES	9,53,06.96	11,54,87.54
G - INTER-STATE SETTLEMENT-		
7810 - Inter State Settlement	1,32.77	2,06.44
TOTAL-G-INTER-STATE SETTLEMENT	1,32.77	2,06.44
H- TRANSFER TO CONTINGENCY FUND -		
7999- Appropriation to the Contingency Fund	60,00.00	0.00
TOTAL-H- TRANSFER TO CONTINGENCY FUND	60,00.00	0.00
TOTAL-CONSOLIDATED FUND	3,02,78,47.74	3,52,67,74.62
Fund		
8000 - Contingency Fund		
Total- Contingency Fund		
I - SMALL SAVINGS, PROVIDENT FUNDS ETC.(c) -		
(a) National Small Savings Fund		
(b) State Provident Funds	11,41,57.89	11,17,73.62
(c) Other Accounts	1,19,86.09	1,27,86.79
TOTAL-I-SMALL SAVINGS, PROVIDENT FUNDS ETC.	12,61,43.98	12,45,60.41
J - RESERVE FUNDS - (d) -		
(a) Reserve Funds bearing Interest		
(b) Reserve Funds not bearing Interest	5,00,97.95	8,50,18.81
TOTAL-J- RESERVE FUNDS	5,00,97.95	8,50,18.81

[#] See footnote # on page 30.

STATEMENT NO. 1 -

Receipts

Previous year 2006-07

Actuals

Current year 2007-08

(Rupees in lakh)

PART - III - Public Account -

K -	DEPOSITS AND ADVANCES -(d)		
(a)	Deposits bearing Interest	25,80.59	33,44.72
(b)	Deposits not bearing Interest	42,11,28.44	52,55,64.10
<u>(c)</u>	Advances	1,98,90.93	2,47,86.32
TOTA	AL-K - DEPOSITS AND ADVANCES	44,35,99.96	55,36,95.14
L-	SUSPENSE AND MISCELLANEOUS -(d)		
(b)	Suspense	19,74.10	4,41.86
(c)	Other Accounts	7,98,45,11.97	11,69,17,02.86
			(x)
(e)	Miscellaneous	0.21	6,65.43
TOTA	AL-L - SUSPENSE AND MISCELLANEOUS	7,98,64,86.28	11,69,28,10.15
M -	REMITTANCES -(d)		
(a)	Money Orders and other Remittances	65,98,05.49	89,28,61.99
(b)	Inter Government Adjustment Account	-1,78.96	0.25
TOTA	AL-M - REMITTANCES	65,96,26.53	89,28,62.24
TOTA	AL-PUBLIC ACCOUNT	9,31,35,63.47	13,35,48,60.70
TOTA	AL-RECEIPTS	12,35,39,45.52	16,77,26,38.97
	Opening cash balance	44,07.86	-3,31,77.07
GRA	ND TOTAL	12,35,83,53.38	16,73,94,61.90

⁽x)

See footnote (x) on page 337. For details, refer Statement No. 16.

Actuals

contd.

Disbursements

		Previous year 2006-07	Current year 2007-08
		(Rupees	in lakh)
Concl	d.		
K -	DEPOSITS AND ADVANCES -(d)		
(a)	Deposits bearing Interest	26,50.52	27,40.91
(b)	Deposits not bearing Interest	34,28,22.64	49,83,17.15
(c)	Advances	1,99,03.06	2,52,83.24
	AL-K - DEPOSITS AND ADVANCES	36,53,76.22	52,63,41.30
L-	SUSPENSE AND MISCELLANEOUS -(d)		
(b)	Suspense	-50,38.94	-29,76.09
(c)	Other Accounts	8,16,97,76.98	11,71,87,36.99
(d)	Accounts with Governments of Foreign Countries		
(e)	Miscellaneous	0.08	40,46.25
TOTA	AL-L-SUSPENSE AND MISCELLANEOUS	8,16,47,38.12	11,71,98,07.15
М -	REMITTANCES -(d)		
(a)	Money Orders and other Remittances	65,71,97.53	88,65,96.88
(b)	Inter Government Adjustment Account	1,28.91	4,77.17
TOTA	AL-M - REMITTANCES	65,73,26.44	88,70,74.05
TOTA	AL-PUBLIC ACCOUNT	9,36,36,82.71	13,34,28,01.72
TOTA	AL-DISBURSEMENTS	12,39,15,30.45	16,86,95,76.34
	Closing cash balance	-3,31,77.07	-13,01,14.44
GRA	ND TOTAL	12,35,83,53.38	16,73,94,61.90

⁽y) Minus transaction is due to adjustment of previous years.

⁽x)

See footnote (x) on page 337.
See footnote (A) under Statement No. 7 at page 47 regarding reconciliation of figures against "Deposits with Reserve Bank". (A)

STATEMENT NO. 1 - contd.

EXPLANATORY NOTES

Revenue Receipts - The Revenue receipts during the year were Rs.3,06,88.73 crore as shown below, the corresponding figures for 2006-07 have also been shown to facilitate comparison:-1.

Revenue raised by the State Government

		Previous year	Current year
		2006-07 (Rupees in co	2007-08 rore)
(i)	Tax Revenue	1,04,73.13	1,20,18.18 (x)
(ii)	Non-Tax Revenue	26,58.46	27,38.18
Total-	(i+ii)	1,31,31.59	1,47,56.36
	Receipts from the Governm	nent of India	
(iii)	Share of net proceeds of Union Taxes -		
	a) Corporation Tax	25,24.48	32,38.14
	b) Taxes on Income other than Corporation Tax	15,32.99	21,73.40
	c) Other Taxes on Income and Expenditure	-0.42	-0.16 ^(y)
	d) Taxes on Wealth	3.18	3.59
	e) Customs	15,77.63	19,28.56
	f) Union Excise Duties	16,75.23	18,41.06
	g) Service Tax	7,75.96	10,18.76
	h) Other Taxes and Duties on Commodities and Services	-0.51	-0.39(y)
Total-	(iii)	80,88.54	1,02,02.96
(iv) A -	Grants - Non-Plan Grants -		
	a) Grants from National Calamity Contingency Fundb) Grants under the Proviso to Article 275(1)	30.85	
	of the Constitution	6,59.58	10,17.17
	c) Grants towards contribution to Calamity Relief Fund	2,46.67	,
	d) Grants for different purposes and schemes	47.38	93.69
В -	Grants for State Plan Schemes -		
	a) Grants under Proviso to Article 275 (1)		
	of the Constitution	51.75	59.73
	b) Other Grants	19,30.76	25,52.24
C -	Grants for Central Plan Schemes	57.08	2,20.31
D -	Grants for Centrally Sponsored Plan Schemes -		
	a) Grants under Proviso to Article 275 (1) of the Constitution		
	b) Other Grants	14,50.08	17,86.27
Total-	(iv)	44,74.15	57,29.41 ^(z)
Total-	(iii + iv)	1,25,62.69	1,59,32.37
GRAN	D TOTAL	2,56,94.28	3,06,88.73

⁽x)

⁽y)

See footnote (x) on page 8.
See footnote (x) on page 60.
Includes Rs.10,76.90 crore pertaining to the amount received as per recommendations of Twelfth Finance Commission. (z)

STATEMENT NO. 1 - contd.

2. The transactions on revenue account resulted in surplus of Rs.50,87.62 crore in 2007-08 against the surplus of Rs.33,31.67 crore in 2006-07. Taking into account the transactions outside the revenue account under the Contingency Fund and Public Account also, there was an overall deficit of Rs. 9,69.37 crore in 2007-08 against the overall deficit of Rs.3,75.85 crore in 2006-07.

The details are given below:-

	Previous year 2006-07	Current year 2007-08
	(Rupees in cro	re)
Opening Cash Balance	44.08	-3,31.77
Part-I – Consolidated Fund –		
Transactions on Revenue Account-		
(i) (a) Receipts (b) Expenditure	2,56,94.28 2,23,62.61	3,06,88.73 2,56,01.11 (*)
(c) Revenue deficit/Surplus	+33,31.67	+50,87.62
Transactions other than on Revenue Account-		
 (ii) Net Capital Expenditure (iii) Net receipts from Public Debt (iv) Loans and Advances – Net by State Government (v) Inter State Settlement (Net) (vi) Transfer to Contingency Fund 	-51,60.75 28,71.44 -9,24.95 -0.22 -60.00	-68,21.63 16,93.95 -10,49.63 -0.27
Part – II – Contingency Fund –		
(vii) Net drawals from the Contingency Fund	68.15	
Part – III – Public Account –		
 (viii) Net receipt under Small Savings, Provident Fund etc. (ix) Net receipts under Reserve Funds (x) Net receipts under Deposits and Advances (xi) Suspense and Miscellaneous – Net (xii) Remittances – Net 	1,57.88 3,18.20 7,82.24 -17,82.51 23.00	1,93.26 -1,34.12 2,73.54 -2,69.97 57.88
Closing Cash Balance	-3,31.77	-13,01.14#
Overall surplus (+)/deficit (-)	-3,75.85	-9,69.37

^(*) See footnote (*) on page 12.

^{*} See footnote (A) on page 47.

STATEMENT NO. 1 – contd.

3. Taxation Changes, etc. – No new tax was levied during the year. The following changes in taxation, etc. were made during the year 2007-08:-

		Date from which implemented	Estimated yield/ decrease of Revenue in 2007-08
			(Rupees in crore)
0040- Ta	xes on Sales, Trade etc		
(i)	Due to reduction of existing VAT rate from 28.75 percent to 26 percent on diesel.	1.4.2007	178.00
(ii)	Due to reduction of existing VAT rate from 12.5 percent to 4 percent on Thandai and Cold drinks.	1.4.2007	0.16
(iii)	Due of abolition of existing VAT rate of 4 percent on Lakh.	1.4.2007	
0042- Ta	xes on Goods and Passengers-		
(i)	Due to abolition of entry tax of 0.5 percent on sewing and weaving machines and their parts, Pure ghee, Baby food, all types of pumping sets and raw material like Silk, Jari etc used in manufacturing of Handloom Sarees.	,	
(ii)	Due to increase of existing entry tax from 0.5 percent to 1 percent on Toilet material, bathing and washing soaps, detergents, all types of utensils (excluding utensils of Aluminium, utensils of pantry, Thermos flask and Vaccum flask), two wheeler-three wheeler-bicycle-parts, tyres and tubes, Redimade cloths, Hosiery material, kirana material including Betalnut, dry fruits, Pind Khajo	,	
(iii)	Masala and Gud, Vegetable ghee and Crockery. Due to increase of existing entry tax from 1 percent to 2 percent on Telecommunication Towers and its parts, all appliances of communication, all types of furniture, Blasts material, purse, ladies hand bags and vanity bags, suitcase, briefcase, Attache case and Dispatch case, Refrigerators, deep freezers, Air conditioners,	1.4.2007	
(iv)	air coolers and its parts, Tendu Patta, lubricants and Coke Due to increase in effective entry tax rate of 1 percent	e. 1.4.2007	
(v)	and 1.5 percent to 2 percent on iron and steel. Due to imposition of 2 percent entry tax on Glass and	1.4.2007	
(1)	Glass sheets, foreign liquor prepared in India (I.M.F.L) and beer.	1.4.2007	54.00

STATEMENT NO. 1 – contd.

4. Increase of Rs. 49,94.45 crore in Revenue receipt (from Rs.2,56,94.28 crore in 2006-07 to Rs. 3,06,88.73 crore in 2007-08) was mainly under:-

Major Head of Account	Increase as compared to 2006-07 (Rupees in crore)	Reasons for increase
0020-Corporation Tax	7,13.66	Due to increase in receipt of share of net proceeds from Central Taxes.
0021-Taxes on Income Other than Corporation Tax	6,40.41	Due to increase in receipt of share of net proceeds from Central Taxes.
0030-Stamps and Registration Fees	2,80.44	Information is awaited from the Government.
0037-Customs	3,50.93	Due to increase in receipt of share of net proceeds from Central Taxes.
0038- Union Excise Duties	1,65.83	Information is awaited from the Government.
0039-State Excise	3,07.15	Information is awaited from the Government.
0040-Taxes on Sales, Trade etc.	7,83.66	Information is awaited from the Government.
0041- Taxes on Vehicles	68.32	Information is awaited from the Government.
0042-Taxes on Goods and Passengers	1,71.84	Information is awaited from the Government.
0044- Service Tax	2,42.80	Due to increase in receipt of share of net proceeds from Central Taxes.
0049- Interest Receipts	74.25	Due mainly to more receipt under the head Interest realised on investment of cash balances.
0406- Forestry and Wild Life	72.39	Information is awaited from the Government.
0853- Non-ferrous Mining and Metallurgical Industries	2,01.48	Information is awaited from the Government.
1601- Grants- in-aid from Central Government	12,55.26	Information is awaited from the Government.
The above increase in receipts was partly offset by	decrease mainly under:-	
Major Head of Account	Decrease as compared to 2006-07 (Rupees in crore)	Reasons for decrease
0043- Taxes and Duties on Electricity	88.48	Information is awaited from the Government.
0075- Miscellaneous General Services	3,61.98	Decrease is due to receipt of amount under Debt Consolidation and

Relief Facility for current year only.

STATEMENT NO. 1 – concld.

5. Revenue expenditure during the year 2007-08 (Rs.2,56,01.11 crore) as compared to the previous year 2006-07 (Rs.2,23,62.61 crore) increased by Rs. 32,38.50 crore. The increase was mainly under:-

Major Head of Account	Increase as compared to 2006-07 (Rupees in crore)	Reasons for increase
2039- State Excise	92.84	Information is awaited from the Government.
2049- Interest Payments	1,61.82	Due mainly to more interest payment on Internal Debt.
2055- Police	1,07.98	Information is awaited from the Government.
2071-Pensions and other Retirement Benefits	2,12.60	Due to increase in pension relief and number of Pensioners.
2210- Medical and Public Health	80.14	Information is awaited from the Government.
2225- Welfare of Scheduled Castes, Scheduled Tribes and Other Backward classes	2,64.34	Mainly due to increase in postmatric Scholarship and expenditure on New Training Guarantee Scheme.
2235- Social Security and Welfare	89.52	Information is awaited from the Government.
2236- Nutrition	95.71	Information is awaited from the Government.
2401- Crop Husbandry	2,54.55	Information is awaited from the Government.
2406- Forestry and Wild Life	1,57.68	Information is awaited from the Government.
2501- Special Programmes for Rural Development	3,44.46	Due mainly to expenditure on self Employment Programmes.
2515- Other Rural Development Programmes	1,54.30	Information is awaited from the Government.
2801- Power	4,01.73	Due mainly to more expenditure under Tariff Grant to M.P.E.B.
3054- Roads and Bridges	1,70.74	Information is awaited from the Government.
3604- Compensation and Assignment to Local Bodies and Panchayati Raj Institutions	2,59.98	Due mainly to more expenditure on Tax on Entry of Goods into local areas.
The above increase in expenditure was partly off	set by decrease mainly under:-	
Major Head of Account	Decrease as compared to 2006-07 (Rupees in crore)	Reasons for decrease
2217- Urban Development	1,16.16	Information is awaited from the Government.
2245- Relief on account of Natural Calamities	1,24.12	Information is awaited from the Government.
2425- Co-operation	1,00.19	Information is awaited from the

Government.

STATEMENT NO.2- CAPITAL OUTLAY OUTSIDE THE REVENUE ACCOUNT-PROGRESSIVE CAPITAL OUTLAY TO END OF 2007-08

Sl.No.	Major Head of Account	Expenditure up to 2006-07	Expenditure during 2007-08 (Rupees in crore)	Total
A.	CAPITAL ACCOUNT OF GENERAL SERVICE	CES -		
1.	4055-Capital Outlay on Police	1,02.58	2.27	1,04.85
2.	4058-Capital Outlay on Stationery and Printing	1.54	0.19	1.73
3.	4059-Capital Outlay on Public Works	10.10 3,37.23 2.42.93	70.94	10.10 4,08.17
4.	4070-Capital Outlay on Other Administrative Services	2,42.92 19.36 0.19		2,42.92 19.36 0.19
	Total-A-CAPITAL ACCOUNT OF GENERAL SERVICES	4,60.71 2,53.21	73.40	5,34.11 2,53.21
В.	CAPITAL ACCOUNT OF SOCIAL SER	VICES -		
	(a)-Capital Account of Education, Sports, Art and Culture -			
5.	4202-Capital Outlay on Education, Sports, Art and Culture	1,99.87 5,48.15	1,46.27	3,46.14 5,48.15
	Total-(a) Capital Account of Education, Sports, Art and Culture	1,99.87 5,48.15	1,46.27	3,46.14 5,48.15
	(b)-Capital Account of Health and Family Welfa	are-		
6.	4210-Capital Outlay on Medical and Public Health	3,93.24 1,53.27	1,10.75	5,03.99 1,53.27
7.	4211-Capital Outlay on Family Welfare	8.22 61.26	0.31	8.53 61.26
	Total-(b) Capital Account of Health and Family Welfare	4,01.46 2,14.53	1,11.06	5,12.52 2,14.53
	(c)-Capital Account of Water Supply, Sanitation Housing and Urban Development-	n,		
8.	4215-Capital Outlay on Water Supply and Sanitation	12,54.24 33.66	5,49.27	18,03.51 33.66
9.	4216-Capital Outlay on Housing	32.54 1,67.93	2.00	34.54 1,67.93
10.	4217-Capital Outlay on Urban Development	6,95.34 1,09.28	63.41	7,58.75 1,09.28
	Total-(c) Capital Account of Water Supply, Sanitation, Housing and Urban Development	19,82.12 3,10.87	6,14.68	25,96.80 3,10.87

Figure in bold represent balances retained in M.P. pending allocation between M.P. and Chhattisgarh as per M.P. Re-organisation Act,2000.

_

Sl.No.	Major Head of Account	Expenditure up to 2006-07	Expenditure during 2007-08	Total
			(Rupees in crore)	
В.	CAPITAL ACCOUNT OF SOCIAL SERVICES –concld.			
	(d)-Capital Account of Information and Broadcasting -			
11.	4220-Capital Outlay on Information and Publicity	0.13 3.18		0.13 3.18
	Total-(d) Capital Account of Information and Broadcasting	0.13 3.18		0.13 3.18
	(e)-Capital Account of Welfare of Scheduled C Scheduled Tribes and other Backward Cla			
12.	4225-Capital Outlay on Welfare of Scheduled Castes, Scheduled Tribes and Other Backward Classes	7,32.43 5,41.59	2,42.11	9,74.54 5,41.59
	Total-(e) Capital Account of Welfare of Scheduled Castes, Scheduled Tribes and other Backward Classes	7,32.43 5,41.59	2,42.11	9,74.54 5,41.59
	(g)-Capital Account of Social Welfare and Nut	rition -		
13.	4235-Capital Outlay on Social Security and Welfare	39.12 2,31.86		57.25 2,31.86
	Total-(g) Capital Account of Social Welfare and Nutrition	39.12 2,31.86		57.25 2,31.86
	(h)-Capital Account of Other Social Services-			
14.	4250-Capital Outlay on other Social Services	3.42 13.98		12.12 13.98
	Total-(h) Capital Account of Other Social Services	3.42 13.98		12.12 13.98
	TOTAL-B-CAPITAL ACCOUNT OF SOCIAL SERVICES	33,58.55 18,64.16		44,99.50 18,64.16
C.	CAPITAL ACCOUNT OF ECONOMIC	SERVICES-		
	(a)-Capital Account of Agriculture and Allied			
15.	4401-Capital Outlay on Crop Husbandry	9.37 36.32		9.28 36.32
16.	4402-Capital Outlay on Soil and Water Conservation	90.76 1,18.24	13.31	1,04.07 1,18.24
17.	4403-Capital Outlay on Animal Husbandry	2.98 9.69	8.48	11.46 9.69

Figure in bold represent balances retained in M.P. pending allocation between M.P. and Chhattisgarh as per M.P. Reorganisation Act,2000.

Minus expenditure is due to receipts and recoveries on Capital Account.

25

STATEMENT NO.2- contd.

Sl.No.	Major Head of Account	Expenditure up to 2006-07	Expenditure during 2007-08 (Rupees in crore)	Total
С.	CAPITAL ACCOUNT OF ECONOMIC SERVICES-contd.		(
	(a)-Capital Account of Agriculture and Allied Activities —concld.			
18.	4404-Capital Outlay on Dairy Development			
		7.49		7.49
19.	4405-Capital Outlay on Fisheries	7.76	0.62	8.38
		1.53		1.53
20.	4406-Capital Outlay on Forestry and Wild Life	36.68	11.77	48.45
		1,63.74		1,63.74
21.	4408-Capital Outlay on Food Storage and	29.93	6.77	45.18 ^(p)
	Warehousing	91.42		79.42 (Q)
22.	4415-Capital Outlay on Agricultural Research	0.49		0.49
	and Education	1.92		1.92
23.	4425-Capital Outlay on Co-operation	1,37.24	23.14	1,49.31 ^(a)
		3,32.56		3,32.56
24.	4435-Capital Outlay on Other Agricultural	1.83		1.83
	Programmes	8.42		8.42
	Total-(a) Capital Account of Agriculture and	3,17.04	64.00	$3,78.45^{(P)}$
	Allied Activities	7,71.33	01.00	7,59.33 _(Q)
	(b)-Capital Account of Rural Development -	,		
25.	4515-Capital Outlay on other Rural	17,10.68	4,70.10	21,80.78
	Development Programmes	7,13.95	,	7,13.95
	Total-(b) Capital Account of Rural Development	17,10.68 7,13.95	4,70.10	21,80.78 7,13.95
	(d)-Capital Account of Irrigation and Flood Cor	,		,
26.	4700- Capital Outlay on Major Irrigation	77,73.85	12,28.07	90,01.92
20.	4700- Capital Outlay on Major Hilgation	2,87.77	12,26.07	2,87.77
27.	4701-Capital Outlay on Medium Irrigation	12,93.21	2,40.13	15,33.34
27.	4701-Capital Outlay on Medium imgation	10,44.75	2,40.13	10,44.75
28.	4702-Capital Outlay on Minor Irrigation	13,92.92	5,27.41	19,20.33
20.	4702-Capital Outlay on Willion Hilgation	18,56.11	3,27.41	19,20.33 18,56.11
29.	4705-Capital Outlay on Command Area	1,08.26	9.43	1,17.69
49.	Development	0.41	7. 4 3	0.41
30.	4711-Capital Outlay on Flood Control	15.98	16.29	32.27
50.	Projects	17.62	10.27	17.62
	Total-(d) Capital Account of Irrigation and	1,05,84.22	20,21.33	1,26,05.55
	Flood Control	32,06.66		32,06.66

Figure in bold represent balances retained in M.P. pending allocation between M.P. and Chhattisgarh as per M.P. Reorganisation Act,2000.

⁽P) (Q) (a) See footnote (B)(iii) on page 319.

The amount of Rs.11.07 crore has been proforma reduced from the closing balance to end of the year due to retirement of Capital/disinvestment.

Sr.No.	Major Head of Account	Expenditure up to 2006-07	Expenditure during 2007-08	Total
C.	CAPITAL ACCOUNT OF ECONOMIC SERVICES-contd.			
31.	(e)- Capital Account of Energy- 4801-Capital Outlay on Power Projects	83,27.39 7,91.64	9,03.34	92,30.73 3,12.79 ^(R)
	Total-(e) Capital Account of Energy	83,27.39 7,91.64	9,03.34	92,30.73 3,12.79 (R)
	(f)-Capital Account of Industry and Minerals -			
32.	4851-Capital Outlay on Village and Small Industries	63.39 2,15.82	23.09	86.82 ^(s) 2,15.35 ^(T)
33.	4852-Capital Outlay on Iron and Steel Industries	0.35		0.35
34.	4853-Capital Outlay on Non-ferrous Mining and Metallurgical Industries	1.13 5.18	0.05	1.18 5.18
35.	4854-Capital Outlay on Cement and Non- metallic Mineral Industries	 0.03		0.03
36.	4858-Capital Outlay on Engineering Industries	0.09 0.06		0.09 0.06
37.	4860-Capital Outlay on Consumer Industries			
38.	4875-Capital Outlay on other Industries	11.96 1,02.54 45.59	91.96	11.96 1,94.50 45.59
39.	4885-Other Capital Outlay on Industries and Minerals	1,95.84 87.14	1,50.12 [@]	3,80.73(S) 41.49(T)
	Total-(f) Capital Account of Industry and Minerals	3,62.99 3,66.13	2,65.22	6,63.32 3,20.01
	(g)-Capital Account of Transport -			
40.	5053-Capital Outlay on Civil Aviation	97.80 6.70	4.19	1,01.99 6.70
41.	5054-Capital Outlay on Roads and Bridges	35,56.63 11,65.07	18,65.22	54,21.85 11,65.07
42.	5055-Capital Outlay on Road Transport	6.50 1,41.66		6.50 1,41.66
	Total-(g) Capital Account of Transport	36,60.93 13,13.43	18,69.41	55,30.34 13,13.43

Figure in bold represent balances retained in M.P. pending allocation between M.P. and Chhattisgarh as per M.P. Reorganisation Act,2000.
See footnote (B)(iv) on page 319.
See footnote (B)(i)(ii) on page 319.
See footnote @ on page 282.

⁽R)

⁽s) (T)

STATEMENT NO. 2-contd.

Sl.No.	Major Head of Account	Expenditure up to 2006-07	Expenditure during 2007-08	Total
			(Rupees in crore)	
С.	CAPITAL ACCOUNT OF ECONOMIC SERVICES-concld.			
	(i)-Capital Account of Science Technology and E	Environment-		
43.	5425-Capital Outlay on other Scientific and Environmental Research		2.00	2.00
	Total-(i) Capital Account of Science Technology and Environment		2.00	2.00
	(j)-Capital Account of General Economic Services-			
44.	5452-Capital Outlay on Tourism	92.98 30.33	22.92	1,15.90 30.33
45.	5465-Investments in General Financial and Trading Institutions	 0.04		 0.04
46.	5475-Capital Outlay on other General Economic Services	0.14 14.83	0.03	0.17 14.83
	Total-(j) Capital Account of General Economic Services	93.12 45.20	22.95	1,16.07 45.20
	TOTAL-C- CAPITAL ACCOUNT OF ECONOMIC SERVICES	2,50,56.37 72,08.34	56,18.35	3,07,07.24(x) 66,71.37 (y)
_	GRAND TOTAL	2,88,75.63 93,25.71	68,32.70	3,57,40.85(a) 87,88.74 (y)

EXPLANATORY NOTES

In 2007-08 the Government invested Rs.11,87.13 crore in share capital of Statutory Corporations (Rs.11,38.19 crore), Government Companies (Rs. 17.50 crore), Joint Stock Companies and Banks (nil) and Co-operative institutions (Rs. 31.44 crore).

2. The total net investment of Government in share capital of different concerns at the end of 2005-06, 2006-07 and 2007-08 was Rs.69,65.99 crore, Rs. 81,61.71 crore and Rs. 88,44.99(*) respectively which includes Rs.10,82.58(*) crore, the balance of composite State of M.P. yet to be allocated between M.P. and Chhattisgarh. The dividend received therefrom was Rs.5.72 crore (0.08 per cent), Rs. 14.44 crore (0.18 Percent) and Rs. 59.23 crore (0.67 percent) respectively.

Further details are given in Statement No. 14 and Appendix - I.

3. As on 31 March 2008 there were seven State Trading schemes viz., purchase and Sale of Tendu leaves, minor forest produce, timber, bamboos, Sal Seeds, Khair and Grain supply scheme.

Figure in bold represent balances retained in M.P. pending allocation between M.P. and Chhattisgarh as per M.P. Reorganisation Act,2000.

⁽a) See footnote (a) on page 25.

⁽x) (y) See footnote (B) on page 319.

^{*} See footnote @,(A) and (B) on page 319.

STATEMENT NO. 2- concld.

- The Proforma accounts of these undertakings/schemes were in arrears (June 2008) from the year shown against each:-4.
- (i) Forest Department:-
 - (a) Purchase and Sale of Tendu Leaves (b) Minor Forest Produce State Trading in Timber (c) (d) State Trading in Bamboos 1983-84

State Trading in Sal Seeds (e)

(f) State Trading in Khair

The Proforma accounts for the years 1979-80 to 1982-83 received in January 1987 could not be certified as these did not represent true and fair picture of accounts for the following reasons:-

- (1) The difference in the credit and debit opening balances Rs. 7,32.92 lakh had not been accounted for.
- (2) The account did not cover the transactions relating to sales, stock, debtors, creditors liabilities of all divisions. Purchase through agents and expenditure statement were not made available to Audit.
- (3) The account did not indicate whether the transactions of Madhya Pradesh Export Corporation, being an agent of State Government were considered for incorporation in proforma accounts.
- (4) There was a difference of Rs. 17.97 lakh being under charge of depreciation to net Revenue Account as compared to the depreciation shown in the fixed assets schedule.
- (5) Losses amounting to Rs. 0.78 lakh due to theft/fire during 4 years ending March 1983 were not accounted for (Balaghat Circle).
- (6) Closing stock which is valued at cost or market rate whichever is less, was overvalued to the extent of Rs.1,56.85 lakh. Mode of calculation of the value of closing stock was not exhibited.
- (7) The liabilities did not reflect the sales tax, payable and undischarged liabilities towards Audit Fee. The position was again intimated to the concerned authorities but the replies are awaited (June 2008).

(ii) Food Department:-

Grain Supply Scheme

1974-75

Mention was made in paragraphs 7.2, 7 and 7.2 of the Reports of the Comptroller and Auditor General of India for 1975-76, 1978-79 and 1982-83 (Civil) respectively about non-receipt of recast accounts upto 1969-70. Mention was also made in paragraph 7.2 of the Report ibid for 1982-83 that the proforma accounts of the scheme for the years 1970-71 to 1973-74 could not be certified as these were based on departmental figures which were not reconciled with those booked by the Accountant General (A&E). The Public Accounts Committee in their 57th Report observed (March 1984) that non-preparation of Proforma accounts based on reconciled figures since 1956-57 showed indifference of the department and recommended (March 1984) that accounts from 1956-57, based on reconciled figures should be furnished immediately. The Director of Food and Civil Supplies who was approached in February and September 1988, expressed his inability to produce the desired records to Audit. Recast accounts upto 1973-74 and Proforma accounts for 1974-75 and onwards are still awaited (June 2008).

(iii) Milk Supply Schemes :-

The Management of Milk Supply Schemes at Bhopal and Indore was transferred to Madhya Pradesh State Dairy Development Corporation Limited from 1st January 1979 and that of Milk Supply Scheme at Gwalior and Jabalpur were transferred to Madhya Pradesh State Dairy Development Federation Limited with effect from 9th February 1981. The Proforma Accounts of these schemes could not be certified due to difference in Trial Balance, large amount kept under suspense and initial record were stated to have been misplaced. The terms and conditions of transfer of schemes and value of assets transferred, are yet to be finalised by the Government. The matter was reported to Government reply is awaited (June 2008).

STATEMENT NO. 3 - FINANCIAL RESULTS OF IRRIGATION WORKS

FINANCIAL RESULTS OF IRRIGATION WORKS

																			(Rup	ees in lakh)
Sl. No.	Name of Project	Capital outlay during the year		Capital outlay to the end of year		Revenue Receipts during the year		Revenue for gone/re mission of revenue during	Total revenue during the year	Working expenses and maintenance he charges during the year		Net revenue excluding interest			Net profit or loss after meeting interest					
		Dir ect	Indi- rect	Total	Dir- ect	Indi- rect	Total	Direct revenue Public works receipts	Indi rect receipts	Total	the year		Dir- ect	Indi- rect	Total	Surplus of rev- nue over expendi- ture or excess of expendi- ture over revenue	Rate percent on capital outlay to the end of the year	Interest on capital outlay	Surplus of rev- enue over expendi- ture or excess of expendi- ture over revenue	Rate percent on capital outlay to the end of the year

Information not received

FINANCIAL RESULTS OF ELECTRICITY SCHEMES

Sl. No.	Name of projects	Direct Capital outlay		Gross revenue during	Working expenses			Net revenue exclud	ling interest	Interest on capital	Net profit or loss after meeting interest	
		During	To end of	-	Depreciation	Direct working expenses	Total working expenses	Surplus of revenue over expenditure, (+) or excess of expenditure over revenue(-)	Rate percent on capital to end of the year	outlay	Surplus of revenue over expenditure (+) or excess of expenditure over revenue(-)	Rate per cent on capital outlay to end of the year

Information not received

The administrative accounts of Irrigation Department are categorised as productive or unproductive according as the net revenue (gross revenue less working expenses) derived from each work on the expiry of ten years from the date of closure of construction estimates covers or does not cover the prescribed annual interest charges on capital invested.

As complete information for preparation of capital and revenue accounts was not furnished, the accounts for 1959-60 and onwards could not be prepared so far. In November 1963, Audit suggested to State Government as follows:-

- (i) Proforma accounts of minor works (costing up to Rs.15 lakh) need not be prepared;
- (ii) Accounts of medium works (costing between Rs.15 lakh and Rs.5 crore) may be prepared once in five years; and
- (iii) Accounts of major works (costing more than Rs.5 crore) may be prepared annually.

The suggestions were accepted by the Government in June 1969. However, the list of projects/works for which the Administrative Accounts need to be prepared has neither been furnished by the Engineer-in-Chief nor the tentative list suggested by Audit in August 1971 has yet been confirmed by the State Government. Particulars, such as date of completion of project/work, date of letting out of water for irrigation, irrigation potential created and utilised, revenue realised, forgone or remitted, etc. relating to individual projects/works have not been furnished and the figures of capital outlay shown in several cases did not agree with the accounts figures. Despite the matter being pursued with Engineer-in-Chief and the Government in the Water Resources Department, complete data for the preparation of the Administrative Accounts has not so far been received from the Department (June 2008).

STATEMENT NO. 4 - DEBT POSITION

(i) Statement of Borrowings

Nature of Debt	Balance on 1st April 2007	Receipts during the year	Repayments during the year	Amount on 31st March 2008	Net increase (+) decrease (-)
		(Rupees in crore)		
1. PUBLIC DEBT -					
Internal Debt of the State Government	ment -				
(a) Market Loans	1,13,09.39	18,75.00	5,37.94	1,26,46.45	+13,37.06
(b) Loans from the Life Insurance Corporation of India	1,53.39		3.56	1,49.83	-3.56
(c) Loans from the National Bank for Agricultural and Rural Development	15,33.44	6,52.70	1,47.72	20,38.42	+5,04.98
(d) Loans from General Insurance Corporation of India	18.03		1.46	16.57	-1.46
(e) Loans from National Co-operative Development Corporation	17.53	30.89	15.45	32.97	+15.44
(f) Compensation and other Bonds	35,76.94		3,13.55	32,63.39	-3,13.55
(g) Loans from the State Bank of India and other Banks	1,22.19		0.23	1,21.96	-0.23
(h) Loans from other Institutions	7,63.22	27.29	1,02.00	6,88.51	-74.71
(i) Ways and Means Advances from the Reserve Bank of India					
(j) Special Securities issued to Nation Small Savings Fund of Central Government	al 1,41,72.56	2,46.05	1,18.22	1,43,00.39	+1,27.83
Total- Internal Debt of the State Government	3,16,66.69	28,31.93	12,40.13	3,32,58.49	+15,91.80
Loans and Advances from the Central Government	86,79.70	5,39.02	4,36.87	87,81.85	+1,02.15
TOTAL - PUBLIC DEBT	4,03,46.39	33,70.95	16,77.00	4,20,40.34	+16,93.95
2. SMALL SAVINGS, PROVIDENT FUNDS, ETC.	70,81.73 ^(p) 5,61.49	14,38.86	12,45.60	72,74.99 5,61.49 ⁽¹⁾	+1,93.26
TOTAL - DEBT	4,74,28.12 _(p) 5,61.49	48,09.81	29,22.60	4,93,15.33 5,61.49 (1)	+18,87.21

Includes Rs. 3,63.06 crore received by the State Government on account of Debt Consolidation and Relief Facility to State under recommendations of the Twelfth Finance Commission from Government of India.

⁽p) Decreased by Rs. 0.78 crore due to proforma transfer to Chhattisgarh.

⁽¹⁾ Represent balances not yet apportioned between M.P and Chhattisgarh due to non-receipt of employee-wise/ location-wise details from Government.

STATEMENT NO. 4 - contd.

(i) Statement of Borrowings - contd.

Amount received as subscription towards various market loans and lying in deposits (Major Head 8449-Other Deposits) at the end of the year was nil.

No law under Article 293 of the Constitution has been passed by the State Legislature laying down the limits within which the Government may borrow on the security of the Consolidated Fund of the State.

EXPLANATORY NOTES

- 1. The indebtedness of State Government increased by Rs.18,87.21 crore during the year.
- 2. Full particulars of the loans and other debts are available in Statement No. 17.
- 3. Internal Debt of the State Government:- It comprises long term loans raised from open market, borrowings of temporary character to cover resource gaps and loans obtained by the Government from autonomous bodies.

Open Market Loans:- All loans raised by the Government from open market which have a currency of more than twelve months are grouped under this category of debt.

During the year the Government floated loans:- Rs.6,25.00 crore (8.49 percent Madhya Pradesh Government Stock,2017), Rs. 7,50.00 crore(8.40 percent Madhya Pradesh Government Stock 2017 2nd Series), Rs. 5,00.00 crore (8.43 percent Madhya Pradesh Government Stock 2017) at par. The loans bear interest rate of 8.49, 8.40 and 8.43 percent per annum and are redeemable at face value in 2017. The total amount subscribed was Rs. 18,75.00 crore (in cash: Rs. 18,75.00 crore by conversion of loans due for repayment: Rs. Nil)

The 13.05 percent Madhya Pradesh State Development Loan 2007, 13 percent Madhya Pradesh State Development Loan 2007 and 12.30 percent Madhya Pradesh State Development Loan 2007 discharged during the year 2007-08. A sum of Rs. 2,92.04 crore, Rs. 1,31.48 crore and Rs. 1,14.18 crore respectively was repaid during the year leaving a balance of Rs. 0.06 crore, Rs.0.01crore and Rs. 21thousand respectively against these loans at the end of the year.

Short term borrowings: This class of debt comprises borrowings of a purely temporary character repayable within twelve months such as ways and means advances from Reserve Bank of India.

There was nil balance at the beginning of the year under Ways and Means advances. During the course of the year no amount was obtained and repaid, leaving a nil balance at the end of the year. No interest was also paid during the year.

Further particulars are given in Statement No. 7.

Loans from autonomous bodies: This category of borrowing embraces loans obtained by the Government from various autonomous bodies, such as the Life Insurance Corporation of India, National Bank for Agriculture and Rural Development, State Bank of India, National Co-operative Development Corporation, Housing and Urban Development Corporation, Rural Electrification Corporation, General Insurance Corporation of India, National Capital Region Planning Board, NTPC and Compensation and Other Bonds.

During the year, the Government received Rs.7,10.88 crore as loans from such bodies and made repayment of Rs.5,83.97 crore. The balance of such loans outstanding at the end of 31st March 2008 was Rs.63,11.65 crore. Government paid Rs.4,70.08 crore as interest to various autonomous bodies on loans received from them.

At the end of March 2008, the Government held Rs.1,43,00.39 crore under Special Securities issued to National Small Savings Fund of Central Government and paid Rs.14,19.17 crore as interest.

Full particulars of loans from autonomous bodies are given in Annexure to Statement No. 17.

STATEMENT NO. 4 - contd.

(i) Statement of Borrowings - concld.

Loans from Government of India :- Loans from Government of India formed 20.89 per cent of the total Public Debt on 31st March 2008.

Details of loans taken by the State Government from the Government of India are given in Statement No. 17.

Rupees 5,39.02 crore were received from the Government of India as loans during the year. The State Government paid Rs.4,36.87 crore towards repayment of loans and Rs.6,94.24 crore on account of interest during the year 2007-08.

In case of loans for rehabilitation of displaced persons and repatriates etc., the recovery of all pre- 1974 loans and 'Relending' loan received during the years 1974-75 to 1983-84 has been waived and the balance of Rs. 52.68 lakh on 31st March 1989 has to be written off under orders of Government of India.

Arrangement for amortisation:- The State Government is of the view that except where it may be obligatory to do so, provision for amortisation of loans received from the Government of India should be made out of revenues only where sufficient revenue resources are available to finance such amortisation arrangements. They have not considered it necessary to make arrangements for amortisation of any such loans.

Small Savings, Provident Funds, etc.:- This head which formed 15.71 per cent of the total debt of the Government at the end of 2007-08 comprises mainly provident fund balances of Government servants and balance in the State Government Insurance Fund.

(ii) Other Obligations

In addition to the above, the balance at the credit of earmarked and other funds, as also certain deposits, to the extent to which these have not been invested but are merged with the general cash balances also constitute the liability of the Government. Such liability at the end of 2007-08 was Rs.54,34.04 crore as shown below:

Nature of obligations	Balance on 1st April 2007	Receipts during the year	Repayments during the year	Balance on 31st March 2008	Net increase (+) decrease(-)
		(Ruj	pees in crore)		
Interest bearing obligations such as deposits of State Electricity Board and security deposits from consumers of electricity	4,79.71 -2.38	33.45	27.41	4,85.75 -2.38 (2)	+6.04
Non-interest bearing obligations such as Civil Deposits, deposits of local funds, earmarked funds, etc.	47,09.86 1,02.46	59,71.71	58,33.36	48,48.21 1,02.46 (3)	+1,38.35
TOTAL	51,89.57 1,00.08	60,05.16	58,60.77	53,33.96 1,00.08	+1,44.39

Further details are given in Statements No. 16 and 19.

⁽²⁾ Represents balances not yet apportioned between M.P. and Chhattisgarh due to non-receipt of employee-wise details from Government.

⁽³⁾ Represents balances not yet apportioned between M.P. and Chhattisgarh, pending decision of Government of India.

STATEMENT NO. 4 - concld.

(iii) Service of Debt

(a) Interest on debt and other obligations: The outstanding gross debt and other obligations and the net amount of interest charges met therefore, from revenue during 2006-07 and 2007-08 are shown below:-

		2006-07	2007-08	Net increase(+) decrease(-) during the year
			(Rupees in	crore)
Gross	debt and other obligations	(4)		
	nding at the end of the year	5,32,79.26 (x)	5,53,10.86	+20,31.60
Intere	st paid by Government -			
(i)	On Public Debt and Small Savings, Provident			
	Funds, etc.	39,23.24	40,87.72	+1,64.48
(ii)	On other obligations	1,05.71	1,03.05	-2.66
	Total	40,28.95	41,90.77	+1,61.82
Deduc	et - Interest received by Government -			
(a)	Interest received on loans and advances given by Go	overnment -		
(1)	Interest on loans to Madhya Pradesh State Electricity Board			
(2)	Interest on other loans and advances	13.71	29.22	+15.51
(b)	Interest realised on investment of			
(0)	cash balances	1,14.25	1,75.77	+61.52
Total	(a) and (b)	1,27.96	2,04.99	+77.03
Net ar	mount of interest charges	39,00.99	39,85.78	+84.79
1	Demonstrate of Commerciation and the			
1.	Percentage of gross interest to gross debt	7.56	7.58	+0.02
2.	Percentage of gross interest to			
	total revenue receipts	15.68	13.66	-2.02
3.	Percentage of net interest to total	15.18	12.99	-2.19
	revenue receipts	13.16	12.99	-2.19

In addition, there were certain other miscellaneous interest receipts (Rs.1.99 crore) and if these are taken into account, the net burden of interest on the revenue would be Rs.39.83.79 crore or 12.98 per cent of the total revenue receipts.

The Government also received during the year Rs.59.23 crore by way of dividend on investments in commercial and industrial undertakings, etc.

Appropriation for reduction or avoidance of debt :- The terms notified for the loans floated since 1976-77 did not make it obligatory on the part of Government to make these arrangements and hence during 2007-08 no provision was made.

Includes Rs.6,61.57 crore (Rs.5,61.49 crore+1,00.08 crore) retained in M.P as explained in footnotes (1), (2) and (3) on pages 30 and 32.

⁽x) See footnote (p) on page 30.

STATEMENT NO. 5 - LOANS AND ADVANCES BY STATE GOVERNMENT

(i) Statement of Loans and Advances

Categories of loans and advances	Balance outstanding on 1st April 2007	Paid during the year	Repaid during the year	Balance outstanding on 31 st March 2008	Net addition during the year
		(Rup	ees in crore)		
F - LOANS AND ADVANCES -					
(1) Loans for General Services -					
Miscellaneous General Services	7,12.09	2,58.23	24.39	9,45.93	+2,33.84
(2) Loans for Social Services -					
(i) Education, Sports, Art and Culture	13.69	4.00	0.21	17.48	+3.79
(ii) Health and Family Welfare	3.58			3.58	
(iii) Water Supply, Sanitation, Housing and Urban Development	9,64.99 1,67.98	3,34.03	2.06	12,96.96 1,67.98	+3,31.97
(iv) Welfare of Scheduled Castes, Scheduled Tribes and Other Backward Classes	7.57 0.58			7.57 0.58	
(v) Social Welfare and Nutrition	3.39		0.15	3.24	-0.15
(vi) Other Social Services	1.78			1.78	
Total -(2)-Loans for Social Services	9,95.00 1,68.56	3,38.03	2.42	13,30.61 1,68.56	+3,35.61
(3) Loans for Economic Services -				,	
(i) Agriculture and Allied Activities	2,69.86 81.92	38.89	17.46	2,91.29 81.92	+21.43
(ii) Rural Development	1.60			1.60	
(iii) Irrigation and Flood Control	14.79			14.79	
(iv) Energy	3,92.16 18,19.17	5,19.68	0.75	9,11.09 18,19.17	+5,18.93

Figures in bold font represent balances of composite State of M.P. yet to be allocated between M.P. and Chhattisgarh as per M.P. Re-organisation Act, 2000.

(i) Statement of Loans and Advances - concld.

Categories of loans and advances	Balance outstanding on 1st April 2007	Paid during the year	Repaid during the year	Balance outstanding on 31 st March 2008	Net addition during the year
		(Rup	ees in crore)		
F -LOANS AND ADVANCES - co (3) Loans for Economic Services -					
(v) Industry and Minerals	2,02.32 26.37		61.81 ^(x)	1,40.51 26.37	-61.81
(vi) Transport	35.98 23.18			35.98 23.18	
(vii) General Economic Services	 0.12			 0.12	
Total-(3) Loans for Economic Services	9,16.71 19,50.76	5,58.57	80.02	13,95.26 19,50.76	+4,78.55
(4) Loans to Government Servants	-37.79 68.12	0.05	-1.58	-36.16 ⁽¹⁾ 68.12	+1.63
(5) Loans for miscella- neous purposes	0.04			0.04	
TOTAL-F-LOANS AND ADVANCES	25,86.05 21,87.44	11,54.88	1,05.25	36,35.68 21,87.44	+10,49.63

Detailed account of each loan is given in Statement No. 18.

(ii) Recoveries in arrears

Detailed account of certain classes of loans and advances are maintained by the Accountant General (Accounts & Entitlements) while of others are maintained by officers of State Government.

(i) Loans, the detailed accounts of which are maintained by officers of the State Government -

Complete information about arrears in recovery of loans and advances, the detailed account of which are maintained by departmental officers, has not been supplied to the Accountant General.

Figures in bold font represent balances of composite State of M.P. yet to be allocated between M.P. and Chhattisgarh as per M.P. Re-organisation Act, 2000.

Includes Rs.60.00 crore of conversion of loan into investment of M.P. Financial Corporation and Rs.1.60 crore misclassified under 0852-Industries in 1995-96.

⁽¹⁾ Minus balance is due to non-apportionment of balances.

(ii) Recoveries in arrears-contd.

According to the information received so far (June 2008), recovery of Rs.21.04 crore (principal) was outstanding as on 31st March 2008. Details are shown below:-

Nature of loan			Amount under default			
			Principal	Interest		
(1)	3.6.11	10.1	(Rupees in crore	e)		
(1)		cal Schemes -				
	(i)	Loans to students of Medical Colleges	0.08			
	(ii)	Loans to students of Pre- Medical Board Examination	(a)			
	(iii)	Loans and Advances to Ayurved Arogya Dham, Chitrakoot	3.50			
(2)	Educa	Loans for prosecution of studies in technical education, University and other higher education and other educational loans	10.96	(*)		
(3)	Rural	Development Schemes - Loans for other Rural Development Programmes	1.60	(*)		
(4)	Social	Welfare and Nutrition Schemes -				
	(i)	Loans for rehabilitation of displaced persons from Pakistan	(b)	(*)		
	(ii)	Loans for (a) educated unemployed and (b) Self-employment under Employment Promotion Programme	2.23	(*)		
	(iii)	Loans to sufferers of disturbances	(c)	(*)		
	(iv)	Loans under Agriculture Loans Act	0.09	(*)		
	(v)	Other Miscellaneous loans	0.47	(*)		
(5)	Other	Social Service Schemes -				
()	(i)	Loans to Gwalior Mela Committee	0.01	(*)		
	(ii)	Loans to Muslim Wakf Board	(d)	(*)		
	(iii)	Loans to educated unemployed	0.30	(*)		
	(iv)	Loans under employment and special employment Programmes	1.46	(*)		
	(v)	Loans to agriculturists and non-agriculturists	0.01	(*)		

⁽a) Actual is Rs. 24338 only.

⁽b) Actual is Rs. 16357 only.

⁽c) Actual is Rs. 34444 only.

⁽d) Actual is Rs. 27000 only.

The information about the position of interest under default is awaited from the Departments concerned.

STATEMENT NO. 5 - concld.

(ii) Recoveries in arrears-concld.

Natur	Nature of loan		A	mount under default
			Principal	Interest
			(R	Rupees in crore)
(6)	Triba	l Areas Sub-Plan-		
		Loans for Tribal Areas Sub-Plan Schemes	0.24	(*)
(7)	Misce	ellaneous Loans -		, ,
	(i)	Loans to land holders and other notabilities	(e)	(*)
	(ii)	Loans granted by the acceding States of erstwhile Madhya Bharat and Vindhya Pradesh regions	0.09	(*)
-		Total	21.04	(*)

(ii) Loans, the detailed accounts of which are maintained by Accounts Office :-

Out of the loans and advances by the State Government, the detailed account of which are maintained by Accountant General (Account & Entitlements), recovery of Rs.8,48.38 crore (principal) was in arrears at the end of March 2008.

Analysis of the arrear amounts of principal and interest is shown below :-

	Principal	Interest
	(Rupees in cro	re)
Default up to March 2008	8,48.38	@
Total	8,48.38	

^(*) See footnote (*) on page 36.

⁽e) Actual is Rs. 35188 only. Information is awaited.

STATEMENT NO. 6 - GUARANTEE GIVEN BY THE GOVERNMENT OF MADHYA PRADESH IN RESPECT OF LOANS, ETC. RAISED BY STATUTORY CORPORATIONS, GOVERNMENT COMPANIES, LOCAL BODIES AND OTHER INSTITUTIONS

- 1. Guarantees have been given by the Government to discharge certain liabilities like loans raised by Statutory Corporations, Government Companies, Joint-Stock Companies, co-operative institutions, local bodies, firms and individuals, etc. These guarantees constitute contingent liabilities on the State Revenue.
- 2. The total guarantees on 31st March 2008 were for Rs.1,20,86.00 crore against which sums guaranteed and outstanding on that date (to the extent information was received) were Rs.7,58.58 crore.
- 3. No law under Article 293 of the Constitution has been passed by the State legislature laying down the limits within which the Government may give guarantee on the security of the Consolidated Fund of the State.
- 4. Under the rules framed by the Government (February 1977), guarantee fee is charged from the principal debtor, unless exempted specifically. The proceeds of the fee so realised are credited to the revenue of the Government. During the year 2007-08 a sum of Rs.2,87.52 lakh was recovered as guarantee fees and credited to Government Account.
- 5. The State Government has constituted a Guarantee Redemption Fund amounting to Rs.1,03,71.78 lakh during 2005-06, out of this the State Government has invested the amount of Rs.1,01,51.29 lakh in 6.35% Government Securities 2020 (including interest of 110 days charged by the R.B.I. amounting to Rs. 2,20.49 lakh). During 2006-07 an amount of Rs. 1,03,80.18 lakh was credited to the Fund and the entire amount was invested in 4.88% Government securities 2008. During 2007-08 an amount of Rs.1,00,00.00 lakh was credited and the entire amount was invested in 4.88% Government Securities 2009. At the end of 2007-08 there was a balance of Rs. 3,05,31.47 lakh under Fund and Investment Account.
- 6. Sums paid by the Government in the event of invocation of the guarantees are initially charged to the Consolidated Fund of the State under the concerned loan head and irrecoverable sums are finally transferred to the Guarantee Reserve Fund. The total amount paid by the Government on this account and to be recovered from various parties at the end of 31st March 2008 was Rs.4.04 lakh, brief particulars of which are as follows:-

Sl. No.	To whom paid	Party on whose behalf guarantees were given	Amount of loans, etc. guaranteed	Amount paid and outstanding for recovery at the end of March 2007	Amount paid during 2007-08	Amount recovered during 2007-08	Balance recove- rable at the end of March 2008
		8 **	Rs.	Rs.	Rs.	Rs.	Rs.
1.	Madhya Pradesh Financ- ial Cor- poration, Indore	The New Bhopal Textile Ltd., Bhopal	1000000	403666	A	A	(a) 403666
	Total		1000000	403666	A	A	(a) 403666

_

⁽a) Recovery of balance is under correspondence with the Government.

A Information is awaited.

The guarantees given by the Government are shown below:-

	M	aximum amount	Maximum	Sums guaranteed		Guarantee Fees	
		aranteed as on	amount	outstanding		Receivable	Received
		l st March 007	guaranteed (Principal	on 31 st March Principal	2008 Interest		
	20)O /	only)	(Rupees in l			
			omy)	(Rupees III I	akii)		
(a)	Working Capital raised						
	by the Madhya Pradesh Financial Corporation,						
	Indoreand dividend thereon	88,29.00	88,29.00	19,50.39			
(b)	Loans, debentures, bonds,	00,22100	33,23100	17,00.07	••		
` /	etc., raised by -						
(1)	Madhya Pradesh Financial	1,94,38.50	1,94,38.50	1,33,64.93			
	Corporation	2,37,00.00	$2,87,00.00^{(1)}$,			
(2)		(0.24.0(.20	60 24 64 0 = ())		2 41 44	1 60 01
(2)	Statutory Corporations and Boards	60,34,96.30 3,15,88.73	60,34,61.05 ⁽²⁾ 3,22,34.27 ⁽³⁾	⁹ 4,13,21.27	A	2,41.44	1,60.01
	and Doards	3,13,00.73	3,22,34.27				
(3)	Government Companies	1,77,35.62	1,83,31,57 ⁽⁴⁾		73,02.38	7,86.82	32.77
		28,79.05	28,86.55 ⁽⁵⁾)			
(4)	Joint-Stock Companies	43,95.88	43,95.88	A	A		
(5)	Co-operative Banks and	35,68,82.99	27,76,94.14 ⁽⁶	1,53,75.49	24,13.34	19,45.06	10.00
` /	Societies	15,01,54.50	18,94,10.43 ⁽				
(6)	Municipalities, Corporation	s 2,06,00.11	2,04,93.32(8	A A	A	3,45.24	50.00
	and Townships	13,81.00	13,81.00				
(7)	Other institutions	13,44.07	13,44.07	33.59	A	5.17	
	Total	1,03,27,22.47	95,39,87.53	7,58,57.75	97,15.72	33,23.73	2,52.78 [@]
		20,97,03.28	25,46,12.25				

Figures in bold font represent balances of composite State of M.P. yet to be allocated between M.P. and Chhattisgarh as per M.P. Re-organisation Act, 2000.

New Guarantee for Rs.50,00.00 lakh of M.P.Financial Corporation, Indore received during the year.

New Guarantee for Rs.7.50 lakh transferred from Cooperative Banks and Societies during the year.

Guarantee prior to 1.11.2000 for Rs.1,06.79 lakh of Jabalpur Development Authority cancelled during the year.

Old Guarantee prior to 1.11.2000 for Rs.35.25 lakh of M.P.Gramin and Avas Mandal, Bhopal cancelled during the year.

Guarantees for Rs. 8,24.46 lakh of M.P.State Land Development Corporation, Bhopal cancelled and guarantee for Rs. 14,70.00 lakh of M.P. Housing Board, Bhopal received during the year.

Guarantee prior to 1.11.2000 for Rs.30,00.00 lakh of M.P. State Nagrik Apurti Nigam, Bhopal cancelled and old guarantee for Rs.35,95.95 lakh transferred from Cooperative Banks and Societies during the year.

Guarantees prior to 1.11.2000 for Rs. 42.90 lakh of Cooperative Marketing Federation, Rs.7,35,00.00 lakh of M.P. State Cooperative Bank Ltd. Bhopal, Rs. 20,50.00 lakh of M.P. State Cooperative Scheduled Castes Finance and Development Corporation, Bhopal cancelled during the year and old guarantee of Rs. 35,95.95 lakh transferred to Government Companies.

New Guarantees for Rs.50,86.57 lakh of M.P. State Scheduled Caste Finance and Development Corporation cancelled and guarantee for Rs.7.50 lakh of M.P. State Vikas Nigam transferred to Government companies and new guarantees for Rs.2,00,00.00 lakh of M.P. State Corporation Marketing Federation Bhopal, Rs. 1,78,00.00 lakh of M.P. State Cooperative Bank Ltd. Bhopal, Rs.5,50.00 lakh of Krishak Cooperative Sugar Mill, Narayanpur, Guna and Rs. 60,00.00 lakh of M.P. State Co-operative Scheduled Caste Finance and Development Corporation, Bhopal received during the year.

[©] Differs by Rs.34.74 lakh from total guarantee fees received (Rs.2,87.52 lakh.), institution wise details are awaited from the treasuries.

STATEMENT NO.6-contd.

Particulars of guarantees given by the Government and outstanding on 31st March 2008 are shown below:-

	ϵ	3	\mathcal{E}			
Sl. No.	Public or other body on whose behalf guarantee has been given and brief nature of guarantees	Maximum amount guaranteed as on 31 st March 2007 (Rupees in l.	Maximum amount guaranteed (Principal only) akh)	Sums guarante outstanding on 31st March Principal Int	2008	
		(respect in r	w)			
1.	Statutory Corporations and Boards (8) ^(*) -					
(i)	Guarantee to Government of In	ndia				
	(Director General of Supplies	and				
	Disposals and Railway Board)	for Unlimited		Not applic	cable	
	payment of cost of stores,			being contin	uous	
	freight and other dues by			guara	antee	
	Madhya Pradesh Electricity Bo	oard				
(ii)	Guarantee for repayment					
	of capital and payment of					
	3-1/2 per cent dividend thereon	n 88,29.00	88,29.00	19,50.39		
(iii)	Guarantee for repayment of loa	ans/				
	overdraft, amount raised by iss	sue				
	of bonds/ debentures and accep	ptance				
	of fixed deposits, etc. and					
	payment of interest at		(2)			
	stipulated rates	62,29,34.80 5,52,88.73	62,28,99.55 ⁽²⁾ 6,09,34.27 ⁽¹⁾	5,46,86.20(a)	A	
Tota	l- Statutory Corporations and B	oards				
	including Madhya Pradesh	63,17,63.80	63,17,28.55	5,66,36.59(b)	A	
	Financial Corporation	5,52,88.73	6,09,34.27			
(a)	Details regarding sums guarante	eed and outstanding on	31st March 2008 r	relating to the Sta	atutory Corp	orations and Boards-
Sl.	Public or other body	Maximum amount	Maximum	Sums guarant	teed	
No.	•	guaranteed as on	amount	outstanding		
		31 st March 2007	guaranteed	on 31st Marc		
	nature of guarantees		(Principal	Principal In		
	S	(Rupees in lakh)	only)	1		
(i)	Madhya Pradesh	56,22,52.46	56,22,52.46	3,41,68.13	A	
` /	Electricity Board	1,15,13.00	1,15,13.00	, ,		
· · · · ·)	, ,				

12,56.60

2,56.07

Closed Closed

Nil

Nil

12,56.60

2,56.07

Madhya Pradesh Slum

Warehousing Corporation

Clearance Board

(iii) Madhya Pradesh State

(ii)

Figures in bold font represent balances of composite State of M.P. yet to be allocated between M.P. and Chhattisgarh as per M.P. Re-organisation Act, 2000.

^(*) Figures in brackets in this Statement indicate the number of bodies, institutions, etc.

See footnote (2) on page 39.

See footnote (1) on page 39.

See footnote (3) on page 39.

STATEMENT NO.6 -contd.

Details regarding sums guaranteed and outstanding on 31st March 2008 relating to the Statutory Corporations and (a)

SI. No.	on whose behalf guarantee has been given and brief nature of guarantees	Maximun guarantee 31 st Marc	d as on	Maximum amount guaranteed (Principal	outstand on 31st M	Sums guaranteed outstanding on 31st March 2008 Principal Interest	
		(Rup	ees in lakh)	only)	. 1		
(iv)	Madhya Pradesh State Road		60,05.00	60,05.00			
	Transport Corporation,Bhop	al	25,00.00	25,00.00	A	A	
(v)	Madhya Pradesh Housing Bo	oard 3	,36,90.92	3,36,90.92	71,53.14	A	
		1	,63,06.27	1,77,76.27(3	5)		
(vi)	Madhya Pradesh Rajya Bhur	mi					
	Vikas Nigam		12,69.46	4,45.00 (3	B) A	A A	
(vii)	Madhya Pradesh Gramin Aw	vas Mandal	35.25	(2	Ni Ni	l Nil	
	Total		,34,96.30	60,34,61.05	4,13,21.27	7 Nil	
		3	,15,88.73	3,22,34.27			

Includes statutory guarantees of Rs.59,53,02.50 lakh (amount outstanding Rs.1,53,15.32 lakh). Concern wise details (b) are as under:-

Sl. No.	Public or other body on whose behalf guarantee has been given and brief nature of guarantees	Maximum amount guaranteed as on 31st March 2007	Statutory guarantee	Sums gua outstar on 31st Ma Principal	nding arch 2008
			(Rupees in	n lakh)	
(1)	Madhya Pradesh Financial				
	Corporation, Indore-				
	Share Capital (Sec.6(i)	88,29.00	88,29.00	19,50.39	
	Bonds (Section 7 (ii)	1,94,38.50	1,94,38.50	1,33,64.93	
		2,37,00.00	2,87,00.000	1)	
(2)	Madhya Pradesh State	60,05.00	60,05.00	Α	A
	Road Transport Corporation	25,00.00	25,00.00		
(3)	Madhya Pradesh Electricity				
	Board (Section 66)	52,98,30.00	52,98,30.00	A	A
	Total	56,41,02.50	56,41,02.50	1,53,15.32	A
		2,62,00,00	3.12.00.00		

Figures in bold font represent balances of composite State of M.P. yet to be allocated between M.P. and Chhattisgarh as per M.P. Re-organisation Act, 2000.

See footnote (1) on page 39. (1)

See footnote (2) on page 39. (2)

See footnote (3) on page 39. (3)

STATEMENT NO.6 -contd.

Sl. Public or other body on
No. whose behalf guarantee
has been given and brief
nature of guarantees

Maximum amount guaranteed as on 31st March 2007 guaranteed (Principal only)

Sums guaranteed outstanding on 31st March 2008 Principal Interest

(Rupees in lakh)

2. Government Companies (17)(*) Guarantee for repayment of
loans and amounts raised by
issue of debentures/bonds
for purchase of pulses, Jwar,
Wheat, edible oil, animal feed,
steel, tractors, equipments,
machinery, etc., and commercial
Plantation of Sagon, bamboo's
and payment of interest thereon

1,77,35.62 28,79.05

1,83,31.57⁽⁴⁾ 38,12.08 73,02.38 28,86.55⁽⁵⁾

(a)

3. Joint-Stock Companies (5) (*) Guarantee for repayment of
loans obtained from Madhya
Pradesh Financial Corporation
and State Bank of Indore for
payment of bonus for providing
working capital and margin money
for payment of grant of grain
advances to employees, essential
repairs, etc., and payment of
interest thereon

(b) 43,95.88 43,95.88 A A

- 4. Co-operative Banks and Societies -
- (i) Credit Co-operatives (3)(*) -

Guarantee for repayment of loans obtained from Reserve Bank of India, State Bank of India, Madhya Pradesh State Co-operative Bank, Agriculture Refinance Corporation and Food Corporation of India for construction of houses, etc., and payment of interest thereon

26,14,33.51 18,79,33.51⁽⁶⁾

 $13,70,00.00 \quad 15,48,00.00^{(7)} \quad 13,06.42$

Α

Figures in bold font represent balances of composite State of M.P. yet to be allocated between M.P. and Chhattisgarh as per M.P. Re-organisation Act, 2000.

Information relating to M.P. State Audhyogik Vikas Nigam, M.P. State Textile Corporation Bhopal, M.P. State
Nagrik Apurti Nigam Bhopal, M.P. State Dugdh Vikas Nigam Bhopal, M.P. Vidhyut Yantra Ltd. Gosalpur Jabalpur,
M.P. Police Grah Nirman Nigam, M.P. State Industries Corporation Bhopal, M.P. State Backward Minorities
Corporation Bhopal, M.P. Hast Shilp Vikas Nigam Bhopal, M.P. State Matsya Vikas Nigam Bhopal, M.P. State
Agro Industries Development Corporation Bhopal, M.P. State Laghu Udhyog Nigam Bhopal is awaited.

See footnote(4) on page 39.

⁽⁵⁾ See footnote(5) on page 39.

Information relating of M/S. Hope Textile Mills, Ltd. Indore, Vinod Textile Mills, Ujjain, Govind Ram Sugar Mills, Ujjain, Shri Sajjan Mills, Ratlam, Raj Kumar Mills, Indore, Hukum Chand Mills, Indore, Jiwaji Rao Sugar Company, Dalauda (Mandsaur) and Jiwaji Rao Cotton Mills, Gwalior, is awaited.

See footnote(6) on page 39.

See footnote(7) on page 39.

STATEMENT NO.6- contd.

Sl. Public or other body on Maximum amount Maximum Sums guaranteed No. whose behalf guarantee guaranteed as on amount outstanding has been given and brief 31st March 2007 guaranteed on 31st March 2008 nature of guarantees (Principal Principal Interest only) (Rupees in lakh) Co-operative Banks and Societies - contd. (ii) Housing Co-operatives (1)(*) -Guarantee for repayment of loans obtained from Life Insurance Corporation of India by Madhya Pradesh State Co-operative Housing Finance Society Ltd., Bhopal, Jabalpur and payment of interest thereon 4,50.00 4,50.00 Nil Nil (iii) Warehousing and Marketing Co-operatives (4)(*) -Guarantee for repayment of loans obtained from State Bank of India, Madhya Pradesh State Co-operative Bank and Food Corporation of India for purchase of wheat, fertilizers and manures, rice, maize and for providing credit facilities etc. and 33,54.24 33,11.34⁽⁶⁾ 3,88.31 10,50.68 $2,00,00.00^{(7)}$ payment of interest thereon

(iv) Co-operative Sugar Mills (1)(*)

Guarantee for repayment of loans obtained from Industrial Finance Corporation, Madhya Pradesh State Co-operative Banks, Life Insurance Corporation of India, Industrial Credit and Investment Corporation and Industrial Development Bank of India by Malwa Co-operative Sugar Factory, Barlai and payment of interest thereon

interest thereon **23,87.00 23,87.00** 18,48.43 12,35.49

5,50.00(7)

See footnote (7) on page 39.

(6) (7)

Figures in bold font represent balances of composite State of M.P. yet to be allocated between M.P. and Chhattisgarh as per M.P. Re-organisation Act, 2000.

⁽⁶⁾ See footnote (6) on page 39.

STATEMENT NO.6- contd.

Total – Co-operative Banks and Societies	35,68,82.99 15,01,54.50	27,76,94.14 18,94,10.43	1,53,75.49	24,13.34
Mungawali (Guna) Pich	16,54.50	25,60.43 ⁽⁷⁾)	1,27.17
Guarantee for repaymen principal and payment o on loans obtained from t Electrification Corporati by Vidhyut Sahakari San Manawar (Dhar), Mahasa and Nowgaon (Chhatarp Sidhi, Mandla, Multai (E Amarpatan (Satna), Ban Gohad (Bhind), Gariyab Ambikapur (Surguja), C	f interest he Rural on, New Delhi nities, Khandwa, n (Mandsaur) ur),Rewa, Betul), da (Sagar), and (Raipur), harama (Bastar),	1,36,18.79 ⁽⁶⁾	1 00 35 04	1 27 17
(Gujarat) for purchase of Soyabeen etc. by Madhy State Handloom Weaver Society,Ltd., Jabalpur, P Handloom Co-operative Burhanpur, Madhya Pradindustrial,Co-operative, Madhya Pradesh Tilhan Federation Bhopal and p of interest thereon (vii) Other Co-operatives (17)	a Pradesh s' Co-operative owerloom/ Society desh Raipur and Utpadak ayment 6,64,29.50 1,00,00.00	6,64,29.50 1,00,00.00	17,97.29	A
(vi) Industrial Co-operatives Guarantee for repaymen loans obtained from Mac Pradesh State Co-operat Bank and National Dairy Development Board, An	t of Ihya ve			
Guarantee for repaymen obtained from Madhya F Co-operative Bank and I Finance Corporation by Cotton Mills, Burhanpur payment of interest there	radesh State ndustrial Co-operative and on 15,00.00	35,64.00 15,00.00	A	A
4. Co-operative Banks and(v) Co-operative Spinning N				
No. whose behalf guarantee has been given and brief nature of guarantees		amount guaranteed (Principal only)	Sums guaran outstandir on 31st March Principal Intees in lakh)	ng <u>1 2008</u>
Sl. Public or other body on	Maximiim amoiini	Maximiim	Sums gharan	

Figures in bold font represent balances of composite State of M.P. yet to be allocated between M.P. and Chhattisgarh as per M.P. Re-organisation Act, 2000. See footnote (6) on page 39. See footnote(7) on page 39.

⁽⁶⁾

⁽⁷⁾

STATEMENT NO. 6-contd.

SI. No.	whose behalf guarantee	Maximum amount guaranteed as on 31st March 2007	Maximum amount guaranteed (Principal only)	Sums guar outstand on 31st Mar Principal	ling ch 2008 Interest	
5.	Municipalities, Corporations and Town	ships -		· F	,	
(i)	Municipal Councils (269)(*) -	- P				
	Guarantee for repayment of principal and payment of interest on loans taken from Nationalised Banks and Life Insurance Corporation of India by Municipal Councils for execution of water supply schemes, purchase of fire fighters and construction of shops at Badnawar (Dhar) and Tarana (Ujjain) Tehsils	1,05,01.10 13,81.00	1,05,01.10 13,81.00	A	A	
(ii)	Town Improvement Trusts (12)(*) -	15,01.00	13,01.00			
	Guarantee for repayment of principal and payment of interest on loans obtained from Housing and Urban Development Corporation, New Delhi by Town Improvement Trusts Ratlam, Neemuch, Itarsi, Sehore, Burhanpur Rewa, Sagar, Mandsaur, Panna	12,84.21	12,84.21	A	A	
(iii)	Development Authorities(16)(*) -					
	Guarantee for repayment of principal a payment of interest on loans obtained from Housing and Urban Development Corporation, New Delhi and Madhya Pradesh Finance Corporation, Indore		87,08.01 ⁽⁸⁾	A	A	
Tota	l – Municipalities, Corporations	2,06,00.11	2,04,93.32	A	A	
	and Township	13,81.00	13,81.00			
6. (i) (ii) (iii)	Other Institutions (3)(*)- Krishi Upaj Mandi Samiti, Dabra Krishi Upaj Mandi Samiti, Mandsaur Rashtriya Vidhi Sansthan Vishwavidhyalaya	25.00 19.07 13,00.00	25.00 19.07 13,00.00	Nil Nil 33.59	Nil Nil A	
Tota	1 – Other Institutions	13,44.07	13,44.07	33.59	A	
	AND TOTAL	1,03,27,22.47	95,39,87.53	7,58,57.75	97,15.72	
		20,97,03.28	25,46,12.25		,	

(8)

Figures in bold font represent balances of composite State of M.P. yet to be allocated between M.P. and Chhattisgarh as per M.P. Re-organisation Act, 2000. See footnote(8) on page 39.

STATEMENT NO. 6-concld.

Particulars of payment made by Government in discharge of liabilities guaranteed on behalf of principal debtors and recovery thereof as on 31st March 2008 are given below:-

Sl. No.	Name of principal debtor (Rupees in lakh)	Amount pa	aid by Governm f payment	ent Purpose	Remarks
1.	Hope Textile Mill, Indore	50.00 (Se	eptember 1997)	For Bonus and overdraft For Term Loan For working capital	The Company having become a defaulter, the amount was paid to the State Bank of Indore by the Government in compliance of the interim order of the Court. The details of recoveries are awaited.

STATEMENT NO. 7- CASH BALANCES AND INVESTMENTS OF CASH BALANCES

			As on 1st April 2007	As on 31st March 2008
			(Rupees	in lakh)
(A)	Gene	eral Cash Balances-		
	(1)	Cash in treasuries		
				(x) (A)
	(2)	Deposits with Reserve Bank	-3,34,41.66	-13,03,79.04
	(3)	Remittances in transit	2,64.59	2,64.60
		Total	-3,31,77.07	-13,01,14.44
	(4)	Investments held in 'Cash		
	(-)	Balance Investment		(a)
		Account'	25,05,63.43	27,59,00.00
		Total-(A)-General Cash		
		Balances	21,73,86.36	14,57,85.56
(B)	Othe	er Cash Balances and Investments-		
	(1)	Cash with the Departmental		
	(-)	Officers, viz., Forest and		
		Public Works Departments,		
		Military Secretary to the		
		Governor, etc.	17,26.82	15,90.44
	(2)	Permanent advances for		
		contingent expenditure		
		with Departmental		
		Officers	69.83	74.32
	(3)	Investment of Earmarked		
		Funds	2,17,94.63	3,17,94.63
	Tota	l-(B)-Other Cash Balances		
		and Investments	2,35,91.28	3,34,59.39

A difference of Rs. 27.09 lakh as on 31.10.2000 between RBI and the books of Accountant General allocated provisionally to M.P. (Rs. 5.13 lakh) and Chhattisgarh (Rs. 21.96 lakh) is yet to be settled in the ratio of population (485.7: 176.2) by Reserve Bank of India between successor States of M.P. and Chhattisgarh.

24,09,77.64

17,92,44.95

For details, see paragraph 4 of this Statement.

Total-(A) and (B)

At the close of March 2008 accounts, there remained a difference of Rs.1,66,10.74 lakh (Credit) between the figures of Rs. 13,03,79.04 lakh (Credit)- reflected in accounts and those intimated by RBI Rs. 11,37,68.30 lakh (Debit)- under "Deposits with Reserve Bank". After close of April 2008 accounts, the net difference to be reconciled was Rs. 1,57,85.45 lakh (Credit). The difference under Deposits with Reserve Bank is due to misreporting of transactions by Agency Banks to R.B.I. and Treasury officers in the accounts.

STATEMENT NO.7-contd.

EXPLANATORY NOTES

- 1. **Cash Balance** The general cash balance represents the combined balances of the Consolidated Fund, Contingency Fund and Public Account.
- 2. Under an agreement with Reserve Bank, the Government of Madhya Pradesh has to maintain with the Bank a minimum balance of Rs.1.96 crore on each day. The Bank informs the Government by telegram of its daily balance with the bank at the close of each working day. If this balance falls below the agreed minimum on weekly settling days, the deficiency is made good by selling Government of India treasury bills or by taking Ways and Means advances (Normal and Special) from the Reserve Bank of India.

During the year 2007-08, the limit of Normal Ways and Means Advances was Rs.460 crore. Limit of Special Ways and Means Advances was as follows:-

<u>Period</u>	Limit in crore of rupees
01.04.2007 to 02.07.2007	8.52 crore
03.07.2007 to 30.09.2007	8.47 crore
01.10.2007 to 31.12.2007	8.49 crore
01.01.2008 to 31.03.2008	8.46 crore

Reserve Bank of India charged interest at Repo Rate on Ways and Means Advances (Normal) for the period below 90 days and 1% above Repo Rate for the period above 90 days.

Interest on Special Ways and Means Advance is 1% below the Repo Rate.

Interest on overdraft up to the limit of 100% Ways and Means Advances2% above Repo Rate and above 100% of Ways and Means Advance is 5% above Repo Rate.

During 2007-2008 Effective Rates were as follow:-

Sr.No.	Nomenclature	Rate	Effective Rate
1.	Ways and Means Advances (Normal)		
	(a) Upto 90 days	Repo Rate	7.75%
	(b) Above 90 days	Repo Rate+1	8.75%
2.	Shortfall	Repo Rate	7.75%
3.	Overdraft		
	(a) Upto 100% of Ways and Means Advances (Normal)	Repo Rate+2	9.75%
	(b) Above 100% of Ways and Means Advances (Normal)	Repo Rate+5	12.75%

3. The extent to which the State Government was able to maintain the agreed minimum balance with the Reserve Bank of India during the period under report is indicated below:-

(a)	Number of days on which the minimum balance was maintained without obtaining any advance	366
(b)	Number of days on which the minimum balance was maintained by taking Ways and Means advances (Ordinary and Special)	
(c)	Number of days on which there was shortfall in minimum balance even after availing the above advances but no overdraft was taken	
(d)	Number of days on which overdrafts were taken	
(e)	Number of occasions on which overdrafts were taken	

STATEMENT NO.7-concld.

A detailed account of transactions relating to Ways and Means advances obtained from the Reserve bank of India and interest paid thereon is given below:-

Particulars	Balance on 1st April 2007	Amount obtained during 2007-08 (Rupe	Amount repaid during 2007-08 es in crore)	Balance on 31 st March 2008	Interest paid during 2007-08
Ordinary Ways and Means Advances					
Special Ways and Means Advances					
Overdraft					
Total	••				

4. Following are the details of investments made from the general cash balance as on 31st March 2008:-

Nature of Securities
Amount
(Rupees in lakh)
(1) Government of India Treasury bills
27,55,68.45
(2) Government of India Securities
3,32.08
Total

5. Interest received during the year on the above investments was Rs.1,75,76.79 lakh (Short Term Securities Rs.1,75,42.69 lakh and Long Term Securities Rs.34.10 lakh) while during 2006-07 was Rs.1,14,24.78 lakh (Short Term Securities Rs.1,13,77.78 lakh and Long Term Securities Rs.47.00 lakh).

- 6. Details of investments in shares of Statutory Corporations, Government Companies, Other Joint-Stock Companies, Cooperative Banks and Societies are given in Statement No.14.
- 7. The amounts invested out of earmarked funds are shown in Statement No.19.

Differ by Rs.0.53 lakh from the figures of Investment held in Cash Balance Investment Account at Page 47 due to non-apportionment of maturity value to Government of Chhattisgarh by the Reserve Bank of India. Matter is under correspondence.

STATEMENT NO. 8 - SUMMARY OF BALANCES UNDER CONSOLIDATED FUND, CONTINGENCY FUND AND PUBLIC ACCOUNT

The following is a summary of the balances on 31st March 2008:-

Debit Balances	Sector of	Name of Account	Credit Balances
(Rupees in thousand)	the General Account		(Rupees in thousand)
		Consolidated Fund -	
4,79,18,01,90	A to D,G,H and part of Section L	Government Account	
	E	Public Debt	4,20,40,34,01
36,35,68,89 21,87,44,09	F	Loans and Advances	
		Contingency Fund -	
		Contingency Fund	1,00,00,00
		Public Account -	
	I	Small Savings, Provident Funds, etc	
		(i) National Small Savings Fund	17,12
		(ii) State Provident Funds	58,68,66,55 5,52,10,91
		(iii)Other Accounts	14,06,15,47 9,38,26
	J	Reserve Funds -	
		Reserve Funds bearing interest-	
		Gross Balance	2,42,42,08
		Reserve Funds not bearing interest -	
		Gross Balance	15,06,85,31 1,02,46,44
3,17,94,63		Investments	

Figures in bold font represent balances retained in M.P. pending allocation between M.P. and Chhattisgarh as per M.P. Re-organisation Act, 2000.

Debit Balances	Sector of Name of Account the General Account		Credit Balances
(Rupees in thousand)			(Rupees in thousand)
	K	Deposits and Advances-	
		(a) Deposits bearing interest	2,43,33,40 -2,37,80
		(b) Deposits not bearing interest	36,59,30,65
14,09,83		(c) Advances	
	L	Suspense and Miscellaneous -	
		(i) Suspense -	
		Investments	25,10
		Other Items (Net)	74,42,29 7,93,27
		(ii) Other Accounts -	
27,59,00,00		Investments	
		Other Items (Net)	42,16,38
	M	Remittances -	
3,22,54,54		Remittances	
	N	Cash Balance (Closing)	13,01,14,44
5,71,54,73,88		TOTAL	5,71,54,73,88

EXPLANATORY NOTES

1. Government Account: Under the system of book-keeping followed in Government Account, the amounts booked under revenue, capital heads and other transactions of the Government, the balances of which are not carried forward from year to year in the accounts, are closed to a head called 'Government Account'. The balance under this head represents the cumulative result of all such transactions so that after adding thereto, the balances under Public Debt, Loans and Advances, Small Savings, Provident Funds, etc., Reserve Funds, Deposits and Advances, Suspense and Miscellaneous (other than Miscellaneous Government Account), Remittances and the Contingency Fund, the closing cash balance at the end of the year may be worked out and proved.

Figures in bold font represent balances retained in M.P. pending allocation between M.P. and Chhattisgarh as per M.P. Reorganisation Act, 2000.

The Government Account for 2007-08 given below shows how the net amount at the end of the year has been arrived at:-

Debit (Rupees in thousand)		Details	Credit (Rupees in thousand)
(a)			
4,61,49,93,20	A-	Balance at the debit of the Government Account on 1st April 2007	
	B-	Revenue Receipts	3,06,88,73,56
(x)		Miscellaneous Capital Receipt	11,06,85
2,56,01,10,98	C-	Expenditure on Revenue Account	
68,32,69,84	D-	Capital Expenditure	
33,80,82	E-	Miscellaneous	
2,06,44	G-	Inter-State Settlement	1,78,97
		Balance at the debit of the Government Account on	. = 0 . 0 . 0 . 0 . 0 . 0 . 0 . 0 . 0 .
		31st March 2008	4,79,18,01,90
7,86,19,61,28		TOTAL	7,86,19,61,28

(a) Opening balance Rs.4,61,49,93,20 thousand as on 1^{st} April 2007 decreased from the previous year's closing balance (Rs.4,61,50,71,71 thousand) by Rs. 78,51 thousand due to following proforma transfers to Chhattisgarh:-

Heads in respect of which the Opening	Cr. Balance	Dr. Balance
Balance on 1 st April 2007 has been changed	Increase (+)	Increase (+)
	Decrease (-)	Decrease (-)
	(Rupees in thou	sand)
I- Small Savings Provident Fund etc		
(b) State Provident Funds-		
8009-State Provident Funds-		
01- Civil-		
101-General Provident Funds	-78,41	
104-All India Services Provident Fund	-10	
Total-8009	-78,51	
Grand Total	-78,51	

⁽x) This is the result of gross revenue expenditure of Rs. 2,60,76,69,67 thousand minus Receipts and Recoveries of Rs. 4,75,58,69 thousand (Refer Appendix-I of Appropriation Accounts).

STATEMENT NO. 8 - concld.

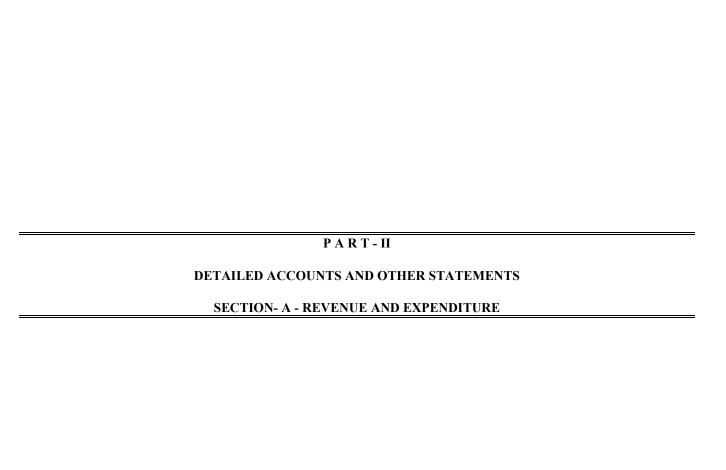
Rupees 33,80,82 thousand shown against `E-Miscellaneous' relates to the adjustments detailed below which are closed to Government Accounts:-

	Credit	Debit in thousand)	
	(Rupees in thousand)		
Miscellaneous writes off being mainly the net result of un- reconciled differences in balanced heads transferred to this head under special sanction	6,65,43	40,46,25	
Total	6,65,43	40,46,25	
Net Debit Balance		33,80,82	

- 2. The headings in the summary take into account the balances under all account heads in Government books where Government has a liability to repay the moneys received or has a claim to recover the amounts paid and also heads of account opened in the books for adjustment of remittance transactions. It must be understood that these balances cannot be regarded as a complete record of the financial position of the Government of Madhya Pradesh as these do not take into account all the physical assets of the State such as lands, buildings, communications etc., nor any accrued dues or outstanding liabilities which are not brought to account under the cash basis of accounting followed by the Government.
- 3. A summary of receipts, disbursements and balances under the heads of account relating to Debt, Contingency Fund and Public Account is given in Statement No. 16.
- 4. In a number of cases (shown with mark # in Statements No. 16 and 18), there are unreconciled differences in the closing balances as reported in Statements No. 16 and 18 and those shown in the separate registers or other records maintained in the Accounts Office/departmental office, for the purpose. Steps are being taken to settle the discrepancies as soon as possible. In many cases the full details and documents required for the purpose are awaited from departmental/treasury officers. Details of cases involving large amounts or those pertaining to old periods are given in Appendix III.
- 5. In order to ascertain whether the balance outstanding in the books of Accounts Office under 'Loans and Advances' and 'Deposits and Advances' represents the position correctly, these are communicated at the end of each year to the appropriate authorities and to debtors themselves (where the detailed accounts are kept by Accounts Office) for verification and acceptance. In a large number of cases such acceptances have not been received; in certain cases the delay extends to over several years. Some illustrative cases are given below:-

Head of Account	Number of acceptances	Years from which accept- ances are awaited	Amount outstanding in respect of those items on 31st March 2008 (Rupees in lakh)
F - LOANS AND ADVANCES -			
6515 - Loans for other Rural Development F	Programmes -		
(i) Loans for financing Community Development Projects	30	1956-57	39.49
(ii) Loans for National Extension Service Scheme	38	1957-58	4.67

6. Under States' Re-organisation Act, 1956, a sum of Rs.14.65 lakh is lying under the head "Hyderabad Operation Suspense" which is still to be allocated by the Government of Madhya Pradesh to the Government of Andhra Pradesh. The Government of India have already directed the Government of Andhra Pradesh to accept the liability for the cost. The matter is still under correspondence between the Governments of Madhya Pradesh and Andhra Pradesh.



STATEMENT NO. 9 - STATEMENT OF REVENUE AND EXPENDITURE FOR THE YEAR 2007-08 EXPRESSED AS A PERCENTAGE OF TOTAL REVENUE/TOTAL EXPENDITURE

Heads		Amount (Rupees in lakh)	Percentage of total revenue	Percentage of total expenditure
REVENU	E -			
A -	Tax Revenue -			
(i)	Taxes on Income and Expenditure -			
	Corporation Tax	32,38,14.00	10.55	12.65
	Taxes on Income other than Corporation Tax	21,73,40.00	7.08	8.49
	Hotel Receipts Tax	7,79.13	0.03	0.03
	Other Taxes on Income and Expenditure	1,85,02.19	0.60	0.72
(ii)	Taxes on Property and Capital Transactions-			
	Land Revenue	1,29,14.54	0.42	0.51
	Stamps and Registration Fees	15,31,54.15	4.99	5.98
(:::)	Taxes on Wealth Taxes on Immovable Property other than Agricultural Land Taxes on Commodities and Services -	3,59.00	0.01	0.01
(iii)		10.29.56.00	6 20	7.52
	Customs	19,28,56.00	6.28	7.53
	Union Excise Duties	18,41,06.00	6.00	7.19
	State Excise	18,53,82.53	6.04	7.24
	Taxes on Sales, Trade etc.	60,45,07.00	19.70	23.61
	Taxes on Vehicles	7,02,62.12	2.29	2.75
	Taxes on Goods and Passengers	9,16,43.50	2.99	3.58
	Taxes and Duties on Electricity	6,26,07.64	2.04	2.45
	Service Tax	10,18,76.00	3.32	3.98
	Other Taxes and Duties on Commodities and Services	20,10.32	0.07	0.08
Total -A -	Tax Revenue	2,22,21,14.12	72.41	86.80
B -	Non-Tax Revenue - Other Fiscal Services	3.41		
(i) (ii)	Interest Receipts,	3.41		
()	Dividends and Profits	2,66,20.77	0.87	1.04
(iii)	General Services	1,27,37.99	0.42	0.50
(iv)	Pensions and Miscellaneous General Services	3,81,52.22	1.24	1.49

Heads		Amount	Percentage of total revenue	Percentage of total expenditure
		(Rupees in lake	kh)	
REVENU	E - concld.			
В -	Non-Tax Revenue -concld.			
(v)	Social Services	95,80.25	0.31	0.37
(vi)	Economic Services -			
	Agriculture and Allied Activities	6,66,61.41	2.17	2.60
	Rural Development	3,94.73	0.01	0.02
	Irrigation and Flood Control	50,82.21	0.17	0.20
	Energy	0.88		
	Industry and Minerals	11,32,61.38	3.69	4.42
	Transport	3,37.01	0.01	0.01
	General Economic Services	9,86.21	0.03	0.04
Total - B -	Non-Tax Revenue	27,38,18.47	8.92	10.69
C -	Grants-in-aid and Contributions -			
	Grants-in-aid and Contributions	57,29,40.97	18.67	22.38
GRAND T	OTAL - REVENUE	3,06,88,73.56	1,00.00	1,19,87
EXPEND	ITURE -			
A -	General Services -			
	Fiscal Services-			
(i)	Collection of Taxes on Income and Expenditure	21.31		
(ii)	Collection of Taxes on Property and Capital Transa	ections -		
	Land Revenue	1,90,93.06	0.62	0.75
	Stamps and Registration	1,74,41.75	0.57	0.68
(iii)	Collection of Taxes on Commodities and Services -			
	State Excise	3,96,62.89	1.29	1.55
	Taxes on Sales, Trade etc.	54,66.47	0.18	0.21
	Taxes on Vehicles	28,50.52	0.09	0.11
	Other Taxes and Duties on Commodities and Services	2,74,03.26	0.89	1.07

STATEMENT NO. 9 - concld.

Heads		Amount	Percentage of total revenue	Percentage of total expenditure
		(Rupees in la	kh)	
EXPENI	DITURE - concld.			
A -	General Services -concld.			
	Fiscal Services-concld.			
(iv)	Other Fiscal Services	2,08.92	0.01	0.01
Total-Fise	cal Services	11,21,48.18	3.65	4.38
	Interest payments and Servicing of Debt	41,90,76.94	13.66	16.37
	Organs of State	2,20,39.04	0.72	0.86
	Administrative Services	17,56,79.68	5.72	6.86
	Pensions and Miscellaneous General Services	20,64,90.81	6.73	8.07
Total - A		93,54,34.65	30.48	36.54
В -	Social Services -			
	Social Services	81,45,46.29	26.54	31.82
C -	Economic Services -			
	Agriculture and Allied Activities	19,44,89.32	6.34	7.60
	Rural Development	21,37,15.72	6.96	8.35
	Irrigation and Flood Control	3,94,14.23	1.28	1.54
	Energy	10,84,16.85	3.53	4.23
	Industry and Minerals	2,76,75.20	0.90	1.08
	Transport	6,09,07.06	1.99	2.38
	Science, Technology and Environment	42,52.74	0.14	0.16
	General Economic Services	48,75.34	0.16	0.19
	- Economic Services	65,37,46.46	21.30	25.53
D -	Grants -in-Aid and Contributions -			
	Grants-in-Aid and Contributions	15,63,83.58	5.10	6.11
GRAND	TOTAL - EXPENDITURE HEADS	13,03,03.30	3.10	0.11
GRUID	(REVENUE ACCOUNT)	2,56,01,10.98	83.42	1,00.00

STATEMENT NO. 10 - STATEMENT SHOWING THE DISTRIBUTION BETWEEN CHARGED AND VOTED EXPENDITURE

Particulars	Charged	Actuals for the year 2007-08 Voted (Rupees in thousand)	Total
Expenditure on			
Revenue Account	46,49,54,05	2,09,51,56,93	2,56,01,10,98
Expenditure on			
Capital Account	11,94,98	68,20,74,86	68,32,69,84
Disbursement			
under Public Debt			
Loans and Advances,			
Inter-State Settlement and Transfer to Contingency Fund (*)	16,76,99,82	11,56,93,98	28,33,93,80
Total	63,38,48,85	2,89,29,25,77	3,52,67,74,62
Tom	03,30,10,03	2,07,27,25,77	3,32,07,71,02
(*) The figures have been arrived at as follow:- E - Public Debt- Internal Debt of the State Government Loans and Advances from the Central Government	12,40,13,56 4,36,86,26		12,40,13,56 4,36,86,26
	4,50,00,20		4,50,00,20
F - Loans and Advances -			
Loans for General Services		2,58,22,78	2,58,22,78
Loans for Social Services		3,38,03,10	3,38,03,10
Loans for Economic Services		5,58,56,41	5,58,56,41
Loans to Government Servants		5,25	5,25
G- Inter-State Settlement		2,06,44	2,06,44
Total	16,76,99,82	11,56,93,98	28,33,93,80

STATEMENT NO. 11 - DETAILED ACCOUNT OF REVENUE RECEIPTS AND CAPITAL RECEIPTS BY MINOR HEADS

Heads
Actuals for 2007-08
(Rupees in thousand)

CONSOLIDATED FUND - REVENUE

CONSOL	LIDATED FUND - KEVENUE	
RECEIPT	Γ HEADS (REVENUE ACCOUNT) -	
A -	TAX REVENUE -	
(a)	Taxes on Income and Expenditure –	
0020 -	Corporation Tax –	
901 -	Share of net proceeds assigned to States	32,38,14,00
Total -	0020	32,38,14,00
0021 -	Taxes on Income Other than Corporation Tax -	
901 -	Share of net proceeds assigned to States	21,73,40,00
Total -	0021	21,73,40,00
0023 -	Hotel Receipts Tax -	
101 -	Collections from hotels which are companies	7,79,13
Total -	0023	7,79,13
0028 -	Other Taxes on Income and Expenditure -	
107 -	Taxes on Professions, Trades, Callings and Employment	1,85,18,19
901 -	Share of net proceeds assigned to States	-16,00 ^{(x}
Total -	0028	1,85,02,19
Total	(a) Taxes on Income and Expenditure	56,04,35,32
(b)	Taxes on Property and Capital Transactions-	
0029 -	Land Revenue -	
101 -	Land Revenue/Tax	80,26,07
102 -	Taxes on Plantations	11,32
103 -	Rates and Cesses on Land	3,76,17
104 -	Receipts from Management of ex-Zamindari Estates	10,38
105 -	Receipts from Sale of Government Estates	32,42
106 -	Receipts on account of Survey and Settlement Operations	1,91,04
800 -	Other Receipts	42,67,14
Total -	0029	1,29,14,54
0030-	Stamps and Registration Fees -	
01 -	Stamps - Judicial -	
101 -	Court Fees realised in stamps	35,50,53
102 -	Sale of Stamps	35,49,32
800 -	Other Receipts	14,38,00
Total -	01	85,37,85

Due to recovery made by Department of Economic Affairs, Ministry of Finance, New Delhi.

Heads Actuals for 2007-08

(Rupees in thousand)

		(Rupees in thousand)
A -	TAX REVENUE - contd.	
(b) -	Taxes on Property and Capital Transactions- concld.	
0030 -	Stamps and Registration Fees-concld.	
02 -	Stamps - Non-Judicial -	
102 -	Sale of Stamps	11,41,50,20
103 -	Duty on Impressing of Documents	16,55,40
800 -	Other Receipts	2,49,07
Total -	02	11,60,54,67
03 -	Registration Fees -	
104 -	Fees for registering documents	2,74,34,82
800 -	Other Receipts	11,26,81
Total -	03	2,85,61,63
Total -	0030	15,31,54,15
0032 -	Taxes on Wealth-	
901 -	Share of net proceeds assigned to States	3,59,00
Total -	0032	3,59,00
Total	(b) Taxes on Property and Capital Transactions	16,64,27,69
(c)	Taxes on Commodities and Services-	
0037 -	Customs-	
901 -	Share of net proceeds assigned to States	19,28,56,00
Total -	0037	19,28,56,00
0038 -	Union Excise Duties –	
02 -	Duties assigned to States-	
901 -	Share of net proceeds assigned to States	18,41,06,00
Total -	02	18,41,06,00
Total -	0038	18,41,06,00
0039 -	State Excise -	
101 -	Country Spirits	8,14,82,71
102 -	Country fermented Liquors	2,21,21,06
103 -	Malt Liquor	44,76,94
105 -	Foreign Liquors and spirits	1,84,98,12
106 -	Commercial and denatured spirits and medicated wines	11,49,53
107 -	Medicinal and toilet preparations containing alcohol, opium etc.	4,26,96
108 -	Opium, hemp and other drugs	14,21,36
150 -	Fines and confiscations	20,24,74
800-	Other Receipts	5,37,81,11
Total -	0039	18,53,82,53

H	eads	Actuals for 2007-08 (Rupees in thousand)
A -	TAX REVENUE - concld.	
(c)	Taxes on Commodities and Services-concld.	
0040 -	Taxes on Sales, Trade etc	
101 -	Receipts under Central Sales Tax Act	5,56,93,37
102 -	Receipts under State Sales Tax Act	54,88,13,63
Total -	0040	60,45,07,00
0041 -	Taxes on Vehicles -	
101 -	Receipts under the Indian Motor Vehicles Act	1,51,54,69
102 -	Receipts under the State Motor Vehicles Taxation Acts	4,14,67,62
800 -	Other Receipts	1,36,39,81
Total -	0041	7,02,62,12
0042 -	Taxes on Goods and Passengers -	
106 -	Tax on entry of goods into Local Areas	9,16,43,50
Total -	0042	9,16,43,50
0043 -	Taxes and Duties on Electricity -	
101 -	Taxes on consumption and sale of Electricity	4,41,40,91
102 -	Fees under the Indian Electricity Rules	34,57,14
103 -	Fees for the electrical inspection of cinemas	6,82
800 -	Other Receipts	1,50,02,77
Total -	0043	6,26,07,64
0044 -	Service Tax-	
901 -	Share of net proceeds assigned to States	10,18,76,00
Total -	0044	10,18,76,00
0045 -	Other Taxes and Duties on Commodities and Services -	
101 -	Entertainment Tax	12,41,60
800-	Other Receipts	8,07,72
901 -	Share of net proceeds assigned to States	$-39,00^{(x)}$
Total -	0045	20,10,32
Total	(c) Taxes on Commodities and Services	1,49,52,51,11
TOTAL -	A - TAX REVENUE ^(@)	2,22,21,14,12

(x)

See footnote(x) on page 60. The figures in Sector A - TAX REVENUE represent net revenue after taking into account the refunds under the (@) minor heads concerned.

Heads Actuals for 2007-08 (Rupees in thousand) В-NON-TAX REVENUE -Fiscal Services -(a) 0047 -Other Fiscal Services -800 -Other Receipts 3,41 Total -0047 3,41 Total -(a) Fiscal Services 3,41 Interest Receipts, Dividends and Profits -**(b)** 0049 -Interest Receipts -Interest Receipts of State/Union Territory Governments-04 -107 -Interest from Cultivators 57,66 110 -Interest realised on investment of Cash balances 1,75,76,79 Interest from Public Sector and other Undertakings 190 -4,16,02 191 -Interest from Local Bodies 2,12 195 -Interest from Co-operative Societies 9,09,50 800 -Other Receipts 17,35,87 Total -04 2,06,97,96 Total -0049 2,06,97,96 Dividends and Profits -0050 -101 -Dividends from Public Undertakings 58,70,44 200 -Dividends from other investments 52,37 Total -0050 59,22,81 (b) Interest Receipts, Dividends and Profits 2,66,20,77 Total-(c) -Other Non-Tax Revenue -(i) -General Services -0051 -Public Service Commission -State P.S.C. Examination Fees 94,39 105-0051 94,39 Total -Police -0055 -101 -Police supplied to other Governments 7,51,73 102 -Police supplied to other parties 10,05,85 103 -Fees, Fines and Forfeitures 14,03 104 -Receipts under Arms Act 53,32 105 -Receipts of state-Head-quarters Police 9,18 800 -Other Receipts 6,70,45 900 -Deduct-Refunds -1,38Total -0055 25,03,18

Heads
Actuals for
2007-08
(Rupees in thousand)

		(Rupees in thousand)
В -	NON-TAX REVENUE - contd.	
(c) -	Other Non-Tax Revenue -contd.	
(i)-	General Services-contd.	
0056 -	Jails -	
102 -	Sale of Jail Manufactures	1,98,46
501-	Services and Service Fees	67
800 -	Other Receipts	7,33
900 -	Deduct -Refunds	-87
Total -	0056	2,05,59
0058 -	Stationery and Printing -	
101 -	Stationery receipts	6,18,53
200 -	Other Press receipts	2,12,34
800 -	Other Receipts	2,56,10
Total -	0058	10,86,97
0059 -	Public Works -	
01 -	Office Buildings -	
011 -	Rents	11,35
102 -	Hire Charges of Machinery and Equipment	3,19
103 -	Recovery of percentage charges	8,17,27
800 -	Other Receipts	7,90,94
Total -	01	16,22,75
60-	Other Buildings-	
800 -	Other Receipts	2,90
Total -	60	2,90
80 -	General -	
011 -	Rents	24,36
102 -	Hire charges of Machinery and Equipment	19,35
103 -	Recovery of percentage charges	1,06,81
800 -	Other Receipts	2,56,69
Total -	80	4,07,21
Total -	0059	20,32,86

Heads Actuals for 2007-08

(Rupees in thousand) В-NON-TAX REVENUE - contd. Other Non-Tax Revenue - contd. (c) -(i) -General Services -contd. 0070 -Other Administrative Services -01 -Administration of Justice -102 -Fines and Forfeitures 29,46,78 501 -Services and Service Fees 8,67 800 -Other Receipts 4,44,37 Total -01 33,99,82 02 -Elections -101-Sale proceeds of election forms and documents 2,67 104 -Fees, Fines and Forfeitures 41,61 800 -Other Receipts 9,47 Total -02 53,75 60 -Other Services -Home Guards 105 -6,52 Fees for Government Audit 110 -8,98,15 114 -Receipts from Motor Garages, etc. 72,54 118-Receipts under Right to Information Act,2005 87 Other Receipts 800 -26,17,76 900 -Deduct-Refunds -2,34,41 Total -60 33,61,43 0070 68,15,00 Total -0071 -Contributions and Recoveries towards Pension and Other Retirement Benefits -01 -Civil -101 -Subscriptions and Contributions 2,83,21 106 -Pensionary charges in respect of High Court Judges Recovered from the State Government 8,83 114 -Burma Government's Contributions towards pre-separation pensionary liabilities 4 800 -Other Receipts 3,99,82 01 6,91,90 Total -0071 Total -6,91,90

Heads
Actuals for
2007-08
(Rupees in thousand)

		(respect in thousand)
B - (c) -	NON-TAX REVENUE - contd. Other Non-Tax Revenue - contd.	
	General Services – concld.	
(i)		
0075 -	Miscellaneous General Services -	
101 -	Unclaimed Deposits	3,62,57
108 -	Guarantee Fees	2,87,52
800 -	Other Receipts	$3,68,90,70^{(x)}$
900 -	Deduct - Refunds	-80,47
Total -	0075	3,74,60,32
Total -	(i) General Services	5,08,90,21
(ii) -	Social Services -	
0202 -	Education, Sports, Art and Culture -	
01 -	General Education –	
101 -	Elementary Education	2,22
103-	University and Higher Education	3,35,54
600 -	General	1,81,39
800 -	Other Receipts	8,53,48
900-	Deduct-Refunds	-16,52
Total -	01	13,56,11
02 -	Technical Education –	
101 -	Tuitions and other fees	16,45
Total -	02	16,45
03 -	Sports and Youth Services-	
900 -	Deduct -Refunds	-2,15
Total - 03		-2,15
04 -	Art and Culture –	
101 -	Archives and Museums	16
800 -	Other Receipts	3,93
Total -	04	4,09
Total -	0202	13,74,50

Includes Rs. 3,63,05,92 thousand received by the State Government on account of Debt Consolidation and Relief Facility to State under recommendations of the Twelfth Finance Commission from Government of India. Difference of Rs.5 thousand is due to adjustment of excess amount of debt-waiver for the years 2005-06 and 2006-07 granted during 2006-07.

Heads
Actuals for 2007-08
(Rupees in thousand)

		(Rupees in thousand)
В -	NON-TAX REVENUE - contd.	
(c) -	Other Non-Tax Revenue - contd.	
(ii) -	Social Services - contd.	
0210 -	Medical and Public Health –	
01 -	Urban Health Services -	
020 -	Receipts from Patients for hospital and dispensary services	4,11,39
101 -	Receipts from Employees State Insurance Scheme	47,71
104 -	Medical Store Depots	78,60
800 -	Other Receipts	8,72,95
900 -	Deduct - Refunds	-63
Total -	01	14,10,02
04 -	Public Health -	
104 -	Fees and Fines etc.	7,83,19
Total -	04	7,83,19
Total -	0210	
-		21,93,21
0211 - 101 -	Family Welfare – Sale of contraceptives	1,45
800 -	Other Receipts	14,29
Total -	0211	15,74
0215-	Water Supply and Sanitation –	
01 -	Water Supply –	
102 -	Receipts from Rural water supply schemes	1
103 -	Receipts from Urban water supply schemes	3,38
104 -	Fees, Fines etc.	4
501 -	Services and Service Fees	2,19,89
Total -	01	2,23,32
02 -	Sewerage and Sanitation-	
103 -	Receipts from Sewerage Schemes	16,91
800 -	Other Receipts	3,50,83
Total -	02	3,67,74
Total -	0215	5,91,06

Actuals for Heads 2007-08 (Rupees in thousand) В-NON-TAX REVENUE - contd. (c) -Other Non-Tax Revenue - contd. Social Services - contd. (ii) -0216 -Housing -01 -Government Residential Buildings -General Pool accommodation 106 -13,53,69 700 -Other Housing Total -0113,53,74 Urban Housing-02 -900 -Deduct - Refunds -37 Total --37 80 -General-800 -48,20 Other Receipts 48,20 Total -80 Total-0216 14,01,57 0217-Urban Development -02 -National Capital Region-191 -Receipts from Municipalities/Corporations etc. 2,19 800 -Other Receipts 6,14 Total-02 8,33 03 -Integrated Development of Small and Medium Towns-191 -Receipts from Municipalities 82 800 -Other Receipts 1,92 Total-03 2,74 04 -Slum Area Improvement-191-Receipts from Municipalities etc. 1 800 -Other Receipts 47,60 Total-04 47,61 60 -Other Urban Development Schemes -191 -Receipts from Municipalities etc. 2,94 800 -Other Receipts 1,21,12 Total -60 1,24,06 0217 Total -1,82,74 0220-Information and Publicity -01 -Films -102 -Receipts from Departmentally produced films 1,69 800 -Other Receipts 7,58 019,27 Total -

Heads Actuals for

2007-08 (Rupees in thousand)

		(Rupees in thousand)
В -	NON-TAX REVENUE - contd.	
(c) -	Other Non-Tax Revenue - contd.	
(ii) -	Social Services - concld.	
0220-	Information and Publicity – concld.	
60 -	Others –	
105 -	Receipts from community Radio and T.V. Sets	1
106 -	Receipts from advertising and visual Publicity	1,90
112 -	Employment News	8
113 -	Receipts from other Publications	1
800 -	Other Receipts	3,05
Total -	60	5,05
Total -	0220	14,32
0230-	Labour and Employment -	
101 -	Receipts under Labour laws	6,13,70
102 -	Fees for registration of Trade Unions	33,21
103 -	Fees for inspection of Steam Boilers	23,90
104 -	Fees realised under Factory's Act	1,72,73
105 -	Examination fees under Mines Act	32
800 -	Other Receipts	17,12
Total -	0230	8,60,98
0235 -	Social Security and Welfare –	
01 -	Rehabilitation -	
800 -	Other Receipts	3,46,60
Total -	01	3,46,60
60 -	Other Social Security and Welfare Programmes-	
800 -	Other Receipts	3,88,81
Total-	60	3,88,81
Total -	0235	7,35,41
0250 -	Other Social Services –	
102 -	Welfare of Scheduled Castes, Scheduled Tribes and other backward classes	19,59,98
000		
800 -	Other Receipts	2,58,22
900 -	Deduct-Refunds	-7,48
Total-	0250	22,10,72
Total -	(ii) Social Services	95,80,25

Actuals for

Heads

2007-08 (Rupees in thousand) В-NON-TAX REVENUE - contd. Other Non-Tax Revenue - contd. (c) -Economic Services -(iii) 0401 -Crop Husbandry -103 -Seeds 43,71 104 -Receipts from Agricultural Farms 2,77,27 105 -Sale of manures and fertilisers 3,59 107 -Receipts from Plant Protection Services 2,51 Receipts from Commercial crops 108 -70 Grants from I.C.A.R. 29 110 -119 -Receipts from Horticulture and Vegetable crops 5,14,05 120 -Sale, hire and services of agricultural implements and machinery including tractors 1,24,10 5,39,91 800 -Other Receipts 900 -Deduct - Refunds -27 Total -0401 15,05,86 0403 -Animal Husbandry -Receipts from Cattle and Buffalo development 102 -80,55 103 -Receipts from Poultry development 37,36 104 -Receipts from Sheep and Wool development 1,33 105 -Receipts from Piggery development 1,07 Receipts from Fodder and Feed development 106 -1,61 108 -Receipts from other live stock development 5,95 501 -Services and Service Fees 9,41 800 -Other Receipts 1,23,40 Total -0403 2,60,68 0405 -Fisheries -103 -Sale of fish, fish seeds etc. 1,59,38 800-Other Receipts 23,14 0405 1,82,52 Total -

Heads Actuals for 2007-08 (Rupees in thousand) В-NON-TAX REVENUE - contd. Other Non-Tax Revenue - contd. (c) -Economic Services – contd. (iii)-0406-Forestry and Wild Life-01-Forestry-Sale of timber and other forest produce 17,90,06 101 -102-Receipts from social and farm forestries 4,28,38 201-State Trading in Tendu Patta 24,63 202 -State Trading in minor forest produce 1,35 203 -State Trading in Timber 4,82,29,56 204 -State Trading in Bamboos 36,23,29 State Trading in Khair 39,05 206 -800 -Other Receipts 67,53,12 Deduct-Refunds 900--6 01 Total -6,08,89,38 0406 Total -6,08,89,38 0408 -Food Storage and Warehousing -101 -Food 1,05,43 800 -Other Receipts 51 900 -Deduct-Refunds -2,21 0408 1,03,73 Total -0425 -Co-operation -101 -Audit Fees 25,25,09 800 -Other Receipts 4,03,41 0425 29,28,50 Total -0435 -Other Agricultural Programmes -102 -Fees for quality control grading of Agricultural products 10,34 104 -Soil and Water Conservation 44,58 501 -Services and Service Fees 62 800 -Other Receipts 735,20 Total -0435 7,90,74

3,86,62

3,94,73

8,14

-3

0515 -

102 -

800 -

900 -

Total -

Other Rural Development Programmes -

Other Receipts

Deduct-Refunds

0515

Receipts from Community Development Projects

Heads
Actuals for
2007-08
(Rupees in thousand)

NON-TAX REVENUE - contd.	
Other Non-Tax Revenue - contd.	
Economic Services - contd.	
Major Irrigation -	
Chambal Project -	
Sale of water for irrigation purposes	65,41
Sale of water for other purposes	1
Other Receipts	62,75
11	1,28,17
Barna Project -	
Sale of water for irrigation purposes	3,53
Other Receipts	2,14
13	5,67
Tawa Project -	
Sale of water for irrigation purposes	1,99,61
Other Receipts	24,54
14	2,24,15
Kolar Project -	
-	23,87
Other Receipts	65,70
16	89,57
Ban Sagar Project, Rewa -	
Other Receipts	3,98,70
20	3,98,70
Thavar Project -	* *
-	19,72
24	19,72
•	1,53,77
	7,15
-	1,60,92
	2,000,72
	9,08
	9,08
	Other Non-Tax Revenue - contd. Economic Services - contd. Major Irrigation - Chambal Project - Sale of water for irrigation purposes Sale of water for other purposes Other Receipts 11 Barna Project - Sale of water for irrigation purposes Other Receipts 13 Tawa Project - Sale of water for irrigation purposes Other Receipts 14 Kolar Project - Sale of water for irrigation purposes Other Receipts 16 Ban Sagar Project, Rewa - Other Receipts 20 Thavar Project - Sale of water for irrigation purposes

Heads

Actuals for 2007-08 (Rupees in thousand)

В -	NON-TAX REVENUE - contd.	
(c) -	Other Non-Tax Revenue - contd.	
(iii)	Economic Services - contd.	
0700 -	Major Irrigation- concld.	
34 -	Engineer-in-Chief Office-	
800 -	Other Receipts	42
Total-	34	42
80-	General -	
800-	Other Receipts	6,87,56
Total-	80	6,87,56
Total-	0700	17,23,96
0701 -	Medium Irrigation –	
11-	Chambal Betwa Basin -	
101-	Sale of water for irrigation purposes	1,61,47
102-	Sale of water for domestic purposes	24,17
103-	Sale of water for other purposes	2,06
104-	Sale proceeds from canal plantations	2,17
800-	Other Receipts	5,69,00
Total-	11	7,58,87
12-	Ganga Basin -	
101-	Sale of water for irrigation purposes	4,38,15
800 -	Other Receipts	27,22
Total-	12	4,65,37
13-	Narmada Tapti Basin -	
101-	Sale of water for irrigation purposes	56,31
102-	Sale of water for domestic purposes	11,90
104 -	Sale proceeds from canal plantations	2,44
800-	Other Receipts	30,40
Total-	13	1,01,05
14-	Ban Ganga Basin, Seoni -	
101-	Sale of water for irrigation purposes	95,68
102-	Sale of water for domestic purposes	7
103-	Sale of water for other purposes	1,77
800-	Other Receipts	1,86,07
Total-	14	2,83,59

Heads

Actuals for 2007-08 (Rupees in thousand)

B -	NON-TAX REVENUE - contd.	
(c) -	Other Non-Tax Revenue - contd.	
(iii)	Economic Services - contd.	
0701 -	Medium Irrigation- concld.	
15-	Yamuna Basin, Gwalior	
101-	Sale of water for irrigation purposes	25,25
102-	Sale of water for domestic purposes	1
104-	Sale proceeds from canal plantations	1,38
800-	Other Receipts	41,42
Total-	15	68,06
16-	Chalan and maintenance, Bhopal -	
101-	Sale of water for irrigation purposes	21,34
800-	Other Receipts	1,04,31
Total-	16	1,25,65
17-	Dhasan cain Basin, Sagar -	
101-	Sale of water for irrigation purposes	58
800-	Other Receipts	23,52
Total-	17	24,10
19-	Receipts from Electrical/ Mechanical machines -	
800-	Other Receipts	22,01
Total-	19	22,01
80 -	General -	
800 -	Other Receipts	1,69,19
Total -	80	1,69,19
Total -	0701	20,17,89
0702 - 01 -	Minor Irrigation - Surface Water -	
800 -	Other Receipts	13,40,46
900 -	Deduct-Refunds	-10
Total -	01	13,40,36
Total -	0702	13,40,36

Heads
Actuals for 2007-08
(Rupees in thousand)

		(Rupees in mousura)
В -	NON-TAX REVENUE - contd.	
(c) -	Other Non-Tax Revenue - contd.	
(iii)	Economic Services - contd.	
0801 -	Power –	
80 -	General-	
800 -	Other Receipts	71
Total -	80	71
Total -	0801	71
0802 -	Petroleum –	10
104 -	Receipts under the Petroleum Act	16
800 -	Other Receipts	1
Total -	0802	17
0851 -	Village and Small Industries—	
101 -	Industrial Estates	3,44
102 -	Small Scale Industries	1,21,69
103 -	Handloom Industries	14,99
105 -	Khadi and Village Industries	1
106 -	Coir Industries	3
107 -	Sericulture Industries	11,39
200 -	Other Village Industries	16
800 -	Other Receipts	95,80
900 -	Deduct-Refunds	-8,05
Total -	0851	2,39,46
0852-	Industries-	_
08-	Consumer Industries-	
800-	Other Receipts	6,47,15
900 -	Deduct-Refunds	-8
Total -	08	6,47,07
80 -	General-	
900 -	Deduct- Refunds	-1,64,47 ^(x)
Total-	80	-1,64,47
Total-	0852	4,82,60
0853 -	Non-ferrous Mining and Metallurgical Industries –	
104 -	Mines Department	11,17,36
800 -	Other Receipts	11,15,03,35
900 -	Deduct-Refunds	-81,39
Total -	0853	11,25,39,32

Includes Rs.1,60,00 thousand pertaining to receipt of 6885-Other Loans to Industries and Minerals misclassified in 1995-96.

Heads

Actuals for 2007-08 (Rupees in thousand)

800 - Other Receipts 47,86 Total - 1054 3,37,01 1452 - Tourism-	В -	NON-TAX REVENUE –concld.	
1054 - Roads and Bridges – 102 - Tolls on Roads 800 - Other Receipts Total - 1054 1452 - Tourism-	(c) -	Other Non-Tax Revenue - concld.	
102 - Tolls on Roads 800 - Other Receipts Total - 1054 1452 - Tourism-	(iii)	Economic Services –concld.	
800 - Other Receipts 47,86 Total - 1054 3,37,01 1452 - Tourism-	1054 -	Roads and Bridges –	
Total - 1054 3,37,01 1452 - Tourism-	102 -	Tolls on Roads	2,89,15
1452 - Tourism-	800 -	Other Receipts	47,86
	Total -	1054	3,37,01
105 - Rent and Catering Receipts	1452 -	Tourism-	
	105 -	Rent and Catering Receipts	4
800 - Other Receipts	800 -	Other Receipts	5
Total - 1452	Total -	1452	9
1475 - Other General Economic Services -	1475 -	Other General Economic Services -	
012 - Statistics 6,04	012 -	Statistics	6,04
101 - Fees realised under the Monopolies and Restrictive Trade Practices Act, 1969 28,84	101 -	Fees realised under the Monopolies and Restrictive Trade Practices Act, 1969	28,84
102 - Patent Fees 18,46	102 -	Patent Fees	18,46
103 - Fees for registration of Trade Marks 2,20	103 -	Fees for registration of Trade Marks	2,20
104 - Receipts from certification, marking and testing fees 2,26	104 -	Receipts from certification, marking and testing fees	2,26
105 - Regulation of Joint Stock Companies 42	105 -	Regulation of Joint Stock Companies	42
106 - Fees for stamping Weights and Measures 4,02,83	106 -	Fees for stamping Weights and Measures	4,02,83
107 - Census 57	107 -	Census	57
200 - Regulation of other business undertakings 4,61,72	200 -	Regulation of other business undertakings	4,61,72
800 - Other Receipts 62,78	800 -	Other Receipts	62,78
Total - 1475 9,86,12	Total -	1475	9,86,12
Total - (iii) Economic Services 18,67,23,83	Total -	(iii) Economic Services	18,67,23,83
Total - (c) Other Non-Tax Revenue 24,71,94,29	Total -	(c) Other Non-Tax Revenue	24,71,94,29
TOTAL - B - NON-TAX REVENUE 27,38,18,47	TOTAL -	B - NON-TAX REVENUE	27,38,18,47

	Heads	Actuals for 2007-08 (Rupees in thousand)
C -	GRANTS-IN-AID AND CONTRIBUTIONS -	
1601 - 01 -	Grants-in-aid from Central Government - Non-Plan Grants -	
104 - 800 -	Grants under the Proviso to Article 275 (1) of the Constitution Other Grants-	10,17,17,34
	Administration of Justice- Other Grants Taxes on Sales, Trade etc	2,59,80
	Other Grants Police-	46,24,00
	Modernisation of Police Force Internal Security	23,71,90 1,70,00
	Jails- Other Grants Other Administrative Services-	19,10,31
	Other Grants Art and Culture-	23,27
	Archaeological Survey	9,59
Total -	800	93,68,87
Total -	01	11,10,86,21
02 -	Grants for State/Union Territory Plan Schemes -	
101 -	Block Grants	20,00,98,08
104 -	Grants under Proviso to Article 275 (1) of the Constitution	59,73,00
800 -	Other Grants-	
	Medical and Public Health-	
	Public Health- Other Grants Welfare of Scheduled Castes, Scheduled Tribes and	87,50
	Other Backward Classes- Welfare of Scheduled Tribes-	
	Special Central Assistance for Tribal Sub Plan Relief on account of Natural Calamities- Calamities Relief Fund-	91,29,39
	Transfer to Reserve Funds and Deposit Accounts- Calamity Relief Fund Other Rural Development Programmes-	2,96
	Panchayati Raj Roads and Bridges-	4,04,82,00
	State Highways- Road Works Road Transport-	26,74,00
	Other Grants	27,50,00
Total -	800	5,51,25,85
Total -	02	26,11,96,93

Heads Actuals for 2007-08 (Rupees in thousand) C -GRANTS-IN-AID AND CONTRIBUTIONS -contd. 1601 -Grants-in-aid from Central Government -contd. 03 -**Grants for Central Plan Schemes -**800 -Other Grants -General Education-Elementary Education-Other Grants 75,11 Sports and Youth Services-Youth Welfare Programmes for Students 1,71,42 Welfare of Scheduled Castes, Scheduled Tribes and Other Backward Classes-Welfare of Scheduled Castes-Special Central Assistance for Scheduled Castes Component Plan 28,62,10 Welfare of Scheduled Tribes-Education 19,71,02 Social Security and Welfare-Social Welfare-Welfare of handicapped 4,87 Child Welfare 2,65,91 Crop Husbandry-Manures and Fertilisers 79,00 Plant Protection 90,00 Agricultural Economics and Statistics 1,32,64 34,88 Agricultural Engineering Other Grants 1,01,62,00 Animal Husbandry-Cattle and Buffalo Development 1,68,60 Forestry and Wild Life-Forestry-Forest Conservation, Development and Regeneration 6,65,02 Environmental Forestry and Wild Life-Other Grants 90,88 Afforestation and Ecology Development 1,58,52 Minor Irrigation-Ground Water-Other Grants 11,18 Roads and Bridges-State Highways-

46,49,09

Machinery and Equipment

	Heads	Actuals for 2007-08 (Rupees in thousand)
C -	GRANTS-IN-AID AND CONTRIBUTIONS -contd.	
1601 -	Grants-in-aid from Central Government –contd.	
03 -	Grants for Central Plan Schemes – concld.	
800 -	Other Grants –concld.	
	Civil Supplies-	
	Other Grants	4,38,70
Total-	800	2,20,30,94
Total-	03	2,20,30,94
04 -	Grants for Centrally Sponsored Plan Schemes-	
800 -	Other Grants-	
	Administration of Justice-	
	Other Grants	10,00,00
	General Education-	
	Elementary Education-	
	Other Grants	5,43,44,00
	Secondary Education-	, , ,
	Other Grants	16,23,83
	Medical and Public Health-	-, -,
	Public Health-	
	Prevention and Control of diseases	1,00,00
	Family Welfare-	1,00,00
	Urban Family Welfare Services	1,29,24,78
	Other Grants	44,08,26
	Water Supply and Sanitation-	44,00,20
	Water Supply-	
		1,49,79
	Urban Water Supply Programmes	3,38,33,05
	Rural Water Supply Programmes	3,38,33,03
	Welfare of Scheduled Castes, Scheduled Tribes and Other Backward Classes-	
	Welfare of Scheduled Castes-	
	Education	20,29,98
	Special Central Assistance for Scheduled Castes Component Plan	9,60,56
	Welfare of Scheduled Tribes-	, ,
	Education	15,71,42
	Special Central Assistance for Tribal Sub Plan	28,29,00
	Welfare of Backward Classes-	
	Education	8,37,90
	Labour and Employment-	
	Labour-	
	Beedi Workers Welfare	4,80,00
	Rehabilitation of Bonded Labour	5,41
	Training-	
	Industrial Training Institute	8,04,46
	Other Grants	3,57,50

I	Heads	Actuals for 2007-08
		(Rupees in thousand)
C -	GRANTS-IN-AID AND CONTRIBUTIONS –concld.	
1601 - 04 - 800 -	Grants-in-aid from Central Government –concld. Grants for Centrally Sponsored Plan Schemes-concld. Other Grants –concld.	
	Social Security and Welfare-	
	Social Welfare-	
	Child Welfare	4,52,40,71
	Correctional Services	70,46
	Crop Husbandry-	
	Commercial Crops	4,42,37
	Agricultural Economics and Statistics	13,02,80
	Development of oil seeds Other Grants	25,00,00
	Animal Husbandry-	26,00,00
	Veterinary Services and Animal Health	3,98,36
	Cattle and Buffalo Development	23,95
	Poultry Development	2,00,00
	Dairy Development-	, ,
	Dairy Development Projects	1,61,77
	Fisheries-	
	Inland fisheries	2,00,00
	Marine Fisheries	23,21
	Forestry and Wild Life-	
	Environmental Forestry and Wild Life-	
	Wild Life Preservation	29,75,94
	Zoological Park	8,00,91
	Land Reforms-	
	Maintenance of Land Records	20,03,43
	Minor Irrigation-	
	Surface Water-	
	Other Grants	4,90,07
	Village and Small Industries-	
	Handloom Industries	1,46,02
	Tourism-	-,,-
	Tourist Infrastructure-	
		7.96.05
	Other Grants	7,86,95
Total -	800	17,86,26,89
Total -	04 1601	17,86,26,89 57,29,40,97
10141 -	1001	31,27,40,71
TOTAL-	C-GRANTS-IN-AID AND CONTRIBUTIONS	57,29,40,97

3,06,88,73,56

TOTAL(Receipts Heads-Revenue Account)

Heads

Actuals for 2007-08 (Rupees in thousand)

RECEIPTS HEADS (CAPITAL ACCOUNT)-

4000- Miscellaneous Capital Receipts-

01- Civil-

105 - Retirement of Capital/Disinvestment of Cooperative

Societies/Banks 11,06,85

Total- 4000 11,06,85

GRAND TOTAL (REVENUE RECEIPTS AND CAPITAL RECEIPTS)

3,06,99,80,41

STATEMENT NO. 12 - DETAILED ACCOUNT OF EXPENDITURE BY MINOR HEADS

(In this Statement Figures in italics represent charged expenditure)

	Heads	Non-Plan	Actuals f Plan	Cor the year 2007-08 Centrally Sponsored Schemes (Rupees in thousand)	Central Plan Schemes	Total
EXP	ENDITURE HEADS (REVE	NUE ACCOUNT) -				
A - (a)	General Services - Organs of State -					
2011-	Parliament/State/Union Territory Legislatures -					
02 -	State/Union Territory Legis	slatures -				
		6,93				
101 -	Legislative Assembly	14,57,27				14,64,20
103 -	Legislative Secretariat	9,05,09				9,05,09
		6,93				
Total	-02	23,62,36			••	23,69,29
		6,93				
Total	-2011	23,62,36				23,69,29
03 - 090 -	 President, Vice President/Gov Administrator of Union Terri Governor/Administrator of Secretariat Emoluments and allowances 	tories - Union Territories - 1,15,58				1,15,58
	Governor/Administrator of Union Territories	3,42				3,42
102 -	Discretionary Grants	1,41				1,41
	Household Establishment	1,46,91				1,46,91
	Sumptuary Allowances	2,48				2,48
	Medical Facilities	3,68				3,68
		37				2,00
106 -	Entertainment Expenses	8,39				8,76
	Expenditure from					-,-
	Contract Allowance	11,42				11,42
108 -	Tour Expenses	11,30				11,30
800 -	Other expenditure	15,07				15,07
Total	-03	3,10,23 9,80				3,20,03
Total	- 2012	3,10,23 9,80				3,20,03

Heads	Non-Plan	Actuals for Plan	Centrally Sponsored Schemes (Rupees in thousand)	Central Plan Schemes	Total
EXPENDITURE HEADS (REVEN	UE ACCOUNT) -				
A - General Services - contd.(a) Organs of State - concld.					
2013-Council of Ministers- 101 - Salary of Ministers and Deputy Ministers	13,85				13,85
102 - Sumptuary and other Allowances	1,12,42				1,12,42
105 - Discretionary grant by Ministers	11,05,83				11,05,83
108 - Tour Expenses	1,39,17				1,39,17
800 - Other expenditure	8,10,39				8,10,39
Total - 2013	21,81,66				21,81,66
2014-Administration of Justice –	21,86,30				
102 - High Courts	1,92,34				23,78,64
105 - Civil and Session Courts	1,14,83,95				1,14,83,95
108 - Criminal Courts	21,61				21,61
114 - Legal Advisers and Counsels	14,90,23				14,90,23
800 - Other expenditure	2,56,16				2,56,16
	21,86,30				
Total - 2014	1,34,44,29				1,56,30,59
2015-Elections -					_
101 -Election Commission	4,74,09				4,74,09
102 -Electoral Officers	43,17 (a)				43,17
103 - Preparation and Printing of Electoral rolls	3,73,24 (b)				3,73,24
105 - Charges for conduct of elections to Parliament 106 - Charges for conduct of	-1,15,55 (c)				-1,15,55
Elections to State/Union Territory Legislature 108 - Issue of Photo Identity	74,34				74,34
Cards to Voters	6,76,11				6,76,11
800- Other expenditure	12,07				12,07
Total - 2015	15,37,47				15,37,47
T (1())	25,03,46				2.20.20.01
Total-(a) Organs of State	1,95,35,58			••	2,20,39,04

⁽a) Includes Rs.3,07,94 thousand reimbursement received from Government of India.

⁽b) Includes Rs.2,91,60 thousand reimbursement received from Government of India.

⁽c) Minus expenditure is due to reimbursement of Rs.2,31,60 thousand received from Government of India.

Heads	Non-Plan	Actuals for Plan	r the year 2007-08 Centrally Sponsored Schemes (Rupees in thousand)	Central Plan Schemes	Total
EXPENDITURE HEADS (REVENU	E ACCOUNT) -				
 A - General Services - contd. (b) Fiscal Services - (i) Collection of Taxes on Income at 2020- Collection of Taxes on Income at 105 - Collection Charges- Taxes on Professions, Trades Callings 	nd Expenditure -				
and Employment	21,31				21,31
Total-2020	21,31				21,31
Total (i) Collection of Taxes on Income and Expenditure	21,31				21,31
(ii) Collection of Taxes on Property and 2029-Land Revenue -			*	·	
001 -Direction and Administration	27,39,09				27,39,09
102 - Survey and Settlement Operations	16,31,94	1,34,73			17,66,67
103 -Land Records	9,69 1,24,98,16	2,34,12	2 6,56,36	10,30,23	1,44,28,56
789- Special component plan for scheduled castes		72,7			72,71
796 -Tribal areas sub plan		86,02			86,02
	9,69				
Total - 2029	1,68,69,19	5,27,58	6,56,36	10,30,23	1,90,93,05
2030-Stamps and Registration-					
01 -Stamps - Judicial - 001 -Direction and Administration	2 00 20				2 00 20
101 -Cost of Stamps	3,08,38 3,38,18	•			3,08,38 3,38,18
102 -Expenses on Sale of Stamps	63,67	•			63,67
797 -Transfer to/from Reserve Funds	30,11,54 _(a)	•			03,07
and Deposit Accounts	4,49,50(b)				34,61,04
-	30,11,54				
Total - '01'	11,59,73				41,71,27
02 -Stamps - Non-Judicial-					
101 -Cost of Stamps	10,97,02				10,97,02
102 -Expenses on Sale of Stamps	18,53,93	•			18,53,93
797 - Transfer to/from Reserve Funds and Deposit Accounts	65,00,00 ^(a) 28,99,62 ^(b)				93,99,62
Total - '02'	65,00,00 58,50,57				1,23,50,57

⁽a) Transfer to 8229-200- Panchayat Land Revenue cess and Stamp Duty Fund. See page 384. Transfer to 8229-200- Madhya Pradesh Gramin Vikas Fund. See page 384.

⁽b)

Heads	Non-Plan	Actuals for Plan	or the year 2007-08 Centrally Sponsored Schemes (Rupees in thousand)	Central Plan Schemes	Total
EXPENDITURE HEADS (REVEN	UE ACCOUNT) -				
 A - General Services - contd. (b) Fiscal Services - contd. (ii) Collection of Taxes on Property and Capital Transactions -concle 2030-Stamps and Registration-concld. 03 -Registration - 					
001 -Direction and Administration	9,19,92				9,19,92
Total - '03'	9,19,92				9,19,92
Total - 2030	<i>95,11,54</i> 79,30,22				1,74,41,76
Total-(ii) Collection of Taxes on Propand Capital Transactions	erty <i>95,21,23</i> 2,47,99,41	5,27,5	8 6,56,36	10,30,23	3,65,34,81
(iii) Collection of Taxes on Commodities and Services- 2039-State Excise -	38				
001 -Direction and Administration	3,55,37,19				3,55,37,57
102 -Purchase of Opium etc.	13,30				13,30
104 - Purchase of Liquor and Spirits	40,99,19				40,99,19
800 -Other expenditure	12,83				12,83
Total - 2039	38 3,96,62,51				3,96,62,89
2040- Taxes on Sales, Trade etc					
001 - Direction and Administration	6,49,88				6,49,88
101 - Collection Charges	5 48,16,54				48,16,59
Total - 2040	5 54,66,42				54,66,47
2041-Taxes on Vehicles -					_
001 -Direction and Administration	17,02,87				17,02,87
101 -Collection Charges	7,10,86				7,10,86
102 -Inspection of Motor Vehicles	4,36,79				4,36,79
Total - 2041	28,50,52				28,50,52

Heads	Non-Plan	Actuals fo Plan	or the year 2007-08 Centrally Sponsored Schemes (Rupees in thousand)	Central Plan Schemes	Total
EXPENDITURE HEADS (REVENU	JE ACCOUNT) -				
A - General Services - contd.(b) Fiscal Service - concld.					
(iii) Collection of Taxes on Commodities and Services- conc	ld.				
2045- Other Taxes and Duties on Commodities and Services-					
103 -Collection Charges -	2,67,70,74				
Electricity Duty 200 –Collection Charges-	6,32,35				2,74,03,09
Other Taxes and Duties	17				17
	2,67,70,74				
Total - 2045	6,32,52				2,74,03,26
Total (iii)-Collection of Taxes on Commodities and Services	2,67,71,17 4,86,11,97				7,53,83,14
(iv) Other Fiscal Services-					_
2047-Other Fiscal Services-					
103 - Promotion of Small Savings	2,08,92				2,08,92
Total - 2047	2,08,92				2,08,92
Total-(iv) Other Fiscal Services	2,08,92				2,08,92
Total-(b) Fiscal Services	3,62,92,40 7,36,41,61	5,27,5	8 6,56,36	10,30,23	11,21,48,18
(c) Interest payment and servicing of debt - 2049-Interest Payments – 01 - Interest on Internal Debt-					
 101 - Interest on Market Loans 123- Interest on Special Securities issued to National Small Savings Fund of the Central Government 	9,65,61,29				9,65,61,29
by State Government	14,19,16,66				14,19,16,66
200 -Interest on Other Internal Debts	4,70,07,53				4,70,07,53
305 -Management of Debt	4,14,27				4,14,27
Total - '01'	28,58,99,75				28,58,99,75
03 - Interest on Small Savings, Provident Funds etc					
104 - Interest on State Provident Funds					5,33,43,63
108- Interest on Insurance and Pension					
Fund	1,05,30				1,05,30
Total - '03'	5,34,48,93				5,34,48,93

Heads	Non-Plan	Actuals f Plan	Centrally Sponsored Schemes (Rupees in thousand)	Central Plan Schemes	Total
EXPENDITURE HEADS (REVI	ENUE ACCOUNT) -				
A - General Services - contd.(c) Interest payment and serv	icing of debt -concld.				
2049- Interest Payments –concld.					
04 - Interest on Loans and Adva from Central Government-					
101 - Interest on Loans for State/U Territory Plan Schemes	nion 6,69,20,04				6,69,20,04
102 - Interest on Loans for Central Plan Schemes	3,55,17				3,55,17
103 - Interest on Loans for Centrally sponsored Plan Schemes	12,93,49				12,93,49
104 - Interest on Loans for Non-Plan Schemes	8,54,93				8,54,93
Total - '04'	6,94,23,63				6,94,23,63
60 - Interest on Other Obligation	18 -				
701 –Miscellaneous	1,03,04,63				1,03,04,63
Total - '60'	1,03,04,63				1,03,04,63
Total - 2049	41,90,76,94				41,90,76,94
Total (c) Interest payment and Servicing of debt	41,90,76,94				41,90,76,94
(d) Administrative Services-					_
2051-Public Service Commission-					
102 - State Public Service Commission	3,70,18 42,03				4,12,21
Total – 2051	3,70,18 42,03				4,12,21

Heads	Non-Plan	Actuals fo Plan	the year 2007-08 Centrally Sponsored Schemes (Rupees in thousand)	Central Plan Schemes	Total
EXPENDITURE HEADS (REVEN	UE ACCOUNT)	-			
A - General Services - contd.(d) Administrative Services-contd.2052-Secretariat - General Services -					
	3				
090 -Secretariat	30,24,07	4,99,99			35,24,09
091 -Attached Offices	17,07,72	13,38,75			30,46,47
092 -Other Offices	2,29,67				2,29,67
099 -Board of Revenue	22,75 1,40,29				1,63,04
789 -Special component plan for scheduled castes		10,00,00			10,00,00
796 -Tribal areas sub plan		5,00,00			5,00,00
T. 1 2052	22,78	22.20.5			04.62.25
Total - 2052 2053-District Administration-	51,01,75	33,38,74			84,63,27
2033-District Administration-	13,23				
093 -District Establishments	56,99,46				57,12,69
094 -Other Establishments	1,02,81,59				1,02,81,59
101 -Commissioners	5,57,74				5,57,74
800 -Other expenditure	2,42,98				2,42,98
Total – 2053	13,23 1,67,81,77				1,67,95,00
2054- Treasury and Accounts Administration-					
003 - Training	66,84				66,84
095 - Directorate of Accounts and Treasuries	7,98,57				7,98,57
097 - Treasury Establishment	21,20,47		· · · · · · · · · · · · · · · · · · ·		21,20,47
098 - Local Fund Audit	11,87,83				11,87,83
800 - Other expenditure	17,99				17,99
Total – 2054	41,91,70				41,91,70
2055-Police -					
001 - Direction and Administration	14,37,37				14,37,37
003 -Education and Training	25,19,87				25,19,87
101 - Criminal Investigation and Vigilance	46,19,18				46,19,18

Heads	Non-Plan	Actuals fo Plan	r the year 2007-08 Centrally Sponsored Schemes (Rupees in thousand)	Central Plan Schemes	Total
EXPENDITURE HEADS (REVEN	UE ACCOUNT)	-			
 A - General Services - contd. (d) Administrative Services-contd. 2055-Police - concld. 					
104 -Special Police	2,33,59,20 56,06	2,29,66			2,35,88,86
109 -District Police	6,23,59,17				6,24,15,23
110 -Village Police	80,01				80,01
111 -Railway Police	24,23,61				24,23,61
113 -Welfare of Police Personnel	5,45,55				5,45,55
114 -Wireless and Computers	32,68,16				32,68,16
115 - Modernisation of Police Force	20,48,56				20,48,56
116 -Forensic Science	4,43,33				4,43,33
789 -Special component plan for scheduled castes800- Other expenditure	 1,50,90		. 11,69,47	 	11,69,47 1,50,90
Total – 2055	56,06 10,32,54,91	2,29,66	5 11,69,47		10,47,10,10
2056-Jails -					
001 -Direction and Administration	1,98,25				1,98,25
101 -Jails	77,59,93	1,33,67			78,93,60
102 -Jail Manufactures	2,27,36				2,27,36
Total – 2056	81,85,54	1,33,67			83,19,21
2058-Stationery and Printing -					
001 -Direction and Administration	84,40				84,40
101 - Purchase and Supply of Stationery Stores	1,09,40				1,09,40
102 - Printing, Storage and Distribution of Forms					
103 - Government Presses	20,29,58				20,29,58
104 - Cost of printing by Other Sources	24,58				24,58
800 - Other expenditure	14,92				14,92
Total – 2058	22,62,88				22,62,88

Heads	Non-Plan	Actuals f Plan	Centrally Sponsored Schemes (Rupees in thousand)	Central Plan Schemes	Total
EXPENDITURE HEADS (REVEN	NUE ACCOUNT) -				
 A - General Services - contd. (d) Administrative Services-conc 2059-Public Works - 01 -Office Buildings - 	ld.				
051- Construction	8,50,89				8,50,89
053 -Maintenance and Repairs	1,34,67,60				1,34,67,60
Total - 01	1,43,18,49				1,43,18,49
60 –Other Buildings-					
103- Furnishing	12,34				12,34
Total – 60	12,34				12,34
80 -General - 001 - Direction and					
Administration 052 -Machinery and Equipment	66,63,05 8,11,38				66,63,05 8,11,38
799 -Suspense	-3,41,93 ^(x)			••	-3,41,93
800 -Other expenditure	50,28				50,28
	50,28			··	
Total – 80	71,32,50				71,82,78
T . 1 2050	50,28				0.15.10.61
Total – 2059	2,14,63,33				2,15,13,61
2070-Other Administrative Services-					
003 –Training	2,31,17				2,31,17
104 -Vigilance	7,26,39				7,26,39
105 - Special Commission of Enquir	y 20,41				20,41
106 -Civil Defence	13,52				13,52
107 -Home Guards	1,00 70,31,49				70,32,49
108 -Fire Protection and Control	4,00,34				4,00,34
112 -Rent Control	1,31				1,31
114 - Purchase and Maintenance of transport	2,08 4,00,59				4,02,67
800 -Other expenditure	1,83,40				1,83,40
Total – 2070	3,08 90,08,62				90,11,70
Total (d) Administrative Services	5,15,61 17,02,92,53	37,02,0	7 11,69,47		17,56,79,68

Minus expenditure is due to more receipts and recoveries.

Heads	Actuals for the year 2007-08						
	Non-Plan		Centrally Sponsored Schemes (Rupees in thousand)	Central Plan Schemes	Total		
EXPENDITURE HEADS (REVENU	JE ACCOUNT) -						
 A - General Services - concld. (e) Pensions and Miscellaneous General services - 2071-Pensions and other Retirement Benefits- 01 -Civil - 							
101 -Superannuation and	2,14						
Retirement Allowances	13,42,56,80	35			13,42,59,29		
102 -Commuted value of Pensions	2,77,45				2,77,45		
103 –Compassionate Allowances	1,00				1,00		
104 –Gratuities	2,95,83,00				2,95,83,00		
105 -Family Pensions	2,28,02,59				2,28,02,59		
106 -Pensionary Charges in respect of High Court Judges	15,53				15,53		
108-Contributions to Provident Funds	28				28		
111 -Pensions to legislators	3,30,82				3,30,82		
115 - Leave Encashment Benefits	83,74,89				83,74,89		
800 -Other expenditure	7,83,62				7,83,62		
Total – 2071 2075-Miscellaneous General Services	17,67 19,64,10,45 ^(z)	35			19,64,28,47		
					0.24		
102- Pre-partition payments103 -State Lotteries	9,34 59	••	••	••	9,34 59		
797-Transfer to Reserve Funds	@	••		••	3,		
and Deposit Accounts	1,00,00,00				1,00,00,00		
800 -Other expenditure	52,41				52,41		
Total – 2075	1,00,62,34		<u></u>	···	1,00,62,34		
Total (e)- Pensions and Miscellaneous	17,67						
General services	20,64,72,79	35			20,64,90,81		
TOTAL-A-General Services	<i>45,84,06,08</i> 46,99,42,51	42,30,00	18,25,83	10,30,23	93,54,34,65		
1 0 171L 71 General Del vices	10,77,12,71	12,20,00	10,23,03	10,50,25	75,54,54,05		

As per information provided by the Directorate Pension, Madhya Pradesh vide their letter No. S.P./1599/2008 dated 06.08.2008, the number of pensioners retired on superannuation, Family Pensioners, Legislators and others are 218266, 94508, 715 and 5026 respectively.

Transfer to 8235-117 Guarantee Redemption Fund. See page 331. (z)

⁽a)

Heads		Actuals fo	the year 2007-08		
rieaus	Non-Plan	Plan	Centrally Sponsored Schemes (Rupees in thousand)	Central Plan Schemes	Total
EXPENDITURE HEADS (REVEN	UE ACCOUNT) -				
B - Social Services -(a) Education, Sports,Art and Culture-					
2202-General Education- 01 - Elementary Education -					
001 -Direction and Administration	34,94,47				34,94,47
			15		
101 -Government Primary Schools	14,31,56,23	2,50,00	1,67,48,52		16,01,54,90
102 - Assistance to Non Government Primary Schools	13,79,25			1,80	13,81,05
103 - Assistance to Local Bodies for Primary Education	3,31,78,71				3,31,78,71
107- Teachers Training	29,28				29,28
108- Text Books		25,72,27			25,72,27
789 -Special component plan for scheduled castes		22,98,73	1,15,83,97		1,38,82,70
796 -Tribal area sub plan		1,32,24,27	1,17,26,45		2,49,50,72
800 -Other expenditure	23,82				23,82
Total - '01'	18,12,61,76	1,83,45,27	15 4,00,58,94	1,80	23,96,67,92
02 - Secondary Education-					
001-Direction and Administration	3,63,76				3,63,76
103-Non-formal Education				2,50,81	2,50,81
105-Teachers Training	4,15,54			7,84,17	11,99,71
109-Government Secondary Schools	5,62,85,26	6,86,87	16,00,00		5,85,72,13
110-Assistance to Non Government Secondary Schools	12,53,15				12,53,15
191-Assistance to Local Bodies for Secondary Education	85,71,37				85,71,37

Heads
Non-Plan

Non-Plan

Non-Plan

Non-Plan

Plan

Centrally Sponsored
Schemes

Central Plan

Total

Schemes

(Rupees in thousand)

EXPENDITURE HEADS (REVENUE ACCOUNT) -

B Social Services -contd.

(a) Education, Sports, Art and Culture-contd.

2202-General Education-contd.

2202-General Education-contd.					
02 -Secondary Education- concld.					
789 -Special component plan for scheduled castes		5,29,30			5,29,30
796 -Tribal area sub plan		75,52,88			75,52,88
Total - '02'	6,68,89,08	87,69,05	16,00,00	10,34,98	7,82,93,11
03 -University and Higher Education	on -				
001 -Direction and Administration	4,56,11	10,71	3,63,22		8,30,04
102 -Assistance to Universities	65,01,85	2,50,00	5,00,00		72,51,85
103 -Government Colleges and Institutes	15,72 2,42,07,84	6,93,66			2,49,17,22
104 -Assistance to Non-Government Colleges and Institutes	27,08,84	1,03,83			28,12,67
106 -Text Books Development	31,00				31,00
107 – Scholarships	18,85			35,88	54,73
789 -Special component plan for scheduled castes		5,23,47			5,23,47
796 -Tribal area sub plan		6,52,72			6,52,72
Total - '03'	15,72 3,39,24,49	22,34,39	8,63,22	35,88	3,70,73,70
04 – Adult Education-					
800- Other expenditure-				54,46	54,46
Total-'04'				54,46	54,46
					

Heads	Non-Plan	Actuals for Plan	the year 2007-08 Centrally Sponsored Schemes (Rupees in thousand)	Central Plan Schemes	Total
EXPENDITURE HEADS (REVEN	IUE ACCOUNT) -				
B Social Services -contd. (a) Education, Sports, Art and Culture-contd. 2202-General Education-concld. 05 -Language Development -					
102 - Promotion of Modern Indian Languages and Literature103 -Sanskrit Education	2,58 3,04,99			 	2,58 3,04,99
200-Other Languages Education	2,14				2,14
Total - '05'	3,09,71				3,09,71
80 -General -					
001 -Direction and Administration	<i>12,34</i> 5,84,19	11,00,00			16,96,53
107 -Scholarships	11,94				11,94
800 -Other expenditure	1,70,32	20,00	9,74,86		11,65,18
Total - '80'	12,34 7,66,45 28,06	11,20,00	15		28,73,65
Total - 2202	28,31,51,49	3,04,68,71	4,34,97,02	11,27,12	35,82,72,55
2203-Technical Education -					
001 - Direction and Administration	2,21,12	23,01			2,44,13
103 -Technical Schools	2,03				2,03
104 -Assistance to Non- Government Technical Colleges and Institutes	15,25,00	3,59,00			18,84,00
105 –Polytechnics	34,16,58	4,18,70			38,35,28
107- Scholarships	3,21				3,21
112 -Engineering/Technical Colleges and Institutes	9,44,83	7,90,03			17,34,86

Heads	Non-Plan	Actuals for Plan	the year 2007-08 Centrally Sponsored Schemes (Rupees in thousand)	Central Plan Schemes	Total
EXPENDITURE HEADS (REVEN	UE ACCOUNT) -				
B- Social Services -contd. (a) Education, Sports, Art and Culture-concld. 2203-Technical Education - concld.					
789 -Special component plan for scheduled castes		4,12,80			4,12,80
796 -Tribal area sub plan	••	5,98,32	••	••	5,98,32
800 -Other expenditure	49,93	59,71			1,09,64
Total – 2203	61,62,70	26,61,57			88,24,27
2204-Sports and Youth Services -					
101- Physical Education	42,74				42,74
102- Youth Welfare Programmes for Students	13,64,02			13,03	13,77,05
103 -Youth Welfare Programmes for Non Students	2,32,00				2,32,00
789 -Special component plan for scheduled castes		2,46,68			2,46,68
796 –Tribal area sub plan		4,28,60			4,28,60
800 -Other expenditure	59,61	12,75,22	4,11,05		17,45,88
Total – 2204	16,98,37	19,50,50	4,11,05	13,03	40,72,95
2205-Art and Culture - 001 - Direction and Administration	29,91				29,91
101 -Fine Arts Education	1,28,16				1,28,16
102 -Promotion of Arts and Culture	3,48,66	21,83,45			25,32,11
103 -Archaeology	3,80,38	1,45,83			5,26,21
104 -Archives	63,44	3,24			66,68
105 -Public Libraries	2,14,44	2,16			2,16,60
107 -Museums	2,77,26	29,41		••	3,06,67
789- Special component plan for scheduled castes796 -Tribal area sub plan		1,07,20 1,49,98			1,07,20 1,49,98
800 -Other expenditure	5,91,07	9,60,01			15,51,08
Total – 2205	20,33,32	35,81,28			56,14,60
Total-(a) Education, Sports, Art and Culture	28,06 29,30,45,88	3,86,62,06	15 4,39,08,07	11,40,15	37,67,84,37

Heads	Non-Plan	Actuals fo Plan	r the year 2007-08 Centrally Sponsored Schemes (Rupees in thousand)	Central Plan Schemes	Total
EXPENDITURE HEADS (REVEN	UE ACCOUNT)	-			
B- Social Services -contd.(b) Health and Family Welfare -					
2210-Medical and Public Health - 01 - Urban Health Services - Allopa	nthy —				
001 -Direction and Administration	39,58,65				39,58,65
102-Employees State Insurance Scheme	9 30,13,17	7,77,61		67,33	38,58,20
103- Central Government Health Sch	eme	11			11
104-Medical Stores Depots	28,06				28,06
110-Hospitals and Dispensaries	17,94 3,89,53,08	91,37		34,00	3,90,96,39
200-Other Health Scheme	9,83,69			8,19	9,91,88
789-Special component plan for scheduled castes		1,14,37			1,14,37
796-Tribal area sub plan		84,18		2,34,40	3,18,58
800- Other Expenditure		50,00			50,00
Total - '01'	18,03 4,69,36,65	11,17,64	i	3,43,92	4,84,16,24
02 -Urban Health Services - Other systems of medicine-					
101-Ayurveda	68,96,62		. 58,17		69,54,79
102- Homoeopathy	5,41,01		. 20,50		5,61,51
103-Unani	3,17,28	3,22	5,75		3,26,25
Total - '02'	77,54,91	3,22	2 84,42		78,42,55
03 -Rural Health Services - Allopathy -					
103 -Primary Health Centres	1,81,91,62	25,58			1,82,17,20
789 -Special component plan for scheduled castes		3,01,37			3,01,37
796 -Tribal area sub plan		3,06,57			3,06,57
Total - '03'	1,81,91,62	6,33,52			1,88,25,14

Heads	Non-Plan	Actuals fo Plan	r the year 2007-08 Centrally Sponsored Schemes (Rupees in thousand)	Central Plan Schemes	Total
EXPENDITURE HEADS (REVE	NUE ACCOUNT)	-			
B - Social Services -contd.					
(b) Health and Family Welfare-co	ontd.				
2210-Medical and Public Health-con	ntd.				
04 -Rural Health Services -					
Other Systems of medicine -					
101- Ayurveda		3,79,73			3,79,73
789 - Special component plan for scheduled castes		12,18			12,18
796- Tribal area sub plan		42,26			42,26
Total - '04'		4,34,17			4,34,17
05 - Medical Education, Training and Research -					
101- Ayurveda	8,79,43		· · ·		8,79,43
102- Homoeopathy	1,64,07	15,00			1,79,07
105- Allopathy	68,21,53	1,15,00			69,36,53
789 -Special component plan for scheduled castes		3,09,41			3,09,41
796 -Tribal area sub plan		2,32,69			2,32,69
Total - '05'	78,65,03	6,72,10			85,37,13
06 -Public Health -					
003 -Training	1,97,45		· · ·		1,97,45
101 -Prevention and Control of diseases	1,08,74,41	58,74	2,26,73	6,92	1,11,66,80
102 -Prevention of food adulteration	1,83,67	4,09			1,87,76
104 -Drug Control	2,06,70	2,52			2,09,22
789 -Special component plan for scheduled castes			3,50,73		3,50,73
Total - '06'	1,14,62,23	65,35		6,92	1,21,11,96

Heads
Non-Plan

Non-Plan

Non-Plan

Plan

Centrally Sponsored
Schemes

(Rupees in thousand)

Central Plan

Total

EXPENDITURE HEADS (REVENUE ACCOUNT) -

B - Social Services -contd.

(b) Health and Family Welfare-concld.

2210-Medical and Public Health-concld.

80 - General –					
789 -Special component plan for					
scheduled castes		3,16,18			3,16,18
796 -Tribal area sub plan		6,75,40			6,75,40
800 -Other expenditure	1,39,07	5,16,45			6,55,52
Total - '80'	1,39,07	15,08,03			16,47,10
	18,03				
Total – 2210	9,23,49,51	44,34,03	6,61,88	3,50,84	9,78,14,29
2211-Family Welfare-					
001 -Direction and Administration				17 18,43,53	18,43,70
003 -Training				11,67,86	11,67,86
101 -Rural Family Welfare Services				1,18,40,20	1,18,40,20
102 -Urban Family Welfare Services				9,55,10	9,55,10
106-Mass Education	2,39,65				2,39,65
				17	
Total – 2211	2,39,65			1,58,06,69	1,60,46,51
Total-(b) Health and Family	18,03			17	
Welfare	9,25,89,16	44,34,03	6,61,88	1,61,57,53	11,38,60,80

Heads	Non-Plan	Actuals fo Plan	the year 2007-08 Centrally Sponsored Schemes (Rupees in thousand)	Central Plan Schemes	Total
EXPENDITURE HEADS (REVENU	E ACCOUNT) -				
B - Social Services -contd.					
(c) - Water Supply, Sanitation, Housing and Urban Developme	nt -				
2215-Water Supply and Sanitation -					
01 - Water Supply -					
001 -Direction and Administration	<i>34,51</i> 68,30,73				68,65,24
005 -Survey and Investigation		23,32		••	23,32
out survey and investigation		23,31		••	23,32
052 -Machinery and Equipment	78,36				78,36
101 -Urban water supply programmes	71,85,63				71,85,63
102 -Rural water supply programmes	68,36,31		. 21,26,16		89,62,47
191- Assistance to Local Bodies, Municipalities etc.		23,00,00			23,00,00
192 –Assistance to Municipalities/ Municipal councils		2,31,36	65,81		2,97,17
789-Special component plan		2.40.66	12.06.55		164505
for scheduled castes		3,40,60			16,47,37
796 -Tribal area sub plan			. 25,13,53		25,13,53
799-Suspense	@ -2,65,89				-2,65,89
800 -Other expenditure	1,60,00		. 41,46		2,01,46
Total - '01'	34,51	20.05.20	2 60.52.72		2 00 00 66
-	2,08,25,14	28,95,28	8 60,53,73	••	2,98,08,66
02 - Sewerage and Sanitation -					
106 - Prevention of Air and Water Pollution			. 2,45,42		2,45,42
107 -Sewerage Services	11,80,29		. 11,72,82		23,53,11
789- Special component plan for scheduled castes			. 15,53,95		15,53,95
796- Tribal area sub plan			. 12,38,57		12,38,57
Total - '02'	11,80,29		. 42,10,76		53,91,05
Total - 2215	34,51 2,20,05,43	28,95,28	3 1,02,64,49		3,51,99,71
-	, , , , -	- , ,-	, , , , ,		7 2- 2- 2

Minus transaction is due to excess credit during the year.

Name	Heads	Non-Plan	Actuals fo Plan	r the year 2007-08 Centrally Sponsored Schemes (Rupees in thousand)	Central Plan Schemes	Total
Co Water Supply, Sanitation, Housing and Urban Development-contd.	EXPENDITURE HEADS (REVENU	JE ACCOUNT) -				
2216-Housing - 02 - Urban Housing Boards 3,31,00 3,31,00 Total - '02'	B - Social Services -contd.					
103 - Assistance to Housing Boards 3,31,00 3,31,00 3,31,00 Total - '02'						
Total - '02' 3,31,00 3,31,00 O3 - Rural Housing - 102 - Provision of house site to the landless	<u> </u>					
102 - Provision of house site to the landless	103 - Assistance to Housing Boards		3,31,00			3,31,00
102 - Provision of house site to the landless 14,67,51 14,67,51 17,87	Total - '02'		3,31,00			3,31,00
site to the landless 14,67,51 14,67,51 789 - Special component plan for scheduled castes 11,87,50 9,60,62 21,48,12 796 - Tribal area sub plan 20,00,00 12,78,69 32,78,69 Total - '03' 31,87,50 37,06,82 68,94,32 O53 – Maintenance and Repairs 22,77,99 22,77,99 Total - '05' 22,77,99 22,77,99 O7- Other Housing- 953 – Maintenance and Repairs 6,67,92 6,67,92 Total-'07' 6,67,92 6,67,92 80 - General - 33,50 800 - Other expenditure 43,65,66 43,65,66 Total - '80' 43,99,16 43,99,16 Total - 2216 73,45,07 35,18,50 37,06,82 1,45,70,39 2217-Urban Development- <td>03 - Rural Housing -</td> <td></td> <td></td> <td></td> <td></td> <td>_</td>	03 - Rural Housing -					_
Scheduled castes 11,87,50 9,60,62 21,48,12				. 14,67,51		14,67,51
Total - '03' 31,87,50 37,06,82 68,94,32 05 - General Pool Accommodation - 053 - Maintenance and Repairs 22,77,99 22,77,99 Total- '05' 22,77,99 22,77,99 07- Other Housing- 6,67,92 Total- '07' 6,67,92 6,67,92 80 - General - 6,67,92 80 - Other expenditure 43,65,66 33,50 800 - Other expenditure 43,65,66 43,95,16 43,99,16 43,99,16 43,99,16 43,99,16 43,99,16 43,99,16 43,99,16 1,45,70,39 2217-Urban Development - 1,45,70,39			11,87,50	9,60,62		21,48,12
05 - General Pool Accommodation – 053 - Maintenance and Repairs 22,77,99 22,77,99 Total- '05' 22,77,99 22,77,99 07- Other Housing- 6,67,92 Total- '07' 6,67,92 6,67,92 80 - General - 33,50 800 - Other expenditure 43,65,66 43,65,66 Total - '80' 43,99,16 43,99,16 Total - 2216 73,45,07 35,18,50 37,06,82 1,45,70,39 2217-Urban Development - 1,04,5,70,39 789 - Special component plan for scheduled castes 12,00,00 12,00,00 796- Tribal area sub plan 2,44,78 2,44,78 800 - Other expenditure 20,00 20,00	796- Tribal area sub plan		20,00,00	12,78,69		32,78,69
053 - Maintenance and Repairs 22,77,99 22,77,99 Total- '05' 22,77,99 22,77,99 O7- Other Housing- 053 - Maintenance and Repairs 6,67,92 6,67,92 Total- '07' 6,67,92 6,67,92 80 - General - 33,50 800 - Other expenditure 43,65,66 43,65,66 Total - '80' 43,99,16 43,99,16 Total - 2216 73,45,07 35,18,50 37,06,82 1,45,70,39 2217-Urban Development - 1,45,70,39 217-Urban Development - 1,45,70,39 789 - Special component plan for scheduled castes 12,00,00 12,00,00 796- Tribal area sub plan 2,44,78 2,44,78 800 - Other expenditure 20,00	Total - '03'	••	31,87,50	37,06,82		68,94,32
053 - Maintenance and Repairs 22,77,99 22,77,99 Total- '05' 22,77,99 22,77,99 O7- Other Housing- 053 - Maintenance and Repairs 6,67,92 6,67,92 Total- '07' 6,67,92 6,67,92 80 - General - 33,50 800 - Other expenditure 43,65,66 43,65,66 Total - '80' 43,99,16 43,99,16 Total - 2216 73,45,07 35,18,50 37,06,82 1,45,70,39 2217-Urban Development - 1,45,70,39 217-Urban Development - 1,45,70,39 789 - Special component plan for scheduled castes 12,00,00 12,00,00 796- Tribal area sub plan 2,44,78 2,44,78 800 - Other expenditure 20,00	05 – General Pool Accommodation –					<u> </u>
Total- '05' 22,77,99 22,77,99 07- Other Housing- 053- Maintenance and Repairs 6,67,92 6,67,92 Total-'07' 6,67,92 6,67,92 80 - General - 6,67,92 800 - Other expenditure 43,65,66 43,65,66 Total - '80' 43,99,16 43,99,16 Total - 2216 73,45,07 35,18,50 37,06,82 1,45,70,39 2217-Urban Development -	053 – Maintenance and Repairs	22.77.99				22 77 99
053- Maintenance and Repairs 6,67,92 6,67,92 Total-'07' 6,67,92 6,67,92 80 - General - 33,50 800 - Other expenditure 43,65,66 43,65,66 Total - '80' 43,99,16 43,99,16 Total - 2216 73,45,07 35,18,50 37,06,82 1,45,70,39 2217-Urban Development - <						
Total-'07' 6,67,92 6,67,92 80 - General - <	07- Other Housing-					_
80 - General - 001- Direction and Administration 33,50 33,50 800 - Other expenditure 43,65,66 43,65,66 Total - '80' 43,99,16 43,99,16 Total - 2216 73,45,07 35,18,50 37,06,82 1,45,70,39 2217-Urban Development - 01 - State Capital Development- 001 - Direction and Administration 41,75 1,04,45,16 3,47,00 1,08,33,91 789 - Special component plan for scheduled castes 12,00,00 12,00,00 796- Tribal area sub plan 2,44,78 2,44,78 800 - Other expenditure 20,00 20,00	053- Maintenance and Repairs	6,67,92				6,67,92
001- Direction and Administration 33,50 33,50 800 - Other expenditure 43,65,66 43,65,66 Total - '80' 43,99,16 43,99,16 Total - 2216 73,45,07 35,18,50 37,06,82 1,45,70,39 2217-Urban Development - 001 - State Capital Development- 001 - Direction and Administration 41,75 1,04,45,16 3,47,00 1,08,33,91 789 - Special component plan for scheduled castes 12,00,00 12,00,00 796- Tribal area sub plan 2,44,78 2,44,78 800 - Other expenditure 20,00 20,00	Total-'07'	6,67,92				6,67,92
800 -Other expenditure 43,65,66 43,65,66 Total - '80' 43,99,16 43,99,16 Total - 2216 73,45,07 35,18,50 37,06,82 1,45,70,39 2217-Urban Development - 001 - Direction and Administration 41,75 1,04,45,16 3,47,00 1,08,33,91 789 - Special component plan for scheduled castes 12,00,00 12,00,00 796- Tribal area sub plan 2,44,78 2,44,78 800 -Other expenditure 20,00 20,00	80 - General -					
Total - '80' 43,99,16 43,99,16 Total - 2216 73,45,07 35,18,50 37,06,82 1,45,70,39 2217-Urban Development - 01 - State Capital Development- 001 - Direction and Administration 41,75 1,04,45,16 3,47,00 1,08,33,91 789 - Special component plan for scheduled castes 12,00,00 12,00,00 796- Tribal area sub plan 2,44,78 2,44,78 800 - Other expenditure 20,00 20,00	001- Direction and Administration	33,50				33,50
Total – 2216 73,45,07 35,18,50 37,06,82 1,45,70,39 2217-Urban Development – 01 - State Capital Development- 001 - Direction and Administration 41,75 1,04,45,16 3,47,00 1,08,33,91 789 - Special component plan for scheduled castes 12,00,00 12,00,00 796- Tribal area sub plan 2,44,78 2,44,78 800 - Other expenditure 20,00 20,00	800 -Other expenditure	43,65,66				43,65,66
2217-Urban Development – 01 - State Capital Development- 001 - Direction and Administration 41,75 1,04,45,16 3,47,00 1,08,33,91 789 - Special component plan for scheduled castes 12,00,00 12,00,00 796- Tribal area sub plan 2,44,78 2,44,78 800 - Other expenditure 20,00 20,00	Total - '80'	43,99,16				43,99,16
01 - State Capital Development- 001 - Direction and Administration 41,75 1,04,45,16 3,47,00 1,08,33,91 789 - Special component plan for scheduled castes 12,00,00 12,00,00 796- Tribal area sub plan 2,44,78 2,44,78 800 - Other expenditure 20,00 20,00		73,45,07	35,18,50	37,06,82		1,45,70,39
001 -Direction and Administration 41,75 1,04,45,16 3,47,00 1,08,33,91 789 -Special component plan for scheduled castes 12,00,00 12,00,00 796- Tribal area sub plan 2,44,78 2,44,78 800 -Other expenditure 20,00 20,00	2217-Urban Development –					
789 - Special component plan for scheduled castes 12,00,00 12,00,00 796- Tribal area sub plan 2,44,78 2,44,78 800 - Other expenditure 20,00 20,00	01 - State Capital Development-					
scheduled castes 12,00,00 12,00,00 796- Tribal area sub plan 2,44,78 2,44,78 800 -Other expenditure 20,00 20,00	001 -Direction and Administration	41,75	1,04,45,10	3,47,00		1,08,33,91
800 -Other expenditure 20,00 20,00			12,00,00			12,00,00
	796- Tribal area sub plan		2,44,78			2,44,78
Total - '01' 61,75 1,18,89,94 3,47,00 1,22,98,69	800 -Other expenditure	20,00				20,00
	Total - '01'	61,75	1,18,89,94	3,47,00		1,22,98,69

Heads
Non-Plan

Non-Plan

Non-Plan

Non-Plan

Plan

Centrally Sponsored
Schemes

Central Plan

Total

Schemes

(Rupees in thousand)

EXPENDITURE HEADS (REVENUE ACCOUNT) -

B - Social Services -contd.

(c) Water Supply, Sanitation, Housing and Urban Development-concld.

2217-Urban Development -concld.

04- Slum Area Improvement-

191- Assistance to Local Bodies, Corporations, Urban Development Authorities, Town

Urban Development Authoritie	s, Town		10.54.26		10.54.26
Improvement Boards etc.	••	••	10,54,36	••	10,54,36
Total- 04			10,54,36		10,54,36
05 -Other Urban Development Sch	emes-				
001 -Direction and Administration	5,94,11	62,90			6,57,01
191 -Assistance to Local Bodies, Con Urban Development Authorities	•				10.10.10
Improvement Boards etc.		4,62,58	5,85,61		10,48,19
789- Special component plan for scheduled castes		38,61,85	3,84,25		42,46,10
796- Tribal area sub plan		11,46,13			11,46,13
800 -Other expenditure	3,11,34	1,75,26,64	27,20		1,78,65,18
Total - '05'	9,05,45	2,30,60,10	9,97,06		2,49,62,61
80 -General –					
191 -Assistance to Local Bodies, Con Urban Development Authorities	*				
Improvement Boards etc.	••	12,44,78			12,44,78
796- Tribal area sub plan			1,44,21		1,44,21
800 -Other expenditure	8,19				8,19
Total - '80'	8,19	12,44,78	1,44,21		13,97,18
Total – 2217	9,75,39	3,61,94,82	25,42,63		3,97,12,84
Total (c) Water Supply,					
Sanitation, Housing and Urban Development	<i>34,51</i> 3,03,25,89	4,26,08,60	1,65,13,94		8,94,82,94

Heads	Non-Plan	Actuals for Plan	the year 2007-08 Centrally Sponsored Schemes (Rupees in thousand)	Central Plan Schemes	Total
EXPENDITURE HEADS (REVENU	E ACCOUNT) -	-			
B - Social Services -contd.(d) Information and Broadcasting -					
2220-Information and Publicity -					
01 - Films -					
001 -Direction and Administration	24,60,99				24,60,99
105 -Production of films	4,41,69	1,31,36			5,73,05
Total - '01'	29,02,68	1,31,36	·		30,34,04
60 -Others -					
102 -Information Centres	74,24				74,24
106 -Field Publicity	5,84,12	24,87			6,08,99
110-Publications	2,52,90				2,52,90
789- Special component plan for scheduled castes		41,87	,		41,87
796-Tribal area sub plan		72,66			72,66
Total - '60'	9,11,26	1,39,40			10,50,66
Total – 2220	38,13,94	2,70,76	·		40,84,70
Total-(d) Information and Broadcasting	38,13,94	2,70,76			40,84,70
(e) Welfare of Scheduled Castes, Scho Tribes and Other Backward Clas					
2225- Welfare of Scheduled Castes, Sc Tribes and Other Backward Class					
01 - Welfare of Scheduled Castes -					
001 - Direction and Administration	5,28,83				5,28,83
102 - Economic Development	41,21				41,21
277 –Education	36,28,42				36,28,42
789 - Special component plan for scheduled castes793 - Special central assistance for		2,35,42,35	19,03,66	18,41,49	2,72,87,50
scheduled castes component plan 800- Other expenditure	 34,53			27,19,88	27,19,88 34,53
Total - '01'	42,32,99	2,35,42,35	19,03,66	45,61,37	3,42,40,37

Heads	Non-Plan	Actuals fo Plan	r the year 2007-08 Centrally Sponsored Schemes (Rupees in thousand)	Central Plan Schemes	Total
EXPENDITURE HEADS (REVEN	UE ACCOUNT)	-			
 B - Social Services -contd. (e) Welfare of Scheduled Castes, Scheduled Tribes and other Backward Classes-concld. 					
2225- Welfare of Scheduled Castes, Scheduled Tribes and other Backward Classes-concld.					
02 -Welfare of Scheduled Tribes -					
001 -Direction and Administration	5,05				25 45 52
102 -Economic Development	25,40,48 70,79				25,45,53 70,79
277 -Education	91,36,37				91,36,37
794 -Special central assistance	71,50,57	•			71,50,57
for Tribal sub plan			. 91,33,73		91,33,73
796 -Tribal area sub plan		1,94,57,6	9,94,23	30,24,23	2,34,76,12
800 -Other expenditure	1,90,99				1,90,99
Total - '02'	5,05	1 04 57 6	4 1 01 27 04	20.24.22	1 15 52 52
03 -Welfare of Backward Classes -	1,19,38,63	1,94,57,6	5 1,01,27,96	30,24,23	4,45,53,53
001 -Direction and Administration	3,11,91				3,11,91
277 -Education	17,15,24	1,71,45,5	7 64,00	4,81,29	1,94,06,10
800-Other expenditure	3,47,33	2,59,1	7	61,57	6,68,07
Total - '03'	23,74,48	1,74,04,74	4 64,00	5,42,86	2,03,86,08
Total – 2225	5,05 1,85,46,10	6,04,04,7	5 1,20,95,62	81,28,46	9,91,79,98
Total (e) Welfare of Scheduled Castes Scheduled Tribes and Other Backward Classes	5,05 1,85,46,10	6,04,04,7	5 1,20,95,62	81,28,46	9,91,79,98
(f) Labour and Labour Welfare -					
2230-Labour and Employment -					
01 - Labour –					
001 -Direction and Administration	1,27,83				1,27,83
101 -Industrial Relations	9,34,02	8,6			9,42,67

Heads	Non-Plan	Actuals for Plan	the year 2007-08 Centrally Sponsored Schemes (Rupees in thousand)	Central Plan Schemes	Total
EXPENDITURE HEADS (REVENU	E ACCOUNT)	-			
 B - Social Services -contd. (f) Labour and Labour Welfare -co 2230-Labour and Employment -concld. 01 - Labour -concld. 	oneld.				
102 - Working Conditions and Safety	2,41,33				2,41,33
103 -General Labour Welfare	49,63	20,76		2,00,00	2,70,39
112- Rehabilitation of Bonded Labour			1,20		1,20
Total - '01'	13,52,81	29,41	1,20	2,00,00	15,83,42
02 - Employment Service -					
001 -Direction and Administration	91,34				91,34
101 -Employment Services	5,94,84	1,38,70			7,33,54
800 -Other expenditure		<i>13</i> 17			30
Total - '02'	6,86,18	13 1,38,87			8,25,18
03 - Training -					
001 -Direction and Administration	81,93	6,95			88,88
003 - Training of Craftsmen and Supervisors	31,13,63	5,00,57	9,93,87		46,08,07
789 - Special component plan for scheduled castes		6,16,29			6,16,29
796 -Tribal area sub plan		5,65,15			5,65,15
Total - '03'	31,95,56	16,88,96	9,93,87		58,78,39
Total – 2230	52,34,55	13 18,57,24		2,00,00	82,86,99
Total (f) Labour and Labour Welfare	52,34,55	13 18,57,24		2,00,00	82,86,99

Heads	Non-Plan		the year 2007-08 entrally Sponsored Schemes Rupees in thousand)	Central Plan Schemes	Total
EXPENDITURE HEADS (REVEN	UE ACCOUNT)	-			
B - Social Services -contd.(g) Social Welfare and Nutrition -					
2235-Social Security and Welfare -					
01 - Rehabilitation -					
001 - Direction and Administration	15,89				15,89
103 - Displaced persons from former East Pakistan	4,21				4,21
202 -Other Rehabilitation Schemes	5,69				5,69
Total - '01'	25,79	••			25,79
02 - Social Welfare –					
001 -Direction and Administration	<i>16,77</i> 15,34,40	5,01,59			20,52,76
101 -Welfare of handicapped	3,97,59	88,22			4,85,81
102 -Child Welfare	61,24	3,41,91		2,11,66,03	2,15,69,18
103 -Women's Welfare	2,17,26	17,21,89		1,38,05	20,77,20
104 - Welfare of aged, infirm and destitute	10,40				10,40
106 -Correctional Services	4,67,24	10,50	10,00		4,87,74
107 -Assistance to Voluntary Organisation		1,10,34			1,10,34
200 -Other programmes	2,88,88				2,88,88
789 -Special component plan for scheduled castes		10,38,71	8,00		10,46,71
796 -Tribal area sub plan		14,03,67	8,00		14,11,67
800 -Other expenditure	18,22	11,66,79			11,85,01
Total - '02'	16,77 29,95,23	63,83,62	26,00	2,13,04,08	3,07,25,70

Heads	Non-Plan		the year 2007-08 entrally Sponsored Schemes Rupees in thousand)	Central Plan Schemes	Total
EXPENDITURE HEADS (REVE	NUE ACCOUNT) -				
B - Social Services -contd.(g) Social Welfare and Nutrition	ı -contd.				
2235-Social Security and Welfare-c	oncld.				
60 - Other Social Security and Welfare Programmes -					
101- Personal Accident Insurance S for poor families	cheme 66,33	77,80			1,44,13
102 - Pensions under Social Security Schemes	1,80,15,76			1,71,03,96	3,51,19,72
105- Government Employees Insurance Scheme	12,88				12,88
107 - Swatantrata Sainik Samman Pension Scheme	7,09,85				7,09,85
200 -Other Programmes	7,12,57	1,05,00			8,17,57
789 –Special component plan for scheduled castes		25,00			25,00
796 -Tribal area sub plan		58,76			58,76
800 -Other expenditure	65,67				65,67
Total - '60'	1,95,83,06	2,66,56		1,71,03,96	3,69,53,58
Total – 2235	16,77 2,26,04,08 (y)	66,50,18	26,00	3,84,08,04	6,77,05,07
2236-Nutrition -					
02 - Distribution of nutritious food and beverages -					
101 - Special Nutrition programmes	1,59,12	4,19,00	1,94,61,42	25,49	2,00,65,03
789 -Special component plan for scheduled castes		41,50,36			41,50,36
796 -Tribal area sub plan		71,48,86			71,48,86
Total - '02'	1,59,12	1,17,18,22	1,94,61,42	25,49	3,13,64,25
Total – 2236	1,59,12	1,17,18,22	1,94,61,42	25,49	3,13,64,25

⁽y) As per information provided by the Directorate Pension, Madhya Pradesh vide their letter no.S.P./1599/2008 dated 06.08.2008 the number of Swatantrata Sangram Sainani Pensioners are 2246.

Heads	Non-Plan	Actuals Plan	for the year	ar 2007-08 Sponsored	Central Plan	Total
			Schem (Rupees i	n thousand)	Schemes	
EXPENDITURE HEADS (REVENU	E ACCOUNT) -					
B - Social Services -contd.						
(g) Social Welfare and Nutrition -co	oncld.					
2245- Relief on account of Natural Cala	amities -					
05 - Calamity Relief Fund-						
101 -Transfer to Reserve Funds and						
Deposit Accounts- Calamity Relief Fund	2,18,90,00 ^(a)					2,18,90,00
Total – 05	2,18,90,00			••		2,18,90,00
80 - General -						
001 - Direction and Administration	51,79					51,79
Total – 80	51,79					51,79
Total – 2245	2,19,41,79					2,19,41,79
Total-(g) Social Welfare and Nutrition	<i>16,77</i> 4,47,04,99	1,83,68,	40 1,94	1,87,42	3,84,33,53	12,10,11,11
(h) Others –						
2250-Other Social Services -						
103 - Upkeep of Shrines, Temples etc.	4,41					4,41
800 - Other expenditure	9,30,87					9,30,87
Total - 2250	9,35,28					9,35,28

⁽a) Rs. 2,18,80,00 thousand transferred to 8235-111- Calamity Relief Fund (Page 331) and Rs. 10,00 thousand transferred to 8223-101-Famine Relief Fund(Page 330).

Heads	Non-Plan	Actuals for Plan	r the year 2007-08 Centrally Sponsored Schemes (Rupees in thousand)	Central Plan Schemes	Total
EXPENDITURE HEADS (REVEN	NUE ACCOUNT)	_			
B - Social Services -concld.					
(h) Others -concld.					
2251-Secretariat - Social Services -					
090- Secretariat	9,18,76				9,18,76
091 -Attached Offices	1,36				1,36
Total – 2251	9,20,12				9,20,12
Total-(h) Others	18,55,40				18,55,40
	1,02,42	13	B 15	17	
Total-B-Social Services	49,01,15,91	16,66,05,84	9,36,62,00	6,40,59,67	81,45,46,29
C - Economic Services -(a) Agriculture and Allied Activit2401-Crop Husbandry -	9,08				
001 -Direction and Administration	89,89,96	90,25,05			1,80,24,09
102 -Food grain crops			. 9,51,84		9,51,84
103 -Seeds	5,51,94			1,61,30	7,13,24
105 -Manures and Fertilisers	77,08,10	41,53		1,64,16	79,13,79
107 -Plant Protection	5,25		. 41		5,66
108 -Commercial Crops	3,49,72	76,41	18,53,34		22,79,47
109 - Extension and Farmers Training	2,76,72	22,77,46			25,54,18
110 -Crop Insurance		3,61,99			3,61,99
113 -Agricultural Engineering	1,89, 8,22,29	92,96	2,05,38	7,14	11,29,66
119 - Horticulture and Vegetable Crops	2,30 27,21,05	18,48,75	23,03,88		68,75,98
789 -Special component plan for scheduled castes		32,26,72	2 15,31,55		47,58,27
796 -Tribal area sub plan		59,98,96	23,47,88		83,46,84
800 -Other expenditure		2,40,00	37,21,31		39,61,31
Total - 2401	13,27 2,14,25,03	2,31,89,83	1,29,15,59	3,32,60	5,78,76,32

Heads	Non-Plan	Actuals fo Plan	r the year 2007-08 Centrally Sponsored Schemes (Rupees in thousand)	Central Plan Schemes	Total
EXPENDITURE HEADS (REVENU	JE ACCOUNT) -				
 C - Economic Services - contd. (a) Agriculture and Allied Activities - contd. 2402-Soil and Water Conservation - 					
001 -Direction and Administration	2,21				2,21
101 -Soil Survey and Testing	3,16,34				3,16,34
102 -Soil Conservation	20,55,49	3,68,55	2,98,79		27,22,83
109 -Extension and Training	16,58				16,58
796 -Tribal area sub plan		1,69,21			1,69,21
Total – 2402	23,90,62	5,37,76	5 2,98,79		32,27,17
2403-Animal Husbandry -					
001 - Direction and Administration	1,80 9,43,66		. 14,64		9,60,10
101 - Veterinary Services and Animal Health	89,17,59	4,55,97	34,11		94,07,67
102 - Cattle and Buffalo Development	44,82,63	9,30,54		4,86,64	58,99,81
103 -Poultry Development	4,45,94		. 2,00,00		6,45,94
104 -Sheep and Wool Development	1,70,48				1,70,48
106 – Other Live Stock Development		20,01			20,01
107 -Fodder and Feed Development				1,01,05	1,01,05
109 -Extension and Training	7,01,01	5,27,50			12,28,51
113 -Administrative Investigation and Statistics	1,39,31	30,66	5 7,58,70		9,28,67
789- Special component plan for scheduled castes		7,41,54			7,41,54
796 -Tribal area sub plan		6,57,78			6,57,78
800 -Other expenditure	4,67,36	35,37	2,50,00	1,61,77	9,14,50
Total – 2403	<i>1,80</i> 1,62,67,98	33,99,37	7 12,57,45	7,49,46	2,16,76,06

Heads	Non-Plan	Actuals for Plan	r the year 2007-08 Centrally Sponsored Schemes (Rupees in thousand)	Central Plan Schemes	Total
EXPENDITURE HEADS (REVEN	UE ACCOUNT) -				
C - Economic Services -contd.					
(a) Agriculture and Allied Activit	ies-contd.				
2405-Fisheries -					
001 - Direction and Administration	1,57,12 3,69				1,57,12
101 - Inland fisheries	9,43,90	1,33,40		••	13,17,84
109 - Extension and Training	16,23	26,17	10,75		53,15
120- Fisheries Co-operatives		18,52	60,18		78,70
789- Special component plan for scheduled castes		1,19,01	47,60		1,66,61
796 - Tribal area sub plan		1,34,61	73,28		2,07,89
800 - Other expenditure	24,92	2,44		5,41	32,77
	3,69	,		,	,
Total – 2405	11,42,17	4,34,15	4,28,66	5,41	20,14,08
2406-Forestry and Wild Life -					
01- Forestry -					
001 -Direction and Administration	11,24,40	1,76,98		••	13,01,38
003-Education and Training	3,21,09	49,31	••		3,70,40
004-Research	1,92,50				1,92,50
101- Forest Conservation, Developme and Regeneration	ent 2,89,70,84	1,39,44,86)		4,29,15,70
102 -Social and Farm Forestry	41,08,83	9,32,46		37,27	59,97,01
203 -State Trading in Timber	62,76,17				62,76,17
204 -State Trading in Bamboo	15,87,06				15,87,06
206 -State Trading in Khair	6,92	•			6,92
789 -Special component plan for scheduled castes		8,40,93			8,40,93
794- Special Central assistance for Tribal sub plan			. 63,77,99		63,77,99
_		04.64.44			
796 -Tribal area sub plan		94,64,44		10,00	94,74,44
000 04 12	23,57				2 20 02
800 -Other expenditure	3,07,25	•			3,30,82
Total - '01'	23,57 4,28,95,06	2,54,08,98	72,96,44	47,27	7,56,71,32

Heads	Non-Plan	<u>Actuals for</u> Plan	the year 2007-08 Centrally Sponsored Schemes (Rupees in thousand)	Central Plan Schemes	Total
EXPENDITURE HEADS (REVEN	UE ACCOUNT)	_			
C - Economic Services -contd. (a) Agriculture and Allied Activiti	es-contd.				
2406-Forestry and Wild Life – concld					
02 - Environmental Forestry and W	ild Life -				
110 -Wild Life Preservation	21,44,22	38,50	38,29,13		60,11,85
796-Tribal area sub plan			6,78,30		6,78,30
800 -Other expenditure	63,67	••			63,67
Total - '02'	63,67 21,44,22	38,50	45,07,43		67,53,82
Total – 2406	87,24 4,50,39,28	2,54,47,48	1,18,03,87	47,27	8,24,25,14
2408-Food Storage and Warehousing-					
01 - Food – 001 - Direction and Administration 102 - Food Subsidies	14,46,79 82,67,21			 	14,46,79 82,67,21
190 - Assistance to Public Sector and Other Undertakings	3,94				3,94
789- Special component plan for scheduled castes796- Tribal area sub plan800- Other expenditure	 	55,00 5,67,00		 	55,00 5,67,00
Total -'01'	97,17,94	6,22,00			1,03,39,94
02 – Storage and Warehousing 796 – Tribal area sub plan Total –'02'		3,18			3,18
1011-02	••	3,10	••		3,10
Total – 2408	97,17,94	6,25,18			1,03,43,12
2415-Agricultural Research and Educ	ation -				
01 - Crop Husbandry - 120 - Assistance to Other Institutions	29,33,37	21,96,08			51,29,45
Total - '01'	29,33,37	21,96,08		••	51,29,45
05 - Fisheries - 004 –Research	14,55	2,92			17,47
Total - '05'	14,55	2,92			17,47

Heads	Non-Plan	Actuals for Plan	centrally Sponsored Schemes (Rupees in thousand)	Central Plan Schemes	Total
EXPENDITURE HEADS (REVE	NUE ACCOUNT) -				
C - Economic Services -contd. (a) Agriculture and Allied Activit	ies-concld.				
2415-Agricultural Research and Edu	cation -concld.				
80- General -					
789 -Special component plan for scheduled castes		7,33,20			7,33,20
796 -Tribal area sub plan		8,13,45			8,13,45
Total – 80		15,46,65			15,46,65
Total – 2415	29,47,92	37,45,65			66,93,57
	27,17,72	37,13,00	••	··	00,75,57
2425-Co-operation -					
001 - Direction and Administration	16,67,48	•			16,67,48
003 - Training	5	37,90			37,95
101 - Audit of Co-operatives	17,01,17	12			17,01,29
-	17,01,17	12	•	••	17,01,29
107 - Assistance to credit co-operatives 789- Special component plan		44,07,42			44,07,42
for scheduled castes		3,19,41			3,19,41
796- Tribal area sub plan		7,88,45	<u></u>		7,88,45
800- Other expenditure		•	12 11 06		13,11,86
Total – 2425	33,68,70	55,53,30			1,02,33,86
Total-(a) Agriculture and Allied Activities	1,06,00 10,22,99,64	6,29,32,72		11,34,74	19,44,89,32
(b) Rural Development -					_
2501-Special Programmes for Rural	Development -				
02 - Drought Prone Area Develop	nent Programme -				
101 – Minor Irrigation				25,35,60	25,35,60
789 - Special component plan for scheduled castes		1,55,00	2,38,25		3,93,25
796- Tribal area sub plan		1,55,00	6,71,21		8,26,21
800 -Other expenditure		5,90,00	9,11,39		15,01,39
Total - '02'		9,00,00	18,20,85	25,35,60	52,56,45
03 - Desert Development Program	ime-				
800- Other expenditure			3,08,70		3,08,70
Total - 03		•	3,08,70		3,08,70

Heads	Non-Plan	Actuals for Plan	the year 2007-08 Centrally Sponsored Schemes (Rupees in thousand)	Central Plan Schemes	Total
EXPENDITURE HEADS (REVENU	UE ACCOUNT)	-			
C - Economic Services-contd.					
(b) Rural Development - concld.					
2501-Special Programmes for Rural D	evelopment - con	cld.			
06- Self Employment Programme	es-				
101- Swarnajayanti Gram Swarozgar Y	Yojana		5,85,72	••	5,85,72
789 - Special component plan for scheduled castes		99,83,18	8,10,74	29,90,61	1,37,84,53
796- Tribal area sub plan		1,55,73,72		38,12,79	2,03,25,18
800 -Other expenditure		1,83,27,67		20,00,00	2,25,61,00
Total – 06		4,38,84,57		88,03,40	5,72,56,43
Total – 2501		4,47,84,57		1,13,39,00	6,28,21,58
2505-Rural Employment -		, , ,	, ,		, , , , , , , , , , , , , , , , , , ,
01 - National Programmes -					
702 -Jawahar Gram Samridhi Yojna		8,00,00	1,40,70,43		1,48,70,43
789 -Special component plan for					
scheduled castes			58,67,58		58,67,58
796- Tribal area sub plan			1,50,61,54		1,50,61,54
Total - 01		8,00,00	3,49,99,55		3,57,99,55
Total - 2505		8,00,00	3,49,99,55	••	3,57,99,55
2515- Other Rural Development progr	ammes -				
	8,00				
001 - Direction and Administration	27,54,68	15,57,34			43,20,02
003 –Training	34,03 74	3,10,00		••	3,44,03
101 -Panchayati Raj	98,61,69	1,99,47,09	63,15		2,98,72,67
102 -Community Development	5,91,16	54,70			6,45,86
789 -Special component plan for					
scheduled castes		71,81,91		96,82,48	1,68,64,39
796 -Tribal area sub plan		1,08,42,98			1,08,42,98
800 -Other expenditure	20,21,94	48,60,57		4,53,22,13	5,22,04,64
Total - 2515	8,74 1,52,63,50	4,47,54,59	63,15	5,50,04,61	11,50,94,59
	8,74	· · · · · · · · · · · · · · · · · · ·	•		
Total-(b)Rural Development	1,52,63,50	9,03,39,16	4,17,60,71	6,63,43,61	21,37,15,72

Heads	SIMIL	Actuals for	or the year 2007-08		
	Non-Plan	Plan	Centrally Sponsored Schemes (Rupees in thousand)	Central Plan Schemes	Total
EXPENDITURE HEADS (REVE	NUE ACCOUNT) -		,		
C - Economic Services-contd. (d) Irrigation and Flood Control					
2700- Major Irrigation –					
11- Chambal Project –					
101- Maintenance and Repairs	25,40,51				25,40,51
Total- 11	25,40,51				25,40,51
13- Tawa Project –					
101- Maintenance and Repairs	10,51,68				10,51,68
Total- 13	10,51,68			••	10,51,68
15- Upper Ban Ganga Project -					
101- Maintenance and Repairs	4,97,57				4,97,57
Total- 15	4,97,57			••	4,97,57
16- Thawar Project –					
101- Maintenance and Repairs	1,01,83				1,01,83
Total- 16	1,01,83			••	1,01,83
17- Kolar Project –					
101- Maintenance and Repairs	4,71,98				4,71,98
Total- 17	4,71,98				4,71,98
18- Barana Project-					
101- Maintenance and Repairs	2,74,54				2,74,54
Total-18	2,74,54				2,74,54
19- Halali Project –					
101- Maintenance and Repairs	1,33,69				1,33,69
Total- 19	1,33,69				1,33,69
20- Bhander Project –					
101- Maintenance and Repairs	27,54				27,54
Total- 20	27,54				27,54
21- Sindh Project- Phase-II –					
101- Maintenance and Repairs	23,59				23,59
Total- 21	23,59				23,59
27- Sukta Project –					
101- Maintenance and Repairs	53,17				53,17
Total- 27	53,17				53,17
28- Urmil Project –					
101- Maintenance and Repairs	27,06			••	27,06
Total- 28	27,06				27,06

Heads	Non-Plan		the year 2007-08 Centrally Sponsored Schemes (Rupees in thousand)	Central Plan Schemes	Total
EXPENDITURE HEADS (REVEN	UE ACCOUNT) -				
C - Economic Services-contd.(d) Irrigation and Flood Control	- contd.				
2700- Major Irrigation -concld.					
29- Sindh Project -Phase-I –					
101- Maintenance and Repairs	29,20				29,20
Total-29	29,20				29,20
30- Rangwan Project –					
101- Maintenance and Repairs	21,69				21,69
Total- 30	21,69				21,69
31- Hydrology Project –					
101- Maintenance and Repairs	1,19,99				1,19,99
Total- 31	1,19,99				1,19,99
32- Rajghat Project –					
101- Maintenance and Repairs	9,05,75				9,05,75
Total- 32	9,05,75				9,05,75
80- General-					
005- Survey and Investigation		5,93,32			5,93,32
800- Other expenditure	6,95,57				6,95,57
Total- '80'	6,95,57	5,93,32			12,88,89
Total- 2700	69,75,36	5,93,32			75,68,68
2701-Medium Irrigation –					
01- Major Irrigation-Commercial	-				
799- Suspense	-55,24@				-55,24
Total-'01'	-55,24				-55,24
80 - General -	1 10 52 41	(4.52.29			1 92 04 70
001 -Direction and Administration	1,18,52,41	64,52,38 17,39,91	••		1,83,04,79
052 -Machinery and Equipment	2 12 46		••		17,39,91
799 -Suspense	2,12,46 <i>13,73</i>	2,46,30			4,58,76
800-Other expenditure	33,34,67				33,48,40
Total - '80'	13,73 1,53,99,54	84,38,59			2,38,51,86
Total – 2701	13,73 1,53,44,30	84,38,59			2,37,96,62

[@] Minus transaction is due to excess credit during the year.

Heads	Non-Plan	Actuals for Plan	the year 2007-08 Centrally Sponsored Schemes (Rupees in thousand)	Central Plan Schemes	Total
EXPENDITURE HEADS (REVENU	E ACCOUNT) -				
C- Economic Services-contd.					
(d) Irrigation and Flood Control-	concld.				
2702-Minor Irrigation -					
03- Maintenance-					
101- Water Tank	2,78,17	•			2,78,17
789 -Special component plan for	_,, ,,,,				_,, ,,,,
scheduled castes		1,61,44			1,61,44
796- Tribal area sub plan		1,23,68			1,23,68
Total- '03'	2,78,17	2,85,12		••	5,63,29
80 - General -					
001 –Direction and Administration	7,26				7,26
800 -Other expenditure	73,73,92	•			73,73,92
Total - '80'	73,81,18	•			73,81,18
Total – 2702	76,59,35	2,85,12			79,44,47
2705-Command Area Development –					
201- Tawa Command Area Development Authority 202- Barna-Halali Command Area			12,09		12,09
Development Authority			7,52		7,52
203- Upper Banganga Command AreaDevelopment Authority205- Gwalior Command Area			28,69		28,69
Development Authority 207- Bargi Command Area			15,39		15,39
Development Authority			. 11,21		11,21
800 -Other expenditure		•	. 29,56		29,56
Total – 2705		•	1,04,46		1,04,46
Total-(d) Irrigation and	13,73				_
Flood Control	2,99,79,01	93,17,03	1,04,46		3,94,14,23
(e) Energy -					
2801- Power –					
01- Hydel Generation-		10.64.00			10.64.00
001- Direction and Administration Total – 01	••	10,64,00			10,64,00
		10,64,00			10,64,00
02 – Thermal Power Generation-					
800 – Other expenditure		44,00,00			44,00,00
Total - ' 02'		44,00,00		••	44,00,00

Heads	Non-Plan	Actuals for Plan	r the year 2007-08 Centrally Sponsored Schemes (Rupees in thousand)	Central Plan Schemes	Total
EXPENDITURE HEADS (REVENU	E ACCOUNT) -				
C - Economic Services-contd.					
(e) Energy -concld. 2801- Power -concld.					
06 - Rural Electrification -					
789 - Special component plan for scheduled castes		5,96,70			5,96,70
793- Special central assistance for scheduled castes component plan			,	3,95,43	3,95,43
796 - Tribal area sub plan		22,97,31			22,97,31
Total – '06'		28,94,01		3,95,43	32,89,44
80 -General –					
101- Assistance to Electricity Boards	76,05,84	•			76,05,84
800- Other expenditure	9,20,57,57				9,20,57,57
Total – '80'	9,96,63,41	•			9,96,63,41
Total – 2801	9,96,63,41	83,58,01	••	3,95,43	10,84,16,85
2810- Non-Conventional Sources of En	nergy-				
60- Others- 800- Other expenditure	 	2,50,00 -2,50,00 ^(x)			2,50,00 -2,50,00
Total – 2810					
Total -(e) Energy	9,96,63,41	83,58,01	••	3,95,43	10,84,16,85
(f) Industry and Minerals-					
2851-Village and Small Industries -					
101-Industrial Estates	4,33,20	•			4,33,20
102-Small Scale Industries		2,19,06			2,19,06
103-Handloom Industries	4,64,61	3,35,50	20,48	6,32	8,26,91
104-Handicraft Industries		2,35,30			2,35,30
105-Khadi and Village Industries	3,14,39	2,95,16	75,00		6,84,55
107-Sericulture Industries	8,98,56	5,88,75			14,87,31
108- Powerloom Industries		7,21,20			7,21,20
110-Composite Village and Small Industries and Co-operatives		2,39,85	87,30		3,27,15

Adjustment of expenditure from Energy Development Fund under Major Head 8229- Development and Welfare Fund (Page-331).

Heads	Non-Plan	Actuals for Plan	the year 2007-08 Centrally Sponsored Schemes (Rupees in thousand)	Central Plan Schemes	Total
EXPENDITURE HEADS (REVEN	UE ACCOUNT)	-			
C - Economic Service-contd.					
(f) Industry and Minerals-concl	d.				
2851-Village and Small Industries - c					
	48				
200-Other Village Industries	16,23,96	32,14			16,56,58
789-Special component plan	, ,	,			, ,
for scheduled castes		19,91,80	4,67		19,96,47
796-Tribal area sub plan		13,85,85	1,33,22		15,19,07
800-Other expenditure	3,60	1,34		2,62,55	2,67,49
	48	,		, ,	
Total – 2851	37,38,32	60,45,95	3,20,67	2,68,87	1,03,74,29
2852-Industries –					
80 - General -					
001 - Direction and	42,49				
Administration	3,90,03	•	•••		4,32,52
003 - Industrial Education, Research					
and Training		11,65			11,65
800 - Other expenditure	35,43	34,56,86		18,29	35,10,58
T 4 1 00	42,49	24.60.51		10.20	20.54.75
Total-80	4,25,46	34,68,51	••	18,29	39,54,75
Total - 2852	<i>42,49</i> 4,25,46	34,68,51		18,29	39,54,75
			••	10,29	39,34,73
2853- Non-ferrous Mining and Meta	•	s –			
02 - Regulation and Development	of Mines-				
001 - Direction and	1,87				
Administration	4,29,27	73,50			5,04,64
004 -Research and Development		16,65			16,65
101 -Survey and Mapping	••	90,91		••	90,91
102 -Mineral Exploration 800- Other expenditure	95,88,95	3,07,01			3,07,01 95,88,95
800- Other experienture	1,87	•	· ··		93,66,93
Total - `02'	1,00,18,22	4,88,07	,		1,05,08,16
10001 02	1,87	1,00,07	••	••	1,00,00,10
Total – 2853	1,00,18,22	4,88,07			1,05,08,16
2885- Other Outlays on Industries an		, ,			, , , , , <u>, , , , , , , , , , , , , , </u>
01- Industrial Financial Instituti					
101- Assistance to Industrial					
Finance Institutions	28,38,00				28,38,00
Total – 2855	28,38,00	-			28,38,00
	44,84				
Total-(f) Industry and Minerals	1,70,20,00	1,00,02,53	3,20,67	2,87,16	2,76,75,20

Heads	Non-Plan	Actuals for Plan	the year 2007-08 Centrally Sponsored Schemes (Rupees in thousand)	Central Plan Schemes	Total
EXPENDITURE HEADS (REV	ENUE ACCOUNT) -				
C - Economic Services-contd.					
(g) Transport -					
3053-Civil Aviation-					
60- Other Aeronautical Service	es-				
102- Navigation and Air Route S	Services 12,76				12,76
Total60	12,76				12,76
80- General-					
003- Training and Education	1,80				1,80
789- Special component plan for scheduled castes		15,00			15,00
796- Tribal area sub plan		15,00			15,00
Total- '80'	1,80	30,00			31,80
Total- 3053	14,56	30,00			44,56
3054-Roads and Bridges-	•	•			
01 - National Highways-					
337- Road Works	28,04,75				28,04,75
Total -` 01'	28,04,75	••		••	28,04,75
03- State Highways-					
337-Road Works	61,75,07				61,75,07
Total - `03'	61,75,07			••	61,75,07
04 - District and other Roads-	, ,				
337- Road Works	2,64,60,41				2,64,60,41
800-Other expenditure	2,15,80,85	••			2,15,80,85
Total - '04'	4,80,41,26				4,80,41,26
80General-	, , ,				
001 - Direction and					
Administration	38,31,48				38,31,48
000 04 14	9,74				0.04
800 -Other expenditure	9,74	••		••	9,94
Total - '80'	38,31,68			••	38,41,42
	9,74				
Total – 3054	6,08,52,76 9,74				6,08,62,50
Total-(g) Transport	6,08,67,32	30,00			6,09,07,06

Heads	Non-Plan	Actuals for Plan	the year 2007-08 Centrally Sponsored Schemes (Rupees in thousand)	Central Plan Schemes	Total
EXPENDITURE HEADS (REVEN	UE ACCOUNT) -				
C - Economic Services-contd.					
(i) Science, Technology and Envi	ironment -				
3425-Other Scientific Research -					
60 -Others - 001 -Direction and Administration 200 -Assistance to other	29,95				29,95
scientific bodies	1,41,00	8,38,00			9,79,00
600-Other Schemes	24,00	3,47,66	24,10,13		27,81,79
789- Special component plan for scheduled castes		1,55,00			1,55,00
796- Tribal area sub plan		3,07,00			3,07,00
Total -60	1,94,95	16,47,66	24,10,13		42,52,74
Total – 3425	1,94,95	16,47,66	24,10,13		42,52,74
Total-(i)-Science, Technology and Environment	1,94,95	16,47,66			42,52,74
(j) General Economic Services -					_
3451-Secretariat - Economic Services	S -				
090 –Secretariat	7,04,45				7,04,45
101 - Planning Commission - Planning Board	1,49,77	3,48			1,53,25
Total – 3451	8,54,22	3,48		••	8,57,70
3452-Tourism - 01 -Tourist Infrastructure-					
101 -Tourist Centre		94,99			94,99
190 -Assistance to Public Sector and Other Undertakings	9,45	10,00,00			10,09,45
800 - Other expenditure	7,87				7,87
Total - '01'	17,32	10,94,99		··	
	17,32	10,94,99	••	••	11,12,31
80 - General - 001 - Direction and					
Administration	13,81				13,81
Total - '80'	13,81	•••			13,81
Total –3452	31,13	10,94,99			11,26,12
1044 3134	51,15	10,77,77	••	••	11,20,12

Heads	Non-Plan	Actuals for Plan	the year 2007-08 Centrally Sponsored Schemes (Rupees in thousand)	Central Plan Schemes	Total
EXPENDITURE HEADS (REVENU	E ACCOUNT)	-			
C - Economic Services-concld.					
(j) General Economic Services-con	cld.				
3454-Census, Surveys and Statistics –					
02 - Surveys and Statistics-					
001 - Direction and Administration	14,49,28				14,49,28
110 -Gazetteer and Statistical Memoirs		14,69			14,69
111- Vital Statistics	1,26,28	35,86			1,62,14
201 -National Sample Survey Organisation	83,01				83,01
203- Computer Services		7,21			7,21
800- Other expenditure	2,43,00	3,00,00			5,43,00
Total - '02'	19,01,57	3,57,76			22,59,33
Total - 3454	19,01,57	3,57,76			22,59,33
3475-Other General Economic Services 106- Regulation of Weights	S-				
and Measures	3,95,47	37,50		68,30	5,01,27
200- Regulation of Other Business Undertakings	1,29,83				1,29,83
800- Other expenditure	1,09				1,09
Total – 3475	5,26,39	37,50		68,30	6,32,19
Total-(j)-General Economic Services	33,13,31	14,93,73		68,30	48,75,34
Total-C-Economic Services	1,83,05 32,86,01,14	18,41,20,84	7,26,12,19	6,82,29,24	65,37,46,46

Heads	Non-Plan	Actuals for Plan	the year 2007-08 Centrally Sponsored Schemes (Rupees in thousand)	Central Plan Schemes	Total
EXPENDITURE HEADS (REVE	NUE ACCOUNT)	-			
D - Grants-in-Aid and Contrib	utions -				
3604-Compensation and Assignme to Local Bodies and Panchay Raj Institutions -					
102 –Stamp Duty	13,94,96				13,94,96
106 -Taxes on Vehicles	59,83,74				59,83,74
107 - Tax on Entry of Goods into local areas	7,29,69,71				7,29,69,71
108- Taxes on Professions, Trade, Callings and Employment 200 - Other Miscellaneous	2,76,03,74				2,76,03,74
Compensations and Assignments	62,62,05 1,79,16,41	1,55,35,87			3,97,14,33
789 –Special component plan for scheduled castes		38,45,41			38,45,41
796- Tribal area sub plan		48,71,69			48,71,69
Total – 3604	62,62,05 12,58,68,56	2,42,52,97			15,63,83,58
Total-D-Grants-in-Aid and Contributions	62,62,05 12,58,68,56	2,42,52,97			15,63,83,58
TOTAL-EXPENDITURE HEADS (REVENUE ACCOUNT)	46,49,53,60 1,41,45,28,12	13 37,92,09,65	15 16,81,00,02	17 13,33,19,14	2,56,01,10,98

	Heads	Non-Plan	Actuals for Plan			Total
EXPI	ENDITURE HEADS (CAPITAL A	ACCOUNT) -	(x)			
A -	CAPITAL ACCOUNT OF GENE SERVICES -	RAL				
4055	-Capital Outlay on Police	2,26,89				2,26,89
4058	-Capital Outlay on Stationery					
	and Printing		18,81			18,81
4059-	Capital Outlay on					
	Public Works		60,65,80	10,27,90		70,93,70
Total-	-A-Capital Account	2.26.00	(0.04.61	10.27.00		72 20 40
	of General Services	2,26,89	60,84,61	10,27,90	••	73,39,40
В -	CAPITAL ACCOUNT OF SOCIAL SERVICES -	A L				
(a)	Capital Account of Education,					
4202	Sports, Art and Culture - Capital Outlay on Education					
4202-	Sports, Art and Culture		1,44,09,02	1,35,88	82,50	1,46,27,40
Total	- (a) Capital Account of Education,					
Total	Sports, Art and Culture		1,44,09,02	1,35,88	82,50	1,46,27,40
(b)	•		, , , , .	<i>j j</i>	- 7	, , , , ,
(b)	Capital Account of Health and Family Welfare -					
4210-	Capital Outlay on Medical					
	and Public Health	3,30,33	1,03,70,15		3,75,00	1,10,75,48
4211-	Capital Outlay on					
	Family Welfare		••	••	30,96	30,96
Total-	-(b)Capital Account of					
	Health and Family Welfare	3,30,33	1,03,70,15		4,05,96	1,11,06,44
(c)	Capital Account of Water					
	Supply, Sanitation, Housing					
1215	and Urban Development - Capital Outlay on Water					
4213-	Supply and Sanitation		7,68,92	5,31,46,73	10,10,87	5,49,26,52
4216-	Capital Outlay on Housing		1,27,36			2,00,23
	Capital Outlay on		5,26,96			, ,
7 ∠1/-	Urban Development		58,13,83			63,40,79
Total	- (c) Capital Account of Water					
	Supply, Sanitation, Housing ar	nd	5,26,96			
	Urban Development		67,10,11	5,32,19,60	10,10,87	6,14,67,54

For details by Minor Heads, see Statement No.13.

Heads Actuals for the year 2007-08 Non-Plan Plan Centrally Sponsored Central Plan Total Schemes Schemes (Rupees in thousand)

EXPENDITURE HEADS (CAPITAL ACCOUNT) -

CAPITAL ACCOUNT OF SOCIAL В-SERVICES - concld.

Capital Account of Welfare (e) of Scheduled Castes, Scheduled

	Tribes and other Backward Cla	sses -				
4225-	Capital Outlay on Welfare of					
	Scheduled Castes, Scheduled Trib	oes				
	and other Backward Classes		1,18,78,91	66,25,20	57,06,67	2,42,10,78
Total	(e) Capital Account of Welfare of					
	Scheduled Castes, Scheduled T	ribes				
	and other Backward Classes		1,18,78,91	66,25,20	57,06,67	2,42,10,78
(g)	Capital Account of Social Welfare and Nutrition -					
4235-	Capital Outlay on Social					
	Security and Welfare	2,14,80	14,73,43	1,25,00		18,13,23
Total-	-(g)-Capital Account of Social					
	Welfare and Nutrition	2,14,80	14,73,43	1,25,00		18,13,23
(h)	Capital Account of Other Social Services -					
4250-	Capital Outlay on other					
	Social Services		8,70,10			8,70,10
Total-	-(h) Capital Account of Other					
	Social Services		8,70,10			8,70,10
Total	-B-CAPITAL ACCOUNT		5,26,96			
	OF SOCIAL SERVICES	5,45,13	4,57,11,72	6,01,05,68	72,06,00	11,40,95,49

Heads	Non-Plan	<u>Actuals for</u> Plan	the year 2007-08 Centrally Sponsored Schemes (Rupees in thousand)	Central Plan Schemes	Total
EXPENDITURE HEADS (CAPITAI	L ACCOUNT) -	-			
C - CAPITAL ACCOUNT OF ECO	NOMIC SERVI	ICES -			
(a) Capital Account of Agriculture	e and Allied Ac	tivities -			
4401- Capital Outlay on		@			
Crop Husbandry 4402- Capital Outlay on Soil and		-9,22			-9,22
Water Conservation		13,31,28			13,31,28
4403 –Capital Outlay on Animal Husba	andry	8,48,01			8,48,01
4405 - Capital Outlay on Fisheries		61,67			61,67
4406- Capital Outlay on Forestry and Wild Life		11,77,31			11,77,31
4408- Capital Outlay on Food Storage					, ,
and Warehousing	6,77,28		···	••	6,77,28
4425- Capital Outlay on Co-operation	2,48,53	20,65,39			23,13,92
Total (a) Capital Account of Agricultur and Allied Activities	e 9,25,81	54,74,44			64,00,25
(b) Capital Account of Rural Deve	<u> </u>	.,, .,		••	0 1,0 0,20
4515- Capital Outlay on other	iopinent -				
Rural Development Programmes	·	3,96,06,96	74,02,60		4,70,09,56
Total (b) Capital Account of		2.07.07.07	74.02.60		4.70.00.56
Rural Development		3,96,06,96	74,02,60	••	4,70,09,56
(d) Capital Account of Irrigation a	nd Flood Conti				
4700- Capital Outlay on Major Irrigation		20,00 12,25,27,11			12,28,07,01
4701- Capital Outlay on	••	2,33,15			12,20,07,01
Medium Irrigation		2,33,13			2,40,13,20
4702- Capital Outlay on		8,15			
Minor Irrigation		5,27,31,73		1,10	5,27,40,98
4705- Capital Outlay on Command			2 42 62		0.40.60
Area Development			9,42,63		9,42,63
4711- Capital Outlay on Flood Control Projects		16,29,65			16,29,65
Total-(d) Capital Account of Irrigation	••	2,61,30		···	10,27,03
and Flood Control		20,06,68,54	12,02,53	1,10	20,21,33,47
(e) Capital Account of Energy -		10.05	,		
4801- Capital Outlay on Power Projects	1,60,00,00	10,97 7,43,22,89			9,03,33,86
	, , - - , ,	10,97	,	··	- , , ,
Total-(e) Capital Account of Energy	1,60,00,00	7,43,22,89			9,03,33,86

Minus expenditure is due to receipts and recoveries on Capital Account.

STATEMENT NO.12 – concld.

Heads	Non-Plan	<u>Actuals for</u> Plan	the year 2007-08 Centrally Sponsored Schemes (Rupees in thousand)	Central Plan Schemes	Total
EXPENDITURE HEADS (CAPITA	L ACCOUNT) -	-			
C - CAPITAL ACCOUNT OF EC	ONOMIC SERV	ICES -concld.			
(f) Capital Account of Indus	try and Minera	ıls -			
4851- Capital Outlay on Village and Small Industries	9,92	3,00 22,97,08			23,10,00
4853- Capital Outlay on Non-ferrous Mining and Metallurgical Indus	stries	4,92			4,92
4875- Capital Outlay on Other Industr	ries	91,95,61			91,95,61
4885- Other Capital Outlay on Industries and Minerals	1,45,12,00	5,00,00			1,50,12,00
Total-(f) Capital Account of Industry and Minerals	1,45,21,92	3,00 1,19,97,61			2,65,22,53
(g) Capital Account of Transpor	·t -				
5053 - Capital Outlay on Civil Aviation	on	4,19,48			4,19,48
5054- Capital Outlay on Roads and Bridges		3,92,75 18,58,04,83	3,23,88		18,65,21,46
Total (g) Capital Account of Transport		3,92,75 18,62,24,31	3,23,88		18,69,40,94
(i) Capital Account of Science Te	chnology and E	nvironment-			
5425 –Capital Outlay on other Scienti and Environmental Research	fic	2,00,00			2,00,00
Total (i) Capital Account of Science Technology and Environmen	ıt	2,00,00			2,00,00
(j) Capital Account of General E	conomic Service	s-			
5452- Capital Outlay on Tourism		14,75,75	8,15,74		22,91,49
5475Capital Outlay on other General Economic Services	2,85				2,85
Total (j) Capital Account of					
General Economic Services	2,85	14,75,75	8,15,74		22,94,34
TOTAL-C-CAPITAL ACCOUNT OF ECONOMIC SERVICES	3,14,50,58	6,68,02 51,99,70,50		1,10	56,18,34,95
TOTAL - EXPENDITURE HEADS	2 22 22 60	11,94,98		72 07 10	60 22 60 04
(CAPITAL ACCOUNT) GRAND TOTAL	3,22,22,60 46,49,53,60	57,17,66,83 11,95,11		72,07,10	68,32,69,84
	1,44,67,50,72	95,09,76,48		14,05,26,24	3,24,33,80,82

Note:-(i) Information regarding the details of assets created out of grants-in-aid to local bodies is awaited from the State Government (Reference Appendix V).

(ii) Information regarding details of salaries is given in Appendix VI.

⁽iii) Information regarding details of subsidies is given in Appendix VII.

STATEMENT NO. 13 - DETAILED STATEMENT OF CAPITAL EXPENDITURE DURING AND TO END OF THE YEAR 2007-08

		THE TEM	2007 00			
Nature of expenditure N	on-Plan	Plan Centr			Total	Expenditure to end of 2007-08
EXPENDITURE HEADS (CAPITAL A	ACCOUNT) -		· -			
A - CAPITAL ACCOUNT OF GENERAL SERVICES -	,					
4055-Capital Outlay on Police-						
211 -Police Housing-						
Modernisation of Police Force	2,26,89				2,26,89	1,04,85,32
Total-4055	2,26,89	••	••		2,26,89	1,04,85,32
4058 – Capital Outlay on Stationery and 103 – Government Presses –	d Printing –					
Machinery and Equipment		18,81			18,81	1,71,89
796 –Tribal area sub plan-						9,55,40
Other works/schemes						20,97
800 –Other expenditure- Other works/schemes						24.41
Total – 4058	••	18,81	••	••	18,81	34,41 1,71,89
10ta1 – 4038		10,01			10,01	10,10,78
01 - Office Buildings – 051-Construction – Construction of querters for						
Construction of quarters for Central Jail Bhopal						7,49,35
Construction of District office building at Tikamgarh						1,72,37
Construction of Madhya Pradesh Bhawan at New Delhi						1,47,26
Construction of Joint District Office building at Satna		17,78			17,78	1,35,28
Construction of Chief Election Off	ice					97,63
Construction of new High Court building at Gwalior			63,98		63,98	9,67,61
Construction of building of 14 rooms at Morena						91,89
Construction of joint office building at Narsinghpur						20,41
Construction of new Court						1 02 77
Building at Dewas Construction of District Building at	 t	••		••		1,83,77 6,82,23
Bhopal	•	••		••		0,02,23
Construction of 8 additional Rooms in the campus of Law Department	••					1,33,64
Construction of Joint Office Buildi at Rajgarh	ng					3,94,74
Construction of Chief Election Off	icer	••		••		3,24,74
Office Building at Arera Hill	••					13,91
Construction of Administrative bui in High Court, Jabalpur	lding 		1,88,11		1,88,11	1,88,11

Nature of expenditure No	on-Plan		penditure during t trally Sponsored Schemes (Rupe	•	Total	Expenditure to end of 2007-08
EXPENDITURE HEADS(CAPITAL A	CCOUNT)-					
A - CAPITAL ACCOUNT OF GEN 4059-Capital Outlay on Public Works-co		RVICES - co	ntd.			
01- Office Buildings – contd.						
051 –Construction – concld.						
Construction of Office Building						
at Dindori						4,86,20
Construction of New Court Building at Sagar		3,38			3,38	31,12
Construction of New Court Building at Tikamgarh	g 					99,98
Construction of M-1 E and 5 G Residential Quarters of High						12.22
Court Branch at Gwalior Construction of District Building				••		12,32
at Harda						1,40,47
Construction of District Building at Umaria						83,86
Construction of Collectorate Buildin at Sheopur	ng 					2,20,70
Construction of Collectorate Buildin at Katni	ng 					1,16,84
Construction of Collectorate Buildin Phase-II at Katani	ng 					1,19,66
Construction of Collectorate Buildin at Badwani	ng 					1,78,56
Construction of New Court Building						-,, -,
at Sheopur Kalan			43,68		43,68	1,06,28
Construction of New Court in Panna			50,00	••	50,00	1,28,14
Construction of New Court at Sheop		••				1,52,09
Construction of 50 Quarters in Cent Jail, Gwalior	rai 					3,30,49
Construction Work of Joint District						
Building at Satna	••			••	••	1,27,61
Construction of 50 Barracks in Central Jail, Jabalpur		73,00			73,00	3,61,60
Construction work under Jail						
improvement scheme	••	10,30,00			10,30,00	10,30,00
Other works each costing Rs.one crore and less		24,36,55	6,82,13	••	31,18,68	1,72,07,13 1,44,36,90
Total -051	••	35,60,71	10,27,90		45,88,61	2,49,11,25 1,44,36,90
201-Acquisition of Land-						
Purchase of Office Building for Commercial Tax Department						3,77,00

Figures in bold font represent balances of composite State of M.P. yet to be allocated between M.P. and Chhattisgarh as per M.P. Re-organisation Act, 2000.

Nature of expenditure	Non-Plan	Plan Centr			Total	Expenditure to end of 2007-08
EXPENDITURE HEADS(CAPIT	AL ACCOUNT)-	-				
A - CAPITAL ACCOUNT OF	GENERAL SEI	RVICES - cont	td.			
4059-Capital Outlay on Public W	orks-contd.					
01- Office Buildings – concld.						
789- Special component plan for Other works each costing Rs.one crore and less	r scheduled caste 	s- 14,94,68			14,94,68	16,29,50
796 -Tribal area sub plan- Other Works/Schemes		7,83,00			7,83,00	7,83,46 1,35,26
800 -Other expenditure- Other Works/Schemes						12,39 2,85
Total - 01		58,38,39	10,27,90		68,66,29	2,73,36,60 1,49,52,01
60- Other Buildings –						
051- Construction –						
Police Station Building						3,42,88
Other works each costing Rs. one crore and less						6,98,56 80,80,43
Total-051						10,41,44 80,80,43
789-Special component plan for	scheduled castes	}-				
Establishment of New Police	Station					1,61,06 3,46,00
800 -Other expenditure-						2,10,00
Other Works/Schemes						1,11,00
Total - 60				••		12,02,50
						85,37,43

Nature of expenditure	Non-Plan	Plan	Expenditure d Centrally Spor Schemes	nsored C	Total	Expenditure to end of 2007-08
EXPENDITURE HEADS (CAPIT	AL ACCOUNT)-					
A - CAPITAL ACCOUNT OF C	SENERAL SERV	VICES -	contd.			
4059-Capital Outlay on Public Wo	rks-concld.					
80 - General -						
001 -Direction and Administration Other Works/Schemes	o n- 				 	82,11 41,81
051- Construction- Other Works/Schemes					 	46,84,74
052-Machinery and Equipment -Other Works/Schemes					 	9,13
796-Tribal area sub plan -Other Works/Schemes					 	1,60,28
800-Other expenditure-						
Construction work under Jail Improvement Scheme Construction of 60 Type-I qua	 rtare				 	7,34,49
of Central Jail,Satna					 	23,47
Construction of 13 additional r in Central Jail, Bhopal					 	2,16,00
Construction of 12 Additional in Central Jail ,Ujjain		26,	73		 26,73	41,93
Construction of Compound War					 	8,51
Renovation of sewage line in Central Jail, Bhopal Construction of Building for Jo	 oint				 	1,49,27
District Office, Rajgarh New District Jail building, Resi					 	2,39
Hospital, Workshed Store and Administrative Building-Mana					 	5,74,38
Construction of boundary wall and cross wall at district Jail, I	ndore				 	78,28
Construction of 75 Type-I qua at Central Jail, Jabalpur						2,19
Other Works/Schemes		2,00,6	68		 2,00,68	56,79,71 5,91,57
Total - 800		2,27,4	41		 2,27,41	75,10,62 5,91,57
Total - 80		2,27,4	41	••	 2,27,41	1,22,77,47 8,02,79
Total - 4059		60,65,8	80 10,27	,90	 70,93,70	4,08,16,57 2,42,92,23

Nature of expenditure	Non-Plan		expenditure during the ntrally Sponsored of Schemes		Total	Expenditure to end of 2007-08
EXPENDITURE HEADS(CAPITAL	ACCOUNT)-		(Rupec	os in tilousuna)		
A - CAPITAL ACCOUNT OF	.1					
GENERAL SERVICES - concl 4070 -Capital Outlay on Other	d.					
Administrative Services –						
003-Training- Other works/schemes						50,00
800-Other expenditure-						
Works related to Information						2.76.62
Technology Other works/schemes	••	••				3,76,62
Other works/schemes		••				15,09,84 18,84
Total - 4070						19,36,46 18,84
Total -A- Capital Account of General Services	2,26,89	60,84,61	10,27,90		73,39,40	5,34,10,24 2,53,21,85
 B - CAPITAL ACCOUNT OF SOCIAL SERVICES - (a) Capital Account of Education, Sports, Art and Culture - 4202-Capital Outlay on Education, 						
Sports, Art and Culture - 01 - General Education -						
052-Machinery and Equipment- Directorate of Public Instructions 201-Elementary Education –						20,70
Pradhan Mantri Gramodaya Yoji	na	••				10,04,97
Additional construction of		(71.00			6.71.02	6.71.00
Government Colleges Construction of new schools	••	6,71,82	••	••	6,71,82	6,71,82 3,00,00
Construction of new DIET Build	ina	1,24,14	••	82,50	2,06,64	5,89,14
Other works/schemes	ing	1,24,14	••	62,30	2,00,04	26,26,60
	··	···	••			2,04,97,81
Total-201		7,95,96		82,50	8,78,46	51,92,53 2,04,97,81
202 -Secondary Education -						2,01,57,01
Construction of Higher Secondar School by the Housing Board on	у					11 (0.22
Hire Purchase basis	••	••	••		••	11,60,33
Construction of Middle School Buildings		••				14,66,78
Management of Model Schools	••		••	••		9,82,51
Construction of Higher Secondar School Building	у	55,67,88			55,67,88	68,17,88
Other works each costing						. ==
Rs.one crore and less	••	••				2,73,00
Total - 202		55,67,88			55,67,88	74,23,62 95,40,17
	••	,0,,00	••	••	,-,,	85,83,95

Nature of expenditure	Non-Plan		Expenditure during th Centrally Sponsored Schemes (Rupee		Total	Expenditure to end of 2007-08
EXPENDITURE HEADS(CAPITA	L ACCOUNT)-					
B - CAPITAL ACCOUNT OF						
SOCIAL SERVICES –contd.						
(a) Capital Account of Education	•					
Sports, Art and Culture –cont	d.					
4202-Capital Outlay on Education,						
Sports, Art and Culture –contd.						
01 - General Education –concld.203 -University and Higher Educa	tion					
Establishment of Home Science						
College at Jabalpur	,					51,58
Acquisition of land and building	 o			••	••	51,50
for Mahakoshal Mahavidhyalay						
Jabalpur	•••	15,05,3	7		15,05,37	15,87,65
Construction of Government Co	ollege					
Building						26,16,89
Development of Higher Education Colleges	ion	33,6	.0		33,60	2,58,14
Other works each costing	••	33,0		••	33,00	2,36,14
Rs.one crore and less						5,91,00
						76,95,97
Total - 203		15,38,9			15,38,97	51,05,26 76,95,97
600 -General -						
Construction of buildings						4,84,71
796 -Tribal area sub plan-						
Construction of College Buildin	ngs	2,18,1	0	••	2,18,10	4,45,67
Secondary Education-						
Minor works in Higher Seconda and High Schools	11 y 	23,20,0	0		23,20,00	38,31,00
Other works/schemes						3,03,95
Other works/senemes						27,64,77
Total – 796	••	25,38,1	0	••	25,38,10	45,80,62
						27,64,77
797 -Transfer to/from reserve						
funds and Deposit Account- Other works/schemes						-45,27
800 –Other expenditure-	••			••	••	-43,27
Establishment of sport Academi	ies	3,33,6	60		3,33,60	3,33,60
Construction of Stadium		4,38,2			4,38,20	8,41,20
Other works/schemes		27,0			27,00	3,83,76
Total – 01		1,12,39,7		82,50	1,13,22,21	2,59,97,84
		, , , ,		,	, , ,	3,99,81,94

Nature of expenditure N	on-Plan	Plan	Expenditure d Centrally Spor Schemes	sored (Total	Expenditure to end of 2007-08
EXPENDITURE HEADS(CAPITAL A	CCOUNT)-						
 B - CAPITAL ACCOUNT OF SOCIAL SERVICES - contd. (a) Capital Account of Education, Sports, Art and Culture-contd. 4202 -Capital Outlay on Education, Sports, Art and Culture-contd. 02 - Technical Education - 							
001 -Direction and Administration –							
Maintenance and construction of building through P.W.D. Construction of building							38,64,48
through P.W.D.							31,13,78
Other works each costing Rs. one crore and less							45,68
Total - 001			••		••		70,23,94
104 - Polytechnics -							
Construction of Polytechnic buildings		91,3	34			91,34	12,20,76 24,02,91
Other works each costing	••					••	2,18,41
Rs.one crore and less							48,03
Total - 104		91,3	34			91,34	14,39,17 24,50,94
105 -Engineering/Technical Colleges and Institutes -							
Land and Building for Engineering College at Jabalpur							65,66
Engineering College, Ujjain	••						9,05
Construction of Engineering/ Technical Colleges and Institutions	s						2,28,64
Other works each costing Rs.one crore and less				••			2,25,53 33,92,12
Total - 105				••			5,28,88 33,92,12
789-Special component plan for scheduled castes-							, , <u>, , , , , , , , , , , , , , , , , </u>
Construction of building for Technical Education		2,00,0	00 63,	88		2,63,88	12,72,75
Dr.Baba Saheb Ambedkar		5.00.4	00			5 00 00	£ 00 00
Polytechnic Institute Building Construction of High/Hig	 her	5,00,0	JU	••		5,00,00	5,00,00
Secondary Schools		5,40,0	00			5,40,00	5,40,00
Other works/schemes							
Other works/schemes			12,	,00		12,00	78,38

Nature of expenditure	Non-Plan	Plan Centr			Total	Expenditure to end of 2007-08
EXPENDITURE HEADS(CAPITA	AL ACCOUNT)-					
B - CAPITAL ACCOUNT OF SOCIAL SERVICES - contd. (a) Capital Account of Education						
Sports, Art and Culture-cont	*					
4202 -Capital Outlay on Education Sports, Art and Culture-conto						
02 - Technical Education -concld						
796 -Tribal area sub plan- Construction of Buildings for						
Technical Education		1,35,00			1,35,00	1,35,00
Eklavya Polytechnic Institute	••	4,93,00	••	••	4,93,00	4,93,00
Other works/schemes						2,41,93 8,77,90
Total -796		6,28,00	••		6,28,00	8,69,93
800 -Other expenditure-						
Other Works/Schemes						9,18
Total - 02		19,59,34	75,88		20,35,22	52,29,11 1,37,54,08
03 - Sports and Youth Services - 003- Sports and Youth Welfare-						
Construction of building for In Training Institute	dustrial 	3,11,25			3,11,25	3,11,25
789-Special component plan for scheduled castes-						
Construction of stadium and sp	oorts					
infrastructure		2,34,36		••	2,34,36	2,34,36
Other works/schemes		83,54			83,54	83,54
Total-789		3,17,90			3,17,90	3,17,90
796 -Tribal area sub plan- Establishment of sports Acade	mies	1,93,50			1,93,50	1,93,50
Construction of stadium and spinfrastructure		2,80,85			2,80,85	2,80,85
Other works/schemes		••		••	••	4,59,21
Total-796		4,74,35			4,74,35	4,74,35 4,59,21
800 -Other expenditure- Other works/schemes		62,49			62,49	62,49 34,36
Total - 03	••	11,65,99			11,65,99	11,65,99 4,93,5 7

Nature of expenditure	Non-Plan		Expenditure during the Centrally Sponsored Schemes (Rupe		Total	Expenditure to end of 2007-08
EXPENDITURE HEADS(CAPITA	L ACCOUNT)-					
 B - CAPITAL ACCOUNT OF SOCIAL SERVICES-contd. (a) Capital Account of Education Sports, Art and Culture-conc. 4202-Capital Outlay on Education, Sports, Art and Culture-concle. 04 - Art and Culture - 104 - Archives - 	ld.					
Other works/schemes						4,19
106 – Museums- Construction of Building for St Museum, Bhopal Other works/schemes	ate 	40,0	0	 	40,00	10,45,68 17,04 92,76
796-Tribal area sub plan- Museums Other works/schemes 800 -Other expenditure -			 	 	 	5,91,63 71,06
Investment in Permanent Fund of Bharat Bhawan Trust						1,00,00
Investment in Madhya Pradesh Film Development Corporation						1,03,84
Development of M.P. Cultural Committee			60,00		60,00	2,60,00
Other works each costing Rs.one crore and less		3,9	· · · · · · · · · · · · · · · · · · ·		3,98	2,36,10 2,84,43
Total - 800		3,9	8 60,00		63,98	4,96,10 4,88,27
Total - 04		43,9	8 60,00		1,03,98	22,21,51 5,85,22
Total - 4202		1,44,09,0	2 1,35,88	82,50	1,46,27,40	3,46,14,45 5,48,14,81
Total (a) Capital Account of Ed Sports, Art and Culture	lucation,	1,44,09,0	2 1,35,88	82,50	1,46,27,40	3,46,14,45 5,48,14,81
 (b) Capital Account of Health and Family Welfare - 4210 -Capital Outlay on Medical and Public Health - 01 - Urban Health Services - 110 -Hospital and Dispensaries - Construction of 100 bedded Sultania Ladies Hospital, Bhop Construction of Maharaja Yash Rao Hospital, Indore 	want					2,54,43 75,18
Construction of O.P.D. Buildin at Medical College, Rewa						31,65

Nature of expenditure	Non-Plan	Plan	Expenditure during Centrally Sponsore Schemes (Ru	Total	Expenditure to end of 2007-08
EXPENDITURE HEADS(CAPITA	AL ACCOUNT)-				
 B - CAPITAL ACCOUNT OF SOCIAL SERVICES - contd. (b) Capital Account of Health an Family Welfare-contd. 4210 -Capital Outlay on Medical and Public Health-contd. 01 - Urban Health Services-contd. 110 -Hospital and Dispensaries-contd. 	d				
Construction of 100 bedded Hospital at Jhabua				 	10,17
Construction of Children Hospital, Indore				 	6,67
Construction of 100 bedded Hospital at Khargone				 	42,72
Construction of 800 bedded Sa Gandhi Hospital at Rewa	njay 			 	43,33,47
Construction of P.H.C. Hospita and Garage at Hatod	ıl 			 	3
Construction of 100 bedded Hospital at Sironj				 	1,75,08
Construction of 30 bedded hospital at Jahangirabad				 	81,47
Repairing work in Hamidia Hospital building				 	1,24,45
Construction of remaining part of 650 bedded Kamla Nehru Hospital of Hamidia Hospital f relief to Gas Victim persons				 2,70,00	13,85,45
Construction of 30 bedded Hos building in Guna Cantt area	spital			 	3,90
Construction of service block f Kamla Nehru Hospital in the H Hospital Complex, Bhopal				 	72,63
Construction of 600 bedded Horelated to J.A. Hospital, Gwalio				 	9
Extension of Zoology Departm in G.R. Medical College, Gwal				 	11,93
Construction of O.P.D. Ward a Khan Shakhir Ali Khan Hospit				 	28,03

	S	Expenditure during the year						
Nature of expenditure	Non-Plan	Plan Central	ly Sponsored C		Total	Expenditure to end of 2007-08		
		30		in thousand)		2007-00		
EXPENDITURE HEADS(CAPIT	AL ACCOUNT)		(Rupees I	in thousand)				
B - CAPITAL ACCOUNT OF	AL ACCOUNT)	-						
SOCIAL SERVICES - cont	d							
(b) Capital Account of Health	u .							
and Family Welfare-contd.								
4210 -Capital Outlay on Medical								
and Public Health-contd.								
01- Urban Health Services-conc								
110-Hospital and Dispensaries-c	oncld.							
Construction of Community								
Health Centre in Kareli						13,78		
Construction of 4 new operati theatres in Hamidia Hospital	on							
building at Bhopal						6,13		
Construction of 50 to 100 bed	lded					-, -		
Hospital building at								
Ganj Basoda (Vidisha)						93,90		
Construction of Community F Centre (New Work) at Sarawa						55,38		
Construction of 100 bedded					••	33,30		
Hospital Building at Jaleshwa	ır					2 00 70		
(Narsinghpur) Construction of 100 bedded		••		••	••	2,80,72		
Hospital Building at Amarwa	ra							
in Chhindwara						10,28		
Construction of 30 bedded Ho								
Building at Village Chandum (Chhindwara)	eia					Ģ		
Construction of 100 bedded		••		••				
Hospital Building at Burhanp					••	30,39		
Prime Minister Gramodaya Y Construction of buildings for				••		1,76,90		
and Dispensaries	поѕрнаіѕ	3,77,76			3,77,76	56,47,12		
Other works each costing	57,46				57,46	15,67,81		
Rs.one crore and less	2.25.46	2.77.76			7.05.00	89,39,41		
Total – 110	3,27,46	3,77,76			7,05,22	1,45,19,85		
						89,39,41		
789 -Special component plan								
for scheduled castes-								
Construction of buildings for Hospitals and Dispensaries		64,88			64,88	8,38,04		
Other works/schemes						2,42,06		
796 -Tribal area sub plan-						• • • • •		
Prime Minister Gramodaya Y	5					2,89,19		
Construction of buildings for and dispensaries	nospitals	2,48,88			2,48,88	12,96,13		
Other works/schemes		۷,40,00	••	••		84,14		
Onici works/ schemes	••	••	••	••	••			
800 -Other expenditure-						4,23,72		
Other works/schemes					••	5,02		
Total - 01	3,27,46	6,91,52			10,18,98	1,72,69,41		
	- , . ,	- ,- ,			-, -,	93,68,15		

Nature of expenditure N	Non-Plan		Expenditure du Centrally Spons Schemes	sored		Total	Expenditure to end of 2007-08
EXPENDITURE HEADS(CAPITAL	ACCOUNT)-						
B - CAPITAL ACCOUNT OF SOC	IAL SERVI	CES – con	ntd				
(b) Capital Account of Health and F	amily Welfa	re-contd.					
4210 -Capital Outlay on Medical and Public Health-contd.							
02 Rural Health Services –							
101- Health sub Centres-							
Chitrakoot Anudan					3,75,00	3,75,00	7,50,00
103 -Primary Health Centres- Construction of Primary Health Co for basic services	entre 	44,57	7			44,57	24,27,47
Construction of Primary Health Centre, Sub-health Centre and Community Health Centres for Basic Services		6,56,86	6			6,56,86	35,76,29
Construction of buildings for Primary health centres-NABARD assistance		5,72,55				5,72,55	12,49,07
Construction of buildings for Sub-health Centres- NABARD assistance Other works/schemes		1,00,00)			1,00,00	12,82,50 20,17,75
							20,27,53
Total-103		13,73,98	3	••		13,73,98	1,05,53,08 20,27,53
104 - Community Health Centres-							
Other works/schemes							1,70,33 44,74
110 – Hospitals and Dispensaries – Other works/schemes							9,16
789 -Special component plan for scheduled castes-							
Construction of building for Comr Health Centres	nunity 	4,51,57	7			4,51,57	18,55,09
Construction of Buildings for Community Health/ sub-health/ Primary Health Centre(NABARD))	5,39,89)			5,39,89	11,57,66
Prime Minister Gramodaya Yojan	a						2,16,42
Other works/schemes							2,30,19 1,39,49
Total-789		9,91,46	6			9,91,46	34,59,36 1,39,49

Figures in bold font represent balances of composite State of M.P. yet to be allocated between M.P. and Chhattisgarh as per M.P. Re-organisation Act, 2000.

	2	TAILINI.	LIVI IVO	13-conta.			
Nature of expenditure	Non-Plan	Plan	Centrally	emes	he year Central Plan Schemes es in thousand)	Total	Expenditure to end of 2007-08
EXPENDITURE HEADS(CAPITA	AL ACCOUNT)	-					
B - CAPITAL ACCOUNT OF S	OCIAL SERVI	ICES – co	ontd				
(b) Capital Account of Health ar	nd Family Welf	are-contd					
4210 -Capital Outlay on Medical and Public Health-contd.							
02 Rural Health Services -conc	ld.						
796 -Tribal area sub plan-							
Construction of Primary Healt Centre under Rural Plan Construction of Community	h 	1,55,0				1,55,01	27,65,84
Health Centres Construction of Primary Healt	 h	7,70,:	52			7,70,52	11,22,45
Centres Construction of buildings for							6,17,75
Community Health/ sub-health Primary Health Centres(NAB)		2,27,2	29			2,27,29	8,26,47
Other works/schemes	AKD)	۷,41,۰					4,36,60 8,29,48
Total - 02		35,18,2	26		3,75,00	38,93,26	2,07,11,04 30,41,24
03 - Medical Education, Training and Research -	3						
101-Ayurveda-		50	2.0			5 0.00	6.20.00
Ayurvedic Colleges Other works/schemes	••	50,0)()		••	50,00	6,30,00
Other works/schemes	••		••	••	••	••	63,23 3,00,28
102 –Homoeopathy- Establishment of Government Homoeopathy College	; 						1,35,00
Other works/schemes							46,45
103-Unani- Construction of Primary Healt under Basic Minimum Program	nme						6,43,96
Establishment of Unani Mahar	vidhyalaya						1 00 00
at Bhopal Other works/schemes	••		••	••	••		1,00,00
105 -Allopathy - Establishment of Medical							63,88
College at Jabalpur Construction of Medical Colle	2,87 ge	5,17,0	00			5,19,87	8,40,29
Building at Rewa Education-Medical College	••	1,87,	 27			1,87,37	1,10,06 6,70,81
Construction of Medical Colle	oe.	1,8/,.	<i>)</i>			1,0/,3/	0,/0,81
at Sagar Other works each costing Rs.one crore and less	 	4,06,0	00			4,06,00	39,06,00 88,08 12,16,50
Total - 105	2,87	11,10,	37			11,13,24	56,15,24 12,16,50

STATEMENT NO.13-contd. Expenditure during

Nature of expenditure	Non-Plan		Centrally	emes	he year Central Plan Schemes es in thousand)	Total	Expenditure to end of 2007-08
EXPENDITURE HEADS(CAPITA	L ACCOUNT)-					
B - CAPITAL ACCOUNT OF SO(b) Capital Account of Health and 4210 -Capital Outlay on Medical and Public Health- concld.							
03 - Medical Education, Training and Research - concld.							
200 -Other Systems- Other works/schemes 789 -Special component plan for scheduled castes- Establishment of New							2,37,44
Medical college		50,00,0	00			50,00,00	50,00,00
796 – Tribal area sub plan- Other works/schemes							9,15,31
Total –03	2,87	61,60,3	37		••	61,63,24	1,22,51,31 27,15,98
04 - Public Health – 107-Public Health Laboratories-							
Public Health Engineering Laboratory							1,19,94
Other works/schemes 200 -Other Programmes-							16,89
Other works/schemes 796 -Tribal area sub plan-							1,95,55
Other works/schemes							6,00
Total - 04			••				1,36,83 2,01,55
80- General –							
800 - Other expenditure – Arrangement of Simhasth Me	ela						30,00
Total - 80				••		••	30,00
Total-4210	3,30,33	1,03,70,1	15		3,75,00	1,10,75,48	5,03,98,59 1,53,26,92
4211 -Capital Outlay on Family We 101 -Rural Family Welfare Service Extension of Rural Areas							
Family Welfare Centres							1,59,70
Maintenance of Rural Health Service Centre					30,96	30,96	1,85,90
Other works/schemes					••		5,07,62
800 - Other expenditure - Other works each costing							37,46,26
Rs.one crore and less Total -4211			••		30,96	30,96	23,79,55 8,53,22
							61,25,81
Total (b) Capital Account of Health and Family Welfare	3,30,33	1,03,70,1	15		4,05,96	1,11,06,44	5,12,51,81 2,14,52,73

Figures in bold font represent balances of composite State of M.P. yet to be allocated between M.P. and Chhattisgarh as per M.P. Re-organisation Act, 2000.

Nature of expenditure	Non-Plan		Expenditure during t Centrally Sponsored Schemes (Rupe	Total	Expenditure to end of 2007-08
EXPENDITURE HEADS(CA	APITAL ACCOUNT)-				
B - CAPITAL ACCOUNT	OF SOCIAL SERVIO	CES - con	td.		
(c) Capital Account of Wat Housing and Urban De		,			
4215-Capital Outlay on Water	r Supply and Sanitatio	n –			
01 - Water Supply –					
001- Direction and Adminis Public Health Engineerin Laboratories			. 1,69,93	 1,69,93	3,00,63
101 -Urban Water Supply -					
Gwalior Water Supply Sc Water Supply Scheme in Penchvalley Water Supply Chirmiri Water Supply S Water Supply (Kolar Dar Jamai Junnardev Water S Water Supply Scheme Ac Environment Protection V Pollution Control Ratlam Water Supply Scl Shivpuri Water Supply S Prorata share on account establishment	Mandideep ly Scheme cheme m) supply Scheme dhartal, Jabalpur Work and heme cheme	30,00		 1,49,99 30,00	1,78,23 29,37 20,63,86 12,09,64 3,54,00 1,81,08 1,70 2,28,08 27,91 1,22 7,48 16,93 30
Prorata share on account and Plant charges	of Tools			 	9,74
					C

Other schemes each costing Rs.one crore and less

Total - 101

1,79,99

-62,09

22,07,73

42,19,24 **22,35,94**

1,79,99

Figures in bold font represent balances of composite State of M.P. yet to be allocated between M.P. and Chhattisgarh as per M.P. Re-organisation Act, 2000.

			142			
	S	TATEM	ENT NO.13-contd.			
Nature of expenditure	Non-Plan	Plan	Expenditure during to Centrally Sponsored Schemes	•	Total	Expenditure to end of 2007-08
EXPENDITURE HEADS(CAPITAL	ACCOUNT).	_	(Teape	oes in thousand)		
B - CAPITAL ACCOUNT OF SOC (c) Capital Account of Water Supp Housing and Urban Developm 4215-Capital Outlay on Water Supply	CIAL SERVI oly, Sanitation ent – contd.	CES - co n,				
01 - Water Supply – contd.						
102 -Rural Water Supply -						
Recharge of underground Water resources			3,46,26		3,46,26	3,46,26
Grants-in-aid to Water Supply Scheme (Rural)						6,09,58
Accelerated Rural Water Supply	Scheme				••	2,69,88,27
Prime Minister Gramodaya Rural Water Supply Schemes						39,61,52
Reserved Water Supply for Fairs	••		49,99		49,99	2,17,70
Drinking Water Supply in Problem Villages			1,21,70,50		1,21,70,50	3,81,09,57
Drinking Water Arrangement in Saline Water affected villages Ujjain, Bhind and Neemuch Disti			2,71,78		2,71,78	8,43,15
Drinking Water to the Villages affected by Fluoride in Seoni Dis	trict		2,64,78		2,64,78	26,51,20
Installation of Computers						2,64,89
Fluorosis Control Programme in	State		18,72,93		18,72,93	19,86,76
Rural Piped Water Supply Schen	ne		85,43,32		85,43,32	1,86,71,42
Work related to quality of water						4 40 00

2,35,19,56

36,39,52

59,74,09

27,56,57

20,70,79

1,40,31

1,86,36

1,47,67,64

..

1,62,75

1,62,75

..

1,40,93

6,09,58

91,73,36

8,65,35

40,00,20

1,62,75

22,06,94

1,40,31

2,59,03

43,55,63

4,22,49,51

2,10,85,94

9,41,81,67

2,35,19,56

36,39,52

59,74,09

27,56,57

1,62,75

20,70,79

1,40,31

1,86,36

1,49,30,39

..

(H.R.D. Programme)

789 –Special component plan for scheduled castes-

Recharging of underground

Gramodhyog Rural Water

Excess Iron water supply Drinking water arrangement in

Saline affected villages

Other Works/Schemes

Fluorosis Control Programme

Rural piped water supply scheme

Drinking water supply in problem villages..

Pradhan Mantri Gramodaya Rural Water

Total - 102

Supply Scheme

water resources

Supply Scheme

in State

Total-789

	5	Ev		Expenditure		
Nature of expenditure	Non-Plan	-	penditure during atrally Sponsored Schemes	l Central Plan Schemes	Total	to end of 2007-08
			(Rup	ees in thousand)		
EXPENDITURE HEADS(CAPITAL						
B - CAPITAL ACCOUNT OF SOC						
(c) Capital Account of Water Supp		1,				
Housing and Urban Developm	ent - contd.					
4215-Capital Outlay on Water Supply	and Sanitatio	n – concld.				
01 - Water Supply – concld.						
794-Special Central Assistance for T		an-				
Water Supply in problem Villages	s	••	••	••		73,21
796 -Tribal area sub plan-						
Water Arrangement Hostel/Asran	n	4,20,16	**		4,20,16	4,20,16
Water Supply Scheme in Problem	ı					
Villages						27,12,60
Drinking Water for Fluoride Villa	ages in					
Jhabua			96,75		96,75	9,56,38
Prime Minister Gramodaya Villag	ge					
Water Supply Scheme						8,90,71
Drilling of Tube Wells in Village	s and Hamlets	S				
having Population less than 250	••		56,21,46		56,21,46	1,26,37,85
Drinking Water Supply in proble	em					
Villages			14,56,52		14,56,52	54,90,92
Patal Ganga Project			40,73		40,73	2,85,39
Recharging of underground						
Water Resources			13,81,03		13,81,03	22,32,74
Rural survey and investigation			38,31		38,31	1,06,11
Water supply in Micro Project	••	••	39,67	••	39,67	1,54,53
Tools and Plants			6,60,66		6,60,66	6,89,65
Fluorosis control Programme in S	state	••	23,31,80	••	23,31,80	29,79,44
Piped water supply scheme for Rural Areas			13,82,68		13,82,68	13,82,68
Other Works/Schemes		6,02	1,35,87		1,41,89	30,25,90
other works/senemes		0,02	1,55,67		1,11,07	1,69,64
Total-796	••	4,26,18	1,31,85,48		1,36,11,66	3,39,65,06
		, ,	, , ,		, , ,	1,69,64
800 -Other expenditure-						
Recharging of Ground Water Res	ources		14,48,66		14,48,66	27,55,76
Tools and Plant			55,46		55,46	10,89,51
Work of water quality			••	10,05,87	10,05,87	10,05,87
Other Works/Schemes				5,00	5,00	5,09,65
other works, senemes	••	••	••	2,00	3,00	1,36,83
Total -800			15,04,12	10,10,87	25,14,99	53,60,79
						1,36,83
Total - 01		7,68,92	5,31,46,73	10,10,87	5,49,26,52	18,03,50,11
						31,51,99
02 - Sewerage and Sanitation -						
101 -Urban Sanitation Services-						
Other Works/Schemes				••		4,72
106 -Sewerage Services-						
Other Works/Schemes						1,17,77
800 - Other expenditure-						
Other Works/Schemes	••					91,16
Total - 02	••	••				2,13,65
Total -4215	••	7,68,92	5,31,46,73	10,10,87	5,49,26,52	18,03,50,11
						33,65,64

Nature of expenditure	Non-Plan	Plan	Centra			Total	Expenditure to end of 2007-08
EXPENDITURE HEADS(CAPITAL	ACCOUNT)-						
B - CAPITAL ACCOUNT OF SO	CIAL SERVIO	CES - co	ontd.				
(c) Capital Account of Water Supp Housing and Urban Developm	•	١,					
4216 -Capital Outlay on Housing -							
01 - Government Residential Buildi 106 -General Pool Accommodation							
General Pool Accommodation							2,55,26 85,64,72
Construction of Staff quarters	••			72,87		72,87	2,25,46
Construction of residential buildi newly formed districts	ngs for						2,03,40
Other works each costing Rs.one crore and less							2,26,13 2,23,77
Total - 106				72,87		72,87	9,10,25 87,88,49
107 -Police Housing -							- //-
Investment in share capital of Ma Pradesh Police Housing Corporat							1,75,00
Police Housing Scheme							5,32,25
Other works each costing Rs.one crore and less							19,43,26
Total - 107			••				26,50,51
700 -Other Housing -							
Subsidised Industrial Housing Sc	heme						6,63,85
Jail Housing Schemes	••						10,10
Construction of residential house officers/employees of Chhattisga						••	4,00,00
Other works each costing Rs.one crore and less							12,36,54
Total - 700				••			4,00,00
							19,10,49
796 -Tribal area sub plan-							(00 4 4
Other works/schemes				••			6,03,14
800 -Other expenditure- Other works/schemes							15,12 75,67
							13,01

72,87

72,87

13,25,37 **1,40,28,30**

Total - 01

Figures in bold font represent balances of composite State of M.P. yet to be allocated between M.P. and Chhattisgarh as per M.P. Re-organisation Act, 2000.

	5	111111111	Elvi ivolio conta.		
Nature of expenditure	Non-Plan	Plan	Expenditure during to Centrally Sponsored Schemes (Rupe	Total	Expenditure to end of 2007-08
EXPENDITURE HEADS(CAPITA	L ACCOUNT)-				
B - CAPITAL ACCOUNT OF S	OCIAL SERVI	CES - co	ontd.		
(c) Capital Account of Water Su	pply, Sanitation	1.			
Housing and Urban Develop		,			
4216 -Capital Outlay on Housing -	contd.				
02 - Urban Housing –					
190-Investments in Public Sector other Undertakings-	and				
Rental Accommodation				 	27,16
Other Investments				 	2,01,77
191- Assistance to Municipal Cor	poration-				1,33,49
Investment in M.P. State Empl	ovees				
Housing Corporation				 	45,00
Other works/schemes	••			 	50
195 -Investment in Co-operatives					
Madhya Pradesh State Employ Housing Corporation	/ees			 	50,00
Other Investment				 	7,41,86
796 -Tribal area sub plan-					
Other works/schemes				 	4,00
800 - Other expenditure -					
Other works each costing Rs.one crore and less				 	17,47
Total - 02				 	3,24,43
					8,96,82
03 - Rural Housing –					
800 - Other expenditure-					
Other works/schemes				 	9,95,28
80 - General -					
001 -Direction and Administratio	n-				
Other works/schemes				 	38,67
052 -Machinery and Equipment-					
Other works/schemes				 	18,00

Figures in bold font represent balances of composite State of M.P. yet to be allocated between M.P. and Chhattisgarh as per M.P. Re-organisation Act, 2000.

	51		110.15 conta.			
Nature of expenditure	Non-Plan		penditure during the strally Sponsored C Schemes (Rupees		Total	Expenditure to end of 2007-08
EXPENDITURE HEADS(CAPITA	L ACCOUNT)-					
B - CAPITAL ACCOUNT OF SO	OCIAL SERVIO	CES - contd.				
(c) Capital Account of Water Sup Housing and Urban Develop 4216 -Capital Outlay on Housing -c	ment - contd.	,				
80-General-concld.						
190 -Investments in Public Sector Other Investments	and Other Und	ertakings- 				1,64,61
201-Investments in Housing Boar						
Construction of Residential Horand Buildings	uses 	1,27,36			1,27,36	14,84,56
796 -Tribal area sub plan - Investment in Housing Co-oper	ratives					14,10
Other schemes each costing Rs.one crore and less						5,87,61
800 -Other expenditure-		••		••	••	3,07,01
Other schemes each costing Rs.one crore and less						3,20,40 49,66
Total – 80		1,27,36			1,27,36	18,04,96
						8,72,65
Total - 4216		1,27,36	72,87		2,00,23	34,54,76 1,67,93,05
4217 – Capital Outlay on Urban Dev	velonment _					1,07,23,03
01 - State Capital Development –	ciopinent –					
001 – Direction and Administratio	n_					
Other Works/Schemes						30,00
050 –Land-						1,51,50
Deposit of amount in Court case	e	5,24,77			5,24,77	5,24,77
Other Works/Schemes		2,19		••	2,19	8,01 4,88,42
051 –Construction –						7,00,72
Construction of 1000 quarters				••		1,11,07
Construction of 2000 quarters				••		2,21,45
Construction of 1250 quarters				••		1,92,78
Construction of 1464 quarters				••		2,66,17
Construction of 1400 quarters				••		1,53,05
Construction of 1100 quarters						2,99,74
Construction of M.L.As.' Rest	House			••		1,05,20
Construction of 400 quarters				••		2,66,97
Construction of Buildings for H of Departments	leads 					9,33,07

	31.	AILWI	ENT NO.13-00	iita.			
Nature of expenditure	Non-Plan	Plan	Expenditure d Centrally Spor Schemes	nsored Cen	tral Plan chemes	Total	Expenditure to end of 2007-08
EXPENDITURE HEADS(CAPIT	ΓAL ACCOUNT)-						
B - CAPITAL ACCOUNT OF (c) Capital Account of Water S Housing and Urban Develo	Supply, Sanitation,	ES - co	ontd.				
4217-Capital Outlay on Urban De	evelopment - contd.						
01 - State Capital Development 051-Construction -contd. Construction of new 24 Family							
for M.L.As.				••	••	••	78,36
Construction of Bharat Bhaw Construction of roads and de				••	••	••	1,67,59
of land in Kotra Sultanabad							2,18,72
Construction of building for Pradesh Housing Board	Madhya 						1,28,15
Construction of 300'H' type a quarters for Government Ser-							5,79,81
Construction of 200'F' type a	and 200'G' type						
quarters for Government Ser				••	••	••	5,08,66
Construction of Bridge, Habi Construction of New Vidhan	• .					••	1,31,54
Sabha Building	••						34,28,58
Construction of Pollution and Prevention Board Office of M Pradesh Co-operative Compl	Madhya						1,08,90
Construction work of Priyadarshini Park							2,05,40
Construction of 197'E' and 'D' type houses							6,03,84
Settlement of huts situated			••	••	••	••	
at Arera Hill, Bhopal					••		2,50,25
Construction of town road Shahpura Sector to Kolar							4,65,21
Construction and maintenance	ce of Park						1,68,99
Conversion of Single line int double line of Bhopal bypass							3,23,51
Construction of Cricket Stadi	ium						1,83,36
Construction of road from							
Retghat Bridge Construction of Environment				••	••		2,43,97
garden on Main road No.3							2,67,23

Nature of expenditure	Non-Plan		xpenditure during the entrally Sponsored Schemes (Rupe		Total	Expenditure to end of 2007-08
EXPENDITURE HEADS(CAPITAL B - CAPITAL ACCOUNT OF SOC (c) Capital Account of Water Supp Housing and Urban Developme 4217 -Capital Outlay on Urban Develo 01 - State Capital Development - con 051 -Construction - concld.	CIAL SERVICATION LIVING SANITATION CONTROL CO	CES - conto	d.			
Construction of Circuit house (VIP guest house)						35,57
Additional beautification in new Vidhan Sabha Bhawan						16,80,41
For increasing the Capacity of big	g Tank					1,07,93
Construction of Road No.3	·		••			1,60,24
Construction of Landscape and Pa beautification of land	arks- 					1,95,14
Non-residential building		1,67,60			1,67,60	17,50,28
Residential building		3,59,83			3,59,83	11,81,92
Roads and Bridges		19,91,18			19,91,18	67,21,63
Construction of Bhopal Gas Tragedy Memorial						10,00,00
Development of Basic amenities in the Capital		3,50,00			3,50,00	4,25,00
Other works each costing Rs.one crore and less						2,61,12 74,64,18
Total - 051		28,68,61			28,68,61	2,41,30,81 74,64,18
052 -Machinery and Equipment- Beautification of the areas etc.		6,15,90			6,15,90	27,10,53
Other Works/Schemes	••	2,06		••	2,06	26,23,31
Other works/senemes	••	2,00		••	2,00	20,23,31
Total-052		6,17,96			6,17,96	53,33,84 20,09,75
190 -Investments in Public Sector an Assistance for Bhoj Wetland Conservation	nd other Und	ertakings- 				45,63,03
191-Assistance to Local Bodies ,Cor Assistance for Bhoj Wetland	porations etc	·-				-,,
Conservation						78,02,26
789- Special component plan for scheduled castes-						
Other Works/Schemes 799 –Suspense-		25,40			25,40	25,40
Other Works/Schemes						1,83
800 - Other expenditure-	••	••			••	2,30
Other Works/Schemes						7,93,78
Total - 01		40,38,93			40,38,93	4,24,18,12 1,09,09,46

		E	Expenditure during th		Expenditure	
Nature of expenditure	Non-Plan	Plan C	Centrally Sponsored Schemes	Central Plan Schemes	Total	to end of 2007-08
			(Rupe	es in thousand)		
EXPENDITURE HEADS(CAPIT	AL ACCOUNT)-					
B - CAPITAL ACCOUNT OF (c) Capital Account of Water S Housing and Urban Develo	upply, Sanitation		d.			
4217 -Capital Outlay on Urban De	evelopment -contd					
03- Integrated Development of S and Medium Towns-	Small					
191 Assistance to Local Bodies,	Corporations etc.	-				
Fire brigade Services			••	••		14,27,23
Lump-sum Grant to Urban Lo for Basic Services under Reco of Finance Commission						5,00,00
800-Other Expenditure-	••	••	••	••	••	3,00,00
Development of urban areas of	of					
Dewas district		6,25,00		••	6,25,00	10,93,75
Arrangement for Simhasth M		25.00	••	••	6,25,00	1,04,40,91 1,34,61,89
Total-03 60 - Other Urban Development	Sahamas	6,25,00		••	6,23,00	1,34,61,89
001 – Direction and Administrat Development scheme- Review Amendment Cell	ion-					8,07
Formation of State Economic Development Board for prepa major Economic Policies						10,00
Pachmarhi Biosphere Manage Scheme	ement					23,40
Total – 001						41,47
051 – Construction- Development of Basic amenit	ties					
in Municipal Corporations		15,41,13	••	••	15,41,13	16,66,13
Bhoj Wetland Project				••		16,73,61
and other Under Investment in Madhya Prades	takings -					
Development Finance Corpor						2,19
191 -Assistance to Local Bodies,						
Corporations etc						
Development of Land for shift outside the Bhopal Municipal						
construction of roads, houses, Grant to Calamities Managen	, sheds, etc		 			29,00 17,20
Lump sum grant for basic am						,
Local Bodies under recomme of 11 th Finance Commission	ndation 					51,81,11
Total – 191				••	••	52,27,31

Figures in bold font represent balances of composite State of M.P. yet to be allocated between M.P. and Chhattisgarh as per M.P. Re-organisation Act, 2000.

Expenditure during the year Expenditure Nature of expenditure Non-Plan Plan Centrally Sponsored Central Plan Total to end of 2007-08 Schemes Schemes (Rupees in thousand)

EXPENDITURE HEADS(CAPITAL ACCOUNT)-

B - CAPITAL ACCOUNT OF SOCIAL SERVICES - contd.

(c) Capital Account of Water Supply, Sanitation, Housing and Urban Development - concld.

4217 - Capital Outlay on Urban Development -concld.

and Urban Development

60 - Other Urban Development Schem	es –con	cld.				
789- Special component plan for scheduled castes- Development of Basic amenities in Municipal Corporations		1,75,98			1,75,98	2,25,98
793 -Special central assistance for Scheduled Castes component plan - Scheme financed out of special Central Assistance from Government of India for special component plan						16,78
800 – Other expenditure-						
Simhasth Mela		-40,25 [@]			-40,25	1,11,60,45
Total - 60	••	16,76,86			16,76,86	1,99,94,95 18,97
Total -4217		63,40,79			63,40,79	7,58,74,96 1,09,28,43
Total - (c) Capital Account of Water Supply, Sanitation, Housing		72,37,07	5,32,19,60	10,10,87	6,14,67,54	25,96,79,83

3,10,87,12

Figures in bold font represent balances of composite State of M.P. yet to be allocated between M.P. and Chhattisgarh as per M.P. Re-organisation Act, 2000.

⁽a) Minus transaction is due to refund of unspent balance of Simhasth Mela.

Nature of expenditure	Non-Plan	Plan	Expenditure du Centrally Spons Schemes	sored C	Total	Expenditure to end of 2007-08
EXPENDITURE HEADS(CAPITAL B - CAPITAL ACCOUNT OF S		EES - co	ontd.			
(d) Capital Account of Information and Broadcasting –	tion					
4220 -Capital Outlay on Information	on and Publicity –					
60 - Others -						
101 -Buildings – Other Works/Schemes					 	13,46 3,05,49
190 -Investments in Public sector and other undertakings - Investment in share of						, ,
Samachar Bharti					 	9,00
Other works each costing Rs.one crore and less					 	3,80
Total - 60					 	13,46
						3,18,29
Total - 4220					 	13,46 3,18,29
Total - (d) Capital Account of Information and Broadcas				••	 	13,46 3,18,29
(e) Capital Account of Welfard Scheduled Tribes and Other						_
4225 -Capital Outlay on Welfare of Scheduled Tribes and Other						
01 - Welfare of Scheduled Casto	es –					
190 -Investments in Public Secto		ertakin	ıgs –			
Investment in share capital of Antyabasai Development Cor					 	10,88,53
195 -Investments in Co-operative	•					•
Construction of Rural/Marketi Large Sized godowns	ing/ 				 	1,03,65
277 -Education- Construction of Hostel building	ngs and Ashrams				 	27,03,97

 $Figures \ in \ bold \ font \ represent \ balances \ of \ composite \ State \ of \ M.P. \ yet \ to \ be \ allocated \ between \ M.P. \ and \ Chhattisgarh \ as \ per \ M.P. \ Re-organisation \ Act, 2000.$

Expenditure during the year Expenditure Nature of expenditure Non-Plan Centrally Sponsored Central Plan to end of Plan Total 2007-08 Schemes Schemes (Rupees in thousand) EXPENDITURE HEADS(CAPITAL ACCOUNT)-**B - CAPITAL ACCOUNT OF SOCIAL SERVICES - contd.** (e) Capital Account of Welfare of Scheduled Castes, Scheduled Tribes and other Backward Classes -contd. 4225-Capital Outlay on Welfare of Scheduled Castes, Scheduled Tribes and Other Backward Classes -contd. 01 - Welfare of Scheduled Castes -contd. 283 -Housing -Construction of Hostel for Harijan Girls .. 6,30,49 Construction of Building for Welfare Commission of Madhya Pradesh Scheduled Castes, Scheduled Tribes and Other Backward Classes 10,62 Construction of Building for Education Institutions 69,42 Construction of Residential Quarters 5,43,34 Basic amenities in selected villages 2,81,25 Total - 283 15,35,12 789 -Special component plan for scheduled castes-Investment in M.P. Scheduled Castes Co-operative Finance 1,00,00 1,00,00 4,90,00 and Development Corporation 1,80,00 Ashrams and Hostels 6,40,55 1,33,18,70 14,80,27 21,20,82 42,44,18 **Building for Training Centre** 40,83 48,68 Electrification of block office building 1,77,72 1,77,72 1,77,72 Residential School for brilliant SC/ST students 2,50,86 18,87,01 2,50,86 Directorate of Scheduled 4,00 Caste Development Construction of memorial for Dr. Baba Saheb Ambedkar 40,00 Lump sum provision for Special Component Plan 1,07,36,62 7,37,17 7,37,17 Construction of Hostel Buildings 28,24,87 Other works each costing Rs. one crore and less 12,01 Total - 789 2,95,31,76 27,46,02 6,40,55 33,86,57 44,72,86 793 - Special Central Assistance for Scheduled Castes Component Plan-Untied Fund for Regional 2,29,98 2,29,98 16,59,05 Development 8,23,04 Other works each costing

Figures in bold font represent balances of composite State of M.P. yet to be allocated between M.P. and Chhattisgarh as per M.P. Re-organisation Act, 2000.

37,69

Rs. one crore and less

	5	IAIL	TOTAL IN	0.13- Conta.			
Nature of expenditure	Non-Plan	Plan	Centra	nditure during the ally Sponsored chemes (Rupee		Total	Expenditure to end of 2007-08
EXPENDITURE HEADS(CAPITA B - CAPITAL ACCOUNT OF S (e) Capital Account of Welfare of Castes, Scheduled Tribes and Backward Classes -contd.	OCIAL SERVI of Scheduled		ıtd.				
4225 -Capital Outlay on Welfare of Scheduled Tribes and Other Ba							
01 - Welfare of Scheduled Castes	-concld.						
796 – Tribal area sub plan -Other Works/Schemes							44,22
800 –Other expenditure- Construction of Hostel Buildin	g						41,26,50
Construction of building for training centre							1,94,87
Other works each costing Rs.one crore and less							9,18,89
Total – 01		27,46,	02	6,40,55	2,29,98	36,16,55	3,11,90,81 1,60,49,34
190 -Investments in Public Sector Other Investments 195 -Investments in Co-operative Construction of Rural/Marketin Large Sized Godowns	s –	lertaking	 				1,46 57,18
277 -Education – Construction Work- Other works/schemes							13,91,02
283 -Housing – Construction of Houses for							, ,
Scheduled Tribes 794 -Special central assistance for Pre-Matric Boys Hostel Buildi		ın –					2,42,24 2,34,60
Construction of Buildings of Educational Institutions Sport Campus Hostel Building Industrial Training Hostel Buil				 	 	 	11,85,36 8,30,87 89,41
Incomplete construction works Construction work of Ashram							11,15,83 20,85,87
Untied Fund for Development Investment in Tribal Developn	•						42,91,76 43,35,68 1,00,00
and Finance Corporation Investment in share capital of I	Madhya Pradesh						6,00,00
Antyabasai Development Corp Model school building	oration						74,20 3,31,36
Local development programme in Tribal zones							15,65,83 11,68,67

	3		ZNI NO.13-conta.			
Nature of expenditure	Non-Plan		Expenditure during th Centrally Sponsored Schemes	2	Total	Expenditure to end of 2007-08
			(Rupee	es in thousand)		
EXPENDITURE HEADS(CAPITA	AL ACCOUNT)-	_				
 B - CAPITAL ACCOUNT OF S (e) Capital Account of Welfare of Scheduled Tribes and other Parties and other Packward Classifier of Scheduled Tribes and other Backward Classifier of Scheduled Tribes 794 - Special central assistance for Local development programmer Integrated Tribal Development 	of Scheduled Ca Backward Class f Scheduled Cast asses -contd. -contd. r Tribal sub pla e in	nstes, ses -contd. tes, Schedu nn – conclo	uled		19,34,00	63,38,26
Local programme in Untied			48,23		48,23	62,54,85
Tribal Development Project			ŕ		•	81,14,06
Local programme in Mada are	as		1,92,76		1,92,76	15,13,00 7,25,00
Implementation of Major Irrigation Schemes						1,23,99
Other works/Schemes						12,96
T 4 1 704			21.74.00		21.74.00	3,11,32
Total - 794			21,74,99		21,74,99	1,82,02,13 2,32,00,75
796 -Tribal area sub plan -						
Investments in share capital of Antyabasai Development Corp		h				6,46,00
Residences of teachers	ooration					53,67
Pre-Matric Hostel Buildings						21,54
Construction of Buildings for Educational Institutions throug Madhya Pradesh Housing Boa		13,03,0			13,03,00	34,71,73 6,67,51
Construction through Departm Agency	ental					8,00 9,74,43
Construction of Science Laboratory Buildings		25,0	0		25,00	1,30,00 17,19,22
Construction of building for Primary and High Schools						15,46,93 16,01,74
Upgradation of standard of Administration in Tribal Areas	s					1,81,16
Other expenditure - Buildings					••	1,76,57
Incomplete construction works	·					20
In the state of the Tolk of December 1	4					3,28,13 9,12,00
Investment in Tribal Development and Finance Corporation	nent					9,12,00 1,90,00
Construction of building for Ashram and Hostel Construction of cement road in		19,27,8	1 15,17,79		34,45,60	1,01,35,40 12,10,30
scheduled tribe localities		1 00 0				6,57,99
Construction of Sport Complex Development of Localities of	х	1,00,0			1,00,00	2,03,34
Scheduled Caste/Scheduled Tr		22,04,7			22,04,72	37,31,91
Lumpsum Provision for Sched Tribes Areas Schemes	uled	10,82,9	1		10,82,91	10,82,91

Figures in bold font represent balances of composite State of M.P. yet to be allocated between M.P. and Chhattisgarh as per M.P. Re-organisation Act, 2000.

	S	TATEME	NT NO.13-contd.			
Nature of expenditure	Non-Plan		Expenditure during Centrally Sponsored Schemes (Rup		Total	Expenditure to end of 2007-08
EXPENDITURE HEADS(CAPITAL	ACCOUNT)-	=	(118)	oos in uno asama)		
 B - CAPITAL ACCOUNT OF SO (e) Capital Account of Welfare of Scheduled Tribes and other Ba 4225 - Capital Outlay on Welfare of Scheduled Castes, Scheduled Tribes and other Backward Class 02 - Welfare of Scheduled Tribes - 	Scheduled Cackward Class	stes,				
796 - Tribal area sub plan – concld. Intensive Development Scheme						
for Parwatpura Tribal Museum Building			6,77,36		6,77,36	85,27 11,66,30
Developmental Scheme for back Villages in Reeti Block Development	ment					1,86,97
Construction of shopping comple Mandla District						2,50,00
Local Development Programme Tribal Region Construction of Higher Secondar				54,76,69	54,76,69	84,62,78
School Buildings Construction of Hostel Buildings		 24,89,45	8,26,50		33,15,95	14,90,39 74,21,51
Development of School Building Ashram		24,07,43			33,13,73	2,34,82
Miscellaneous Development Wo in Tribal area sub plan						40,81,35
Other works/schemes						74,82
Total - 796	••	91,32,89	30,21,65	54,76,69	1,76,31,23	26,33,16 4,53,34,62 1,04,03,43
800 -Other expenditure -						
Upgradation of standard of Administration in Tribal Areas						7,96,97
Basic Amenities in Selected Villa	ages					9,13,05
Residential quarters						2,66,54
Building Construction for establiof Commercial Training Centres Total - 800	shment	••				67,16
Total - 02		91,32,89	51,96,64	54,76,69	1,98,06,22	20,43,72 6,35,36,75 3,73,39,80
03 - Welfare of Backward Classes -	_					2,72,52,00
800 -Other expenditure - Construction of Hostel buildings			99,56		99,56	7,00,19
Construction of buildings of Pre-Examination Centre						61,21
Investment in M.P. Backward Cl	ass		••			3,59,04
and Finance Development Corpo						6,34,71
Construction of district level Girls hostel buildings			6,88,45		6,88,45	16,03,75
Other Works/Schemes			· · ·			62,75 52,20
Total- 03			7,88,01		7,88,01	27,25,73 7,48,12

	,	SIMILME				F 17	
Nature of expenditure	Non-Plan		Expenditure during the year Plan Centrally Sponsored Central Plan Schemes Schemes (Rupees in thousand)			Expenditure to end of 2007-08	
EXPENDITURE HEADS(CAPITAL	ACCOUNT	()-					
B - CAPITAL ACCOUNT OF SOC (e) -Capital Account of Welfare of S Scheduled Tribes and Other Ba 4225 -Capital Outlay on Welfare of So Scheduled Tribes and other Backy 80 - General-	scheduled Cackward Clackward Cacheduled Cach	Castes, asses-concle stes,					
796 - Tribal area sub-plan- Construction of Hostel Building						22,00	
Total - 4225		1,18,78,9	1 66,25,20	57,06,67	2,42,10,78	9,74,53,29 5,41,59,26	
Total - (e) Capital Account of We of Scheduled Castes, Schedul Tribes and Other Backward C	led	1,18,78,9	1 66,25,20	57,06,67	2,42,10,78	9,74,53,29 5,41,59,26	
(g) Capital Account of Social Welfa	re and Nut	rition -					
4235 -Capital Outlay on Social Securi 01 - Rehabilitation -	ty and Welfa	are -					
201 -Other Rehabilitation Schemes - Construction of workshops for providing employment						56,10	
Other Rehabilitation – Construction works						11,87 1,67,02	
Water Supply Scheme in Gas affected areas	2,00,00				2,00,00	5,87,00	
Total - 201	2,00,00				2,00,00	5,98,87 2,23,12	
800 - Other expenditure -						2,23,12	
Construction of houses for rehabil Improvement of environment in N			 			27,23,11 5,36,31	
Construction and maintenance of Construction of training complex	work-shed 		 			4,12,83 3,31,64	
Maintenance of building Construction of Dy.Commissione Water supply in gas affected areas	r Court					64,33 1,02,42 3,56,36	
Other schemes each costing Rs.one crore and less						1,73,35	
Total-800			·· ··			47,00,35	
Total- 01	2,00,00				2,00,00	5,98,87 49,23,47	
02 - Social Welfare –							
101 -Welfare of handicapped- School for blind, deaf and mutes						1,00 13,05	
Total-101						1,00 13,05	

STATEMENT NO.13-contd. Expenditure during the

Nature of expenditure	Non-Plan		Expenditure during to Centrally Sponsored Schemes (Rupe		Total	Expenditure to end of 2007-08
EXPENDITURE HEADS(CAPITAL	ACCOUNT)	-	("1"			
B - CAPITAL ACCOUNT OF SOC	CIAL SERVI	ICES-contd	l.			
(g) Capital Account of Social Welfa	re and Nutr	rition –conc	eld.			
4235 -Capital Outlay on Social Securi	ty and Welfa	re –concld.				
02 - Social Welfare –concld.						
102 -Child Welfare-						
Construction of CDPO Office-cur Godown	n					6,50,79
Construction of building for	••	•			••	0,50,75
Anganwadi centres	••	5,69,79			5,69,79	24,59,19
Other works/schemes	••			••		-3,010
						1,35,61,74
Total-102		5,69,79			5,69,79	31,06,97 1,35,61,74
106 -Correctional Services-						1,55,01,74
Other works/schemes		2,00	75,00		77,00	1,47,25
						83,15
190 -Investments in Public Sector a	nd other Un	dertaking-				
Other Investments- M.P. Mahila						51.00
Financial Corporation	••	•		••	••	51,00
789 -Special component plan for scheduled castes-						
Implementation of Juvenile						
Justice Act-Establishment of						
Girls Youth Home			. 25,00		25,00	43,00
Construction of building for			,		,	,
Anganwadi centres		3,23,84			3,23,84	6,23,84
Other works/schemes					••	87,04
		·		••		35,66
796 -Tribal area sub plan-						,
Construction of building for		2 77 00	.		2 77 90	4 77 00
Anganwadi centres Other works/schemes	••	3,77,80		••	3,77,80	4,77,80
Other works/schemes			. 25,00	••	25,00	1,14,15 4,34,36
800 -Other expenditure-						4,54,50
Investment in M.P. Mahila Financ	cial					
Corporation	••					1,36,00
Building construction for Director	rate of	2 00 00			2 00 00	2 00 00
Women and Child development Other works/schemes	••	2,00,00		••	2,00,00	2,00,00 1,59,64
Other works/schemes	••			••	••	6,04,46
Total - 02		14,73,43	3 1,25,00		15,98,43	50,96,69
						1,47,83,42
60 - Other Social Security and Welfa	are Program	ımes -				
800 -Other expenditure -						24 27 15
Social Security and Welfare Other works/schemes	14,80	•			14,80	34,37,15 29,80
Other works/ selicines	17,00	•	• • •		14,00	41,31
Total - 60	14,80				14,80	29,80
Total - 4235	2 14 00	147242	1 25 00		18,13,23	34,78,46
10141 - 4233	2,14,80	14,73,43	3 1,25,00		10,13,23	57,25,36 2,31,85,35
Total (g) Capital Account of	2,14,80	14,73,43	3 1,25,00	••	18,13,23	57,25,36
Social Welfare and Nutrition		, , -	, ,		, ,	2,31,85,35

Figures in bold font represent balances of composite State of M.P. yet to be allocated between M.P. and Chhattisgarh as per M.P. Re-organisation Act, 2000.

(x) Minus balance is due to receipts and recoveries on Capital Account.

Nature of expenditure	Non-Plan		spenditure during ntrally Sponsored Schemes (Rupo		Total	Expenditure to end of 2007-08
EXPENDITURE HEADS(CAPITA	AL ACCOUNT))-				
B - CAPITAL ACCOUNT OF S (h) Capital Account of other Soci 4250 -Capital Outlay on other Soci	al Services –	ICES-concld				
191 - Labour Co-operation - Investment in Forest and other Co-operative Societies Other schemes each costing	labour					2,77
Rs.one crore and less						1
Total - 191	••	••	••	••	••	2,78
203 – Employment- Other works/schemes						76,66 10,89,97
789 -Special component plan for scheduled castes- Labour- Construction of building for In	dustrial	2 20 92			2 20 02	2 20 92
Training Institute, Jhabua 796 -Tribal area sub plan -		3,20,82			3,20,82	3,20,82
Investment in labour Co-opera Construction of building of Industrial Training Institute, Jh		5 40 29			5 40 29	7.40.84
Other works/schemes	iadua	5,49,28	••	••	5,49,28	7,49,84 50,00
						1,85,06
800 -Other expenditure- Other works/schemes						15,00
Total - 4250		8,70,10			8,70,10	1,18,90 12,12,32 13,98,30
Total (h) Capital Account of other Social Services		8,70,10			8,70,10	12,12,32 13,98,30
TOTAL -B- CAPITAL ACCOUNT OF SOCIAL SERVICE		4,62,38,68	6,01,05,68	72,06,00	11,40,95,49	44,99,50,52 18,64,15,86
C - CAPITAL ACCOUNT OF ECONOMIC SERVICES –						
(a) Capital Account of Agricultu and Allied Activities –	ire					
4401 -Capital Outlay on Crop Hush	oandry -					
001-Direction and Administratio	n-					
Other works/schemes						91,56
101 -Farming Co-operatives - Investment in Farming Co-operative Societies						20,86
Other schemes each costing Rs.one crore and less	••					5,12
Total - 101	••	••			••	25,98
10141 - 101	••	••	••	••	••	23,90

Nature of expenditure	Non-Plan	Plan	Expenditure during the Centrally Sponsored Schemes (Rupee	Total	Expenditure to end of 2007-08
EXPENDITURE HEADS(CAPITA	AL ACCOUNT)-				
C - CAPITAL ACCOUNT OF E	CONOMIC SER	VICES	S –contd.		
(a) Capital Account of Agricultu	re and Allied Ac	tivities	-contd.		
4401 -Capital Outlay on Crop Husb	andry -contd.				
103 - Seeds - Other Miscellaneous Schemes Cotton Extension Schemes -	_				
Gross expenditure				 	11,11,50
Deduct -Receipts and recoverie on Capital Account Net expenditure	es 			 	-5,19,40 5,92,10
Schemes for purchase and distribution of General Seeds - Gross expenditure					59,96,19
Deduct -Receipts and recoverie on Capital Account				 	-13,42 [@] - 70,43,71 [@]
Net expenditure			 @	 	-13,42 -10,47,52
Seeds Multiplication and Distribution		-9,		 -9,22	5,68,09 8,62,54
Investment in Madhya Pradesh Agro Industries Development					
Corporation Investment in Madhya Pradesh				 	90,00
State Seed and Farm Corporati				 	7,33,87
Arrangement of wheat seed in scarcity districts				 	96,98
Other works each costing Rs.one crore and less				 	13,12
Total - 103		-9,		 -9,22	6,44,67 12,51,09
104 -Agricultural Farms -					
Other works each costing Rs.one crore and less					52,83 3,63,23

Figures in bold font represent balances of composite State of M.P. yet to be allocated between M.P. and Chhattisgarh as per M.P. Re-organisation Act, 2000.

Minus expenditure is due to receipts and recoveries on Capital Account.

Nature of expenditure

Non-Plan

Non-Plan

Plan

Expenditure during the year

Centrally Sponsored

Schemes

Schemes

(Rupees in thousand)

Expenditure

Expenditure

to end of

Schemes

(Rupees in thousand)

EXPENDITURE HEADS(CAPITAL ACCOUNT)-

C - CAPITAL ACCOUNT OF ECONOMIC SERVICES-contd.

(a) Capital Account of Agriculture and Allied Activities-contd.

4401 -Capital Outlay on Crop Husbandry-contd.

105 -Manures and Fertilisers -					
Purchase and distribution of Fertiliser	·s -				
Gross expenditure	••			 	1,06,03,22
Deduct - Receipts/recoveries				 	-1,02,12,69
Net expenditure				 	3,90,53
Manures and Fertilisers		••	••	 	6,73
Other works each costing Rs.one crore and less				 	2,37
Total - 105			••	 	3,99,63
107 -Plant Protection-					
Other works/schemes				 	2,57,44
113 -Agricultural Engineering -					
Investment in Madhya Pradesh Agro-Industries Development					
Corporation				 ••	1,32,10
Other works each costing Rs.one crore and less				 	13,46 1,58
Total – 113				 ••	13,46
					1,33,68
119 -Horticulture and Vegetable Crops	-				
Development of horticulture and sugarcane				 	16,08 3,48,44
Schemes for development of vegetable production				 	9,64
Investment in Banana and Fruit Development Corporation, Madras				 	1,00
Work related to Information Technology				 	22,83
Other works each costing				 	85,57
Rs.one crore and less					62,08
Total - 119			••	 	1,24,48
					4,21,16

Figures in bold font represent balances of composite State of M.P. yet to be allocated between M.P. and Chhattisgarh as per M.P. Re-organisation Act, 2000.

Nature of expenditure	Non-Plan	Plan	Centrally			Total	Expenditure to end of 2007-08
EXPENDITURE HEADS(CAP)	TAL ACCOUNT)-						
C - CAPITAL ACCOUNT OF	F ECONOMIC SE	RVICE	S-contd.				
(a) Capital Account of Agricu	lture and Allied Ac	ctivities.	-contd.				
4401 -Capital Outlay on Crop H	usbandry-concld.						
190 -Investments in Public Sector and other Undertakings -	or						
Investment in Share Capital Agriculture Development C							14,28
Investment in share capital of M.P. State Agro-Industric	es						10,00
Total - 190			••	••	••	••	24,28
794 -Special central assistance for Tribal sub plan-	•						
Other works/schemes							40,25
796 -Tribal area sub plan –							
Investment in Madhya Prad Agro-Industries Corporation							2,00
Investment in Madhya Prad Farms Development Corpor							40,23
Other works each costing Rs.one crore and less							4,33,11
Total - 796			••		••	••	4,75,34
800 - Other expenditure- Other works/schemes							2,39,97
Total - 4401		-9	,22			-9,22	9,27,00
4402 -Capital Outlay on Soil and Water Conservation -	1						36,32,05
102 -Soil Conservation- Other works/schemes							6,38 32,49,97
203 -Land Reclamation and Do	-						
Investment in Madhya Prad Land Development Corpora	esh tion						2,08,33
Other works each costing Rs.one crore and less							10,55

Nature of expenditure	Non-Plan	Plan	Expenditure Centrally Sp Scheme	onsored es	ne year Central Plan Schemes es in thousand)	Total	Expenditure to end of 2007-08
EXPENDITURE HEADS(CAPITAL	ACCOUNT)-	-					
C - CAPITAL ACCOUNT OF ECO	ONOMIC SE	RVICES	-contd.				
(a) Capital Account of Agriculture	and Allied A	ctivities-	contd.				
4402 -Capital Outlay on Soil and Wa	ter Conservati	ion –conc	ld.				
789 Special component plan for scheduled castes-							
Macro Minor Irrigation Schemes Other works/schemes		3,00,4	41 			3,00,41	14,00,92 8,09,46
796 -Tribal area sub plan- Minor Irrigation/Micro Minor Irrigation Schemes Other works/schemes	 	2,20,0	63 		 	2,20,63	2,22,12 15,03,84 11,88,93 30,62,64
800 -Other expenditure- Micro Minor Irrigation Schemes Other works/schemes		8,10,2	24			8,10,24 	34,68,45 18,20,70 52,79,08
Total - 4402		13,31,2	28			13,31,28	1,04,07,01 1,18,24,36
4403 -Capital Outlay on Animal Husb	andry -						
101 -Veterinary Services and Anima							
Expenditure on production of vac Prevention of Cattle diseases		0.00.0	20			8,00,00	9 00 00
Other works/schemes		8,00,0				6,00,00	8,00,00 2,07,45 4,36,10
102 -Cattle and Buffalo Developmer Investment in Madhya Pradesh R Pashudhan evam Kukkut Vikas N	ajya						15,45
Construction of Buffalo Development Centre							7,78
Other schemes							99,56
Total - 102				••	••	••	1,22,79
103 -Poultry Development - Investment in Madhya Pradesh Rajya Pashudhan evam Kukkut Vikas Nigam							29,22
Other schemes each costing Rs. one crore and less							40,27 65,38

Figures in bold font represent balances of composite State of M.P. yet to be allocated between M.P. and Chhattisgarh as per M.P. Re-organisation Act, 2000.

STATEMENT NO.13-contd. Expenditure during the year

	S	TATEMI					
Nature of expenditure	Non-Plan	Plan			Central Plan Schemes	Total	Expenditure to end of 2007-08
EXPENDITURE HEADS(CAPITA	I ACCOUNT)			(Rupees	in thousand)		
C - CAPITAL ACCOUNT OF E	<i>'</i>		-contd.				
(a) Capital Account of Agricultur							
4403-Capital Outlay on Animal Hus			onu.				
104 -Sheep and Wool Developmen Other works/schemes	nt- 						10,39
105 -Piggery Development- Other works/schemes							48
190 -Investments in Public Sector and Other Undertakings- Other Investments				`			50,00
796 -Tribal area sub plan - Investment in Madhya Pradesh Rajya Pashudhan evam Kukkut Vikas Nigam							46,00 44,90
Other schemes each costing Rs. one crore and less		33,2	2.6			33,26	33,26
Total - 796		33,2	26			33,26	2,14,06 33,26 2,58,96
800 - Other expenditure- Other works/schemes		14,7	' 5			14,75	14,75 11
Total - 4403		8,48,0)1			8,48,01	11,45,73 9,69,43
4404 -Capital Outlay on Dairy Development Projects Other schemes each costing Rs. one crore and less	•						1,33,64
190 -Investments in Public Sector at	 nd other Undert	takings -	••	••		••	1,50,01
Investment in Madhya Pradesh Development Corporation		Č					3,31,20
Investment in Milk Producing Co-operative Societies	··					··	4,94
Investment in the Gwalior Dairy Ltd. Gwalior							9
Total - 190			••				9 3,36,14
796 -Tribal area sub plan-							
Other works/schemes	••		••				1,08,26
800 -Other expenditure -							
Construction of Dairy Estate							44,31
Milk supply schemes	••		••	••	••		1,26,38
Total - 800			••				1,70,69
Total - 4404			••				7 ,48,73

	3	IAIEMIE	N1 NO.13-conta.			
Nature of expenditure N	on-Plan			•	Total	Expenditure to end o 2007-03
EXPENDITURE HEADS(CAPITAL ACCOUNT OF ECO			contd.			
(a) Capital Account of Agriculture a						
4405 -Capital Outlay on Fisheries -						
101 -Inland Fisheries - Investment in Madhya Pradesh Sta						56.60
Matsya Mahasangh (Co-operative) Fish Seed Production		16,30			16,30	56,68 5,06,3
Other schemes each costing	••	15,00			15,00	57,39
Rs. one crore and less		13,00		••	13,00	57,3 52,1
Total - 101		31,30			31,30	6,20,3 52,1
109 -Extension and Training- Other works/schemes						10,0
190 -Investments in Public Sector and of Investment in Madhya Pradesh Sta Matsya Mahasangh (Co-operative)	ate	takings -				16,2 51,3
91-Fishermen's Co-operatives – Investment in Fisheries	Lu	••				
Co-operative Federation 789-Special component plan for scheduled castes-			·			8
Development work in Fish Seed Farm						30,0
Other works/schemes		30,37		••	30,37	89,0
796-Tribal area sub plan- Other works/schemes						37,3 67, 9
300 -Other expenditure- Other works/schemes						15,6
Total - 4405		61,67			61,67	8,38,1 1,52,7
4406 -Capital Outlay on Forestry and V 01 - Forestry -	Vild Life -					
070 -Communication and Buildings -	_					
Construction of Building for Forest Research Institute, Jabalpur						17,45,3
Roads and Buildings Construction	Work	4,59,68			4,59,68	12,83,5
Establishment of Forest Improvem Check Posts	ent					4,01,1
Other schemes each costing Rs. one crore and less						2,32,0 65,33,2
Total - 070		4,59,68			4,59,68	36,62,1 65,33,2

Expenditure during the year Expenditure Nature of expenditure Non-Plan Plan Centrally Sponsored Central Plan Total to end of Schemes 2007-08 Schemes (Rupees in thousand) EXPENDITURE HEADS(CAPITAL ACCOUNT)-C - CAPITAL ACCOUNT OF ECONOMIC SERVICES-contd. (a) Capital Account of Agriculture and Allied Activities-contd. 4406 -Capital Outlay on Forestry and Wild Life -concld. 01 - Forestry -concld. 101 -Forest Conservation, Development and Regeneration -2,49,10 Grant for Forest Protection 2,49,10 7,15,39 Organisation, improvement and expansion of Forest 11,47 Investment in Forest 80,00 **Development Corporation** 2,49,10 2,49,10 Total - 101 7,15,39 91,47 102 -Social and Farm Forestry-Decentralisation of Nursery-Major construction work 3,97,44 Total - 102 3,97,44 105- Forest Produce-Expenditure from Omkareshwar Fund 4,68,53 4,68,53 4,68,53 190 -Investments in Public Sector and other Undertakings -Investment in share capital of Van Vikas Nigam 5,71,77 Investment in share capital of Madhya Pradesh Rajya Vanopaj Vyapar evam Vipanan Sangh 31,98,31 Total - 190 37,70,08 796 -Tribal area sub plan-**Investment in Forest Development** Corporation 4,08,11 Investment in Madhya Pradesh Rajya Vanopaj Evam Vyapar Sangh Mariyadit 3,72,00 Construction of Roads and Buildings 13,14,28 Total - 796 20,94,39 800 -Other expenditure-Construction of Rural Forest Godowns 31,12,00 Purchase of Motor Vehicles 3,75,45 Total - 800 34,87,45 .. Total - 01 11,77,31 11,77,31 48,46,10 1,63,74,03 Total - 4406 11,77,31 11,77,31 48,46,10 1,63,74,03

Nature of expenditure	Non-Plan	Plan	Expenditure d Centrally Spor Schemes	nsored		Total	Expenditure to end of 2007-08
EXPENDITURE HEADS(CAPITA	L ACCOUNT)	-		\ 1	,		
 C - CAPITAL ACCOUNT OF Ed (a) Capital Account of Agricultur 4408 -Capital Outlay on Food, Stor 01 - Food - 101 -Procurement and Supply -(G Investment in M.P. State Comm 	re and Allied A rage and Wareho rain Supply Sch	ctivities ousing -					
Trading Corporation Limited, E			··				50,00(x)
Other expenditure relating to Grain Supply Schemes (Gross) Deduct-Receipt and recovery							3,18,69,47
on Capital Account Other expenditure relating to							-3,20,17,27
Grain Supply Schemes (net) Total - 101						••	-1,47,80 50,00
	••		••	••	••		-1,47,80
103 -Food processing - Investment in Dewas Biscuits and Food Products Limited, De	was						1,50
195 -Investment in Co-operative s National Co-operative Develop Corporation							1,10,67
800Other expenditure- Construction of Buildings for 7 constituted District Forum	Newly						1,61,04
Development of infrastructure state Consumer Commission and Forums	for 						70,89
Total - 01					••		2,83,43 - 37,13
02 - Storage and Warehousing -							-57,15
101 -Rural Godown programmes Construction of Rural Godowns							1,31,00
190 -Investments in Public Sector Investment in M.P.State Civil Supply Corporation	and other Und	lertaking	gs -				7,97,44(x)
Investment in Warehousing and Marketing Co-operative Institut							17,93,90 68,81,83 (x)
Deduct-Receipts and recoveries on Capital Account				••			-36,19,36 - 24,42,44
Investment in share capital of M.P. Logistic Corporation							1,00,00
Other Investments							21,19,25 3,01,00
Purchase of food grains	6,77,28					6,77,28	25,54,85
Grant-in-aid to Grid Godown	••			••		••	1,50,88
Other schemes each costing Rs. one crore and less	••			••		••	14,69 -44,48
Total - 190	6,77,28					6,77,28	39,11,65 46,95,91

Figures in bold font represent balances of composite State of M.P. yet to be allocated between M.P. and Chhattisgarh as per M.P. Re-organisation Act, 2000. See footnote (B)(iii) on page 319.

Nature of expenditure	Non-Plan	Plan				Total	Expenditure to end of 2007-08
EXPENDITURE HEADS(CAPITA	AL ACCOUNT)-	-					
C - CAPITAL ACCOUNT OF E (a) Capital Account of Agricultu 4408 -Capital Outlay on Food, Stor 02 - Storage and Warehousing - o 195 -Investment in Co-operatives	re and Allied A rage and Wareho concld.	ctivities-	-contd.				
Warehousing and Marketing Co-operatives							3,22,46 19,76,17
796 -Tribal area sub plan-							
Investment in Warehousing an Marketing Co-operatives							4,57,14
Investment in Madhya Pradesl Warehousing Corporation, Ind	n State lore						24,40
Total - 796				•••		••	4,81,54
800 -Other expenditure- Other Works/Schemes							6,94,92
Total - 02	6,77,28		••	••	••	6,77,28	42,34,11
10ta1 - 02	0,77,20					0,77,20	79,79,54
Total - 4408	6,77,28					6,77,28	45,17,54(x) 79,42,41 (x)
4415 -Capital Outlay on Agricultur Research and Education - 01 - Crop Husbandry - 004 -Research -	ral						
Other works each costing Rs.one crore and less							38,96
277 -Education - Construction of Agriculture Coat Jabalpur and single storied l	ollege nostel						48,98
Other works each costing Rs. one crore and less							1,17,96
Total - 277	••		••	••	••	••	48,98
1041 211	••		••	••	••	••	1,17,96
Total - 01							48,98 1,56,92
03 - Animal Husbandry -							
004 –Research-							
Other Works/Schemes							34,52
277 –Education- Other Works/Schemes							1
Total - 03	••		••	••	••	••	34,53
Total - 4415	·				·		48,98

Figures in bold font represent balances of composite State of M.P. yet to be allocated between M.P. and Chhattisgarh as per M.P. Re-organisation Act, 2000. See footnote (B)(iii) on page 319.

Nature of expenditure	Non-Plan	Plan	Expenditure d Centrally Spor Schemes	nsored		Total	Expenditure to end of 2007-08
EXPENDITURE HEADS(CAP	ITAL ACCOUNT)-						
C - CAPITAL ACCOUNT OF	F ECONOMIC SER	VICES	s-contd.				
(a) Capital Account of Agricu	lture and Allied Act	ivities-	contd.				
4425 -Capital Outlay on Co-ope	ration -						
107 -Investments in Credit Co	operatives -						
Investments in Credit Co-op Banks and other Credit Co-	perative operative Institutions						8,92,07 1,14,26,28
Margin money assistance to Co-operative Societies-Inve							4,50
Financial assistance to Integ Development, Khargone-In							1,46,75
Financial assistance to Integ Development, Guna-Investi	grated Co-operative nent						63,00
Financial assistance to Integ Development, Jabalpur-Invo	grated Co-operative estment						2,10,00
Financial assistance to Integ Development, Ratlam-Invest							4,31,63
Financial assistance to Integ Development, Rajgarh-Inve							6,71,22
Financial assistance to Integ Development, Bhind-Invest							3,96,01
. Financial assistance to Integ Development, Chhindwara-				••			2,42,60
Investment in share Capital Co-operative Central Banks							10,20,61
Investment in share capital							17,98,55
Investment in the share cap Primary Land Development	Bank						1,32,12(a)
Primary Agriculture Credit Service-Large Scale Investr Share capital of Multipurpo	nent in						
Co-operative Societies					••	••	15,54,02
Integrated Co-operative De Project(12 Districts)-Investi	ment 2,48,53	20,50,	39			22,98,92	33,70,35
Other schemes each costing Rs.one crore and less							39 3,33
Total - 107	2,48,53	20,50,	39			22,98,92	1,09,29,32(a) 1,14,34,11
108 -Investments in other Coo	peratives -						
Investment in Processing Co-operative Societies							58,54,96
Investment in Co-operative Sugar Mills							1,53,33 32,87,63

Figures in bold font represent balances of composite State of M.P. yet to be allocated between M.P. and Chhattisgarh as per M.P. Re-organisation Act, 2000.

(a) Proforma decreased by Rs. 11,06,85 thousand due to retirement of capital/disinvestment by the Co-operative banks.

Nature of expenditure Non-Pl	an P	Plan	Expenditure during Centrally Sponsored Schemes (Rup	d Cent Scl		Total	Expenditure to end of 2007-08
EXPENDITURE HEADS(CAPITAL ACCO	UNT)-						
C - CAPITAL ACCOUNT OF ECONOM	IIC SERVI	CES	-contd.				
(a) Capital Account of Agriculture and A	llied Activi	ities-	contd.				
4425 -Capital Outlay on Co-operation -conto	d.						
108 -Investments in other Co-operatives –	concld.						
Investment in Co-operative Spinning Mills							9,22,41
Investment in Primary and wholesales Consumer Co-operative stores							50,24 13,98,78
Investment in scheme of revival of M.P. Tilhan Utpadak Sangh, Ltd. Bhopal	State Sahka	ari					32,59,41
Investment in Other Co-operative Societies and Institutions							2,60 16,19,53
Jawahar Lal Nehru Sahkari Agriculture Society Ltd., Distt. Khargone-Investmer							17,68,06
Share Capital assistance to Consumer Federation-Investment							35,65 10,00
Financial assistance to integrated Co-operative Development Project-Inve	 stment						3,24,30 - 3,24,30
Investment in the Share Capital of Malwa Co-operative Sugar Factory, Barlai Distt. Indore							70,92 40,12
Investment in the Share Capital of Kailaras Sugar Co-operative Factory		15,0				15,00	45,00
Other Investment		10,0					10,00
Distribution of Consumers							5,73,27
material-Investment					••		50,00
Suvidha Self Service Centre -Investmen	t				••		24,00
Share Capital to Consumer Union-Investment Other schemes each costing							24,00
Rs. one crore and less							6,19
Total - 108		15,0				15,00	25,58,10 1,66,48,00
200 -Other Investments -							
Other investments each costing Rs. one crore and less							-54,64
789 -Special component plan for scheduled castes-							
Investment in the Share Capital of LAMPS							6,03,62
Other investments					••		4,54,55 84,00
Total-789							10,58,17 84,00

Figures in bold font represent balances of composite State of M.P. yet to be allocated between M.P. and Chhattisgarh as per M.P. Re-organisation Act, 2000.

Expenditure during the year Expenditure Nature of expenditure Non-Plan Plan Centrally Sponsored Central Plan Total to end of 2007-08 Schemes Schemes (Rupees in thousand) EXPENDITURE HEADS(CAPITAL ACCOUNT)-C - CAPITAL ACCOUNT OF ECONOMIC SERVICES-contd. (a) Capital Account of Agriculture and Allied Activities-contd. 4425 -Capital Outlay on Co-operation -concld. 794 -Special central assistance for Tribal sub plan -Investment in Multipurpose Co-operative Societies 1,00,00 796 -Tribal area sub plan -72,93 Investments in Credit Co-operatives 40,82,29 Investments in Processing Co-operatives .. 93,09 Investments in Consumer Co-operatives .. 34,60 Investment in share Capital of Tribal Service Co-operative Societies 5,00 Investment in share capital of Multipurpose Primary/Agro Service 2,48,50 Co-operative Societies Other Investments 59,34 8,34,36 Total - 796 3.85.77 50,44,34 Total - 4425 2,48,53 23,13,92 1,49,31,36(a) 20,65,39 3,32,55,81 4435 – Capital Outlay on Other Agricultural Programmes -01 - Marketing and Quality Control -190 -Investments in Public Sector and other Undertakings -Investment in Madhya Pradesh State Warehousing Corporation, Indore 2,25,14 Investment in Agro-Industries Corporation. 48,38 Total – 190 2,73,52 60 - Others -Grow More Food Schemes (Bhopal and Madhya Bharat Regions) 1,83,38 State Machine Tractor Section 4,51,03 Total – 60 1,83,38 4,51,03

Figures in bold font represent balances of composite State of M.P. yet to be allocated between M.P. and Chhattisgarh as per M.P. Re-organisation Act, 2000.

⁽a) See footnote (a) on page 168.

Nature of expenditure	Non-Plan	Plan	Centrally		Total	Expenditure to end of 2007-08
EXPENDITURE HEADS(CAPITAL	L ACCOUNT)-					
C - CAPITAL ACCOUNT OF EC (a) Capital Account of Agricultur						
4435 -Capital Outlay on Other Agric	ultural Progran	nmes –co	ncld.			
796 -Tribal area sub plan –						
State Machine Tractor Section				 ••		1,11,00
Other schemes each costing Rs.one crore and less				 		6,04
Total - 796				 		1,17,04
Total - 4435				 		1,83,38 8,41,59
Total-(a)-Capital Account of Agriculture and Allied Activities	9,25,81	54,74,	44	 	64,00,25	3,78,45,32 ^(a) 7,59,32,64
(b) Capital Account of Rural Devo	elopment -					
4515 -Capital Outlay on other Rural Development Programmes -	-					
101 -Panchayati Raj –						
Formation of Directorate of Panchayati Raj Widening and deepening of Pon	 ds	1,50,	00	 	1,50,00	1,50,00 20,82,80
Investment in Panchayati Raj Finance Corporation				 		28,00
Establishment of National Panch Raj Training Institute	nayatı 	1,50,	00	 	1,50,00	1,50,00
102 -Community Development - Community Development				 		67 2,92,57
Community Development Project	ct (Gross)			 		2,11,75
Deduct - Receipts and Recoverie on Capital Account	es			 		-55,82
Net expenditure				 		1,55,93
Other works each costing Rs. one crore and less				 		18,79 24,01
Total - 102				 		19,46 4,72,51
103- Rural Development -				 		
Madhya Pradesh Local Area Development Scheme				 		32,44,35

Figures in bold font represent balances of composite State of M.P. yet to be allocated between M.P. and Chhattisgarh as per M.P. Re-organisation Act, 2000.

See footnote (a)on page 168 and (B)(iii) on page 319.

⁽a)

STATEMENT NO.13-contd. Expenditure during the year

		STATEM	ENT NO.13-contd.	•		
Nature of expenditure	Non-Plan	Plan	Expenditure during Centrally Sponsore Schemes	Total	Expenditure to end of 2007-08	
				Schemes pees in thousand)		
EXPENDITURE HEADS(CAPIT	AL ACCOUNT	Γ)-				
C - CAPITAL ACCOUNT OF			-contd.			
(b) Capital Account of Rural D						
4515 -Capital Outlay on other Dev	velopment Prog	grammes –co	oneld.			
789-Special component plan for scheduled castes-						
Bundelkhand Development A	uthority	60,0	00		60,00	60,00
Madhya Pradesh Legislature	•	00,0		••	00,00	00,00
Area Development Schemes						13,38,77
Jan Bhagidari Yojana		15.00 (19,69,94
Construction of Rural Roads M.P. Assembly Constituency	••	15,00,0		••	15,00,00	15,00,00
Development Scheme		26,24,2			26,24,23	86,63,11
State Rural Road connectivity		4,75,0		••	4,75,00	4,75,00
D.P.I.P Scheme		14,09,1			14,09,10	88,09,10
Public Participation Scheme Other works/schemes		8,89,0			8,89,02	8,89,02
Other works/schemes						35,43,41 21,43,71
Total-789		69,57,3			69,57,35	2,72,48,35 21,43,71
796 -Tribal area sub plan-						
State Rural Road Connectivit	у	5,75,0	00		5,75,00	5,75,00
Madhya Pradesh Legislature	Election					
Area Development Schemes Jan Bhagidari Yojana						16,40,09 51,84,74
M.P. Assembly Constituency					••	31,04,74
Development Scheme		32,09,5			32,09,59	1,05,81,68
D.P.I.P Scheme		17,47,9			17,47,90	86,45,90
Public Participation Scheme Construction of Rural Roads		24,82,3 20,00,0	 00		24,82,31 20,00,00	24,82,31 20,00,00
Other works/schemes		20,00,0			20,00,00	46,48,69
T. + 1.706		1.00.14.6	20		1.00.14.00	1,77,71,04
Total-796	••	1,00,14,8		••	1,00,14,80	3,57,58,41 1,77,71,04
800 - Other expenditure-						
Bundelkhand Development A	authority	1,29,0	00		1,29,00	1,29,00
Government contribution in	1 1.1					
District schemes implemented public participation	d with	34,70,5	53		34,70,53	1,35,20,94
State Rural Road connectivity		14,50,0			14,50,00	14,50,00
Grant to M.P. Rural Road	••	1 .,0 0,0		••	1,,20,00	1 1,0 0,0 0
Development Authority			74,02,60		74,02,60	2,90,13,10
M.P. Assembly Constituency		1 10 70	12		1 10 70 12	4 (2 10 04
Development Schemes D.P.I.P. Schemes		1,19,79,1 53,06,1			1,19,79,12 53,06,16	4,63,19,04 3,11,55,86
Other works/schemes		22,00,1				3,10,80,43
T-4-1 000		2 22 24 (74.02.60		2.07.27.41	4,77,35,54
Total-800		2,23,34,8		••	2,97,37,41	15,26,68,37 4,77,35,54
Total - 4515		3,96,06,9			4,70,09,56	21,80,77,39 7,13,95,15
Total-(b)-Capital Account of Rural Development		3,96,06,9	74,02,60		4,70,09,56	21,80,77,39 7,13,95,15

Nature of expenditure

Non-Plan

Plan

Expenditure during the year

Centrally Sponsored

Schemes

Schemes

(Rupees in thousand)

EXPENDITURE HEADS(CAPITAL ACCOUNT)-

C - CAPITAL ACCOUNT OF ECONOMIC SERVICES-contd.

(d) Capital Account of Irrigation and Flood Control-

1 –					
	4,97	2,21,99		2,26,96	1,92,47,96
	-14,55,63			-14,55,63(x)	-5,91,97
					11,21
	42,26,92			42,26,92	8,49,81,78
	27,71,29			27,71,29	8,44,01,02
	7,60,49			7,60,49	14,91,92
	14,01,89			14,01,89	38,65,01
	2,33			2,33	1,06,49
	1,56,00,57			1,56,00,57	5,59,67,98
	1,77,65,28			1,77,65,28	6,14,31,40
					5,67,24
					29,76,26
					1,33,53,03
	1,39,61			1,39,61	2,82,63,33
	7,54,56			7,54,56	15,56,70
	2,36			2,36	3,40
	18,25,43	••		18,25,43	9,78,48,47
	25,82,35			25,82,35	9,94,08,57
	3,29,74			3,29,74	6,40,58
••	42,97,31		••	42,97,31	2,46,83,16
••	46,27,05		••	46,27,05	2,53,23,74
		4,97 14,55,63 42,26,92 27,71,29 14,01,89 2,33 1,56,00,57 1,77,65,28	4,97 2,21,99 14,55,63 42,26,92 27,71,29 7,60,49 14,01,89 2,33 1,56,00,57 1,77,65,28	4,97 2,21,99 14,55,63 42,26,92 27,71,29 14,01,89 2,33 1,56,00,57 1,77,65,28	4,97 2,21,99 2,26,96 14,55,63

 $_{(x)}$ Minus expenditure is due to more receipts and recoveries on Capital Account.

Nature of expenditure	Non-Plan		Expenditure during th Centrally Sponsored Schemes (Rupee	•	Total	Expenditure to end of 2007-08
EXPENDITURE HEADS(CAPITA	L ACCOUNT))-				
C - CAPITAL ACCOUNT OF E	CONOMIC SI	ERVICES-	-contd.			
(d) Capital Account of Irrigation	and Flood Co	ontrol-cont	d.			
4700 -Capital Outlay on Major Irrig	gation –contd.					
24- Bawan Thadi Project-						
001- Direction and Administration		2,98,3			2,98,37	5,49,52
052- Machinery and Equipment		4			49	49
799-Suspense		8,0			8,00	18,39
800-Other expenditure		27,81,3	9		27,81,39	2,25,25,62
Total- 24		30,88,2			30,88,25	2,30,94,02
25- Sindh Project-I Step-						
800- Other expenditure		2,80,6	i8		2,80,68	81,66,40
26- Sindh Project-II Step-	••	2,00,0		••	2,00,00	01,00,10
001- Direction and Administration		8,42,4	15		8,42,45	16,08,24
799-Suspense		5,0		••	5,00	25,21
800-Other expenditure	••	1,01,25,7		••	1,01,25,76	7,32,50,27
Total-26						
		1,09,73,2		••	1,09,73,21	7,48,83,72
33- Chambal Irrigation Scheme-	•		_			
800- Other expenditure		3,49,3			3,49,39	4,71,10
41- Bargi Nahar Diversion Project	ct-					
001- Direction and Administration		1,38,6			1,38,64	2,37,72
052- Machinery and Equipment	••	7			70	70
789- Special component plan for						
scheduled castes		20,5			20,59	20,19,59
799-Suspense	••	13,4			13,47	13,51
800- Other expenditure		2,02,88,6		••	2,02,88,62	7,76,12,98
Total-41	••	2,04,62,0			2,04,62,02	7,98,84,50
43- Indra Sagar Project Unit I&I	II-					
001- Direction and Administration		14,50,8			14,50,80	27,81,40
789- Special component plan for						
scheduled castes	••	2,00,0			2,00,00	11,97,88
800- Other expenditure		1,36,13,7			1,36,13,76	12,82,87,19
Total-43		1,52,64,5			1,52,64,56	13,22,66,47

EXPENDITURE HEADS(CAPITAL ACCOUNT) C - CAPITAL ACCOUNT OF ECONOMIC SERVICES-contd. (d) Capital Account of Irrigation and Flood Control- contd.	Nature of expenditure	Non-Plan		Expenditure during the Centrally Sponsored Schemes (Ruper	Total	Expenditure to end of 2007-08
(d) Capital Account of Irrigation and Flood Control. 4700 - Capital Outlay on Major Irrigation –contd. 480 - Outher expenditure 1,35,35,45 1,35,35,45 4,48,45,73 49 - Hydro-Metrological Network- 101- Direction and Administration 1,98,43 3,71,10 800 - Other expenditure 65,79 65,79 9,89,86 Total-49 2,64,22 2,64,22 13,60,96 51- Rani Awanti Bai Sagar Project Unit L&II- 800 - Other expenditure 51,93,74 11,65,343 31,55,17 800 - Other expenditure 51,93,74 51,93,74 11,45,03,07 11,45,03,07 75- Rani Awanti Bai Sagar Project Unit L&II- 800 - Other expenditure 51,93,74 11,45,03,07 <td>EXPENDITURE HEADS(CAPITA</td> <td>L ACCOUNT)</td> <td>-</td> <td></td> <td></td> <td></td>	EXPENDITURE HEADS(CAPITA	L ACCOUNT)	-			
4700 - Capital Outlay on Major Irrigation - contd. 45- Omkareshwar Project- 796-Tribal area Sub Plan 1,35,35,45 1,35,35,45 4,48,45,73 49- Hydro-Metrological Network- 001- Direction and Administration 1,98,43 3,71,10 800- Other expenditure 65,79 65,79 65,79 Total-49 2,64,22 2,64,22 13,60,96 101- Direction and Administration 16,35,43 11,45,03,07 101- Direction and Administration 16,35,43 11,45,03,07 101- Direction and Administration 16,35,43 11,45,03,07 101- Direction and Administration 5,87 5,96 5,96 800- Other expenditure 51,93,74 11,45,03,07 101- Direction and Administration 5,87 5,96 5,96 800- Other expenditure 5,96 5,96 5,96 800- Other expenditure 5,96 5,96 5,96 101- Direction and Administration 1,42,62 11,83 11,83 19,29,52 61- Samrat Ashok Sagar Project- 800- Other expenditure 1,42,62 1,42,62 5,09,90 63- Pench Diversion Project- 901- Direction and Administration 1,1,05 1,05 1,05 1,05 1,05 1,05 1,05 1,	C - CAPITAL ACCOUNT OF E	CONOMIC SE	ERVICES-	-contd.		
	(d) Capital Account of Irrigation	and Flood Co	ntrol- cont	td.		
	4700 -Capital Outlay on Major Irrig	gation –contd.				
49- Hydro-Metrological Network- 001- Direction and Administration 1,98,43 1,98,43 3,71,10 800- Other expenditure 65,79 9,89,86 9,59,28 Total-49 2,64,22 2,64,22 13,60,96 51- Rani Awanti Bai Sagar Project Unit I&II- 001- Direction and Administration 16,35,43 16,35,43 31,55,17 800- Other expenditure 51,93,74 51,93,74 11,45,03,07 Total-51 68,29,17 68,29,17 11,76,58,24 57- National Hydrological Project- 001- Direction and Administration 5,87 19,23,56 800- Other expenditure 5,96 5,96 5,96 800- Other expenditure 5,96 5,96 30,89,10 Total-57 11,83 11,83 19,29,52 800- Other expenditure 1,42,62 5,96 5,96 30,89,10 63- Pench Diversion Project- 001- Direction and Administration -1,05 9,90 9,91 13,79 800- Other expenditure 14,46,16 14,46,16 30,20,98						
49- Hydro-Metrological Network- 001- Direction and Administration 1,98,43 1,98,43 3,71,10 800- Other expenditure 65,79 9,89,86 9,59,28 Total-49 2,64,22 2,64,22 13,60,96 9,59,28 51- Rani Awanti Bai Sagar Project Unit I&II- 001- Direction and Administration 16,35,43 16,35,43 31,55,17 800- Other expenditure 51,93,74 51,93,74 11,45,03,07 Total-51 68,29,17 68,29,17 11,76,58,25 800- Other expenditure 5,87 19,23,56 800- Other expenditure 5,96 5,96 01- Direction and Administration 5,87 11,83 11,83 19,23,56 800- Other expenditure 5,96 5,96 5,96 30,89,10 61- Samrat Ashok Sagar Project- 11,83 11,83 11,83 19,23,52 800- Other expenditure 1,42,62 5,99 5,96 5,99 6 80- Pench Diversion Project- 101- Direction and Administration -1,05 9,91 3,	v		1,35,35,4	5	 1,35,35,45	4,48,45,73
001- Direction and Administration 1,98,43 1,98,43 3,71,10 800- Other expenditure 65,79 65,79 9,89,86 Total-49 2,64,22 2,64,22 13,60,60 Total-49 2,64,22 2,64,22 13,60,60 Possible St- Rani Awanti Bai Sagar Project Unit L&II- 001- Direction and Administration 16,35,43 31,55,17 800- Other expenditure 51,93,74 51,93,74 11,45,03,07 Total-51 68,29,17 68,29,17 68,29,17 11,76,58,24 800- Other expenditure 5,87 5,87 19,23,56 800- Other expenditure 5,96 5,96 5,96 800- Other expenditure 1,42,62 5,96 5,96 5,96 800- Other expenditure 1,42,62 1,42,62 5,90 5,90 5,90 5,90 5,90 5,90 5,90 5,90 5,90 5,90 5,90 5,90 5,90 5,90 5,90 5,90 5,90 5,90 5,90	49- Hydro-Metrological Network	(-				
Total-49	-		1,98,4	3	 1,98,43	3,71,10
Total-49	800- Other expenditure		65,7	9	 65,79	9,89,86
51- Rani Awanti Bai Sagar Project Unit I&II- 001- Direction and Administration 16,35,43 31,55,17 800- Other expenditure 51,93,74 51,93,74 11,45,03,07 Total-51 68,29,17 68,29,17 11,76,58,24 57- National Hydrological Project- 01- Direction and Administration 5,87 19,23,56 800- Other expenditure 5,96 5,96 5,96 800- Other expenditure 11,83 11,83 19,23,52 800- Other expenditure 1,42,62 1,42,62 5,99,00 61- Samrat Ashok Sagar Project- 800- Other expenditure 1,42,62 5,99,00 63- Pench Diversion Project- 9,91 9,91 13,79 800- Other expenditure 14,46,16 14,46,16 30,20,98 799-Suspense 9,91 9,91 13,79 800- Other expenditure 14,46,16 14,46,16 30,20,98 Total-63 14,55,02 14,55,02 30,25,73 64- M.P. Water Restructuring- 22,36,00 22,36,00 43,43,22 90- Other expenditure <						9,59,28
Page Page	Total-49		2,64,2	2	 2,64,22	13,60,96
001- Direction and Administration 16,35,43 31,55,17 800- Other expenditure 51,93,74						9,59,28
001- Direction and Administration 16,35,43 31,55,17 800- Other expenditure 51,93,74	51- Rani Awanti Bai Sagar Proje	ct Unit I&II-				
800- Other expenditure 51,93,74 51,93,74 11,45,03,07 Total-51 68,29,17	· ·		16,35,4	3	 16,35,43	31,55,17
Total-51 68,29,17 11,76,58,24 57- National Hydrological Project- 001- Direction and Administration 5,87 5,87 19,23,56 800-80 5,96 5,96 30,89,10 30,89,10 30,89,10 30,89,10	800- Other expenditure					
57- National Hydrological Project- 001- Direction and Administration 5,87 19,23,56 800- Other expenditure 5,96 5,96 30,89,10 Total-57 11,83 11,83 19,29,52 800- Other expenditure 1,42,62 1,42,62 5,09,90 63- Pench Diversion Project- 001- Direction and Administration -1,05 -1,05(x) -9,04 799-Suspense 9,91 9,91 13,79 800- Other expenditure 14,46,16 14,46,16 30,20,98 Total-63 14,55,02 14,55,02 30,25,73 64- M.P. Water Restructuring- 001- Direction and Administration 22,36,00 22,36,00 43,43,22 052- Machinery and Equipment 4,22,71 4,94,37 800- Other expenditure 93,95,14 1,38,69,52	·				 68,29,17	
001- Direction and Administration 5,87	57- National Hydrological Projec	et-				<u> </u>
800- Other expenditure 5,96 5,96 5,96 30,89,10 Total-57 11,83 11,83 11,83 19,29,52 30,89,10 61- Samrat Ashok Sagar Project- 800- Other expenditure 1,42,62 1,42,62 5,09,90 63- Pench Diversion Project- 001- Direction and Administration -1,05 -1,05(x) -9,04 799-Suspense 9,91 9,91 13,79 800- Other expenditure 14,46,16 14,46,16 30,20,98 Total-63 14,55,02 14,55,02 30,25,73 64- M.P. Water Restructuring- 001- Direction and Administration 22,36,00 22,36,00 43,43,22 052- Machinery and Equipment 4,22,71 4,94,37 800- Other expenditure 93,95,14 1,38,69,52	• • •		5,8	7	 5,87	19,23,56
Total-57	800- Other expenditure					
Samrat Ashok Sagar Project- 800- Other expenditure 1,42,62 1,42,62 5,09,90						30,89,10
800- Other expenditure 1,42,62 1,42,62 5,09,90 63- Pench Diversion Project- -1,05 -1,05(x) -9,04 799-Suspense 9,91 9,91 13,79 800- Other expenditure 14,46,16 14,46,16 30,20,98 Total-63 14,55,02 14,55,02 30,25,73 64- M.P. Water Restructuring- 001- Direction and Administration 22,36,00 22,36,00 43,43,22 052- Machinery and Equipment 4,22,71 4,22,71 4,94,37 800- Other expenditure 93,95,14 93,95,14 1,38,69,52	1 ota1-5 /		11,8	3	 11,83	
63- Pench Diversion Project- 001- Direction and Administration -1,05 -1,05(x) -9,04 799-Suspense 9,91 9,91 13,79 800- Other expenditure 14,46,16 14,46,16 30,20,98 Total-63 14,55,02 14,55,02 30,25,73 64- M.P. Water Restructuring- 001- Direction and Administration 22,36,00 22,36,00 43,43,22 052- Machinery and Equipment 4,22,71 4,22,71 4,94,37 800- Other expenditure 93,95,14 93,95,14 1,38,69,52	61- Samrat Ashok Sagar Project-	-				
001- Direction and Administration -1,05 -1,05(x) -9,04 799-Suspense 9,91 9,91 13,79 800- Other expenditure 14,46,16 14,46,16 30,20,98 Total-63 14,55,02 14,55,02 30,25,73 64- M.P. Water Restructuring- 001- Direction and Administration 22,36,00 22,36,00 43,43,22 052- Machinery and Equipment 4,22,71 4,22,71 4,94,37 800- Other expenditure 93,95,14 93,95,14 1,38,69,52	800- Other expenditure		1,42,6		 1,42,62	5,09,90
799-Suspense 9,91 9,91 13,79 800- Other expenditure 14,46,16 14,46,16 30,20,98 Total-63 14,55,02 14,55,02 30,25,73 64- M.P. Water Restructuring- 001- Direction and Administration 22,36,00 22,36,00 43,43,22 052- Machinery and Equipment 4,22,71 4,22,71 4,94,37 800- Other expenditure 93,95,14 93,95,14 1,38,69,52	63- Pench Diversion Project-					
800- Other expenditure 14,46,16 14,46,16 30,20,98 Total-63 14,55,02 14,55,02 30,25,73 64- M.P. Water Restructuring- 001- Direction and Administration 22,36,00 22,36,00 43,43,22 052- Machinery and Equipment 4,22,71 4,22,71 4,94,37 800- Other expenditure 93,95,14 93,95,14 1,38,69,52	001- Direction and Administration		-1,0	5	 -1,05(x)	-9,04
Total-63 14,55,02 14,55,02 30,25,73 64- M.P. Water Restructuring- 001- Direction and Administration 22,36,00 22,36,00 43,43,22 052- Machinery and Equipment 4,22,71 4,22,71 4,94,37 800- Other expenditure 93,95,14 93,95,14 1,38,69,52	799-Suspense		9,9	1	 9,91	13,79
64- M.P. Water Restructuring- 001- Direction and Administration 22,36,00 22,36,00 43,43,22 052- Machinery and Equipment 4,22,71 4,22,71 4,94,37 800- Other expenditure 93,95,14 93,95,14 1,38,69,52	800- Other expenditure		14,46,1	6	 14,46,16	30,20,98
001- Direction and Administration 22,36,00 22,36,00 43,43,22 052- Machinery and Equipment 4,22,71 4,22,71 4,94,37 800- Other expenditure 93,95,14 93,95,14 1,38,69,52	Total-63		14,55,0	2	 14,55,02	30,25,73
052- Machinery and Equipment 4,22,71 4,22,71 4,94,37 800- Other expenditure 93,95,14 93,95,14 1,38,69,52	64- M.P. Water Restructuring-					
800- Other expenditure 93,95,14 93,95,14 1,38,69,52	001- Direction and Administration		22,36,0	0	 22,36,00	43,43,22
	052- Machinery and Equipment		4,22,7	1	 4,22,71	4,94,37
Total-64 1,20,53,85 1,20,53,85 1,87,07,11	800- Other expenditure		93,95,1		 93,95,14	1,38,69,52
	Total-64		1,20,53,8	5	 1,20,53,85	1,87,07,11

Figures in bold font represent balances of composite State of M.P. yet to be allocated between M.P. and Chhattisgarh as per M.P. Re-organisation Act, 2000.

(x) Minus expenditure is due to receipts and recoveries on Capital Account.

Nature of expenditure	Non-Plan	Plan	Expenditure during the Centrally Sponsored C Schemes (Rupees		Total	Expenditure to end of 2007-08					
EXPENDITURE HEADS(CAPITAL ACCOUNT)-											
C - CAPITAL ACCOUNT OF ECONOMIC SERVICES-contd.											
(d) Capital Account of Irrigation	and Flood Con	trol- con	td.								
4700 -Capital Outlay on Major Irrig	ation –contd.										
65- Upper Veda Project-											
796-Tribal Area Sub Plan		22,94,2			22,94,23	57,66,23					
66- Lower Gohi Project-											
796-Tribal Area Sub Plan		1,63,5			1,63,58	3,12,82					
67- Manpura Canal Project-											
800- Other expenditure		2,2			2,26	2,26					
Omkareshwar Hydel Scheme	_										
800- Other expenditure						5,39,28					
Bargi Hydel Scheme-											
800- Other expenditure						20,02,66					
Multipurpose River Projects	-										
800-Other expenditure						11,97,21					
Sardar Sarovar Project (Land Acquisition)-											
800- Other expenditure						1,30,20					
Tawa Drainage Works-											
800- Other expenditure						2,69,18					
Urmil Project-											
800- Other expenditure						29,09,86					
Sindh Mohini Project- 800- Other expenditure						30,70,01					
Mahi Project-											
800- Other expenditure						1,88,51					
Bhander Canal-											
800- Other expenditure						4,97,25					
Halali Project-											
800- Other expenditure						10,03,86					
Rangvan Project-											
800- Other expenditure						4,99,43					
Sardar Sarovar Project-											
800- Other expenditure						41,11,35					
Thanwan Project-											
800- Other expenditure						21,26,07					

STATEMENT NO.13-contd.									
Nature of expenditure	Non-Plan	Plan	Expenditure during t Centrally Sponsored Schemes (Rupe		Total	Expenditure to end of 2007-08			
EXPENDITURE HEADS(CAP	ITAL ACCOUNT)-								
C - CAPITAL ACCOUNT OF ECONOMIC SERVICES-contd. (d) Capital Account of Irrigation and Flood Control-contd.									
4700 -Capital Outlay on Major I	irrigation –concid.								
Sindh Ramaua link-									
800- Other expenditure						2,68,96			
Barna Halali Ayacut Devo Project-	elopment								
800- Other expenditure						49,16			
Harsi Irrigation Scheme-									
800- Other expenditure						13,42,02			
Ruthiyai Project-									
800- Other expenditure						22,12,32			
National Water Managem	ient –								
800- Other expenditure						52,45,88			
Dam Safety and Rehabilit	ation Scheme-								
800- Other expenditure						1,40,57,86			

1,63,40

1,61,81,00

30,55,97

19,03,64

45,25,61 **21,60,41**

73,51,39 1,49,32,97

40,64,05

90,01,91,35 **2,87,76,78**

16,99,14

58,24,99

75,24,13

12,28,07,01

Other works each costing Rs. one crore and less

001-Direction and Administration

052- Machinery and Equipment

796- Tribal area sub plan

796- Tribal area sub plan

800- Other expenditure

Total-80

Total -4700

80- General-

Payment to NHDC-Investment-

Figures in bold font represent balances of composite State of M.P. yet to be allocated between M.P. and Chhattisgarh as per M.P. Re-organisation Act, 2000.

16,82,99

58,03,23

74,86,22

12,25,47,11

16,15

21,76

37,91

2,59,90

Nature of expenditure	Non-Plan	Plan	Expenditure during the Centrally Sponsored C Schemes (Rupees		Total	Expenditure to end of 2007-08
EXPENDITURE HEADS(CAPIT	ΓAL ACCOUNT)-					
C - CAPITAL ACCOUNT OF	ECONOMIC SER	RVICES	-contd.			
(d) Capital Account of Irrigati	on and Flood Cont	rol-cont	d.			
4701-Capital outlay on Medium l	rrigation-					
01- Major Irrigation-						
800- Other expenditure		18,77,6			18,77,61	19,13,51
11- Man Project-						
796- Tribal area sub Plan		3,08,2			3,08,23	66,49,90
12- Jobat Project-						
796- Tribal area sub Plan		5,13,2			5,13,24	1,50,10,87
15- Kalia Sot-						
800- Other expenditure	••	91,9			91,95	56,74,31
25- Mahi Project-						
796- Tribal area sub Plan 800- Other expenditure		33,07,1		••	33,07,17	77,37,70 76,22,74
Total 25		33,07,1			33,07,17	1,53,60,44
36- Tawa Project-						
800- Other expenditure		7,27,8			7,27,81	45,28,51
39- Karke Ki Mahu-						
800- Other expenditure	••					1,47
40- Kushalpura Tank Scheme-						
789- Special component plan for scheduled castes		15,0	00		15,00	15,00
800- Other expenditure		5,96,8			5,96,81	8,59,31
Total 40		6,11,8			6,11,81	8,74,31
41- Kunwar Chain Sagar Proje		0,11,0		••	0,11,01	0,71,51
800- Other expenditure		31,0)8		31,08	74,25
42- Bandia Nala-		51,		••	21,00	7 1,20
800- Other expenditure		49,9	95		49,95	78,77
43- Sanjay Sagar-		,			,	,
789- Special component plan for						
scheduled castes		5,69,0			5,69,01	8,68,98
800- Other expenditure		33,19,4		••	33,19,42	70,75,83
Total-43		38,88,4	13	••	38,88,43	79,44,81
44- Mahuar-					• •	· · · · ·
800- Other expenditure		16,32,7			16,32,70	18,45,82

Nature of expenditure	Non-Plan	Plan			Total	Expenditure to end of 2007-08
EXPENDITURE HEADS(CAPIT	AL ACCOUNT)-					
C - CAPITAL ACCOUNT OF						
(d) Capital Account of Irrigation		itrol-con	td			
4701 -Capital Outlay on Medium	Irrigation -contd.					
45- Halon Project-						
796- Tribal area sub Plan	••	13,42,2	21	••	13,42,21	13,78,71
46- Upper Narmada Project-		07	(5		97.65	1 07 22
796- Tribal area sub Plan 47- Sindh Ramaua-		87,0		••	87,65	1,07,32
800- Other expenditure		1,40,	30		1,40,39	1,51,80
48- Gopad Project-		1,40,.		••	1,70,37	1,51,60
796- Tribal area sub Plan		54,	75		54,75	4,04,65
49- Barchar Project-		,			- 1,7-	.,,
796- Tribal area sub Plan		57,9	92		57,92	5,34,04
800- Other expenditure						1,90,85
Total-49		57,9	92	••	57,92	7,24,89
50- Katju Garden-						
800- Other expenditure				••		34
51- Modi Mandir-						
800- Other expenditure			3		3	1,00
52- Benisagar Nahar Diversion-	-					
800- Other expenditure		27,0			27,08	2,19,83
53- Rangwan Canal Diversion-						
800- Other expenditure						3,95,09
Akhijhiri Tank - 800- Other expenditure						92,04
Amki Bahadur-						
800- Other expenditure						78,64
Arniya Bahadurpur Tank-						
800- Other expenditure						1,01,90
Baijna Project-						, ,
800- Other expenditure						1,23,61
Barnodia Tank-	••			••		1,25,01
800- Other expenditure						42,32
	••			••	••	42,32
Baniganj Project-						70.05
800- Other expenditure				••		79,95
Bhaiswar Canal-						
800- Other expenditure						1,29,89
Bhamisa Khadi Tank Proje	ct-					
800- Other expenditure						95,15

Nature of expenditure	Non-Plan	Plan	Expenditure of Centrally Spo Schemes	nsored	•	Total	Expenditure to end of 2007-08
EXPENDITURE HEADS(CAPITA	AL ACCOUNT)-						
C - CAPITAL ACCOUNT OF E (d) Capital Account of Irrigation							
4701 -Capital Outlay on Medium In	rrigation -contd.						
Budhan Nalla-							
800- Other expenditure							14,85,68
Bijna Reservoir-							
800- Other expenditure							1,15,03
Bilanadi River Project-							
800- Other expenditure							2,97,98
Bindhya Tank-							
800- Other expenditure							1,64,11
Bhaner Khadi-							, ,
800- Other expenditure							75,36
Bhimgarh Right Bank Canal	(Seoni)-						
800- Other expenditure							2,25,43
Barad Development Project	_						1.46.00
800- Other expenditure Bundala-				••			1,46,33
800- Other expenditure							10,02,96
Barna Halali-				••		••	10,02,70
800- Other expenditure							51,58
Chandra Keshar Tank Proje	ect-						
800- Other expenditure						••	4,41,86
Chiller River Tank Project-800- Other expenditure							3,55,90
Choral Tank-	••			••		••	3,55,70
800- Other expenditure							28,67,25
Construction of Bhander Car	nal-						
800- Other expenditure				••		••	1,58,02
Construction of Canal on Right Bank of Bagh River-							
800- Other expenditure							1,62,45
Chandora-							
800- Other expenditure Dholwad Tank-	••			••			11,24,22
800- Other expenditure							3,48,86
Doraha Tank-			••	••	••	••	5, 10,00
800- Other expenditure							2,38,49
Dudhi Tank-							
800- Other expenditure							10,84,04
Dejla Deoda- 800- Other expenditure							11,86,70
out official experience			••	••		••	11,00,70

Nature of expenditure	Non-Plan	Plan	Expenditure Centrally Spo Schemes	nsored		Total	Expenditure to end of 2007-08
EXPENDITURE HEADS(CAPIT	AL ACCOUNT)-						
C - CAPITAL ACCOUNT OF I							
4701 -Capital Outlay on Medium	Irrigation -contd.						
Gangulpara Tank Project-							
800- Other expenditure							2,29,95
Gomukh Project-							
800- Other expenditure							23,26,01
Halali Project-							7.45.25
800- Other expenditure Jamini Right Bank System-				••		••	7,45,25
800- Other expenditure							80,20
Jarmora-			••		••	••	80,20
800- Other expenditure							1,18,55
Jassiya Tank Project-							, -,
800- Other expenditure							2,12,18
Jhirigiri Project-							
800- Other expenditure				••			1,50,38
Johila Tank-							
800- Other expenditure				••			1,54,08
Kaji Kheda-							
800- Other expenditure							1,38,42
Kanbari Nala-							
800- Other expenditure							1,22,74
Kanhar Gaon-							
800- Other expenditure				••			67,80
Katra Reservoir-							
800- Other expenditure			••	••	••	••	2,59,35
Kawarpur (Sutia Nalla) Pro	oject-						1.05.05
800- Other expenditure	••		••	••	••		1,25,97
Kedar Nala Project-							1 10 02
800- Other expenditure			••	••	••	••	1,10,02
Kerwan Project-							1 70 02
800- Other expenditure			••	••	••	••	1,79,02
Khetan Project-							1 00 22
800- Other expenditure				••		••	1,08,32
Kolar Project -800- Other expenditure							1 22 64 10
Kulghari Project-				••	••	••	1,32,64,19
800- Other expenditure							70,62
Kamhargaon-				••	••		70,02
800- Other expenditure							12,65,91
Lakhundar-			••	••	••	••	12,03,91
800- Other expenditure							18,04,69
or one expenditure	••		••		••		10,04,07

Nature of expenditure	Non-Plan	Plan	Expenditure durin Centrally Sponsor Schemes (R		Total	Expenditure to end of 2007-08
EXPENDITURE HEADS(CAPITA	AL ACCOUNT)-					
C - CAPITAL ACCOUNT OF I	ECONOMIC SEI	RVICES	S-contd.			
(d) Capital Account of Irrigation	n and Flood Con	trol-con	ntd.			
4701 -Capital Outlay on Medium I	rrigation -contd.					
Makroda-						
800- Other expenditure						3,55,26
Mansoor Wari-						
800- Other expenditure	••					1,52,52
Mayana Tank Project-						
800- Other expenditure						57,77
Morwan Tank Project-						
800- Other expenditure						79,99
Nagda Nala Project-						
800- Other expenditure					••	87,62
Nahlesara Tank Project-						2 42 10
800- Other expenditure Naren Project-					••	2,42,19
800- Other expenditure						1,47,96
Pampawati Tank-					••	1,.,,,,
800- Other expenditure						1,02,38
Paras –						
800- Other expenditure						63,75
Piplia Kumar Tank-						
800- Other expenditure						81,76
Pukta Nala Project -800- Other expenditure						1,08,84
Rampura Khurd-	••			••	••	1,00,04
800- Other expenditure						3,26,49
Rusi Tank-						, ,
800- Other expenditure						1,07,62
Sagar River Project-						
800- Other expenditure						2,03,68
Sahibkhedi Talao-						2.07.00
800- Other expenditure Sampana Tank Project-						2,97,99
800- Other expenditure						1,03,12
Saroda Tank-	••		••		••	1,00,12
800- Other expenditure						2,09,65
Sukta River Project-						
800- Other expenditure						4,57,40
Tiller Project-						07.04.04
800- Other expenditure	••				••	27,06,31

Nature of expenditure	Non-Plan	Plan		-	he year Central Plan Schemes	Total	Expenditure to end of 2007-08
			Sene		es in thousand)		2007 00
EXPENDITURE HEADS(CAPI	TAL ACCOUNT)	_		` 1	,		
C - CAPITAL ACCOUNT OF			S-contd.				
(d) Capital Account of Irrigati	on and Flood Co	ntrol-con	td.				
4701 -Capital Outlay on Medium	Irrigation –concl	d.					
Tillone-							
800- Other expenditure							3,52,43
Umrar Nala-							
800- Other expenditure					••		2,14,51
Waghiya Nala Pariyojna-							
800- Other expenditure							98,39
Wainganga Pariyojna-							
800- Other expenditure							2,21,88
Kali Sagar Yojna-							
800- Other expenditure							2,97,04
Kamalpura Tank Project-							0.76.70
800- Other expenditure			••	••			9,56,50
Mahan Project-							(2 (0 01
796 -Tribal area sub plan	••		••	••	••	••	62,68,91
Sagad Project-							20 10 40
800- Other expenditure Other works each costing			••	••	••		20,10,49 17,66
Rs.one crore and less	••		••	••	••	••	1,55,26,25
796 -Tribal area sub plan-							
Other works each costing						••	1,30,99,40
Rs. One crore and less							4,75,95,94
800 -Other expenditure-							
Other works each costing Rs. One crore and less							29,82,01
Rs. One crore and less			••	••	••		1,97,39,89
80 - General -							, , ,
001 -Direction and Administration	n	19,31,	52			19,31,52	50,35,12
							92,16
005 -Survey and Investigation		1,42,	89	••		1,42,89	52,77,81 77,49,28
789- Special component plan for							11,49,20
scheduled castes		6,16,	42			6,16,42	6,86,77
796 -Tribal area sub-plan		24,	74			24,74	2,18,56
200 Other owner diture		65 17	62			65 47 60	39,26,89
800 -Other expenditure		65,47,	02			65,47,62	1,25,54,59 98,44,56
Total - 80		92,63,	19	••		92,63,19	2,37,72,85
					···		2,16,12,89
Total - 4701		2,40,13,	20			2,40,13,20	15,33,34,37 10,44,74,97

Figures in bold font represent balances of composite State of M.P. yet to be allocated between M.P. and Chhattisgarh as per M.P. Re-organisation Act, 2000.

		Expenditure during the year	Expenditure
Nature of expenditure	Non-Plan	Plan Centrally Sponsored Central Plan Total	to end of
		Schemes Schemes	2007-08
		(Rupees in thousand)	

EXPENDITURE HEADS(CAPITAL ACCOUNT)-

C - CAPITAL ACCOUNT OF ECONOMIC SERVICES-contd.

(d) Capital Account of Irrigation and Flood Control-contd.

101	-Surface	Water -
-----	----------	---------

Burha Nala Scheme	••	••	••	••	••	70,39
Banibori Tank						61,58
Barna Tank						65,80
Bhalwada Tank						4,01,93
Baniganj Feeder				••		96,87
Banadhi Tank				••		77,23
Datla Tank Project		••				73,12
Ghoda Kachar Tank				••		1,16,61
Girri Tank				••		82,02
Jiria Tank		••				94,76
Khar Khara Tank				••		2,55,95
Khar Tank		••				75,88
Madiyam Tank				••		74,98
Motipura Tank				••		97,41
Mahi Tank				••		1,01,46
Minor Irrigation Schemes						7,14,96 62,25,88
Micro Minor Irrigation Schemes						1,14,91,93
Modha Tank						2,64,62
Nowgaon Tank Project						91,65
Pali Tank						57,38
Padalia Tank						66,71
Piploda Tank						88,54
Satak Tank						1,05,51
Semalda Tank		••				39,43
Silkheda Tank						93,71

Figures in bold font represent balances of composite State of M.P. yet to be allocated between M.P. and Chhattisgarh as per M.P. Re-organisation Act, 2000.

		Expenditure during the year		Expenditure
Nature of expenditure	Non-Plan	Plan Centrally Sponsored Central Plan	Total	to end of
		Schemes Schemes		2007-08
		(Rupees in thousand)		

EXPENDITURE HEADS(CAPITAL ACCOUNT)-

C - CAPITAL ACCOUNT OF ECONOMIC SERVICES-contd.

(d) Capital Account of Irrigation and Flood Control-contd.

4702 -Capital Outlay on Minor Irrigation-contd.

101 -Surface Water-contd.

G					2 10 02
Saguna Reservoir	••	••	 	••	2,10,92
Simaria Tank	••	••	 ••	••	54,81
Sanjay Jalashaya			 		3,55,97
Surhi Tank Project			 		1,11,42
Sironj Tank	••		 		2,45,90
Tejgarh Tank Project			 		96,45
Upper Palkamati Tank		1,75,38	 ••	1,75,38	9,15,16
Bhaisa Tori Tank		••	 		3,32,25
Umra Tank		••	 		2,00,43
Salkheda(NABARD)			 		1,16,75
Gogatpur Tank			 		4,69,82
Banskheda Tank			 		2,61,45
Pipalia Kala	••		 		5,37,29
Thandi Khurd Tank	••		 		2,02,33
Biora Mand LIS	••		 		2,01,56
Musrali	••		 		38,55
Rajiv Sagar, Maksudangarh	••		 		26,95,91
Dasani Tank	••		 		1,45,52
Mundadi Tank	••		 		1,73,53
Indar garh Tank	••		 		7,11,54
Chambleswar Tank	••		 		7,94,70
Sagoni Tank			 		2,57,33
Semrikala Tank			 		1,58,63
Garetia Tank	••		 		1,54,97
Phudera Tank			 		2,85,56
Mogaha Tank			 		6,93,60
Khursi Tank			 		77,15
Sangona Tank			 		1,41,56
Rampura			 		1,29,14
Hamri L.I.S.			 		2,36,95

			Expenditure during t	he year		Expenditure
Nature of expenditure	Non-Plan	Plan	Centrally Sponsored	Central Plan	Total	to end of
			Schemes	Schemes		2007-08
			(Rupe	es in thousand)		
EXPENDITURE HEADS(CAPITA	AL ACCOUNT)-					

C - CAPITAL ACCOUNT OF ECONOMIC SERVICES-contd.

(d) Capital Account of Irrigation and Flood Control-contd.

101 -Surface	Water-contd.
--------------	--------------

Jaljyoti Tank						1,53,47
Dhayan Maina Tank		4,80			4,80	2,96,67
Orni Tank		1,54			1,54	2,32,17
Kudali Tank		15,32			15,32	1,54,62
Tulsipura Tank		21,57			21,57	2,86,69
Aman Nala						1,02,75
Moh Khedi Tank		1,46,98			1,46,98	4,82,03
Lohra Tank		9,95			9,95	3,52,71
Sakarwada Tank		4,67		••	4,67	5,13,71
	••		••			
Shakti Nala Tank		19			19	4,96,92
Ghoghara Tank		23,46	••		23,46	2,29,12
Kamathi Tank	••					1,05,31
Arma Tank		8,23			8,23	61,09
Jhirlinga Tank		96,10			96,10	2,10,32
Banka Naganpur Tank		1,37,26			1,37,26	1,83,12
Piparia Gumani Tank		72,51			72,51	1,75,37
Kekada Tank		61			61	3,98,31
Dhokdoh Tank		4,63,10			4,63,10	5,35,33
Swami Sagar Tank		75,35			75,35	1,72,23
Leethari Tank		1,86			1,86	22,36
Paramhansi Tank						59,91
Richhai Tank						3,66,92
Ramgarhi Tank						37,07
Borgaon Tank, Sonsar		88			88	61,30
Manori Tank						1,99,85
Barelipar Tank						92,53
Pagneshwar L.I.S.		6,38			6,38	10,59
Nandkhoh Tank						15,42
Ligora Dam						1,57,65

	E	Expenditure during the year					
Nature of expenditure	Non-Plan	Plan Centrally Sponsored Central Plan Total	to end of				
_		Schemes Schemes	2007-08				
		(Rupees in thousand)					

EXPENDITURE HEADS(CAPITAL ACCOUNT)-

C -CAPITAL ACCOUNT OF ECONOMIC SERVICES-contd.

(d)Capital Account of Irrigation and Flood Control-contd.

(d)Capital Account of Irrigation and	l Flood Contro	ol-contd.			
4702 -Capital Outlay on Minor Irrigati	ion-contd.				
101 -Surface Water-contd. Ganeshpura Tank,Rajgarh			 		2,57,64
Jhakhoda Dam			 		3,94,50
Kolwakhedi Dam			 		3,97,73
Mandvi Tank, Adner			 		2,03,88
Borgaon Tank			 		1,13,60
Jagdhar Tank			 		2,06,16
Gopinathpur Tank			 		1,75,54
Yen Piparia			 		11,48
Mandvi Jalasaya, Pandhurna			 		23,50
Kanha Sagar Tank			 		88,14
Shivlal Dhana			 		2,56,75
Umaria Dalol			 		2,99,11
Siptan Diversion		15,74	 	15,74	9,22,27
Amarpura Tank			 		4,10,08
Padada Tank			 		3,50,47
Jamun Jhiri Tank			 		41,83
Nimb Tank			 		1,67,35
Chandu Tank			 		9,79,56
Naya Rajnal			 		2,59,48
Shajapur Ganeshpura Tank			 		5,41,74
Nipania Tank			 		6,34,00
Bijnakhedi Tank			 		6,39,46
Hirankhedi			 		52,19
Hinoti Tank			 		66,93
Manaki Tank			 		72,62
Shikari Tank			 		1,99,78
Bagwada			 		1,60,54
Pagra Tank			 		1,53,52

Nature of expenditure	Non-Plan	Plan	Expenditure during the Centrally Sponsored Schemes (Rupe	Total	Expenditure to end of 2007-08
EXPENDITURE HEADS(CAPI	TAL ACCOUNT)-				
C - CAPITAL ACCOUNT OF	ECONOMIC SER	VICES	S-contd.		
(d) Capital Account of Irrigat	ion and Flood Cont	rol-con	td.		
4702 -Capital Outlay on Minor	Irrigation-contd.				
101 -Surface Water-contd.					
Guwadia L.I.S.				 	2,15,31
Chainpura Tank				 	3,43,87
Adharohi				 	1,23,53
Parsora Tank				 	1,07,83
Aari Tank				 	1,44,28
Bhartendu L.I.S.				 	3,24,44
Tejakhedi				 	97,54
Maloni				 	1,25,32
Dehri				 ••	2,26,55
Mungapura				 ••	1,11,21
Sumeri Tank				 ••	3,34,74
Akwarpura				 ••	93,39
Bhagwantpura				 ••	1,06,24
Champakhedi				 ••	1,10,93
Shyam Nagar Tank			28	 28	14,55
Padri Tank				 	1,02,49
Deori Tank		48,		 48,73	3,31,65
Bhitari Lift		28,		 28,14	2,44,78
Nandanwara				 	42,80
Magra Nala Dilla Tank				 	6,89
Harpura Madia Lift				 	3,43
Obra Tank				 	2,57
Bihar L.I.S.				 	83,99

6,68

53,40

6,68

53,40

1,20,46

1,54,47

85,03

1,74,69

Nandnimpur L.I.S.

Naiya Nala L.I.S.

Nandanpur Tank

Belha Tank

Nature of expenditure	Non-Plan	Plan	Expenditure during t Centrally Sponsored Schemes (Rupe		Total	Expenditure to end of 2007-08
EXPENDITURE HEADS(CAP)	TAL ACCOUNT)-					
C - CAPITAL ACCOUNT OF	F ECONOMIC SER	VICES	S-contd.			
(d) Capital Account of Irrigat	ion and Flood Cont	rol-con	td.			
4702 -Capital Outlay on Minor	Irrigation-contd.					
101 -Surface Water-contd.						
Kathotia Tank						9,47
Khadda Tank						49,35
Mahua Kheda						3,57
Narendrapur		5,3	80		5,80	1,27,97
Ambak Nala Tank		29,2			29,27	73,62
Materi		,			···	56,82
Gagara Khurd						11
Hinota Kharmau						20,92
Babir Bhatia						5,82,04
Khairana						35,43
Amada Tank						5,52,74
Kakrhai L.I.S.						1,03,59
Sujara Lift						26,79
Goga Feeder						45,22
Roopnath Tank						16,24
Podi Padaria						32,35
Barhethi L.I.S.						2,26,45
Gopal Das Tank				••		63,58
Ganjari Tank				••		25,10
Majhagawan				••		32,49
Rajali						1,04,50
Patara						2,65,31
Magrora						20,64
Mahmoodpur L.I.S.						40,05
Madarawal Tank						72,39
Singodi						58,87
Bhainsa Khedi		73,	62		73,62	6,36,83
Padaria Tank, Raisen						7,56,45

47,05

Padaria L.I.S.

	Expenditure during the year					Expenditure			
Nature of expenditure	Non-Plan	Plan	Centrally Sponsored	Central Plan	Total	to end of			
			Schemes	Schemes		2007-08			
			(Rupe	es in thousand)					
EXPENDITURE HEADS(CAPITAL ACCOUNT)-									
C - CAPITAL ACCOUNT OF ECONOMIC SERVICES-contd.									
(d) Capital Account of Irrigation and Flood Control-contd.									

of Surface Water Conta.				
Padaria Tank, Nowgaon	 	 		1,50,36
Madhar Tank	 	 		5,42,35
Bijnori L.I.S.	 	 		1,21,29
Padarkheda Tank	 	 		1,08,35
Sarwankheda Tank	 	 		2,68,27
Umari Kalan	 	 	••	10,47
Kodia Jha	 	 		5,20
Paragarh Tank	 	 		13,15
Jhiria III Phase	 	 	••	1,01,45
Seemarol Tank	 	 	••	4,02,78
Suwagaon Tank	 	 	••	1,58,23
Shankarpura Tank	 52,23	 	52,23	3,27,07
Bargolia Tank	 50,28	 	50,28	5,66,07
Mohanpura Tank	 8,57	 	8,57	1,68,09
Mudiakheda Tank	 	 		3,57,03
Tejakhedi L.I.S.	 	 	••	1,54,50
Ukabad Tank	 	 	••	1,22,61
Danmani Tank	 	 		4,82,93
Alpur Tank	 	 	••	1,28,86
Lidhora Tank	 	 	••	8,93
Bhankhedi	 	 		1,43,59
Rudakheda Tank	 	 	••	4,62,11
Moria Tank	 27,10	 	27,10	2,41,09
Madhav Jalasaya Piparia	 	 		4,60,50
Kaka Saheb Gadgil Tank	 	 		18,19,62
Hanumantia Tank	 	 		1,58,69
Dehari Tank No.2	 32,02	 	32,02	4,82,54

Nature of expenditure	Non-Plan	Plan	Expenditure during the Centrally Sponsored Schemes (Rupe	•	Total	Expenditure to end of 2007-08
EVDENIDITI IDE HEADS(CADITA)	(ACCOUNT)					

EXPENDITURE HEADS(CAPITAL ACCOUNT)-

C - CAPITAL ACCOUNT OF ECONOMIC SERVICES-contd.

(d) Capital Account of Irrigation and Flood Control-contd.

Goblan Tank	 50,03		 50,03	6,18,16
Kalchha Tank	 		 	42,73
Bahadurpura Tank	 		 	90,76
Balia Tank	 		 	13,35
Chandanpura Tank	 		 	4,18,34
Bandhi Jalasaya	 		 	1,48,76
Ghawasi Jalasaya	 		 	23,78
Saronth Jalasaya	 1,14,27		 1,14,27	8,61,02
Peelidhakhan Tank	 		 	40,28
Chorbar L.I.S.	 		 	1,16
Godhana Tank, Bhainsdehi	 		 	5,37
Bakud Jalasaya, Masod	 		 	2,04
Paraskhani, Betul	 		 	1,47,88
Dahua Jalasaya, Multai	 41,82		 41,82	61,65
Sandia Jalasaya, Multai	 1,79,91		 1,79,91	1,80,02
Sukhakhedi Jalasaya, Multai	 		 	5
Richha Tank	 28,50		 28,50	2,03,84
Bhagor L.I.S.	 		 	3,28
Basai L.I.S.	 		 	8,00
Indar garh Tank	 		 	8,35
Jhirnia Tank	 		 	1,33,81
Ramkund Tank	 51,73		 51,73	6,13,21
Kotda Buijurg No.2	 		 	1,64,36
Dabla Manohar Tank	 2,88	••	 2,88	1,63,78
Kham Kharelia Tank, Kewlari	 ••	••	 	55,14
Tol Piparia, Kewlari	 ••	••	 	6,12
Hibrasani Tank, Amarwada	 ••		 	1,40,20
Palatwara Tank, Chaurai	 ••		 	77,11
Dola Panjay, Sosar	 		 	1,02,44

Nature of expenditure	Non-Plan		Expenditure during th Centrally Sponsored Schemes (Rupee		Total	Expenditure to end of 2007-08
EXPENDITURE HEADS(CAPIT.	AL ACCOUNT)-					
C - CAPITAL ACCOUNT OF I	ECONOMIC SER	VICES-	contd.			
(d) Capital Account of Irrigatio	n and Flood Cont	rol-conto	1 .			
4702 -Capital Outlay on Minor Irri	igation-contd.					
101 -Surface Water-contd.						
Kareli Nalkoop, Narsinghpur		2,3:	5		2,35	11,36
Chawarpata		1,0			1,08	9,78
Chichli Bahoni		1,40	0	••	1,40	13,48
Rampuria Bujurg						1,29,97
Khedi Sihod				••		1,19,36
Janakpura Tank						2,32,70
Pipalya Sihora						5,20,32
Singodi Jalasay		8,2			8,28	1,59,18
Thawari Jalasay		26,6			26,63	4,35,52
Mohara Tank- LIS						87,90
Doha						47,86
Surma						90,17
Rajpura						1,18,86
Birsinghpur Tank						68,90
Rangoli Tank						65,22
Katra Tank			·· ··			84,78
Khanora Tank			·· ··			40
Myana Mudki Tank						1,19
Birhai Jalasay						7,00
Motipura Tank						26
Narayanpura Tank						86
Patalpani Tank						2
Jharkheda Tank		•				1,52
Nipaliakhedi Tank		•			••	1,32
-	••	•		••	••	
Sangrampur	••			••	••	5,73

1,66,59

1,66,59

8,26,10

Betwa Berat

Nature of expenditure	Non-Plan	Expenditure during the year Plan Centrally Sponsored Central Plan Total	Expenditure to end of
		Schemes Schemes (Rupees in thousand)	2007-08

EXPENDITURE HEADS(CAPITAL ACCOUNT)-

${\bf C}$ - $\,{\bf CAPITAL}\,$ ACCOUNT OF ECONOMIC SERVICES-contd.

(d) Capital Account of Irrigation and Flood Control-contd.

or surrace (, acer conta.					
Kala Jhora Tank		3,79,76	 	3,79,76	3,89,60
Arjani LIS	••	16,85	 	16,85	1,11,15
Bhim Vatika Tank	••		 		30,61
Silawati Tank		62,48	 	62,48	1,38,12
Mumaria Tank			 		51
Biloda Tank		88	 	88	2,60
Mota Khoyara Tank			 		4,22
Balpura Tank			 		32,48
Dandi Babdikheda Tank			 		27,69
Bamlabe Tank			 		1,91
Tawalikhurd Tank			 		69
Bhikanpur Tank		94,70	 	94,70	96,36
Mundla Lodha Tank		1,38,58	 	1,38,58	1,40,59
Bhanyapura Tank			 		15,34
Sulawata Tank		1,79,77	 	1,79,77	1,82,28
Chand pura Tank			 		21,48
Khairai-I			 		6,35
Yehmadabad Khilli Balan			 		2,09,77
Samarkhedi Tank			 		1,02,18
Padaria LIS			 		7,03
Dogar Tank			 		3,26
Ghenghi Tank			 		2,49,17
Pagara Tank		1,57,76	 	1,57,76	2,17,58
Kewlari Tank		68,29	 	68,29	5,49,07
Dhanwas Kala Tank		1,15	 	1,15	1,86,08
Dhobi pura Tank		1,25,60	 	1,25,60	1,64,21
Sironji Tank		28,57	 	28,57	1,49,85

		Expenditure during the	he year		Expenditure
Nature of expenditure	Non-Plan	Plan Centrally Sponsored	Central Plan	Total	to end of
		Schemes	Schemes		2007-08
		(Rupe	es in thousand)		

EXPENDITURE HEADS(CAPITAL ACCOUNT)-

C - CAPITAL ACCOUNT OF ECONOMIC SERVICES-contd.

(d) Capital Account of Irrigation and Flood Control-contd.

or -burrace water-contu.				
Sumeri Tank	 21,31	 	21,31	5,36,21
Jateri Tank	 	 		1,42,44
Ambeh Tank	 	 		1,38,12
Rusia Tank	 ••	 ••		2,46,74
Rusalli sahu Tank	 ••	 ••		1,26,75
Jhadloda LIS Timarni, Harda	 	 		2,09,22
Umarikalan Tank	 ••	 ••	••	10,47
Shankarpura Tank	 1,05,86	 ••	1,05,86	1,93,33
Surakhedi Tank	 15,19	 ••	15,19	98,48
Pawkhanda Tank	 ••	 		1,43,48
Chetiun Tank	 	 		42,42
Rooparel Tank	 26	 	26	7,25
Mengaon Guwadi	 	 		1,79,26
Mahavir Pavitra Sarovar	 	 		99,85
Govindpura Tank	 	 		2,26,56
Sakaria Tank	 	 		6
Kila Tank	 	 		1,28
Apar Chandia	 	 		9,96,20
Ajsiras	 	 		6,95
Junia Tank	 	 		1,12,37
Samanapur Tank	 1,58,69	 	1,58,69	1,70,72
Jagdhar Tank	 	 		92,75
Neemkhedi Tank	 	 		55
Padrai Tank,Raghogarh	 	 		1,24
Baroda Tank,Raghogarh	 	 		51
Kherai-II	 	 		50
Morkha	 19,98	 	19,98	37,95
Ramli Sawariya	 44	 	44	2,05
Rabarhiya Tank	 40	 	40	1,85
Maroo Tank	 59	 	59	7,03
Turaborgaon Tank	 	 		54,26
Keolari	 18,29	 	18,29	53,88
Barandwa Tank	 2	 	2	27,40
Chapna Udyan	 1,07,12	 	1,07,12	2,62,88
Hinoti Tank	 44,06	 	44,06	1,47,61
Jani Tank, Indore	 6,79	 ••	6,79	1,37,32
Dharma Rajeswar Tank	 10,86	 ••	10,86	21,38
Chandvasan Tank	 ••	 ••	••	26

		Expenditure during	the year		Expenditure
Nature of expenditure	Non-Plan	Plan Centrally Sponsored	Central Plan	Total	to end of
		Schemes	Schemes		2007-08
		(Rup	ees in thousand)		

EXPENDITURE HEADS(CAPITAL ACCOUNT)-

C - CAPITAL ACCOUNT OF ECONOMIC SERVICES-contd.

(d) Capital Account of Irrigation and Flood Control-contd.

4702 -Capital Outlay on Minor Irrigation-contd.

101 -Surface Water-contd.

Ajaypura Tank	 1,12,34	 	1,12,34	1,23,38
Raitam Bairaj Tank	 	 		12,04
Kumhari Uso Tank	 	 		83
Kurlari Tank	 	 		20,14
Motipura Tank	 60	 	60	1,27
Narayanpura Tank	 89,54	 	89,54	89,60
Patlapani Tank	 2,10	 	2,10	2,22
Jharkheda Tank	 1,29,87	 	1,29,87	1,30,40
Pundikhedi Tank	 49,94	 	49,94	51,36
Badlavada Tank	 1,88	 	1,88	3,33
Jhirbehta Tank	 	 		10
Jhamjhira Tank	 	 		1,03
Khedi Tank	 27,67	 	27,67	28,50
Mesko Project	 	 		6,24
Morwan Tank	 	 		45,00
Sangrampur Tank	 2,60,77	 	2,60,77	2,88,26
Banet Tank	 1,65,28	 	1,65,28	1,98,03
Kanchana Mandi Tank	 6,97	 	6,97	63,71
Bhartar Baba Tank	 	 		51
Kandipur Tank	 	 		43,71
Kachhi Budhwara Tank	 3,72	 	3,72	37,30
Saliwada Tank	 25,30	 	25,30	31,57
Vinayakpura Tank	 	 		1,02,74
Qadwaya Poshak Nahar	 	 		1,05,06
Jeyeshwar Tank	 	 		85,09
Chhulha Tank	 	 		6,04
Paharhgaon	 4	 	4	1,26,66
Kelhari Uso	 1,09,11	 	1,09,11	1,49,27
Umarkhoh Tank	 5,32	 	5,32	2,77,39
Khamariya Chandora	 16,89	 	16,89	3,00,38
Ashapuri	 59,63	 	59,63	3,37,12
Kharkheda Tank	 51	 	51	41,07

STATEMENT NO.13-contd. Expenditure during

		Expenditure during	the year		Expenditure
Nature of expenditure	Non-Plan	Plan Centrally Sponsored	Central Plan	Total	to end of
		Schemes	Schemes		2007-08
		(Rupe	ees in thousand)		

EXPENDITURE HEADS(CAPITAL ACCOUNT)-

$\textbf{C-CAPITAL\ ACCOUNT\ OF\ ECONOMIC\ SERVICES-} contd.$

(d) Capital Account of Irrigation and Flood Control-contd.

101	-Surface	Water-contd

of Surface Water Conta.				
Bhoomriya Tank	 41,71	 	41,71	77,36
Chandpura Tank	 58,62	 	58,62	1,45,15
Manyapura Tank	 51,51	 	51,51	1,69,67
Mota Khopra Tank	 	 		1,44,64
Dedi Tank	 28,43	 	28,43	1,34,49
Ghawli Khurd Tank	 79,47	 	79,47	1,39,96
Bamlare Tank	 42,88	 	42,88	1,63,12
Bajpura Tank	 65,43	 	65,43	98,25
Khanota Tank	 	 		95,50
Birgoad Tank	 27,93	 	27,93	1,30,21
Adhiyari Sagar	 97	 	97	6,30
Itma Kothar	 50	 	50	11,24
Amilia Tank	 	 		6
Gajanand Tank	 2,33	 	2,33	10,69
Bandar Chuha Tank	 21,21	 	21,21	30,08
Bareli	 12,72	 	12,72	27,67
Shantinagar	 74,22	 	74,22	81,03
Seemraha	 46,80	 	46,80	65,96
Shakti Sagar Tank	 	 		15,37
Fatehpur Tank	 	 		12,97
Sagoni Tank	 	 		13,11
Bahela	 75,47	 	75,47	75,62
Teen Mohra	 	 		19
Chakdehi	 	 		2
Dhandhar	 	 		69
Bhadar Diversion	 1,42,79	 	1,42,79	1,43,04
Karonda	 58,69	 	58,69	62,87
Gahera Peepara	 20,97	 	20,97	28,87
Bidainia	 60,01	 	60,01	63,57
Shankar	 	 		2,13
Rajiya Nala	 1,18,93	 	1,18,93	1,21,84
Gonchi	 1,79	 	1,79	3,98
Bhagrar	 20,87	 	20,87	22,55

		Expenditure during t	he year		Expenditure
Nature of expenditure	Non-Plan	Plan Centrally Sponsored	Central Plan	Total	to end of
		Schemes	Schemes		2007-08
		(Rupe	es in thousand)		

EXPENDITURE HEADS(CAPITAL ACCOUNT)-

C - CAPITAL ACCOUNT OF ECONOMIC SERVICES-contd.

(d) Capital Account of Irrigation and Flood Control-contd.

101 -	-Surface	Water-co	ntd.
-------	----------	----------	------

of -Surface water-contu.				
Khiria Bujurg	 3,18		 3,18	3,23
Bhaira	 62		 62	3,77
Mamon	 3,67		 3,67	4,06
Pithawa Kalan	 		 	42
Nandua Nala	 		 	3,33
Khairo Nala	 94,22		 94,22	97,58
Chhoti Bamhori	 28		 28	83
Pali Tank	 30		 30	91
Kushmand	 57		 57	1,20
Bamitha	 72,07		 72,07	76,00
Pata	 		 	47
Kahra	 		 	1,03
Lipari	 3,26,51		 3,26,51	3,32,46
Soorajpur	 6,55		 6,55	6,60
Bhokalpur	 3,80		 3,80	4,27
Thikari	 2,75		 2,75	2,81
Kallumar	 57,99		 57,99	1,10,88
Rajnagar	 		 	33
Gorakhpur	 47,47		 47,47	61,90
Parkhedi	 3,88		 3,88	31,21
Pati	 		 	5,14
Basadehi	 		 	7,24
Amarpura	 		 	25,16
Ganga Bawadi	 1,57	••	 1,57	1,63
Salia Khedi	 1,19		 1,19	1,75
Rewa Jalasaya	 2,46		 2,46	60,02
Kiratpur	 1,62,68	••	 1,62,68	2,59,88
Imalikh	 53,80		 53,80	67,88
Rawatpura	 51,10		 51,10	86,53
Chhotiun	 18,07	••	 18,07	53,78
Maheshpura	 		 	29,98
Godhana	 1,38,08		 1,38,08	2,78,22
Bakad	 3,20,24		 3,20,24	4,88,73

		Expenditure during the year				
Nature of expenditure	Non-Plan	Plan Centrally Sponsored Central Plan	Total	to end of		
		Schemes Schemes		2007-08		
		(Rupees in thousand)				

EXPENDITURE HEADS(CAPITAL ACCOUNT)-

C - CAPITAL ACCOUNT OF ECONOMIC SERVICES-contd.

(d) Capital Account of Irrigation and Flood Control-contd.

4702 -Capital Outlay on Minor Irrigation-contd.

101 -Surface Water-contd.

1 -Surface water-contu.					
Tumda			 		2,79
Parsom			 		2,19
Majhla	••		 		37
Chameri			 		2,35
Hinota			 		1,29
Haslakhedi	••		 		1
Hirapur Tank		1,10,37	 	1,10,37	2,35,24
Chopada		1,12,44	 	1,12,44	1,28,75
Sukalia		41,78	 	41,78	41,91
Bhojpur			 		1,65
Idehi		2,51	 	2,51	22,40
Katia Khedi		6,63	 	6,63	12,77
Jupara Bawadia		47,96	 	47,96	55,12
Khadi Tank		11	 	11	87
Osara		49	 	49	76
Badidiya Tank			 		94
Ganga Nala			 		6,59
Kharela			 		30,74
Mani Rampura		46,92	 	46,92	48,13
Midana Vadeki	••	19,47	 	19,47	1,46,10
Jumada Nala		13,75	 	13,75	64,89
Birri Tank		1,56,46	 	1,56,46	5,14,40
Bholot	••	64,01	 	64,01	99,61
Ganja Khedi			 		1,13,26
Paronia Tank			 		56,77
Jugani Tank			 		1,11,52
Ratapata			 		41,91
Nawali		92,57	 	92,57	2,58,13
Chanwasa	••	2,55,10	 	2,55,10	3,54,72
Samat Khedi		31,42	 	31,42	1,56,54
Samtalpur		17,56	 	17,56	1,63,67
Govardhanpura		11,06	 	11,06	29,88
Lasudia			 		1,13,86

Nature of expenditure

Non-Plan

Non-Plan

Plan

Expenditure during the year

Centrally Sponsored

Central Plan

Total

to end of

Schemes

Schemes

(Rupees in thousand)

EXPENDITURE HEADS(CAPITAL ACCOUNT)-

C - CAPITAL ACCOUNT OF ECONOMIC SERVICES-contd.

(d) Capital Account of Irrigation and Flood Control-contd.

4702 -Capital Outlay on Minor Irrigation-contd.

101 -Surface Water-contd.

or -surface water-contu.						
Garia Khedi		13,94			13,94	71,58
Damtala						73,59
Bhadoria		13,10			13,10	98,54
Kher Khedi		30,80	••		30,80	1,06,06
Khamkhareli		16,71			16,71	35,32
Kudipar		1,10,04			1,10,04	1,11,51
Chirkuta godi		61,78			61,78	94,96
Dholankhapa		53,42			53,42	1,19,55
Hirva Sendnet		85,55			85,55	2,12,36
Jamalapani		19,43			19,43	62,06
Khori		46,75	••		46,75	1,22,41
Palatwara		75	••		75	72,28
Bhandar godi		35,58	••		35,58	1,24,72
Beejepani		13,73	••		13,73	16,24
Palamau	••		••			
	••	10,93	••	••	10,93	15,38
Chargaon Karwal	••	88		••	88	17,61
Silota		37,73	••		37,73	91,78
Tiwada Kamada		15,59		••	15,59	1,02,41
Dilawar Mohagaon		1,29,42			1,29,42	1,76,88
Bhajipani Khurd		92,30	••		92,30	2,15,26
Chhoti Rangir		2,02			2,02	36,73
Dararia		8,40			8,40	34,51
Kewlari			••		••	49,05
Upperchepvad		1,21			1,21	1,21
Kalele		1,73			1,73	1,73
Pandiwada		1,65			1,65	1,65
Wakal		1,62			1,62	1,62
Tharka		2,87			2,87	2,87
Dalal Nala		2,86	••	••	2,86	2,86
Gurria		18	••	••	18	18
Wagla	••	17	••	••	17	17
Srasavari	••	5	••	••	5	5 92 05
Rampuri Dabfit		83,95		••	83,95	83,95
Piplaya		1,76		••	1,76	1,76
Samnapur	••	10	••	••	10	10

STATEMENT NO.13-contd. Expenditure during

		Expenditure during the	Expenditure	
Nature of expenditure	Non-Plan	Plan Centrally Sponsored C	Central Plan Total	to end of
		Schemes	Schemes	2007-08
		(Rupees	s in thousand)	

EXPENDITURE HEADS(CAPITAL ACCOUNT)-

C - CAPITAL ACCOUNT OF ECONOMIC SERVICES-contd.

(d) Capital Account of Irrigation and Flood Control-contd.

101 -Sur	face W	ater-contd.
----------	--------	-------------

of Surface Water Conta.				
Gadaria Jalasaya	 67,30	 	67,30	67,30
Gurra	 26,81	 	26,81	26,81
Gadarwara Kheda	 18,99	 	18,99	18,99
Bagdari Tank	 2,53	 	2,53	2,53
Navalgaon Teenkata	 1,64,22	 	1,64,22	1,64,22
Likhdi	 24,11	 	24,11	24,11
Bohana Nala	 1,39,65	 	1,39,65	1,39,65
Bahmanipura Tank	 1,96	 	1,96	1,96
Jamunia Jalasaya	 34,19	 	34,19	34,19
Gangai Jalasaya	 44,78	 	44,78	44,78
Sigodi Tola	 18,57	 	18,57	18,57
Palamau Tank	 1,00,77	 	1,00,77	1,00,77
Jahavari Tank	 1,35	 	1,35	1,35
Tiwada Kamath	 2,00	 	2,00	2,00
Baji Pani Khurd	 9,83	 	9,83	9,83
Bejae Pani	 22,06	 	22,06	22,06
Padaria Rad	 8	 	8	8
Sahaba Tank	 10	 	10	10
Gamakhar Tank	 1,98	 	1,98	1,98
Ratan khedi Tank	 2,37	 	2,37	2,37
Daud Basoda Tank	 1,61	 	1,61	1,61
Rampur Tank	 8,21	 	8,21	8,21
Sunder Pura Tank	 4,72	 	4,72	4,72
Dhania khedi	 53,25	 	53,25	53,25
Bajari Tank	 73,35	 	73,35	73,35
Pipalaya Goli	 1,88,13	 	1,88,13	1,88,13
Khuryave Tank	 13,77	 	13,77	13,77
Bhaglia Tank	 2,40	 	2,40	2,40
Siptan Diversion	 3,48	 	3,48	3,48
Vagda Tank	 4,01	 	4,01	4,01
8 Wear on Gujali River	 1,45,46	 	1,45,46	1,45,46
Bakhtuni wear	 30	 	30	30
Hamaria	 3,93	 	3,93	3,93

	S	TATEMENT NO.13-contd.			
		Expenditure during	the year		Expenditure
Nature of expenditure	Non-Plan	Plan Centrally Sponsored	Central Plan	Total	to end of
		Schemes	Schemes		2007-08
		(Rup	ees in thousand)		

EXPENDITURE HEADS(CAPITAL ACCOUNT)-

$\textbf{C-CAPITAL\ ACCOUNT\ OF\ ECONOMIC\ SERVICES-} contd.$

(d) Capital Account of Irrigation and Flood Control-contd.

101	-Surface	Water-co	ntd

or surface water conta.					
Kalia Khan Tank		97	 	97	97
Naya Bhalohaida Tank	••	22	 	22	22
Hanoti Tank		40,00	 	40,00	40,00
Beja Nagri Tank		46	 	46	46
Khana khedi Bharkhedi Tank	••	93,81	 	93,81	93,81
Visan khedi Tank		57,32	 	57,32	57,32
Jodkhia Tank		46,71	 	46,71	46,71
Baghimata Tank		10,47	 	10,47	10,47
Temla Tank		1,19,19	 	1,19,19	1,19,19
Ghira Tank		11,98	 	11,98	11,98
Mohra		31,14	 	31,14	31,14
Rajapur		13,21	 	13,21	13,21
Pitambar Gat		6,26	 	6,26	6,26
Chakera		45	 	45	45
Chorghadi		10	 	10	10
Bejora		21,39	 	21,39	21,39
Gureha Nala		1,52	 	1,52	1,52
Devra Hatai Jalasaya		41,59	 	41,59	41,59
Alipur		3	 	3	3
Sukhnala Jalasaya		5,43	 	5,43	5,43
Vijaypura		1	 	1	1
Tincemar Pani Jalasaya		1,29,75	 	1,29,75	1,29,75
Badona Jalasaya		23	 	23	23
Gadholi Jalasaya		9,68	 	9,68	9,68
Mesa Beer Moh		2,57	 	2,57	2,57
Jhiria Jalasaya		88	 	88	88
Pasa Jalasaya		3,07	 	3,07	3,07
Mada Jalasaya		93,76	 	93,76	93,76
Sigrampur Jalasaya		4,24	 	4,24	4,24
Thanameli Jalasaya		10,53	 	10,53	10,53
Pati Maharajsingh		42	 	42	42
Magarie Jalasaya		7,05	 	7,05	7,05
Karria Jalasaya		7	 	7	7

	S	TATEMENT NO.13-contd.			
		Expenditure during	the year		Expenditure
Nature of expenditure	Non-Plan	Plan Centrally Sponsored	Central Plan	Total	to end of
		Schemes	Schemes		2007-08
		(Rup	ees in thousand)		

EXPENDITURE HEADS(CAPITAL ACCOUNT)-

$\textbf{C-CAPITAL\ ACCOUNT\ OF\ ECONOMIC\ SERVICES-} contd.$

(d) Capital Account of Irrigation and Flood Control-contd.

101 -Surface	Water-contd.
--------------	--------------

of -Surface water-contu.				
Devhari Jalasaya	 10,41		 10,41	10,41
Jhirva Bhagaria Jalasaya	 5,34		 5,34	5,34
Kumhar Nala Jalasaya	 23,48		 23,48	23,48
Nimna Jalasaya	 27,23		 27,23	27,23
Echhadevi Jalasaya	 2,88		 2,88	2,88
Madi Kanunogo Shadora	 32,17		 32,17	32,17
Narsukheda Tank	 19,22		 19,22	19,22
Kova Additional	 6,63		 6,63	6,63
Keran Diversion	 83,09		 83,09	83,09
Pyasi Tank	 1,09		 1,09	1,09
Sonad Stop Dam	 6,50		 6,50	6,50
Kakda Stop Dam	 24		 24	24
Shahpur Dhyanpur	 5,17		 5,17	5,17
Vamnavar	 2		 2	2
Emelee Thana	 2,34		 2,34	2,34
Sodia Jalasaya	 79,47		 79,47	79,47
Khlala Jalasaya	 76,14		 76,14	76,14
Kavalia Tank	 91,05		 91,05	91,05
Sagaree Jalasaya	 19,40		 19,40	19,40
Bhaikhag	 1,65		 1,65	1,65
Bhekapur Baraj	 1,10,14		 1,10,14	1,10,14
Budasa Tank	 86		 86	86
Bija Nagari	 16,78		 16,78	16,78
Khana khedi Barkhedi	 40,09		 40,09	40,09
Vajapa Jayar	 54,41		 54,41	54,41
Vijana Khedi	 3,42		 3,42	3,42
Khotri Tank	 72		 72	72
Khejadiya	 73,69		 73,69	73,69
Dhamania Tank	 29,57		 29,57	29,57
Mugalia Kot	 5		 5	5
Satpon Tank	 5,28		 5,28	5,28
Gawakhedi Tank	 1,03,65	••	 1,03,65	1,03,65
Teetoria Tank	 43,17	••	 43,17	43,17

Nature of expenditure

Non-Plan

Non-Plan

Plan

Expenditure during the year

Centrally Sponsored

Central Plan

Total

to end of

Schemes

Schemes

(Rupees in thousand)

EXPENDITURE HEADS(CAPITAL ACCOUNT)-

C - CAPITAL ACCOUNT OF ECONOMIC SERVICES-contd.

(d) Capital Account of Irrigation and Flood Control-contd.

Total - 101		3,56,08,90	 	3,56,08,90	12,13,90,51 4,09,21,15
Other Works each costing Rs.one crore and less		2,17,51,25	 	2,17,51,25	4,58,39,69 2,32,03,34
Ledi Tank		74,46	 	74,46	74,46
Parabali Tank		3,65,44	 	3,65,44	3,65,44
Kavwa Tank		19,21	 	19,21	19,21
Jharkheda Tank		10,20	 	10,20	10,20
Pachapura Tank		10,26	 	10,26	10,26
Halya khedi Tank		8,13	 	8,13	8,13
Kalapeepal Tank		63,43	 	63,43	63,43
Jharkheda Goa LTS		74,40	 	74,40	74,40
Himmatpur Tank		9,83	 	9,83	9,83
Bamsee Tank		52,23	 	52,23	52,23
Neemkheda Tank		1,66,23	 	1,66,23	1,66,23
Rooleka Tank		1,35,40	 	1,35,40	1,35,40
Pipalia Khat		2,79,02	 	2,79,02	2,79,02
Vosgaon Tank		17,18	 	17,18	17,18
Panvadi Tank		5	 	5	5
Srinagar Tank		5	 	5	5
Kelashpura Tank		8	 	8	8
Kachalia Tank		1,30	 	1,30	1,30
Kavarpura Tank		2,73	 	2,73	2,73
Piploda lalganj Tank		40,30	 	40,30	40,30
Jal Khedi Tank	••	20	 	20	20
Edoko Tank		31	 	31	31
Sakhani Jageer		40,36	 	40,36	40,36
Paladari Tank		11	 	11	11
Kameri Tank		6	 	6	6
Valoda Karona Tank		44	 	44	44

Figures in bold font represent balances of composite State of M.P. yet to be allocated between M.P. and Chhattisgarh as per M.P. Re-organisation Act, 2000.

Nature of expenditure	Non-Plan	Plan	Centrally			Total	Expenditure to end of 2007-08
EXPENDITURE HEADS(CAPITAL	L ACCOUNT)-	-					
C - CAPITAL ACCOUNT OF EC	CONOMIC SE	RVICES	S-contd.				
(d) Capital Account of Irrigation	and Flood Cor	ntrol-con	td.				
4702 -Capital Outlay on Minor Irriga	ation-contd.						
102 - Ground Water –							
Construction of Tubewells in Hogabad and Narsinghpur Districts Deepening of Wells through							14,43,16
boring and blasting							2,75,65
Construction of 90 deep tubewe							4,10,95
Construction of 62 Deposit tube			••		••	••	72,58
Investment in Madhya Pradesh I Irrigation Corporation Bhopal	LIπ 						5,85,83
Construction of 1000 Shallow Tube wells							25,73,47
Irrigation, Soil Conservation and Area Development (Repairs and maintenance)	<u>d</u>						56,50
Construction of Tube well in Gy	valior			••			1,12,68
Construction of Tube well in Jal							7,46,92
Other Projects each costing Rs.one crore and less		3,42,	04			3,42,04	18,50,16 5,31,51,06
Total - 102		3,42,	04	••		3,42,04	41,52,92 5,71,26,04
789 -Special component plan for so	cheduled caste	s-					
Construction of Bondula Nala P	roject						3,26,04
Junapani Tank							1,76,61
Dhurra Tank							1,70,52
Bagla Tank, Ujjain							2,17,35
Barkheda Baramad Tank		1,59,	10			1,59,10	3,37,33
Banda Tank		34,				34,54	2,15,79
Rampuria Tank			00			5,00	1,13,13
Kahijara Tank		,				·	80,65
Panda Jalasaya							95,94
Upper Chandia	••	3	 47			3,47	18,13
Kalia			97	••		2,97	6,10
120110	••	2,	- 1	••	••	2,21	0,10

Figures in bold font represent balances of composite State of M.P. yet to be allocated between M.P. and Chhattisgarh as per M.P. Re-organisation Act, 2000.

Nature of expenditure	Non-Plan	Plan	Expenditure during the Centrally Sponsored Schemes (Ruper	Total	Expenditure to end of 2007-08
EXPENDITURE HEADS(CAPIT	AL ACCOUNT)-				
C - CAPITAL ACCOUNT OF	ECONOMIC SE	RVICES	-contd.		
(d) Capital Account of Irrigation	on and Flood Con	trol-cont	d.		
4702 -Capital Outlay on Minor Irr	rigation-contd.				
789 -Special component plan for	scheduled castes	s-concld.			
Parsin		40,0		 40,01	43,15
Chanari		26,3		 26,33	30,73
Tolan Khapa				 	9,92
Hirva Sednet				 	29,24
Jamalapani				 	19,56
Khori Jalasaya				 	53,25
Bhandargodi				 	15,51
Beejepani				 	35,70
Palamau				 	20,45
Chargaon Karwal				 	87
Silota Jalasaya				 	31,54
Tiwada Kamath				 	98,98
Dilawar Mohgaon				 	26,58
Bhajipani Khurd				 	1,12,02
Borkheda Baramad				 	4,28
Other Construction Works		31,67,6		 31,67,66	81,07,41 5,68,17
Total-789		34,39,0		 34,39,08	1,03,96,78 5,68,17
794 -Special Central assistance to Other Works/Schemes	for Tribal sub-pla 	an-		 	30,94 9,01,40

Figures in bold font represent balances of composite State of M.P. yet to be allocated between M.P. and Chhattisgarh as per M.P. Re-organisation Act, 2000.

Nature of expenditure	Non-Plan	Plan Centra			Total	Expenditure to end of 2007-08
EXPENDITURE HEADS(CAPIT	AL ACCOUNT)-					
C - CAPITAL ACCOUNT OF I	ECONOMIC SEI	RVICES-contd				
(d) Capital Account of Irrigatio	n and Flood Con	trol-contd.				
4702 -Capital Outlay on Minor Irr	igation-contd.					
796 -Tribal area sub plan-						
Vaiga Pipadia		2,09			2,09	32,93
Bam Hodi		11,52			11,52	4,16,18
Mahigaon Tank		••			••	4,07,81
Bhainsatori Tank		••				7,18,46
Jhiri Tank			••			1,20,77
Wanujkhedi			••			1,32,95
Naharkhedi Tank				••		3,34,81
Jitu Thana				••		1,41,20
Jaliyapani Tank						5,41,06
Jamapati Tank				••		1,73,25
Dokarwani Tank						1,39,82
Kalponda Tank						72,22
Badi Babdi Tank						1,07,63
Daulatpur Tank		••			••	1,01,98
Roopgarh Tank		••			••	3,85,43
Indira Gandhi Tank		••			••	4,01,74
Karam Diversion						4,37,79
Man Sarovar Tank						5,51,88
Fuledi Tank						2,60,40
Gwara Tank						2,13,57
Lalpur Tank			••			82,01
Dugaria Tank						1,44,25
Maliwada Tank			••			45,07
Kadhari Tank						1,74,49
Jujhari Tank						1,05,67
Matgaon Tank						1,13,18
Jatarnala Tank						1,91,92
Chakhala Tank				••		3,70,97

Nature of expenditure	Non-Plan	Plan	Expenditure d Centrally Spor Schemes	nsored		Total	Expenditure to end of 2007-08
EXPENDITURE HEADS(CAPI	TAL ACCOUNT)-						
C - CAPITAL ACCOUNT OF	ECONOMIC SEI	RVICES	-contd.				
(d) Capital Account of Irrigati	on and Flood Con	trol-cont	d.				
4702 -Capital Outlay on Minor In	rigation-contd.						
796 -Tribal area sub plan-contd	l.						
Ghutana Tank				••			48,01
Atariya Tank		46,6	52	••		46,62	1,88,20
Raj Dongari		72,9	92	••		72,92	2,56,21
Dhanora Tank		4,0)7			4,07	1,29,12
Bandhan Tank				••			25,09
Kutmeli Tank		59,5	50			59,50	1,31,83
Khairi Peka Tank			••				1,36,92
Silwani Tank		13,7	71			13,71	57,18
Baradha Tank		24,3	35			24,35	25,34
Shivsagar Tank		5,2	25			5,25	5,96,69
Banspura Tank						••	1,25,04
Nawalpura Tank		36,3	32		••	36,32	7,09,64
Gadi Galwar Tank				••	••		13,93
Gorakhpur Tank				••	••		1,22,03
Malwadhar Tank		1,9	93			1,93	12,10
Lawar Tank		23,0)9			23,09	45,88
Chirwali Tank		2,2	27			2,27	17,29
Rachho Tank		2	25			25	1,85
Ghataka Tank							29,89
Manadehi Tank		3,7	78			3,78	34,54
Nargi Tank							90,22
Ram Nagar Tank		2,8	31			2,81	1,83,38
Kishanpur Tank							3,40
Chutkighar Tank							78,67
Baraka Tank							1,72,69
Lahsuna Tank							91,67
Basantpura Tank		54,2	21			54,21	2,56,63
Sehra Tank		10,9	97			10,97	1,18,03
Simaria Tank							47,63
Jhapi Tank							75,07

Nature of expenditure	Non-Plan	Plan	Expenditure during the Centrally Sponsored Schemes (Rupea	Total	Expenditure to end of 2007-08
EXPENDITURE HEADS(CAPITA	L ACCOUNT)-				
C - CAPITAL ACCOUNT OF E	CONOMIC SER	VICES	S-contd.		
(d) Capital Account of Irrigation	and Flood Cont	rol-con	td.		
4702 -Capital Outlay on Minor Irrig	gation-contd.				
796 -Tribal area sub plan-contd.					
Malhan Tank				 	1,03,81
Pondi Jetgarh Tank				 	2,49,36
Pahadia Tank				 	10,07
Imarati Tank				 	5,88
Mudaria Tank				 	10,24
Dongara Tank				 	8,69
Shyamgiri Tank				 	53,43
Chharch Tank (Shivpuri)		1,53,9	95	 1,53,95	3,62,67
Hardua L.I.S.				 	88,06
Ragadgaon Tank		2,	75	 2,75	1,27,49
Morai Tank				 	73,99
Kalpur Tank				 30	28,93
Dabari Tank				 15	4,02
Galawati Tank		2,57,		 2,57,13	13,30,54
Junapani Tank		95,0		 95,68	2,46,27
Ambadand Tank				 	1,34,96
Namdad Tank				 	50,59
Bilidad Tank				 	1,26,27
Chhapri Tank				 	92,42
Gogdi Tank		1,13,		 1,13,88	14,78,64
Abdullapura Tank		77,		 77,37	84,40
Ukala Tank				 	2,12
Jamunjhiri Tank I				 	53,07
Amghat Tank				 	5,41
Kiradia Tank		15,0		 15,66	2,16,55
Madawati Tank		8,66,	05	 8,66,05	8,79,87
Imlai Tank		9		 99	11,22

8,22

8,22

72,96

Saroli Jalasaya

Nature of expenditure	Non-Plan				Total	Expenditure to end of 2007-08
EXPENDITURE HEADS(CAPIT	AL ACCOUNT)-					
C - CAPITAL ACCOUNT OF	ECONOMIC SEI	RVICES-co	ntd.			
(d) Capital Account of Irrigation	on and Flood Con	trol-contd.				
4702 -Capital Outlay on Minor Ir	rigation-contd.					
796 -Tribal area sub plan-contd						
Doli Tank						1,64,88
Hari Tikur Tank						40
Patharia Jalasaya		1,39	••	••	1,39	44,47
Junewani		••	••	••		12,95
Murgi Tola Jalasaya		67,50	••	••	67,50	1,18,14
Kari Dongri						1,24,55
Silota Jalasaya						2,39
Patharkhok						1,99
Paramhansi Tank		2,41			2,41	1,53,76
Swami Sagar Tank		••		••		21,15
Lidhari L.I.S,		1,86			1,86	22,36
Ralawati Tank		••		••		1,00,00
Kalda			••			1,98,56
Roopadi Roopada Tank			••			42
Pipalya Khushal Tank						1,05,41
Umardhana Tank						34,31
10 successful Tube Wells in Bankhedi Block						6,66
Manakpura Tank						45
Semalkhedi Tank						49
Holimal Tank		24,90			24,90	1,50,17
Kharam Reserviour		5,65			5,65	18,36
Mamadia Tank		1,05,74			1,05,74	1,07,83
Dhokhara Tank						47
Tambelia Tank		75,17			75,17	75,66
Champura Tank						1,26
Bedia Tank						41
Dilawara Tank		54,38			54,38	3,33,91
Kirman Tank		1,70,36			1,70,36	1,74,28
Shergarh Tank					••	1,12,54
Jumania Jalasay		39,08			39,08	86,90
Yerma LIS		•			••	5,15
Rumaria Jalasay	••				••	5,63

		Expenditure during	the year		Expenditure
Nature of expenditure	Non-Plan	Plan Centrally Sponsored	Central Plan	Total	to end of
		Schemes	Schemes		2007-08
		(Rupe	ees in thousand)		

- EXPENDITURE HEADS(CAPITAL ACCOUNT)-C CAPITAL ACCOUNT OF ECONOMIC SERVICES-contd.
 (d) Capital Account of Irrigation and Flood Control-contd.

4702 -Capital Outlay on Minor Irrigation-contd.

796 -Tribal area sub plan-contd.

6 - I ribal area sub plan-contd.					
Koparia Tank	 				16
Pitkoti Jalasay	 				72
Cheraipani Jalasay	 1,16,31			1,16,31	1,28,96
Rock cutting work in Mashini Nala	 				87
Kashmiri Nala	 				1,82
Lud Jalasay	 1,20,45			1,20,45	1,67,66
Kolpur Tank	 				17,05
Bargi Jalasay	 				93,02
Madia God Tank	 				22,22
Salaiya Tank	 12,01			12,01	55,27
Maharajpur Tank	 				17,56
Patna Tank	 				27,17
Charkhari Tank	 69	••	••	69	8,54
Pathrapani Tank	 				92
Keet Tank	 				1,10
Mithori Tank	 6,00			6,00	12,05
Hardi Tank	 				25,68
Dewri U.S.O.	 				50
Vardha Udvahan	 	••			46,91
Nishana Jalalshay	 35	••	••	35	36,14
Mor Dongri Tank	 1,80			1,80	3,34
Gunghati Tank	 31	••		31	29,66
Hathi Kund Tank	 	••	••	••	25,58
Khani Amba Tank	 	••	••	••	14,40
Asaar kund Tank	 	••			3,74
Paddi kona Tank	 		••		42
Man Modia Tank	 	••	••	••	2,10
Santapur Tank	 5,40			5,40	8,59
Goria Khedi	 96,54	••		96,54	98,87
Gulardana	 		••		65,11
Kalmoda	 	••			12
Urka L.I.S.	 53,82		••	53,82	70,23
Siyaria	 				30,29
Kahari	 59,46		••	59,46	71,54
Lud	 				88
Inarkund	 2,65		••	2,65	18,65
Udar	 22		••	22	2,02
Jawa Dongari	 19			19	1,42

Natura of avnanditura		Expenditure during the year		Expenditure
Nature of expenditure	Non-Plan	Plan Centrally Sponsored Central Plan	Total	to end of
		Schemes Schemes		2007-08
		(Rupees in thousand)		

EXPENDITURE HEADS(CAPITAL ACCOUNT)-

- C CAPITAL ACCOUNT OF ECONOMIC SERVICES-contd.
- (d) Capital Account of Irrigation and Flood Control-contd.

4702 -Capital Outlay on Minor Irrigation-contd.

796 -Tribal area sub plan-contd.

Khargahana	 2,20	 	2,20	4,19
Bhagwan	 20	 	20	70
Kewalari	 18	 	18	89
Sarai	 67	 	67	92
Silhati	 18	 	18	20
Karonda	 19	 	19	23
Bilaikhar	 10	 	10	17
Kaweli	 	 		1,95
Gay Mukh	 82	 	82	1,16
Bapu tola	 60	 	60	1,58
Padari Khapa	 88,58	 	88,58	1,33,09
Kokan Piparia	 1,43,80	 	1,43,80	1,66,69
Banjar Tola	 82,83	 	82,83	83,33
Dugaria Jalashay	 7,37	 	7,37	7,37
Kunda Jalashay	 35,17	 	35,17	35,17
Bahamani Jalashay	 31,25	 	31,25	31,25
Dandana Jalashay	 10,74	 	10,74	10,74
Vilavar Kala Jalashay	 2,58	 	2,58	2,58
Peepar Tal	 83,43	 	83,43	83,43
Dogalaya Pani Tank	 19,11	 	19,11	19,11
Hansapur Jalashay	 2,79	 	2,79	2,79
Khani Akha	 83,67	 	83,67	83,67
Hardi Tank	 4,75	 	4,75	4,75
Beneka Jalashay	 7,57	 	7,57	7,57
Bandva Jalashay	 1,10,56	 	1,10,56	1,10,56
Badhavatola Jalashay	 5,73	 	5,73	5,73
Kishanpura Tank	 66	 	66	66
Janelpur Jalashay	 72	 	72	72
Lakhanpur Jalashay	 5,78	 	5,78	5,78
Karpa Jalashay	 8,92	 	8,92	8,92

Nature of expenditure	Non-Plan		Expenditure during t Centrally Sponsored Schemes (Rupe		Total	Expenditure to end of 2007-08
EXPENDITURE HEADS(CAPIT C - CAPITAL ACCOUNT OF I						
(d) Capital Account of Irrigation						
4702 -Capital Outlay on Minor Irr	igation-concld.					
796 -Tribal area sub plan-concle	l.					
Picharwahi Jalashay		8,3	9		8,39	8,39
Nanghati Jalashay		13,1	0		13,10	13,10
Chuliakat Jalashay		15,4	8		15,48	15,48
Ghulkari Jalashay		4,0	0		4,00	4,00
Pali Tank		4,6	6		4,66	4,66
Ladia khedi Tank		5,0	7		5,07	5,07
Manakpura Tank		1,0	1		1,01	1,01
Patal Pani		3	5		35	35
Pesanhari ki Tokree		13,8	1		13,81	13,81
Dehari Triveni Tank		5,97,3	8		5,97,38	5,97,38
Other Construction Works		88,87,8		1,10	88,88,92	3,25,67,06 6,66,55,35
Total –796		1,32,84,6	5	1,10	1,32,85,75	5,39,98,94 6,66,55,35
800 -Other expenditure-						
Other Works/Schemes		65,2	1		65,21	20,62,21 1,94,39,48
Total – 800		65,2	1		65,21	20,62,21 1,94,39,48
Total - 4702		5,27,39,8		1,10	5,27,40,98	19,20,32,30 18,56,11,59

Figures in bold font represent balances of composite State of M.P. yet to be allocated between M.P. and Chhattisgarh as per M.P. Re-organisation Act, 2000.

Nature of expenditure	Non-Plan	Plan	Centra			Total	Expenditure to end of 2007-08
EXPENDITURE HEADS(CAPIT	TAL ACCOUNT)-						
C - CAPITAL ACCOUNT OF	ECONOMIC SE	RVICES	S-contd.				
(d) Capital Account of Irrigati	on and Flood Con	trol-cor	ıtd.				
4705 -Capital Outlay on Comman	nd Area Developm	ent –					
190- Investment in Public Sector	or and Other Und	ertaking	s-				
Investment in Agriculture Reand Development Corporation	e-finance on, Bhopal						15,00
Investment in Share Capital Pradesh Land Development	of Madhya Corporation						5,34,04
201-Tawa Project -							
Construction of Field Channe	els						1,20,46
Other works each costing Rs.one crore and less							17,15
Total-201			••				1,37,61
202-Barna-Halali Ayacut -							
Construction of Field Channe	els			50,00	••	50,00	8,14,18
Other works each costing Rs.one crore and less							1,65,68
Total-202				50,00	••	50,00	9,79,86
203-Upper Wainganga Ayacut Construction of Field Channe				6,96,67		6,96,67	34,79,05
Other works each costing Rs.one crore and less							94,34
Total-203				6,96,67	••	6,96,67	35,73,39
205-Gwalior Ayacut - Construction of Field Channe	els			1,33,19		1,33,19	9,43,28
Other works each costing Rs.one crore and less			••				2,55
Total-205				1,33,19		1,33,19	9,45,83
207-Bargi Ayacut - Construction of Field Channe	els			62,77		62,77	12,01,42
208-Chambal Ayacut - Construction of Shallow tube in Chambal Ayacut	ewells						7,97,59
Construction of Field Channe	els						1,55,35
Other works each costing Rs.one crore and less							34,41,99
Total-208					••		43,94,93

Figures in bold font represent balances of composite State of M.P. yet to be allocated between M.P. and Chhattisgarh as per M.P. Re-organisation Act, 2000.

Nature of expenditure Non	-Plan	Plan	Expe Centi	enditure during to cally Sponsored Schemes		Total	Expenditure to end of 2007-08
EXPENDITURE HEADS(CAPITAL AC	COUNT	Γ)-					
C - CAPITAL ACCOUNT OF ECONO	OMIC S	SERVICES	-cont	1.			
(d) Capital Account of Irrigation and I	Flood C	ontrol-con	cld.				
4705 -Capital Outlay on Command Area l	Develop	ment-conc	d.				
210-M.P. Composite Project - Construction of Field Channels							2,09
796 -Tribal area sub plan-							
Other Works/Schemes							24,55
800 -Other expenditure-							
Other Works/Schemes							79
Total - 4705				9,42,63		9,42,63	1,17,69,17 40,34
4711 -Capital Outlay on Flood Control pro 01 - Flood Control – 103 -Civil Works –	ojects –						- 1,2
							(5 (5
Flood control Scheme, Guna Other works each costing Rs.one crore and less		26,	25			26,25	65,65 3,90,65 10,03,46
800 -Other expenditure- Swarnrekha Flood Control Scheme- Phase-II		12,85,	34			12,85,34	17,25,19
Flood control scheme of Sehore district		1,57,				1,57,62	1,57,62
Other works each costing Rs.one crore and less		1,60,				1,60,44	8,88,92 7,58,76
Total - 4711		16,29,	65			16,29,65	32,28,03 17,62,22
Total-(d)-Capital Account of Irrigation and Flood Control	on	20,09,29,	84	12,02,53	1,10	20,21,33,47	1,26,05,55,22 32,06,65,90
(e) Capital Account of Energy -							
4801 -Capital Outlay on Power Projects -							
01 - Hydel Generation –							
001- Direction and Administration -Other works/Schemes		8,	50			8,50	8,50
Investment	••						60,00(x)
052-Machinery and Equipment- Other Works/Schemes							-31 ^(b)
Expenditure on Land Acquisition							(b) -44,23
Bodhghat Project							8,02
Bansagar Project Phase- II							(b) -3,97,55

Figures in bold font represent balances of composite State of M.P. yet to be allocated between M.P. and Chhattisgarh as per M.P. Re-organisation Act, 2000.

⁽b) Minus balance is under examination.

 $[\]hbox{(x)} \quad \hbox{Shown as investment due to reconcilation with department.} \\$

Nature of expenditure	Non-Plan	Plan	Expenditure during to Centrally Sponsored Schemes (Rupe		Total	Expenditure to end of 2007-08
EXPENDITURE HEADS(CAPITAL	L ACCOUNT)-	-				
C - CAPITAL ACCOUNT OF EC	CONOMIC SE	RVICES	S-contd.			
(e) Capital Account of Energy -co	ontd.					
4801 -Capital Outlay on Power Proje	ects –contd.					
01 - Hydel Generation –concld.						
Survey of Micro Hydel Schemes	s					32,55
Omkareshwar Micro Hydel Sch	emes					10,02,16
Maheshwar Micro Hydel Schem	nes					13,04,61
Morand Acquidust Hydel Schen	nes					12,41
Indira Sagar Project		12,49,			12,49,06	-2,61,64,78(x)
Sardar Sarovar project						16,19,87,35
Pench Diversion						12,46,09
Exploration of Power capacity a in Narmada Valley		26,10,			26,10,40	26,10,40
Prevention of pollution in Narm Kshipra and Sone Rivers	nada					7,07,38,31
Narmada Sagar Project						9,33,00
Indira Sagar Project Unit I & III Investment in Share Capital of N						6,60,00,00
Environmental Work Plan (Deposit Work)		5,82,	48		5,82,48	26,84,95
190 -Investments in Public Sector and other Undertakings –						
Investment in Electric Supply C	ompanies					13,19
Investments in Madhya Pradesh Urja Vikas Nigam, Bhopal						68,92
796 -Tribal area sub plan – Other Works/Schemes						74,74
800 -Other expenditure - Investments in National Projects Construction Corporation Limited, New Delhi	S					17,56,73
Survey of Major Projects for De	 evelonment			••		10,00
of Water Resources of Narmada						4,07,47
Other works each costing Rs. one crore and less		8,	81		8,81	42,97
Total - 01		44,59,	25		44,59,25	28,25,58,34 18,37,16

Figures in bold font represent balances of composite State of M.P. yet to be allocated between M.P. and Chhattisgarh as per M.P. Re-organisation Act, 2000.

(x) Minus expenditure is due to more receipts and recoveries on Capital Account during 2004-05.

Nature of expenditure	Non-Plan		enditure during the trally Sponsored Schemes (Rupe	Total	Expenditure to end of 2007-08
EXPENDITURE HEADS(CAPITAL	L ACCOUNT	Γ)-			
C - CAPITAL ACCOUNT OF EC	CONOMIC S	SERVICES-con	td.		
(e) Capital Account of Energy-cor	ntd.				
4801 -Capital Outlay on Power Proje	ects-contd.				
02 - Thermal Power Generation –					
190- Investment in Public Sector as		dertakings-			
Investment for Amarkantak Ther Power extension unit Investment for Satpuda Thermal		58,67,00		 58,67,00	58,67,00
Power extension unit Investment for Malwa Thermal	• ••	1,50,00,00		 1,50,00,00	1,56,00,00
Power Project		95,19,00		 95,19,00	1,35,19,00
796 -Tribal area sub plan Bodhghat Project				 	14,15
797- Transfer from Reserve Funds Deposit Account	and	-1,50,00,00(x)		 -1,50,00,00	-1,69,26,00
800 -Other expenditure- Other Works/Schemes				 	2,09
Total- 02		1,53,86,00		 1,53,86,00	1,80,74,15 2,09
05 - Transmission and Distribution 190- Investments in Public Sector a Payment of Project assistance re from Asian Development Bank t	and other Unceived	ndertakings-			
Investment				 	2,18,37,18
Strengthening of Sub-transmissic Distribution System-Investment		3,01,84,00		 3,01,84,00	6,61,84,00
Investment by State Governmen in Successor Companies of MPEB	t 			 	32,89,00,00
Investment for Transmission System Works of Successor Companies of MPEB		1,65,71,67		 1,65,71,67	2,80,71,67
Investment in share Capital of M. Power Trading Company Ltd.	ſ.P			 	20,00,00

Figures in bold font represent balances of composite State of M.P. yet to be allocated between M.P. and Chhattisgarh as per M.P. Re-organisation Act, 2000.

⁽x) Represent adjustment of expenditure from Electricity Development Fund under Major Head 8229- Development and Welfare Fund (page 331).

Nature of expenditure

Non-Plan

Non-Plan

Plan

Expenditure during the year

Centrally Sponsored

Schemes

Schemes

(Rupees in thousand)

Expenditure

Expenditure

to end of

Schemes

(Rupees in thousand)

EXPENDITURE HEADS(CAPITAL ACCOUNT)-

C - CAPITAL ACCOUNT OF ECONOMIC SERVICES-contd.

(e) Capital Account of Energy-contd.

4801 -Capital Outlay on Power Projects-contd.

05 - Transmission and Distribution-concld.

789- Special component plan for scheduled castes-

Strengthening of Sub-transmission and Distribution System-Investment		30,80,00			30,80,00	40,80,00
Investment for Transmission System Works of Successor Companies of MPEB		21,20,00			21,20,00	36,20,00
796 -Tribal area sub plan-						
Investment for Transmission System works		27,80,00			27,80,00	27,80,00
Strengthening of Sub-transmission and distribution system-Investment		40,20,00			40,20,00	40,20,00
797-Transfer from Reserve Funds and Deposit Account		-1,62,85,00 ^(x)			-1,62,85,00	-3,09,95,00
Total- 05	••	4,24,70,67	••	••	4,24,70,67	43,04,97,85

Figures in bold font represent balances of composite State of M.P. yet to be allocated between M.P. and Chhattisgarh as per M.P. Re-organisation Act, 2000.

Represent adjustment of expenditure from Electricity Development Fund under Major Head 8229- Development and Welfare Fund (page 331).

		DITTI LIVI	LI 1 1 1 1 1 1 1 1 1 1	onta.			
Nature of expenditure	Non-Plan	Plan	Expenditure Centrally Spo Schemes	onsored		Total	Expenditure to end of 2007-08
EXPENDITURE HEADS(CAPITA	AL ACCOUNT	·)-					
C - CAPITAL ACCOUNT OF E (e) Capital Account of Energy-c		ERVICES	-contd.				
4801 -Capital Outlay on Power Pro	jects-concld.						
06 - Rural Electrification – 190 -Investments in Public Sector	r and other Un	ndertaking	s-				
Other Investments							-5,39,64,00 2,21,80,00 (x)
Investment for extension of An Thermal Power House Unit no							1,11,73,00
Assistance to M.P. State Electric Board/Succeeding Companies adjustment of amount payable to Rural Electrification Corporation-Investment	for						1,00,02,00
-			••	••	••		1,00,02,00
Investment for Beersinghpur P Total-06	Project	20,77,0				20,77,00 20,77,00	4,75,92,00 1,48,03,00
10181-00		20,77,0	JU	••	••	20,77,00	2,21,80,00
80 - General – 001-Direction and Administratio Other Works/Schemes 101-Investments in State Electric		4,4	45			4,45	4,45 42,93
Provision for settlement of Guaranteed loans-Investment	1,60,00,00					1,60,00,00	12,11,95,39
Grant to Board for payment of liabilities as per recommendations of Ahluwali	a						20.01.00
Committee-Investment Total-101	1,60,00,00			••	••	1,60,00,00	39,91,00 12,51,86,39
800 -Other expenditure- Investment in share capital	1,00,00,00		··		.	1,00,00,00	12,51,00,59
of M.P.Electricity Board							10,00,00
Other works		99,36,4	49	••	••	99,36,49	5,19,48,19 62,16,25
Total - 800		99,36,4	49	••		99,36,49	5,19,48,19 72,16,25
Total-80	1,60,00,00	99,40,9	94			2,59,40,94	17,71,39,03 72,59,18
Total - 4801	1,60,00,00	7,43,33,	36	••		9,03,33,86	92,30,72,37 3,12,78,43 (x)
Total-(e)-Capital Account	1,60,00,00	7,43,33,	86			9,03,33,86	92,30,72,37

Figures in bold font represent balances of composite State of M.P. yet to be allocated between M.P. and Chhattisgarh as per M.P. Re-organisation Act, 2000. See footnote (B)(iv) on page 319.

Nature of expenditure	Non-Plan	Plan	Expenditure during t Centrally Sponsored Schemes (Rupe		Total	Expenditure to end of 2007-08
EXPENDITURE HEADS(CAPITAL	ACCOUNT)-					
C - CAPITAL ACCOUNT OF EC	ONOMIC SEI	RVICES	-contd.			
(f) Capital Account of Industry ar	nd Minerals -					
4851 -Capital Outlay on Village and	Small Industrie	s -				
101 -Industrial Estates -						
Construction of Building and acquisition and development of land for Industrial Estate Construction of roads, drains, etc				··		8,10,28 76,39,63
Industrial areas/Institutes	. 111					2,43,35
Establishment of Indo-German Tool Room Construction of Rural Work She	 ds					3,09,31 22,38,89
Investment in Electronics Testing Development Centre Survey and Demarcation –Invest		6,50,0	 00		 6,50,00	14,00 15,71,28
Land Acquisition, Survey and Demarcation Infrastructure Development		3,0 4,01,6			3,00 4,01,63	12,02 8,31,74
Acquisition of Land for establish of Special Economic Zone- Investigation	iment stment	11,00,0			11,00,00	31,61,00
Other works each costing Rs.one crore and less						10,00,53 22,97,07
Total – 101		21,54,6			21,54,63	76,30,20 1,24,98,90
102 -Small scale Industries -						
Investment in Provident Investm Company	ent					33,94(x)
Investments in Government Industrial Undertakings						4,90 33,46,24 (x)
Other works each costing Rs.one crore and less	9,92				9,92	89,60 5,74,27
Total - 102	9,92				9,92	1,28,44(x) 39,20,51(x)
103-Handloom Industries- Other works/schemes						18,13

Figures in bold font represent balances of composite State of M.P. yet to be allocated between M.P. and Chhattisgarh as per M.P. Re-organisation Act, 2000.

⁽x) See footnote (B)(ii) on page 319.

	\mathbf{S}	FATEMENT NO				
Nature of expenditure	Non-Plan		ture during the y Sponsored Ce		Total	Expenditure to end of
Nature of expenditure	Non-r ian		•	Schemes	Total	2007-08
			(Rupees i	n thousand)		
EXPENDITURE HEADS(CAPITAL	ACCOUNT)-					
C - CAPITAL ACCOUNT OF ECO	ONOMIC SEI	RVICES-contd.				
(f) Capital Account of Industry and	d Minerals -c	ontd.				
4851 -Capital Outlay on Village and S	Small Industrie	es -contd.				
104 -Handicraft Industries -						
Extension of M.P.H.S.V.						11.00
Headquarter building 105 -Khadi and Village Industries -	••		••			11,00
Investment in share capital of Lea	ther					7 0.00
Development Corporation 107 -Sericulture Industries -						50,00
Sericulture Industries - Sericulture Industries						17,35
Imigation Capilities and other						2,24,91
Irrigation facilities and other construction works at Silk Centre	s	1,10,24			1,10,24	1,85,85
Information Technology	••	6,96			6,96	6,96
ERI Silk Development and Exten	sion					2,04,00
Investment for strengthening of Financial base of M.P. Silk						75,00
Other works/schemes						1,15,95
108 -Power loom Industries- Other works/schemes						39,75
109 -Composite Village and Small	••		••	••		39,73
Industries Cooperatives -						
Investments in Industrial Co-oper	ative					1 40 50
Institutions						1,42,52 13,46,70
Other investments						12,37
Other works each costing						1,76
Rs.one crore and less						5,61,02
Total - 109	••				••	1,56,65 19,07,72
190 -Investments in Public Sector and	nd other Und	ertakings -				
Investment in Madhya Pradesh Industries Corporation						35,00
Investment in Madhya Pradesh						ŕ
Electronics Development Corpora	ation					55,00 ^(b)
Total - 190 789-Special component plan for sch	 odulod oostos			••	••	90,00
Investment in M.P. Leather	eduled castes-	-				
Development Corporation			••			10,00
Investment in Industrial Co-opera						47
Investment in Handloom Co-oper	auves		••			2,05 4,04
Development work for Sericulture	e	28,25			28,25	1,82,28
Industries Grant-in-aid to Co-operative socio	ety					52,93 2,86
2 and to do operative soon	·· · · · · · · · · · · · · · · · · · ·			••	••	13,20

Figures in bold font represent balances of composite State of M.P. yet to be allocated between M.P. and Chhattisgarh as per M.P. Re-organisation Act, 2000. See footnote (b) on page 291.

(b)

Nature of expenditure	Non-Plan	Plan	Centrally			Total	Expenditure to end of 2007-08
EXPENDITURE HEADS(CAPI	TAL ACCOUNT)	_					
C - CAPITAL ACCOUNT OF	ECONOMIC SE	RVICES	-contd.				
(f) Capital Account of Industr	ry and Minerals-c	ontd.					
4851 -Capital Outlay on Village	and Small Industri	es-concld					
789-Special component plan fo	r scheduled castes	s-concld.					
Other schemes each costing			••				6,05
Rs.one crore and less Total - 789		20.7	25			29.25	31,17
1 ota1 - 789	••	28,2	25	••		28,25	1,93,24 1,11,81
796 -Tribal area sub plan -							<u>, , , , , , , , , , , , , , , , , , , </u>
Investment in Government							1,55
Industrial Undertakings							5,21,31
Investment in Sericulture un			••				1,35,00
Development works in induareas/estates and construction	strial on of roads						12,65,51
Other works each costing Rs.one crore and less							5,21,10
Total - 796							1,55 24,42,92
800 -Other expenditure- Other works/schemes							13,08 1,74,10
Total - 4851	9,92	23,00,0	08			23,10,00	86,82,40(2,15,35,62(
4852 -Capital Outlay on Iron and 01 - Mining - 190 -Investments in Public Sec Investment in Tata Iron and Ltd.Bombay Total - 4852	tor and Other Un	dertakinş	gs - 	 	 		35,04 35,04
4853 -Capital Outlay on Non-Fe	rrous Mining						
and Metallurgical Industries 101 - Mineral Exploration and I 1004 - Research and Development Other works/schemes	- Development -						55,33
190 -Investments in Public Sec Other Investments	tor and Other Un	dertaking	 gs-				12,58
796 -Tribal area sub plan - Investment in Public Sector other undertakings Other works	and				 	 	4 39
800 -Other expenditure-							40.05
Other works/schemes Total - 01				••	••	••	18,09 86,43

as per M.P. Re-organisation Act, 2000.
(x) See footnote (B)(ii) on page 319.

Nature of expenditure	Non-Plan	Plan			Total	Expenditure to end of 2007-08
EXPENDITURE HEADS(CAPIT	AL ACCOUNT)	-				
C - CAPITAL ACCOUNT OF	ECONOMIC SE	RVICES	S-contd.			
(f) Capital Account of Industry	y and Minerals-c	ontd.				
4853 -Capital Outlay on Non-Fernand Metallurgical Industries-	_					
02 - Non-Ferrous Metals -						
190 -Investments in Public Secto	or and other Und	lertaking	<u> 5</u> 8 -			
Investment in manganese and other non-ferrous metal indus				 		1,51,65
800 -Other expenditure- Works related to Information Technology		4	92		4,92	14,54
Other works/schemes		',		 		1,03,25 59,35
Total - 02		4,	92	 	4,92	1,17,79 2,11,00
60 - Other Mining and Metallur 190 -Investments in Public Sector						
Investments in the State Mining Corporation		ertaking	s - 	 		51,98 ^{(z}
Investments in the State		ertaking		 		51,98 ⁽ⁱ
Investments in the State Mining Corporation 796 -Tribal area sub plan - Investment in State Mining Corporation		ertaking	 	 		51,98 ^(z) 1,52,84
Investments in the State Mining Corporation 796 -Tribal area sub plan - Investment in State Mining Corporation 800 -Other expenditure- Other works/schemes		ertaking		 		1,52,84 16,45
Investments in the State Mining Corporation 796 -Tribal area sub plan - Investment in State Mining Corporation 800 -Other expenditure- Other works/schemes Total - 60						1,52,84 16,45 2,21,27
Investments in the State Mining Corporation 796 -Tribal area sub plan - Investment in State Mining Corporation 800 -Other expenditure- Other works/schemes				 		1,52,84 16,45
Investments in the State Mining Corporation 796 -Tribal area sub plan - Investment in State Mining Corporation 800 -Other expenditure- Other works/schemes Total - 60	 					1,52,84 16,45 2,21,27 1,17,79
Investments in the State Mining Corporation 796 -Tribal area sub plan - Investment in State Mining Corporation 800 -Other expenditure- Other works/schemes Total - 60 Total - 4853 4854 -Capital Outlay on Cement a Non-metallic Mineral Industr 01 - Cement - 190 -Investments in Public Sector	 and ies -	4,	 92			1,52,84 16,45 2,21,27 1,17,79 5,18,70
Investments in the State Mining Corporation 796 -Tribal area sub plan - Investment in State Mining Corporation 800 -Other expenditure- Other works/schemes Total - 60 Total - 4853 4854 -Capital Outlay on Cement a Non-metallic Mineral Industr 01 - Cement - 190 -Investments in Public Secto Manufacturing Companies	 and ies -	4,	 92			1,52,84 16,45 2,21,27 1,17,79 5,18,70
Investments in the State Mining Corporation 796 -Tribal area sub plan - Investment in State Mining Corporation 800 -Other expenditure- Other works/schemes Total - 60 Total - 4853 4854 -Capital Outlay on Cement a Non-metallic Mineral Industr 01 - Cement - 190 -Investments in Public Secto Manufacturing Companies Total - 4854	 or and other Und 	4,	 92		 4,92	1,52,84 16,45 2,21,27 1,17,79 5,18,70
Investments in the State Mining Corporation 796 -Tribal area sub plan - Investment in State Mining Corporation 800 -Other expenditure- Other works/schemes Total - 60 Total - 4853 4854 -Capital Outlay on Cement a Non-metallic Mineral Industr 01 - Cement - 190 -Investments in Public Secte Manufacturing Companies Total - 4854 4858 - Capital Outlay on Engineer 60 - Other Engineering Industri	or and other Und ring Industries -	4, lertaking	 92	 	 4,92	1,52,84 16,45 2,21,27 1,17,79 5,18,70
Investments in the State Mining Corporation 796 -Tribal area sub plan - Investment in State Mining Corporation 800 -Other expenditure- Other works/schemes Total - 60 Total - 4853 4854 -Capital Outlay on Cement a Non-metallic Mineral Industr 01 - Cement - 190 -Investments in Public Secto Manufacturing Companies Total - 4854 4858 - Capital Outlay on Engineer	and other Und or and other Und ring Industries - es - ector and o achinery	4, lertaking	 92	 	 4,92	1,52,84 16,45 2,21,27 1,17,79 5,18,70

Figures in bold font represent balances of composite State of M.P. yet to be allocated between M.P. and Chhattisgarh as per M.P. Re-organisation Act, 2000. See footnote (a) on page 289.

Nature of expenditure	Non-Plan	Plan	Expenditure Centrally Sp Scheme	onsored Ce		Total	Expenditure to end of 2007-08
EXPENDITURE HEADS(CAPITAI	L ACCOUNT)-						
C - CAPITAL ACCOUNT OF EC	CONOMIC SER	RVICES	S-contd.				
(f) Capital Account of Industry a	nd Minerals-co	ntd.					
4860 -Capital Outlay on Consumer I	ndustries -						
01 - Textiles -							
004 -Research and Development -Other works/schemes							50,00
190 -Investments in Public Sector							,
and other Undertakings - Investments in Textile Mills/Con	rporations						5,34,53
Total - 01			••	••			5,84,53
03 - Leather - 190 -Investments in Public Sector							
and other Undertakings - Investments in Leather Factories Corporations							1,03,31
04 - Sugar -							
190 -Investments in Public Sector and other Undertakings - Investments in Sugar Mills/Com 05 - Paper and Newsprint -	panies						1,59,18
190 -Investments in Public Sector and other Undertakings -							
Investments in Paper Manufacturing Mills 60 - Others -							1,69,73
600 -Others - Development in Sericulture Indu 796 -Tribal area sub plan -	ıstry						12,00
Investments in the Textile Mills/Corporation etc.							1,66,76
Total - 60				••		••	1,78,76
Total - 4860			••				11,95,51
4875 -Capital Outlay on Other Indus 60 -Other Industries –	tries –						
004 -Research and Development -Other works/schemes							2,14,98
796 -Tribal area sub plan -							
Investment in the Share Capital							
Pradesh Trade and Investment F Corporation Limited	acilitation				••		2,00
Investments in the share capital of Industrial Development Corp	oration						5,82,63
Other works each costing	••		•			••	
Rs.one crore and less Total - 796			••			••	5,84,86
Figures in bold font represent ba	lances of compo	site Sta	te of M.P. ve	 t to be alloca	nted between M	 P. and Chhatti	

Figures in bold font represent balances of composite State of M.P. yet to be allocated between M.P. and Chhattisgarh as per M.P. Re-organisation Act, 2000.

	SI	TATEMI	ENT NO.13-c				
Nature of expenditure	Non-Plan	Plan	Expenditure of Centrally Spo Schemes	nsored	Central Plan Schemes	Total	Expenditure to end of 2007-08
EXPENDITURE HEADS(CAPITAL C - CAPITAL ACCOUNT OF I (f) Capital Account of Industry 4875 -Capital Outlay on Other Industries —concld.	ECONOMIC SE and Minerals-co		S-contd.	(Rupee	s in thousand)		
800 -Other expenditure -							
Investments in Madhya Prades Audhyogik Vikas Nigam Ltd.,	h Bhopal						34,58,63
Investments in Share Capital o Pradesh Trade and Investment Corporation Limited							31,25
Construction of Commercial-c Sheds for educated unemploye							91,32
Construction of Industrial shed employment for educated uner	nployed persons						64,92
Development of Industrial area land acquisition service charge	es	65,6				65,60	1,70,60
Establishment of clusters- Inve Acquisition of land for Autom Testing track	obile	7,30,0		••		7,30,00 83,00,01	7,50,00 1,82,82,01
Establishment of Mini Tool Ro Establishment of Apparel Park		03,00,0					21,07
Special Economic Zone Construction of Road from Inc		1,00,0	00			1,00,00	2,01,00
Aerodrome to Industrial Area, Other works each costing	Pithampur						25,00
Rs.one crore and less Total - 800		91,95,6	 :1	••	••	91,95,61	1,12,79 1,94,49,68
10ta1 - 800		91,93,0)1	••	••	91,93,01	37,58,91
Total - 4875		91,95,6	51	••		91,95,61	1,94,49,68 45,58,75
4885 -Other Capital Outlay on Indu 01 - Investments in Industrial Fir 190 -Investments in Public Sector Investment in M.P.Financial	nancial Institutio	ns –	S –				
Corporation Investments in State Financial Corporation	60,00,00@	5,00,0	 00			65,00,00	34,74,91 _(y) 2,60,84,00 15,61,72 _(y)
200 -Other Investments – Investment in Provident Investment Company							2,00(x)
Investments in other Industrial Institutions							10,92,74(x)
Purchase of assets of M.P. Financial Corporation	85,12,00					85,12,00	85,12,00
796 -Tribal area sub plan – Investments in Industrial Corp						, ,	13,16,72
Total - 01	1,45,12,00	5,00,0	00			1,50,12,00	3,80,72,91 39,71,18

Figures in bold font represent balances of composite State of M.P. yet to be allocated between M.P. and Chhattisgarh as per M.P. Re-organisation Act, 2000.

Represent conversion of loan into investment.

⁽x) See footnote (B)(ii) on page 319.

⁽y) See footnote(B)(i) on page 319.

Nature of expenditure	Non-Plan	Plan		emes	Central Plan Schemes es in thousand)	Total	Expenditure to end of 2007-08
EXPENDITURE HEADS(CAPITA	,						
C - CAPITAL ACCOUNT OF EC	CONOMIC SE	CRVICES	-contd.				
(f) Capital Account of Industry a	ınd Minerals-c	oncld.					
4885 -Other Capital Outlay on Indus	stries and Mine	rals -conc	ld.				
02 - Development of Backward Ar	reas -						
796 -Tribal area sub plan -							
Investments in State Financial (Corporation		••				
Investments in Industrial Corporations							92,90
Other works each costing Rs.one crore and less							16
Total - 796	••		••	••			1,63,06
Total - 02							1,63,06
60 - Others -						<u></u>	
800 - Other expenditure- Other works/schemes							15,14
Total - 4885	1,45,12,00	5,00,	00			1,50,12,00@	3,80,72,91(z) 41,49,38(z)
Total (f) Capital Account of Industry and Minerals	1,45,21,92	1,20,00,	61			2,65,22,53	6,63,32,21 3,20,01,72
(g) Capital Account of Transport	t –						
5053 -Capital Outlay on Civil Aviat Ol-Air Services-	ion -						
800-Other expenditure-							
Other works/schemes			••				27,84,35
02 - Air Ports -							
001 -Direction and Administration Other works/schemes	n- 						25,47
102 –Aerodromes-							
Construction and Extension of A	Air Strips	4,19,	48			4,19,48	69,58,48
Other works/schemes					••		4,57,14 5,13,78
60 - Other Aeronautical Services -	_						3,13,70
052 -Machinery and Equipment-							
Other works/schemes							1
102 -Navigation and Air Route Se Other works/schemes	ervices-						1,22,57
796 -Tribal area sub plan-	••		-	••	••	••	
Other works/schemes		4.10					8,12
Total - 5053		4,19,	48			4,19,48	1,01,99,97 6,69,95

as per M.P. Re-organisation Act, 2000. See footnote (B)(i)(ii) on page 319. See footnote @ on page 282.

Nature of expenditure	Non-Plan	Plan	Expenditure during the Centrally Sponsored Schemes (Rupee		Total	Expenditure to end of 2007-08
EXPENDITURE HEADS(CAPITA	AL ACCOUNT)-					
C - CAPITAL ACCOUNT OF E	CONOMIC SER	VICES	S-contd.			
(g) Capital Account of Transpor	t -contd.					
5054 -Capital Outlay on Roads and	Bridges –					
01 - National Highways- 337 - Road Works- Other works each costing						
Rs.one crore and less 03 - State Highways -					••	6
001 - Direction and Administratio Other Works/Schemes	n- 					7,14,49
052 -Machinery and Equipment- Other Works/Schemes						2,70,26
101 -Bridges -				••		_,. 0,_0
Construction of Bridge over Narmada River on Hoshangaba Bhopal Road and Approach Ro						1,03,74
Construction of Bridge over Si River on Bhind-Bhander Road	ndh 					1,45,22
Construction of bridge and cul- on Bhopal - Sagar Road No. 13						23,81
Construction of bridge at Devg Gijora Road length 15 kms. (M bridge No. 32)	Iedium					38,16
Tons bridge on Jawar-Sitla Ma	 rg					3,68,61
Ukhama Nala at Jadna Atrola I	•					1,09,23
Construction of bridge on Narr river on Bardi-Piparia Road	mada 	2,	2,63		2,63	5,19,89
Vidisha-Balaghat/Betwa Road 5/4						1,15,46
Sagar-Ganhakota Road Km. 6/ Sunar River	8		2		2	1,25,82
Panna Kon/Kisanganjgarh Amanganj						1,46,97
Barbri-Mahangarh Road						58
Tikamgarh Talbehat-Beohra- Ghanjoshghat						1,48,85
Rajgarh Kali Sindh Soyat Machalpur Road Km.6/4						1,58,01

Figures in bold font represent balances of composite State of M.P. yet to be allocated between M.P. and Chhattisgarh as per M.P. Re-organisation Act, 2000.

Nature of expenditure	Non-Plan	Plan	Expenditure during Centrally Sponsore Schemes (Ru	Total	Expenditure to end of 2007-08
EXPENDITURE HEADS(CAP)	TAL ACCOUNT)-				
C - CAPITAL ACCOUNT OF	F ECONOMIC SEI	RVICES	S-contd.		
(g) Capital Account of Transp	ort -contd.				
5054 -Capital Outlay on Roads a	and Bridges -contd.				
03 - State Highways -contd.101 -Bridges -contd.					
Construction of bridge on Nalkheda-Chhappikheda Road Km. 13/8				 	1,34,79
Rajgarh-Talen across Newa	j River			 	42,83
Bridge-cum-stop Dam at So Chacha Village	mali 			 	29,38
Bridge Construction on Asa at Morena-Sumawali road	n river			 	1,47,41
Bridge construction at Korn River on Bareli Marg 139/6				 	91,32
Chhattarpur KEL/Chandla S Road K.m.31/4	Sornlai 			 	1,16,26
Bornia Bhanjawa Road 1/8 Construction of Bridge on V				 	1,63,74
Tons Bridge on Satna Amar K.M. 17/6				 	26,36
Construction of Bridge on K River on Chandlasakhai-Ma Road at Km. 9/4	togarh			 	29,73
Construction of Bridge on N Rewa at Chaksonati-Kakrah Road at Km. 33/6		15,	,25	 15,25	80,88
Construction of Bridge at Sa Khurai-Pathari Road Km. 9	agar Bina- /6			 	97,95
Construction of Bridge on Nat Samerabag Village main	road			 	94,38
Construction of Bridge on V river Km. 5/2	⁷ aigarga 			 	1,34,30
Bridges and Culverts on Kh Ramgarh Road 22-60 Km.	aramshera 			 	56,91
Ahirgaon-Ramgarh-Mukund Road 29-60 Km.				 	56,07
Construction of over bridge Itarsi-Bhopal Section				 	7,82
Construction of bridge on V River at Betul-Pattan Jhilya Bhilyati Marg Km. 5/10				 	1,12,63
Construction of Betul Railw Bridge at Betul	yay Shiropati			 	2,28,08

		Expenditure during the year	Expenditure
Nature of expenditure	Non-Plan	Plan Centrally Sponsored Central Plan Total	to end of
		Schemes Schemes	2007-08
		(Rupees in thousand)	

EXPENDITURE HEADS(CAPITAL ACCOUNT)-

C - CAPITAL ACCOUNT OF ECONOMIC SERVICES-contd.

(g) Capital Account of Transport -contd.

5054 - Capital Outlay on Roads and Bridges - contd.

03 - State Highways -contd.

101 -Bridges -contd.

1 -Diuges -conta.						
Construction of bridge on Tawa river at Betul-Bhonta Thamda Marg						48,54
Construction of bridge on Tawa river at Sangar Khed-Brandman Km. 2/4		2,91,43			2,91,43	6,64,61
Construction of bridge on Neena river at Sagar-Titli Sanard Marg, Mandi Bamora Km. 11/8						86,27
Construction of R.O.B. at Sagar City near Kalpana Bhawan		23			23	1,76,95
Construction of causeway at Kajrethi Ghat of Sunar river at Kishangarh- Narkheda Paretha Marg Km. 4/8						1,01,23
Construction of over bridge on Damoh-Triagarh Km. 10/4						4,41,47
Construction of bridge/Culvert on Kharamsera-Kirwai-Ramgarh Marg		24,57			24,57	31,54
Construction of Culvert on Ahirgaon-Ramgarh-Mukund Marg- Length 29.60 Km.		2,94,42			2,94,42	3,04,19
Construction of Berasia-Hiloda-Amarha Kawkod Marg	ıt- 					32,86
Construction of R.O.B. at Hoshangabad						37,93
Construction of R.O.B. near Rajkumar Mill at Indore						3,76,74
Construction of bridge on Anas river at Jhabua-Meghnagar Marg		8,62			8,62	1,58,75
Construction of R.O.B. in Khandwa	••		`	••		83,24
Construction of overbridge near Khandwa-Nikela Km. 73/6		30,59			30,59	1,26,75
Construction of over bridge in Nagda						4,12
Construction of R.O.B. at Jawar Phatak, Ratlam		56,86			56,86	5,17,70
Construction of R.O.B. bridge, Dewas				••		3,72,97
Construction of Kali Sindh bridge on Naldheda-Chapikheda Road Km. 13/8						16,23

Nature of expenditure	Non-Plan	Plan	Expenditure during the Centrally Sponsored Schemes (Rupe	Total	Expenditure to end of 2007-08
EXPENDITURE HEADS(CAPI	ΓAL ACCOUNT)-				
C - CAPITAL ACCOUNT OF	ECONOMIC SER	VICES	S-contd.		
(g) Capital Account of Transp	ort -contd.				
5054 -Capital Outlay on Roads as	nd Bridges -contd.				
03 - State Highways -contd.					
101 -Bridges -contd. Construction of bridge on Ka at Dewala Bihar-Kethlai Mar	rg			 	1,41,89
Construction of bridge on Pa at Km. 22/8 of Kalapipal-Kh				 	87,73
Construction of bridge on Ko Km. 3/10 at Sathal-Machalp				 	77,64
Construction of bridge on Ka Biabara Marg at Khaspura-K Marg Km. 7/6				 	26,16
Construction of bridge on M at Badoni-Arona Marg Km.				 	29
Construction of bridge on Si near Parechgaon at Lahar-An Marg Km. 15/6		7,	55	 7,55	5,72,70
Construction of bridge on Na River at Dindori-Mudki-Mus Marg Km. 1/4				 	75,29
Bridge on Kalisindh river 19 Dagjirapur (6 th Phase)				 	3,59
Construction of bridge on Ne at Chatukheda to Wamlewa				 	63,95
Construction of bridge on Pi Nala at Gangapur Mahidpur road in Km.20/4		1,50,	39	 1,50,39	2,12,04
Construction of bridge on Ch Kalisindh river at Alot Bado Km.10/2 and bridge on Kach river Km.9/10	t road			 	1,73,77
Construction of bridge on Kariver at Neemuch Sakalkhed	alisindh i road	1,	74	 1,74	1,07,69
Construction of bridge at Kn Baghari river on Dharbori G Length 100 metre				 	32,27
Construction of bridge on Ut river at Burhanpur Dehaltai 1 Km.22/2		19,	71	 19,71	77,53

		Expenditure during the year					
Nature of expenditure	Non-Plan	Plan Centrally Sponsored	Central Plan	Total	to end of		
		Schemes	Schemes		2007-08		
		(Rupe	ees in thousand)				

EXPENDITURE HEADS(CAPITAL ACCOUNT)-

C - CAPITAL ACCOUNT OF ECONOMIC SERVICES-contd.

(g) Capital Account of Transport -contd.

5054 -Capital Outlay on Roads and Bridges -contd.

03 - State Highways -contd.

101 -Bridges -contd.

Construction of bridge on Dalki river at Khandwa Baroda road Km.88/8					55,83
Construction of Veda Setu including stop dam in Km.1/8 of Mangawa Porakh road					75
Construction of bridge on Siraye river in Km.92.15, ½-4 of Manpur Bagadia road					4,78
Construction work of bridge on Karaye river in Km.6/12 of Umari Phooph road	30,9	97	· · ·	30,97	1,50,99
Construction work of bridge on Kwari river in Km.3/4 of Rampur Gowara road		4	· · ·	4	3,21
Construction of bridge on Singh river near Dhoomeshwar temple at Km.12/2 of Kariaoti Badgor road					9,89
Construction of bridge on Sarathi river at Km.2/8 of Khari/Deori Khamdhar roa	d				95,58
Construction work of bridge on Chandar river at Km.7/2-4 of Atari Khairlali Katangi road	n 4,1			4,13	85,50
Construction of bridge on Todia Nala at Km.1/8 of Baraseoni/Katangi road			·	, , , , , , , , , , , , , , , , , , ,	64,89
Construction of bridge on Dev river at Km.7/10 of Hatwa Saradpuri Pala road	d				1,17,56
Construction of bridge on Jhikolighat between Narmada Setu and Sainkheda in Narsinghpur and Raisen					0.01.44
districts (Phase 5) Construction of bridge on Wainganga	6,6			6,66	8,81,44
river at Km.5/2 situated at Ugali Nagarwada road	79,7			79,77	1,20,75
Construction of high level bridge on Wainganga river at Km.11/4 of Didhori to Kawalkhedi road					1,08,45

		Expenditure during the year	Expenditure
Nature of expenditure	Non-Plan	Plan Centrally Sponsored Central Plan Total	to end of
		Schemes Schemes	2007-08
		(Rupees in thousand)	

EXPENDITURE HEADS(CAPITAL ACCOUNT)-

C - CAPITAL ACCOUNT OF ECONOMIC SERVICES-contd.

(g) Capital Account of Transport -contd.

5054 -Capital Outlay on Roads and Bridges -contd.

03 - State Highways -contd.

101 -Bridges -contd.

Construction of bridge on Son river in					
Village Odhani (district Sidhi)		1,07,19	 ••	1,07,19	1,07,42
Madanpur Matoora road Km.19.40	••	19,77	 	19,77	62,88
Jaitwara-Dangdiha-Sohas					
Marg Km.13.92	••	31,83	 	31,83	73,95
Bridge on Moran river on Surjpur					
Lokhandtai Tekana road	••	5,06	 	5,06	26,25
Construction of Kanera bridge on					
Bichhua-Orapani Road	••		 		39,97
Construction of Ton bridge on					
Rewa-Bakiaya Semaria Road			 ••		78,16
Construction of bridge on Sen river at					
Shahdol-Luhar-Keshwahi Marg Km. 9/	2		 		1,65,37
Construction of bridge at Tipan					
river at Shahdol-Jethari-					
Rajendragram Marg Km. 3/8			 		32,52
Construction of bridge at Sipoli ghat					
Between Narsinghpur and Raipur			 		2,04,96
Construction of bridge on Tanwari Riv	er				
at Kherlali Numasar Road			 		5,65
Construction of bridge on Wainganga					
river Seoni-Mugwani Road No.14/10			 		90,21
Construction of bridge on Urmil					
River at Maharajpur-Rodi Marg Km.31	/4		 		7,87,35
Construction of bridge near Umapan or	1				
Kalisindh river			 		2,19,64
Construction of bridge on Sarari river					
at Bhanpur-Bhagadia Marg Km.1/2-4	••		 		69,88
Construction of bridge on Dev river					
Km.10-4/6 at Haldi Tola to Badgawam	or,				
Malawa road			 		2,26,25

Nature of expenditure	Non-Plan	Plan	Expenditure d Centrally Spor Schemes	sored		Total	Expenditure to end of 2007-08
EXPENDITURE HEADS(CAPI	TAL ACCOUNT)-						
C - CAPITAL ACCOUNT OF	ECONOMIC SER	VICES	S-contd.				
(g) Capital Account of Transp	ort -contd.						
5054 -Capital Outlay on Roads a	nd Bridges -contd.						
03 - State Highways -contd.							
101 -Bridges -contd.							
Silwani Sultanganj Road inc Bridge-30 Km.		51,	72			51,72	55,05
Construction of Electer Com at village Sukalia	nplex Bridge						8
Bridge on Pench River at Chandbag gaon Ponia Road		81,	30			81,30	1,03,57
Satna/Sonpul(Naudhara) Bu Bharatpur Marg	dhyasaria 						1,21,67
Jhiria Nalla Bridge-Barnai Nagpur Marg							37,00
Bridge on Syamari River at (Palkuan-Kishangarh Marg	Chhakkarpur 						14
Construction of Bridge on N River between Nadnerdhana							
Naseerabad		3,29,	41			3,29,41	6,65,09
Bridge on Hated River at Ita Dolaria-Tigaria Marg		2,	38			2,38	37,98
Bridge on Khan River at Sav Ujjain Marg	ver-						31,12
Bridge on Parvati River at K	unhan-		••	••	••	••	31,12
Jafar Suryadham			72			72	67,75
Bridge on Tyarma River at A	Abhana-						
Tendukheda-Jabalpur Marg		11,	64	••		11,64	1,93,42
Construction of Bridge on K							
near Chowaraheera-Barkhad Patariatal Village	11-						2,25,68
Construction of Bridge on C	hambal		••		••	••	2,23,00
River at Senpau Chaumela N							91,83
Naina bridge on Chak-Senor							,
Kakaraha Marg -Km. 35/06							23,38
Son bridge on Chitarangi Og	gini						
Ghodawal Marg- Km. 8/4							1,72

4,30

Bankari bridge on Sagar Jinha Marg- Km. 5/8

Nature of expenditure	Non-Plan	Plan	Expenditure d Centrally Spor Schemes	nsored		Total	Expenditure to end of 2007-08
EXPENDITURE HEADS(CAPITAL	L ACCOUNT)-						
C - CAPITAL ACCOUNT OF EC	CONOMIC SEI	RVICES	-contd.				
(g) Capital Account of Transport	-contd.						
5054 -Capital Outlay on Roads and I	Bridges -contd.						
03 - State Highways -contd.							
•							
101 -Bridges -concld.							
Sunar bridge on Sagar Rahali Jabalpur Marg-km. 42/8		41,8	R1			41,81	91,99
Dhasan bridge on Lohari Jaidwa	ra	71,0	31	••	••	41,01	71,77
Marg-Km. ½		9,7	78			9,78	65,14
Bridge on Mevers River at Deer	kheda	Í				ŕ	ŕ
Neemkheda Marg-Km.3/2		1,8	80			1,80	1,80
Kalisindh Bridge on Tarang Jala			7			7	7
Kalisindh Bridge on Tilware Kc			4			4	4
Shivna Bridge on Mandsaeer ne	ar						
Pashupathinath Mandir		1,4	48			1,48	1,48
Bridge on Sindh River at Inderg	arh						
Pichor Marg- Km. 10/4.6		2	27			27	27
Bridge on Aasan River at Bhonp	oura						
Sehonia Marg- Km.2/4		2	21	••	••	21	21
Bridge on Parvati River at Barsa	ıt	_				2.4	2.4
Patodi Marg		2	24		••	24	24
Construction of HL Bridge on T	op		1.5			1.5	1.5
Baskhara Road]	15	••	••	15	15
Construction of Bridge on Dhav River at Sonkhighat Ghuars Bud		24,1	10			24,10	24,10
Other works each costing	ior	24,1	10	••	••	24,10	24,10
Rs.one crore and less		53,34,9	92			53,34,92	1,17,46,17
							65,34,44
Total - 101		70,81,4	47	••		70,81,47	2,63,71,34 65,34,44

Figures in bold font represent balances of composite State of M.P. yet to be allocated between M.P. and Chhattisgarh as per M.P. Re-organisation Act, 2000.

Nature of expenditure	Non-Plan	Plan	Expenditure d Centrally Spot Schemes	nsored (Total	Expenditure to end of 2007-08				
EXPENDITURE HEADS(CAPITAL ACCOUNT)-											
C - CAPITAL ACCOUNT OF ECONOMIC SERVICES-contd.											
(g) Capital Account of Transport	-contd.										
5054 -Capital Outlay on Roads and B	Bridges -contd.										
03 - State Highways -contd. 337 -Road Works -											
Widening of Indore - Ichhawar F							1,07,36				
Widening of Harda-Chhipaner M Sheopur - Bagava - Palampur	larg			••			1,36,56				
Marg (35 kms.) Distt. Morena							28,16				
Gwalior - Rangava-Sumhar- Devgarh-Jajaniya Road (25 kms)	1						1,54,49				
Bhopal Bypass Road Km.22.6	 	2,56,9	 92			2,56,92	94,77,53				
Ashoknagar to Isagarh via Sarasl Dhakoli road-Length 31 km.	khedi- 						2,30,20				
Baktar Doni Shahgang Marg Length 24.60 Km.							4,28,46				
Budhani Rehti Nasrullagang Marg-Length 20 Km.							1,63,53				
Sehor Narsinghgarh Marg-Length 28.20 Km.							4,30,59				
Doraha Ahmadpur Marg-Length 16 Km.							2,83,96				
Ahmadpura Bhojpur Marg-Length 11.80 Km. Construction of Bridge/Culverts							1,90,38				
Vidisha Ashoknagar Marg				••			20,85				
Strengthening of Vidisha-Ashok Marg Km. 12/13.35	nagar 						27,00				
Panagar-Singaldeep-Bhasoli Marg Length 30 Km.							2,88,60				
Samimanabad-Umaria-Dhimar Kheda-Khamtara-Vilayat Kalma Marg 75.6 Km.							11,93,81				
Sitori-Manjho-Katangi Marg Length 32 Km.							1,04,75				
Sihora-Bahoriband- Salaiya Marg 19 Km.							3,20,84				
Chaka Vijay Shahabgarh Kemor Marg-Length 32 Km.							6,41,78				

Nature of expenditure	Non-Plan	Plan	Expenditure dur Centrally Spons Schemes	sored C		Total	Expenditure to end of 2007-08
EXPENDITURE HEADS (CAP	TAL ACCOUNT)	-					
C - CAPITAL ACCOUNT OI	F ECONOMIC SE	RVICES	S-contd.				
(g) Capital Account of Transp	port -contd.						
5054 -Capital Outlay on Roads a	and Bridges -contd.						
03 - State Highways -contd.							
337 -Road Works -contd.							
Nasmighari Marg-Length 2:	5 Km						4,46,89
Katangi Tumsar Marg-Leng							2,58,54
Rewa-Bidsimaria Marg-Ler	•						4,29,57
Tikamgarh-Jatara Marg							3,38,56
Subasara Parasali Marg 7.60		2,13,	47			2,13,47	2,94,15
Ratlam Jhabua Marg (ODR)		, ,					67,07
Jabranal Mahirpur Culvert a						••	6,96,10
Unhel-Ujjain Marg Lengh 2							1,83,46
Nalpur-Nagarpur Marg Len 147.9 Km. Culvert 39	gh 20 Km						1,83,83
Nagda Chhinoda Marg Len	oth 12 Km						1,43,49
Chhindwara-Piparia-Bareli	-			••			17,77
Silwani-Sultanganj Marg Le	-					••	8,61,67
Chhindwara-Bareli Marg				••			10,50,99
Hata-Fatepur-Bajana Marg-				••		••	10,50,55
Length 46 Km.							2,65,26
Sihora-Majgaon-Silodi Mar	g						
Length 89.2 Km.							10,42,61
Construction of road in Indo							
from Mangila to Rau and N chauraha to ring road	aulakha						6,93,20
Lunhera Mandav Marg-Len	 ath 24.60 Km			••	••	••	4,03,31
Kuti Hasalpur Fafund Marg	•			••	••	••	2,07,77
Sawer-Kshipra Marg 20.Kn	_			••	••	••	22,62
1 0	,			••	••	••	22,02
Ataheda Agra, Atawada Ran Length 30.60 Km.							24,22
Bagli Poojapura Kisangarh	Marg-	1 11	00			1 11 00	2.50.00
Length 30.60 Km.	 \ V	1,11,	88	••	••	1,11,88	3,58,99
Batera Bamhori Marg 13.50				••		••	10,30

Raisen-Hoshangabad-Chhindwara-Bareli Marg Length 45.20 Km.

1,66,81

Nature of expenditure	Non-Plan	Plan				Total	Expenditure to end of 2007-08
EXPENDITURE HEADS (CAPI	TAL ACCOUNT)-	•					
C - CAPITAL ACCOUNT OF	ECONOMIC SEI	RVICES	S-contd.				
(g) Capital Account of Transpo	ort -contd.						
5054 -Capital Outlay on Roads an	nd Bridges -contd.						
03 - State Highways -contd.							
337 -Road Works -contd.							
Bhopal-Berasia Marg 29.20 I	Km		30			30	5,66,47
Berasia-Nazirabad-Maksooda Length 41.30 Km.							4,49,88
Chanderi-Pichhor Marg 46 K							1,14,21
Deharda-Isagarh Marg-Lengt		65,	80			65,80	98,23
Sagar-Bareli-Sultanganj Mar Length 42.20 Km.	g- 						7,37,66
Patan Amana Tendukheda M	arg-						
Length 51 Km.	14 20 V		••	••		••	9,78
Binati Madiado Marg-Length Hata-Bariagarh Marg-Lengh			••	••	••	••	2,05,80 2,55,89
Katni-Amanganj-Kisangarh I Length 13.80 Km.						••	2,03,59
Ajnor-Dunda-Badagaon-Len	gth 12 Km						1,40,95
Badgaon Kaktar Swaha Marg Length 13.80 Km.	~						1,21,92
Seoni Katangi Marg-Length		93,	71		••	93,71	3,33,13
Parasia Ikalhera Marg 37 Km	n. Damua					••	6,59,37
Balaghat Samanapur Lamta/F Saltekari Marg-Length 70 Kr							26,49
Itarsi Jamani Dharmkundi Ma	arg						
30.60 Km.						••	1,81,36
Multai Chhindwara Marg- Length 31.60 Km.							2,56,20
Guna Fatehgarh Padon Narsi Marg-Length 80.20 Km.	nghgarh 						2,48
Upgradation of Narwar Chitori to Amola Road-26 Kı							56,06
Upgradation of Rannod Pach Marg- Km.1 to 23	awali 						39,89
Tikamgarh Dhuwara Malhera Marg-Length 27-20 Km.	a 						1,79,65
Panna Amanganj Simaria Ga Damoh Marg-Length 10.60 k		1,30,	01			1,30,01	2,00,64
Widening and strengthening							_
Sirong Marg, Length 18.2 Kr							5,88,67
Widening and strengthening of Ahamadpur Marg, Length 11	• • •						1,99,46
Itarsi-Dhamani-Dharampuri I			••		••	••	1,99,40
Length 30.60 km.		44,	93			44,93	48,24

			VIETVI IVOITO	comu.			
Nature of expenditure	Non-Plan	Plan	Expenditure du Centrally Spon Schemes	sored		Total	Expenditure to end of 2007-08
EXPENDITURE HEADS (CAPI	TAL ACCOUNT)	-					
C - CAPITAL ACCOUNT OF	ECONOMIC SE	RVICES	S-contd.				
(g) Capital Account of Transpo	ort -contd.						
5054 -Capital Outlay on Roads ar							
•	id Bridges -contd.						
03 - State Highways -contd.							
337 -Road Works -contd.							
Pagdal-Shivpura-Biladia Mai	rg,						
Length 13.6 Km.		72,	97			72,97	2,10,97
Adamgarh to Nandabhan Ma	rg,						
Length 11.20 Km.		2,26,	64			2,26,64	4,28,68
Sironj-Berasia Marg- 1to 10	Km.						
Phase 2						••	1,33,85
Pamaria to Kalu-Amkheda M	f arg						
Length 19 Km.		1,85,	34			1,85,34	4,40,79
Haidargarh to Begamganj Ma	arg						
Length 22 Km.		1,31,	72	••		1,31,72	1,35,18
Lateri to Munjala Najeranano	d Marg	4.00				4 00 50	
Length 23.8 Km.		1,98,	69	••		1,98,69	6,81,68
Dungar Singh Jareni Nagar N	-						2.06.00
remaining Part, Length 7.6 K	.m		••	••		••	2,06,89
Silwani Sultan nagar Marg,							12.00
Length 30 Km. Internal road of Byawara urb				••		••	13,08
area, Length 10.12 Km.							50,29
Internal work of Boda Pacho	r Mara		••		••	••	30,29
Length 9.4 Km.	_						3,11,39
Multai Chhindawada Marg,				••	••	••	3,11,37
Length 31 Km.							28,37
Balaghat Samanapur Lamta I	otrigani			••			20,57
Marg							1,57,17
Sawer-Kshipra Marg km.20 (5,32
Sawer Chandrawatiganj Gaut					••	••	-,
Marg Length 19.8 Km.(1/2 t							
and 021 Railway		1,26,	78			1,26,78	2,83,33
Danalaua Danata Mana Lanat	h 20 V	1 12				1 12 07	2 00 40

1,13,87

14,31

61,35

Depalpur Bemta Marg Length 20 Km.

Widening and strengthening of Pipari

Widening of Dewas Mendko Chal Deori Marg Length 19.40 Km.

Udainagar Marg Km 1 to 21

(1 to 20/4)

1,13,87

14,31

61,35

2,88,49

87,12

1,46,65

Nature of expenditure	Non-Plan	Plan	Centrall	nemes	he year Central Plan Schemes es in thousand	Total	Expenditure to end of 2007-08
EXPENDITURE HEADS (CAPITA	AL ACCOUNT)-						
C - CAPITAL ACCOUNT OF E	CONOMIC SER	VICES	-contd.				
(g) Capital Account of Transpor	t -contd.						
5054 -Capital Outlay on Roads and	Bridges -contd.						
03 - State Highways -contd.	C						
•							
337 -Road Works –contd.							
Widening of Totkalan Tok Khu		16	2			16.02	2.05.00
Dewali Marg- Length 15.2 Km Jawaratal Mahadpur Bogapur M		16,0)3	••	••	16,03	2,05,08
Length 19.40 Km.	viaig						36,63
Upgradation and strengthening	of		••	••	••		30,03
Jawara Rignod Sitamau Marg	, 01						
Length 35 Km.		1,68,	30			1,68,30	2,18,87
Upgradation and widening of T	Tal Alot	, ,				, ,	, ,
and Alot Unhil Marg including							
road, Length 23.1 Km.		1,22,	36	••		1,22,86	2,91,83
Mandsaur Sanjit Marg- Km. 1	to 34	2,90,	32		••	2,90,32	3,46,58
Widening and strengthening of	•						
Shyamgarh Parshai Marg							
Length 23.60 Km.					••		2,26,45
Shajapur Dopada Kanad Marg							
Length 23.6 Km.		70,	30			70,30	2,27,17
Upgradation of Arnia Kala Kot	thari					66.21	1.26.06
Kala, Length 14.2 km.		66,2		••	••	66,21	1,36,06
Badod to Alot Marg, Length 13	3.8 Km	1,0)0	••	••	1,00	91,53
Agar Badod Dag Marg, Length 24 Km.							2 61 49
Widening of Khaniadhana Isha	 Jaarh		••	••	••		2,61,48
Marg Length 28 Km.		1,22,	51			1,22,61	1,53,20
Upgradation of Narwar Chitori	 Marg	1,22,	<i>3</i> 1	••	••	1,22,01	1,55,20
to Amola Marg- Km. 1 to 26		28,	14	••		28,14	96,34
Upgradation of Padhawali Ran		,				,	, , , , .
Marg Km. 1 to 23					••		1,86,26
Construction of Deharda Ishag	arh						
Marg upto Kutwara,							
Length 10.6 Km-Culverts 10		12,9	98			12,98	32,00
Construction of Manda Indore							

..

..

..

16,63

4,78

Marg Km. 1 to 13/5-Culverts 9

Padona to Fatehgarh Marg

Length 80 Km.

Nature of expenditure	Non-Plan	Plan Central			Total	Expenditure to end of 2007-08
EXPENDITURE HEADS (CAPIT	AL ACCOUNT)-					
C - CAPITAL ACCOUNT OF E	CONOMIC SER	VICES-contd.				
(g) Capital Account of Transpor	t -contd.					
5054 -Capital Outlay on Roads and	l Bridges -contd.					
03 - State Highways -contd.						
337 -Road Works -contd.						
Diversion of Pachor Chanderi Mungawali Marg, Length 82 k	ζm	6,36,45			6,36,45	15,37,22
Construction of Ghutalia Bam Baguria Marg, Length 19.6 Kr		1,61,86			1,61,86	3,30,20
Upgradation and strengthening Samanpur Bilhera Marg Length 13.4 Km.	g of	1,19,19			1,19,19	2,84,86
Construction of Sagar Kareli Sultanganj Marg Length 42.2	Km					6,86,35
Tikamgarh Dhuwara Malhera Marg Length 27.2 Km.						3,82,07
Panna Amanganj Semaria Gar Damoh Marg Length 13.8 Km		1,30,01			1,30,01	2,01,34
Widening and repairing of Ma aerodrome to Shanichara temp Length 17 Km.	le					98,41
Construction of Noorabad Satl	 nora	••				90,41
Marg Length 4.4 Km.		13,40			13,40	42,33
Widening & Strengthening Block topping Construction of						
on Unitiola Umariya Pan Roac		69,88			69,88	69,88
Naewgaon Bindrai Bardai Roa	ıd	23,16			23,16	23,16
Chhindwada Chand Road		20.20			90.20	on 20
Length 25 Km.		89,39			89,39	89,39
Samaswada Sanch Hirri Khani	nara	1,47	••	••	1,47	1,47

27

38,54

27

38,54

27

38,54

Devari Sonapur Road

Mowad Bonkatta Road

Nature of expenditure	Non-Plan		Expenditure during the Centrally Sponsored Schemes (Rupe	•	Total	Expenditure to end of 2007-08
EXPENDITURE HEADS (CAPI	TAL ACCOUNT)-				
C - CAPITAL ACCOUNT OF	ECONOMIC SE	ERVICES-	contd.			
(g) Capital Account of Transp	ort -contd.					
5054 -Capital Outlay on Roads as	nd Bridges -contd.					
03 - State Highways -contd.						
337 -Road Works -concld.						
Upgradation of Rampayali G Chowki Road	arra 	48,0	7		48,07	48,07
Upgradation on Waraseoni R	Rampayal					
Tumsar Road		1,06,0			1,06,08	1,06,08
Construction of Murar Chith	ora Road	1,72,8	6		1,72,86	1,72,86
Bhitwara Harsi Road		3,89,6	8		3,89,68	3,89,68

2,61,23

3,40,18

2,47,07

1,52,82

1,30,80

1,85,65

3,36,75,87

3,99,41,37

2,61,23

3,40,18

2,47,07

1,52,82

1,30,80

1,85,65

3,36,75,87

3,99,41,37

..

2,61,23

3,40,18

2,47,07

1,52,82

1,30,80

1,85,65

13,76,02,73

17,76,34,85 **29,51,79**

29,51,79

Renewal & Strengthening of Maha -Rajapura Hawai Adda to Sanichara

Construction of Chachoda

Lohadari to Galuri Road

Bhopal Jayshri Nagar Road

Other works each costing Rs.one crore and less

Construction of Myana Naisarai

Tilla to Dharmashori Palhaina Road

Mandir Road

Mrigvas Road

Khoker Road

Total - 337

Figures in bold font represent balances of composite State of M.P. yet to be allocated between M.P. and Chhattisgarh as per M.P. Re-organisation Act, 2000.

Nature of expenditure	Non-Plan	Plan				Total	Expenditure to end of 2007-08
EXPENDITURE HEADS (CAPI	TAL ACCOUNT)-						
C - CAPITAL ACCOUNT OF	ECONOMIC SEI	RVICES	-contd.				
(g) Capital Account of Transpo	ort-contd.						
5054 -Capital Outlay on Roads at 03 - State Highways -contd.	nd Bridges-contd.						
789–Special component plan for scheduled castes-							
Construction of Goganva Bri	idge at						
Panghana Mihalbadi Marg K	m.2/6	59,	57			59,57	59,57
Construction of Bridge over Katanj Nala at chata khedi Dhulkot Asot Marg K.m. 6/4	4	27,:	53			27,53	27,53
Repayment of bond amount		,					38,22,40
Other Works/Schemes		1,93,62,	72			1,93,62,72	2,82,91,73
Total- 789		1,94,49,	82		••	1,94,49,82	3,22,01,23
794-Special central assistance for Tribal sub-plan - Other works each costing Rs.one crore and less 796 -Tribal area sub plan -							1,74,89
Widening and strengthening Rewa-Govindgarh-Sidhi-Sin Bedan Road (101.6 km)	oi groli- 						87,18
Construction of Hitarkhedi - Desali Road				••			27,96
Construction of Guna - Umri Road including bridge and cu			12			12	1,10,33
Batarghat on Budhar Keshwa Road Km.9/2	ali 						14,61
Sidhi-Beohari Road km.54/1	0						20,86
Tipan bridge on Jaidhari. Rajendra Road							51,56
Sona bridge on Betwa- Sohagpur Pachpedi Road							34,43
Construction of bridge on Ba Anjoriab Bamhari Road	injar at 						1,11,19
Kanhan bridge on Lodhikhed	la Km.4/6		3			3	85,85
Nehran bridge on Balaghat L	amta	10,	54			10,64	11,80
Banjar bridge on Baihar Kundehi Km.11/4							36,68
Construction of bridge over Chuchari Salwah road							14,57

Figures in bold font represent balances of composite State of M.P. yet to be allocated between M.P. and Chhattisgarh as per M.P. Re-organisation Act, 2000.

Nature of expenditure	Non-Plan	Plan	Expenditure Centrally Sp Scheme	es S		Total	Expenditure to end of 2007-08
EXPENDITURE HEADS(CAPIT	AL ACCOUNT)-						
C - CAPITAL ACCOUNT OF	ECONOMIC SER	VICES	S-contd.				
(g) Capital Account of Transpo	rt-contd.						
5054 -Capital Outlay on Roads and	d Bridges-contd.						
03 - State Highways-contd.							
796-Tribal area sub plan-contd.							
Widening and strengthening of Rewa-Churhat-Singroli Road U.P. Border	of						64,53
Pondi Cholna Road Bridge or	Sone River						48,94
Sone bridge on Jamuna Porsi Dhruwasi Road							90,70
Tipan bridge on Jaithari-Uma	ri Seoni						54,06
Mohan bridge on Jiyawan Do							86,69
Sone bridge on Shikarganj Chamradol Road 7/8		27,	.31			27,31	9,13,00
Widening and Strengthening of Mandla-Bichhia-Bilaspur Roincluding Culverts		ĺ				·	40,32
Construction of 26 culverts or Bamhari Road in Mandla Dist							81
Widening and strengthening of Mandla Bichhia-Bilaspur Man 48 km. and 90.6 to 94 km.							33,31
Construction of Sewani Singo Dewalgaon khawsi Ladsa Roa							79,48
Construction of Rengasella Cl Road 22.6 km.							1,20,06
Construction of Jat Gwalior K Road 22.10 km. and 40 culver							90,58
Construction of Sirdi Chalala and 25 culverts	Road 17.20						41,16
Construction of Maharajpur Jhagra Road 20 kms.							51,63
Construction of Chandpur De 20.40 km,30 culverts and 5 m							58,37
Construction of Devrikala Sal 21.2 km,24 culverts and 3 me							37,54
Construction of Maharajpur,S 25 km,24 culverts and 2 medi							83,86
Construction of Nandwadi Mo 22.8 km,30 culverts	ohgaon Road 						94,89
Construction of Gorakhpur-G Road and Joint with Padoria V Banjarighat 20 km							1,66,59

		Expenditure during the year	Expenditure
Nature of expenditure	Non-Plan	Plan Centrally Sponsored Central P	lan Total to end of
		Schemes Scheme	s 2007-08
		(Rupees in thous	and)

EXPENDITURE HEADS (CAPITAL ACCOUNT)-

C - CAPITAL ACCOUNT OF ECONOMIC SERVICES-contd.

(g) Capital Account of Transport-contd.

5054 -Capital Outlay on Roads and Bridges-contd.

03 - State Highways-contd.

796-Tribal area sub plan-contd.

o man un cui sus pium comu.						
Asphalting of Rajendragram to Dongri Road						39,83
Construction of Nandhari to Damchari Road						22,72
Construction of damaged bridge on Goi river at Km. 23/80 on Rajpur- Khetia Marg						1,20,45
Construction of bridge on Goi river at Bijapur-Chilkhi Marg		 				2,51,48
Construction of bridge on Sekuli river at Rajgarh Kukshi Marg-						
Length 61/6 Km.	••		••	••		82,86
Construction of bridge on Kunda river at Bristan Sikhel Marg						1,84,12
Construction of bridge on Chadameturatu river at Dindori- Amarkantak Marg Km. 202/2						5,93
Construction of bridge on Budner river at Ghughari Salwah Marg Km.4/4		24,92			24,92	1,76,17
Construction of bridge on Silgi river at Mehadwani Shahpura Marg-Km.13/8		17	 		17	89,65
Construction of bridge on Narmada river at Jabalpur-Narmada-Dhuandhar-Bhedaghat		20,98			20,98	61,86
Construction of bridge on Banaspul- Sidhi Vyohari Marg at Km. 54/10		1,02,59			1,02,59	2,02,43
Construction of Bridge on Devnadi at Rajpur Khajuri Marg						68,00
Bridge on Malgaon River at Pati Bhatki						48,31
Bridge on Narmada River at Ramnagar Patpara Dindori Marg		14,53			14,53	2,50,92

			Expenditure during the year		Expenditure
Nature of expenditure	Non-Plan	Plan	Centrally Sponsored Central Plan	Total	to end of
			Schemes Schemes		2007-08
			(Rupees in thousand)		
EXPENDITURE HEADS(CAPIT	AL ACCOUNT)-				
G GARIELA AGGOLINE OF A	CONOLUG CED		~		

C - CAPITAL ACCOUNT OF ECONOMIC SERVICES-contd.

(g) Capital Account of Transport-contd.

5054 -Capital Outlay on Roads and Bridges-contd.

03 - State Highways-concld.

796-Tribal area sub plan-concld	796-Tribal	area	sub	plan-concld.
---------------------------------	------------	------	-----	--------------

_						
Bridge on Tannor River at Balaghat Baihar Sukhargarhi						1,40,61
Construction of Bridge on Johila	••	••	••	••	••	1,40,01
River at Sohagpur Manpur						5,04
Bridge on Bunda river at Km.10/4						
of Khargone Gogawa Lohari Marg						97,98
Construction of Narmada Setu at						
Rangrejghat on Mandla Purwa Marg		77,96			77,96	79,59
Narmada Setu at Ram Nagar						
Patra Marg						10,85
Jinar Bridge at Sohagpur Manpur						
Marg Km.42/6		14,55			14,55	40,64
Other works each costing Rs.one crore and less		2,01,72,73			2,01,72,73	4,23,38,71 93,92,01
Total - 796		2,04,66,53		••	2,04,66,53	4,70,81,69
						93,92,01
Total - 03		8,69,39,19	••		8,69,39,19	28,32,89,11
						2,00,37,88
ID: () () IO(I D I						
l-District and Other Roads- 87-Road Works-						
Tiwari Hardi Marg, Length 54 Km.						5,43
Baisar Shala Tekari Gadai Marg	••			••		2,.5
Length 32 Km.						
(12 th Finance Commission)						5,55
Garoth Bolia Pidwa (Upto Rajasthan						- ,
Border), Length 21 Km.						
Border), Length 21 Km. (12 th Finance Commission)						2,99
(12 th Finance Commission)						2,99
,, e						2,99
(12 th Finance Commission) Neemach Singoli Chittorgarh Marg		12,00,00			12,00,00	2,99 12,31,23
(12 th Finance Commission) Neemach Singoli Chittorgarh Marg (Upto Rajasthan Border) Length		 12,00,00 19,37,34	 	 	 12,00,00 19,37,34	12,31,23 57,80,25
(12 th Finance Commission) Neemach Singoli Chittorgarh Marg (Upto Rajasthan Border) Length 95 Km.(12 th Finance Commission) Other works each costing Rs.one crore and less		19,37,34	 		19,37,34	12,31,23 57,80,25 24,16,99
(12 th Finance Commission) Neemach Singoli Chittorgarh Marg (Upto Rajasthan Border) Length 95 Km.(12 th Finance Commission) Other works each costing			 			12,31,23 57,80,25

Figures in bold font represent balances of composite State of M.P. yet to be allocated between M.P. and Chhattisgarh as per M.P. Re-organisation Act, 2000.

24,16,99

Nature of expenditure	Non-Plan	Plan	Expenditure of Centrally Spot Schemes	nsored		Total	Expenditure to end of 2007-08
EXPENDITURE HEADS(CAPITA	L ACCOUNT)-						
C - CAPITAL ACCOUNT OF E	CONOMIC SER	VICES	S-contd.				
(g) Capital Account of Transpor	t- contd.						
5054 -Capital Outlay on Roads and	Bridges-contd.						
04-District and Other Roads-cont	d.						
789-Special component plan for s Ranapadkheda to Chowdan Ma Km. 15.60							91,35
Shobhapur to Pachchalwada Vi	 ia Gadha-				••		91,33
Length 12 Km. culverts 17							2,32,93
Dalauda-Deedgaon-Mali Marg Length 11 Km.							84,25
Mandal Ram-Riawal Ranalara Bhatkheda-Balukheda Marg-	Marg,						
Length 50 Km.				••			1,49,89
Kuddam Rampet-Jogini Marg Length 12.20 Km.							1,62,90
Datia Seonda road Length 64/6							2,16,18
Construction of Bagroda to Barkheda-Patani road							33
Tonk Khurd to Amona Sekali I Chobadhira, Iklera Surjana Mu road							66,89
Mundalaram Riawal Ranayara Bhavkheda Kalukheda Marg L	-						ŕ
50 Km. Culverts 18 Nos. Babla Mohan Khatawada Marg	y, Length						14,81
8.80 Km. Culverts 30				••			7,01
Upgradation of Nagod Kalinge	r Marg		••	••	••		76,34
Nagod Jasau Saleha Marg- Length 27.80							70,71
Arinia Suwasara Marg (MDR)							54,85
Ratngarh Gwalior Kalan Marg, Length 47.60 Km.							48,14
Construction of Mundi Punasa Sutgaon Sanawad Marg							1,47,10
Construction of Khandwa Mog Ahamadpur Kalmukhi Mohana Kalwan Marg							1,33,42
Construction of State highway at Chhegaon Khandwa	No.26						40,88

		Expenditure during the year	Expenditure
Nature of expenditure	Non-Plan	Plan Centrally Sponsored Central Plan Total	to end of
		Schemes Schemes	2007-08
		(Rupees in thousand)	

EXPENDITURE HEADS(CAPITAL ACCOUNT)-

C - CAPITAL ACCOUNT OF ECONOMIC SERVICES-contd.

(g) Capital Account of Transport-contd.

5054 -Capital Outlay on Roads and Bridges-contd.

04-District and Other Roads-contd.

789-Special component plan for scheduled castes- contd.

Construction of Makod Kila to						
Awantipur, Baradia to Arnia Kalan Marg Length 33.20 Km.	g					4,46
Sujalpur Asta Marg, Length 25.60 Km.	••	••		••	••	62,92
	••	••	••	••	••	02,92
Khargone Desgaon Khandwa Ashapur Betul Marg						2,36,68
Uipur Babupur Padaria Shikandar Marg- Length 17 Km.						73,25
Chhitati Chandpur approach road Length 7.00 Km.						94
Juna Newari Vijaipur approach road Length 10 Km.		46,40			46,40	47,12
Khemra Mohari Parsorian Marg Length 10 Km		···			···	2,09
Lagar Semmar Lodhi Parson Madaiya Road-16 Km.						33
Chanatoria Kartanur Marg-8 Km.		7,56			7,56	8,04
Khurai Pathari Marg-6.60 Km.		26,50			26,50	29,66
Ranigar approach road-11 Km.						50,87
Upgradation of Nagod Kalinjar Marg		1,09,35			1,09,35	2,43,40
Nagod Jasau Saleha Marg						23,51
Bishankheda to Panod Marg-6 Km.						98,01
Tonk Khurd to Bhonrasa Main						,-
District Road-13.40 Km.		50,63			50,63	2,29,27
Bhind Bharouli Amayan Mau Marg - 31.20 Km.						28,81
Jawasa Sunarpura Gorami Gohad Marg						18,74
Mihona Gopalpura Bhind Ater Marg						27,20
Gotas Paton Marg (GP Road)			••			43,18
Ganjdewra Marg-30 Km.			••			14,25
Tilakhedi to Ghatkhedi Rasudiaghat to Pipalaya Dhafadkhedi Marg						
Length 17 Km.	••	••	••	••	••	1,10,49
Kothar to Gandhi Nagar Marg Length 23 Km.						1,18
Kushalpura to Bairagarh Chichali Marg Length 11.45 Km.						1,17,22
Inayatpura to Lalariya Bilkhiriya Marg Length 10.97 Km.						1,58,52
Tilakhedi to Deharikala Jhagoriya Sakhar Marg Length 11.4 Km.						1,68,22
Bairasia Morasa Arvili Barkheda Baramad Marg Length 16.6 Km			. .			2,29,28
5 6						, ,

		Expenditure during the year					
Nature of expenditure	Non-Plan	Plan Centrally Sponsored	Central Plan	Total	to end of		
		Schemes	Schemes		2007-08		
		(Rupe	ees in thousand)				

EXPENDITURE HEADS(CAPITAL ACCOUNT)-

C - CAPITAL ACCOUNT OF ECONOMIC SERVICES-contd.

(g) Capital Account of Transport-contd.

5054 -Capital Outlay on Roads and Bridges-contd.

04-District and Other Roads-contd.

789-Special component plan for scheduled castes-contd.

Laharpura to Khejada Parihar Marg Length 13.8 Km.						3,32,12
Baktara Bharkachha Marg						1,57
Simaria to Gunoda Marg						38,30
Khaspura to Kadwabat via Byawara						
Kaju Marg Length 27 Km.		9,14			9,14	17,87
Arjun Nala Manegaon Tekadi Nigapon	ar					
Sita Pathor Marg						91
Amri Sawangi Bahkal Arjuni Marg						49
Road from Jarah Mohgaon to Jam Nala						58
Lakhanwada Sirpur Choki Marg		14,67			14,67	14,99
Upgradation of Sita Pathor Mahakepar						
Goraghat Marg		2,67,09	••	••	2,67,09	2,85,39
Construction of Bagroda to Barkheda						
Pathani Marg Length 9.6 Km.			••			94,91
Alot to Jowan Marg (NABARD Schem	ne)	47,99			47,99	1,26,79
Nataram approach road						14,63
Dalauda Digaon Mali Marg						8,65
Bhikamgaon Dhakalgaon Sanawad						
Marg Length 40.6 Km.		1,88,89			1,88,89	3,95,94
Ahmadpur Malgaon Bhonakhedi Marg Length 11 Km.		14,10			14,10	1,84,84
Construction of Galhipur						
Baisaklri Road	••	1,42,05	••	••	1,42,05	1,42,05
Udaipura Badpura Road	••	1,00,74	••	••	1,00,74	1,00,74
Construction of Badwara Surpur						
Paraka Road	••	1,02,01		••	1,02,01	1,02,01
Construction of Garakok Deopura						
Gungur Road	••	1,83,02	••	••	1,83,02	1,83,02
Construction of Roaer Satena						
Choyar Marg		1,08,91	••	••	1,08,91	1,08,91
Construction of Tidhare Kasiya						
Patna Road		1,44,80		••	1,44,80	1,44,80
Chandera Medhwak to Jewas Marg		1,41,90			1,41,90	1,41,90

		Expenditure during the year				
Nature of expenditure	Non-Plan	Plan Centrally Sponsored Central Plan	Total to end of			
		Schemes Schemes	2007-08			
		(Rupees in thousand)				

EXPENDITURE HEADS(CAPITAL ACCOUNT)-

C - CAPITAL ACCOUNT OF ECONOMIC SERVICES-contd.

(g) Capital Account of Transport-contd.

5054 -Capital Outlay on Roads and Bridges-contd.

04-District and Other Roads-contd.

789-Special component plan for scheduled castes-concld.

os special component plan for senegales	 es concra.				
Construction of Podua Matwari					
Murawal Road(NABARD)	 3,52,32	••		3,52,32	3,52,32
Construction of Dhamna Sonkal Road	 52,85			52,85	52,85
Upgradation of Nandi Sundor					
Mohgaon Road	 1,20,60			1,20,60	1,20,60
Upgradation of Kathedhara					
Tirodi Khawasa Road	 95,16			95,16	95,16
Hattkheda to Trawalee Marg	 63,62			63,62	63,62
Javnee to Sadavata Marg	 53,16			53,16	53,16
Nagor Nagda Kishanpur Budor Marg	 59,69			59,69	59,69
Foolbagh to Berkhedi Parasi					
Gujar Marg	 1,00,90		••	1,00,90	1,00,90
Sunkher to Javnee Marg	 65,27		••	65,27	65,27
Emlanee to Acheda Vaya karikhedi					
Lakhar Marg	 60,63			60,63	60,63
Khambaba Paloh Jiwajipur					
Gajar Marg	 1,54,36			1,54,36	1,54,36
Vidisha, Tilakhedi, Guraria, Pathari,					
Hawele, Dhnora, Devrajpur, kharbai,					
to Raisen District	 1,37,42			1,37,42	1,37,42
Malseepur Sawankheda Jamalpur to					
Ruusia Marg	 89,96	••		89,96	89,96
Pipliahatt to Sarkho Surantal Marg	 44,77			44,77	44,77
Chamer Umaria to Sadavata Marg	 80,65			80,65	80,65
Tarveria to Chaputapra Marg	 10,52			10,52	10,52
Mahavan Bhatole to Chanderi Marg	 1,36,50			1,36,50	1,36,50
Manie to Dankhedi Marg	 26,81			26,81	26,81
Prime minister Road Padaria Jageer to					
Gajanhai Champakhedi Somwara Marg	 54,94			54,94	54,94
Other works each costing	 68,57,70			68,57,70	1,85,02,30
Rs.one crore and less					14,09,59
Total-789	 1,03,23,58			1,03,23,58	2,63,29,46
					14,09,59

Figures in bold font represent balances of composite State of M.P. yet to be allocated between M.P. and Chhattisgarh as per M.P. Re-organisation Act, 2000.

Nature of expenditure	Non-Plan	Plan	Expenditure d Centrally Spor Schemes	nsored		Total	Expenditure to end of 2007-08
EXPENDITURE HEADS(CAPIT	AL ACCOUNT)-						
C - CAPITAL ACCOUNT OF 3		RVICE	S-contd.				
5054 -Capital Outlay on Roads an	d Bridges-contd.						
04-District and Other Roads-cor	ntd.						
794 -Special Central assistance for Tribal sub-plan- Other Works/Schemes							83,83,70
796-Tribal area sub plan -							, ,
Improvement of Jabalpur-Bic Bilaspur Marg Ashapur-Betul Marg 57 km. Strengthening of Garva-Chitr	 onji Road				 		1,46,95 1,09,50 17,92
Construction of Bareli-Bamor Sultanganj road 65.5 Km.	re- Silwani- 						3,38,97
Construction of Son-Shikarga Chamaradin Road Construction of Road, Bridge culverts for Gond Tribals and	and						1,60,72
Others of Shahdol District							45,71
Construction of Kamtafod to Road 21 km.	Pujapur 						1,14,51
Construction of Kesli Shahaji approach Road 14.5 km.,25 c and 2 medium bridges							40,74
Widening and asphalting of D In Jhabua District	Dattighat Road						1,00,70
Ratlam-Chhanasuna Marg-Le (Culverts 48 and 8)	ength 32 Kms.3						65,39
Construction of 30 culverts of Dattighat Road in Jhabua Dis							79,13

Figures in bold font represent balances of composite State of M.P. yet to be allocated between M.P. and Chhattisgarh as per M.P. Re-organisation Act, 2000.

		Expenditure during th		Expenditure	
Nature of expenditure	Non-Plan	Plan Centrally Sponsored	Central Plan	Total	to end of
		Schemes	Schemes		2007-08
		(Rupee	es in thousand)		

EXPENDITURE HEADS(CAPITAL ACCOUNT)-

C - CAPITAL ACCOUNT OF ECONOMIC SERVICES-contd.

(g) Capital Account of Transport-contd.

5054 -Capital Outlay on Roads and Bridges-contd.

04 - District and Other Roads-contd.

796-Tribal	area	sub	plan	-contd.
------------	------	-----	------	---------

Bakjhar Loar Marg Length 15 KmCulvert .					56,24
Upgradation of Mahua gaon-Sarai Rajmilan Marg .					29,43
Construction of district road at Village Kusumania-Harajgaon Length 51 Km.	. 70,94	1		70,94	4,75,63
Cadrua Niveali Uhatia Mara			••		4,41,42
Polyvodi Dooli Dovvoli Mora			••		1,93,91
C			••		1,93,91
Selwada-Bhosaghat to Tendukheda Marg Length 27.6 Km. V Phase .					1,00,30
Bhainsdehi-Nada-Bhippur Marg Length 48.4 Km. Culverts .					1,64,85
Construction of Satner Dehaud Mora					99,73
Badhau-Umilia Marg 35-10 .					4,60,20
Construction of Khera Minergawa Via Shivpur .					1,75,30
Upgradation of Chitargi Gathawa Marg .			••		7,17,42
			••		7,17,42
Chiria to Bistan Marg-Length 33.40 Km. Culverts 43 Nos.					36,65
Jhiranya Padanya Marg Length 33 Km. Bridges 47 Nos.					5,69
Khalwa Bedtalai Marg-Length 33.50 Km.					8,32
Construction, upgradation and ghat cutting at Pati Pokrata-Khetia Marg		3		37,63	90,93
Bijori Chhindi Khapa Hatai (DCKH) Mar			••	27,02	, 0,,,
Length 66.00 Km.					1,95,30
Balaghat Baihar Topala Supakhar					
Nijali Marg .					64,97
Baihar Saltakari Marg .					65,05
Lonji Durg Marg .					1,57,70
Chabi Mahendwani Shahpura					
Mara 25 Vm			••		30,82
Sidhi Tikari Marg-Length 33.00 Km.					50,13

Nature of expenditure	Non-Plan	Plan	Expenditure during the Centrally Sponsored Schemes (Rupee		Total	Expenditure to end of 2007-08
EXPENDITURE HEADS(CAPITAL	L ACCOUNT)-					
C - CAPITAL ACCOUNT OF EC	CONOMIC SER	RVICES	S-contd.			
(g) Capital Account of Transport-	contd.					
5054 -Capital Outlay on Roads and E	Bridges-contd.					
04 - District and Other Roads-cont	d.					
796-Tribal area sub plan -contd.						
Bistanpal Via Chiria Marg						20,95
Khandwa Baroda Marg-Length	38.20 Km					1,85,40
Dhandla Limidi Marg-Length 29					••	1,96,17
Khandwa Baroda Marg-Length						2,68,08
Khanda Kajjewada Makara Uda Soti Tanda Marg	vgarh					97,70
Simaria Mahendra Raipura Marg Construction of Channels-Small	g-Drainage, Culverts					
53 Nos., Length 56 Km.					••	1,13,63
Nonghati to Damehadi Marg-26					••	1,14,65
Jaithari Seoni Semkhar Marg-13	Km				••	56,02
Gorela Suladi Jhaital Ajanti Manikpur Marg- 10 Km.						58
Vijaipura Niwari Juna Marg-10	Km					1,92
Bhora Satnedi Chopan Marg						
Length 25 Km.		2,61,6			2,61,60	2,62,18
Chunahjuri Alampur Ratanpur to	0					
Nasirabad Marg Length 19 Km.		50,	78		50,78	74,55
Masoda to Jamgaon via Madli						
Tiwkhed Length 19 Km.		1,99,8	86		1,99,86	2,20,57
Parakjal to Saraheti Khatedi via						
Tenjhira Khed Banjar Marg						
Length 17 Km.		2,17,0			2,17,69	2,18,84
Widening of road of Betul City						
Length 22.60 Km.		21,	58		21,58	24,64
Construction of Nirali Charua M	larg					
Length 17.2 Km.					••	1,75,11
Nakais Loar Marg Length 15 Kr	n					85,34
Harfari Dhanikhera Migian Mar	g					
Length 27 Km.						1,91,59
Balpur Ghanora Marg						
Length 16 Km., Culverts 26		76,0			76,06	76,71
Paraswada Naksi Mudesara Pidk	citola					
Bahmangaon Kiranapur Marg						
Length 16 Km		2,28,2			2,28,20	3,89,72
Construction of Bichhia Danitol	a					
Ghugari Marg Length 26.6 Km	••	1,18,	50		1,18,50	2,63,85
Construction of Nainpur Pidrai						
Mandla Marg Length 35 Km		1,62,3		••	1,62,34	3,10,76

Nature of expenditure

Non-Plan

Non-Plan

Plan

Expenditure during the year

Centrally Sponsored

Schemes

Schemes

(Rupees in thousand)

Expenditure

to end of

2007-08

EXPENDITURE HEADS(CAPITAL ACCOUNT)-

C - CAPITAL ACCOUNT OF ECONOMIC SERVICES-contd.

(g) Capital Account of Transport-contd.

5054 -Capital Outlay on Roads and Bridges-contd.

04 - District and Other Roads-contd.

796-Tribal are	a sub	plan	-contd.
----------------	-------	------	---------

Shahpura Baledha Dohania						
Vikrampur Marg Length 49.6 Km		1,76,51			1,76,51	1,88,02
Saimalpur Dugaria Marg	••	1,70,31	••	••	1,70,51	1,00,02
Length 24.28 Km		82,78			82,78	1,01,67
Udai Nagar to Kanad Marg	••	02,70		••	02,70	1,01,07
Length 13.1 Km						38,35
Mudadi Satruda via Chhati Marg	••	••	••	••	••	30,33
(NABARD)		1,01,48			1,01,48	2,50,48
Maheshwar Mahantwada Badtai	••	1,01,10		••	1,01,10	_,,,,,,
Pipalya Marg (11 th Phase)		21,87			21,87	2,03,03
Construction and Upgradation of		,-,			,-,-	_,,,
Rajpur Pipari Khansi Badsalai						
Marg (10 th Phase)		4,77,78			4,77,78	5,40,99
Upgradation of Sendhawa Palsud		.,,.			.,,.	-,,
Silawad Marg (10 th Phase)		95,04			95,04	1,83,87
Vital Sikhel len Mali Main Distt.		, -			, -	,,-
Road, Length 48.8 Km- Culverts 105		35,30		••	35,30	75,09
Misarpur Padiyal Alihatti Marg		,			,	,
Length 48.6 Km		1,01,74		••	1,01,74	5,52,66
Asphalting of Amarkot Tarkhedi						
Rampura Marg Length 28.8 Km		27,15		••	27,15	1,62,70
Asphalting of Malapur Barmar						
Marg Length 12 Km		21,75			21,75	45,69
Jowar Gotipara Marg Km 10.4		1,70,44			1,70,44	6,26,67
Ambari Sokha Marg Length 10.2 Km						11,13
Asphalting of Bhatkhedi Satpapari						
Palaso Saikheda Marg						
Length 11.4 Km		46,00		••	46,00	2,03,56
Bari Sadapur Marg Length 9.6 Km				••		1,25,18
Kusumi Sahpur Dhawala Marg				••		2,33,56
Construction of Hatpuri Magardha						
Vasudha Mohas Marg		2,13,42		••	2,13,42	3,59,97
Construction of Mohegaon						
Elkapar Marg		1,90,48		••	1,90,48	2,40,70
Construction of Baredi Lodhikheda						
Marg		1,01,96			1,01,96	1,02,34
Construction of Remand Chok to						
Lodhikheda Marg		1,63,92			1,63,92	1,64,63
Tikaria Padmikheri Bahmani Partala						
Majhgaon Sidhanpuri Marg	••			••		1,00

Nature of expenditure

Non-Plan

Non-Plan

Plan

Expenditure during the year

Centrally Sponsored

Central Plan

Total

to end of

Schemes

Schemes

(Rupees in thousand)

EXPENDITURE HEADS(CAPITAL ACCOUNT)-

C - CAPITAL ACCOUNT OF ECONOMIC SERVICES-contd.

(g) Capital Account of Transport-contd.

5054 -Capital Outlay on Roads and Bridges-contd.

04 - District and Other Roads-contd.

796-T	rihal	area	suh	nlan	-contd

Construction of Jhajnagar Manigaon						
Ghatarkheda Samnapur, Dehra,						
Ghatighat Marg		1,69,58			1,69,58	1,70,07
Construction of Chirai Dongri						
Dindori Marg		1,08,80			1,08,80	1,08,86
Construction of Dhanwahi Maneri						
Jamthar Marg		1,89,23		••	1,89,23	1,89,71
Asphalting of Chhota Chhappar						
Tala Bhada Bhadangi Getara Marg		53,25			53,25	53,75
Construction of Danitola Katangi Marg		92,49			92,49	92,94
Widening and asphalting of Podi						
Bakori Marg Length 13.2 Km						
and Culverts		56			56	1,09,95
Upgradation of RamNagar Ajania						
Marg 12 Km		1,78			1,78	1,05,94
Upgradation of Kalpi to Chhindgaon						
Piparia Marg 24 Km		21,00			21,00	1,72,81
Amarpur to Basania Marg						
Length 12 Km and Culverts		1,34,16	••	••	1,34,16	1,44,38
Jogi Tiwaria PadriaKala Myosa						
Podi Marg Length 9 Km Culverts 29		1,49,35	••	••	1,49,35	1,93,33
Sahpura Manikpur Marg Length						
14 Km Culverts 16 Medium bridge 1		28,89	••	••	28,89	42,94
Goda Sarai Bachhargaon Marg		,			ŕ	•
Length 94 Km			••	••		64
Rusa Barnai Medakhar Marg						
Length 10 Km						24
Construction of Sodwa to Safari,						
Umratha to Batalagarh						98
Upgradation of Masawani approach						
Road		6,39			6,39	44,61
Imlai Javgaon Road		2,16,75		••	2,16,75	2,16,75
Kundam Chiraipani Road		2,27,78	••	••	2,27,78	2,27,78
Kua Salaiya Baranmehagonana Road		1,35,43			1,35,43	1,35,43
Ram Kona Sitapur Pangdi Road		25,91			25,91	25,91
Patlon Jamtara Road		51			51	51
Lendori Gadman Road		70,78			70,78	70,78
Badegaon Khedikalam Road		48,51			48,51	48,51
Mohogaon Mungnapur Road		68,02			68,02	68,02
	••	~~,~ <u>~</u>	••	••	~~,~ <u>~</u>	00,02

STATEMENT NO.13-contd. Expenditure during

			Expenditure during the year				
Nature of expenditure	Non-Plan	Plan	Centrally Spor		Schemes	Total	to end of 2007-08
				(Rupe	es in thousand)		
EXPENDITURE HEADS(CAPITAL C - CAPITAL ACCOUNT OF ECC (g) Capital Account of Transport-c 5054 -Capital Outlay on Roads and Br 04 - District and Other Roads-contd.	ONOMIC SEI ontd. ridges-contd.		-contd.				
796-Tribal area sub plan –concld.							
Ambada Raibasa Road	••	41,8	31		••	41,81	41,81
Kakaraghat Kamthi Goreghat Roa	ad	65,0	12			65,02	65,02
Raibasa Bhajipani Road	••	68,6	59			68,69	68,69
Panjara Top Road	••	19,5	55		••	19,55	19,55
Wadegaon Kalamgaon Road	••	6	59			69	69
Khajori Mothar Chittri Dhutara							
Sirgora Shivpuri		2,83,7	'5			2,83,75	2,83,75
Surr & Investigation Proparation	of						
DPR for bypass Road ground Chi	ndw	2,52,2	.1		••	2,52,21	2,52,21
Upgradation of Rampayali Garra							
Chaufin		17,2	20			17,20	17,20
Construction of Bhandi Jotkalon l	Road	75,8	39			75,89	75,89
Construction of Bindrai to Nagde	r						
Length 8 Km.		1,65,3	2			1,65,32	1,65,32
Dhanora Lawaghegri Road		2,6	58			2,68	2,68
Narayanganj Tikariya Road							
Length 2.60 Km.		9,0	19			9,09	9,09
Niwari Makhatola Road		1,55,1	.5			1,55,15	1,55,15
Rata to Aroli Road		76,8	33			76,83	76,83
Godrai to Pindrai Road		17,4	-2			17,42	17,42
Maniksera to Sanga Road		90,3	7			90,37	90,37
Tilariya Padmi Khedi Bamhin							
Partala Singhanpuri Road							
Length 42.6 Km.		1,31,4	9		••	1,31,49	1,31,49
Kuda Chandrani Road							
(Culverts Block topping etc.)		1,55,7				1,55,74	1,55,74
Dindori Bypass Road		60,1	7			60,17	60,17
Construction of Guna umri Sirsi							
to Patai Road		2,78,6				2,78,60	2,78,60
Construction of Nowia Rajaoh Ro	oad	1,29,6				1,29,64	1,29,64
Keroli to Deori Punasa Road		1,23,0)2			1,23,02	1,23,02
Tejgarhpura Jhlon Veswakhedi							
Taradehi Road		1,60,8	36			1,60,86	1,60,86
Construction of Kusumi Singapor	re						
Bhagige Road		1,05,9				1,05,90	1,05,90
Sherpur Ruusalee Ahmednagar M	larg	17,5				17,57	17,57
Other works each costing Rs.one crore and less		93,43,5				93,43,56	3,12,68,84 1,34,44,18
Total- 796		1,70,70,1	9	••		1,70,70,19	4,85,98,82 1,34,44,18

Figures in bold font represent balances of composite State of M.P. yet to be allocated between M.P. and Chhattisgarh as per M.P. Re-organisation Act, 2000.

Nature of expenditure

Non-Plan

Non-Plan

Plan

Expenditure during the year

Centrally Sponsored

Central Plan

Total

to end of

Schemes

Schemes

(Rupees in thousand)

EXPENDITURE HEADS(CAPITAL ACCOUNT)-

C - CAPITAL ACCOUNT OF ECONOMIC SERVICES-contd.

(g) Capital Account of Transport-contd.

5054 -Capital Outlay on Roads and Bridges-contd.

04 - District and Other Roads-contd.

800-Other expenditure-

<u>-</u>						
Construction of certain roads in dacoits area of Sagar District						1,20,75
Investment in Madhya Pradesh Rajya Setu Nirman Nigam						4,50,00
Other Scarcity Works		••		••		25,67,34
Asphalting of Baroli Amagaon Road (18.2 km)						2,46,18
Rajpura Sulapur Bajana Path Sakra 12.6 km.						39,78
Begamganj-Sultanganj Road (25.4 Km)				••		98,21
Shamshabad-Lateri Road				••		4,94,34
Construction of Damoh-Khajuri Road				••		90,31
Improvement of Sironj Berasia Road (45.6 Km.)		1,37			1,37	1,62,68
Renla-Govindgarh Sidhi upto Singroli border State road No. 8						1,83,55
Construction of 47 roads in 1st category of culverts (Length 37.4 Km. at Chichli, Regakhan, Salewara Road)						2,21,07
Construction of culverts at	••	••	••	••	••	2,21,07
Bhopal-Sagar Road						32,64
Strengthening and widening of Rewa-Govindagarh-Sidhi-Singroli Baith to U.P. Border-Length 27.5 Kms.	an					1,03,25
Bora to Borkheda Marg 24 Km.at Rajgar	rh		••	••		2,76,73
Construction of road at Hoshangabad from Bankhandi to Dongargarh 18 Km.				••		47,82
Construction of Bamori Bishanwada Ros				••		47,02
27 km. 32 No.	 					20,81
Construction of Iklera Kushwar Road 27.78 km.						1,26,03
Construction of Badnagar Nagda Road Via Khargond Khuja 34.60 km. including 37 culverts						1,60,25
Construction of Pathabudera Kishanpur Road 43.2 km. including 49 culverts						1,27,21
Construction of Majona Palesh Road 55.2 km						1,98,58

Figures in bold font represent balances of composite State of M.P. yet to be allocated between M.P. and Chhattisgarh as per M.P. Re-organisation Act, 2000.

Nature of expenditure	Non-Plan	Plan	Expenditure d Centrally Spor Schemes	nsored Co	Total	Expenditure to end of 2007-08
EXPENDITURE HEADS (CAPI	TAL ACCOUNT)-					
C - CAPITAL ACCOUNT OF	ECONOMIC SER	VICES	S-contd			
(g) Capital Account of Transpo	ort-contd.					
5054 -Capital Outlay on Roads ar	nd Bridges-contd.					
04 - District and Other Roads-c	ontd.					
800-Other expenditure-contd.						
Construction of Bamalia appr Road 9 km.	roach				 	95,05
Construction of Pahadganj N 28 km. including 44 culverts	irara Road 				 	83
Construction of Rajpura Silap Road Length 12.6 km. Part 1 including 16 culverts					 	63
Construction of Sevandha Pa Sendos Road Length 27 km. and 3 medium bridges					 	6,57
Construction of Daboh Khaju Length 17.4 km. including 47 and 2 medium bridges					 	1,71
Construction of Aron Raghos Length 29 km	garh Marg 				 	2,32
Construction of Suralori Cha Road 17.60 km.	tukheda 				 	1,26,58
Construction By pass Road o City 5 Km.	f Harda 				 	9
Construction of Adiyakala Pa Length 12.20 km. including 2					 	2,02,04
Construction of Burhanpur to Marg (Burhanpur-Amarawati	i Road)				 	66,07
Construction of Semra Dagi t Road Length 8.4 km. including	ng culverts				 	49,17
Construction of Anandpur to Road Length 10 km. includin and one medium bridge					 	1,08,60
Construction of Sironj to Ash Garetha Mugalsarai Road Le including 20 culverts					 	70,94
Sangakheda to Furtawa-Sikha Marg- Length 11 Km					 	73,04
Pagli to Muramkhedi Length	12 Km				 	1,49,08
Shojpur to Rewa-Pankhedi Murari Marg 14.63 Km.					 	76,64
Sona Sanwari- Rawatkheda Marg-Length 11 Km.					 	1,02,43

		Expenditure during t		Expenditure	
Nature of expenditure	Non-Plan	Plan Centrally Sponsored	Central Plan	Total	to end of
_		Schemes	Schemes		2007-08
		(Rupe	es in thousand)		

EXPENDITURE HEADS (CAPITAL ACCOUNT)-

C - CAPITAL ACCOUNT OF ECONOMIC SERVICES-contd.

(g) Capital Account of Transport-contd.

5054 -Capital Outlay on Roads and Bridges-contd.

04 - District and Other Roads-contd.

Jawara-Sitamau Marg Length 22.80 Km.						
(Bridges 5, culverts 30)	••			••	••	80,78
Susner to Padpada Marg		••	••	••		52,66
Construction of Road from Deepgaon to Haradgaon						3,69,11
Construction of Road on Benedia to Grota Marg		1,34,89			1,34,89	2,07,02
Nyoda Pathari-Khurai Marg 24.20 Km. Medium bridges 5						1,32,75
Manawar-Dehri Marg-Length 19.22 Km.						1,39,13
Dharampuri-Tarapur-Mandav Marg						2,37,57
Asphalting of boldesed Roads						44,87
Khanija-Parasali Marg- Length 9.80 Km.Culverts 9		-	-			9,32
Salakhedi to Bharpachlana Marg 28 Km.						7,4-
Main Culverts 36			••	••		2,00,47
Ratlam-Nagda Marg-Length 27.80 Km. (14.80 Km. in Ratlam Division)						34,67
Ghisi Ukat Keswai Padia Chhapra Marg -Length 25.6 Km.						1,44,90
Ramkona Sawari Marg-	••		••	••	••	1,44,70
Length 19.50 Km.		78,18			78,18	95,14
Damegaon-Godam-Rajana-Bichhua Marg 10.60 Km.						1,85,51
Bichhua-Khamarpani-Sanwrani 48.60 Km.						59,00
Norisa-Malhanwada-Kotarnati-Umarath						
Marg 13.40 Km.						58,27
Aron-Ashoknagar 15 Km.						26,63
Saraskhedi Naisarai Marg 24 Km.			••	••		1,14,23
Mungaoli to Piparia Marg 17.60 Km.						60,42
Vidisha Ashoknagar Marg to Aron 25.60 Km.						47,93
Construction of Betul-Khandara, Barsali-Amla approach road 25 Km., Culverts 19						4,18,18
Construction of bridge on Sindh river of 10/8 Km. of Aron-Panwadi Hat Marg						2,42
10,0 11m. 01 1 mon 1 milyadi 11dt ividig	••	••		••	••	2,72

		Expenditure during the year		Expenditure
Nature of expenditure	Non-Plan	Plan Centrally Sponsored Central Plan	Total	to end of
		Schemes Schemes		2007-08
		(Rupees in thousand)		

EXPENDITURE HEADS(CAPITAL ACCOUNT)-

C - CAPITAL ACCOUNT OF ECONOMIC SERVICES-contd.

(g) Capital Account of Transport-contd.

5054 -Capital Outlay on Roads and Bridges-contd.

04 - District and Other Roads-contd.

$\bf 800$ - Other expenditure-contd.

· · · · · · · · · · · · · · · · · · ·					
Aron-Ashoknagar Marg to Panwadi Hat approach road-Length 15 Km.			 		12
Chachoda to Subasara Marg Via Kalapi Amasare Murrela 17 Km.	ipal- 	2,78	 	2,78	78,41
Kumbharaj-Mragwas-Singanpur Marg Length 15.60 Km.		78,99	 	78,99	1,25,54
Hardening of Narirpur-Ukawat Marg to Suthalia Road 12 Km.			 		1,08,47
Bhaura-Kohan Marg Length 15.60 Km.		39,93	 	39,93	41,48
Gaura-Pichhor Marg Length 51.52 Km.			 	••	1,38,68
Singh Niwas Kurai Marg Length 38.40 Km.			 		50,62
Mohana-Pohari to Agra-Bombay Via Bhopalpur Length 24 Km.			 		90,44
Linga Katholia Marg-Length 11.60 Km			 		1,74,78
Gadarwara-Barah Marg Length 17.60 k			 		•••
Construction of medium bridge on 11/2 of Amla-Bordahi Marg			 		1,11,03
Bhainsdehi-Khamala Marg 21 Km. Main District Road			 		1,57,36
Construction of Guna-Umasi-Sirsi Road including culvert-Length 52 Km.	d 	13	 	13	28,03
Parondi Via Bakij Marg Length 15.70 Km.			 		11,73
Patadia Dhakad to Budanpur approach road 12 Km.			 		1,01,59
Khaspur to Kadlawar Via Biora Marg 27 Km.			 		1,32,32
Construction of Mohas-Lampur Pali Marg 17 Km.			 		38,56
Construction of Khajuri-Itakhedi- Mugalia Chhap Marg			 		91,37
Construction of Bangarsia-Bagroad- Ar Jamunia to Sakal Marg 16.70 Km.	njhara 		 		30,14
Construction of Amarabad-Markachchl Marg 19.50 Km.	1 		 		1,17,12

77,37

		Expenditure during the	ne year		Expenditure
Nature of expenditure	Non-Plan	Plan Centrally Sponsored	Central Plan	Total	to end of
		Schemes	Schemes		2007-08
		(Rupe	es in thousand)		

EXPENDITURE HEADS(CAPITAL ACCOUNT)-

C - CAPITAL ACCOUNT OF ECONOMIC SERVICES-contd.

(g) Capital Account of Transport-contd.

5054 -Capital Outlay on Roads and Bridges-contd.

04 - District and Other Roads-contd.

Construction of Gugalwada-Dehri-Kalan Enkheda Marg 80 Km. (8.60 Km.)	1-					82,03
Construction of Garhi-Ahamadpur						
Marg 17 Km.Construction of 2 Major and 2 Medium bridges						39,72
Betera-Bamhori-Bareli-Silwani- Sultanganj Marg 66.5 Km.						60,75
Dehgaon-Bamhori Marg 27 Km.						1,63,26
Construction of Etkhedi to Ajitnagar Ma	rg					27,73
Construction of Magrol to Baganwada II class Marg and 2 small culverts	nd 					2,05,77
Construction of Sironj-Semalkhedi to Ba Marg 5.50 Km. with small culvert	reda 					33,98
Sironj to Ashoknagar Garetha Via Mugalsarai Road						77,00
Construction Devpur to Mugalsarai Marg 21.60 Km.						2,00,35
Anandpur-Anarsavila Marg-Culverts13 and Bridges 7		27,24			27,24	3,27,58
Upgradation of Bhairasa-Malhargarh Marg 19.60 Km.						1,50,85
Construction of Kesari-Sahajpur Marg 14.5 Km.						41,01
Hidoria Bilai Marg 10 Km.						19,44
Hathali Jhapaha Marg		1,29,98			1,29,98	1,84,43
Bakama-Futera Magron Marg 18.20 Km						52,33
Fetehpur-Milauni-Madia Dev						72.21
Marg 19.40 Km.	••	••	••	••		73,31
Patharia-Kerwana Marg 15 Km.	••	••	••	••		35,00
Pares-Sneh Marg 14.40 Km.	••	••	••			29,83
Dewad-Khajuri Marg 17.40 Km. Construction of 18 Culverts						2,74
Construction of To Curverts Construction of Jawa Atarila Road	••	••	••	••		48,18
	••	••	••			40,10
Chandpura-Bhadona Road of Manasa Gandhinagar Road 29.54 Km.						1,18,04
Rangawa-Devgarh-Jigalia Marg 25 Km. Culverts 28, Bridges 4		30,67			30,67	2,03,97
Dandakhirak-Tighra Marg 34.4 Km. Culverts 71		41,69			41,69	4,03,33

Nature of expenditure

Non-Plan

Non-Plan

Plan

Expenditure during the year

Centrally Sponsored

Central Plan

Total

to end of

Schemes

Schemes

(Rupees in thousand)

EXPENDITURE HEADS(CAPITAL ACCOUNT)-

C - CAPITAL ACCOUNT OF ECONOMIC SERVICES-contd.

(g) Capital Account of Transport-contd.

5054 -Capital Outlay on Roads and Bridges-contd.

04 - District and Other Roads-contd.

Pahadgarh-Nirara Marg 25 Km. Construction of 44 culverts		8,20			8,20	44,28
Construction on Joton to Basman Marg 32.40 Km.						77,01
Umardha to Bhayani Marg- Length 10.40 Km.						5,04
Construction of Chatukheda- Bamlabe Marg						71,20
Suthalia-Narsinhgarh Marg 15 Km.						34,71
Bhilkhedi-Kuwar Kothari- Dhawala approach road	••					1,17,72
Construction of Ora-Phopalya Marg		••	••	••		2,96,84
1 , 0	••	••		••	••	2,90,64
Betul-Baretha-ghoda Dogri-Ranipur Marg 23.40 Km.						95,81
Remaining work of Rolgaon- Magardha Marg 17.20 Km.						2,12,86
Harda-Magardha Marg-Length 24.00 I Part I and II	Km.					74,11
Raja Salaiya-Bakul Behoraband- Salimanabad Marg 21.21 and 48.67 Ki	m					51,09
Kewalwari to Khapa Bazar Via Marak						,
Chirchira Khandi-Gwati Dugaria	aoau-					
Marg 24.60 Km.		11,58			11,58	2,62,43
Dhansor-Kedarpur-Dhanwari Marg 27.2 Km.		14,53			14,53	31,06
Balpur-Kachhi-Budhwara-Angaria- Deori-Sarra-Dhodhari Marg 13 Km.						1,36,52
Dhodhari Mal to Khamaria Bazar- Tua-Dhodhara-Mudhdeori Marg 18 Ki	m					1,31,38
Nataka Khapa to Ojhaldhana-Chilak M		••		••		53,21
	•	••		••		2,02,24
Kosmi-Kopawadi Marg		••	••	••	••	
Marud to Etawah Marg 9 Km.	••	••	••	••	••	1,34,18
Dolpanjara-Gumtara Marg 13 Km.	••	••	••	••	••	1,37,01
Samarboi-Sureji-Sarewani- Khamarpani 16 Km.						2,55,31
Gadarwada-Tendukheda-Kokaraghat 13.60 Km.						1,13,35
Asphalting of Manpur-Katangi- Lalbarg Marg						97,37

		Expenditure during the	e year		Expenditure
Nature of expenditure	Non-Plan	Plan Centrally Sponsored C	Central Plan	Total	to end of
		Schemes	Schemes		2007-08
		(Rupees	s in thousand)		

EXPENDITURE HEADS(CAPITAL ACCOUNT)-

C - CAPITAL ACCOUNT OF ECONOMIC SERVICES-contd.

(g) Capital Account of Transport-contd.

5054 -Capital Outlay on Roads and Bridges-contd.

04 - District and Other Roads-contd.

E				
Tirodi-Khawasa Marg 16 Km.	 1,57,28	 	1,57,28	2,04,94
Construction of Maharajpur- Dhadha Marg	 	 		33,44
Construction of Gagev-Lotor Marg- Length 19.40 Km.	 	 		1,34,98
Harfari-Ghanikhera-Misargayan- Length 27 Km.	 	 		1,75,24
Rajendragram to Ghodhara Marg- Length 5.00 Km.	 	 		64,56
Duvhara Piparia Kasa-Pagna Marg-Length 15 Km.	 	 		29,17
Ladhatola to Pahana Karpa-Sarai Marg 39 Km.	 	 		14,30
Nonghati to Dumedi Marg	 	 		40,23
Jethari-Seoni-Bhowkhat Marg 13 Km.	 	 		74,06
Construction of Jhotela-Khuladi Saiwal-Anjani Manikpur Marg 10 Km.	 	 		1,19,82
Lahar-Seonda Marg-Length 18 Km. Culverts 23	 	 		54
Dhochara-Gopalpur Marg-Length 24 Km. Culverts 45	 	 		1,47,69
Sihonia-Porsa Via Sagoli Marg	 58,72	 	58,72	59,32
Semai-Vijaypur Marg-Length 38.20 Km.	 	 		4,74
Ambah-Aroli Marg	 6,87	 	6,87	1,43,54
Pahadgarh-Sahasram Marg- Length 42 Km.	 	 		9,92
Ashoknagar-Mungaoli Marg to Piparai 23 Km.	 2,97	 	2,97	80,55
Parsen to Sirani Indore-Katwaya Marg 18 Km.	 	 	· · ·	1,38,92
Shahdora to Madhi Kanumgo Marg 22 Km.	 	 		2,10,21
Agra-Bombay Marg to Pahodi Via Barasat Marg 15.70 Km.	 	 		1,06,04
-				

		Expenditure during the year		Expenditure
Nature of expenditure	Non-Plan	Plan Centrally Sponsored Central Plan	Total	to end of
		Schemes Schemes		2007-08
		(Rupees in thousand)		

EXPENDITURE HEADS(CAPITAL ACCOUNT)-

C - CAPITAL ACCOUNT OF ECONOMIC SERVICES-contd.

(g) Capital Account of Transport-contd.

5054 -Capital Outlay on Roads and Bridges-contd.

04 - District and Other Roads-contd.

800 - Other	expenditure-contd.
-------------	--------------------

-						
Bakswaha Bajana Marg						26,84
Bijawat Bajana Marg			••			86,69
Remaining part of Bakswaha Dalputpura Marg, Gugwara						72.20
Naingiri Marg Kishangat Palkot Marg Culvert						73,29 54,98
Makarganj Hardihi Marg Culverts 26			••		••	52,68
	••		••		••	32,00
Shahangat Jhukehi Marg Length 10.8 Km.						29,73
Saleh Pawai Mohendra Marg Length 66.00 Km.						2,24,63
Shahangat Hardua Via Dhopa Bauri						3,79,96
Visani to Syamgiri-Kalda- Saleha via Menha Marg						93,81
Construction of Drainage on Simaria- Mahendra Taipura Marg						2,28,79
Haldijuna-Jamghat Marg Length 15 Km.						1,79,57
Chhirariguda-Baleh Marg Length 10.64 Km.	• ••					1,05,86
Damoh-Patharia Marg Length 26.4 Km.	••	1,88,79	••	••	1,88,79	3,45,14
Completion of Patharia-Kindroh-Jerath Marg-Asphalting and Construction	••	1,00,77			1,00,77	3,73,17
of 27 bridges						1,66,32
Gijora-Devgarh Marg Length 15 Km.		15,67			15,67	1,95,32
Construction of Ketwana-Bamhori Marg	Ţ					1,77
Pipalia Nagar to Railway Station Mandi						
Madri Marg			••	••		1,22,94
Construction of Fund Marg from Bharia-Khajuria-6.5 Km.	-					1,19,41
Shajapur to Dijanachowka Marg- Length 14 Km.						4,75,96
Kukdeshwar-Namoti-Anand Marg- Length 16.60 Km., Culvert 16						1,72,39
Gandhinagar Marg at Neemuch						5,68,66
Construction of Jontalai-Nandner Marg-Length 78 Km.						35,31
	••	••	••	••	••	35,31

Nature of expenditure

Non-Plan

Non-Plan

Plan

Expenditure during the year

Centrally Sponsored

Schemes

Schemes

(Rupees in thousand)

Expenditure

to end of

2007-08

EXPENDITURE HEADS(CAPITAL ACCOUNT)-

C - CAPITAL ACCOUNT OF ECONOMIC SERVICES-contd.

(g) Capital Account of Transport-contd.

5054 -Capital Outlay on Roads and Bridges-contd.

04 - District and Other Roads-contd.

o - Other expenditure-conta.						
Vyoda-Pathari-Khurai Marg						1,97,99
Jeeram Kangahi Marg-Length 12.5 Km. Part II including Culverts 14 Km.						77,08
Behpur-Nahgaul Marg Length 10 Km, 18 Culverts Length 14 Km.						1,44,96
Construction of road from Modi to Sobham Khurd 16 Km.						49,52
Construction of Kalapipal- Roomlala Marg						1,40,01
Amaser-Murela-Length 14.6 Km.						57,56
To connect Jhansi Marg to Kanpur Marg-Length 12 Km.						22,84
Khurai-Rajwas Marg Length 32.2 Km.						1,47,43
Mandi Bamora-Sanai Yeram Marg- Length 16.8 Km.						96,50
Bina-Agasod-Kanjia-Mungaoli Marg-Length 256 Km.		1,00,37			1,00,37	1,36,97
Barkheda-Sikandar Marg						1,06,93
Ronchhulla-Baleh Marg						
Length 11.65 Km.	••					1,49,12
Taradehi-Bansi-Sarra Marg						4,37
Asphalting of road from Lohargaon to Amanganj Via Munir Marg						71,62
Panihar-Pagara Marg Length 28.8 Km. Culverts 48						1,46,55
Approach road from Mehgaon to Gona		2,76	••	••	2,76	3,80
Nawegaon-Mordongri Marg- Length 20 Km.						10,84
Widening/asphalting of Burhanpur Amarawati Marg						1,09,91
Katni Barahi Panpala Marg		••		••		1,00,14
Seoni Mandla Marg	••					1,55,55
Kewlari Ugali Sarkha Marg				••	••	86,03
Chhindwara Narsinghpur Marg Length 90 Km.						4,32,57
Chorai Amarbag Marg 19.50 Km.						2,78
Ikalhera Damua Marg Length 27.40 Km	l					12,03

			Expenditure		
Nature of expenditure	Non-Plan	Plan Centrally Sponsored	Central Plan	Total	to end of
		Schemes	Schemes		2007-08
		(Rupe	es in thousand)		

EXPENDITURE HEADS(CAPITAL ACCOUNT)-

C - CAPITAL ACCOUNT OF ECONOMIC SERVICES-contd.

(g) Capital Account of Transport-contd.

5054 -Capital Outlay on Roads and Bridges-contd.

04 - District and Other Roads-contd.

Chorai Amarbag Marg Length 6Km., Actual Length 40.50 Km.						21,45
Balaghat Lamta Pandariganj Marg						30,47
Balaghat Bikrijganj Rampaili						
Tumsar Marg Bhadbhada Bikrijganj Marg	••	44,43			44,43	2,42,21 1,03,29
Vidisha Ashoknagar Marg	••		••	••	••	87,87
Basoda Vyoda Bagrod Marg		••			••	78,58
	••	••	••	••	••	70,30
Multai Athner Chilkapur Marg Length 51.00 Km.						2,04,00
Bhopal Sehore Dewas Marg-urban area 1 Km. from 26/6 to 43/4						46,62
Nasrullaganj Gopalpur Marg Length 21.40 Km.						84,49
Ashta Kannod Marg Length 24 Km.						2,50,81
Sehore Wilkisganj Bhadbhada Marg	••	••		••	••	2,30,01
Length 24 Km.					••	88,11
Ichhawar Nadan Nasrullaganj Marg Length 31.00 Km.						2,42,58
Rewa Bida Semaria Marg Length 26.00 Km.					••	1,70,05
Rewa Sirmor Damora Marg Length 64.40 Km.						1,46,98
Barigawa to Bedhan Marg	••	••	••	••	••	1,10,20
Length 27.20 Km.						26,59
Bela Govindgarh Churhat Marg Length 24.80 Km.						30,28
Rewa Shahdol Amarkantak Marg Length 24.20 Km.						8,34
Sohagi Vyothar Panwar Marg						- ,-
Length 37.60 Km.						12,29
Kannod Ashta Marg Length 21.40 Km.					••	5,51
Dewas Barotha Newari Marg Length 27.60 Km.						44,50
Baitama Chambal Igoria Unhel Marg Length 38.80 Km.						97,87
Mandsaur Sitamau Marg			- -		••	7,01
•		••	••	••		
Gandhinagar Bhanpur Jhalawad Marg						37,87

	ST	ATEM	ENT NO.1			
Nature of expenditure	Non-Plan	Plan		e year Central Plan Schemes	Total	Expenditure to end of 2007-08
			School	 s in thousand)		2007 00
EXPENDITURE HEADS(CAPIT	AL ACCOUNT)-					
C - CAPITAL ACCOUNT OF	ECONOMIC SEF	RVICES	S-contd.			
(g) Capital Account of Transpo	rt-contd.					
5054 -Capital Outlay on Roads and	d Bridges-contd.					
04 - District and Other Roads-co	ontd.					
800 - Other expenditure-contd.						
Neemuch Gandhinagar Jhalav Marg Length 62.60 Km.	vad 			 		1,19,13
Kasrawad Mandleshwar Marg	··			 		89,64
Badwani Khetiapati Marg Length 64.00 Km.				 		68,54
Ashapur Khalwa Singot Marg				 		73,66
Bamania Petlabad Raipuria Marg Length 18.00 Km.				 		1,13,07
Renovation of Agra-Mumbai Length 14.20 Km.	Marg 	10,	34	 	10,34	3,51,33
Bhind Bhander Chirgaon Mar Length 42 Km.	··g	25,	33	 	25,33	87,65
Renovation of Shivpuri Sheop	our Marg			 		1,99,83
Renovation of Sheopur Pali M	larg			 		1,05,79
Mohana Pohri Marg Length 5	2.00 Km			 		76,88
Pichhor-Dinara Marg Length	28.40 Km			 		22,01
Jatara Lachhora Jyota Marg Length 28.90 Km.		1,80,	84	 	1,80,84	2,24,62
Indore Depalpur Chanchal Ma	arg			 		2,06,37
Tanda Peerabad Marg				 		1,11,43
Construction of Nazriabad Ma Devpura Marg- Length 22.20	agigarh Km			 		1,06,57
Construction of Teela Khedi t Marg Length 11.00 Km.	o Ratinad			 		69,07
Construction of Tawapul to It Marg	arsi Mandi 			 		1,49
Gappukhedi Bhorwadi Sousai Length 11.60 Km.	rkheda 			 		10
Kewati Katara Lavgaon Leng	th 26.00 Km			 		74,40
Baikunthpur Pool Dewas Mar Length 16.60 Km.				 		71,61
Banedia Ajnod Marg Length Culverts 18	17.50 Km			 		53,70
Asphalting of Atthadeha to Pa Length 11.00 Km, Culverts 12	adilaya Marg 2 Nos			 		17,56
Katni Pola Majholi Amana Ba Marg 3.20 Km	achaiya 			 		2,50,56

Nature of expenditure

Non-Plan

Non-Plan

Plan

Expenditure during the year

Centrally Sponsored

Central Plan

Total

to end of

Schemes

Schemes

(Rupees in thousand)

EXPENDITURE HEADS(CAPITAL ACCOUNT)-

C - CAPITAL ACCOUNT OF ECONOMIC SERVICES-contd.

(g) Capital Account of Transport-contd.

5054 -Capital Outlay on Roads and Bridges-contd.

04 - District and Other Roads-contd.

Siyoda Pandari Tehngur Sandos Marg Length 29.00 Km. Culverts 12 Medium Culverts 3						1,76,26
Construction of Dewas Kallod to double Chowki Marg Length 16.00 Km.	e 					3,86
Manpura Bhaisoda Mandi Marg Length 13.80 Km.						28,41
Sitamau Jawara Marg Length 22 Km.						3,86
Garoth Railway Station to Badchiamara Marg Length 7 Km.						24,44
Ramgarh Khajooripath Marg Length 9.90 Km.						2,14
Bodia Amra to Balod Marg Length 35.15 Km.		1,09,93			1,09,93	1,63,27
Sunera to Khotithasama Marg Length 8.00 Km.		1,99			1,99	17,93
Construction of Raheli Salwara Gorjhamar Marg (2 nd Category) Length 18.6 Km. including 7 bridges and Culverts Length 17 Km.						31,36
Hathani Jhapan Marg Length 35.40 Km. (RIDF-4)		1,29,98			1,29,98	1,30,05
Asphalting of Lahorgaon to Amanganj via Munir Marg Length 23.40 Km.		30,64			30,64	46,32
Makanganj Hardeehi Gunor Marg, Culverts 26, medium bridge 1 Length 20.2 Km.						16,11
Shahnagar Jhukehi Marg Length 10.8 Km.		16,91			16,91	20,15
Saleha Pawai Mohendra Marg Length 66 Km.		16,81			16,81	28,41
Construction of Manjana Palera Marg Length 55.2 Km.		59,65			59,65	64,30
Rahali sailwara Gaurjhamar Marg 11 Km.						78
Masurhai Toda Marg-12.8 Km.		47,49	••		47,49	2,10,84
Amarpatan Shahpura Marg						19,67
Dungasara Kalanag Rusalla Bada Marg-8 Km.		14,87			14,87	68,06
Chanderi to Bypass Marg-5 Km.		55,55	••	••	55,55	1,17,35

Nature of expenditure

Non-Plan

Non-Plan

Plan

Expenditure during the year

Centrally Sponsored

Central Plan

Total

to end of

Schemes

Schemes

(Rupees in thousand)

EXPENDITURE HEADS(CAPITAL ACCOUNT)-

C - CAPITAL ACCOUNT OF ECONOMIC SERVICES-contd.

(g) Capital Account of Transport-contd.

5054 -Capital Outlay on Roads and Bridges-contd.

04 - District and Other Roads-contd.

Approach to important and silver						
jublee works from Chhapari Gajar Nagari to Padahawara Marg-13.5 Km.						26,06
Village Adwan to Awarmata-5.6 Km.						6,49
Sironja to Pamakhedi Marg-8 Km.						46,90
Anjan to Bhikangaon via Rahegaon						
Shankargaon Marg-19 Km.						67,14
Besarkud to Bhaltar via Singun Hathela Marg-12.5 Km.		32,00			32,00	3,03,10
Mehgaon to Gona Approach Road-12 Km.		•				
Mohna Pohari to Agra Bombay	••			••		21,15
via Bhopalpur Marg-24 Km.				••		25,06
Indargarh Kamad Marg-30.2 Km.		51,91			51,91	86,00
Ghanora Belai Bhangarh Marg		50,40			50,40	1,02,11
Chorai Mandia Agrasen Harra	•	,			22,12	-,,-
Chhapra Marg-7.40 Km.		7,56	••	••	7,56	1,37,87
Bilhara Panari Chandoni Marg						79,95
Banda Shahpur Ganeshganj Marg				••		2,19,69
Gwalior Morar Behat Marg-41.20 Km.				••		4,01
Deharda Rajghat Marg-59.20 Km.						13,20
Katni Amanganj Kisangarh Marg-40 Kn	n	28,30			28,30	92,25
Simaria Amanganj Panna						10
Chitrakoot Marg-44 Km.						43,76
Panna Farikheda Marg-38.4 Km.	••					1,42,21
Tikamgarh Lalitpur Marg	••	5,12			5,12	3,39,41
Parighat Simlasa Kanjia Marg-38.5 Km					••	62,33
Gadhpera Ghamoni Marg-35 Km.	••	••	••	••	••	12,25
Banda Bahrol Bandari Marg-36 Km.		••	••	••		14,41
Banda Barayatha Marg -32 Km.		••	••	••		39,17
Banda Bara Marg-29 Km.						39,43
Khurai Rahatgarh Marg-29.60 Km.						51,24
Upgradation of Bhanpur Kathotia						
Marg Length 5 Km.						52
Chhatbai Patasi Marg Length 10 Km.		90			90	44,40
Byohari Vansukali Sidhi Marg						
Length 56 Km		1,67,85			1,67,85	4,70,93
Chuhari Lafada Bheka Marg						
Length 19 Km	••	44,15	••		44,15	57,90

		Expenditure during t		Expenditure	
Nature of expenditure	Non-Plan	Plan Centrally Sponsored	Central Plan	Total	to end of
		Schemes	Schemes		2007-08
		(Rupe	ees in thousand)		

EXPENDITURE HEADS(CAPITAL ACCOUNT)-

C - CAPITAL ACCOUNT OF ECONOMIC SERVICES-contd.

(g) Capital Account of Transport-contd.

5054 -Capital Outlay on Roads and Bridges-contd.

04 - District and Other Roads-contd.

Transport Nagar (Kokta) to Bhanpur				
Chauraha Length 15 Km	 	 ••		80
Construction of D 4 Canal Kolia to				
Barrighat Ramola to Gulabganj main				
Road Length 14 Km	 1,03,81	 	1,03,81	1,93,74
Construction from NH 12 to Bamhori				
Baliram Marg	 	 ••		2,63
Construction of approach road of				
Tekapar Kala	 5,88	 	5,88	18,05
Gaheyaru Barua Pahalwa Gudare				
Marg Length 17 Km	 1,70,67	 ••	1,70,67	1,83,64
Majhgawan Patna Pahadikheda				
Marg Length 33 Km	 	 		3,46
Construction of Nazirabar Majigarh				
Devapura Marg Length 22.2 Km	 	 		1,65,40
Renovation of urban part of				
Hoshangabad Length 16.75 Km	 	 ••		1,34
Upgradation of Habibganj Naka to				
Raisen Chauraha Marg				
Length 4.4 Km	 	 		3,58,62
Durganagar to Vidisha Railway				
Station Marg	 	 ••		97,84
Gudhat Chhinawar Marg				
Length 9.3 Km	 	 		75,82
Rewa Semaria Marg Length 33.6 Km	 	 		2,13,15
Construction of Vanwari Piparia				
Kala Marg Length 10.4 Km	 1,81,88	 	1,81,88	2,43,52
Construction of Banedia Girota				
Marg Length 28.2 Km	 ••	 ••		27,73
Gunaga to Manikhedi Dilot Marg				
Length 7.5 Km	 	 ••		39,75
Gol to Amarawad Kala Marg				
Length 7.85 Km	 ••	 ••		92,34
Sukhi Sewania Mugaliakhot Chachet				
Agaria Marg Length 12.32 Km	 	 		70,47

Nature of expenditure	Non-Plan	Plan	Expenditure du Centrally Spon Schemes	sored (•	Total	Expenditure to end of 2007-08
EXPENDITURE HEADS(CAPITAL	ACCOUNT)-						
C - CAPITAL ACCOUNT OF ECO	ONOMIC SEF	RVICES	S-contd.				
(g) Capital Account of Transport-c	ontd.						
5054 -Capital Outlay on Roads and Br	ridges-contd.						
04 - District and Other Roads-contd							
800 - Other expenditure-contd.							
Bagli Seklara Barai Jhagaria Amj	hara						
Marg Length 11.7 Km							53,78
Amla Amarpur Samaspura Marg							,
Length 17.5 Km							1,12,91
Itarsi Dolaria Tigaria Marg							
Length 7.6 Km		44,	93			44,93	59,34
Remaining work of Itarsi Damdar	n						
Maroda Marg, Length 17.4 Km							9,82
Vankhedi Umardha Marg Length	5 Km						83,20
Seoni Malwa Babarighat Marg							
Length 22 Km			••	••			1,58,52
Chorhet to Furlata Marg Lengh 6.	2 Km			••			13,60
Salakanpur Mardanur Marg							
Length 11.6 Km		76,	87	••		76,87	77,68
Itarsi Chhipaner main district							
Road, Length 8 Km		36,	55			36,55	59,90
Sultaliya Pipkheda Saleyo Marg							4= 00
Length 12.8 Km				••			17,98
Basoda Bareth Udaipura Marg		1.5	22			15.22	1.27.65
Length 16.8 Km	••	15,		••		15,32	1,27,65
Semarkhedi to Bareda Marg	••		89	••		6,89	33,92
Anadpur to Anasikala Marg		27,	24			27,24	1,42,53
Tarakpura Dhamandi Kheruaha		26	06			26.06	22.52
Marg Chhapkheda Kolidha Ajia Marg		26, 39,		••		26,96 39,44	33,52 87,28
Kararia Samashabad to Bachanpu	 r	39,	++	••	••	39,44	67,28
Karaia Khedi Sherpura Marg		19,	90			19,90	4,00,01
Nateu Kharai Mudara Pitambar	••	1),	<i>7</i> 0	••		17,70	4,00,01
Nipania Nager Marg		70,	75			70,75	1,48,41
Besnagar tila to Bichhia Bhirkhed	 Ia	70,	7.5	••		70,75	1,10,11
Marg							68,19
Khamkheda Lodhati Gandhwada							,
Pipalkheda Marg		15,	77			15,77	1,47,12
Sheru Nateru to Vidisha Ashokna		- ,				, · ·	, ., –
Marg, Length 8.1 Km		53,	29			53,29	89,42
Mudara Bajal Askhedi to Bagrodl	na	ŕ					
Sironi Mora		53	60			53.60	1 24 07

53,69

Sironj Marg

53,69

1,24,97

Nature of expenditure	Non-Plan	Plan	Expenditure Centrally Spo Scheme	onsored Ce		Total	Expenditure to end of 2007-08
EXPENDITURE HEADS(CAPITA	AL ACCOUNT)-						
C - CAPITAL ACCOUNT OF E	CONOMIC SER	RVICES	S-contd.				
(g) Capital Account of Transpor	t -contd.						
5054 -Capital Outlay on Roads and	Bridges-contd.						
04 - District and Other Roads-con	ntd.						
800 - Other expenditure-contd.							
Santoshpur to Bhoria Marg							
Length 12 Km		1,57,	43	••		1,57,43	1,83,28
Simarmau Piparia Marg Lengt	h 8 Km	, ,					29,78
Magardha Maheshwar Marg							
Length 4 Km							21,18
Semali to Ramgarh Marg Leng	gth 15 Km			••			39,03
Kamtada Sirali Mukdai Marg							
Length 164.53 Km				••			9,76
Chhindgaon Temgaon Marg							1 25 52
Length 11.6 Km			••	••	••	••	1,35,52
Raghunathpur Murtala Marg		1.20	10			1 20 49	2 45 22
Length 8.2 Km Lehchua Bharatpur Shikarganj		1,20,	48	••		1,20,48	2,45,23
Marg Length 12.6 Km		80,	47			80,47	1,70,37
Jhurai Sarai Marg, Length 33.4	 4 Km	64,		••	••	64,24	1,15,48
Barka Purel Marg, Length 18 I			53			1,53	72,42
Bankhedi Ponia Kakarhata Mu		1,		••	••	1,55	, 2, . 2
Marg, Length 10.7 Km		26,	03			26,03	2,92,05
Construction of Sihora Mangat	tjal	,				,	, ,
Gora Hardua Bandh Nandghat	•						
Length 15.6 Km		1,36,	71			1,36,71	2,28,85
Indrana Daniachari Murai Mar	g						
Length 10 Km		73,	77			73,77	3,00,08
Ranital Roopnad Bahoriband							
Marg, Length 21.1 Km		4,56,	20	••	••	4,56,20	7,12,15
Imalia Khamaria Kudawakal		40	0.0			40.00	2 02 05
Marg, Length 12.8 Km		48,	82	••	••	48,82	2,92,95
Construction of Katni Kelwara	l						
Kharkhadi Hatpuri Marg		2.00	40			2,09,49	4,58,86
Length 22.2 Km Construction of Bartari Pakar	••	2,09,	1 2	••	••	4,09,49	4,50,00
Mansada Marg Length 20.4 Ki	m	2,11,	69			2,11,69	4,97,57
Kewlari to Khapa Bazar via M Chirchirakhedi, Gwari Kama		<u>،</u> ,11,	0,7			2,11,07	7,71,31

22,55

24,54

Dugaria Marg ...
Ubhaygaon Bodhara Raj Bichhua
Marg Length 10.6 Km, Culverts 31 ...

			Expenditure during the		Expenditure	
Nature of expenditure	Non-Plan	Plan	Centrally Sponsored	Central Plan	Total	to end of
			Schemes	Schemes		2007-08
			(Rupe	es in thousand)		
EXPENDITIBE HEADS(CAR	DITAL ACCOUNT)					

EXPENDITURE HEADS(CAPITAL ACCOUNT)-

C - CAPITAL ACCOUNT OF ECONOMIC SERVICES-contd.

(g) Capital Account of Transport-contd.

5054 -Capital Outlay on Roads and Bridges-contd.

04 - District and Other Roads-contd.

$\bf 800$ - Other expenditure-contd.

Tendukheda Gadarwara Marg				
Length 18 Km	 19,88	 	19,88	49,94
Depalpur Kesur Marg Length 17.4 Km	 85,75	 ••	85,75	1,08,88
Pankhedi Bisthan Sagadi Marg				
Length 22 Km	 80,27	 	80,27	96,97
Construction of Bhuria Khajuria to				
Barechha Patar Marg	 47	 	47	23,71
Unab Baswaha Marg Length 18.5 Km	 1,81,48	 	1,81,48	1,82,23
Padora gora Marg				
Length 12 Km, Culverts 10	 42,76	 	42,76	99,25
Girwani Gajigarh Marg				
Length 6.4 Km, Culverts 6	 25,32	 	25,32	74,98
Bhador to Barkheda Girdh Marg				
Length 10 Km	 45,29	 	45,29	2,05,20
Construction of Damhorawali				
Mangrah Marg Length 14 Km	 	 		1,44,30
Mandi Bamora Sanai Yeran Marg				
Length 16.8 Km, Culverts 18	 	 ••		1,44
Rajnagar Bachhane Vadala Marg				
Length 24 Km	 	 ••		2,59,96
Bamhori Mohangarh Marg	 70,99	 ••	70,99	1,56,94
Gewakhajari Marg	 35,51	 ••	35,51	93,72
Phoolpur Magarai Palichari Pacher-				
ghat Marg	 2,52,35	 	2,52,35	4,39,17
Kharmapur Kutila Pachor Marg	 1,05,46	 ••	1,05,46	2,89,81
Digoda Bakhar Janara Marg	 27,98	 	27,98	1,02,84
Prasivpur Teharka Ghugsi Marg	 14,34	 	14,34	2,02,45
Basadeoran Bharosa Marg				
Length 6.5 Km	 	 		66,37
Lahuri Kandipur Chainpura Hidoria				
Marg Length 9.6 Km	 59,44	 	59,44	1,87,28
Hidoria Piparia Sada Marg				
Length 10 Km	 40,25	 	40,25	2,21,59
Upgradation of Hadini Srapan Marg				
Length 18 Km	 	 		83,38
Rajgarh Dinari Marg, Length 13.2 Km	 68,89	 	68,89	1,31,52

		Expenditure during the year					
Nature of expenditure	Non-Plan	Plan Centrally Sponsored Central Plan	Total	to end of			
		Schemes Schemes		2007-08			
		(Rupees in thousand)					

EXPENDITURE HEADS(CAPITAL ACCOUNT)-

$\textbf{C-CAPITAL\ ACCOUNT\ OF\ ECONOMIC\ SERVICES-} contd.$

(g) Capital Account of Transport-contd.
5054 -Capital Outlay on Roads and Bridges-contd.
04 - District and Other Roads-contd.

Badakpur Banwar Marg					
Length 12.4 Km			 ••		2,09,87
Basa Imalia Dhanmor Marg					
Length 9.2 Km		47,93	 ••	47,93	1,41,44
Ajaygarh Koria Bariyapur Marg					
Length 24 Km		1,43,06	 ••	1,43,06	3,30,52
Kotar Virsinghpur Marg,					
Length 11.65 Km		20,60	 ••	20,60	1,27,59
Jharkua Rahgaon Karsara Marg					
Length 24.2 Km		1,22,49	 ••	1,22,49	2,34,09
Bhatia Chorhata Marg. Length 16.2 Km	٠	31,95	 ••	31,95	1,33,63
Sheetal Mala Chinor Road		1,17,29	 ••	1,17,29	1,17,29
Construction of Charokhara Pia Basai					
Malik to Ratangarh Mata Mandir Road		2,01,50	 ••	2,01,50	2,01,50
Gohad Damra Road(NABARD)		2,10,69	 ••	2,10,69	2,10,69
Rai Kispahali Haricha Road		1,16,97	 ••	1,16,97	1,16,97
Khurd Mahidapura Marg		1,14,76	 ••	1,14,76	1,14,76
Belai Karila Mata Mandir Road		1,28,98	 ••	1,28,98	1,28,98
Ashok Nagar Piprodthutara Road		2,46,74	 ••	2,46,74	2,46,74
Construction of Mathna Kutwara Road		1,03,02	 ••	1,03,02	1,03,02
Construction of Bina Town to Cerod		1,00,38	 ••	1,00,38	1,00,38
Hindoria Bandh Kapar Road		20,46	 ••	20,46	20,46
Construction of Damoh Hintoric		ŕ		ŕ	ŕ
Palori Road		3,80,17	 ••	3,80,17	3,80,17
Chewala Madiya huwaj Padari				, ,	
Patera Road		1,49,39	 ••	1,49,39	1,49,39
Construction of Bameetha Khajeraha		, ,		, ,	
Road		3,29,30	 ••	3,29,30	3,29,30
Mehaba Construction Length 10.5 Km.		1,19,42	 ••	1,19,42	1,19,42
Construction of Maksudangerh Road		1,01,29	 ••	1,01,29	1,01,29
Seharai Acholgarh Road		1,48,24	 ••	1,48,24	1,48,24
Construction of Harsh to Bariyarpur					
via Bagohe Marg		1,66,51	 ••	1,66,51	1,66,51
Konjai Sakri Andna Kingaldeep					
Road Length 4.56 Km.		1,03,77	 	1,03,77	1,03,77
Bankheri Muraith Lomkana		, ,		, ,	, ,
Podikheda Road Length 25.30 Km.		5,28,65	 	5,28,65	5,28,65
Amarpur Pathora Pipariya Road		1,15,36	 	1,15,36	1,15,36
Construction of Dumna Jabalpur		, ,		, ,	
Road		1,72,81	 	1,72,81	1,72,81

		Expenditure during the year	Expenditure
Nature of expenditure	Non-Plan	Plan Centrally Sponsored Central Plan Total	to end of
		Schemes Schemes	2007-08
		(Rupees in thousand)	

EXPENDITURE HEADS(CAPITAL ACCOUNT)-

$\textbf{C-CAPITAL\ ACCOUNT\ OF\ ECONOMIC\ SERVICES-} contd.$

(g) Capital Account of Transport-contd. 5054 -Capital Outlay on Roads and Bridges-contd.

04 - District and Other Roads-contd.

Sailwada Bhandora Kacchargaon					
Road Length 20 Km.	 18,50			18,50	18,50
Sleemanabad Bahori Band Road	 1,65,95			1,65,95	1,65,95
Jhinjhari Bilhari Debgaon					
Road Length 24.8 Km.	 1,23,68		••	1,23,68	1,23,68
Vijay raghavgarh Padarkhvdi					
Saleviya Road	 1,66,81			1,66,81	1,66,81
Bartara Singhudi Salaiya Road					
Length 20 Km.	 1,11,22			1,11,22	1,11,22
Ponda Bacchavis Road Length 15 Km.	 1,01,40		••	1,01,40	1,01,40
Vilayat Kalon Ganeshpur					
Salhan Road	 1,40,27		••	1,40,27	1,40,27
Bhatura Jamuani Bandhi Road	 70,64			70,64	70,64
Harda Biruhali Dhanora					
Bilhari Road	 1,01,23			1,01,23	1,01,23
Construction of Bridge & Culvert					
Madhawnagar Camp Katni	 1,79,44			1,79,44	1,79,44
Bhoma Chheetapur Kham Khadi Road	 3,65,82			3,65,82	3,65,82
Maili Tikori Partapur Road	 92,46			92,46	92,46
Construction of Paunor to Gughrakala					
Khurd Length 10 Km.	 91,31			91,31	91,31
Umaranala Mohkhed Saori Road					
Length 19 Km.	 50,62			50,62	50,62
Chourai Sankhkhombpani Road	 18,49			18,49	18,49
Lawaghogri Bijgora Road	 67,28			67,28	67,28
Patpata Moradongri Road	 94,74	••		94,74	94,74
Construction of Podar Salichouka Road	 85,87			85,87	85,87
Construction of Bypass to Khairi Naka	 1,10,36	••		1,10,36	1,10,36
Construction of Dhofi Filthari Road	 90,96	••		90,96	90,96
Construction of Chichi link Road	 1,11,79			1,11,79	1,11,79
Construction of Narsinghpur	, ,				
Devakacchar Road	 2,78,48	••		2,78,48	2,78,48
Nainpur Sarra Chicholi Patha Sihara	, ,				
Ghugarwada Length 18.4 Km.	 42,57			42,57	42,57
Raigaow Ramnagar Road	 3,62,14	••		3,62,14	3,62,14
Baihar Lamta Road	 56,00	••		56,00	56,00
Katangi Nandora Road	 97,27	••		97,27	97,27
Balaghat Behi Road	 63,27			63,27	63,27
Halbitula Badegaon Dahedi	,			,	, ,
Bhalwan Road	 30,00			30,00	30,00
	,			,	, ,

	ST	[ATEM]	ENT NO.13-co				
Nature of expenditure	Non-Plan	Dlan	Expenditure d Centrally Spor			Total	Expenditure to end of
Nature of expenditure	Non-r ian	rian	Schemes	isorea	Schemes	Total	2007-08
				(Rupee:	s in thousand)		
EXPENDITURE HEADS(CAPIT	AL ACCOUNT)-						
	ŕ						
C - CAPITAL ACCOUNT OF I (g) Capital Account of Transpo 5054 -Capital Outlay on Roads and 04 - District and Other Roads-co	rt-contd. d Bridges-contd.	RVICES	-contd.				
800 - Other expenditure-contd.							
Madia Dhamnod Baree Dham	nod						
Bagrod Marg		89,2	27			89,27	89,27
Pathari Tyoda Bagrod Marg		11,8				11,87	11,87
Mal-Baamora to Baamora Ma	ırg	1,14,1				1,14,18	1,14,18
Ruusalee, Gulabganj, Rufsol,	-					, ,	, ,
Kheda, Ichenwada, Bundigarl							
Barej Marg	••	1,31,9	93			1,31,93	1,31,93
Somwara to Champakhedi, Na	anakpur,						
Muhakheda, Rumpura, Basod	_						
to Satwada Marg		1,15,6	61			1,15,61	1,15,61
Bhudra Musharia to Barkheda	l						
Jageer Marg		1,29,3	33			1,29,33	1,29,33
Mudramata to Satgurunagar N	Лarg	8,4	40			8,40	8,40
Dudavari to Chapara Tehsil K							
Via Manasha Marg		54,8	39			54,89	54,89
Baamorishala Tehsil Sirong to)						
Karila Marg		1,92,5	53			1,92,53	1,92,53
Kurvai to Barvul via Cagora							
Nahi Marg		1,15,8	37			1,15,87	1,15,87
Gyaraspur to Indervas Marg		96,8	37			96,87	96,87
Maanora N.H.86 to Peeparia							
Dhokheda Marg		1,23,6	51			1,23,61	1,23,61
Iklod, Udairampur, Safdalpur							
Piyole Mahera to Vidisha Ash	ok						
Nagar Marg		51,8	31			51,81	51,81
District Raisen and Vidisha ke							
Sanchi, Udaigiri, Gyaraspur, G							
Basoda, Barahed, Udaipur, M	aladevi						
Marg		2,60,3	37			2,60,37	2,60,37
Barsia Marg to Bagreejbar							
Cheetkheda Marg		27,6	59			27,69	27,69
Bavachia to Mudrachand peep	oal-		• •				
Kheda Marg		62,2	28			62,28	62,28
Laharpur to Kharkhedi Dhoni	khedi	5 0 -	1.0			5 0.10	50.10
Tinseai Marg	1	50,1	18	••	••	50,18	50,18
Hasua to Katsara Marg upto b	order of	(2.1	50			(2, 52	62.52
Raisen District	.1 4:	63,5	0.5	••		63,53	63,53

19,80

1,11,70

19,80

1,11,70

19,80

1,11,70

Dyanadpur to Badanpur Bhiakhedi

Gangerwada Marg

Gajar to Gulabganj Marg

	S	TATEMEN				
Nature of expenditure	Non-Plan		xpenditure during the entrally Sponsored Schemes		Total	Expenditure to end of 2007-08
				es in thousand)		2007-08
EXPENDITURE HEADS(CAPITA	AL ACCOUNT)	-	(rup	os in uno usumu)		
C CADITAL ACCOUNT OF E	CONOMIC SE	DVICES .	4			
C - CAPITAL ACCOUNT OF E (g) Capital Account of Transpor 5054 -Capital Outlay on Roads and 04 - District and Other Roads-con	t- contd. Bridges-contd.	KVICES-C	onia.			
800 - Other expenditure-concld.						
Shamsabad Mandi Concrete						
Pauench Marg		9,28			9,28	9,28
Basoda, Tyoda, Bagrod Marg						
Km.14/2, Gyaraspur-N.H.86 to	Bidvasan					
Dusere Delakhede Gulabari Ma	arg	62,06		••	62,06	62,06
Sukhaneemkhedi Parasia Gujar	r Karria					
Boria, Peepariakota, Khjada Su	ıltan Marg	82,46			82,46	82,46
Pauvnala to Chatuva Marg		38,27			38,27	38,27
Sirong Urban Area Chatri Chau	uraha to					
Custom Marg Cement Concrete	e Marg	32		••	32	32
Other works each costing Rs.one crore and less		2,57,86,98	72,36		2,58,59,34	7,32,91,18 5,48,50,23
Total - 800		4,11,01,06	72,36		4,11,73,42	12,41,72,46 5,78,67,57
Total - 04		7,16,32,17	72,36		7,17,04,53	20,61,26,19 8,35,22,03
05-Roads -						
337-Road Works-						
Upgradation and importance of Gandhi Sagar Road	f Neemuch					2,33,13
Construction of roads of Inter-S Economic Importance	State					18,23,96
Construction of Roads through Road Development Corporation						1,19,74,35
Shala Tekari Baihar Marg						, , ,
Length 20 Km				••		1,87,84
Other Works/Schemes	••	2,31,33,47	2,51,52	••	2,33,84,99	3,12,02,54
Total – 337		2,31,33,47	2,51,52	••	2,33,84,99	4,54,21,82
789- Special component plan for s	scheduled caste		, ,			, , ,
Other Works/Schemes						2,91,67
800- Other expenditure-	••	••	••			2,71,07
Other Works/Schemes		40,00,00			40,00,00	40,00,00
	••		2.51.52	••		
Total- 05	••	2,71,33,47	2,51,52	••	2,73,84,99	4,97,13,49
80- General- 190 –Investment in Public Sector						
and Other undertakings-						
Investment in Share Capital of	Madhva					
Pradesh Road Development Co		1,00,00		••	1,00,00	17,00,00

Figures in bold font represent balances of composite State of M.P. yet to be allocated between M.P. and Chhattisgarh as per M.P. Re-organisation Act, 2000.

			Expenditure during th	ie year		Expenditure
Nature of expenditure	Non-Plan	Plan	Centrally Sponsored	Central Plan	Total	to end of
			Schemes	Schemes		2007-08
			(Rupee	es in thousand)		
EXPENDITURE HEADS(CAP	PITAL ACCOUNT)-					

C - CAPITAL ACCOUNT OF ECONOMIC SERVICES-contd.

(g) Capital Account of Transport-concld.

5054 -Capital Outlay on Roads and Bridges-concld.

80- General-concld.

796 -Tribal	area	sub	plan	-
-------------	------	-----	------	---

. so III sui ui cu sus piui						
Investment in Madhya Pradesh Rajya Setu Nirman Nigam						60,00
Other works each costing	••	••	••	••		00,00
Rs.one crore and less						1,05,64,59
Total - 796						1,06,24,59
797 -Transfer to/from Reserve Funds and Deposit Accounts-						
Other Works/Schemes						-10,42
800-Other expenditure-						
Other expenditure		3,92,75			3,92,75	13,56,14 23,33,13
Total - 80	••	4,92,75			4,92,75	30,56,14 1,29,47,30
Total - 5054		18,61,97,58	3,23,88		18,65,21,46	54,21,84,99 11,65,07,21
190 -Investments in Public Sector and other Undertakings - Investment in Government and other Road Transport Service Undertakings						(a) 1,35,35,68
796 -Tribal area sub plan - Investments in Public Sector and other undertakings						6,62,00
800 -Other expenditure - Motor Transport Services						-31,88
Assistance to M.P. Road Transport Corporation in lieu of Denationalisation Routes- Investment						6,50,00
Total - 5055				••		6,50,00
	••	••		••		1,41,65,80
Total - (g) - Capital Account of Transport		18,66,17,06	3,23,88		18,69,40,94	55,30,34,96 13,13,42,96

Figures in bold font represent balances of composite State of M.P. yet to be allocated between M.P. and Chhattisgarh as per M.P. Re-organisation Act, 2000.

See footnote (a) on page 284.

Nature of expenditure	Non-Plan	Exp			Total	Expenditure to end of 2007-08
EXPENDITURE HEADS(CAPITAL C - CAPITAL ACCOUNT OF EC			· ·			
(i)- Capital Account of Science Tec 5425 – Capital Outlay on other Scien		Environment	÷			
and Environment Research – 800 – Other expenditure –						
Construction of Building for Par	isad	2,00,00			2,00,00	2,00,00
Total -5425	••	2,00,00		••	2,00,00	2,00,00
Total –(i) Capital Account of Sci	ience					, ,
Technology and Environment		2,00,00			2,00,00	2,00,00
(j) - Capital Account of General Ec	onomic Servi	ces -				
5452 -Capital Outlay on Tourism - 01 - Tourist Infrastructure –						
101 - Tourist Centre-						
Central share in centrally sponso	red					
Schemes			8,15,74		8,15,74	10,78,59
Upgradation of units of Tourism Assistance to M.P.Tourism Deve			••		••	20,00
Corporation for Tourism	Diopinent					
Development schemes						50,31,48
State share in centrally sponsored schemes	a	85,75			85,75	5,19,09
Development of infrastructure un	nder		••	••		
Rural Tourism Development of Tourism		1,45,00			1,45,00	2,00,50
Infrastructure		3,30,00			3,30,00	5,30,00
Development of adventurous		70.00			70.00	1 70 00
Tourism and water games		70,00		••	70,00	1,70,00
Other works/schemes						4,89,23
Total-101		6,30,75	8,15,74		14,46,49	3,25,12 80,38,89
10111101		0,50,75	0,13,71	••	11,10,17	3,25,12
103- Tourist Transport-						_
Development of tourism routes	••	65,00	••		65,00	1,65,00
190 -Investments in Public Sector and other Undertakings -						
Investment in Madhya Pradesh T	Couriem					1,50,00
Development Corporation, Bhop		••	••	••	••	20,12,21
Hotel management Institute Gwa	alior					1,76,92
(Building construction)						25,00
Upgradation of Units of Tourism Corporation						5,58,45
Assistance to M.P. Tourism Develo						5,00,00
Other works each costing Rs. one crore and less						1,27,85
Total – 190	••	••	••	••	••	13,85,37
						21,65,06

Natura of avnanditura	Non-Plan	Dlon	Expenditure during the year Centrally Sponsored Central Plan			Total	Expenditure
Nature of expenditure	inoii-f Iali	rian		chemes	Schemes	ıotai	to end of 2007-08
				(Rupe	es in thousand)		
EXPENDITURE HEADS(CAPITAL							
C - CAPITAL ACCOUNT OF ECO							
(j) - Capital Account of General Eco		ces –con	d.				
5452 -Capital Outlay on Tourism -cor	ncld.						
${\bf 01 - Tourist\ Infrastructure} - {\tt concld}.$							
789- Special component plan for scheduled castes-							
Development of infrastructure							
under Rural Tourism				••			24,50
Development of Tourism							• 00 00
Infrastructure	••		••	••	••	••	2,80,00
Total—789	••		••	••			3,04,50
796 -Tribal area sub plan –							
Investment in Madhya Pradesh Tourism Development Corporation, Bhopal							3,25,16
Other works each costing							, ,
Rs.one crore and less				••			2,17,82
Total - 796	••		••	••	••		5,42,98
800- Other expenditure-							
Development of Rural Tourism		1.05	00			1.05.00	5 00 00
Heritage Development of Eco.and Forest	••	1,85	00		••	1,85,00	5,00,00
region under Tourism infrastructu	ıre	1,45	00			1,45,00	3,45,00
Total- 800		3,30,				3,30,00	8,45,00
Total-01		10,25,	75	8,15,74		18,41,49	1,07,38,76
80- General-							30,33,16
104- Promotion and Publicity-							
Advertisement and Publicity		4,50		••		4,50,00	8,50,00
Total- 80	••	4,50,	00	••	••	4,50,00	8,50,00
Total - 5452		14,75,	75	8,15,74		22,91,49	1,15,88,76 30,33,16
5465 -Investments in General Financi	al						
and Trading Institutions –							
01 - Investments in General Financi	al Institution	18 -					
190 -Investments in Public Sector and Other Undertakings Banks	etc						
Investments in Banks, Governme other General Financial Institution	nt and ns						3,69
Total - 5465				••	••		3,69

Figures in bold font represent balances of composite State of M.P. yet to be allocated between M.P. and Chhattisgarh as per M.P. Re-organisation Act, 2000.

Nature of expenditure

Non-Plan

Non-Plan

Plan

Expenditure during the year

Centrally Sponsored

Schemes

Schemes

Schemes

(Rupees in thousand)

Expenditure

Expenditure

to end of

Schemes

2007-08

EXPENDITURE HEADS(CAPITAL ACCOUNT)-

C - CAPITAL ACCOUNT OF ECONOMIC SERVICES - concld.

(j) - Capital Account of General Economic Services – concld.

5475 -Capital Outlay on other General Economic Services -

54/5 -Capital Outlay on other General Eco	onomic	Services -				
101 - Land Ceilings –(Other than agricult Payment of compensation to land hold on vesting their surplus land to the State under the Madhya Pradesh Ceili on Agricultural Holding Act, 1960	lers	nd)				60,64
Payment of Compensation to Land	2,85				2,85	17,67 13,93
	2,85				2,85	17,67 74,5 7
202 -Compensation to Land holders on abolition of Zamindari System -						,
Payment of compensation to land-hold on abolition of Zamindari System	ders 					5,93,51
Payment of compensation to land holders on abolition of Jagirdari System Rehabilitation grants to petty Propriet	 ors					4,21,13 2,34,17
Payment of Compensation to land holders and Rehabilitation grant to petty Proprietors on the abolition of Intermediaries						1,59,70
Payment of compensation to Zaminda Jagirdars etc., for tanks vested in Government under Section 251 of Ma Pradesh Land Revenue Code, 1959						9
Total - 202						14,08,60
Total - 5475	2,85				2,85	17,67 14,83,17
Total -(j)- Capital Account of General Economic Services	2,85	14,75,75	8,15,74		22,94,34	1,16,06,43 45,20,02
Total -C- CAPITAL ACCOUNT 3,14,5 OF ECONOMIC SERVICES	0,58	52,06,38,52	97,44,75	1,10	56,18,34,95	3,07,07,23,90 (z) 66,71,36,82
GRAND TOTAL 3,22,2	2,60	57,29,61,81	7,08,78,33	72,07,10	68,32,69,84	(x) (z) 3,57,40,84,66 87,88,74,53

Figures in bold font represent balances of composite State of M.P. yet to be allocated between M.P. and Chhattisgarh as per M.P. Re-organisation Act, 2000.

⁽x) Major head-wise details of expenditure representing investment by Government during and to end of the year included in Capital Outlay are given in the Annexure to this Statement, pages 280 to 282.

⁽z) See footnote (a) on page 168 and footnote (B) on page 319.

ANNEXURE TO STATEMENT NO.13

(Referred to in footnote (x) on page 279)

	Expenditure	during the year	•	expenditure f 2007-08
Major Heads	Investment (Rupees in t	Other Capital expenditure housand)	Investment (Rupees in	Other Capital expenditure
A055 Conital Order on Balling	. 1	,	\ 1	,
4055-Capital Outlay on Police 4058 -Capital Outlay on Stationery and Printing		2,26,89 18,81		1,04,85,32 1,71,89 10,10,78
4059 -Capital Outlay on Public Works		70,93,70		4,08,16,57 2,42,92,23
4070 -Capital Outlay on Other Administrative Services				19,36,46 18,84
4202 -Capital Outlay on Education, Sports, Art and Culture		1,46,27,40	 2,03,84	3,46,14,45 5,46,10,97
4210 -Capital Outlay on Medical and Public Health		1,10,75,48		5,03,98,59 1,53,26,92
4211 -Capital Outlay on Family Welfare		30,96		8,53,22 61,25,81
4215 -Capital Outlay on Water Supply and Sanitation		5,49,26,52		18,03,50,11 33,65,64
4216-Capital Outlay on Housing		2,00,23	2,96,77 12,29,06	31,57,99 1,55,63,99
4217 -Capital Outlay on Urban Development		63,40,79	 2,19	7,58,74,96 1,09,26,24
4220 -Capital Outlay on Information and Publicity			 9 ,00	13,46 3,09,29
4225 -Capital Outlay on Welfare of Scheduled Castes, Scheduled Tribes and other Backward Classes	1,00,00	2,41,10,78	18,61,04 35,75,73	9,55,92,25 5,05,83,53
4235 -Capital Outlay on Social Security and Welfare		18,13,23	1,36,00 51,00	55,89,36 2,31,34,35
4250 -Capital Outlay on Other Social Services		8,70,10	 4,36	12,12,32 13,93,94
4401 -Capital Outlay on Crop Husbandry		-9,22	90,00 9,54,34	8,37,00 26,77,71
4402 -Capital Outlay on Soil and Water Conservation		13,31,28	2,08,33	1,01,98,68 1,18,24,36
4403 -Capital Outlay on Animal Husbandry		8,48,01	50,00 1,35,57	10,95,73 8,33,86

Figures in bold font represent balances of composite State of M.P. yet to be allocated between M.P. and Chhattisgarh as per M.P. Re-organisation Act, 2000.

ANNEXURE TO STATEMENT NO.13- contd.

	Expenditure	during the year		e expenditure of 2007-08
Major Heads	Investment Other Capital expenditure (Rupees in thousand)		Investment (Rupees in	Other Capital expenditure
4404 G :: 10 :1	(Rupces III	unousana)	` •	thousand)
4404 -Capital Outlay on Dairy Development			9 3,36,14	4,12,59
4405 -Capital Outlay on Fisheries		61,67	1,07,99 83	7,30,14 1,51,95
4406 -Capital Outlay on Forestry and Wild Life		11,77,31	 46,30,19	48,46,10 1,17,43,84
4408 -Capital Outlay on Food Storage and Warehousing		6,77,28	15,65,19(A) 73,08,77 (B)	29,52,35 6,33,64
4415 -Capital Outlay on Agricultural Research and Education				48,98 1,91,45
4425 -Capital Outlay on Co-operation	23,13,92		1,49,30,97 ^(z) 3,32,46,29	39 9,52
4435 -Capital Outlay on Other Agricultural Programmes			 2,73,52	1,83,38 5,68,07
4515 -Capital Outlay on other Rural Development Programmes		4,70,09,56	 28,00	21,80,77,39 7,13,67,15
4700 – Capital Outlay on Major Irrigation		12,28,07,01	1,61,81,00	88,40,10,35 2,87,76,78
4701 -Capital Outlay on Medium Irrigation		2,40,13,20		15,33,34,37 10,44,74,97
4702 -Capital Outlay on Minor Irrigation		5,27,40,98	 5,85,83	19,20,32,30 18,50,25,76
4705 -Capital Outlay on Command Area Development		9,42,63	5,34,04 15,00	1,12,35,13 25,34
4711 -Capital Outlay on Flood Control Projects		16,29,65		32,28,03 17,62,22
4801 -Capital Outlay on Power Projects	10,72,18,67	-1,68,84,81	70,25,28,24(x) 2,32,72,11 (P)	22,05,44,13 80,06,32
4851 -Capital Outlay on Village and Small Industries	17,50,00	5,60,00	49,29,61 _(Q) 55,92,76 _(R)	37,52,79 1,59,42,86
4852 -Capital Outlay on Iron and Steel Industries			 35,04	 ••
4853 -Capital Outlay on Non-Ferrous Mining and Metallurgical Industries		4,92	 3,69,09	1,17,79 1,49,61

Figures in bold font represent balances of composite State of M.P. yet to be allocated between M.P. and Chhattisgarh as per M.P. Re-organisation Act, 2000.

See footnote (a) on page 168.

⁽z)

See footnote (B)(iv) on page 319. (P)

Increased by Rs.60,00 thousand after reconcilation with department. (x)

⁽Q)(R)

See footnote (B)(ii) on page 319. See footnote (B)(iii) on page 319. (A)(B)

ANNEXURE TO STATEMENT NO.13- concld.

	Expenditure	during the year		e expenditure of 2007-08
Major Heads	Investment (Rupees in	Other Capital expenditure thousand)	Investment	Other Capital expenditure a thousand)
4854 -Capital Outlay on Cement and Non-Metallic Mineral Industries			 3,33	
4858 -Capital Outlay on Engineering Industries			9,43 5,39	 ••
4860 -Capital Outlay on Consumer Industries			11,33,51	62,00
4875 -Capital Outlay on Other Industries	7,30,00	84,65,61	7,50,00 40,74,51	1,86,99,68 4,84,24
4885 -Other Capital Outlay on Industries and Minerals	65,00,00@	85,12,00	2,95,60,91(s) 41,34,09 (T)	85,12,00 15,29
5053 -Capital Outlay on Civil Aviation		4,19,48		1,01,99,97 6,69,95
5054 -Capital Outlay on Roads and Bridges	1,00,00	18,64,21,46	17,00,00 5,10,00	54,04,84,99 11,59,97,21
5055 -Capital Outlay on Road Transport			6,50,00 1,41,97,68	-31,88
5425 –Capital Outlay on Other Scientific and Environmental Research		2,00,00		2,00,00
5452 -Capital Outlay on Tourism		22,91,49	1,50,00 23,37,37	1,14,38,76 6,95,79
5465 -Investments in General Financial and Trading Institutions			3,69	
5475 -Capital Outlay on other General Economic Services		2,85		17,67 14,83,17
Total	11,87,12,59	56,45,57,25	77,62,39,61 ^(z) 10,82,58,23	2,79,78,45,05 77,06,16,30
GRAND TOTAL	68,3	2,69,84	3,57,40,8 87,88,7	4,66

Figures in bold font represent balances of composite State of M.P. yet to be allocated between M.P. and Chhattisgarh as per M.P. Re-organisation Act, 2000.

See footnote (a) on page 168, (B) and @ on page 319.

⁽S)(T) See footnote (B)(i)(ii) on page 319.

[@] Includes Rs.60,00,00 thousand relates to conversion of loan into investment.

STATEMENT NO. 14 - DETAILS OF INVESTMENTS OF GOVERNMENT IN STATUTORY CORPORATIONS, GOVERNMENT COMPANIES, OTHER JOINT-STOCK COMPANIES, CO-OPERATIVE BANKS AND SOCIETIES, ETC. TO THE END OF 2007-08

Sl.	Name of the concern	Year(s) of	Detai	ls of Investm	<u>ient</u>			
No.		investment	Type	Number of	Face	Amount	Amount of	Remarks
				shares and	value	invested	dividend	
				percentage	of	up to	declared/interest	
			(of Government	each	31.03.2008	received and	
				investment to	share		credited to	
				the total paid			Government	
				up capital			during the year	
					Rs.	(Rupees in th	nousand)	
I -	STATUTORY CORPOR	ATIONS –						
1.	Madhya Pradesh State	1957-58 to	Ordinary	249540	100	7,31,58		
	Warehousing Corporation,	1990-91	0.1			4.62.60		
	Bhopal	1991-92	Ordinary		100	-4,63,60		
	(Logestic Corporation)	1992-93	Ordinary	(50%)	100	17,02		
		1994-95 to)					
		2002-03				1,00,00 2,10,24		
						1,00,00		
					Total	(A)4,95,24		
2.	Madhya Pradesh Financial	1955-56 to	Ordinary	Į.				
	Corporation, Indore	1983-84	Special	*	100	4,86,67		
		1989-90	Ordinary	*	100	(@)		
		1990-91 to)					
		2003-04	Ordinary	134000	100	1,34,00		
						40,76,110	x) (x) Rs.31 thousar	d transferred
		2004-05 to					proforma to N	1.P. Handloom
		2005-06	Ordinary		100	5,50,00	Weavers Coo	perative
		2006-07	Ordinary		100	1,89,00,00	Society after r	econciliation.
		2007-08	Ordinary		100	$65,00,00^{(z)}$	(y) Allocated to	_
		Shares allo	ocated to	Chhattisgarh		-10,87,87(y)	Industrial De Corporation.	-
				Total		(B) 2,95,58,91		

Figures in bold font represent balances of composite State of M.P. yet to be allocated between M.P. and Chhattisgarh as per M.P. Re-organisation Act, 2000.

The corresponding total investment in the books of the Corporation is Rs.8,80.00 lakh. The discrepancy is under reconciliation.

⁽a) The corresponding investment in the books of the Corporation is Rs.4.50 crore. The discrepancy is under reconciliation.

Includes Rs.60,00,00 thousand relates to conversion of loan into investment.

Difference of Rs.16,91.13 lakh with the corporation figure is due to non-adjustment of loan into equity. Matter is under correspondence with Government.

^(*) Indicates that information is awaited from the Department.

Sl.	Name of the concern	Year(s) of	Deta	ils of Investm	<u>ient</u>		
No.		investment	Type	Number of shares and percentage of Government investment to the total paid up capital	Face value of each share	Amount invested up to 31.03.2008	Amount of Remarks dividend declared/interest received and credited to Government during the year
					Rs.	(Rupees in the	ousand)
I -	STATUTORY CORPORA	ATIONS –co	ntd.				
3.	Madhya Pradesh State Road Transport Corporation, Bhopal	1 1962-63 to 2005-06		*	*	6,50,00 1,41,86,49	
				Total		(C) 6,50,00 1,41,86,49 (8	n)
4.	Madhya Pradesh Matsya Mahasangh (Co-operative) Ltd.	1978-79 to 1997-98		*	*	(D)1,07,99	
5.	Madhya Pradesh Rajya Pashudhan Evam Kukkut Vikas Nigam, Bhopal	1982-83 t 1999-2000	0	*	*	1,35,57	
6.	Madhya Pradesh Land Development Corporation, Bhopal	1977-78 and I 1978-79	Equity	750	10000	75,00	
	Znopur	1977-78 to ³	k	*	*	1,96,19	
			Ordinar	y 3,590	10000	4,71,18	
				Total		^(F) 7,42,37	
7.	Madhya Pradesh Rajya Beej Evam Farm Vikas Nig Bhopal		Equity	2,073	10000	2,03,58	(z) The corresponding investment in the books of Corporation is Rs. 2,14.71 lakh. The discrepancy is under reconciliation.
		1993-94 10		*	*	5,71,00	under reconcination.
				Total		(z) 7,74,58	
8.	Agriculture Refinance and Development Corpo- ration, Bombay	1978-79 and 1979-80		*	*	15,00	

Figures in bold font represent balances of composite State of M.P. yet to be allocated between M.P. and Chhattisgarh as per M.P. Re-organisation Act, 2000.

⁽C) Amount represents capital contribution by State Government under Section 23(1) of the Road Transport Act, 1950. The corresponding investment in the books of the Corporation is Rs.1,41.40 crore.

⁽a) Differs by Rs.11,19 thousand from the investment shown in Statement No.13 under Major Head 5055-190 and 796 related to the period prior to 1974-75. Details are not traceable.

As per Corporation, total investment is Rs.1,06.42 lakh. The discrepancy is under reconciliation.

The corresponding investment in the books of the Corporation is Rs.9,79.57 lakh. The discrepancy is under reconciliation. (D)

⁽F)

STATEMENT NO. 14 - contd.

Sl. No.	Name of the concern	Year(s) of investment	Details of In Type Number shares a percenta of Govern investmen the total up capi	of nd age ment nt to paid	Face value of each share	Amount invested up to 31.03.2008	Amount of Remarks dividend declared/interest received and credited to Government during the year housand)
I -	STATUTORY CORPORA	ATIONS - cor	ntd.				
9.	Madhya Pradesh Mahila Financial Corporation	1991-92 to 2005-06 2006-07	,	* * Total	*	10,00 51,00 1,26,00 1,36,00 51,00	
10.	Tribal Financial and Development Corporation	1994-95 1995-96 to 2002-03 2003-04 2005-06 2006-07	(10	* * 0,00 0%) * Fotal	* 100 * *	1,46 3,77,00 12,90,00 90,00 1,00,00 4,45,00 (1) 10,12,00 12,91,46	(I) Corresponding investment in the books of Corporation is Rs.9.00 crore. Discrepancy is under reconciliation.
11.	Madhya Pradesh State Emp loyees Housing Corporation		-) * * Total	*	4,00,65 95,00 95,00 4,00,65	
12.	Madhya Pradesh Electricity Board, Jabalpur	1996-97 to 1997-98 2004-05 to 2005-06 2006-07 2007-08	-	* * * * * * * *	* * *	2,31,15,00 @ 10,30,02,18 3,19,46,44(a) 5,87,55,67 19,37,04,29 2,31,15,00(b	Rs. 4,78,85,00 thousand in rectification of sanction of adjustment issued by State Government in 1999-2000.

Figures in bold font represent balances of composite State of M.P. yet to be allocated between M.P. and Chhattisgarh as per M.P. Re-organisation Act, 2000.

⁽a) Increased proforma by Rs.60,00 thousand due to reconciliation.

⁽b) Process for allocation of Rs.61.58 crore to Chhattisgarh is in progress.

STATEMENT NO. 14 - contd.

	Name of the concern	Year(s) of		<u>ils of Investm</u>	<u>ent</u>			
No.		investment	Type		Face	Amount	Amount of	Remarks
				shares and	value	invested	dividend	
				percentage	of	up to	declared/interest	
				of Government	each	31.03.2008	received and	
				investment to	share		credited to	
				the total paid			Government	
				up capital			during the year	
				1 1	Rs.	(Rupees in		
[-	STATUTORY CORPORA	ATIONS - co	ncld.					
12	Catauda Tharmal Davier							
	Satpuda Thermal Power	2006.07		*	*	(00 00		
	Extension unit	2006-07		*	*	6,00,00		
		2007-08			· · ·	1,50,00,00		
1/1	Malwa Thermal Power			<u>Total</u>		1,56,00,00		
	Project	2006-07		*	*	40,00,00		
	3	2007-08		*	*	95,19,00		
				Total		1,35,19,00		
	Amarkantak Thermal Power					45.55.00		
	Extension unit-5	2006-07		*	*	45,22,00		
		2007-08		*	*	58,67,00		
				Total		1,03,89,00		
16.	Veersinghpur Project	2006-07		*	*	1,65,00,00		
						-30,00,00		
		2007-08		*	*	20,77,00		
				Total		1,55,77,00		
	Provision for settlement of							
	Guaranteed Loans	2006-07		*	*	2,98,38,95		
		2007-08		*	*	1,60,00,00		
				Total		4,58,38,95		
8	Madhya Pradesh Backward	1995-96 to						
	Classes and Minority	1999-2000		*	*	6,34,71		
	Finance and Development	November 20	000 to					
	Corporation Bhopal	2005-06		*	*	3,59,04		
				Total		3,59,04		
						6,34,71		
	Madhya Pradesh Road	2004-05 to	Zanit	*	10	15 00 00		
	Development Corporation		Equity		10	15,00,00		
			Equity	*	10	1,00,00		
		2007-08 H	Equity	* Total	10	1,00,00 17,00,00(s)	
20	Narmada Hydroelectric			Total		1 /,00,00(y)	
	Development Corporation,L	td						
	(NHDC) Unit I and II	2004-05		*	*	8,21,81,00		
	<u></u>							
	TOT	ΓAL - I - STA	TIITO	$B \wedge COBBOO M$	LIONIC	41,12,70,55		

 $Figures\ in\ bold\ font\ represent\ balances\ of\ composite\ State\ of\ M.P.\ yet\ to\ be\ allocated\ between\ M.P.\ and\ Chhattisgarh\ as\ per\ M.P.$ Re-organisation Act, 2000.
Investment upto 2007-08 is Rs.11.50 crore and Rs.5.50 crore kept as share application as per information of the corporation.

SI	Name of the concern	Year(s) of		IEMENT NO. 1			
No.		investment		Number of	Face	Amount	Amount of Remarks
			- 7 P -	shares and	value	invested	dividend
				percentage	of	up to	declared/interest
			(of Government	each	31.03.2008	received and
			·	investment to	share	21.02.2000	credited to
				the total paid	Silaic		Government
				up capital			during the year
				up capitai	Rs.	(Rupees in tl	_ ,
I -	GOVERNMENT COMPA	NIES -			TCS.	•	nousuna)
	Provident Investment	Prior to	Ordinary	4662	1000	(G) (H) 46,62	@ 25.72% Share allocated to
	Company Ltd., Bombay	1948	0 - 0			,-	Chhattisgarh vide Government
		1967-68	Ordinary	10(98%)) 1000	10	of M.P. F.D. letter No.1139/
		1971-72	Ordinary	an '	1000	48	4818/2007/E/IV/Bhopal
		1972-73	Ordinary		1000	60	Dated 31.03.2008.
		1976-77	Ordinary	,	1000	2,00	Datou 31.03.2000.
				Chhattisgarh	1000	(-) 12,81 (a
		Share and	caicu io c	Total		36,99	<u> </u>
2.	Madhya Pradesh Agro-	1968-69 to	1	1000		30,77	
	Industries Development	1984-85	J	18,20,00	100	1,82,00	
	Corporation, Bhopal	1994-95 to	2	*	*	90,00	
	Corporation, Bhopai	2002-03	J	*	*	10,00	
		2002-03				00.00	
				Total		(J) 1,92,00	
5 .	The Banana and Fruit Deve-		Equity	1000	100	1,00	
	lopment Corporation, Madra	as					
ŀ.	Madhya Pradesh State	1974-75 C	-	5000	1000	50,00	
	Civil Supply Corporation,	1990-91 to					(y) Pertains to 2006-07
	Bhopal	1993-94		115000	1000	11,50,00	and 2007-08.
		Share allo	cated to C	Chhattisga <u>rh</u>		-3,52,56(x)	
				Total		8,47,44	7,24,85(y)
· .	Madhya Pradesh Rajya Van	1975-76 E	Equity	$47\overline{7000}$	100	^(K) 10,59,88	
	Vikas Nigam Ltd., Bhopal	to 1990-9	1				
) <u>.</u>	Madhya Pradesh State	1965-66 1	to Equity	175600	1000	17,56,00	
	Industrial Development	1985-86 (170000	1000	17,90,00	
	Corporation Ltd.	1986-87 to	•	639917	1000	32,69,91	
	4	1990-91				, ,	
		1991-92 E	Equity	75800	1000	7,58,00	
				(100%)		, ,	
		1992-93 to	* c	` ,			
		2005-06		*	*	13,76,28	
						3,88,63	
		2006-07		*	*	16,00,00	
		2007-08		*	*	17,50,00	
						47 26 28	
				<u>Total</u>		(L) 79,62,54	

Includes Rs.105000 invested out of funds of former Gwalior State classified under "8235-General and other Reserve funds-Other funds of Madhya Pradesh Government".

⁽H) Investment represents proforma adoption of market value of shares as on 31st March 1964, earlier classified under certain funds of former Gwalior and Holkar States.

⁽I) Purchase value of each share is Rs.2,000.

The corresponding investment in the books of Corporation is Rs.2,09.48 lakh. The discrepancy is under reconciliation.

The corresponding investment in the books of Corporation is Rs.14,03.77 lakh. The discrepancy is under reconciliation.

⁽L) As per books of Corporation, total investment is Rs.81,09.18 lakh. The discrepancy is under reconciliation.

⁽x) 29.38% share allocated to Chhattisgarh Civil Supply Corporation, Ltd. vide Government of M.P.letter dated 6.12.2005.

Sl.	Name of the concern	Year(s) of Deta	ails of Investm	ent		
No.		investment Type	Number of	Face	Amount	Amount of Remarks
			shares and	value	invested	dividend
			percentage	of	up to	declared/interest
			of Government	each	31.03.2008	received and
			investment to	share		credited to
			the total paid			Government
			up capital			during the year
				Rs.	(Rupees in	n thousand)
II -	GOVERNMENT COMPA				M	
7.	Madhya Pradesh Trade	1976-77 Equity	45250	100	^(M) 45,25	
	and Investment Facilitation	to				@ Transferred proforma
	Corporation Ltd.	1987-88				Rs.20,00 thousand from
8.	Madhya Pradesh State	1961-62 Equity	248582	1000	21,33,39 @	M.P. Electronic Development
	Industries Corporation	to				Corporation relates to 1989-90
	Ltd., Bhopal	1988-89				and Rs.10 thousand to
		1992-93 and				Industrial Cooperatives due to
		1993-94 *	*	*	2,96,94	reconciliation.
			Total		^(N) 24,30,33	
9.	Madhya Pradesh Laghu	1961-62 Equity	267753	100	2,67,75(x	22,91
٠.	Udhyog Nigam Ltd., Bhopa	1 -	201703	100	2,07,73 (A	22,51
	Cunyog Mgam Eta., Bhopa	1974-75				
		17/1/5				
10	Madhya Pradesh State	1970-71 Equity	660640	100	6,65,64	Closed on 31.10.2000 by the
10.	Textile Corporation,	to	000010	100	0,00,01	Government. Accumulated
	Bhopal	1990-91				loss upto 2006-07 is Rs.
	Bhopui	1991-92 Equity	620950	100	35,00	1,07,90.39 lakh.
		1771 72 Equity	(100%)	100	33,00	1,07,70.37 lakii.
			Total		(O) 7,00,64	
11	National Newsprint and	1947-48 Ordinary	1697290	10	1,69,73	
11.	Paper Mills Ltd.,	to	(1.58%)	10	1,00,70	
	Nepanagar	1958-59	(1.3670)			
12.	Manganese Ore(India) Ltd.	1962-63 Equity	24418	100	24,42	
		1963-64 Preferenc		100	12,21	
			(17%)			
		1977-78 Equity	10772	60	6,46	
		1977-78 Preferenc	e 5386	75	4,04	
			(24.5%)			
		1982-83 Equity	27100		61,24	
		to				
		1990-91				
		1991-92and Equity	у			
		1992-93 *	*	*	38,64 (P) 1,47,01	

⁽M)

As per books of Corporation, total investment is Rs.80.25 lakh. The discrepancy is under reconciliation. The corresponding investment in the books of Corporation is Rs.1511.67 lakh. The discrepancy is under reconciliation. The corresponding investment in the books of Corporation up to 1995-96 is Rs.685.95 lakh. The Discrepancy is under (N) (O) reconciliation.

⁽P) The corresponding investment up to 1994-95 is Rs.135.07 lakh. The discrepancy is under reconciliation.

Differs by Rs.15.00 lakh due to receipt of share Capital in 2002-03 from Government of India, Textile Department as per accounts (x) of Corporation.

Sl. Name of the concern No. II - GOVERNMENT CO.	investment Type o i	Number of shares and percentage f Government investment to the total paid up capital	Face value of each share	Amount invested up to 31.03.2008	Amount of Remarks dividend declared/interest received and credited to Government during the year s in thousand)
		202740	100	2.02.74	() 7
13. Madhya Pradesh State Mining Corporation Ltd Bhopal	1961-62 Equity d. to 1990-91	203740	100	2,03,74	(x) Pertains to the year 2006-07 and 2007-08.
	1991-92 Equity	15850 (1 <u>00%)</u>	100	15,85	
		Total		2,19,59 ^(a)	3,34,82 (x)
14. National Projects Construction Corporati Ltd., New Delhi	1957-58 Equity on	1000	1000	10,00	
15. Dhar Transport Compa Ltd., Dhar	ny Prior to Ordinary 1948	599	250	^(@) 1,50	
16. Madhya Pradesh Lift Irrigation Corporation Ltd., Bhopal	1976-77 Equity to 1981-82	190000	100	^(R) 5,85,83	
17. Madhya Pradesh Touris Development Corporat Ltd. Bhopal	1 2	1239980	100	11,92,75	Cumulative loss up to 31-03-2007 was Rs. 5.40 crore, as intimated by the concern.
	1991-92 Equity	174330 (100%)	100	1,74,62	
	1992-93 to				
	2001-02 Equity	150000 93 <u>2980</u>	100 100	1,50,00 9,70,00	
		Total		(S) 1,50,00 23,37,37	

Re-organisation Act, 2000.

Differs by Rs.14,77 thousand from the investment shown in Statement No.13 under Major Head 4853-60-190 and 796 which relates to the years 1987-88 and 1991-92 and included in Major Head 4853-02-190.

⁽a) The Registrar of Companies declared this Company as defunct w.e.f. from 27th March 1965. The accounts have not been furnished to Audit from 1956-57 onwards. Final settlement of assets and liabilities as also information about appointment of a liquidator is awaited.

The Corporation is under liquidation since August 1992. The corresponding investment in the books of Corporation is

⁽S) The corresponding investment in the books of Corporation is Rs.24,47.29 lakh. The discrepancy is under reconciliation.

Sl. Name of the concern	Year(s) of Deta	ails of Investm	nent			
No.	investment Type	Number of shares and percentage of Government investment to the total paid up capital	Face value of each share	Amount invested up to 31.03.2008	Amount of dividend declared/interest received and credited to Government during the year	Remarks
		up vuprui	Rs.	(Rupees in		
II - GOVERNMENT COMP		-1000	100	(T) = 10.00		
18. Madhya Pradesh Rajya Set Nirman Nigam Ltd., Bhopa	1 -	510000	100	^(T) 5,10,00		
19. Madhya Pradesh Panchaya Raj Finance and Rural Development Corporation, Bhopal	to	28000	100	^(U) 28,00		
20. Madhya Pradesh Police Housing Corporation	1980-81 Equity to 1986-87	17500	1000	^(V) 1,75,00		
21. Madhya Pradesh Leather Development Corporation, Bhopal	1981-82 Equity to 1985-86	10331	1000	1,03,31		
Бпораг	1985-86 1995-96 Equity	100%	1000	25,00		
	1996-97 to Equity 1998-99			35,00		
	4004.00	Total		^(x) 1,63,31		
 Madhya Pradesh Film Development Corporation, Bhopal 	1981-82 to Equity 1987-88	103690	100	95,00		
	1988-89	*	*	4,25		
	1989-90 Equity	800 (100%)	100	80		
	1990-91 *	*	*	85		
	1991-92 Equity 1992-93 and		100	84		
	1993-94 *	*	*	2,10		
		Total		1,03,84		

⁽T) The corresponding investment in the books of Corporation is Rs.500.00 lakh. The discrepancy is under reconciliation. The corresponding investment in the books of Corporation is Rs.27.25 lakh. The Corporation is under liquidation.

⁽U)

⁽V) The total investment in the books of Corporation is Rs.200.00 lakh.

The corresponding investment in the books of Corporation is Rs.1,31.29 lakh out of which Rs.31.52 lakh has been kept under 'K' Deposit. The discrepancy is under reconciliation.

Sl. Name of the concern	Year(s) of		ils of Investm				
No.	investment	Type	Number of	Face	Amount	Amount of	Remarks
			shares and	value	invested	dividend	
			percentage	of	up to	declared/interest	
			of Government	each	31.03.2008	received and	
			investment to	share		credited to	
			the total paid			Government	
			up capital			during the year	
				Rs.	(Rupees in the	nousand)	
II - GOVERNMENT COMP	ANIES-con	eld.					
23. Samachar Bharti News	1981-82 I	Equity	9000	100	9,00	@	
Agency, New Delhi	to						
	1984-85						
24. Madhya Pradesh Urja	1982-83 I	Equity	68920	100	68,92		
Vikas Nigam, Bhopal	and						
	1983-84						
25. Madhya Pradesh	1984-85 H	Equity	*	100	14,08,26 (x)	(x) Rs.20,00 thousa	and proforma
Electronics Development	to					transferred to l	M.P. State
Corporation Bhopal	1990-91					Industries corp	oration Ltd.
	1991-92 I	Equity	50000	100	50,00	Bhopal.	
		(100%)					
	1992-93 a	ind					
	1994-95	*	*	100	55,00		
		Total			^(Y) 15,13,26 ^(l)	o)	
26. Madhya Pradesh	1980-81						
Urban Development	to						
Finance Corporation	1988-89	*	*	*	2,19		
27. Madhya Pradesh							
Power Generating							
Company Ltd.	2005-06	*	*	*	12,78,00,00		
28. Madhya Pradesh							
Transmission							
Company Ltd.	2005-06	*	*	*	8,45,00,00		
28A. Transmission system wor	ks						
of successor companies of							
M.P.E.B.	2006-07	*	*	*	1,10,00,00		
29. Madhya Pradesh Eastern A	rea						
Power distribution							
Company Ltd.	2005-06	*	*	*	3,17,00,00		
30. Madhya Pradesh Middle Ar	rea						
Power distribution							
Company Ltd.	2005-06	*	*	*	3,16,00,00		
31. Madhya Pradesh Western A							
Power distribution							
Company Ltd.	2005-06	*	*	*	5,33,00,00		
32. Madhya Pradesh Power					, ,- - ,		
trading Company Ltd.	2006-07	*	*	*	20,00,00		
C 1					34,77,50,71	10,82,58	
			MENT COMPA		1,87,03,94	10,02,50	

⁽Y)

Figures in bold font represent balances of composite State of M.P. yet to be allocated between M.P. and Chhattisgarh as per M.P. Re-organisation Act, 2000.

Since Samachar Bharti is a Company registered under Section 25 of the Companies Act, 1956, no dividend is payable by it. The corresponding investment in the books of the Corporation is Rs.12,68.92 lakh. The discrepancy is under reconciliation. Differs by Rs.14,78,26 thousand from the Statement No.13 under Major Head 4851-190 which relates to the years 1984-85,1986-87,1987-88,1989-90,1990-91 and 1992-93 and included in Major Head 4851-102. (b)

Sl.	Name of the concern	Year(s) o	f Details	s of Investm	ent			
No		investmer	nt Type of ii	Number of shares and percentage Government nvestment to he total paid up capital	Face value of each share	Amount invested up to 31.03.2008	Amount of dividend declared/interest received and credited to Government during the year thousand)	Remarks
Ш	- JOINT-STOCK COMPA	NIES -						
1.	Investment Corporation of India Ltd., Bombay	Prior to 1948	Ordinary (7-3/4%)	550	100	47		
			Preference (2.34%)	e 500	1000	3,07		
			(Total		^(z) 3,54		
2.	Dewas Biscuit and Food Products Ltd., Dewas	Prior to 1948	Ordinary	15000	10	1,50	\$	
3.	The Gwalior Dairy Ltd., Gwalior	*	Ordinary (2%)	175	50	9		
4.	Central India Machinery Manufacturing Company	Prior to	Preference (5%)	2025	100	1,38		
	Ltd., Gwalior (Formerly		Ordinary	8000	10	(z)1,05		
	known as Texmaco, Gwalior)		Cumulative Redeemable Preference	7000	100	7,00		
				Total		9,43		
5.	M/s. Shama Engine Valves Ltd., New Delhi	1961-62 and	Preference	2435	100	2,43		
		1962-63	Equity	10000	10	1,00		
				Total		3,43		

Figures in bold font represent balances of composite State of M.P. yet to be allocated between M.P. and Chhattisgarh as per M.P. Re-organisation Act, 2000.

Investment represent pro forma adoption of market value of shares on 31 st March 1964, earlier classified under certain funds of former Gwalior and Holkar States.

The company is under voluntary liquidation since 30th September 1959. The shares have been transferred to the Government.

⁽z)

Sl.	Name of the concern	Year(s) o	f Deta	ils of Investi	ment			
No.		investmen	nt Type	Number of	Face	Amount	Amount of	Remarks
				shares and	value	invested	dividend	
				percentage	of	up to	declared/interest	
				of Governmen	each	31.03.2008	received and	
				investment to	share		credited to	
				the total paid			Government	
				up capital			during the year	
			_		Rs.	(Rupees	s in thousand)	
Ш	-JOINT-STOCK COMPA	NIES-con	td.					
6.	Machinery Manufacturing	Prior to	Ordinary	6200	10	1,41		
	Corporation Ltd., Bombay	1948	(4%)					
			Preference	e 1000	100	55		
			(1.7%)					
				Total		^(a) 1,96		
7.	Jiwaji Rao Sugar Company		Ordinary	7000	100	7,00		
	Ltd., Dalauda, District Mandsaur	1948	(31.9%))				
8.	Maharani Parvati Bai	Prior to	Ordinary	4000	100	4,00		
	Sugar Mills Ltd., Sarangpur	1948	(31.9%)	1				
9.	Vikram Sugar Mills Ltd.,	Prior to	Ordinary	750	100	75		
	Alot	1948	Preference	e <u>250</u>	100	25		
				Total		1,00	#	
10.	Kesar Sugar Works Ltd.	Prior to	5-1/2%	2000	100	(a) 1,50		
	Bombay	1948	Preference	e		,		
11.	The Gwalior Sugar	1979-80	Redeemab	ole 1500	100	1,50		
	Company, Dabra		Cumulativ	ve .		,		
		1991-92		*		65,15		
				Total		^(y) 66,65		
12.	Bengal Nagpur Cotton	1955-56	Ordinary	4378	10	44(A)	
	Mills Ltd., Rajnandgaon		(1.46%)					
13.	The Kalyanmal Mills Ltd.,		Ordinary	25	100	2		
	Indore	1948	(7%)					
			Preference (5.1%)	e 290	100	19		
			(5.170)	Total		21		

Indicates *pro forma* adoption of market value of shares as on 31st March 1964. Earlier classified under certain funds of former Gwalior and Holkar States.

The Company is under liquidation since 1953. The shares have not yet been transferred to Government and are still in the name of ex-ruler of Dewas.

As per books of the Company, the investment is Rs.1.50 lakh. The discrepancy is under reconciliation.

Unit has been declared closed w.e.f. 31.10.2002 under section 25(0) of ID Act, as per Rehabilitation Scheme sanctioned by BIFR in case No.501/93 under SIC Act 1985.

Sl. Name of the concern No.	Year(s) of investment	Details of Investm Type Number of shares and percentage of Government investment to the total paid up capital	ent Face value of each share	Amount invested up to 31.03.2008	Amount of Remarks dividend declared/interest received and credited to Government during the year in thousand)
III -JOINT-STOCK COMI	PANIES-contd.				
14. Associated Cement Companies Ltd., Bomba15. Hindalco Ltd., Bombay	1947-48	low 1%)	100	3,33	10,95 Interim Dividend. Consolidated net profit after Tax in Rs.14,27.34 crore.
(Managing Agents of the National Aluminium Company of India Ltd.)	e and Ord 1948-49	inary 2450	100	2,45	
16. Tata Iron and Steel Company Ltd., Bombay	Prior to Ord 1948	inary (x) 120	75	18	(x) Bonus Shares
	* Ord	inary 120	75	18	
		ference 123 8/4%)	150	18	
	Prior to Seco 1948 Pref * Seco	ference	100	34,20	
	Pref	ference 300	100	30	
17 1 1 1 1 1	D: O. 1	Total	100	35,04	2,05
17. Industrial Investment Trust Ltd., Bombay	Prior to Ord 1948	(Below 1%)	100	18	46
18. Dewas(Senior) Electric Supply Company(Pvt) Ltd., Dewas	Prior to Ord 1948	inary 30 (9%)	500	15	
19. The Surat Electricity Company Ltd., Bombay	Prior to Ord 1948 Pref	inary 8 ference (Below 1%)	100	1	

Includes 547 Bonus shares.

Government had purchased the shareholding interest of all the shareholders of the Company. As the Company had no assets it was not considered worthwhile to incur expenditure on its liquidation. The Government of Maharashtra had staked a claim for the shareholding of the company and Government of India gave an award for the distribution of shares in the ratio of 64.20 and 35.80 between Madhya Pradesh and Maharastra. The State Government has yet to transfer the share of Maharashtra Government.

Sl. Name of the concern	Year(s) of Der	tails of Investm	nent			
No.	investment Type		Face	Amount	Amount of	Remarks
		shares and	value	invested	dividend	
		percentage	of	up to	declared/intere	est
		of Government		31.03.2008	received and	
		investment to	share		credited to	
		the total paid			Government	
		up capital	Rs.	(Dum age	during the yea in thousand)	Г
			KS.	(Rupees	s in thousand)	
III -JOINT-STOCK COMPA	NIEC concld					
20. The Tata Power Company	Prior to 7-1/2%	1169	1000	12,93		
Ltd., Bombay	1948 Preference		1000	12,93		
Ltd., Bollioay	1746 110101011	(270)				
21. The Central Provinces	1945-46					
Transport Services Ltd.,	to Ordinary	9980	100	[@] 9,68		
Nagpur	1948-49					
22. People's Transport	1925 Ordinary	18	40	1		Running in loss.
Company Ltd., Rajgarh	1925 Ordinary	(Below 1%)	40	1		Running in 1055.
Company Da., Ragain		(Below 170)				
23. Andhra Valley Power	1986-87 Equity	251	100	(b)		
Supply Company						
Ltd., Bombay						
	TOTAL - III - JO	INIT STOCK CO	AMD A NIEC	11,02	12.46	
	101AL - III - JO	IN1 - STOCK CC	JMPANIES	1,53,51	13,46	
				1,55,51		
IV - BANKS -						
	D:	1515	2.5	4.0		
The Bank of Dewas Ltd.,	Prior to Ordinary	1717	25	16		
Dewas	1948					
	TOTAL IV. DA	NHZC		47		
	TOTAL - IV - BA	MNKS		16		

Figures in bold font represent balances of composite State of M.P. yet to be allocated between M.P. and Chhattisgarh as per M.P. Re-organisation Act, 2000.

²³¹⁰ shares were purchased from M/s F.M. Chinoy and Co.Ltd., managing agents of the Central Provinces Transport Services Ltd. for Rs.150000 *plus* payment of Rs.51500 on final call at the rate of Rs.25 per share on 2060 ordinary shares. The investment in the books of Corporation is Rs.0.25 lakh. The discrepancy is under reconciliation.

⁽b)

Sl. Name of the concern	Year(s) of	Details of Investn	<u>nent</u>			
No.	investment	Type Number of shares and percentage of Government investment to the total paid up capital	share	Amount invested up to 31.03.2008	Amount of dividend declared/interest received and credited to Government during the year	Remarks
			Rs.	(Rupees	s in thousand)	

V - CO-OPERATIVE BANKS AND SOCIETIES -

(i) Credit Co-operatives -

(a)	Co-operative Banks -					
1.	Co-operative Central Banks (69)	Prior to 1948	Ordinary	Rs	anging from s. 10 toRs.100 er share	1,95,89
		*	'B' Class	1000	100	1,00
		*	*	120	25	3
		1964-65 to 1968-69	Ordinary	F	Ranging from Rs. 10 to Rs.10 er share	1,99,90
		1967-68		*	*	43,00
		1969-70 to 1979-80	Ordinary	*		4,96,42 (rc) -3,91
		1980-81	*	20000	100	20,00 (rc) -1
		1981-82 2005-06		*	*	17,52,92 23,17,21
				Total		17,52,92

32,69,53

Figures in bold font represent balances of composite State of M.P. yet to be allocated between M.P. and Chhattisgarh as per M.P. Re-organisation Act, 2000.
Represents retirement of capital.

⁽rc)

						-		
Sl.	Name of the concern	Year(s) of	<u>Deta</u>	ils of Investm	<u>ent</u>			
No.		investmen	t Type	Number of	Face	Amount	Amount of	Remarks
				shares and	value	invested	dividend	
				percentage	of	up to	declared/interest	
				of Government	each	31.03.2008	received and	
				investment to	share		credited to	
				the total paid	2		Government	
				up capital			during the year	
				up capitai	Rs.	(Rupees in		
17	CO-OPERATIVE BANKS	S AND SO	CIETIES	contd	NS.	(Rupees III	mousand)	
		S AND SU	CIETIES	-conta.				
(i)	Credit Co-operative-contd.							
. /	Co-operative Banks-concld.	1965-66						
2.	Madhya Pradesh State		Ordinar	11400	500	^(c) 78,37		
	Co-operative Banks	to	Ordinar	y 11400	500	78,37		
		1972-73						
3.	Primary Land Development	1970-71	Ordinary	3750	100	3,75		
	Bank Ltd., Madhya Pradesh	1971-72	-					
		to						
		2005-06	*	*	*	20,33,91		
						19,14,77		
		2006-07	*	*	*	2,48,98		
				Total		2,57,12 [@]		
						19,18,52		
4.	Madhya Pradesh Co-	1966-67						
	operative Land Development Bank Ltd., Bhopal	to	Ordinar	y 63000	100	63,00		
		1971-72						
		1967-68	*	*		9,41,78		
		to 1983-84	•	·		(rc) -5,35,94		
		1976-77 (1980-81	Ordinary *	*	*	25,00		
				112364	100	1,12,36		
						(rc) -1,11,52		
		1984-85	to					
		1997-98	*	*	*	(-)98,34		
				Total		3,96,34		
_	The Mandage C	1075 76	4	*		(4)		
5.	The Mandsaur Commercial		*	*		(d) 1,50		
	Co-operative Bank Ltd.,	to						
	Mandsaur	1977-78						
6.	Regional Rural Banks at	1975-76						
	Hoshangabad, Bilaspur,	to						
	Raipur, Rewa, Sidhi,	2004-05	*	*	*	18,73,55		
	Tikamgarh, Chhattarpur					27,55,03		
	and Satna (8)			T-4-1		10 72 55		
				Total		18,73,55 27,55,03		
7	Urban Co anarativa Darila	1077 79				41,33,03		
7.	Urban Co-operative Banks	1977-78	*	*	*	2 00		
	(at Shivpuri, Raipur and Betul) (3)	to 1979-80	•	dr.	7	3,00		
		19/9-80	T-4-1 ()	Ca amarrica D	a.u.1.a	38,83,59	i),	
			rotal - (a)	Co-operative B	апкѕ	, ,	-	
						84,22,29		

Figures in bold font represent balances of composite State of M.P. yet to be allocated between M.P. and Chhattisgarh as per M.P.Re-organisation Act, 2000.
The investment by Government shown in the Final Accounts of the Bank to end of 1972-73 was Rs.185.60 lakh.The

⁽c) discrepancy is under reconciliation.

Proforma decreased by Rs. 11,06,85 thousand due to retirement of capital/disinvestment by the Co-operative banks. (d) As per books of the Bank, accumulated loss up to 1994-95 was Rs.138.50 lakh.

Sl.	Name of the concern	Year(s) of	Deta	ils of Investm	<u>nent</u>			
No		investment	Type	Number of	Face	Amount	Amount of	Remarks
				shares and	value	invested	dividend	
				percentage	of	up to	declared/interest	
				of Government	each	31.03.2008	received and	
				investment to	share		credited to	
				the total paid			Government	
				up capital	-	(7)	during the year	
					Rs.	(Rupees	s in thousand)	
V - (i)	CO-OPERATIVE BANK Credit Co-operatives-conc		CIETIES	s-contd.				
(b)	Co-operative Societies -							
1.	Village Service Co-	1961-62 C	Ordinary					
	operative Societies	to	-					
	(4,638)	1999-2000)	*	*	8,47,10		
2.	Primary Agriculture	1971-72						
	Credit Societies (1,548)	to						
		2005-06		*	*	13,26,94		
						37,75,50		
		2006-07		*	*	4,77,39		
						18,04,33	5	
					Total	37,75,50		
3.	People's Co-operative Bank, Khilchipur	*		*	*	1		
4.	Tribal Service Co-	1975-76						
٠.	operative Societies(128)	to						
	operative societies(120)	2001-02		*	*	5,00		
						13,66,45		
						5,00		
			Total			13,66,45		
			-			18,09,33	5	
			TOTAL	(b) - Co-opera	tive Societie		-	
					56,92,92	@ 5		
					1	1,44,11,35		

Figures in bold font represent balances of composite State of M.P. yet to be allocated between M.P. and Chhattisgarh as per M.P. Re-organisation Act, 2000. See footnote @ on page 297.

Sl. Name of the concern	Year(s) of	Deta	ils of Investm	nent			
No.	investment	Type	Number of shares and percentage of Government investment to the total paid up capital	Face value of each share	Amount invested up to 31.03.2008	Amount of dividend declared/interest received and credited to Government during the year in thousand)	Remarks
V - CO-OPERATIVE BANK (ii) Housing Co-operatives - 1. Apex Housing Federation	S AND SOC		-contd.				
1. Apex Housing Federation	1996-97		*	*	2,09,80		
2. Madhya Pradesh Housing Federation, Bhopal	1970-71 to 1978-79 1972-73	Ordinary	y 30900	100	30,90		
	to 1975-76	*	*		4,25		
	1980-81	*	20000	100	20,00		
	1979-80 to Up to Marc	ch 2001	*	*	2,01,77 3,37,46		
			Total		2,01,77 3,92,61		
3. Madhya Pradesh State Housing Financing Co- operative Societies	1988-89 to 2000-01 (u	p to Oct	ober 2000) *	*	2,44,70		
	Total - (ii)	- Housin	g Co-operatives	3	2,01,77 8,47,11		
(iii) Labour Co-operatives-1. Forest Labourers' Co-operative Societies(31)	1961-62 O to 1966-67	rdinary	F	Ranging fro Rs.10 to Rs per share			
			Total		1,18		

Figures in bold font represent balances of composite State of M.P. yet to be allocated between M.P. and Chhattisgarh as per M.P. Re-organisation Act, 2000.

Sl. Name of the concern	Year(s) of	Details	of Investn	nent			
No.	investment	Type N	umber of	Face	Amount	Amount of	Remarks
		sł	nares and	value	invested	dividend	
		pe	ercentage	of	up to	declared/interest	
		of C	Sovernment	each	31.03.2008	received and	
		inv	estment to	share		credited to	
		the	total paid			Government	
		u	p capital			during the year	
				Rs.	(Rupee	s in thousand)	
V - CO-OPERATIVE BANK	S AND SOCI	ETIES-cor	ntd.				
(iii) Labour Co-operatives-cond	eld.						
(2) Labour Co-operative	1972-73 Or	dinary	1500	10	15		
Societies (3)	1972-73 OI	umar y	1300	10	13		
Boeleties (3)							
	1974-75 to						
	1985-86 *	¢	*	*	2,04		
					ŕ		
	1980-81	k	800	100	80		
	1993-94	•	*		21		
	Total				3,20		
	Total (iii) -	Labour Co-	operatives		4,38		
(iv) Farming Co-operatives -							
Co-operative Farming	1958-59 Or	dinary	58474 1	Ranging fro	ım		
Societies (499)	to	annar y		Rs.5 to Rs.3			
Societies (199)	1961-62			oer share	,,,,,,,,,,,,,,,,,,,,,,,,,,,,,,,,,,,,,,,		
	1701 02		1	or share			
	1970-71						
	to						
	2000-01 (up	to Oct.200	*	*	61,76		
			Total		71,29		
2. Landless Farming Co-	1971-72	¢	*		11,31		
operative Societies (43)	and				ŕ		
•	1972-73						
2 Laint Farming Societies	1060 61 0	dinor.	12020 1) on oir ~ f	(70		
3. Joint Farming Societies	1960-61 Or	шпагу		Ranging fro Rs.10 to Rs.			
and Training Centres (482)					.100		
	1966-67			per share			

Figures in bold font represent balances of composite State of M.P. yet to be allocated between M.P. and Chhattisgarh as per M.P. Re-organisation Act, 2000.

Details of Investment

Sl. Name of the concern

Year(s) of

D1.	rame of the concern	1 car(3) 01		ans of mivestin				
No.		investment	Type	Number of	Face	Amount	Amount of	Remarks
				shares and	value	invested	dividend	
				percentage	of	up to	declared/interest	
				of Government		31.03.2008	received and	
				investment to	share	31.03.2000	credited to	
					Silaic			
				the total paid			Government	
				up capital	_		during the year	
					Rs.	(Rupees	in thousand)	
V.	CO-OPERATIVE BANK	S & SOCIET	TIFS_c	ontd				
	Farming Co-operatives-con		ILBS-C	Jitu.				
3.	Joint Farming Societies and	1						
	Training Centres-concld.	1065 60						
		1967-68						
		to						
		1982-83		*	*	(rc) -5,04		
		Total				1,66		
		Total - (iv)	- Farm	ing Co-operative	S	84,26		
						,		
(v)	Warehousing and Marketin	g Co-operativ	ies -					
1.	Regional Marketing		dinary	* [Ranging fro	om 42,02		
1.	Societies (217)	0.	dillar y		Rs.10 to Rs			
	Societies (217)					3.100		
					per share			
		* Sp	ecial	*	-do-	55		
			'Class	400	100	40		
		101117						
		1964-65 Oı	-	4400	100	4,40		
		1964-65 Oı	-	75	2000	1,50		
		1970-71 Oı	dinary					
		to						
		1973-74 Oı	dinary	*	*	(rc)- 3,04		
				Total		45,83		
2.	Marketing Societies (240)	1965-66 Oı	dinary		Ranging fro			
۷.	Warketing Societies (240)	to	dillai y		Rs.10 to Rs			
		1967-68			oer share	3.100		
		1968-69 Oı	dinary	3500 I	Ranging fro	om 3,00		
					Rs.5 to Rs.	100		
]	per share			
		1967-68						
		to						
					ale.	2,15,27		
		2001-02		*	*			
				*	τ	5,85,05		
					*			

Figures in bold font represent balances of composite State of M.P. yet to be allocated between M.P. and Chhattisgarh as per M.P. Reorganisation Act, 2000.

Sl. No	Name of the concern	Year(s) of <u>D</u> investment Ty	pe Number of shares and percentage of Government investment to the total paid up capital	Face value of	Amount invested up to 31.03.2008	Amount of dividend declared/interest received and credited to Government during the years in thousand)	Remarks
	CO-OPERATIVE BANKS Warehousing and Marketing Madhya Pradesh State Co- operative Marketing Federation, Bhopal	g Co-operatives-co	ontd.	100	59,59		
		to 2000-2001	*	*	93,37 7,67,65		
			Total		93,37		
4.	Primary Marketing Societies (24)	1970-71 Ordinal and 1971-72	ry 14500	100	8,27,24 14,50		
		1972-73 to 1986-87 *	*	*	4,05,46		
		1978-79 Ordina	ry 26000	*	25,82		
		1980-81 *	20400	100	17,89		
		1988-89 to 2000-2001 (up to October 2	000)		3,26,76		
		(up to october 2	Total		7,90,43		
5.	Madhya Pradesh Co- operative Marketing Society Ltd., Nagpur	* Ordina	***************************************		4,96		
6.	Madhya Pradesh Co- operative Marketing Society Ltd., Jabalpur	1964-65 Ordina	ry 4250	100	4,25		

Sl. Name of the concern	Year(s) of		ils of Investm				
No.	investment	Туре	Number of shares and percentage of Government investment to the total paid	Face value of each share	Amount invested up to 31.03.2008	Amount of dividend declared/interest received and credited to Government	Remarks
			up capital	Rs.	(Rupees	during the year in thousand)	
V - CO-OPERATIVE BA	NKS AND SOC	IETIES	S-contd.				
(v) Warehousing and Mark7. Regional Co-operative Marketing Society, Jabalpur	eting Co-operative 1975-76 and 1976-77	ves-conc *	eld. *	*	20,00		
8. Regional Tribal Co- operative Marketing Societies (4)	1977-78 to 1979-80	*	*	*	57,07		
9. Warehousing Societies	1980-81 to						
	2002-03	*	*	*	3,67,81		
					16,00,50		
			Total		3,67,81 16,00,50		
10. Apex Marketing Federa Amount given for chan of interest and capital in the share capital of Central Fertilizer		*	*	*	8,47,19		
11. Construction of	1986-87						
additional godowns	to	*	*	*	14,44,12		
То	tal (v) - Warehou Co-opera		Marketing		6,76,45 62,63,69		
(vi)Processing Co-operative 1. Co-operative Rice Mills		rdinary	159000	100	1,59,00		
	1968-69						
	to 1997-98	*	*	*	1,41,45		
			Total		3,00,45		

Sl. Name of the concern	Year(s) of	Deta	ails of Investm	<u>ient</u>			
No.	investment	Type		Face	Amount	Amount of	Remarks
			shares and	value of	invested	dividend declared/interest	
			percentage of Government	each	up to 31.03.2008	received and	
			investment to	share	31.03.2008	credited to	
			the total paid	Situic		Government	
			up capital			during the year	
				Rs.	(Rupees	in thousand)	
V - CO-OPERATIVE BAN (vi) Processing Co-operatives		ETIES	S-contd.				
2. Rice Bran Oil	1966-67 Or	dinary	48000	100	48,00		
Unit, Durg	to 1969-70						
	1983-84						
	and * 1984-85	k	*	*	10,42		
			Total		58,42		
3. Processing Societies(84)	* Or	dinary	R	anging fron s.10 to Rs.1 per share			
	1964-65 Or	dinary	F	Ranging from Rs.25 to Rs.2 per share			
	1967-68						
	to						
	1991-92	k	*	*	3,22,96		
			Total		3,98,66		
4. Cold Storage Plant Cooperative Societies(5)	1970-71 Or	dinary	2000	100	2,00		
	1971-72 to						
	1979-80	ķ	*	*	16,24		

Figures in bold font represent balances of composite State of M.P. yet to be allocated between M.P. and Chhattisgarh as per M.P. Re-organisation Act, 2000.

Sl.	Name of the concern	Year(s) of	Deta	ails of Investm	<u>ient</u>			
No.		investment	Туре	Number of shares and percentage of Government investment to the total paid up capital	Face value of each share	Amount invested up to 31.03.2008	Amount of dividend declared/interest received and credited to Government during the year	Remarks
					Rs.	(Rupee:	s in thousand)	
	CO-OPERATIVE BANK Processing Co-operatives-		TETIES	S-contd.				
4.	Cold Storage Plant- Co-operative Societies (5)	-concld.						
		1982-83	*	5714	100	5,72		
		to 1998-99	*	*	*	5,84,89		
				Total		6,08,85		
5.	Sizing and Calendaring Plant, Burhanpur	1971-72 to 1981-82	*	*	*	6,13		
5.	Solvent Extraction Plant, Durg	1977-78 and 1978-79	*	*		38,00		
		1980-81	*	11200	100	11,20		
				Total		49,20		
7.	Soyabeen Complex Establishment	1981-82 to						
	Lotaonomient		*	*	*	27,31,33		
8.	Solvent Extraction Establishment	1982-83	*	*	*	1,17		
9.	Madhya Pradesh State	1982-83						
	Oil Seeds Growers Co-operative Federation, Bhopal	to 1999-2000	*	*	*	38,05,76		
	1 "			Total		38,05,76		

Figures in bold font represent balances of composite State of M.P. yet to be allocated between M.P. and Chhattisgarh as per M.P. Re-organisation Act, 2000.

Sl. Name of the concern	Year(s) of	Deta	ils of Investm	<u>ient</u>			
No.	investment	Type	Number of	Face	Amount	Amount of	Remarks
			shares and	value	invested	dividend	
			percentage	of	up to	declared/interest	
			of Government	each	31.03.2008	received and	
			investment to	share	31.03.2000	credited to	
				Share			
			the total paid			Government	
			up capital			during the year	
				Rs.	(Rupees	in thousand)	
V - CO-OPERATIVE BANKS	S AND SOCI	ETIES	S-contd.				
(vi) Processing Co-operatives-co	oncld.						
10. Establishment of Soap	1983-84						
Factory, Durg by Madhya	and *	•	*	*	13,44		
Pradesh State Marketing	1984-85				13,44		
	1904-03						
Federation, Bhopal	100605	_	d.	.1.	00.77		
11. Establishment of Vanaspati	1986-87 *	•	*	*	82,55		
Complex							
12. Establishment of Soyabeen	1987-88						
Processing Plant,	to						
Chhindwara	1992-93 *	•	*	*	7,21,94		
					- ,,-		
13. Morena Mustard Complex	1988-89 *	•	*	*	2,31,00		
	and				_,,- ,- ,-		
	1989-90						
14. Establishment of Oil	1990-91to						
Refinery at Sehore	1992-93 *		*	*	3,16,33		
remory at senore	1772 75				0,10,00		
15. Mahakal Co-operative							
Cold Storage, Ujjain							
and Maa Chamunda							
Co-operative Cold Storage	1999-2000	*	*	*	1,76,00		
16. Assistance to Ma Tulja	1777-2000				1,70,00		
Bhawani Co-operative							
Cold Storage Society							
Dewas for establishment of							
Cold Storage	2000-2001						
Cold Storage		2000 to	March 2001)*	*	62,50		
			ocessing Co-oper		62,50		
	101AL - (V	1) - PIC	cessing Co-oper	auves	95,01,23		
(vii) Dairy Co-operatives -					93,01,23		
	1071 72						
1. Milk Producing Co-	1971-72						
operative Societies (67)	to 1983-84 *		*	*	2.26		
	1983-84		Ψ.	T	3,26		
	1066 5			400			
2. Milk Union, Indore	1966-67 Or	-	1660	100	1,66		
		50%)					
	Total - (vii)	- Dairy	Co-operatives		4,92		
(viii) Fishermen's Co-operatives	! =						
Fishermen's Co-operative	1970-71 Or	dinory	60	100	6		
Fishermen's Co-operative Federation	1970-/1 OI	amai y	00	100	U		
rederation	1007.07	•	*	*			
	1986-87 *	•		*	77		
			Total		83		
							<u> </u>

Sl.	Name of the concern	Year(s) of	<u>De</u> ta	ils of Investm	ent			
No		investment	Type	Number of	Face	Amount	Amount of	Remarks
				shares and	value	invested	dividend	
				percentage	of	up to	declared/interest	
				of Government	each	31.03.2008	received and	
				investment to	share		credited to	
				the total paid			Government	
				up capital			during the year	
					Rs.	(Rupee	s in thousand)	
V	· CO-OPERATIVE BANK	S AND SOC	TETIES	Coontd				
) Co-operative Sugar Mills -	S AILD SOC		s-conta.				
1.	Co-operative Sugar Mills	1965-66						
	(Morena Mandal Sahakari	to	Ordinar	y 8470	1000	84,70		
	Shakkar Karkhana Ltd., Kailaras)	1971-72						
	,	1973-74 to	0					
		2005-06	*	*	*	1,68,33		
						7,85,26		
		2006-07	*	*	*	15,00		
		2007-08	*	*	*	15,00		
						1,98,33		
				Total		8,69,96		
2.	Malwa Co-operative Sugar	1975-76						
	Mills, Barlai (District	to	*	*		1,45,00		
	Indore)	1979-80						
		1980-81	*	1000	1000	10,00		
		1985-86						
		to						
		2000-200	1	*	*	70,92		
						3,86,94		
				Total		70,92		
						5,41,94		
3.	Naval Singh Sahakari	1981-82						
	Sugar Mills, Burhanpur	to				(e)		
		1993-94	*	*	*	^(e) 4,80,94		

Figures in bold font represent balances of composite State of M.P. yet to be allocated between M.P. and Chhattisgarh as per M.P. Re-organisation Act, 2000.

The corresponding investment as per books of the mills is Rs.5.93 lakh. The discrepancy is under reconciliation.

Sl.	Name of the concern	Year(s) of	Deta	ils of Investm	nent			
No.		investment	Type	Number of	Face	Amount	Amount of	Remarks
				shares and	value	invested	dividend	
				percentage	of	up to	declared/interest	
				of Government	each	31.03.2008	received and	
				investment to	share		credited to	
				the total paid			Government	
				up capital			during the year	
					Rs.	(Rupee	es in thousand)	
	CO-OPERATIVE BANKS Co-operative Sugar Mills -co		ETIES	-contd.				
4.	Madhya Pradesh Co-operation Sugar Federation Ltd.,							
	Bhopal	1986-87 *		*		2,00		
5.	Farmers Co-operative sugar	1998-99 and						
	Mill, Narainpur, Guna	1999-2000*		*		14,08,92		
		TOTAL - (ix	() - Co-	operative Sugar	Mills	2,69,25		
		(,	- p		33,03,76		
(x)	Co-operative Spinning Mills	- -				, ,		
1	Phorat Co operative	1964-65 Not	dofino	d 1020	1000	10,20		
1.	Bharat Co-operative Spinning Mills Ltd., Jabalpur	1904-03 NOI	denne	d 1020	1000	10,20		
2.	The Shramik Sahakari Suti Karkhana Ltd.,	1964-65 Not	define	d 1020	1000	10,20		
	Ujjain	1973-74 *		*		(rc) -2,53		
				Total		7,67		
3.	Ratlam Co-operative	1964-65 Not	define		1000	10,20		
٥.	Jawahar Memorial Spinning		dellile	4 1020	1000	10,20		
	Mills Ltd., Ratlam	1973-74				(rc)		
4.	The Co-operative	1964-65 to						
	Spinning Mills Ltd.,	2000- 2001		*		3,95,56		
	Burhanpur					42,34		
				Total		3,95,56		
						42,34		
5.	The Co-operative	1983-84						
	Spinning Mills, Khargone	to						
	- · · · · ·	1990-91 *		*		5,41,00		
6.	Establishment of Co-	1994-95 and						
υ.	operative Cotton Mill	1995-96 *		*		2,92,90		
		Total (x) Co-operative Spinning Mills				3,95,56		
		10ta1 (A) CO-	operat	ive Spinning M	1113	9,04,31		
		-				7,07,31		

Sl.	Name of the concern	Year(s) of	Deta	ils of Investi	ment			_	
No.		investment		Number of	Face	Amount	Amount of	Remarks	
				shares and	value	invested	dividend		
				percentage	of	up to	declared/interest		
				of Government		31.03.2008	received and		
				investment to	share		credited to		
				the total paid	2		Government		
				up capital			during the year		
				of orbine	Rs.	(Rupees	in thousand)		
-						(:: <u>F</u> : : :			
	CO-OPERATIVE BANKS Industrial Co-operatives -	S AND SO	CIETIES	-contd.					
1.	Madhya Pradesh Handloom	1959-60							
1.	Weavers Central Co-	to	*	1083	100	1,08			
	operative Society,	1964-65		1003	100	1,00			
	Jabalpur Jabalpur	1970-71							
	v wo wip wi	to	*	*	*	34,09			
		1977-78				- 1,05			
		1978-79	*	750	100	75	# Transferred pro	forma Rs 31	
		1979-80	*	*	*	2,03	thousand from M		
		1980-81	*	20525	100	20,52	Corporation,Indo		
		1982-83				,	reconciliation.		
		to	*	*	*	2,21,00			
		1989-90				_,,			
		-, -, -, -		Total		2,79,47	#		
				-			π		
2.	Industrial Co-	1964-65 (Ordinary	1421	Ranging from				
	operatives (144)				Rs.10 to Rs.1	.00			
					per share				
		1965-66							
		and	Not defi	ned 1880	Ranging from	m 90			
		1966-67			Rs.25 to Rs.	100			
					per share				
		1972-73 (Ordinary	*	Ranging from	m 1,23			
		-,,_,,			Rs.5 to Rs.10				
					per share				
		1978-79 (Ordinary	5500	Ranging from	m 3,59			
		19/0-/9	Jiumary	3309	Rs.5 to Rs.10				
					per share	(10) -3			
		1968-69			per snare				
		to							
		2004-05	*	*	*	28,49			
						5,42,63 [@]			
				Total		28,49			
						5,48,80@)		
				-		-, -, -, -	<u> </u>		

Figures in bold font represent balances of composite State of M.P. yet to be allocated between M.P. and Chhattisgarh as per M.P. Re-organisation Act, 2000.

[©] Transferred proforma Rs.10 thousand relates to 1988-89 from M.P.State Industries Corporation Ltd., Bhopal due to reconciliation.

Sl.	Name of the concern	Year(s) of	Det	ails of Investr	nent			
No.		investment	Туре		Face	Amount	Amount of	Remarks
			• •	shares and	value	invested	dividend	
				percentage	of	up to	declared/interest	
				of Government		31.03.2008	received and	
				investment to	share		credited to	
				the total paid	Sildie		Government	
				up capital			during the year	
				up cupitui	Rs.	(Runee	s in thousand)	
					13.	(Rupees	s in thousand)	
	CO OPERATIVE RANK		· ·	a 1				
	CO-OPERATIVE BANK		IETIE:	S-contd.				
. /	Industrial Co-operatives-co							
3.	Madhya Pradesh Handloor		*	*	*	5 A1		
	Weavers Co-operative	to	*	Ŧ	4	5,41		
	Societies	1975-76 1972-73 O	dinor:	4250	25	1,06		
		1972-73 O		4230	23	1,00		
			*	*	*	13,43		
						,		
		1978-79	*	976	Ranging	3,99		
					from	(rc)- 21		
					Rs.25 to Rs	s.125		
					per share			
		1979-80						
		to				20.12		
		2004-05	*	*	*	30,12		
						1,45,50		
				Total		30,12		
						1,69,18		
4.	Powerloom Co-	1972-73						
	operative Societies	and	*	*	*	2,04		
	-	1973-74						
		1980-81	*	10	1000	10		
		1981-82						
		to						
		2004-05	*	*	*	79,99		
						27,19		
				Total		79,99		
						29,33		
5.	Weavers' Co-operative	1966-67						
	Society, Chanderi	and						
	•	1967-68	*	*	*	1,90		
	A 11 T., 15 - TT 11	1055 56 10	I C1	10	1000	4.0		
6.	All India Handloom	1955-56 'C	Class	10	1000	10		
	Fabric Marketing Co-				(1.55%)			
	operative Society Ltd., Bombay							
	Liu., Domoay							

SI	Name of the concern	Year(s) of		ails of Investm				
No.		investment	Type		Face	Amount	Amount of	Remarks
0.		, 0501110111	1 J PC	shares and	value	invested	dividend	1 Command
				percentage	of	up to	declared/interest	
				of Government	each	31.03.2008	received and	
						31.03.2008	credited to	
				investment to	share			
				the total paid			Government	
				up capital	_	(5	during the year	
					Rs.	(Rupee	s in thousand)	
	CO-OPERATIVE BANKS Industrial Co-operatives-cor		IETES	-contd.				
	The Co-operative Spinning Mills Ltd., Burhanpur	1979-80	*	*	*	83,48		
	Minis Buil, Buildingui	1980-81	*	225	1000	2,25		
		1984-85	*	*	*	75,00		
				•	•	73,00		
		to 1989-90						
		1707-70		Total		1,60,73		
3.	Madhya Pradesh State	1981-82		10141		1,00,75		
	3		*	*	*	5 0.00		
	Powerloom Cloth Marketing	•	•	Ψ.	7	50,90		
	Federation, Burhanpur	1986-87						
) .	Establishment of Primary	1984-85						
	Powerloom Weavers'		*	*	*	9,87		
	Co-operative Societies	1987-88				7,07		
	co operative societies	1707-00						
10.	Powerloom Workshop	1984-85						
	•		*	*		2,60		
		1986-87				,		
11.	Primary Handloom	1984-85						
	Weavers' Societies	to	*	*		73,68		
		1989-90						
12	Powerloom Complex	1986-87 to						
· 4·	i omenoom complex	1999-2000	*	*	*	51,90		
		1777-2000				31,70		
12	Establishment of Sizing	1006 97	*	*	*	0 00		
	Establishment of Sizing	1700 07	•	T	-4-	8,00		
	Plant	and						
1	Northwest Dores 1.	1987-88						
	Navbharat Powerloom							
	Weavers Co-operative	2004.05			.1.	20.50		
	Federation, Burhanpur	2004-05	ጥ	*	*	30,79		
	Establishment of	• • • • • • •						
(Clusters	2005-06		*	*	20,00		
		2007-08	*	*	*	7,30,00		
				Total		7,50,00		
		Total - (xi)	Industr	ial Co- operative	s	9,19,39		
						13,86,46@	<u>n</u> #	

Figures in bold font represent balances of composite State of M.P. yet to be allocated between M.P. and Chhattisgarh as per M.P. Re-organisation Act, 2000. See footnote @ and # on page 309.

Sl. Name of the concern	Year(s) of		ails of Investm				
No.	investment	Type		Face	Amount	Amount of	Remarks
			shares and	value	invested	dividend	
			percentage	of	up to	declared/interest	
			of Government	each	31.03.2008	received and	
			investment to	share		credited to	
			the total paid			Government	
			up capital			during the year	
				Rs.	(Rupees	s in thousand)	
V - CO-OPERATIVE BANKS	S AND SOC	IETIES	S-contd.				
(xii) Consumer Co-operatives -							
1. Primary Consumers' Co-	1961-62 Oı	dinary	35692 F	Ranging fro	om 39,53		
operative Stores (367)	to		F	Rs.5 to Rs.	100		
	1966-67		I	per share			
	1967-68						
	to						
	1978-79	*	*	*	1,15,67		
	1980-81	*	650	100	65		
					(rc) -18		
	1984-85				,		
	to						
	1999-2000		*	*	74,85		
			Total		2,30,52		
2. Wholesale Consumers'	1962-63 Oı	dinary	5900 F	Ranging fro	om 14,00		
Co-operative Stores (37)	to		F	Rs.100 to R	Rs.1000		
	1965-66		I	per share			
	1978-79 to						
	2001-02	*	*	*	1,00		
					4,70,67		
					1,00		
			Total		4,84,67		
3. Madhya Pradesh Federation of Wholesale Consumers'	1964-65 Oi	dinary	100	1000	1,00		

500

1000

32,89

5,00

Co-operative Stores,

Bhopal

1973-74

1980-81

to 1983-84

Figures in bold font represent balances of composite State of M.P. yet to be allocated between M.P. and Chhattisgarh as per M.P. Re-organisation Act, 2000.

shares and value invested dividend percentage of up to declared/in of Government each 31.03.2008 received ar investment to share credited to the total paid Government	Sl. Name of the concern	Year(s) of	Details of Investn	<u>nent</u>			
V - CO-OPERATIVE BANKS AND SOCIETIES-contd. (xii) Consumer Co-operatives -contd. 3. Madhya Pradesh Federation of Wholesale Consumers' Co-operative	No.	investment	shares and percentage of Government investment to the total paid	value of each	invested up to	declared/interest received and	Remarks
 V - CO-OPERATIVE BANKS AND SOCIETIES-contd. (xii) Consumer Co-operatives -contd. 3. Madhya Pradesh Federation of Wholesale Consumers' Co-operative 			1 1	Rs.	(Rupees	0 ,	
Wholesale Consumers' Co-operative			ETIES-contd.				
1984-85 to	Wholesale Consumers	' Co-operative l.					

	peratric					
, 1	1984-85 t	to				
	2005-06	*	*	*	3,34	
	2006-07	*	*	*	10,00	
			Total		13,34	
					83,08	
Departmental Stores, Ujjain	1975-76	*	*	*	1,50	
		*	*	*	1,50	
Wholesale Consumer					,	
Stores, Ujjain	1987-88	*	*	*	1,20	
, 33					ŕ	
University/Degree College	1982-83					
	to	*	*	*	30	
	1984-85					
Establishment of Co-	1984-85	to				
operative Markets by		*	*	*	22.82	
-	1,,,1,,=				,	
Consumer Stores						
Samuhik Rasoi Ghars	1984-85	*	*	*	15	
Sumum Rusor Ghars	1704-03				13	
Distribution of	1987-88	to				
Consumers' Goods	2001-02*	* *	*	50,00		
					7,64,88	
					50,00	
			Total		7,64,88	
	Departmental Stores, Ujjain Departmental Stores, Shivpur Wholesale Consumer Stores, Ujjain University/Degree College Consumer Stores Establishment of Co- operative Markets by Consumer Stores Samuhik Rasoi Ghars Distribution of	Departmental Stores, Ujjain 1975-76 Departmental Stores, Shivpuri1976-77 Wholesale Consumer 1982-83 Stores, Ujjain 1987-88 University/Degree College 1982-83 Consumer Stores to 1984-85 Establishment of Cooperative Markets by 1991-92 Consumer Stores Samuhik Rasoi Ghars 1984-85 Distribution of 1987-88	Stores, Bhopal-concld. 1984-85 to 2005-06 * 2006-07 * Departmental Stores, Ujjain 1975-76 * Departmental Stores, Shivpuri1976-77 * Wholesale Consumer 1982-83 to Stores, Ujjain 1987-88 * University/Degree College 1982-83 Consumer Stores to * 1984-85 Establishment of Co- operative Markets by 1991-92 * Consumer Stores Samuhik Rasoi Ghars 1984-85 * Distribution of 1987-88 to	Stores, Bhopal-concld. 1984-85 to 2005-06 * 2006-07 * Total Departmental Stores, Ujjain 1975-76 * Departmental Stores, Shivpuri1976-77 * Wholesale Consumer 1982-83 to Stores, Ujjain 1987-88 * University/Degree College 1982-83 Consumer Stores to * 1984-85 Establishment of Co- operative Markets by 1991-92 * Consumer Stores Samuhik Rasoi Ghars 1984-85 * Distribution of 1987-88 to Consumers' Goods 2001-02* *	1984-85 to 2005-06 *	1984-85 to 2005-06 *

No. investment	
V - CO-OPERATIVE BANKS AND SOCIETIES-contd. (xii) Consumer Co-operatives-concld. 11. Self Seo Centre of Departmental Store 1992 -93 to 2000-2001 * * * 10,00 79,82 Total 10,00 79,82 12. Development of Cooperative Stores 1992-93 to 1995-96 * * * * 5,62 13. Students' Co-operative Stores 1997-98 * * * 34 Total - (xii) - Consumer Co-operatives 74,34 16,76,40	ks
(xii) Consumer Co-operatives-concld. 11. Self Seo Centre of 1992 -93 to Departmental Store 2000-2001 * * 10,00 79,82 Total 10,00 79,82 12. Development of Co-operative Stores 1995-96 * * * 5,62 13. Students' Co-operative Stores 1997-98 * * 34 Total - (xii) - Consumer Co-operatives 74,34 16,76,40	
Departmental Store 2000-2001 * * * 10,00 79,82 Total 10,00 79,82 12. Development of Cooperative Stores 1992-93 to 1995-96 * * * 5,62 13. Students' Co-operative Stores 1997-98 * * 34 Total - (xii) - Consumer Co-operatives 74,34 16,76,40	
Total 10,00 79,82	
12. Development of Cooperative Stores 1992-93 to 1995-96 * * * * 5,62 13. Students' Co-operative Stores 1997-98 * * * 34 Total - (xii) - Consumer Co-operatives 74,34 16,76,40	
12. Development of Cooperative Stores 1992-93 to 1995-96 * * * * 5,62 13. Students' Co-operative Stores 1997-98 * * * 34 Total - (xii) - Consumer Co-operatives 74,34 16,76,40	
operative Stores 1995-96 * * * * 5,62 13. Students' Co-operative Stores 1997-98 * * * 34 Total - (xii) - Consumer Co-operatives 74,34 16,76,40	
Stores 1997-98 * * 34 Total - (xii) - Consumer Co-operatives 74,34 16,76,40	
Stores 1997-98 * * 34 Total - (xii) - Consumer Co-operatives 74,34 16,76,40	
16,76,40	
(xiii) Other Co-operatives -	
1. Madhya Pradesh State 1967-68 Tribal Co-operative and Ordinary 16500 100 16,50 Development Corporation 1968-69	
2. Horticulture Co-operative 1970-71 Ordinary 80 100 8 Society	
3. Sizing and Calendaring 1976-77 * * * * 25 Plant, Jabalpur	
4. Large sized Multipurpose * Ordinary 65590 Ranging from Societies (622) Rs.10 to Rs.850	
1958-59 per share	
to * Ranging from 16,32	
1960-61 Rs.10 to (rc) -46,25 Rs.100 per share	
1971-72 to	
2003-04	
Total 3,57,65	
2,33,92	

Figures in bold font represent balances of composite State of M.P. yet to be allocated between M.P. and Chhattisgarh as per M.P. Re-organisation Act, 2000.

Sl.	Name of the concern	Year(s) of	Deta	ils of Investm	<u>ient</u>			
No.		investment	71	Number of shares and percentage of Government investment to the total paid up capital	Face value of each share	Amount invested up to 31.03.2008	Amount of dividend declared/interest received and credited to Government during the year	Remarks
				1 1	Rs.	(Rupees	s in thousand)	
	CO-OPERATIVE BANKS i) Other Co-operatives-contd		CIETIES	-contd.				
5.	Co-operative Printing Presses (6)	1962-63 to 1964-65	Ordinar	y 44	1000	44		
		1982-83	*	400	100	40 (rc) -31		
6.	Mhow Railway Co-operative Association	/e *	*	Total *	*			
7. 3.	Maratha Co-operative Socie Servicing and Repair for	ety * 1970-71	*	*	*			
٠.	Agricultural Marketing Co-operative Societies, Bhopal		Ordinary	2740	100	2,74		
	2.10p.	and 1974-75	*	*	*	1,66		
-		10-1		Total		4,40		
9.	Co-operative Irrigation Societies (2)	1971-72 to 1977-78	*	*	*	5,91		
10.	Co-operative Society for Engineers and Diploma Holders, Bhopal	1972-73	*	*	*	36		
11.	Iron Ore Mines Workers Co-operative Society, Durg	1973-74 ti 1990-91	o *	*	*	14		
12.	Gwalior Sizing Plant	1974-75	*	*	*	20		

Figures in bold font represent balances of composite State of M.P. yet to be allocated between M.P. and Chhattisgarh as per M.P. Re-organisation Act, 2000.

Sl. N	Name of the concern	Year(s) of	Deta	ils of Investm	<u>ient</u>			
No.		investment	Type	Number of	Face	Amount	Amount of	Remarks
				shares and	value	invested	dividend	
				percentage	of	up to	declared/interest	
				of Government	each	31.03.2008	received and	
				investment to	share		credited to	
				the total paid			Government	
				up capital			during the year	
					Rs.	(Rupees	s in thousand)	
	CO-OPERATIVE BANK Other Co-operatives-cont		IETIES	s-contd.				
13. V	Village Electric Co-	1975-76 to						
	operative Society, Pandhurna and Manawar	1983-84 *		*	*	2,63,44		
		1700 01	*	15000	100	13,00		
		1984-85						
		to 1994-95	*	*	*	3,95,00		
		1994-95						
				Total		6,71,44		
	Cycle-Rickshaw Driver's	1982-83						
(Co-operative Society	una	*	*	*	12		
		1983-84				(f)		
	Panchayati Raj Printing	1982-83	*	*	*	^(f) 4,14		
	Press, Ujjain	1002 02						
	Sizing and Calendaring	1982-83	*	*	*	10.50		
	Co-operative Society,	to 1986-87		*	*	18,50		
	Burhanpur	1980-8/						
	Madhya Pradesh State Cloth Marketing	1982-83	*	*	*	7,50		
	Federation, Burhanpur	1982-83	•	•	•	7,50		
	Establishment of Rural	1984-85						
	Marketing Large Sized	to						
	Godowns		*	*	*	2,68,83		
	Jodowns	1992-93				2,00,03		
19. N	Madhya Pradesh Dugdh	1975-76 to						
	Mahasangh (Sahakari)		k	*	*	50,00		
	Maryadit, Bhopal					3,31,20		
	-					50,00		
				Total		^(g) 3,31,20		

(g)

Figures in bold font represent balances of composite State of M.P. yet to be allocated between M.P. and Chhattisgarh as per M.P. Re-organisation Act, 2000.

The corresponding investment in the books of the Press is Rs.10.00 lakh and accumulated loss up to 1994-95 is Rs.11.62 lakh. The corresponding investment in the books of the Mahasangh is Rs.304.80 lakh. The discrepancy is under reconciliation.

⁽f)

No V -		Year(s) of investment	Туре	Number of shares and percentage of Government investment to the total paid up capital	Face value of each share	Amount invested up to 31.03.2008	Amount of dividend declared/interest received and credited to Government during the year ees in thousand)	Remarks
20.	Madhya Pradesh Antyavasa Vikas Nigam (M.P. Scheduled Castes Finance and Development Corporation)	to 1986-87 1988-89	Ordinar	y 570250	100	5,70,25		
		to 2005-06	*	*	*	3,40,00 9,18,48		
		2006-07	*	*	*	50,00		
		2007-08	*	*	*	1,00,00		
				Total		4,90,00 14,88,73		
21.	Madhya Pradesh Rajya Van Upaj Evam Vyapar Sangh Maryadit, Bhopal	1983-84 to 1984-85	*	27500	1000	2,75,00		
		1988-89 t	o					
		1996-97	*	*	*	32,95,31		
				Total		35,70,31		
	Bharat Bhavan Nyas	1988-89	*	*	*	1,00,00		
23.	Van Sadhan Sahakari Samitiyan	1990-91 *		*	*	2,24		
24.	Rural Oil seeds Co- operative Society	1992-93	*	*		9,15,08		
25.	Establishment of Custom Hiring Centres	1992-93	*	*	*	6,75		

Figures in bold font represent balances of composite State of M.P. yet to be allocated between M.P. and Chhattisgarh as per M.P. Re-organisation Act, 2000.

	Name of the concern	Year(s) of		tails of Investm				
No.		investment	Тур	e Number of shares and percentage of Government investment to the total paid	Face value of each share	Amount invested up to 31.03.2008	Amount of dividend declared/interest received and credited to Government	Remarks
				up capital			during the year	
					Rs.	(Rupe	es in thousand)	
	CO-OPERATIVE BANKS i) Other Co-operative-contd.	S AND SOC	IETIE	S-contd.				
26.	Fruits and Seed Mandi area, Indore	1993-94	*	*	*	75,00		
27.	IFFCO Amla Fertiliser	1993-94	*	*	*	8,50		
28.	Co-operative Cotton Mills	1993-94	*	*	*	18,10		
29.	Ambika Potato Production Marketing Society,Palasia, Indore	1993-94	*	*	*	51,50		
30.	Integrated Development Projects, Narsinghpur, Rajgarh, Raisen, Khargone,	1994-95 to 2005-06	*	*	*	26,19,40 17,88,55		
	Bastar,Ratlam, Chhindwara Bhind, and Raipur		*	*	*	11,71,43 22,98,92		
	.,			Total		60,89,75 17,88,55		
31.	Financial aid to Women Co-operative Societies	1995-96 to 2000- 2001	*	*	*	2,25		
				Total		49,20 2,25		
				Total		49,20		
32.	Aid to Lead/Link Co- operative Societies	1996-97 to				., .		
		1999-2000	*	*		7,50		
33.	Jawahar Lal Co-operative Agricultural Producing Society, Khargone	1997-98 an 1998-99	nd *	*		13,72,50 79,14		
						77,17		
				Total		13,72,50 79,14		
34.	M.P. State Co-operative Rural Federation Ltd., Jabalpur	1989-90	*	*		5,00		

Sl. Name of the concern	Year(s) of		ils of Investm				
No.	investment	Туре	Number of shares and percentage of Government investment to the total paid up capital	Face value of each share	Amount invested up to 31.03.2008	Amount of dividend declared/interest received and credited to Government during the year	Remarks
				Rs.	(Rupe	ees in thousand)	

V - CO-OPERATIVE BANKS AND SOCIETIES-concld.

(xiii) Other Co-operative-concld.

()	-			
35. Co-operative Societies of weaker section	1998-99		3,60	
36. M.P. State Silk Federation	1999-2000*	*	1,65,00	
37. Electronic Training Centre at Indore	1999-2000 to 2000-01			
(up to October 2000)		*	14,00	
38. Agriculture Credit Societie	es (November 2000 to Ma		10,21,41 (rc)- 4,67,36	
		Total	5,54,05	
Total - (xiii) - Other	Co-operatives		89,16,20	
-			99,12,22	
TOTAL - V - CO-OI	PERATIVE BANKS AN	D SOCIETIES	$1,72,08,38^{(A)}$	5
			4,83,00,92	
GRAND TOTAL			77,62,40,66 ^(A)	59,22,81 ^(x)
			10,82,58,23 ^(B)	

Figures in bold font represent balances of composite State of M.P. yet to be allocated between M.P. and Chhattisgarh as per M.P. Re-organisation Act, 2000.

See footnote @ on page 297.

Differs by Rs.1,05 thousand from the progressive investment outlay of Rs.77,62,39,61 thousand shown in Annexure to Statement no.13. The differences is due to investment of Rs.1,05 thousand in Provident Investment Company Ltd., Mumbai, financed from funds of the former Gwalior State (See footnote (G) on page 287).

(B) Reduced by Rs.5,36,97,58 thousand as detailed belows:-

- (i) Rs.45,62,78 thousand allocated to M.P.(Rs.34,74,91 thousand) and Chhattisgarh (Rs.10,87,87 thousand) in respect
- of M.P.Financial Corporation, Indore. (Classified under Major Head 4885 see page 224)
 (ii) Rs.49,80 thousand allocated to M.P.(Rs.36,99 thousand) and Chhattisgarh (Rs.12,81 thousand) in respect of Provident
- Investment Company Ltd., Bombay. (Classified under Major Head 4851- see page 219 and Major Head 4885 see page 224)
 (iii) Rs.12,00,00 thousand allocated to M.P.(Rs.8,47,44 thousand) and Chhattisgarh (Rs.3,52,56 thousand) in respect of M.P.State Civil Supply Corporation, Bhopal.
- (iv) Rs. 4,78,85,00 thousand proforma reduced in rectification of the sanction issued in 1999-2000 by State Government in respect of M.P.Electricity Board, Jabalpur.
- Details of dividend of Rs.48,26.72 thousand awaited from the concerneds.

STATEMENT NO. 15 - STATEMENT SHOWING THE CAPITAL AND OTHER EXPENDITURE (OTHER THAN ON REVENUE ACCOUNT) TO THE END OF 2007-08 AND THE PRINCIPAL SOURCES FROM WHICH FUNDS WERE PROVIDED FOR THAT EXPENDITURE

PROVIDED FOR	K THAT EXPENDITURE		
Head	On 1st	During the	On 31st
	April	year	March
	2007	2007-08	2008
		(Rupees in crore)	
		("1"	,
CAPITAL AND OTHER EXPENDITURE -			
Capital Expenditure -			
Public Works	3,37.23	70.94	4,08.17
	2,42.92		2,42.92
Other General Services	1,23.48	2.46	1,25.94
	10.29	_,,,	10.29
Social Services	33,58.55	11,40.95	44,99.50
	18,64.16	11,10.50	18,64.16
Economic Services -	10,010		10,010
Agriculture and Allied Activities	3,17.04	64.00	3,78.45(z)(P)
1.8.10.11.10.10.11.10.11.10.11.10.11.10.10.	7,71.33	000	7,59.33 _(Q)
Rural Development	17,10.68	4,70.10	21,80.78
Ruful Development	7,13.95	4,70.10	7,13.95
Irrigation and Flood Control	1,05,84.22	20,21.33	1,26,05.55
migation and flood Control	32,06.66	20,21.33	32,06.66
Engrav	83,27.39	9,03.34	92,30.73
Energy		9,03.34	
I. I. day and Minarala	7,91.64	2 (5 22	3,12.79 (R)
Industry and Minerals	3,62.99	2,65.22	6,63.32(S)
Tuesday	3,66.13	10.60.41	3,20.01 (T)
Transport	36,60.93	18,69.41	55,30.34
Colonia Toolaada aada Erriinaanad	13,13.53#	2.00	13,13.53
Science Technology and Environment		2.00	2.00
General Economic Services	93.12	22.95	1,16.07
	45.20		45.20
Total-Capital Expenditure	2,88,75.63	68,32.70	3,57,40.85 ^(U)
	93,25.81		87,88.84 (U)
Loans and Advances -			
Loans and Advances for various Services -			
Loans for General Services	7,12.09	2,33.84	9,45.93
Social Services	9,95.00	3,35.61	13,30.61
	1,68.56	- ,	1,68.56
Economic Services –	1,00.00		1,0000
Agriculture and Allied Activities	2,69.86	21.43	2,91.29
	81.92	21.15	81.92
Rural Development	1.60		1.60
•			
Irrigation and Flood Control	14.79		14.79

⁽z) See footnote (a) on page 25.

Includes Rs. **0.10** crore being contribution from Reserve Funds shown as deduct contribution etc. on page 321.

⁽P) (Q) See footnote (B)(iii) on page 319.

⁽S) (T) See footnote (B)(i)(ii) on page 319.

⁽R) See footnote (B)(iv) on page 319.

Differ by Rs.5,04.45 crore due to allocation to Chhattisgarh, rectification of sanction and retirement/disinvestment.

STATEMENT NO. 15 - contd.					
Head	On 1 st April 2007	During the year 2007-08 (Rupees in crore)	On 31st March 2008		
CAPITAL AND OTHER EXPENDITURE - concld. Loans and Advances - concld.					
Energy	3,92.16	5,18.93	9,11.09		
Industry and Minerals	18,19.17 2,02.32 26.37	-61.81	18,19.17 1,40.51 26.37		
Transport	35.98 23.18		35.98 23.18		
General Economic Services	0.12		0.12		
Loans to Government Servants	-37.79 68.12	1.63	-36.16 68.12		
Loans for Miscellaneous purposes Total-Loans and Advances	0.04 25,86.05 21,87.44	10,49.63	0.04 36,35.68 21,87.44		
Appropriation to Contingency Fund - Amount transferred from Consolidated Fund to Contingency Fund Total-Capital and Other Expenditure	1,00.00 3,15,61.68 1,15,13.25	78,82.33	1,00.00 3,94,76.53(x) 1,09,76.28(y)		
Deduct – (i) Contributions from Development Funds, Reserve Funds, etc. and Contingency Fund for Capital Expenditure and Loans and Advances (ii) Contributions from Miscellaneous Capital Receipts	0.10 9.19	11.07	0.10 20.26		
N. C. id. 104 F. Ti	3,15,52.49	78,71.26	3,94,56.27(x)(a)		
Net- Capital and Other Expenditure Principal Sources of Funds - Revenue Surplus	1,15,13.15		1,09,76.18 _(y)		
Debt - (i) Internal Debt of the State Government	3,16,66.69	15,91.80	3,32,58.49		
(ii) Loans and Advances from the Central Government	86,79.70	1,02.15	87,81.85		
(iii) Small Savings, Provident Fund, etc.	70,81.73 ^(p) 5,61.49	1,93.26	72,74.99 5,61.49		
Total - Debt	4,74,28.12 (p) 5,61.49	18,87.21	4,93,15.33 5,61.49		

Figures in bold font represent balances of composite State of M.P. yet to be allocated between M.P. and Chhattisgarh as per M.P. Re-organisation Act, 2000.

See footnote (p) on page 328.

See footnote (B) on page 319.

See footnote (a) on page 25.

⁽p)

⁽x)(y)

⁽a)

Head	On 1st April 2007	During the year 2007-08 (Rupees in crore)	On 31st March 2008
Principal Sources of Funds - concld. Other Receipts-		(respects in erore)	
Contingency Fund	1,00.00		1,00,00
Reserve Funds	17,83.39	-34.12	17,49.27
1000210 1 01100	1,02.46	J2	1,02.46
Deposits and Advances	36,15.01	2,73.54	38,88.55
•	-2.38	ŕ	-2.38
Suspense and Miscellaneous	99.39	17.20	1,16.59
•	7.94		7.94
Remittances	-3,80.43	57.88	-3,22.55
Total – Debt and Other Receipts	5,26,45.48 [@]	22,01.71	5,48,47.19
	6,69.51		6,69.51
Add adjustment on account of retirement/ disinvestment Deduct -			(-)11.07 ^(A)
(i) Cash Balance	-3,31.77	-9,69.37	-13,01.14
(ii) Investments	27,23.58	3,53.36	30,76.94
	-0.25	,	-0.25
Net Provision of Funds	5,02,53.67@	28,17.72	5,30,60.32
	6,69.76	,	6,69.76
Revenue Surplus		50,87.62	
Amount closed to Government Account		-33.81	
Inter-State Settlement		-0.27	
Net		78,71.26	
Difference between the net capital and other expenditu funds to end of 2007-08 is explained below:-	re to end of 2007-08 and	d the total of principal sou	irces of
Progressive Net Capital and Other Expenditure		5,04,32.45	
Progressive Principal Sources of Funds		5,37,30.08	
Difference		-32,97.63	
Cumulative Revenue Deficit		-31,84.60	
Amount closed to Government Account		8.43	
Inter State Settlement for 2001-02, 2006-07 and 2007-08		-6.05	
Difference due to rounding for 2000-01		-0.01	
Proforma Transfer to Chhattisgarh in 2001-02, 2003-04,2004-05, 2005-06, 2006-07 and 2007-08.		3,87.17	
Proforma reduced from Capital Expenditure on account of disinvestment classified in Major Head 4000-01-800 in 2006-07		-9.19	
Reduced from Capital Heads due to allocation to Chhattisgarh and in rectification of sanction			
<u> </u>		-4,93.38	
(See footnote(B) on page 319) Total		-4,93.38	_
Total		-54,97.05	

Figures in bold font represent balances of composite State of M.P. yet to be allocated between M.P. and Chhattisgarh as per M.P. Re-organisation Act, 2000.

Decreased by Rs. 0.78 crore due to proforma transfer to Chhattisgarh.

The amount has been included to balance the statement.

⁽A)



STATEMENT NO. 16 - DETAILED STATEMENT OF RECEIPTS, DISBURSEMENTS AND BALANCES UNDER HEADS OF ACCOUNT RELATING TO DEBT, CONTINGENCY FUND AND PUBLIC ACCOUNT

Head of Account	Opening Balance	Receipts (Rupees in thousand)	Disbursements	Closing Balance
CONSOLIDATED FUND -		(rtupees in thousand)		
Receipt Heads (Revenue Account) (Statement No. 11)		3,06,88,73,56		
Receipt Heads (Capital Account) (Statement No.11)		11,06,85		
Expenditure Heads (Revenue Account) (Statement No. 12)			2,56,01,10,98	
Expenditure Heads (Capital Account) (Statement No. 13) E -PUBLIC DEBT -(A)			68,32,69,84	
6003 -Internal debt of the State Government	Cr. 3,16,66,69,32	28,31,93,32	12,40,13,56	Cr. 3,32,58,49,08
6004 -Loans and Advances from the Central Government	Cr. 86,79,69,75	5,39,01,44	(D) 4,36,86,26	Cr. 87,81,84,93
Total -E- Public Debt	Cr. 4,03,46,39,07	33,70,94,76	16,76,99,82	Cr. 4,20,40,34,01
F-LOANS AND ADVANCES-(B)				
A - General Services -				
(e) Loans for Pension and Miscellaneous General Services -				
6075- Loans for Miscellaneous General services	Dr. 7,12,08,90	24,38,00	2,58,22,78	Dr. 9,45,93,68
B - Loans for Social Services -				
(a) Loans for Education, Sports Art and Culture -				
6202 -Loans for Education, Sports Art and Culture	Dr. 13,69,78	20,53	4,00,00	Dr. 17,49,25
(b) Loans for Health and Family Welfare -				
6210 -Loans for Medical and Public Health	Dr. 3,57,71			Dr. 3,57,71

⁽A) For detailed account, see Statement no. 17.

⁽B) For detailed account, see Statement no. 18.

⁽D) See footnote # on page 30.

325 **STATEMENT NO. 16** - contd.

Head of Account	O	pening Balance	Receipts (Rupees in thousand)	Disbursements	Clo	sing Balanc
CONSOLIDATED FUND - contd. F -LOANS AND ADVANCES-contd. B -Loans for Social Services-concld. (c) Loans for Water Supply, Sanitation, Housing and Urban Development -						
6215 -Loans for Water Supply and Sanitation	Dr.	1,40,19,25	1,99	43,40,95	Dr.	1,83,58,21
6216 -Loans for Housing	Dr. Dr.	55,09,99 1,67,97,92			Dr. Dr.	55,09,99 1,67,97,92
6217 -Loans for Urban Development	Dr.	7,69,69,48	2,03,72	2,90,62,15	Dr.10	0,58,27,91
Total - (c) Loans for Water Supply, Sanitation, Housing and Urban Development	Dr. Dr.	9,64,98,72 1,67,97,92	2,05,71	3,34,03,10		2,96,96,11 1,67,97,92
(e) Loans for Welfare of Scheduled Castes, Scheduled Tribes and other Backward Classes - 6225 -Loans for Welfare of Scheduled Castes, Scheduled Tribes and other Backward Classes	Dr. Dr.	7,57,04 57,80			Dr. Dr.	7,57,04 57,80
(g) Loans for Social Welfare and Nutrition -						
6235 -Loans for Social Security and Welfare	Dr.	3,03,44	34		Dr.	3,03,10
6245 -Loans for Relief on account of Natural Calamities	Dr.	35,51	15,50		Dr.	20,01
Total - (g) Loans for Social Welfare and Nutrition (h) Loans for Other Services -	Dr.	3,38,95	15,84		Dr.	3,23,11
6250 -Loans for other Social Services	Dr.	1,77,80	5		Dr.	1,77,75
Total - B- Loans for Social Services	Dr. Dr.	9,95,00,00 1,68,55,72	2,42,13	3,38,03,10		3,30,60,97 1,68,55,72

Figures in bold font represent balances of composite State of M.P. yet to be allocated between M.P. and Chhattisgarh as per M.P. Re-organisation Act, 2000.

^{*} See Explanatory Note 4 of Statement No. 8 for such figures.

326 **STATEMENT NO. 16** - contd.

Head of Account	O	pening Balance	Receipts (Rupees in thousand)	Disbursements	C	losing Balance
CONSOLIDATED FUND - contd. F - LOANS AND ADVANCES-contd C - Loans for Economic Services - (a) Agriculture and Allied Activities -						
6401 -Loans for Crop Husbandry	Dr. Dr.	50,79,74 29,65,61	52,45	20,84	Dr. Dr.	50,48,13 29,65,61
6402 -Loans for Soil and Water Conservation 6403 -Loans for Animal	Dr.	21,42,21	13,14		Dr.	21,29,07
Husbandry 6404 -Loans for Dairy	Dr.	19,25,59	3	1,05,00	Dr.	20,30,56
Development	Dr.	44,85			Dr.	44,85
6405 -Loans for Fisheries	Dr.	21,99	1,55	3,10	Dr.	23,54
6406 -Loans for Forestry and Wild Life	Dr. Dr.	13,93,18 47,88,03			Dr. Dr.	13,93,18 47,88,03
6408 -Loans for Food Storage and Warehousing	Dr. Dr.	20,29,54 3,98,58	32,79		Dr. Dr.	19,96,75 3,98,58
6425 -Loans for Co-operation	Dr. Dr.	1,43,40,55 40,20	16,45,17	37,59,94	Dr. Dr.	1,64,55,32 40,20
6435 -Loans for Other Agricultural Programmes	Dr.	8,34			Dr.	8,34
Total - (a) Agriculture and Allied Activities	Dr. Dr.	2,69,85,99 81,92,42	17,45,13	38,88,88	Dr. Dr.	2,91,29,74 81,92,42
(b) Rural Development -						
6515 -Loans for other Rural Development Programmes	Dr.	1,59,59	1		Dr.	1,59,58
Total - (b) Rural Development	Dr.	1,59,59	1		Dr.	1,59,58
(d) Irrigation and Flood Control -						
6702 -Loans for Minor Irrigation 6705 -Loans for Command	Dr.	32,42			Dr.	32,42
Area Development 6711-Loans for Flood Control	Dr.	3,96,93	22		Dr.	3,96,71
Projects	Dr.	10,49,03			Dr.	10,49,03
Total - (d) Irrigation and Flood Control	Dr.	14,78,38	22		Dr.	14,78,16
(e) Energy - 6801 -Loans for Power Projects	Dr. Dr.	3,92,16,50 18,19,16,90	74,96	5,19,67,53	Dr. Dr.	9,11,09,07 18,19,16,90
Total –(e) Energy	Dr. Dr.	3,92,16,50 18,19,16,90	74,96	5,19,67,53	Dr.	9,11,09,07 18,19,16,90

Figures in bold font represent balances of composite State of M.P. yet to be allocated between M.P. and Chhattisgarh as per M.P. Re-organisation Act, 2000.

STATEMENT NO. 16 - contd.

Head of Account	(Opening Balance	Receipts (Rupees in thousand)	Disbursements	C	losing Balance
CONSOLIDATED FUND - concld.			(
F - LOANS AND ADVANCES-concle	1.					
C - Loans for Economic						
Services-concld.						
(f) Industry and Minerals -						
6851-Loans for Village and						
Small Industries	Dr.	9,34,98	7,81		Dr.	9,27,17
6853 -Loans for non-Ferrous Mining and	l					
Metallurgical Industries	Dr.	3,19			Dr.	3,19
6860 -Loans for Consumer	Dr.	1,10,36,90			Dr.	1,10,36,90
Industries	Dr.	3,69,51			Dr.	3,69,51
6885 -Other Loans to Industries	Dr.	82,57,01	61,73,34		Dr.	20,83,67
and Minerals	Dr.	22,67,70			Dr.	22,67,70
Total - (f) Industry and Minerals	Dr.	2,02,32,08	61,81,15		Dr.	1,40,50,93
	Dr.	26,37,21			Dr.	26,37,21
(g) Transport -						
7053 -Loans for Civil Aviation	Dr.	50			Dr.	50
7055 -Loans for Road Transport	Dr.	23,17,50			Dr.	23,17,50
7075 -Loans for Other Transport						
Services	Dr.	35,97,51			Dr.	35,97,51
Total (g) - Transport	Dr.	35,98,01			Dr.	
	Dr.	23,17,50			Dr.	23,17,50
(j) General Economic Services -						
7452 -Loans for Tourism	Dr.	10,16			Dr.	10,16
7465 -Loans for General						
Financial and Trading						
Institutions	Dr.	2,29	••		Dr.	2,29
Total (j) - General Economic	_				_	
Services	Dr.	12,45	00.01.47	5.50.56.41	Dr.	
Total-C- Loans for Economic	Dr.	9,16,70,55	80,01,47	5,58,56,41		13,95,25,49
Services	Dr.	19,50,76,48			Dr.	19,50,76,48
D - Loans to Government Servants –			@			(a)
7610-Loans to Government	Dr.	-37,78,43	-1,57,47	5,25	Dr.	-36,15,71
Servants etc.	Dr.	68,11,89	-1,37,47	3,23	Dr.	
E - Miscellaneous -	DI.	00,11,09			DI.	00,11,09
7615-Miscellaneous Loans	Dr.	1.16			Dr.	1 16
		4,46	1.05.24.12	11 54 07 54		4,46
TOTAL- F-LOANS AND	Dr.	25,86,05,48	1,05,24,13	11,54,87,54		36,35,68,89
ADVANCES	Dr.	21,87,44,09			DΓ.	21,87,44,09
G- INTER-STATE SETTLEMENT-						
7810- Inter-State Settlement			1,78,97	2,06,44		
			, ,	, ,		
TOTAL-CONSOLIDATED FUND			3,41,77,78,27	3,52,67,74,62		
TOTAL CONSCRIBITION			2,11,77,70,27	2,22,07,71,02		

Figures in bold font represent balances of composite State of M.P. yet to be allocated between M.P. and Chhattisgarh as per M.P. Re-organisation Act, 2000.

Minus transaction is due to adjustment of previous years.

Minus balance is due to non-apportionment of balances between successor States.

328 STATEMENT NO. 16 - contd.

Head of Account	Oı	pening Balance	Receipts (Rupees in thousand)	Disbursements	(Closing Balance
CONTINGENCY FUND -						
8000 -Contingency Fund –						
201 -Appropriation from the Consolidated Fund	Cr	. 1,00,00,00			Cr.	1,00,00,00
Total -8000 -Contingency Fund	Cr	1,00,00,00			Cr.	1,00,00,00
Total - Contingency Fund	Cr	1,00,00,00			Cr.	1,00,00,00
PUBLIC ACCOUNT -						
I - SMALL SAVINGS, PROVIDENT FUNDS, ETC (A)						
(a) National Small Savings Fund-						
8001-National Savings Deposits -						
103 - National Savings Fixed and Time Deposits	Cr.	17,12			Cr.	17,12
Total - 8001 - National Savings Deposits	Cr.	17,12	,,		Cr.	17,12
Total - (a) National Small Savings Fund	Cr.	17,12			Cr.	17,12
(b) State Provident Funds -						
8009-State Provident Funds	Cr.	(p) 57,62,05,86	12,24,34,31	11,17,73,62	Cr.	58,68,66,55
	Cr.	5,52,10,91			Cr.	5,52,10,91
Total-(b) State Provident Funds	Cr. Cr.	57,62,05,86 5,52,10,91	12,24,34,31	11,17,73,62	Cr. Cr.	58,68,66,55 5,52,10,91

⁽A)

⁽p)

For detailed account, see Statement No. 17.

Decreased by Rs. 78,51 thousand due to proforma transfer to Chhattisgarh.

Represent balances not yet apportioned due to non-receipt of employee-wise details from government. (1)

329 STATEMENT NO. 16 - contd.

Head of Account	С	pening Balance	Receipts (Rupees in thousand)	Disbursements	Clo	sing Balance
PUBLIC ACCOUNT - contd. I - SMALL SAVINGS, PROVIDENT FUNDS, ETC concld.						
(c) Other Accounts - 8010 -Trusts and Endowments -						
101 -Treasury Notes	Cr.	32			Cr.	32
Total - 8010 - Trusts and Endowments	Cr.	32			Cr.	(2) 32
8011-Insurance and Pension Funds -						
103-Central Government Employees' Group						
Insurance Scheme	Cr.	11			Cr.	11 (a)
105-State Government Insurance Fund	Cr.	-1,02,96 9,37,83	1,05,30	59,52	Cr. Cr.	-57,18 9,37,83
106-Other Insurance and Pension Funds	Cr.	1,55,95,52	1,42,43,04	73,50,33	Cr. 2	2,24,88,23
107-State Government Employees' Group Insurance Scheme	Cr.	11,64,56,51	71,03,90	53,76,94	Cr 1	1,81,83,47
Total - 8011 - Insurance and Pension Funds	Cr. Cr.	13,19,49,07 9,37,94	2,14,52,24	1,27,86,79		4,06,14,52 9,37,94 (2)
8012 -Special Deposits and Accounts –						
107-"Special Deposits by Provident, Superannuation and Gratuity Fund"	Cr.	86			Cr.	86
116-Deposits by the Life Insurance Corporation of India	Cr.	9			Cr.	9
Total - 8012-Special Deposits and Accounts	C=	95			Cr.	95
Total (c) Other Accounts	Cr. Cr. Cr.	13,19,50,02 9,38,26	2,14,52,24	1,27,86,79		4,06,15,47 9,38,26
TOTAL - I - SMALL SAVINGS, PROVIDENT FUNDS, ETC.	Cr. Cr.	70,81,73,00 ^(p) 5,61,49,17	14,38,86,55	12,45,60,41	Cr.72	2,74,99,14 5,61,49,17

⁽²⁾

See footnote (1) on page 30.

Minus balance is due to non-apportionment of balance between successor States.

See footnote (p) on page 328. (a)

STATEMENT NO. 16 - contd.

Head of Account	O	pening Balance	Receipts	Disbursements	C	Closing Balance
PUDLIC ACCOUNT			(Rupees in thousand)			
PUBLIC ACCOUNT - contd. J - RESERVE FUNDS -						
(a) Reserve Funds bearing						
Interest -						
8121-General and other Reserve Funds -						
115-Natural Calamities Unspent	0	2 42 42 00			0	2 42 42 00
Marginal Money Fund	Cr.	2,42,42,08	••		Cr.	2,42,42,08
Total - 8121 - General and Other Reserve Funds	Cr.	2,42,42,08			Cr.	2,42,42,08
Total (a) Reserve Funds bearing		_, :_, :_, : =	··	··	01.	2, :2, :2, : 0
Interest	Cr.	2,42,42,08			Cr.	2,42,42,08
(b) Reserve Funds not bearing Interest -						
8223-Famine Relief Fund -						
101 -Famine Relief Fund	Cr.	4,44,36	29,29		Cr.	4,73 ,65
102 -Famine Relief Fund-						
Investment Account	Dr.	1,88,62			Dr.	1,88,62
Total-8223-Famine Relief Fund	Cr.	2,55,74	29,29	••	Cr.	2,85,03
8226 -Depreciation/Renewal Reserve Fund -						
102 -Depreciation Reserve Funds of Government Non-Commercial						
Departments	Cr.	2,71,62	31,00		Cr.	3,02,62
Total - 8226 - Depreciation/Renewal						
Reserve Funds	Cr.	2,71,62	31,00	••	Cr.	3,02,62
8228 -Revenue Reserve Funds -						
101 -Revenue Reserve Funds	Cr.	30,12,22	33,92		Cr.	30,46,14
102 -Revenue Reserve Funds -						
Investment Account	Dr.	10,55,52			Dr.	10,55,52
Total-8228-Revenue Reserve Funds	Cr.	19,56,70	33,92		Cr.	19,90,62
1 unus	C1.	17,50,70	33,74	••	CI.	17,70,02

331 **STATEMENT NO. 16** - contd.

Head of Account	C	pening Balance	Receipts (Pupped in thousand)	Disbursements	Closing Balance
PUBLIC ACCOUNT - contd. J - RESERVE FUNDS - concld. (b) Reserve Funds not bearing Interest - concld. 8229 -Development and Welfare Funds -			(Rupees in thousand)		
103 -Development Funds for Agricultural Purposes -					
Fund Account	Cr.	32,86	1,00		Cr. 33,86
Investment	Dr.	18,23			Dr. 18,23
110 -Electricity Development Funds	Cr.	4,85,60,20	2,67,70,75	3,30,30,40	Cr. 4,23,00,55
200 -Other Development and Welfare Fund	Cr.	4,57,81,13	1,28,60,66		Cr. 5,86,41,79
Total - 8229 - Development and Welfare Funds	Cr.	9,43,55,96	3,96,32,41	3,30,30,40	Cr. 10,09,57,97
8235 -General and other Reserve Funds – 111 -Calamity Relief Fund	Cr.	3,54,60,64 1,02,46,44	2,18,80,00	4,19,88,41	Cr. 1,53,52,23 Cr. 1,02,46,44
117- Guarantee Redemption Fund	Cr.	2,05,31,47	1,00,00,00		Cr. 3,05,31,47
119- National Calamity Contingency Fund	Cr.				Cr
120 Guarantee Redemption Fund- Investment Account200 -Other Funds201 -Other Funds -	Dr. Cr.	2,05,31,47 3,00	 	1,00,00,00	Dr. 3,05,31,47 Cr. 3,00
Investment Account Total-8235-General and other Reserve Funds	Dr. Cr. Cr.	79 3,54,62,85 1,02,46,44	3,18,80,00	5,19,88,41	Dr. 79 Cr. 1,53,54,44 Cr. 1,02,46,44
Γotal - (b) Reserve Funds not bearing Interest	Cr. Cr.	13,23,02,87 1,02,46,44	7,16,06,62	8,50,18,81	Cr. 11,88,90,68 Cr. 1,02,46,44
Fund Account	Cr. Cr.	17,83,39,58 1,02,46,44	7,16,06,62	7,50,18,81	Cr. 17,49,27,39 Cr. 1,02,46,44
Total -J- RESERVE FUNDS Investment	Dr.	2,17,94,63		1,00,00,00	Dr. 3,17,94,63

See footnote(3) on page 32.

332 STATEMENT NO. 16 - contd.

Head of Account	O	pening Balance	Receipts (Rupees in thousand)	Disbursements	Ċ	Closing Balance
PUBLIC ACCOUNT - contd. K - DEPOSITS AND ADVANCES - (a) Deposits bearing Interest - 8342 -Other Deposits –						
103-"Deposits of Government Companies.						
Corporations etc."	Cr.	49,99,68		 @	Cr.	49,99,68
117- Defined Contribution Pension Scheme for Government employees	e Cr.	11,48,32	19,65,37	-10	Cr.	31,13,79
120 -Miscellaneous Deposits	Cr.	1,75,81,59	13,79,35	27,41,01	Cr.	1,62,19,93
	Cr.	-2,37,80			Cr.	-2,37, 80
*	Cr.	2,37,29,59	33,44,72	27,40,91	Cr.	2,43,33,40
	Cr.	-2,37,80	22.44.52	27.40.01	Cr.	-2,37,80
` ' 1	Cr. Cr.	2,37,29,59 - 2,37,80	33,44,72	27,40,91	Cr. Cr.	2,43,33,40 - 2,37,80
	C1.	2,57,00			CI.	2,57,00
(b) Deposits not bearing Interest -						
8443 -Civil Deposits -						,,
101 -Revenue Deposits	Cr.	42,03,96	7,85,92	4,16,69	Cr.	45,73,19
103 -Security Deposits	Cr.	5,31,49	6,01,18	2,10,89	Cr.	9,21,78
104 -Civil Courts Deposits	Cr.	12,92,30	35,18,87	28,09,39	Cr.	20,01,78
106 -Personal Deposits	Cr.	14,67,85,93	13,15,15,16	13,54,77,53	Cr.	14,28,23,56
108 -Public Works Deposits	Cr.	8,43,72,47	10,83,72,29	8,59,05,00	Cr.	10,68,39,76
109 -Forest Deposits	Cr.	3,51,22	10,86,28	7,75,90	Cr.	6,61,60
110 -Deposits of Police Funds	Cr.	1,42			Cr.	1,42
111 -Other Departmental Deposits	Cr.	2,09,08,74	4,83,35,48	4,29,22,60	Cr.	2,63,21,62
113 -Deposits for purchases etc., abroad	Cr.	2,83			Cr.	2,83
116 -Deposits under various Central and State Acts	Cr.	1,41,21	32,56	2,51	Cr.	1,71,26
117 -Deposits for work done for Public bodies or private individuals	Cr.	22,82			Cr.	22,82

Minus transaction is due to adjustment of previous year. See footnote (2) on page 32.
See footnote # on page 325. (4)

333 STATEMENT NO. 16 - contd.

Head of Account	_	Opening Balance	Receipts (Rupees in thousand)	Disbursements	C	Closing Balance
PUBLIC ACCOUNT - contd. K - DEPOSITS AND ADVANCES (b) Deposits not bearing Interest						
8443- Civil Deposits- concld.						
121 -Deposits in connection with Elections	Cr.	1,07,46	@ -20		Cr.	1,07,26
123 -Deposits of Educational Institutions	Cr.	48,30,19	24,02,74	21,77,46	Cr.	[#] 50,55,47
124 -Unclaimed Deposits in the General Provident Fund	Cr.	85			Cr.	85
129 -Deposits on account of cost price of Liquor, Ganja and Bhang	Cr.	6,08,90		42	Cr.	6,08,48
800 -Other Deposits	Cr.	6,22,99,97	1,67,86,98	1,92,36,53	Cr.	5,98,50,42
Total - 8443 - Civil Deposits	Cr.	32,64,61,76	31,34,37,26	28,99,34,92		34,99,64,10
8448 -Deposits of Local Funds -						
101 -District Funds	Cr.	1,05			Cr.	1,05
102 -Municipal Funds	Cr.	33			Cr.	33
109 -Panchayat Bodies Funds	Cr.	5,06,03	1,21		Cr.	5,07,24
120 -Other Funds	Cr.	1,10,10,60	2,46,25,63	2,08,82,23	Cr.	1,47,54,00
Total - 8448 - Deposits of Local Funds	Cr.	1,15,18,01	2,46,26,84	2,08,82,23	Cr.	1,52,62,62
8449 -Other Deposits -						
103 -Subventions from Central Road Fund	Cr.	2,39,75			Cr.	2,39,75
105-Deposits of Market Loans			18,75,00,00	18,75,00,00		
120-Miscellaneous Deposits	Cr.	4,64,18			Cr.	4,64,18
Total - 8449 - Other Deposits	Cr.	7,03,93	18,75,00,00	18,75,00,00	Cr.	7,03,93
Total - (b) Deposits not bearing Interest	Cr.	33,86,83,70	52,55,64,10	49,83,17,15	Cr.	36,59,30,65
(c) Advances -						
8550 -Civil Advances –						
101 -Forest Advances	Dr.	7,13,68	2,47,86,32	2,52,49,31	Dr.	11,76,67
102 -Revenue Advances	Dr.	2,64			Dr.	2,64

See footnote # on page 325.
Minus transaction is due to adjustment of previous years.

334 STATEMENT NO. 16 - contd.

Head of Account	О	pening Balance	Receipts (Rupees in thousand)	Disbursements	С	losing Balance
PUBLIC ACCOUNT - contd. K - DEPOSITS AND ADVANCES (c) Advances -concld.	S - concld.		(
8550- Civil Advances-concld.						
103 -Other Departmental Advances	Dr.	4,15			Dr.	4,15
104 -Other Advances	Dr.	1,92,44		33,93	Dr.	2,26,37
Total - 8550 - Civil Advances	Dr.	9,12,91	2,47,86,32	2,52,83,24	Dr.	14,09,83
Total - (c) Advances	Dr.	9,12,91	2,47,86,32	2,52,83,24	Dr.	14,09,83
Total - K - DEPOSITS AND ADVANCES	Cr. Cr.	36,15,00,38 -2,37,80	55,36,95,14	52,63,41,30	Cr. Cr.	38,88,54,22 -2,37,80
L - SUSPENSE AND MISCELLAN (b) Suspense -	EOUS-					
8658 -Suspense Accounts - 101 -Pay and Accounts Office-				(1)		
Suspense	Dr.	29,61,95	79,42	-13,05,39 ₍₂₎	Dr.	15,77,14
102-Suspense Account (Civil)	Dr. Dr.	42,14,30 62,74	-1,10,46	-37,44,49	Dr. Dr.	5,80,27 62,74
107-Cash settlement Suspense	21.	0=,,,	(3)		21.	02,7
Account	Dr.	99,04,04	-13,83,95		Dr.	1,12,87,99
109-Reserve Bank			(4)	(4)		
Suspense-Headquarters	Cr.	57,77	-14,70	-45,21	Cr.	88,28
110-Reserve Bank Suspense - Central			(5)			
Accounts Office	Dr.	5,27,74	-5,93,43	13,55,98	Dr.	24,77,15
112 -Tax Deducted at Source	Cr.	16,17,39	6,71,89		Cr.	22,89,28
(TDS) Suspense	Cr.	14,34,46			Cr.	14,34,46
			(7)	(8)		
113-Provident Fund Suspense	Dr. Dr.	18,21,04 5,78,21	-14,27	-84,99	Dr. Dr.	17,50,32 5,78,21
117-Transactions on behalf						
of the Reserve Bank	Cr.	10			Cr.	10

⁽¹⁾ Includes clearance of Rs.17,38,19 thousand pertaining to previous years.

⁽⁶⁾ (2)

Includes clearance of Rs. 1,16,76 thousand pertaining to previous years. Includes clearance of Rs. 37,50,25 thousand pertaining to previous years. Includes clearance of Rs. 14,17,77 thousand pertaining to previous years. (3)

⁽⁴⁾

Minus transaction is due to pending clearance from the Bank. Includes clearance of Rs. 7,40,21 thousand pertaining to previous years. (5)

⁽⁷⁾

Includes clearance of Rs. 14,68 thousand pertaining to previous years. Includes clearance of Rs. 1,83,86 thousand pertaining to previous years. (8)

335 STATEMENT NO. 16 - contd.

Head of Account	O	pening Balance	Receipts (Rupees in thousand)	Disbursements	C	losing Balance
PUBLIC ACCOUNT - contd. L - SUSPENSE AND MISCELLAN (b) Suspense - concld.	EOUS -	contd.				
8658 -Suspense Accounts - concld.						
120-Additional Dearness Allowance Deposit Suspense Account	Dr.	13,22			Dr.	13,22
121-Additional Dearness Allowance Deposit Suspense Account (new)	Cr.	8			Cr.	8
123-A.I.S. Officers' Group Insurance Scheme	Cr.	1,54,66	22,94	3,48	Cr.	1,74,12
127-Investment Account of Madhya Bharat Railways and Military funds	Cr.	25,10			Cr.	25,10
129-Material Purchase settlement suspense Account	Cr.	2,16,37,28	17,84,42	8,45,06	Cr.	2,25,76,64
134-Cash Settlement between Accountant General, Jammu and Kashmir and other State	Dr.	65		@ -53	Dr.	12
Accountants General	Dr.	24			Dr.	24
Total 8658 - Suspense Accounts	Cr. Cr.	40,24,34 8,18,37	4,41,86	-29,76,09	Cr. Cr.	74,42,29 8,18,37
Total - (b) Suspense	Cr. Cr.	40,24,34 8,18,37	4,41,86	-29,76,09	Cr. Cr.	74,42,29 8,18,37
(c) Other Accounts -						
8670 -Cheques and Bills -						
101-Pre-audit cheques	Cr.	3,03			Cr.	3,03
103 -Departmental Cheques	Cr.	16,30,94	4,27,83,84	4,42,48,57	Cr.	1,66,21
104 -Treasury Cheques	Cr.	60,91,96	2,28,36,50,84	2,28,40,15,56	Cr.	57,27,24
Total - 8670 - Cheques and Bills	Cr.	77,25,93	2,32,64,34,68	2,32,82,64,13	Cr.	58,96,48
8671 -Departmental Balances –	_			<u> </u>	_	(5)
101 - Civil	Dr.	17,26,82	37,03,98	35,67,60	Dr.	15,90,44
Total - 8671 - Departmental Balances	Dr.	17,26,82	37,03,98	35,67,60	Dr.	15,90,44
8672 -Permanent Cash Imprest -	Δ1.	17,20,02	31,03,70	33,07,00	υι.	15,70,77
101 -Civil	Dr.	69,83	10	4,59	Dr.	74,32
Total - 8672 - Permanent Cash Imprest	Dr.	69,83	10	4,59	Dr.	74,32
impiest	Δ1.	07,03	10	т,э,	<i>υ</i> ι.	17,32

Figures in bold font represent balances of composite State of M.P. yet to be allocated between M.P. and Chhattisgarh as per M.P. Re-organisation Act, 2000.

Minus transaction is due to adjustment of credit/debit of previous years.

Difference of Rs.6,76,53 thousand retained in M.P. is yet to be reconciled.

⁽⁵⁾

336 **STATEMENT NO. 16 -** contd.

Head of Account	С	pening Balance	Receipts (Rupees in thousand)	Disbursements	Closi	ng Balanc
PUBLIC ACCOUNT - contd. L - SUSPENSE AND MISCELLANE (c) Other Accounts-concld.	OUS -	concld.				
8673 -Cash Balance Investment Account -						
101 -Cash Balance Investment Account	Dr.	25,05,63,43	9,36,15,64,10	9,38,69,00,67	Dr.27	,59,00,00
Total -8673-Cash Balance Investment Account	Dr.	25,05,63,43	9,36,15,64,10	9,38,69,00,67	Dr.27	,59,00,00
Total - (c) Other Accounts	Dr.	24,46,34,15	11,69,17,02,86	11,71,87,36,99	Dr.27	,16,68,28
(d) Accounts with Governments of Foreign Countries -						
8679-Accounts with Governments of other Countries –						
103 -Burma	Dr.	4			Dr.	4
105 -Pakistan	Dr.	15,30			Dr.	15,30
Total - 8679-Accounts with Government of Other Countries	Dr.	15,34			Dr.	15,34
Total-(d) Accounts with Governments of Foreign Countries	Dr.	15,34	· · · · · · · · · · · · · · · · · · ·		Dr.	15,34
(e) Miscellaneous -	DI.	15,54	••	••	DI.	13,34
8680-Miscellaneous Government Accou	nts - ^(x)					
102 –Writes-off from Heads of Account closing to balance			6,65,43	40,46,25		
Total - 8680-Miscellaneous Government Accounts			6,65,43	40,46,25		
Total - (e) Miscellaneous			6,65,43	40,46,25		
Total (c) miscentification			(A)	(B)		
Total -L-SUSPENSE AND MISCELLANEOUS	Dr. Cr.	24,06,25,15 8,18,37	11,69,28,10,15	11,71,98,07,15	Dr. 26 Cr.	5,42,41,33 8,18,37
M - REMITTANCES - (a) Money Orders and other Remitt 8782- Cash Remittances and adjustments between officers rendering account to the same Accounts Officer -	S	-				
101 -Cash Remittances between Treasuries and Currency			04 (0.70	04 (0.70		

This Head closes to Government Account.

Chests

94,69,70

94,69,70

Includes Rs. 6,65,43 thousand | pertaining to the Head 8680- Miscellaneous Government Account which is not taken in Includes Rs. 40,46,25 thousand | closing balance.

337 **STATEMENT NO. 16 - concld.**

Head of Account	(Opening Balance	Receipts (Rupees in thousand)	Disbursements	(Closing Balance
PUBLIC ACCOUNT-concld.			/			
M - REMITTANCES - concld.						
(a) Money Orders and other Remit	tances-	-concld.				
8782 -Cash Remittances and adjustment between officers rendering accounts to the same Accounts Officer - c	unts					
102 -Public Works Remittances	Dr.	1,78,89,61	71,28,05,85	70,87,32,19	Dr.	1,38,15,95
103 -Forest Remittances	Dr.	27,05,39	12,25,92,97	12,17,70,63	Dr.	18,83,05
105 -Reserve Bank of India	21.	=7,00,00	1=,=0,>=,> /	12,17,70,00	21.	10,02,00
Remittances	Dr.	2,39,15			Dr.	2,39,15
	<i>D</i> 1.	2,37,13	••	 @	<i>D</i> 1.	2,37,13
108 -Other Departmental Remittances	Dr.	17,40,99		-17,40,99		
110 -Miscellaneous Remittances	Dr.	1,21,97,19	 4,79,93,47	4,83,65,35	Dr.	1,25,69,07
Total-8782 -Cash Remittances and	DI.	1,21,97,19	4,79,93,47	4,65,05,55	DI.	1,23,09,07
adjustments, etc.	Dr.	3,47,72,33	89,28,61,99	88,65,96,88	Dr.	2,85,07,22
Total - (a) Money Orders and	ы.	3,41,12,33	09,20,01,99	88,03,70,88	DI.	2,63,07,22
other Remittances	D.,	2 47 72 22	90 29 61 00	00 65 06 00	D.,	2 95 07 22
	Dr.	3,47,72,33	89,28,61,99	88,65,96,88	Dr.	2,85,07,22
8786 -Adjusting Account between Central and State					D.,	(0.50
Governments	Dr.	69,50	••		Dr.	69,50
8793-Inter State Suspense	ъ	22 00 00	2.5	4 77 17	ъ	26.77.02
Account	Dr.	32,00,90	25	4,77,17	Dr.	36,77,82
Total - (b) Inter Government						
Adjustment Accounts	Dr.	32,70,40	25	4,77,17	Dr.	37,47,32
Total- M - REMITTANCES	Dr.	3,80,42,73	89,28,62,24	88,70,74,05	Dr.	3,22,54,54
TOTAL - PUBLIC ACCOUNT	Cr.	94,75,50,45 ^(r)	13,35,41,95,27 6,65,43 ^(x)	13,33,87,55,47 40,46,25 (x)	Cr.	96,29,90,25
	Cr.	6,69,76,18			Cr.	6,69,76,18
Total - Receipts/Disbursements			16,77,26,38,97	16,86,95,76,34		
N - CASH BALANCE -						
8999 - Cash Balance -						
Opening Balance			-3,31,77,07			
Closing Balance				-13,01,14,44		
GRAND TOTAL			16,73,94,61,90	16,73,94,61,90		
ABSTRA	CT OF	OPENING AND	CLOSING CASH B.			
	(R	Opening Balan upees in thousan		losing Balance es in thousand)		
101-Cash in Treasuries				·· \$		
102 Danagita with Dagamia Danl-		2 24 41 4	66			
102-Deposits with Reserve Bank		-3,34,41,0		-13,03,79,04		
104-Remittances in Transit-Local		2,64,5		2,64,60		
Total		-3,31,77,0	J/	-13,01,14,44		

Minus transaction is due to adjustment of previous years.

Opening balance decreased by Rs. 78,51 thousand due to proforma transfer to Chhattisgarh.

This transaction closes to Government Account.

See footnote(A) on page 47. (r)

⁽x)

STATEMENT NO. 17 - DETAILED STATEMENT OF DEBT AND OTHER INTEREST BEARING OBLIGATIONS OF GOVERNMENT

	Description of Loan	Balance on 1st April 2007	Additions during the year (Rupees in thousand	Discharges during the year	Balance on 31st March 2008
E -	PUBLIC DEBT -(*)		("F :	/	
6003 -	Internal debt of the State Govern	iment -			
		(1)	40.77.00.00		
101 -	Market Loans	1,13,09,38,77	18,75,00,00	5,37,94,64	1,26,46,44,13
103 -	Loans from Life Insurance Corporation of India	1,53,39,64		3,55,48	1,49,84,16
104 -	Loans from General Insurance Corporation of India	18,02,34		1,45,97	16,56,37
105 -	Loans from the National Bank for Agricultural and Rural	15 22 44 06	6,52,70,22	1 47 72 56	20.29.41.72
106	Development	15,33,44,06	0,32,70,22	1,47,72,56	20,38,41,72
106 -	Compensation and other Bonds	35,76,94,83	••	3,13,54,90	32,63,39,93
107-	Loans from the State Bank of Incand Other Banks	1,22,19,09		22,86	1,21,96,23
108 -	Loans from National Co-operation Development Corporation	ve 17,53,00	30,89,17	15,45,44	32,96,73
109 -	Loans from other Institutions	7,63,22,19	27,28,93	1,02,00,16	6,88,50,96
111-	Special Securities issued to National Small Savings Fund of Central Government	1,41,72,55,40	2,46,05,00	1,18,21,55	1,43,00,38,85
Total-6	003-Internal debt of the State Government	3,16,66,69,32	28,31,93,32	12,40,13,56	3,32,58,49,08
6004 -	Loans and Advances from the Central Government-				
01 -	Non-Plan Loans -				
107 -	Loans for National Loan Scholarships	1,52,86			1,52,86
115 -	Loans for Modernisation of	, , -			, ,
	Police Force	70,72,74		3,71,12	67,01,62
201 -	House Building Advances	30,85		9,86	20,99
800 -	Other Loans	1,35,54		33,50	1,02,04
Total-0	1-Non-Plan Loans	73,91,99		4,14,48	69,77,51

(*)

For further details, see Annexure to this Statement.
Includes Rs.8,03,60 thousand re-lent to M.P. Housing Board and allocated to M.P. by Government of India pending division of assets between M.P. and Chhattisgarh. (1)

STATEMENT NO.17-contd.

	Description of Loan	Balance on 1st April 2007	Additions during the year (Rupees in thousand)	Discharges during the year	Balance on 31st March 2008
E -	PUBLIC DEBT – concld.				
	Loans and Advances from the Cen Loans for State/Union Territory Plan		-concld.		
101 -	Block Loans –	22 40 20 72	2.12.55.62	50.20.70	24.05.65.50
(i)	Block Loans	22,40,30,73	3,13,55,63	58,20,78	24,95,65,58
(ii)	Consolidated Loans as per recommendations of 12 th			(q)	
	Finance Commission	62,19,60,50		3,63,05,97	58,56,54,53
(iii)	Back to back basis loan	1,71,83	2,12,93,23		2,14,65,06
	2-Loans for State/Union	, ,	, , ,		, , ,
	Territory Plan Schemes	84,61,63,06	5,26,48,86	4,21,26,75	85,66,85,17
03 -	Loans for Central Plan Schemes	-			
102-	Loans for Soil and Water Conserva	ation 6,41		79	5,62
800 -	Other Loans	27,78,72		2,75,64	25,03,08
	3-Loans for Central Plan Schemes	27,85,13		2,76,43	25,08,70
	Loans for Centrally Sponsored Plan				
102 - 103 -	Loans for Soil and Water Conserv Loans for Village and Small Indus			2,52,59	22,88,94
	Loans for Handloom Industries	10,79		3,89	6,90
108 -	Other Co-operative Loans	31,21		28,50	2,71
109 -	Loans for Agriculture Credit Stabilisation Fund	72,35		4,95	67,40
205 -	Transmission and Distribution Sch	ieme-			
	Loans for Inter State Transmission	2,11,18		44,33	1,66,85
800 -	Other Loans	85,74,63	12,52,58	5,34,34	92,92,87
Total-0	4-Loans for Centrally Sponsored		, ,	, ,	
	Plan Schemes	1,14,41,69	12,52,58	8,68,60	1,18,25,67
07 -	Pre - 1984-85 Loans -				
102 -	National Loan Scholarship Schem	e 1,87,88			1,87,88
Total-0	7-Pre-1984-85 Loans	1,87,88			1,87,88
	5004-Loans and Advances from				
	the Central Government	86,79,69,75	5,39,01,44	4,36,86,26	87,81,84,93
TOTAL	L -E- PUBLIC DEBT	4,03,46,39,07	33,70,94,76	16,76,99,82	4,20,40,34,01

⁽q) Represent amount received under DCRF to State Government under recommendations of 12th Finance Commission.

STATEMENT NO.17-contd.

	Description of Loan	Balance on 1st April 2007	Additions during the year (Rupees in thousand	Discharges during the year	Balance on 31st March 2008
I -	SMALL SAVINGS, PROVIDEN FUNDS, ETC	T			
(a) 8001 -	National Small Savings Fund- National Savings Deposits -				
103 -	National Savings Fixed and Time Deposits	17,12			17,12
Total -8	8001 -National Savings Deposits	17,12			17,12
Total -((a)- National Small Savings Fund	17,12			17,12
(b)	State Provident Funds-				
8009 -	State Provident Funds -				
01 -	Civil -	(x)			
101 -	General Provident Funds	56,26,18,93 5,52,10,33	12,12,69,63	11,07,85,71	57,31,02,85 5,52,10,33
102 -	Contributory Provident Fund	6,21,53 _(y)	91,12,99	5,20,36	92,14,16
104 -	All India Services Provident Fund		7,38,88	4,67,55	44,38,97
Total -	01 - Civil	56,74,08,10 5,52,10,33	13,11,21,50	11,17,73,62	58,67,55,98 5,52,10,33
60 -	Other Provident Funds -		()		<u> </u>
101 -	Workmen's Contributory Provident Fund	86,87,20	-86,87,20		
102 -	Contributory Provident	60,67,20	-60,67,20		
	Pension Fund	1,10,57	1		1,10,58
103 -	Other Miscellaneous Provident Funds	-1 58			-1 ⁰ 58
Total -	60 - Other Provident Funds	87,97,76 58	-86,87,19		1,10,57 58
Total - 8009 - State Provident Funds		(p) 57,62,05,86	12,24,34,31	11,17,73,62	58,68,66,55
		5,52,10,91			5,52,10,91
Total -	(b) – State Provident Funds	57,62,05,86 (p) 5,52,10,91	12,24,34,31	11,17,73,62	58,68,66,55 5,52,10,91

Figures in bold font represents balances of composite State of M.P. yet to be allocated between M.P. and Chhattisgarh as per M.P. Re-organisation Act, 2000.

Decreased by Rs. 78,41 thousand due to proforma transfer to Chhattisgarh.

Decreased by Rs. 10 thousand due to proforma transfer to Chhattisgarh.

⁽x)

⁽y)

⁽p) See footnote (p) on page 328.

⁽z) Minus transaction is due to adjustment of previous years.

Minus balance is due to non-apportionment of balances.

⁽²⁾ See footnote (1) on page 30.

STATEMENT NO.17-concld.

	Description of Loan	Balance on 1st April 2007	Additions during the year (Rupees in thousand	Discharges during the year	Balance on 31st March 2008
I -	SMALL SAVINGS, PROVIDEN FUNDS, ETC concld.	Т	("F ::2 ::	,	
(c)	Other Accounts -				
8010 -	Trusts and Endowments -				(3)
101 -	Treasury Notes	32			32
Total -	8010 - Trusts and Endowments	32			32
8011 -	Insurance and Pension Funds -				
103 -	Central Government Employees' Group Insurance Scheme	 11			 11
105 -	State Government Insurance Fund	-1,02,96 9,37,83	1,05,30	59,52	-57,18 [©] 9,37,83
106 -	Other Insurance and Pension Fund	ds 1,55,95,52	1,42,43,04	73,50,33	2,24,88,23
107 -	State Government Employee's Group Insurance Scheme	11,64,56,51	71,03,90	53,76,94	11,81,83,47
Total-8	011-Insurance and Pension Funds	13,19,49,07 9,37,94	2,14,52,24	1,27,86,79	14,06,14,52 9,37,94
8012 -	Special Deposits and Accounts -				
107 -	"Special Deposits by Provident, Superannuation and Gratuity Fund	d" 86			86
116 -	Deposits by the Life Insurance Corporation of India	9			9
Total -8	8012 - Special Deposits and Accour	nts 95	••	••	95
	(c) - Other Accounts	13,19,50,02 9,38,26	2,14,52,24	1,27,86,79	14,06,15,47 9,38,26
TOTAL	L - I - SMALL SAVINGS, PROVIDENT FUNDS, ETC.	70,81,73,00 5,61,49,17	14,38,86,55	12,45,60,41	72,74,99,14 5,61,49,17
Total -	Debt and other Interest bearing obligations	4,74,28,12,07 5,61,49,17	48,09,81,31	29,22,60,23	4,93,15,33,15 5,61,49,17

Figures in bold font represents balances of composite State of M.P. yet to be allocated between M.P. and Chhattisgarh as per M.P. Re-organisation Act, 2000.

See footnote (1) on page 30.

See footnote (p) on page 328.

See footnote @ on page 340.

⁽³⁾

⁽p)

ANNEXURE TO STATEMENT NO. 17

Desci	ription of Loan	When raised	Balance on A 1st April 2007	the year	Discharges during the year (Rupees in thousand)	Balance on 31st March 2008
E -	PUBLIC DEBT –					
6003	-INTERNAL DEBT C STATE GOVERNM					
101 -	Market Loans –					
00	Market Loans beari					
88 -	11-1/2% Madhya Pra Development Loan 2		59,32,01			59,32,01
87 -	11-1/2% Madhya Pra		,- ,-			,- ,-
	Development Loan 2	009 1989-90	1,05,24,96			1,05,24,96
86 -	11-1/2% Madhya Pra		4 4 0 4 0 5 4			
	Development Loan 2		1,10,49,51	••	••	1,10,49,51
85 -	11-1/2% Madhya Pra Development Loan 2		48,82,98			48,82,98
84 -	12% Madhya Pradesl		, ,			, ,
	Development Loan 2		71,70,66			71,70,66
83 -	13% Madhya Pradesl					
	Development Loan 2		1,31,48,98		1,31,48,14	84
77 -	13.05% Madhya Prac Development Loan 2		(1) 2,92,10,35		2,92,04,36	5,99
76 -	12.30% Madhya Prac		2,92,10,33	••	2,92,04,30	3,99
70 -	Development Loan 2		1,14,18,11		1,14,17,90	21
75 -	12.15% Madhya Prac	desh State	(2)			
	Development Loan 2	008 1998-99	2,53,56,95			2,53,56,95
74 -	12.50% Madhya Prac		• • • • • • • • •			• • • • • • • •
	Development Loan 2		2,24,98,84	••	••	2,24,98,84
73-	12.25% Madhya Prac Development Loan 2		(2) 3,01,72,38			3,01,72,38
72-	11.85% Madhya Prac		3,01,72,30			3,01,72,36
12-	Development Loan 2		1,76,62,49			1,76,62,49
71-	11% Madhya Pradesh					
	Development Loan 2		2,20,13,99			2,20,13,99
70-	10.52% Madhya Prac		1 72 50 62			1 72 50 62
	Development Loan 2	010 2000-2001	1,73,50,62			1,73,50,62

⁽¹⁾ Includes Rs.2,87,00 thousand | the amount re-lent to M.P. Housing Board and allocated to M.P. by Government of

⁽²⁾ Includes Rs.2,58,30 thousand India pending division of assets between M.P. and Chhattisgarh.

	ANNEXU	RE TO STATEM			
	Description of Loan When raised		Additions during	Discharges during	Balance on
		1st April 2007 (Rı	the year upees in thousand	the year	31st March 2008
E - 6003	PUBLIC DEBT - contdINTERNAL DEBT OF THE STATE GOVERNMENT - contd.	(
101 -	Market Loans- contd.				
	Market Loans bearing Interest-contd.				
69-	12% Madhya Pradesh State Development Loan 2010 2000-2001	1,69,50,34			1,69,50,34
68-	10.82% Madhya Pradesh State Development Loan 2011 2000-2001	84,02,18			84,02,18
67-	10.50% Madhya Pradesh State Development Loan 2011 2000-2001	1,05,00,00			1,05,00,00
66-	10.35% Madhya Pradesh State Development Loan 2011 2001-2002	1,87,31,80			1,87,31,80
65-	9.55% Madhya Pradesh Government Stock 2011 2001-2002	1,05,00,00			1,05,00,00
64-	9.45% Madhya Pradesh State Development Loan 2011 2001-2002	87,55,00			87,55,00
63-	8.50% Madhya Pradesh Government Stock 2011 2001-2002	43,00,00			43,00,00
62-	8.30% Madhya Pradesh State Development Loan 2012 2001-2002	1,61,32,00			1,61,32,00
61-	8% Madhya Pradesh State Development Loan 2012 2001-2002	1,29,07,00			1,29,07,00
60-	7.80% Madhya Pradesh State Development Loan 2012 2002-2003	1,09,04,00			1,09,04,00
59-	7.80% Madhya Pradesh State Development Loan 2012 (II series) 2002-2003	3,70,17,47			3,70,17,47
58-	6.94% Madhya Pradesh Government Stock 2012 2002-2003	2,47,00,00			2,47,00,00
57-	6.95% Madhya Pradesh State Development Loan 2013 2002-2003	2,81,25,50			2,81,25,50
56-	6.75% Madhya Pradesh State Development Loan 2013 2002-2003	1,29,50,00			1,29,50,00
55-	6.40% Madhya Pradesh State Development Loan 2013 2003-2004	3,79,12,00			3,79,12,00
54-	6.35% Madhya Pradesh State Development Loan 2013 2003-2004	1,99,85,64			1,99,85,64
53-	6.20% Madhya Pradesh State Development Loan 2013 2003-2004	2,28,42,20			2,28,42,20
52-	6.20% Madhya Pradesh State Development Loan 2015 2003-2004	2,28,43,58			2,28,43,58

5.85% Madhya Pradesh State Development Loan 2015 2003-2004 2,20,01,07		Description of Loan	When raised	1st April 2007	Additions during the year	Discharges during the year	Balance on 31st March 2008
Market Loans contd.	E DI	LIBLIC DERT contd		(Rı	ipees in thousand)	
Market Loans bearing Interest-contd.	6003 -IN	TERNAL DEBT OF T					
51- 6% Madhya Pradesh	101 - M	farket Loans- contd.					
Government Stock 2013	M	Iarket Loans bearing I	nterest-contd.				
Development Loan 2015 2003-2004 2,20,01,07			2003-2004	2,20,00,00			2,20,00,00
Development Loan 2015		-		2,20,01,07			2,20,01,07
Development Loan 2017 2003-2004 1,29,01,20 1,29, 47- 5.60% Madhya Pradesh State	De	evelopment Loan 2015		7,99,95,70			7,99,95,70
Development Loan 2014	48- 5.	90% Madhya Pradesh S					1,29,01,20
Development Loan 2014 2004-2005 2,47,00,00 2,47,45				3,49,50,00			3,49,50,00
Development Loan 2013 (II Series) 2004-2005 4,00,78,00 4,00,		-		2,47,00,00			2,47,00,00
Development Loan 2014	De	evelopment Loan 2013		4,00,78,00			4,00,78,00
Development Loan 2014 2004-2005 2,90,00,70 2,90, 42- 7.02% Madhya Pradesh State				3,42,44,10			3,42,44,10
Development Loan 2015				2,90,00,70			2,90,00,70
Development Loan 2015	De	evelopment Loan 2015	2004-2005	99,96,80			99,96,80
Government Stock 2015 2005-2006 2,92,75,00 2,92, 39- 7.53% Madhya Pradesh State	De	evelopment Loan 2015		4,18,04,10			4,18,04,10
38- 7.61% Madhya Pradesh State Development Loan 2016 2005-2006 3,00,00,20 3,00, 37- 7.65% Madhya Pradesh 2,00, 35- 7.95% Madhya Pradesh 2,00, 36- 7.95% Madhya Pradesh 3,00, 37- 7.95% Madhya Pradesh 3,00, 38- 7.95% Madhya Pradesh 3,00,	G	overnment Stock 2015		2,92,75,00			2,92,75,00
37- 7.65% Madhya Pradesh Government Stock 2016 2005-2006 2,00,00,00 2,00, 35- 7.95% Madhya Pradesh Government Stock 2016 2006-2007 3,00,00,00 3,00,	38- 7.	.61% Madhya Pradesh S	tate				50,02,30
35- 7.95% Madhya Pradesh Government Stock 2016 2006-2007 3,00,00,000 3,00,	37- 7.	65% Madhya Pradesh					3,00,00,20
	35- 7.	95% Madhya Pradesh					2,00,00,00 3,00,00,00
·	34- 8.	66% Madhya Pradesh					3,00,00,00

	Description of Loan	When raised	1st April 2007	Additions during the year upees in thousand	Discharges during the year	Balance on 31st March 2008
E - 6003	PUBLIC DEBT - contd. -INTERNAL DEBT OF T STATE GOVERNMENT			•	,	
101 -	Market Loans- contd.					
	Market Loans bearing l	Interest- concld				
33-	8.20% Madhya Pradesh Government Stock 2017	2006-2007	3,50,00,00			3,50,00,00
32-	8.40% Madhya Pradesh Government Stock 2017 8.49% Madhya Pradesh	2006-2007	4,70,00,00			4,70,00,00
34-	Government Stock 2017 8.40% Madhya Pradesh Government Stock 2017	2007-2008		6,25,00,00		6,25,00,00
35-	(II Series) 8.43% Madhya Pradesh	2007-2008		7,50,00,00		7,50,00,00
	Government Stock 2017	2007-2008	 (A)	5,00,00,00		5,00,00,00
	-Market Loans bearing In		1,13,08,00,71	18,75,00,00	5,37,70,40	1,26,45,30,31
	et Loans not bearing Int					
76 -	6% Madhya Pradesh Stat Development Loan 1987	e 1977-78	3,41		3,41	
75 -	6-1/4% Madhya Pradesh Development Loan 1988	State 1978-79	74,55			74,55
74 -	6-1/2% Madhya Pradesh Development Loan 1989	State 1979-80	89			89
73 -	6-3/4% Madhya Pradesh Development Loan 1992	State 1980-81	2,63			2,63
72 -	7% Madhya Pradesh Stat Development Loan 1993	e 1981-82	2,86			2,86
71-	7.50% Madhya Pradesh S Development Loan 1997		2			2
70-	9.75% Madhya Pradesh S Development Loan 1998	State 1985-86	1,54			1,54
69-	9% Madhya Pradesh Stat Development Loan 1999	e 1984-85	5,37			5,37
68-	8.75% Madhya Pradesh S Development Loan 2000	State 1983-84	3			3

The opening balance of Rs.12,05 thousand of 13.85% Madhya Pradesh State Development Loan 2006 and Rs. 13,03 thousand of 13-3/4% Madhya Pradesh State Development loan 2007 become non-interest bearing, hence total Market Loan bearing interest has been decreased by Rs.25.08 thousand.

	Description of Loan	When raised	Balance on A	Additions during the year	Discharges during the year	Balance on 31st March 2008
				pees in thousand		
	PUBLIC DEBT - contdINTERNAL DEBT OF T STATE GOVERNMENT Market Loans- concld.					
101 -	Market Loans not beari	na Interest-cor	neld			
67-	11% Madhya Pradesh Sta Development Loan 2001		6,95			6,95
65-	13.50% Madhya Pradesh Development Loan 2003		3,35		9	3,26
64 -	14% Madhya Pradesh Sta Development Loan 2005		11,38		39	10,99
63 -	13.85% Madhya Pradesh Development Loan 2006	State 1996-97	12,05(B)		12,04	1
62-	13-3/4% Madhya Pradesh Development Loan 2007	1996-97	13,03 ^(B)		8,31	4,72
Total	- Market Loans not bearing	g Interest	1,38,06		24,24	1,13,82
Total	- 101 - Market Loans		1,13,09,38,77	18,75,00,00	5,37,94,64	1,26,46,44,13
	Loans from Autonomou	s Bodies -				
	Loans from Life Insurance Corporation of India Loans from General	1960-2007	1,53,39,64		3,55,48	1,49,84,16
	Insurance Corporation of India	1960-2000	18,02,34		1,45,97	16,56,37
	Loans from the National Bank for Agricultural and Rural Development	1962-2008	15,33,44,06	6,52,70,22	1,47,72,56	20,38,41,72
100 -	Compensation and other Bonds issued in lieu of ca under Urban Land Ceiling	sh payment g and	44.72			44.72
	Regulating Act 1976	1995-2004	44,73		••	44,73
	8.50% Madhya Pradesh Power Bond I	2003-2004	23,97,50,10		2,66,38,90	21,31,11,20
	8.00% Madhya Pradesh					
	Power Bond II	2004-2005	11,79,00,00	••	47,16,00	11,31,84,00
Total	- 106-Compensation and 0	Other Bonds	35,76,94,83		3,13,54,90	32,63,39,93

(B) Transferred from "Market Loans bearing interest" to Market loans not-bearing interest vide footnote (A) on page 345.

Difference of Rs.(-) 3,12,23 thousand with State Finance Department figures as on 31.10.2000 yet to be reconciled; their latest figures are not available.

Difference of Rs.3,93 thousand with State Finance Department figures as on 31.10.2000 yet to be reconciled; their latest figures are not available.

Difference of Rs.7,09 thousand with State Finance Department figures as on 31.10.2000 yet to be reconciled; their latest figures are not available.

	Description of Loan	When raised	1st April 2007	Additions during the year upees in thousand	Discharges during the year	Balance on 31st March 2008
E - 6003	PUBLIC DEBT - contd. -INTERNAL DEBT OF TI STATE GOVERNMENT				,	
	Loans from Autonomou	s Bodies-concle	d.			
	Loans from the State Band India and Other Banks Loans from National Co-operative Development Corporation	2005-2006	1,22,19,09 (8) 17,53,00	30,89,17	22,86 15,45,44	1,21,96,23 32,96,73
109 -	Loans from other Instituti Loans from Rural Electrif Corporation		4,00	15,04,93		15,08,93
	Loans from National Capa Region Planning Board	ital 1995-2008	55,55,00	12,24,00		67,79,00
	Loans from Hudco	2004-2005	7,07,63,19		1,02,00,16	6,05,63,03
Total-	-109-Loans from other Inst	itutions	7,63,22,19	27,28,93	1,02,00,16	6,88,50,96
Total	- Loans from Autonom	ous Bodies	61,84,75,15	7,10,88,32	5,83,97,37	63,11,66,10
	Special Securities issued to National Small Savings Frof the Central Government 6003-Internal Debt of the	und	1,41,72,55,40	2,46,05,00	1,18,21,55	1,43,00,38,85
1 Otal-	State Government		3,16,66,69,32	28,31,93,32	12,40,13,56	3,32,58,49,08
6004 01 -	-LOANS AND ADVANC FROM THE CENTRAL GOVERNMENT - Non-Plan Loans -	ES				
107 -	Loans for National Loan Scholarship	1979-91	1,52,86			1,52,86
115 -	Loans for Modernisation of Police Force	1984-2003	70,72,74		3,71,12	67,01,62
201 -	House Building Advances	3 -				
	Loans for House Building Advances for All India Service Officers	1984-2001	30,85		9,86	20,99

Difference of Rs.(-)4,10,18 thousand with State Finance Department figures as on 31.10.2000 yet to be reconciled, their latest figures are not available.

Descr	iption of Loan	When raised	Balance on 1st April 2007	Additions during the year	Discharges during the year (Rupees in thousand)	Balance on 31st March 2008
E -	PUBLIC DEBT - contd.					
6004 01 -	- LOANS AND ADVANCI CENTRAL GOVERNME Non-Plan Loans –concld.	NT -contd.				
800 -	Other Loans -					
	Loans for Water Supply for Mhow Cantonment	or 1986-87	5,00		1,00	4,00
	Rehabilitation of displaced persons	d 1990-91	54			54
	Police-Other Loans	2005-2006	1,30,00		32,50	97,50
Total	- 800 - Other loans		1,35,54		33,50	1,02,04
Total	-01 - Non-Plan Loans		73,91,99		4,14,48	69,77,51
02 -	Loans for State/Union To	erritory Plan So	chemes -			
	Block Loans -					
(i)	Block Loans	1989-2008	22,40,30,73	3,13,55,63	58,20,78	24,95,65,58
(ii)	Consolidated loans as per					
	recommendations of 12 th				(q)	
	Finance Commission	2005-2006	62,19,60,50		3,63,05,97	58,56,54,53
(iii)	Back to back basis loan	2006-2008	1,71,83	2,12,93,23	••	2,14,65,06
I otal	- 02 - Loans for State/Union Territory Plan Scheme		84,61,63,06	5,26,48,86	4,21,26,75	85,66,85,17
03 -	Loans for Central Plan S		04,01,03,00	3,20,40,00	4,21,20,73	03,00,03,17
102 -	Loans for Soil and Water C Loans for strengthening of Land Use Boards		6,41		79	5,62
800 -	Other Loans - Loans for re-settlement of new migrants from erstwhile East Pakistan	1979-89	49,10			49,10
	Relief and Rehabilitation of displaced persons	of 1987-90	3,04			3,04
	Co-operative for women	1994-2000	19,17		4,90	14,27
	Accelerated Irrigation Benefit Programme	1996-97	27,07,41		2,70,74	24,36,67
Total	- 800 - Other Loans	1770-71	27,78,72		2,75,64	25,03,08
		0.1				
Total	- 03 - Loans for Central Pla	an Schemes	27,85,13		2,76,43	25,08,70

⁽q) See footnote (q) on page 339.

Descr	iption of Loan	When raised	Balance on A 1st April 2007	Additions during the year	Discharges during the year (Rupees in thousand)	Balance on 31st March 2008
E - 6004	PUBLIC DEBT - contdLOANS AND ADVANC FROM THE CENTRAL GOVERNMENT-contd.	EES				
04 -	Loans for Centrally Spo	nsored Plan Sc	hemes -			
102 -	Loans for Soil and Water Conservation -					
(i)	Loans for Soil Conservati works in catchment area of River Valley Project		22,68,19		2,18,58	20,49,61
(ii)	Loans for Integrated Water shed Management in Catchment of Flood Prone River Indo -	er -				
	Gangatic Basin	1984-97	2,73,34		34,01	2,39,33
Total	- 102 - Loans for Soil and Conservation	Water	25,41,53		2,52,59	22,88,94
103 -	Large and Medium Indust	tries -				
(i)	Loans for Village Handloom Industries	1984-95	4,54		91	3,63
(ii)	Handloom Development Project	1996-2005	6,25		2,98	3,27
Total	- 103 - Large and Medium	Industries	10,79		3,89	6,90
108 -	Other Co-operative Loans	S -				
(i)	Loans for Co-operative Institutions of under - Developed States	1990-99	26,66		26,66	
(ii)	Co-operative loan for We Section/SC-ST	aker 1997-2000	4,55		1,84	2,71
Total	- 108 - Other Co-operative	Loans	31,21		28,50	2,71
109 -	Loans for Agriculture Credit Stabilisation Fund	1984-98	72,35		4,95	67,40
205 -	Transmission and Distribution Schemes -					
	Inter-State Transmission Lines	1984-89	2,11,18		44,33	1,66,85

350

Description of Loan	When raised	1st April 2007	Additions during the year upees in thousand	Discharges during the year	Balance on 31st March 2008
E - PUBLIC DEBT - concld 6004 -LOANS AND ADVANG FROM THE CENTRAL GOVERNMENT-concld	CES	,			
04 - Loans for Centrally Sp	onsored Plan S	chemes - concld.			
800 - Other Loans -					
001 - Roads of Inter-State Importance	1984-2001	7,75,54		58,68	7,16,86
002 - Loans for Civil Supply Schemes	1987-2002	23,11			23,11
003 - Loans for Command Are Development Programm		26,87		11,36	15,51
004 - Loans for Integrated Development of Small and Medium Towns	1984-2001	7,70,07		73,65	6,96,42
Loans for development of oil seeds and oil of tre and forest origin in Triba Areas					
005 - National Watershed Development Project for Rain affected areas	1991-2001	18,46,36		2,08,78	16,37,58
006- Macro Management of Agriculture	2001-2008	51,32,68	12,52,58	1,81,87	62,03,39
Total - 800 - Other Loans		85,74,63	12,52,58	5,34,34	92,92,87
	oonsored	1.14.41.69	12.52.58	8.68.60	1,18,25,67
07 - Pre - 1984-85 Loans -		-,,,	,,	2,22,22	-,,,
102 - National Loan Scholarsh	in				
Scheme	1948-74	1,87,88			1,87,88
Total- 07 -Pre-1984-85 Loans		1,87,88			1,87,88
Total-6004-Loans and Advance the Central Govern		86,79,69,75	5,39,01,44	4,36,86,26	87,81,84,93
TOTAL - E - PUBLIC DEBT		4,03,46,39,07	33,70,94,76	16,76,99,82	4,20,40,34,01
Total-04-Loans for Centrally Specific Plan Schemes 07 - Pre - 1984-85 Loans - 102 - National Loan Scholarsh Scheme Total- 07 -Pre-1984-85 Loans Total-6004-Loans and Advance the Central Govern	ip 1948-74	1,14,41,69 1,87,88 1,87,88 86,79,69,75		 4,36,86,26	1,18 1 1 87,81

⁽⁹⁾ Includes Rs.86,88 thousand allocated to M.P. by Government of India pending division of assets of M.P. Civil Supplies Corporation between M.P. and Chhattisgarh under M.P. Re-organisation Act, 2000.

STATEMENT NO. 18 - DETAILED STATEMENT OF LOANS AND ADVANCES BY GOVERNMENT

]	Head of Account	Balance on Ist April 2007	Amount advanced during the year	Total	Amount repaid during the year	Balance on 31st March 2008	Interest received and credited to revenue
			(Rupe	es in thousand)			
A - (e)	LOANS AND ADVANCES General Services – Pension and Miscellaneous General Services -	_					
	Loans for Miscellaneous General Services -						
800 - 0	Other Loans -						
(Other Miscellaneous Loans	7,12,08,90	2,58,22,78	9,70,31,68	24,38,00	9,45,93,68	
Γotal-6	6075-Loans for Miscellaneous						
	General Services	7,12,08,90	2,58,22,78	9,70,31,68	24,38,00	9,45,93,68	76,66
Total -	A- General Services	7,12,08,90	2,58,22,78	9,70,31,68	24,38,00	9,45,93,68	76,66
B -]	Loans for Social Services -						
	Loans for Education, Sports, Art and Culture -						
	Loans for Education, Sports, Art and Culture –						
01 - (General Education -						
203 - 1	University and Higher Educa	tion -					
(i)]	Loans to Universities	2,00		2,00		2,00	
(ii)]	National Loans Scholarship S	Scheme 4	••	4		4	
(iii)	Non Government College per	nsion					
	Payment Scheme		4,00,00	4,00,00		4,00,00	
Total -	'203'	2,04	4,00,00	4,02,04		4,02,04	
600 - 4	General -	•				•	
	Other Miscellaneous Loans	53		53		53	
	01- General Education	2,57	4,00,00	4,02,57		4,02,57	
02 -	Technical Education-						
104 -]	Polytechnics- Technical Education quality Improvement programme fin by World Bank-	nanced					
105 - 1 3	Loan to Polytechnics College Engineering/Technical College and Institutes- Technical education quality improvement programme financed by world bank loans	ges		96,17	1,71	94,46	
	engineering colleges	10,14,77	••	10,14,77	16,65	9,98,12	
Total –	- 02 –Technical Education	11,10,94		11,10,94	18,36	10,92,58	

		ST	ATEMENT NO	. 18 - contd.			
Нє		Balance on Ist April 2007	Amount advanced during the year	Total	Amount repaid during the year	Balance on 31st March 2008	Interest received and credited to revenue
			(Rupees	s in thousand)			
B - Lo (a) Lo Sp 6202 -Lo Sp	DANS AND ADVANCES-co coans for Social Services-con coans for Education, corts, Art and Culture —con- coans for Education, corts, Art and Culture —conclo	td. cld.					
	rt and Culture -	0.07		0.07		0.07	
	useums	9,97		9,97		9,97	
	ther Loans -						
	ational Loans Scholarship	2,46,30		2,46,30	2,17	2,44,13	
	4'- Art and Culture	2,46,30	••	2,46,30	2,17	2,54,10	
	02-Loans for Education,	2,50,27	••	2,50,27	2,17	2,5 1,10	
10141-020	Sports, Art and Culture	13,69,78	4,00,00	17,69,78	20,53	17,49,25	5
Total-(a)	- Loans for Education, Sports, Art and Culture	13,69,78	4,00,00	17,69,78	20,53	17,49,25	5
6210 -Lo Pu 03 - M	Telfare - vans for Medical and ublic Health - edical Education, raining and Research –						
101-Ayu Lo Ay	_	3,49,98		3,49,98		3,49,98	
105 - Al	llopathy -						
	ther Miscellaneous Loans	7,73		7,73		7,73	
	10-Loans for Medical						
Total (b)	and Public Health -Loans for Health and	3,57,71	••	3,57,71	••	3,57,71	
10ta1-(0)	Family Welfare	3,57,71		3,57,71		3,57,71	
Sa	oans for Water Supply, anitation, Housing and rban Development -						
an	ans for Water Supply d Sanitation -						
101 - Ur	ater Supply - rban Water Supply						
Pr	rogrammes -						
for	oans to Municipal Corporation r National Water						
	ipply Schemes	1,21,59		1,21,59		1,21,59	

		ST	ATEMENT N	O. 18 - contd.			
	Head of Account	Balance on Ist April 2007	Amount advanced during the	Total	Amount repaid during the	Balance on 31st March	Interest received and credited
			year (Rune	es in thousand)	year	2008	to revenue
₹ -	LOANS AND ADVANCES	-contd.	(reaper	os in thousand)			
В -	Loans for Social Services-co	ontd.					
(c)	Loans for Water Supply, Sanitation, Housing and Urban Development -contd.						
6215	-Loans for Water Supply and Sanitation -contd.						
01 -	Water Supply - concld.						
(ii)	Loans to Municipal Corporat for New Urban Water Supply Scheme	55,40,11	7,96,89	63,37,00	31	63,36,69	
(iii)	Loans for Harijan Component Plan for		7,50,65		31		
· \	Scheduled Castes	5,76,35		5,76,35		5,76,35	
iv)	Loans and advances for Sinhastha Mela	2,85,43		2,85,43		2,85,43	
(v)	Other Miscellaneous Loans	4,33,51		4,33,51		4,33,51	
(vi)	Narmada Water Magnification Schemes for Bhopal City	28,00,00	30,00,00	58,00,00	::	58,00,00	
(vii)	Revised Water Supply Schen	ne 2,21,80 99,78,79	1,44,06 39,40,95	3,65,86 1,39,19,74	1,61 1,92	3,64,25 1,39,17,82	
	Rural Water Supply Programmes –	99,78,79	39,40,93	1,39,19,74	1,92	1,39,17,82	
191 -	Loans to Municipal Corporat Loans to Local bodies, Municipalities etc. –	zion 2,59,06		2,59,06		2,59,06	
	Urban Water Supply Scheme			3,08,32		3,08,32	
	Water Magnification Scheme of Harda Town	35,00		35,00		35,00	
Total	- '191'	3,43,32		3,43,32	••	3,43,32	
	Tribal area sub-plan – Loans under Tribal Areas Sub Plan Scheme	3,41,39		3,41,39		3,41,39	
300 -	Other Loans-						
i)	Urban Water Supply Scheme	5,03,66		5,03,66		5,03,66	
(ii)	New Urban Water Supply Scheme	1,20,31		1,20,31	7	1,20,24	
Γotal	- '800'	6,23,97		6,23,97	7	6,23,90	
Total	- '01'- Water Supply	1,15,46,53	39,40,95	1,54,87,48	1,99	1,54,85,49	

	Head of Account	Balance on Ist April 2007	Amount advanced during the year	Total	Amount repaid during the year	Balance on 31st March 2008	Interest received and credited to revenue
			-	es in thousand)	<i>y</i>		
F -	LOANS AND ADVANCES-	-contd.					
В -	Loans for Social Services-co	ontd.					
(c)	Loans for Water Supply, Sanitation, Housing and Urban Development -contd.						
6215	-Loans for Water Supply and Sanitation -concld.						
02 -	Sewerage and Sanitation -						
191 -	Loans to Local Bodies, Municipalities etcOther Miscellaneous Loans	27		27		27	
800 -	Other Loans -						
	Sewerage Scheme	21,22,45	4,00,00	25,22,45		25,22,45	
	Assistance for running and Remaining works of Gwalion sewerage scheme	3,50,00		3,50,00		3,50,00	
Total	- '02'- Sewerage and Sanitation	24,72,72	4,00,00	28,72,72		28,72,72	
Total-	-6215-Loans for Water Supply and Sanitation	1,40,19,25	43,40,95	1,83,60,20	1,99	1,83,58,21	
6216	-Loans for Housing -						
02 -	Urban Housing						
195 -	Loans to Housing Co-operatives -						
(i)	Loans to Sudama Nagar Teacher's Welfare Housing Society, Indore through Madhya Pradesh Housing Board for construction of houses	45,45		45,45		45,45	
(ii)	Other Miscellaneous Loans	5,94		5,94		5,94	
Total	- '195'	51,39	••	51,39		51,39	

See footnote # on page 325.

		ST	ATEMENT NO). 18 - contd.			
	Head of Account	Balance on Ist April 2007	Amount advanced during the year	Total	Amount repaid during the year	Balance on 31st March 2008	Interest received and credited to revenue
			•	s in thousand)	J		
ī -	LOANS AND ADVANCES						
B - (c)	Loans for Social Services-c Loans for Water Supply, Sanitation, Housing and Urban Development -contd						
216	-Loans for Housing -contd.	•					
)2 -	Urban Housingcontd.						
201 -	Loans to Housing Boards -						
i)	L.I.G. Housing Scheme	5,67		5,67		5,67	
. ,	_	1,61,50		1,61,50		1,61,50	
(ii)	L.I.G. Housing Scheme						
	financed by Life Insurance	10,16	••	10,16		10,16	
	Corporation of India	75,61		75,61		75,61	
(iii)	M.I.G. Housing Scheme	3,44		3,44		3,44	
(iv.)	M.I.C. Housing Schomo	1,50,82		1,50,82		1,50,82	
(iv)	M.I.G. Housing Scheme financed by Life Insurance Corporation of India	5,23		5,23		5,23	
(v)	Life Insurance Corporation Loans for M.I.G. Housing						
	Scheme	15,60,00		15,60,00		15,60,00	
(vi)	H.I.G. Housing Scheme	25,00		25,00		25,00	
vii)	Housing Scheme for	-,		- /		-,	
(V11)	Economically Weaker	21,70		21,70		21,70	
	Section of the Society	1,48,67		1,48,67		1,48,67	
viii)	Subsidised Industrial						
. ,	Housing Scheme	74,47		74,47		74,47	
ix)	Market loan to M.P.						
	Housing Board	3,15,66		3,15,66		3,15,66	
	for current year	27,87,93		27,87,93		27,87,93	
(x)	Land acquisition and develop			7.40		7.40	
	for Economically Weaker Section of the Society by L.I	7,40 .C. 53,11	••	7,40 53,11	••	7,40 53,11	
(xi)	Housing Scheme for Econon Weaker Section of the Societ financed by Life Insurance	nically		33,11		33,11	
	Corporation of India	3,04,21		3,04,21		3,04,21	
xii)	Housing Scheme for Econon Weaker Section of the			- , - - ,		- , , . , - 1	
	Society financed by G.I.C.	10,23,11		10,23,11		10,23,11	
(xiii)	Acquisition of Land	6,00		6,00		6,00	
	and Development of Plan	11,00		11,00		11,00	
	Other Miscellaneous Loans	1,09,51		1,09,51		1,09,51	
1 otal	- '201'	3,70,03 64,90,17		3,70,03 64,90,17		3,70,03 64,90,17	

Figures in bold font represent balances of composite State of M.P. yet to be allocated between M.P. and Chhattisgarh as per M.P. Re-organisation Act, 2000.

		ST	ATEMENT NO). 18 - contd.			
	Head of Account	Balance on Ist April 2007	Amount advanced during the year	Total	Amount repaid during the year	Balance on 31st March 2008	Interest received and credited to revenue
Б	LOANG AND ADVANCES		(Rupee	s in thousand)			
F - B - (c)	LOANS AND ADVANCES- Loans for Social Services-co Loans for Water Supply, Sanitation, Housing and Urban Development -contd. -Loans for Housing - contd.						
02 -	Urban Housing - concld.						
796 -	Tribal area sub-plan -						
	Loans under Tribal Area Sub Plan Scheme	7,73,12		7,73,12		7,73,12	
800 -	Other Loans - Special Component Plan for Scheduled Castes-						
	L.I.C. Loan for MIG Housing Scheme	67,89		67,89		67,89	
Tatal	02 Urban Hayaina	12,62,43		12,62,43		12,62,43	
1 otai	-02- Urban Housing	64,90,17		64,90,17		64,90,17	
03 - 201 - (i)	Rural Housing - Loans to Housing Board - Village Housing Scheme	17,88		17,88		17,88	
(ii)	Village Housing Scheme financed by Life Insurance Corporation of India	17,32		17,32		17,32	
(iii)	Village Housing Scheme financed by General Insurance Corporation	9,83		9,83		9,83	
(iv)	L.I.C. Housing Scheme	66,11		66,11		66,11	
(v)	Other Miscellaneous Loans	6,51		6,51		6,51	
Total	- '201'	1,17,65		1,17,65		1,17,65	
796 -	Tribal area sub plan - Loans under Tribal Area Sub Plan Scheme	49,09		49,09		49,09	
Total	-03-Rural Housing	49,09	••	49,09	••	49,09	
ı otal	-03-Kurai Housilig	1,17,65		1,17,65		49,09 1,17,65	
80 - 190 -	General - Loans to Public sector and other undertakings -			, ,		, ,:-	
	Other Miscellaneous Loans	5,25,22		5,25,22		5,25,22	

Figures in bold font represent balances of composite State of M.P. yet to be allocated between M.P. and Chhattisgarh as per M.P. Re-organisation Act, 2000.

		ST.	ATEMENT N	O. 18 - contd.			
	Head of Account	Balance on Ist April 2007	Amount advanced during the year	Total	Amount repaid during the year	Balance on 31st March 2008	Interest received and credited to revenue
	TO AND ADDIANGED	. 1	(Rupe	es in thousand)			
F - B - (c)	LOANS AND ADVANCES-C Loans for Social Services-co Loans for Water Supply, Sa Urban Development -contd.	ntd.	ising and				
	-Loans for Housing -concld.						
80-	General- concld.						
	Loans to Housing Boards -						
(i)	Land Acquisition and Development Scheme	1,71,52		1,71,52		1,71,52	
(ii)	Loans to Madhya Pradesh	38,32,13		38,32,13		38,32,13	
(11)	Police Housing Corporation	94,76,00	••	94,76,00	••	94,76,00	
(iii)	Housing Scheme for) 1, 7 0, 0 0		<i>></i> 1,7 0,00		71,70,00	
(111)	Economically Weaker Section	of					
	the Society financed by G.I.C.			16,16		16,16	
(iv)	Other Miscellaneous Loans	1,20		1,20		1,20	
	- '201'	38,32,13 96,64,88		38,32,13 96,64,88		38,32,13 96,64,88	
796 -	Tribal area sub plan-	, , :		, , ;		, ,	
-	Loans under Tribal Areas						
	Sub-Plan Scheme	3,66,34		3,66,34		3,66,34	
Total	-80- General	41,98,47	••	41,98,47		41,98,47	
		1,01,90,10		1,01,90,10		1,01,90,10	
Total	-6216-Loans for Housing	55,09,99		55,09,99		55,09,99	
	٥	1,67,97,92		1,67,97,92		1,67,97,92	
01 - 8 789 -	- Loans for Urban Development- State Capital Development- Special component plan for scheduled castes Other Loans	t - 65,00	11,64,00	12,29,00		12,29,00	
	Development of basic	7.56.02	21.05.07	20.52.00	(10	20 46 71	
T-4-1	facilities in Capital	7,56,93	31,95,97	39,52,90	6,19	39,46,71	
	- 01- State Capital Developmen	t 8,21,93	43,59,97	51,81,90	6,19	51,75,71	
02 - 001 -	National Capital Region – Direction and Administration- Loans to Dewas Development						
	Authority Assistance by Ministry of Urban Development under	10,00,00		10,00,00		10,00,00	
191 -	Counter Magnet Scheme Loans to Local Bodies	27,99,97		27,99,97		27,99,97	
800 -	and Municipalities/Municipal Corporations (Gwalior Counte Magnet Scheme) Other Loans—	50,52,68		50,52,68		50,52,68	
	Grant to MP Development Authority for minor and media Urban Infrastructure Development Scheme Assistance under Counter	um 15,19,73		15,19,73		15,19,73	
	Magnet Scheme by M/o Urban Development		12,24,00	12,24,00		12,24,00	
Total		1 02 72 20			••		
1 otal	-02-National Capital Region	1,03,72,38	12,24,00	1,15,96,38		1,15,96,38	

Figures in bold font represent balances of composite State of M.P. yet to be allocated between M.P. and Chhattisgarh as per M.P. Re-organisation Act, 2000.

		ST	ATEMENT N	O. 18 - contd.			
	Head of Account	Balance on Ist April 2007	Amount advanced during the year	Total	Amount repaid during the year	Balance on 31st March 2008	Interest received and credited to revenue
₹ -	LOANS AND ADVANCES-	contd.	(кире	es in thousand)			
В -	Loans for Social Services-co						
(c)	Loans for Water Supply, Sanitation, Housing and Urban Development -contd.						
6217-	Loans for Urban Development	-contd.					
04 -	Slum Area Development-						
	Loans to Local Bodies, Corporations etc Development of slum area Special component plan for scheduled castes-	11,69,62		11,69,62		11,69,62	
	Development of slum areas	2,38,00		2,38,00		2,38,00	
796 -	Tribal Area Sub Plan-						
	Development of slum areas	1,95,50		1,95,50		1,95,50	
800 -	Other Loans-	00 07 22		00 07 22		00 07 22	
Total	Development of slum area - 04	88,97,32 1,05,00,44		88,97,32 1,05,00,44		88,97,32 1,05,00,44	
60 - 191 -	Other Urban Development Schemes- Loans to Local Bodies, Corporations, etc						
(i)	Loans to Local Bodies for Plan Implementation	2,02,83,80		2,02,83,80		2,02,83,80	
(ii)	Loans to Municipalities for poor of L.I.C. on account of invocaguarantee given by Government Loans	ntion of ent on		1 14 05	0.29	1 05 67	
iii)	Municipal Loans Loans to Municipalities	1,14,95		1,14,95	9,28	1,05,67	
,	for Town planning	8,91,84		8,91,84		8,91,84	
iv)	Other Loans to Municipalities			2,77,57	1,33,30	1,44,27	
v)	Loans for Integrated Develop of Small and Medium Towns	ment 4,01,90		4,01,90		4,01,90	
(vi)	Matching share of State Government for World Bank Scheme	8,50,16		8,50,16		8,50,16	
vii)	Loans to Town Improvement for slum clearance	46,94		46,94		46,94	
viii) ix)	Loans from L.I.C. to local bo for purchase of fire-engines Loans to Municipal Corporati Indore for payment to	56,26		56,26	23,20	33,06	
	M.P.S.E.B.	2,90,25,00		2,90,25,00		2,90,25,00	
(x)	Other Miscellaneous Loans	8,15		8,15		8,15	
<u> Fotal</u>	- '191'	5,19,56,57	••	5,19,56,57	1,65,78	5,17,90,79	

			<u>AIEME</u> NI N	O. 18 - contd.			
	Head of Account	Balance on Ist April 2007	Amount advanced during the year	Total	Amount repaid during the year	Balance on 31st March 2008	Interest received and credited to revenue
			(Rupe	es in thousand)			
F - B - (c)	LOANS AND ADVANCES- Loans for Social Services-co Loans for Water Supply, Sanitation, Housing and Urban Development -concle- Loans for Urban Development	ontd.					
60 -	Other Urban Development	Schemes-cond	eld.				
	Special component plan for scheduled castes	3,79,09	43,63,05	47,42,14		47,42,14	
	Tribal area sub-plan – Loans under Tribal area sub- plan Schemes	3,39,15		3,39,15		3,39,15	
(i)	Other Loans - Loans for Harijan Componen Loans for Integrated	t 56,08		56,08		56,08	
(ii)	Development of Indore and Bhopal cities	8,66,86		8,66,86		8,66,86	
(iii)	Loans to Municipalities for Payment of LIC on account of invocation of guarantee given by Government on Municipal Loans	3,75,92		3,75,92		3,75,92	
(iv) (v)	Other loans to Municipalities Development of basic faciliti	es		1,06	21.77	1,06	
T-4-1	in four Municipal Corporatio		1,91,15,13	2,04,15,13	31,75	2,03,83,38	
	- '800' -60-Other Urban Development	25,99,92	1,91,15,13	2,17,15,05	31,75	2,16,83,30	
1 Otal-	Schemes	5,52,74,73	2,34,78,18	7,87,52,91	1,97,53	7,85,55,38	
Total-	-6217-Loans for Urban	5,52,71,75	2,3 1,70,10	7,07,32,71	1,77,55	7,05,55,50	
	Development	7,69,69,48	2,90,62,15	10,60,31,63	2,03,72	10,58,27,91	4,18,14
Total-	-(c)-Loans for Water Supply, Sanitation, Housing and Urban Development	9,64,98,72 1,67,97,92	3,34,03,10	12,99,01,82 1,67,97,92	2,05,71	12,96,96,11 1,67,97,92	4,18,14
(e)	Loans for Welfare of Schedu Castes, Scheduled Tribes and						
6225	Other Backward Classes Loans for Welfare of Schedu Castes, Scheduled Tribes and						
01 - 789 -	Other Backward Classes - Welfare of Scheduled Caste Special component plan for scheduled castes- Scheme for liberation and	es -					
800 -	Rehabilitation of Scavengers Other Loans -	1,55,67		1,55,67		1,55,67	
	Other Miscellaneous Loans	5,23,83		5,23,83		5,23,83	
	Total 01 - Welfare of Scheduled Castes	6,79,50		6,79,50		6,79,50	

Figures in bold font represent balances of composite State of M.P. yet to be allocated between M.P. and Chhattisgarh as per M.P. Re-organisation Act, 2000.

	Head of Account	Balance on Ist April 2007	Amount advanced during the year	Total	Amount repaid during the year	Balance on 31st March 2008	Interest received and credited to revenue
				in thousand)	•		
F - B - (e)	LOANS AND ADVANCES Loans for Social Services- Loans for Welfare of Sche Castes, Scheduled Tribes a Other Backward Classes -	contd. duled and					
6225	 Loans for Welfare of Sched Castes, Scheduled Tribes an other Backward Classes -co 	d					
02 - V	Velfare of Scheduled Tribes	i –					
794 -	Special Central Assistance for Tribal Sub-Plan	11,25		11,25		11,25	
796 -	Tribal area sub-plan - Loans under Tribal Areas Sub-Plan Scheme	37,08		37,08		37,08	
800 -	Other Loans - Other Miscellaneous Loans	29,21		29,21		29,21	
Total	-02-Welfare of Scheduled						
	Tribes	77,54		77,54		77,54	
03 - 800-	Welfare of Backward Classe Other Loans- Loans to Madhya Pradesh Backward Class Finance and Development Corporation	57,80		57,80		57,80	
Total	-6225-Loans for Welfare						
	of Scheduled Castes, Scheduled Tribes and Other Backward Classe	7,57,04 s 57,80		7,57,04 57,80		7,57,04 57,80	
Total-	(e)-Loans for Welfare						
	of Scheduled Castes, Scheduled Tribes and Other Backward Classes	7,57,04 57,80		7,57,04 57,80		7,57,04 57,80	
(g)	Loans for Social Welfare and Nutrition -						
01 -	-Loans for Social Security and Welfare - Rehabilitation - Displaced persons from former East Pakistan -						
	Other Miscellaneous Loans	10,68		10,68		10,68	
	- '103'	10,68		10,68		10,68	
	Other Miscellaneous Loans	88		88		88	
Total	200	88	••	88		88	

Figures in bold font represent balances of composite State of M.P. yet to be allocated between M.P. and Chhattisgarh as per M.P. Re-organisation Act, 2000.

	Head of Account	Balance on Ist April 2007	Amount advanced during the year	Total	Amount repaid during the year	Balance on 31st March 2008	Interest received and credited to revenue
			(Rupees	in thousand)			
F - B - (g)	LOANS AND ADVANCES-t Loans for Social Services-co Loans for Social Welfare and Nutrition -contd.						
5235	-Loans for Social Security and Welfare-concld.						
)1 - F	Rehabilitation - concld.						
796 -	Tribal area sub-plan -						
	Loans under Tribal Areas Sub-Plan Schemes	4		4		4	
800 -	Other Loans -						
(i)	Loans for resettlement of emigrants from erstwhile East Pakistan	12		12		12	
(ii)	Other Miscellaneous Loans	9		9	••	9	
Total-	· 01-Rehabilitation	11,81		11,81		11,81	
02 -	Social Welfare -						
200 -	Other Programmes - Other Miscellaneous Loans	28		28		28	
60 -	Other Social Security and Welfare programmes -						
200-	Other Programmes -						
(i)	Loans to educated unemployed under Employment Promotion Programme	39,78		39,78		39,78	
(ii)	Loans to educated unemploye for Margin Money	d 1,82,72		1,82,72		1,82,72	
(iii)	Other Miscellaneous Loans	8,50	••	8,50		8,50	
Total	- '200'	2,31,00		2,31,00		2,31,00	
	Tribal area sub-plan - Loans under Tribal Areas Sub-Plan Schemes	23,51		23,51		23,51	
800 -	Other Loans - Other Miscellaneous Loans	36,84		36,84	34	36,50	
	60-Other Social Security and Welfare programmes	2,91,35		2,91,35	34	2,91,01	
Γotal-	6235-Loans for Social Security and Welfare	3,03,44		3,03,44	34	3,03,10	

	Head of Account	Balance on Ist April 2007	Amount advanced during the year	Total	Amount repaid during the year	Balance on 31st March 2008	Interest received and credited to revenue
			(Rupe	es in thousand)			
F - B - (g)	LOANS AND ADVANCES-Loans for Social Services-co Loans for Social Welfare and Nutrition-concld.						
6245	- Loans for Relief on account of Natural Calamities -						
01 -	Drought -						
102 -	Drinking Water Supply - Loans for Water Scarcity arising out of Natural Calamities	35,51		35,51	15,50	20,01	
Total-	-6245-Loans for Relief on acco						
	of Natural Calamities	35,51		35,51	15,50	20,01	
Total-	(g)-Loans for Social Welfare and Nutrition	3,38,95		3,38,95	15,84	3,23,11	
(h)	Loans for Other Social Serv	ices -					
6250	- Loans for other Social Servic	es-					
60 -	Others -						
	Labour Co-operatives -						
170	Other Miscellaneous Loans	7		7		7	
201 -	Labour -	,		,		,	
201	Other Miscellaneous Loans	3		3		3	
800 -	Other Loans -	5	••	3	••	5	
(i)	Loans to educated unemploye	d 29,55		29,55		29,55	
(ii)	Loans under Employment	u 27,55	••	27,33		27,33	
(11)	Programmes	1,41,63		1,41,63		1,41,63	
(iii)	Other Miscellaneous Loans	6,52		6,52	5	6,47	
Total		1,77,70		1,77,70	5	1,77,65	
	-6250-Loans for other	-,,,,,,	••	-,,,,,		1,77,00	
	Social Services	1,77,80		1,77,80	5	1,77,75	
Total-	-(h)-Loans for other					, ,	
	Social Services	1,77,80		1,77,80	5	1,77,75	
Total-	-B-Loans for Social Services	9,95,00,00 1,68,55,72	3,38,03,10	13,33,03,10 1,68,55,72	2,42,13	13,30,60,97 1,68,55,72	4,18,19

Figures in bold font represent balances of composite State of M.P. yet to be allocated between M.P. and Chhattisgarh as per M.P. Re-organisation Act, 2000.

	Head of Account	Balance on Ist April 2007	Amount advanced during the year	Total	Amount repaid during the year	Balance on 31st March 2008	Interest received and credited to revenue
			(Rupees	s in thousand)			
F -	LOANS AND ADVANCES-						
C -	Loans for Economic Service						
(a)	Loans for Agriculture and A	Ilied Activit	ies -				
	-Loans for Crop Husbandry -						
105 -	Manures and Fertilisers -						
(i)	Loans to Municipalities and Corporations under the Schem						
(ii)	for Local Mineral Resources Loans for purchase	30,60		30,60		30,60	
····	of Motor Cycles	5,45		5,45	••	5,45	
(iii) Tatal	Other Miscellaneous Loans	10,65	••	10,65		10,65	
ı otal	-'105'	46,70	••	46,70		46,70	
109 -	Commercial Crops – Other Miscellaneous Loans	7		7		7	
110 -	Scheme for small and margina farmers and Agricultural labor						
	Other Miscellaneous Loans	4,69		4,69		4,69	
190 -	Loans to Public Sector and other undertakings – Short term loan to M.P. State Seed Farm Development Corporation	-10 2,66,05		-10 2,66,05		(a) -10 2,66,05	
195 -	Loans to Farming Co-operativ Other Miscellaneous Loans	es - 11,78		11,78		11,78	
796 -	Tribal area sub-plan - Loans under Tribal Areas Sub-Plan Schemes	23,58		23,58		23,58	
800 - (i)	Other Loans - Advances granted through Departmental Agency upto 31.3.74	11,34,71		11,34,71		11,34,71	
(ii)	Loans granted by Department Agency -	al					
(a)	Land Improvement Loans Act	3,46,29		3,46,29		3,46,29	
(b)	Agriculturists Loans Act	25,79,12	20,84	25,99,96	40,42	25,59,54	
(iii)	Loans to Madhya Pradesh Ag Industrial Development Corporation for purchase and						
	distribution of pesticides	8,24,91		8,24,91		8,24,91	

Figures in bold font represent balances of composite State of M.P. yet to be allocated between M.P. and Chhattisgarh as per M.P. Re-organisation Act, 2000.

Minus balance is due to non-apportionment of balances.

⁽a)

		ST	ATEMENT NO). 18 - contd.			
	Head of Account E	Balance on Ist April 2007	Amount advanced during the year	Total	Amount repaid during the year	Balance on 31st March 2008	Interest received and credited to revenue
			(Rupee	s in thousand)			
	LOANS AND ADVANCES-co Loans for Economic Services Loans for Agriculture and Allie - Loans for Crop Husbandry - co Other Loans - concld.	- contd. ed Activities	- contd.				
iv)	Forest Taccavi Advances	12,03		12,03	12,03		
(v)	Loans to Madhya Pradesh Seed and Farm Corporation	-94,91 26,99,56		-94,91 26,99,56		-94,91 26,99,56	
(vi)	Loans for purchase of Motor Cycles Other Miscellaneous Loans	1,77,49 13,38		1,77,49		1,77,49 13,38	
vii) Fotal	- '800'	49,93,02 26,99,56	20,84	13,38 50,13,86 26,99,56	52,45	49,61,41 26,99,56	
	-6401-Loans for Crop Husbandry	50,79,74 29,65,61	20,84	51,00,58 29,65,61	52,45	50,48,13 29,65,61	
102 -	 Loans for Soil and Water Cons Soil Conservation – Land Improvement Loans Act Tribal area sub-plan – Loans under Tribal Areas 	3,06,85		3,06,85	13,14	2,93,71	
	Sub-Plan Schemes Other Loans – Loans under Land	9,55,35		9,55,35		9,55,35	
(i)	Improvement Loans Act	8,48,80		8,48,80		8,48,80	
ii) Fotal	Other Miscellaneous Loans - '800'	31,21 8,80,01		31,21 8,80,01		31,21 8,80,01	
	-6402-Loans for Soil and	0,00,01	••	0,00,01	••	0,00,01	
	Water Conservation	21,42,21	••	21,42,21	13,14	21,29,07	
	- Loans for Animal Husbandry – Cattle and Buffalo Developmen	nt –		2.55		2.55	
03 -	Other Miscellaneous Loans Poultry Development -	3,55		3,55		3,55	
190-	Other Miscellaneous Loans Loans to Public Sector and Oth Undertakings- Loans for Raipur Milk Federati			67,15		67,15	
	Rehabilitation Scheme Dindayal Upadhyay	10,09,89		10,09,89		10,09,89	
	Research Institute Gosadan	70,00	1,05,00	1,05,00 70,00	3	1,04,97 70,00	
	Loans for Gwalior Milk Federa Rehabilitation Scheme	2,50,00		2,50,00		2,50,00	
	Loans for Jabalpur and Ujjain Milk Federation Rehabilitation Schemes	5,25,00		5,25,00		5,25,00	
Total	- 190	18,54,89	1,05,00	19,59,89	3	19,59,86	
	-6403-Loans for Animal Husbandry	19,25,59	1,05,00	20,30,59	3	20,30,56	
	Trusballar y	17,43,39	1,05,00	20,30,33	J	20,30,30	

Figures in bold font represent balances of composite State of M.P. yet to be allocated between M.P. and Chhattisgarh as per M.P. Re-organisation Act, 2000. See footnote (a) on page 363.

⁽a)

Head of Account	Balance on Ist April 2007	Amount advanced during the year	Total	Amount repaid during the year	Balance on 31st March 2008	Interest received and credited to revenue
		•	s in thousand)			
 F - LOANS AND ADVANCES C - Loans for Economic Servica (a) Loans for Agriculture and 	ces -contd.	ies -contd.				
6404 - Loans for Dairy Developme	nt -					
190 - Loans to Public Sector and other undertakings-						
Margin Money Loans to Ma Pradesh Milk Federation	14,16		14,16		14,16	
195 - Loans to Dairy Co-operative	es -					
Other Miscellaneous Loans	6,14		6,14		6,14	
800 - Other Loans -						
Loans for Dugdh MahaSang	gh 24,55		24,55		24,55	
Total-6404-Loans for Dairy Development	44,85		44,85		44,85	
6405 -Loans for Fisheries -						
195 - Loans for Fisheries Co-oper	atives -					
Other Miscellaneous Loans	21,96	3,10	25,06	1,55	23,51	
796 - Tribal area sub plan -						
Loans under Tribal Areas Sub-Plan Schemes	3		3		3	
Total-6405-Loans for Fisheries	21,99	3,10	25,09	1,55	23,54	
6406 - Loans for Forestry and Wild	d Life -					
104 - Forestry -						
(i) Loans to Madhya Pradesh Forest Development Corporation	-14 47,88,03		-14 47,88,03		(a) -14 47,88,03	
(ii) Loans to Madhya Pradesh State Laghu Vanopaj Sangh for Trading	18,31		18,31		18,31	
(iii) Other Miscellaneous Loans	1,83,46		1,83,46		1,83,46	
Total-104	2,01,63		2,01,63		2,01,63	
70(T'1 1 1 1	47,88,03		47,88,03		47,88,03	
796 - Tribal area sub plan-						
Loans under Tribal Area Sub-plan Schemes	11,91,55		11,91,55		11,91,55	
Total-6406 - Loans for Forestry	13,93,18		13,93,18		13,93,18	
and Wild Life	47,88,03		47,88,03		47,88,03	

Figures in bold font represent balances of composite State of M.P. yet to be allocated between M.P. and Chhattisgarh as per M.P. Re-organisation Act, 2000.

Minus balance is due to non-apportionment of balances.

⁽a)

		Balance on Ist April 2007	Amount advanced during the year (Rupees	Total in thousand)	Amount repaid during the year	Balance on 31st March 2008	Interest received and credited to revenue
F - C - (a)	LOANS AND ADVANCES-co Loans for Economic Services Loans for Agriculture and All	-contd.	ies -contd.				
6408	-Loans for Food Storage and Warehousing -						
01 -	Food -						
190 -	Loans to Public Sector and other undertakings -						
(i)	Scheme for construction of godowns	59,92		59,92		59,92	
(ii)	Working Capital Loans to M.P. State Co-operative Marketing Federation	4,16,55		4,16,55		4,16,55	
(iii)	Loans to Madhya Pradesh Civil Supply Corporation	8		8		8	
Total		4,76,55		4,76,55		4,76,55	
	Tribal area sub-plan -	.,, 0,00	··	.,, 0,00	··	.,,,,,,,,	
770 -	Loans under Tribal Areas Sub-Plan Schemes	1,49,05		1,49,05		1,49,05	
800-	Other Loans	97,48		97,48		97,48	
Total	- 01-Food	7,23,08		7,23,08	••	7,23,08	
02 -	Storage and Warehousing -						
190 -	Loans to Public Sector and other undertakings –						
	Loans to Madhya Pradesh State Co-operative Marketing Federation	3,84		3,84	78	3,06	
195 -	Loans to Co-operatives -						
(i)	Loans to Co-operative Societies for establishment of Cold Storage Plant	48,44		48,44	32,01	16,43	
(ii)	Loans to Madhya Pradesh State Co-operative Marketing	,			<i>52</i> ,01		
(iii)	Federation Loans to Madhya Pradesh Coop Federation for purphase of	1,54,80 perative		1,54,80		1,54,80	
(iv)	Federation for purchase of Tendu Patta and Paddy Loans to Madhya Pradesh	2,52,47		2,52,47		2,52,47	
` '	Civil Supplies Corporation for procurement of Food Grains	3,76,08		3,76,08		3,76,08	
(v)	Loans to Madhya Pradesh Marketing Societies for construction of Godowns	44,88		44,88		44,88	
(vi)	Other Miscellaneous Loans	65,57		65,57		65,57	
	- '195'	5,66,16 3,76,08		5,66,16 3,76,08	32,01	5,34,15 3,76,08	

Figures in bold font represent balances of composite State of M.P. yet to be allocated between M.P. and Chhattisgarh as per M.P. Re-organisation Act, 2000.

	Head of Account	Balance on Ist April 2007	Amount advanced during the year (Rupee	Total	Amount repaid during the year	Balance on 31st March 2008	Interest received and credited to revenue
E - C - (a)	LOANS AND ADVANCES- Loans for Economic Service Loans for Agriculture and	es -contd.	es -contd.				
5408	-Loans for Food Storage and Warehousing-concld.						
)2 - 794 -	Storage and Warehousing- Special Central Assistance for Tribal Sub-Plan - Loans to State Supply Corpor for purchase of vehicles to su foods in Hill Areas	ration		22,50		22,50	
796 -	Tribal area sub-plan - Loans under Tribal Areas	7.26.46		7.26.46		7.26.46	
Γotal-	Sub-Plan Schemes O2-Storage and Ware-housing	7,36,46 13,06,46 3,98,58		7,36,46 13,06,46 3,98,58	32,79	7,36,46 12,73,67 3,98,58	
otal-	-6408-Loans for Food Storage and Warehousin	20,29,54 g 3,98,58		20,29,54 3,98,58	32,79	19,96,75 3,98,58	
106 -	- Loans for Co-operation — Loans to Multipurpose Rural Contribution of M.P. State fo conversion of short term loan into mid term loans of M.P. S Co-operative Banks Loans to Credit Co-operative Loans to State Co-operative	state 28,28,15 s -	9,92,14	38,20,29		38,20,29	
a)	Banks for distribution of Tac through Co-operatives - Under Agriculturist	cavi					
a) b)	Loans Act Under Community Developn	81,52		81,52		81,52	
2)	Programmes Loans to Apex Co-operative	49,39		49,39		49,39	
,	Bank for purchase of fertilize Agriculturists Loans Act	ers - 8,58,49		8,58,49		8,58,49	
3)	Loans to Co-operative Societ for distribution of improved seeds	ies 47,74		47,74		47,74	
4)	Loans to Madhya Pradesh Sta Co-operative Bank Ltd., Jabalpur	66,25		66,25		66,25	
5)	Loans to Madhya Pradesh Co-operative Bank for strengthening Agricultural Credit Stabilisation Fund	18,82		18,82		18,82	

Figures in bold font represent balances of composite State of M.P. yet to be allocated between M.P. and Chhattisgarh as per M.P. Re-organisation Act, 2000.

STATEMENT NO. 18 - contd.											
Head of Account		Amount advanced during the year	Total	Amount repaid during the year	Balance on 31st March 2008	Interest received and credited to revenue					
Loans for Economic Services	-contd.	` *	s iii uivusaiid)								
Loans to Co-operative Societies for Cotton Development	es 52,14		52,14		52,14						
Loans to Madhya Pradesh Bhumi Vikas Bank	26,42		26,42		26,42						
			2,16,48		2,16,48						
floated by Madhya Pradesh Co-operative Land Developme	ent										
Consumption Loans to Schedu	led	3,71,44		15,02,25	, ,						
Floatation of debentures of Madhya Pradesh Co-operative											
-											
Working Capital Margin money Assistance to											
Long term loan to weaker cent	ral		1,42,92	1,42,92							
			1,00,00		1,00,00						
Financial Assistance to Integra Co-operative Development Project, Khargone/Sidhi	1,02,90		1,02,90		1,02,90						
Financial Assistance to Integra Co-operative Development Project, Ratlam	2,40,31		2,40,31		2,40,31						
Financial Assistance to Integra Co-operative Development Project, Bhind	3,34,74		3,34,74		3,34,74						
			3,21,83		3,21,83						
Financial Assistance to Integra Co-operative Development Project, Chhindwara	39,00		39,00		39,00						
			1,00,00								
	LOANS AND ADVANCES-c Loans for Economic Services Loans for Agriculture and A -Loans for Co-operation -contd. Loans to Co-operative Societies for Cotton Development Loans to Madhya Pradesh Bhumi Vikas Bank Long-term loans to Weaker Co operative Banks in Tribal Area to cover time-barred Loans Loans for Purchase of debentu floated by Madhya Pradesh Co-operative Land Developme Banks, Ltd., Bhopal Consumption Loans to Schedu Caste Farmers Floatation of debentures of Madhya Pradesh Co-operative Development Bank Loans to Harijan Farmers Working Capital Margin money Assistance to Processing Units Long term loan to weaker cent Co-operative banks for coverin overdue loans Contribution of State Governm for conversion of Short term in medium term loans Financial Assistance to Integra Co-operative Development Project, Khargone/Sidhi Financial Assistance to Integra Co-operative Development Project, Bhind Financial Assistance to Integra Co-operative Development Project, Ratlam Financial Assistance to Integra Co-operative Development Project, Rajgarh Financial Assistance to Integra Co-operative Development Project, Chhindwara Financial Assistance to Integra Co-operative Development	LOANS AND ADVANCES-contd. Loans for Economic Services -contd. Loans for Co-operation -contd. Loans to Co-operative Societies for Cotton Development Loans to Madhya Pradesh Bhumi Vikas Bank Loans to Purchase of debentures floated by Madhya Pradesh Co-operative Land Development Banks, Ltd., Bhopal Caste Farmers Floatation of debentures of Madhya Pradesh Co-operative Banks in Tribal Area to cover time-barred Loans Consumption Loans to Scheduled Caste Farmers Floatation of debentures of Madhya Pradesh Co-operative Land Development Banks, Ltd., Bhopal Caste Farmers S8,55 Floatation of debentures of Madhya Pradesh Co-operative Development Bank Loans to Harijan Farmers S4 Working Capital Margin money Assistance to Processing Units Co-operative banks for covering overdue loans Co-operative Danks for covering overdue loans Contribution of State Government for conversion of Short term into medium term loans Financial Assistance to Integrated Co-operative Development Project, Khargone/Sidhi Financial Assistance to Integrated Co-operative Development Project, Ratlam 2,40,31 Financial Assistance to Integrated Co-operative Development Project, Ratlam 2,40,31 Financial Assistance to Integrated Co-operative Development Project, Rajgarh 3,21,83 Financial Assistance to Integrated Co-operative Development Project, Rajgarh 3,21,83 Financial Assistance to Integrated Co-operative Development Project, Chhindwara 39,00 Financial Assistance to Integrated Co-operative Development Project, Chhindwara Financial Assistance to Integrated Co-operative Development	Head of Account Balance on Ist April 2007	Balance on Ist April 2007 advanced during the year (Rupees in thousand)	Balance on Ist April Amount repaid advanced Amount repaid advanced Amount repaid Amount Amou	Balance on					

	Head of Account	Balance on Ist April 2007	Amount advanced during the year	Total	Amount repaid during the year	Balance on 31st March 2008	Interest received and credited to revenue
			(Rupee	s in thousand)			
₹ - □ - (a)	LOANS AND ADVANCES- Loans for Economic Service Loans for Agriculture and A	es -contd.	ies -contd.				
	-Loans for Co-operation - cont		es conta.				
	Loans to credit Co-operatives						
(22)	Financial Assistance to Integr Co-operative Development Project, Guna			29,00		29,00	
(23)	Other Miscellaneous Loans	20,07,19	16,00,00	36,07,19	••	36,07,19	
` /	- '107'	73,88,93	19,71,44	93,60,37	16,45,17	77,15,20	
	Loans to other Co-operatives		17,71,77	75,00,57	10,73,17	11,13,20	
a)	Loans to Processing Co-ope						
i)	Loans to Co-operative Societ establishment of processing U	ies for		51,94		51,94	
ii)	Loans to Co-operative Societ for organisation of Cold Stora			71,79		71,79	
iii)	Margin Money Loans to Rice Mills	33,06		33,06		33,06	
iv)	Loans to Co-operative Societ establishment of Soya bean Complex	ies for 1,07,84		1,07,84		1,07,84	
)	•			1,07,64		1,07,04	
v)	National Co-operative Develor Corporation (N.C.D.C.)	9,09		9,09		9,09	
vi)	Loans to Friendly Women Industrial Co-operative Socie for establishment of Masala u in Dondwan District Khargor	ınit		7,00		7,00	
vii)	Assistance to Maa Rewa Mire Kray Vikray Prakria Sanstha Bedia/Sanawad, District Kha	ch Mariyadit rgone for					
viii)	Cold Storage Plant Assistance for Cold Storage i Vegetable Market, Indore est	n ablished by		80,00		80,00	
;\	M. P. State Co-operative Mar Federation, Bhopal Loans to Oil Seed Federation	42,40		42,40		42,40	
ix)	repayment of loans of M.P. S Oil Seeds Production Federat Bhopal through N.C.D.C.	tate		6,56,60		6,56,60	
()	1 0						
(x)	Other Miscellaneous Loans	7,63,91	••	7,63,91	••	7,63,91	
otai-	(a) Loans to Processing Co-operatives	18,23,63		18,23,63		18,23,63	

	Head of Account	Balance on Ist April 2007	Amount advanced during the year (Rupee	Total s in thousand)	Amount repaid during the year	Balance on 31st March 2008	Interest received and credited to revenue
E - C - (a) 5425	LOANS AND ADVANCES- Loans for Economic Service Loans for Agriculture and A - Loans for Co-operation-conto	es -contd. Allied Activiti	` *	s in thousand)			
108 -	Loans to other Co-operatives-	concld.					
b)	Loans to Consumer Co-oper	ratives -					
i)	Loans for Distribution of congoods in rural areas	sumer 2,70,44		2,70,44		2,70,44	
ii)	Loans for organisation of con Co-operative Societies	sumer 18,70		18,70		18,70	
iii)	Establishment of Computers i Wholesale Consumer Stores	n District 4,41		4,41		4,41	
iv)	Other Miscellaneous Loans	6,19,27		6,19,27		6,19,27	
l'otal	-(b) - Loans to consumer Co-operatives	9,12,82		9,12,82		9,12,82	
(c) (i)	Loans to Co-operative Suga Loans to Kailaras Sugar Factory, Kailaras			2,66,73		2,66,73	
(ii)	Investment in the share Capital of Kelaras Cooperative Sugar Factory- Loans and Ad		3,00,00	3,00,00		3,00,00	
(iii)	Loans to Malwa Co-operative Factory, Barlai (Indore)	Sugar 1,65,00		1,65,00	,,	1,65,00	
Γotal-	-(c)-Loans to Co-operative Sugar Mills	4,31,73	3,00,00	7,31,73		7,31,73	
(d)	Loans to Co-operative Spinning Mills -						
	Other Miscellaneous Loans	7,79		7,79		7,79	
	Special component plan for scheduled castes- Consumption loans to farmers	31,75,97 2,74,37	3,00,00 59,05	34,75,97		34,75,97	
	Purchase of credit cards issue MP State Development Bank	d by	3,69,49	3,69,49		3,69,49	
	Loans for purchase of shares of Development Bank to SC/ST	of 37,91	5,22	43,13		43,13	
'96 -	Tribal area sub plan - Loans under Tribal Areas Sub-Plan Schemes	5,99,67	62,60	6,62,27		6,62,27	
300 -	Other Loans -						
a)	Loans to Fishermen's Co-op	eratives -					
	Other Miscellaneous Loans	10	••	10		10	

	Head of Account	Balance on Ist April 2007	Amount advanced during the year	Total	Amount repaid during the year	Balance on 31st March 2008	Interest received and credited to revenue
	TO THE THE TENTE OF		(Rupe	es in thousand)			
F -	LOANS AND ADVANCES						
C -	Loans for Economic Servic						
(a)	Loans for Agriculture and		ies -concld.				
6425	- Loans for Co-operation-cond	eld.					
800 -	Other Loans –concld.						
(b)	Loans to Other Co-operation	ves -					
(i)	Loans to Madhya Pradesh St Tribal Co-operative Develop Corporation			40,20		40,20	
(ii)	Consumption Loans to	40,20		70,20		40,20	
	Harijan Farmers	1,91		1,91		1,91	
(iii)	Other Miscellaneous Loans	33,54		33,54		33,54	
Total	-(b)- Loans to Other	35,45		35,45		35,45	
Total	Co-operatives - '800'	40,20 35,55		40,20 35,55		40,20 35,55	
10141		40,20	••	40,20	••	40,20	
Total	-6425-Loans for Co-operation	1,43,40,55 40,20	37,59,94	1,81,00,49 40,20	16,45,17	1,64,55,32 40,20	
6435	- Loans for other Agricultural	Programmes -					
01 -	Marketing and quality con	trol -					
101 -	Marketing Facilities -						
	Other Miscellaneous Loans	6,71		6,71		6,71	
796 -	Tribal area sub-plan -						
	Loans under Tribal Areas Sub Plan Schemes	1,63		1,63		1,63	
Total	-01-Marketing and quality control	8,34		8,34		8,34	
Total	-6435-Loans for other Agricul			0,51	••	0,51	
	Programmes	8,34		8,34		8,34	
Total	-(a)-Loans for Agriculture and Allied Activities	2,69,85,99 81,92,42	38,88,88	3,08,74,87 81,92,42	17,45,13	2,91,29,74 81,92,42	9,67,16
(b)	Loans for Rural Developm	ent-					
6515	-Loans for other Rural Development Programmes -						
102 -	Community Development -						
(i)	Loans for Financing Commu Development Projects	nity 39,49		39,49		39,49	
(ii)	Other Miscellaneous Loans	14,40		14,40		14,40	
Total		53,89		53,89		53,89	

Figures in bold font represent balances of composite State of M.P. yet to be allocated between M.P. and Chhattisgarh as per M.P. Re-organisation Act, 2000.

	Head of Account	Balance on Ist April 2007	Amount advanced during the year	Total	Amount repaid during the year	Balance on 31st March 2008	Interest received and credited to revenue
F - C - (b)	LOANS AND ADVANCES- Loans for Economic Service Loans for Rural Developme	es -contd.	(Rupees	in thousand)			
	- Loans for other Rural Development Programmes -c	oncld.					
	Rural Works Programmes -						
(i)	Loans to Panchayats for cons works of Public utility	truction 27,42		27,42		27,42	
(ii)	Contour-bunding under Pilot Project on works programme for utilisation of Rural Man Power	25,80		25,80		25,80	
(iii)	Loans to Gram Panchayats for creating a Revolving Func- for the purpose of advancing	l	··	·		20,00	
	term loans to poor people	47,90	••	47,90	••	47,90	
(iv)	Other Miscellaneous Loans	4,12		4,12	1	4,11	
Total	'103'	1,05,24		1,05,24	1	1,05,23	
796 -	Tribal area sub plan -						
	Loans under Tribal Area Sub Plan Schemes	46		46		46	
Total-	-6515-Loans for other Rural	1.50.50		1 50 50	1	1 50 50	
Total	Development Programme -(b)-Loans for Rural Developm			1,59,59 1,59,59	1 1	1,59,58 1,59,58	
Totar	-(b)-Loans for Kurar Developin	1,39,39	••	1,39,39	1	1,39,30	
(d) 6702	Irrigation and Flood Control - Loans for Minor Irrigation -	ol -					
796 -	Tribal area sub plan – Loans under Tribal Areas Sub Plan Schemes	19,31		19,31		19,31	
	Other Loans – Other Miscellaneous Loans	13,11		13,11		13,11	
Total	-6702-Loans for Minor Irrigation	32,42		32,42		32,42	
6705	-Loans for Command Area Development -						
	Loans to Public sector and oth undertakings – Loans to M.P. Land Develope Corporation for returning loan on account of special Loan Account Other Loans -	ment		3,85,69	22	3,85,47	
	Other Miscellaneous Loans	11,24		11,24		11,24	
Total	-6705-Loans for Command Area Development	3,96,93		3,96,93	22	3,96,71	
	•						

	Head of Account	Balance on Ist April 2007	Amount advanced during the year	Total	Amount repaid during the year	Balance on 31st March 2008	Interest received and credited to revenue
			•	es in thousand)	<i>y</i> • • • • • • • • • • • • • • • • • • •	_000	00 10 / 011010
F -	LOANS AND ADVANCES						
C -	Loans for Economic Service						
(d)	Irrigation and Flood Cont	rol –concld.					
	-Loans for Flood Control Pro	jects-					
102 -	–Flood Control-						
	Swaranrekha Flood Control						
	Project Phase-II	10,49,03	••	10,49,03		10,49,03	
Γotal	–6711-Loans for Flood Conti			10.40.02		10.40.02	
Total/	Project	10,49,03		10,49,03		10,49,03	
ı otal((d)-Irrigation and Flood Control	14,78,38		14,78,38	22	14,78,16	
		11,70,50	••	11,70,50		11,70,10	
(e)	Energy -						
6801	- Loans for Power Projects -						
190 -	Loans to Public Sector and other undertakings – Loans to M.P.E.B.	80,33,26		80,33,26		80,33,26	
	Payment of Project assistant received from Asian Develo Bank to MPEB			5,24,42,92		5,24,42,92	
	Investment for transmission System works		58,62,60	58,62,60		58,62,60	
205 -	Transmission and Distribution	on -					
(i)	Loans to Madhya Pradesh Electricity Board for Inter- State Power Grids	2,74,99		2,74,99		2,74,99	
(ii)	Loans to Madhya Pradesh						
	Electricity Board for transmission and distribution Scheme	-3,03,70,69 3,75,77,74		-3,03,70,69 3,75,77,74		-3,03,70,69 3,75,77,74	
Total	- '205'	-3,03,70,69		-3,03,70,69		-3,03,70,69	
		3,78,52,73		3,78,52,73		3,78,52,73	
796 -	Tribal area sub plan -						
	Loans under Tribal Area Sub Plan Schemes	11,56,75 4,01,44,39		11,56,75 4,01,44,39		11,56,75 4,01,44,39	
800 -	Other Loans to Electricity B	oards -					
(i)	Loans to Madhya Pradesh Electricity Board for Therma Electric Scheme	o -1,54,62,09 1,54,62,09		-1,54,62,09 1,54,62,09		(a) -1,54,62,09 1,54,62,09	
(ii)	Loans to Madhya Pradesh Electricity Board	-1,44,32,78 2,00,83,16		-1,44,32,78 2,00,83,16		-1,44,32,78 2,00,83,16	

Figures in bold font represent balances of composite State of M.P. yet to be allocated between M.P. and Chhattisgarh as per M.P. Re-organisation Act, 2000.

Minus balance is due to non-apportionment of balances.

⁽a)

			ATEMENT N				
Не	ead of Account	Balance on Ist April 2007	Amount advanced during the year	Total	Amount repaid during the year	Balance on 31st March 2008	Interest received and credited to revenue
			(Rupe	es in thousand)			
C - Lo	DANS AND ADVANCES- pans for Economic Service nergy-concld.						
6801 - Lo	oans for Power Projects-cor	ıcld.					
800 - Ot (iii) Lo	ther Loans to Electricity Bo oans to Madhya Pradesh ectricity Board for Rural					(a)	
El De	ectrification in Community evelopment Project Areas ssistance to M.P.S.E.B. for	-2,68,63 2,68,63		-2,68,63 2,68,63		-2,68,63 2,68,63	
(v) De	ccelerated Energy evelopment pans to M.P.S.E.B. for Rura	1,24,07,10		1,24,07,10		1,24,07,10	
(vi) M	ectrification under Prime inister Gramodaya Yojana oans to Madhya Pradesh	10,36,22		10,36,22		10,36,22	
en an	ectricity Board for lergisation of Tubewells ld pumping sets under					(a)	
Pr	griculture production rogramme ural Electrification Program	-18,60,00 18,60,00 ame		-18,60,00 18,60,00		-18,60,00 18,60,00	
(viii) Èc	J.M.P.) pans to Madhya Pradesh ectricity Board for	8,92,05		8,92,05		8,92,05	
en	armada Valley	-10,00,00 10,00,00		-10,00,00 10,00,00		-10,00,00 10,00,00 (a)	
	pecial Component Plan for cheduled Caste State Plan	-1,33,96,12 1,60,05,11		-1,33,96,12 1,60,05,11		-1,33,96,12 1,60,05,11	
Вс	ther loans to Electricity oard ajiv Gandhi Rural	16,40,52 3,81,63,82		16,40,52 3,81,63,82		16,40,52 3,81,63,82	
El (xii) Lo	ectrification Scheme bans to M.P. Vidyut		15,04,93	15,04,93		15,04,93	
of	iyamakAyog for purchase office building	74,96		74,96	74,96		
W	nort term loans to MPEB for orking Capital oans to Electricity Distribut	4,94,00,00		4,94,00,00		4,94,00,00	
Co	ompany for Working Capita		4,46,00,00	4,46,00,00		4,46,00,00 (a)	
Lo	ther Miscellaneous pans	-30,43,71 30,43,71		-30,43,71 30,43,71		-30,43,71 30,43,71	
Total - '8		1,59,87,52 9,58,86,52	4,61,04,93	6,20,92,45 9,58,86,52	74,96	6,20,17,49 9,58,86,52	
	01-Loans for Power Projects	3,92,16,50 18,19,16,90	5,19,67,53	9,11,84,03 18,19,16,90	74,96	9,11,09,07 18,19,16,90	
i otal-(e)	- Energy	3,92,16,50 18,19,16,90	5,19,67,53	9,11,84,03 18,19,16,90	74,96	9,11,09,07 18,19,16,90	

Figures in bold font represent balances of composite State of M.P. yet to be allocated between M.P. and Chhattisgarh as per M.P. Re-organisation Act, 2000. Minus balance is due to non-apportionment of balances.

⁽a)

	Head of Account	Balance on Ist April 2007	Amount advanced during the year	Total	Amount repaid during the year	Balance on 31st March 2008	Interest received and credited to revenue
				in thousand)	,		
F - C - (f)	LOANS AND ADVANCES-C Loans for Economic Service Industry and Minerals -						
6851	-Loans for Village and Small In	ndustries -					
102 -	Small Scale Industries –						
	Other Miscellaneous Loans	52		52		52	
103 -	Handloom Industries –						
	Other Miscellaneous Loans	2,08		2,08		2,08	
105 -	Khadi and Village Industries -						
	Other Miscellaneous Loans	28		28		28	
109 -	Composit Village and Small Industries Co-operatives -						
(i)	Loans to Primary Weavers' Co Societies for establishment of	•					
	processing units	10,08		10,08	••	10,08	
(ii)	Margin Money Loans to close Powerloom of Jabalpur	d 13,67		13,67		13,67	
(iii)	Loans to Powerloom Co-operatives	31,47		31,47	2,40	29,07	
(iv)	Conversion of Handloom into Powerloom	12,73		12,73		12,73	
(v)	Loans to Weavers' Co-operati Societies for establishment of workshops			1,20		1,20	
(vi)	Establishment of Revolving Fund for providing Cotton yarn to Madhya Pradesh State Handloom Weavers Association	73,38		73,38		73,38	
(vii)	Establishment of Revolving Fund for providing Cotton yarn to Awanti Cotton Mill	58,75		58,75		58,75	
(viii)	Other Miscellaneous Loans	4,07,49		4,07,49	5,41	4,02,08	
	- '109'	6,08,77	••	6,08,77	7,81	6,00,96	
200 -	Other Village Industries -						
(i)	Loans for establishment of Rural Industrial Project	57,33		57,33		57,33	
(ii)	Loans for establishment of District Industries Centres	42,95		42,95		42,95	
Total	- '200'	1,00,28		1,00,28		1,00,28	

	Head of Account	Balance on Ist April 2007	Amount advanced during the year	Total	Amount repaid during the year	Balance on 31st March 2008	Interest received and credited to revenue
				s in thousand)	,		
F -	LOANS AND ADVANCES-	contd.					
C -	Loans for Economic Service	es-contd.					
(f)	Industry and Minerals-cont	d.					
6851	-Loans for Village and Small I	ndustries –cor	neld.				
789 -	Special component plan for scheduled castes- Financial base support to						
	Industrial Co-operatives	17,99	••	17,99		17,99	
	Project Package for Handloor	n 1,78	••	1,78		1,78	
	Assistance for infrastructure production and processing (Industrial Co-operatives)	3,63		3,63		3,63	
	State Handloom Developmen		••	2,03	••	3,03	
	Scheme	4,68	••	4,68		4,68	
Total	- 789	28,08		28,08		28,08	
793-	Special central assistance for scheduled castes component plan- Assistance to Khadi	,		,			
796 -	Village Industries Tribal area sub plan- Loans under Tribal Area	23,25		23,25		23,25	
Total	Sub Plan Schemes -6851-Loans for Village and	1,71,72		1,71,72		1,71,72	
Total	Small Industries	9,34,98		9,34,98	7,81	9,27,17	
01 -	- Loans for non-ferrous Mining and Metallurgical Industries - Mineral Exploration and Do Loans to public sector and other undertakings -	Ţ,	·	3,0 ,,20	7,02	×, - ,,-,	
	Other Miscellaneous Loans	3,19		3,19		3,19	
Total	-01-Mineral Exploration and Development	3,19		3,19		3,19	
Total	-6853-Loans for non-ferrous M and Metallurgical Industr			3,19		3,19	
01 -	 Loans for Consumer Industric Textiles - Loans to Public Sector and Or Undertakings - 						
(i)	Loans to Madhya Pradesh State Textile Corporation	62,49 3,36,51		62,49 3,36,51		62,49 3,36,51	
(ii)	Loans to M/s Vinod Mills, Ujjain	12,17,73		12,17,73		12,17,73	
(iii) (iv)	Loans to M/s Raj Kumar Mills, Indore Loans to M/s Sajjan	15,66,46		15,66,46		15,66,46	
(17)	Mills, Ratlam	15,28,13		15,28,13		15,28,13	

Figures in bold font represent balances of composite State of M.P. yet to be allocated between M.P. and Chhattisgarh as per M.P. Re-organisation Act, 2000.

		ST	ATEMENT NO). 18 - contd.			
	Head of Account	Balance on Ist April 2007	Amount advanced during the year	Total	Amount repaid during the year	Balance on 31st March 2008	Interest received and credited to revenue
			(Rupe	es in thousand)			
F -	LOANS AND ADVANCES-c						
C - (f)	Loans for Economic Services Industry and Minerals- contd						
	-Loans for Consumer Industries	s-concld.					
01 -	Textiles -concld.						
190 - (v)	Loans to Public Sector and Oth Undertakings –concld. Loans to Co-operative Textile	her					
(vi)	Mills, Burhanpur Loans to Hope Textile	30,00		30,00		30,00	
	Mills, Indore	1,00,00		1,00,00		1,00,00	
(vii)	Loans to Vimal Mills	42,00		42,00		42,00	
(viii)	Loans to Indore Textile Mills,Ujjain	13,08,00		13,08,00		13,08,00	
(ix)	Loans to Sick Cotton Mills	30,60,48		30,60,48		30,60,48	
(x)	Loans to M.P.State Industries Corporation	33,00		33,00		33,00	
(xi)	Loans for Working Capital to Awanti Cotton Mills, Sanawad	1,40,32		1,40,32		1,40,32	
(xii)	Other Miscellaneous Loans	31,73		31,73		31,73	
Total	- '190'	90,87,34 3,69,51		90,87,34 3,69,51		90,87,34 3,69,51	
789-	Special component plan for sci		es-				
796 -	Assistance to Small Handloom Unit Tribal area sub plan -	1,20		1,20		1,20	
,,,	Loans for Project Package	29,70		29,70		29,70	
Total-	01-Textiles	91,18,24 3,69,51		91,18,24 3,69,51		91,18,24 3,69,51	
03 -	Leather -						
	Other Loans - Other Miscellaneous Loans	6,42		6,42		6,42	
04 - 101 -	Sugar - Loans to Co-operative Sugar M Other Miscellaneous Loans	Mills - 1,93,35		1,93,35		1,93,35	
190 -	Loans to Public Sector and Other Undertakings	14,18,62		14,18,62		14,18,62	
Total	- 04 - Sugar	16,11,97		16,11,97		16,11,97	
60 - 101 -	Others - Edible Oils -						
	Other Miscellaneous Loans	27		27		27	
600-	Others- Loans to MP State Industrial	3,00,00		3,00,00		3,00,00	
Total-	Development Corporation 6860-Loans for Consumer	1,10,36,90		1,10,36,90		1,10,36,90	
1 Jun	Industries	3,69,51	••	3,69,51	••	3,69,51	

Figures in bold font represent balances of composite State of M.P. yet to be allocated between M.P. and Chhattisgarh as per M.P. Re-organisation Act, 2000.

	Head of Account	Balance on Ist April 2007	Amount advanced during the year	Total	Amount repaid during the year	Balance on 31st March 2008	Interest received and credited to revenue
			(Rupee	s in thousand)			
F - C - (f)	LOANS AND ADVANCES-C Loans for Economic Service Industry and Minerals-conto	s-contd.					
6885	-Other Loans to Industries and Minerals -						
01 - 190 -	Loans to Industrial Financial Institutions - Loans to Public Sector and other Undertakings -				(x)		
(i)	Loans to Madhya Pradesh Financial Corporation, Indore	60,00,00 14,77,19		60,00,00 14,77,19	60,00,00 (y)	14,77,19 (a)	
(ii)	Loans to Madhya Pradesh Industrial Corporation	-1,12,81 4,71,37		-1,12,81 4,71,37	1,73,34	-2,86,15 4,71,37	
Total	- 190	58,87,19 19,48,56		58,87,19 19,48,56	61,73,34	-2,86,15 19,48,56	
796 -	Tribal area sub plan -						
	Loans under Tribal Area Sub Plan Schemes	5,04,48		5,04,48		5,04,48	
800 -	Other Loans	46,78	••	46,78		46,78	
Total-	01-Loans to Industrial Financial Institutions	64,38,45 19,48,56		64,38,45 19,48,56	61,73,34	2,65,11 19,48,56	
60 -	Others-						
190 -	Loans to Public Sector and other Undertakings	1,65,05		1,65,05		1,65,05	
796 -	Tribal area sub-plan-						
	Loans under Tribal Areas Sub Plan Schemes	1,49,08		1,49,08		1,49,08	
800 -	Other Loans -						
(i)	Loans to Industrial Development Corporation	3,19,14		3,19,14		3,19,14	
(ii)	Sales Tax Loans to New Industries	7,54,48		7,54,48		7,54,48	
(iii)	Loans to Sugar Mills	1,36,03		1,36,03		1,36,03	
(iv)	Loans to M/s Vinod Mills, Ujjain	3,23,27		3,23,27		3,23,27	
(v)	Loans to M/s Hope Textiles Mills, Ujjain	85,00		85,00		85,00	

Figures in bold font represent balances of composite State of M.P. yet to be allocated between M.P. and Chhattisgarh as per M.P. Re-organisation Act, 2000. Relates to conversion in investment of M.P.Financial Corporation.

⁽x)

⁽y) Includes Rs.1,60,00 thousand misclassified under 0852-Industries in 1995-96. Minus balance is due to non-apportionment of balances.

⁽a)

	ST	ATEMENT N	O. 18 - contd.			
Head of Account	Balance on Ist April 2007	Amount advanced during the year	Total	Amount repaid during the year	Balance on 31st March 2008	Interest received and credited to revenue
		(Rupe	es in thousand)			
F - LOANS AND ADVANCE C - Loans for Economic Serv Industry and Minerals-co 6885 - Other Loans to Industries and Minerals – concld.	vices-contd.					
60 - Others-concld.						
800- Other Loans-concld.						
(vi) Other Miscellaneous Loan	s 2,05,65		2,05,65		2,05,65	
Total - '800'	15,04,43		15,04,43		15,04,43	
	3,19,14		3,19,14		3,19,14	
Total - '60' - Others	18,18,56		18,18,56		18,18,56	
T-4-1 (005 Odb1	3,19,14		3,19,14	(1.72.24	3,19,14	
Total-6885-Other Loans to Industries and Minera	82,57,01	••	82,57,01 22,67,70	61,73,34	20,83,67	
Total-(f)- Industry and Minerals			2,02,32,08	61,81,15	22,67,70 1,40,50,93	
Total-(1)- moustry and willerars	26,37,21		26,37,21	01,01,13	26,37,21	
7053 -Loans for Civil Aviation - 800 - Other Loans – Other Miscellaneous Loans Total-7053-Loans for Civil Aviat			50 50		50 50	
		••	30	••	30	
7055 - Loans for Road Transport						
101 - Loans in Perpetuity to Roa	ad					
Transport Corporations -						
Loans to Madhya Pradesh Road Transport Corporation			23,17,50		23,17,50	
Total-7055-Loans for Road Transport 7075 -Loans for Other Transport	23,17,50		23,17,50		23,17,50	
01 - Roads and Bridges -	Sel vices					
190 - Loans to Public Sector and Other Undertakings – Loans to Municipal Corpo Indore for construction of over bridge near Rajkuman Mill, Indore	ration, Railway		1,00		1,00	
800 - Other Loans -						
Loans to Municipal Corpo Loans for development of Infrastructure under publi			59,51		59,51	
private participation	35,37,00		35,37,00	••	35,37,00	
Total-7075-Loans for Other	_		_		_	
Transport Services	35,97,51	••	35,97,51		35,97,51	
Total (a) Transment	35,98,01 33,17,50		35,98,01 23,17,50		35,98,01	
Total -(g) - Transport	23,17,50		23,17,50		23,17,50	

Figures in bold font represent balances of composite State of M.P. yet to be allocated between M.P. and Chhattisgarh as per M.P. Re-organisation Act, 2000.

	Head of Account	Balance on Ist April 2007	Amount advanced during the year	Total	Amount repaid during the year	Balance on 31st March 2008	Interest received and credited to revenue
F -	LOANS AND ADVANCES	S-contd.	(Rupe	ees in thousand)			
C -	Loans for Economic Service	ces-concld.					
(j) -	General Economic Service	S-					
7452	-Loans for Tourism -						
01 -	Tourist Infrastructure -						
101 -	Tourist Centres -						
	Other Miscellaneous Loans	2,66		2,66		2,66	
796 -	Tribal area sub plan -						
	Loans under Tribal Area Sub Plan Schemes	7,50		7,50		7,50	
Total	-7452-Loans for Tourism	10,16		10,16		10,16	
7465	-Loans for General Financial and Trading Institutions -						
101 -	General Financial Institution	ns -					
	Other Miscellaneous Loans	2,29		2,29		2,29	
Total	-7465-Loans for General Fina and Trading Institution			2,29		2,29	
Total-	-(j)-General Economic Servic	es 12,45		12,45		12,45	
Total	-C-Loans for Economic Services	9,16,70,55 19,50,76,48	5,58,56,41	14,75,26,96 19,50,76,48	80,01,47	13,95,25,49 19,50,76,48	
D -	Loans to Government Serv						
/610	- Loans to Government Serva	nts etc			@	(a)	
201 -	House Building Advances	-19,41,78 26,67,62	5,25	-19,36,53 26,67,62	-17,42	-19,19,11 26,67,62	
202 -	Advances for purchase of Motor Conveyances	-17,41,93 20,41,40		-17,41,93 20,41,40	-1,48,48	-15,93,45 20,41,40	
203 -	Advances for purchase of other conveyances	-19 37		-19 37		(a) -19 37	
204 -	Advances for purchase of Computers	-44,63 1,28,74		-44,63 1,28,74	8,33	(a) -52,96 1,28,74	

Figures in bold font represent balances of composite State of M.P. yet to be allocated between M.P. and Chhattisgarh as per M.P. Re-organisation Act, 2000.

Minus transaction is due to adjustment of previous years.

Minus balance is due to non-apportionment of balances.

⁽a)

Head of Account	Balance on Ist April 2007	Amount advanced during the year	Total	Amount repaid during the year	Balance on 31st March 2008	Interest received and credited to revenue
		2	ees in thousand)	j		
F - LOANS AND ADVANCES	S-concld.					
D - Loans to Government Serv 7610- Loans to Government Serva		l.				
800 - Other Advances	-49,90 19,73,76		-49,90 19,73,76	10	-50,00 19,73,76	
Total-7610-Loans to Government Servants etc.	-37,78,43 68,11,89	5,25	-37,73,18 68,11,89	-1,57,47	(a) -36,15,71 68,11,89	14,60,49
Total-D-Loans to Government Servants	-37,78,43 68,11,89	(a) 5,25	-37,73,18 68,11,89	-1,57,47	-36,15,71 68,11,89	14,60,49
E - Miscellaneous - 7615 -Miscellaneous Loans -						
200 - Miscellaneous loans -						
Other Miscellaneous Loans	4,46		4,46		4,46	
Total-7615-Miscellaneous Loans	4,46		4,46		4,46	
Total-E-Miscellaneous	4,46		4,46		4,46	
TOTAL-F-LOANS AND ADVANCES	25,86,05,48 21,87,44,09	11,54,87,54	37,40,93,02 21,87,44,09	1,05,24,13	36,35,68,89 21,87,44,09	29,22,50

⁽a) Minus balance is due to non-apportionment of balances.

Details of loans advanced during the year for 'Plan' purposes

	Amount	
Head of Account	(Rupees in thousand)	
(c) Loans for Water Supply, Sanitation, Housing and Urban Development -		
6215 -Loans for Water Supply and Sanitation	43,40,95	
6217 -Loans for Urban Development	2,90,62,15	
Total - (c)	3,34,03,10	
Total-B-Loans for Social Services	3,34,03,10	
C - Loans for Economic Services -		
(a) Loans for Agriculture and Allied Activities –		
6403 - Loans for Animal Husbandry	1,05,00	
6405 –Loans for Fisheries	3,10	
6425 -Loans for Co-operation	37,59,94	
Total - (a)	38,68,04	
(e) Energy-		
6801- Loans for Power Projects	73,67,53	
Total – (e)	73,67,53	
Total-C-Loans for Economic Services	1,12,35,57	
GRAND TOTAL - (B+C)	4,46,38,67	

STATEMENT NO. 19 - STATEMENT SHOWING DETAILS OF EARMARKED BALANCES

Name of Reserve Fund		nce on 1st April			e on 31st Marc	
or Deposit Account	Cash	Investments upees in thousar	Total	Cash	Investments in thousand	Total
	(17.0	apees in mousar	iu)	(Rt	ipees in mousa.	nu)
RESERVE FUNDS - J - Reserve Fund - (a) - ReserveFunds						
bearing Interest - B121 -General and other Reserve Funds -						
115- Natural Calamities Unspen						
Marginal Money Fund	2,42,42,08	••	2,42,42,08	2,42,42,08		2,42,42,08
Fotal-(a)-Reserve Funds bearing Interest	2,42,42,08		2,42,42,08	2,42,42,08		2,42,42,08
(b) Reserve Funds not bearing Interest-						
3223 -Famine Relief Fund -						
101 - Famine Relief Fund	2,55,74	1,88,62	4,44,36	2,85,03	1,88,62	4,73,65
Fotal-8223-Famine Relief Fund	2,55,74	1,88,62	4,44,36	2,85,03	1,88,62	4,73,65
8226- Depreciation/Renewal Reserve Fund - 102 - Depreciation Reserve Funds of Government Non-Commercial Departments -						
a) Government Central Press, Bhopal	1,54,80		1,54,80	1,75,30		1,75,30
b) Government Press, Gwalio	r 35,60		35,60	41,10		41,10
c) Government Press, Indore	28,60		28,60	32,10		32,10
d) Government Press,	20,00		28,00	32,10		32,10
Rewa	19,80		19,80	21,30		21,30
e) Depreciation Reserve -	,		,	,		,
Irrigation	19,04		19,04	19,04		19,04
h) Depreciation Reserve-						
Water Works	13,78		13,78	13,78	••	13,78
Cotal - '102'	2,71,62		2,71,62	3,02,62		3,02,62
Total-8226-Depreciation/Renewal			2.71.62	2.02.62		2.02.62
Reserve Funds	2,71,62	••	2,71,62	3,02,62		3,02,62
3228- Revenue Reserve Funds -						
01 - Revenue Reserve						
Funds	19,56,70	10,55,52	30,12,22	19,90,62	10,55,52	30,46,14
Γotal-8228Revenue	, ,				, ,	, ,
Reserve Funds	19,56,70	10,55,52	30,12,22	19,90,62	10,55,52	30,46,14

Name of Reserve Fund or Deposit Account	Ba Cash	lance on 1st April Investments	2007 Total	Balan Cash	ce on 31st Mare Investments	ch 2008 Total		
of Deposit Account								
		(Rupees in thousar	nd)	(R	(Rupees in thousand)			
RESERVE FUNDS - concld. J - Reserve Fund - concld.								
(b) Reserve Funds not bearing	ng Interest -	concld.						
8229 -Development and								
Welfare Funds -								
103 - Development Funds for Agricultural Purposes -								
State Agricultural Credit								
Relief and Guarantee Fund	14,63	18,23	32,86	15,63	18,23	33,86		
110 - Electricity Development	,	ŕ	ŕ	•	ŕ	ŕ		
Funds	4,85,60,20		4,85,60,20	4,23,00,55		4,23,00,55		
200 - Other Development and Welfare Fund -	, , ,		, , ,	, , ,		, , ,		
Panchayat Land Revenue								
Cess and Stamp Duty								
Fund	2,69,97,57		2,69,97,57	3,65,09,11		3,65,09,11		
Forest Development Fund	62,81,17		62,81,17	62,81,17		62,81,17		
Madhya Pradesh								
Gramin Vikas Fund	93,21,06		93,21,06	1,26,70,18		1,26,70,18		
Compensatory Forestation								
Fund	31,81,33	••	31,81,33	31,81,33	••	31,81,33		
Total - '200'	4,57,81,13		4,57,81,13	5,86,41,79	••	5,86,41,79		
Total -8229-Development and								
Welfare Funds	9,43,55,96	18,23	9,43,74,19	10,09,57,97	18,23	10,09,76,20		
8235 -General and other								
Reserve Funds -								
111 - Calamity Relief	3,54,60,64		3,54,60,64	1,53,52,23		1,53,52,23		
Fund	1,02,46,44		1,02,46,44	1,02,46,44		1,02,46,44 (1		
117- Guarantee Redemption Fu	nd	2,05,31,47	2,05,31,47		3,05,31,47	3,05,31,47		
200 – Other Funds-								
Other Funds of Madhya								
Pradesh Government	2,21	79	3,00	2,21	79	3,00		
Total - '200'	2,21	79	3,00	2,21	79	3,00		
Total-8235-General and other	3,54,62,85	2,05,32,26	5,59,95,11	1,53,54,44	3,05,32,26	4,58,86,70		
Reserve Funds	1,02,46,44		1,02,46,44	1,02,46,44		1,02,46,44		
* *	13,23,02,87	2,17,94,63	15,40,97,50	11,88,90,68	3,17,94,63	15,06,85,31		
bearing Interest	1,02,46,44	0.15.04.55	1,02,46,44	1,02,46,44	2.15.24.52	1,02,46,44		
TOTAL-J-RESERVE FUNDS	15,65,44,95	2,17,94,63	17,83,39,58	14,31,32,76	3,17,94,63	17,49,27,39		
	1,02,46,44		1,02,46,44	1,02,46,44		1,02,46,44		


⁽¹⁾ See footnote (3) on page 32.

		517	AIEWIENI NO). 19 - conta.				
	Name of Reserve Fund		e on 1st April 20			on 31st March		
	or Deposit Account	Cash I	Investments	Total	Cash Ir	nvestments	Total	
		(Rup	ees in thousand)	(Rupe	es in thousand	1)	
DEPO	OSIT ACCOUNT -							
K -	Deposits and Advances -							
(b) - 8449	Deposits not bearing Interest - -Other Deposits -							
	Subventions from Central Road Fund -							
	Subventions from Central Road Fund	2,39,75		2,39,75	2,39,75		2,39,75	
120 -	Miscellaneous Deposits -							
	Deposit Account of grants made by the Indian Council of Agricultural Research	1,60		1,60	1,60		1,60	
	Deposit Account of grants from the Central Government for the Development of Sericulture	,			,			
	Industry Deposit Account of grants from the Central Government for the Development of	41		41	41		41	
	Handloom Industry Deposit Account of grants made from the	1,21		1,21	1,21		1,21	
	Fund for the benefit of cotton growers	26		26	26		26	
	Deposit Account of grants from the Central Government for the Food Production Schemes	26,94		26,94	26,94		26,94	
	Deposit Account of grants made by the Central Government for financing Cotton							
	Extension Schemes Deposit Account of grants made by the Central Government for Intensive Cultivation	1,22		1,22	1,22		1,22	
	and Grow More Food Schemes	2,60		2,60	2,60		2,60	

STATEMENT NO. 19 -concld.

Name of Reserve Fund or Deposit Account Cash	Balance on 1st Apri Investments (Rupees in thousa	Total	Cash	ce on 31st Mare Investments upees in thousa	Total
DEPOSIT ACCOUNT - concld.					
 K - Deposits and Advances - concld. (b) - Deposits not bearing Interest - cor 8449 -Other Deposits - concld. 120 - Miscellaneous Deposits - concld. 	ocld.				
Deposit Account of grants from U.N.I.C.E.F. 2,3		2,33	2,33		2,33
Deposit Account of amount received for the supply of food grains to other States	4	4	4		4
Deposit Account of grants made by the National Co-operative Development Corporation 2,29,5	55	2,29,55	2,29,55		2,29,55
Deposit Account of grants received from Ford Foundation for giving loans to artisans	37	37	37		37
Deposit Account of grants received from the University Grants Commission 2,3 Deposit Account of honorarium		2,34	2,34		2,34
payable to enumerators of 1981 census 1,34,4		1,34,45	1,34,45		1,34,45
Deposits for payment of honorarium to enumerators of 1991 Census 62,3		62,39	62,39		62,39
Deposit Account of Amount received	2	2			2
from Fertilizer dealers Total-120-Earmarked balances	2	2	2	••	2
under 'Miscellaneous					
Deposits' 4,65,		4,65,73	4,65,73		4,65,73
Total-8449-Earmarked Balances	10	7.05.40	7.05.40		7.05.40
under Other Deposits 7,05,4	18	7,05,48	7,05,48	••	7,05,48
TOTAL-DEPOSIT ACCOUNT - (b) Deposits not bearing Interest 7,05,4	18	7,05,48	7,05,48		7,05,48
GRAND TOTAL-RESERVE		7,00,70	7,05,76	••	7,05,70
FUNDS AND DEPOSIT 15,72,50,4 ACCOUNT 1,02,46,4		17,90,45,06 1,02,46,44	14,38,38,24 1,02,46,44	3,17,94,63	17,56,32,87 1,02,46,44

 $Figures \ in \ bold \ font \ represent \ balances \ retained \ in \ M.P. \ pending \ allocation \ between \ M.P. \ and \ Chhattisgarh \ as \ per \ M.P. \ Re-organisation \ Act, 2000.$



Appendix - I

STATEMENT SHOWING DIVIDEND/

(Reference: Statement No. 2

			2005-06	
	Number of	Investment	Dividend/	
		Concerns	to end of	interest
			the period	received
				during the
				period
			(Rupees in crore)	
(i)	Statutory	15	18,99.99	
. ,	Corporations		9,35.48	
(ii)	Government	31	33,05.16	5.63
. ,	Companies		1,99.54	
(iii)	Joint-Stock			
, ,	Companies,	24	0.11	0.09
	Partnerships and Banks ^(*)		1.54	
	and Banks ^(*)			
(iv)	Co-operatives	125	1,31.98	
	-		4,83.00	
		195	53,37.24	5.72
	Total		16,19.56	

Figures in bold font represent balances of composite State of M.P. yet to be allocated between M.P. and Chhattisgarh as per M.P. Re-organisation Act, 2000. Includes investment of Rs. 0.15 lakh in one Bank.

^(*)

INTEREST RECEIVED ON INVESTMENTS OF GOVERNMENT

at Page 27)

	2006-07			2007-08	
Number of Concerns	Investment to end of the year	Dividend/ interest received during the year	Number of Concerns	Investment to end of the year	Dividend/ interest received during the year
	(Rupees in crore)			(Rupees in crore)	
15	29,39.17 9,35.48	0.72	15	41,12.71 4,11.00	
32	34,51.16 1,99.54	13.56	33	34,77.51 1,87.04	10.83
24	0.11 1.54	0.12	24	0.11 1.54	0.13
125	1,51.71 4,83.00	0.04	125	1,72.08(c) 4,83.00	
196	65,42.15 16,19.56	14.44	197	77,62.41 _(B) 10,82.58 _(B)	59.23@

Figures in bold font represent balances of composite State of M.P. yet to be allocated between M.P. and Chhattisgarh as per M.P. Re-organisation Act, 2000.

⁽c)

⁽B)

See footnote (a) on page 25. See footnote(B) on page 319. See footnote (x) on page 319. @

Appendix - II

STATEMENT SHOWING DETAILS RELATING TO CONTINGENCY FUND

Amount (Rupees in thousand)

Section	on A - Corpus of Contingency Fund -			
(a)	Progressive appropriation from Consolidated Fund to Contingency Fund to the end of 31st March 2007	1,00,00,00		
(b)	Appropriation from Consolidated Fund during the year			
(c)	Progressive appropriation from Consolidated Fund to the Contingency Fund to the end of 2007-08	1,00,00,00		
Section	on B - Contingency Fund Account -			
(a)	Balance on 1st April 2007 (Statement No. 16)	1,00,00,00		
(b)	Credits to Contingency Fund during 2007-08			
	Appropriation from Consolidated Fund			
Total	(b)			
(c)	Expenditure incurred out of Contingency Fund du	uring 2007-08 which rema	ained to be recouped to the	e Fund -
Head	of Account	Expenditure incurred	Advance sanctioned	Date of sanction
		(Rupees	in thousand)	
	Total (c)		••_	
Balan	ce on 31 st March 2008 (a+b-c)	1,00,00,00		

Appendix - III

(Referred to in Explanatory Note 4 of Statement No. 8 on Page 53)

Important cases of unreconciled differences between closing balances shown in Statement No. 16 and in records maintained in Accounts office/Departmental Offices

SI. No.	Head of Account	Earliest year to which the difference relates	Amount of differen	Departmental Officer/ Treasury Officer with whom difference is under consideration/ reconciliation	Particulars of documents, details etc., which are awaited
		(Rupe	es in thousand)		
F - Loan	s and Advances -				
1. 6215	- Loans for Water Supply and Sanitation	1973-74	14,46,24	Municipalities/ Treasury Officers/ Chief Engineer/ Government	Details/Schedules awaited
K - Depo	osits and Advances -				
(b) -	Deposits not bearing in	nterest -			
2. 8443	-Civil Deposits -				
(i)	Revenue Deposits	1999-2000	23,54 Т	reasury Officers	Plus and Minus memoranda awaited
(ii)	Personal Deposits	1999-2000	15,82,98 Т	reasury Officers	Plus and Minus memoranda awaited
(iii)	Public works Deposits	1979-80		Departmental Officers/ lead of Departments	Deposit schedules awaited
(iv)	Deposits of Educational Institutions	1998-99	2,41,70 Т	reasury Officers	Plus and Minus memoranda awaited

Appendix-IV
Statement of commitments-List of Incomplete Capital Works

Name of Project	Cost of works and Sanction Order No.	Date of Commencement	Target date of completion	Revised Cost (if any)	Expenditure upto date	Remarks
				(Rupees in cro	ore)	
4701- Capital Outl	ay on Medium Irrigation-					
40- Kushalpura Scheme	Tank 52.51 M.P.Govt. letter No. 2.2.97 medium 31/647 Dt.7.7.2000	May 2004	March 2008		8.74	
4702- Capital Outl	ay on Minor Irrigation-					
Tulsipura Ta	ank 3.07 M.P.Govt. letter No. 373/45/01/31 Dt. 20.11.2001	Nov.2002	June 2007		2.87	
Kudali Tank	M.P.Govt. letter No. 81/39/31/Fin./ 30.08.2000 Revised letter No.273 9/10/94/04/31 Dt. 7.12.2004	Nov.2002	June 2007		1.55	

Note: Prepared on the basis of information received from the State Government.

Appendix – V

(Referred to Statement No.12)

DETAILS OF GRANTS-IN-AID GIVEN BY THE STATE GOVERNMENT TO THE LOCAL BODIES

(Rupees in lakh)

	1			T =	(Respect in takin)			
Heads and Description	Actu	als for the ye	ar	Recipient Agency (Municipal Councils/ Corporation and Panchayat as applicable)	Revenue Capital Amo- Expenditure diture Not available		Total Details of Assets	
	Plan (including C.S.S.)	Non- Plan	Total		Expen-	Expen-		
2202-02-191-Assistance to Local Bodies for Secondary Education		85,71.37	85,71.37		uture	uture		
Total-2202		85,71.37	85,71.37		Not a	vailable		
2215-01-191-Assistance to Local Bodies, Municipalities etc.	23,00.00		23,00.00					
2215-01-192-Assistance to Municipalities / Municipal Councils	2,97.17		2,97.17					
2215-01-789-191- Assistance to Local Bodies, Municipalities etc.	14,47.77		14,47.77					
2215-01-789-192- Assistance to Municipalities / Municipal Councils etc.	1,99.60		1,99.60					
2215-01-796-191- Assistance to Local Bodies, Municipalities etc.	7,34.53		7,34.53					
Total-2215	49,79.07		49,79.07		Not a	vailable		
2217-04-191-Assistance to Local Bodies, Corporations, Urban Development Authorities, Town Improvement Boards etc.	10,54.36		10,54.36					

${\bf Appendix-V-} concld.$

(Rupees in lakh)

Heads and Description		als for the ye		Recipient Agency (Municipal Councils/ Corporation and Panchayat as applicable)	Amount received during the year for		Total Details of Assets	
	Plan (including C.S.S.)	Non- Plan	Total		Revenue Expen- diture	Capital Expen- diture	Amo- unt	
2217-05-191-Assistance to Local Bodies, Corporations, Urban Development Authorities, Town Improvement Boards etc.	10,48.19		10,48.19					
2217-05-789-191- Assistance to Local Bodies, Corporations, Urban Development Authorities, Town Improvement Boards etc.	16,90.05		16,90.05					
2217-05-796 -191- Assistance to Local Bodies, Corporations, Urban Development Authorities, Town Improvement Boards etc.	11,46.13		11,46.13					
2217-80-191-Assistance to Local Bodies, Corporations, Urban Development Authorities, Town Improvement Boards etc.	12,44.78		12,44.78					
Total-2217 Grand Total	61,83.51 1,11,62.58	85,71.37	61,83.51 1,97,33.95		Not av Not av			

This information has been prepared on the basis of Statement No.12. No information/details have been received from the Commissioner-Cum-Director, Insurance and Local Fund Audit, Madhya Pradesh and respective departments.

Appendix-VI

EXPENDITURE ON SALARIES,* ORGANIZED BY MAJOR HEADS, DURING THE YEAR 2007-08

(Figures in *italics* represent *charged* expenditure)

Heads			Actuals for the ye	ar 2007-08	
	Non-Plan	Plan	Centrally Sponsored Schemes (Rupees in thousand)	Central Plan Schemes	Total
EXPENDITURE HEADS (Rever	nue Account) -				
A - GENERAL SERVICES -					
(a) Organs of State -					
2011 -Parliament/State/	5,28				
Union Territory Legislature	15,54,17				15,59,45
2012 -President, Vice President/					
Governor, Administrator of Union Territories	1,81,72				1,81,72
2013 -Council of Ministers	1,36,45	••			1,36,45
2010 004.1011 0111.1111.00010	14,40,88	••		••	1,50,10
2014 -Administration of Justice	1,09,60,82				1,24,01,70
2015 -Elections	5,16,93				5,16,93
	16,27,88				
Total (a) Organs of State	1,31,68,37	••			1,47,96,25
(b) Fiscal Services -					
(i) Collection of Taxes on Inco	ome				
and Expenditure 2020 -Collection of Taxes on Incom	ne				
and Expenditure	21,27				21,27
Total (i) Collection of Taxes on In	-				·
and Expenditure	21,27				21,27
(ii) Collection of Taxes on Proj	perty				
and Capital					
2029 -Land Revenue	1,58,20,65	3,95		19,04	1,58,43,64
2030 -Stamps and Registration	9,28,08	3,75		15,01	9,28,08
Total (ii) Collection of Taxes on P		••	••	••	7,20,00
and Capital Transactions	1,67,48,73	3,95		19,04	1,67,71,72
(iii) Collection of Taxes on Com				,	
and Services					
2039 -State Excise	28,43,82				28,43,82
2040 -Taxes on Sales, Trade etc.	41,57,19				41,57,19
2041 -Taxes on Vehicles	11,33,95				11,33,95
2045 -Other Taxes and Duties on					
Commodities and Services	5,74,18				5,74,18
Total(iii) Collection of Taxes on	07.00.14				07.00.14
Commodities and Service	s 87,09,14	••	••	••	87,09,14
(iv) Other Fiscal Services - 2047 -Other Fiscal Services	1,35,56				1,35,56
Total (iv) Other Fiscal Services	1,35,56	••			1,35,56
Tomi (iv) onici i isem bei vices	1,55,50	••	••	••	1,55,50
Total (b) Fiscal Services	2,56,14,70	3,95		19,04	2,56,37,69

^{*} The figures represent expenditure booked in the accounts under the object head salary.

Appendix-VI - contd.

Ticuas			Actuals	for the year 2007-	08	
		Non-Plan	Plan	Centrally Sponsored Schemes	Central Plan Schemes	Total
A - GENE	RAL SERVICES	-concld.				
(d) Adminis	trative services -			(Rupee	s in thousand)	
· /		1.00.70				1 00 70
2051 - Public So	ervice Commission					1,89,79
2052 - Secretari	at - General Service	17,97 es 31,10,85				31,28,82
2053 - District A 2054 - Treasury		1,08,25,42				1,08,25,42
Administ		35,01,45				35,01,45
2055 - Police		8,73,71,39	2,10,87	10,63,05		8,86,45,31
2056 - Jails		37,03,01				37,03,01
2058 - Stationer	ry and Printing	10,89,40				10,89,40
2059 - Public W	orks	89,35,98				89,35,98
2070 - Other Ac	lministrative Servic		••	••		46,84,29
Total (d) Adm	inistrative Services	2,07,76 12,32,21,79	2,10,87	10,63,05		12,47,03,47
Genera	s and Miscellaneou al services - neous General Serv					40,61
	ons and Miscellane	•				,
General	services	40,61				40,61
TOTAL A- GE	NERAL SERVICES	18,35,64 S 16,20,45,47	2,14,82	10,63,05	19,04	16,51,78,02
B- SOCIAI	L SERVICES-					
(a) Education and Cult	on, Sports, Art					
2202 - General		22,56,12,37	1,03,78,49	16,47,75	8,40	23,76,47,01
2203 - Technica	al Education	43,75,14	2,28,36			46,03,50
2204 - Sports ar	nd Youth Services	9,74,01	1,31,27		13,03	11,18,31
2205 - Art and 0	Culture	9,48,86	7,40			9,56,26
	ation, Sports, Art fulture	23,19,10,38	1,07,45,52	16,47,75	21,43	24,43,25,08
(b) Health a	and Family Welfar	·e -				
2210 - Medical	and Public Health	5,82,11,44	2,83,97		1,06,26	5,86,01,67
2211 - Family V	Velfare	15,06	<u> </u>		1,03,16,59	1,03,31,65
Total (b) Healt Welfa	•	5,82,26,50	2,83,97		1,04,22,85	6,89,33,32
		-				-

^{*} The figures represent expenditure booked in the accounts under the object head salary.

Appendix-VI - contd.

Heads						
				for the year 2007-08		
		Non-Plan	Plan	Centrally Sponsored	Central Plan Schemes	Total
				Schemes (Runees i	n thousand)	
				(Rupees i	n thousand)	
В -	SOCIAL SERVICES-contd					
(c)	Water Supply, Sanitation, I and Urban Development -	Iousing				
2215 -	Water Supply and Sanitation	1,18,82,95				1,18,82,95
2216 -	- Housing	11,37,49				11,37,49
2217 -	- Urban Development	8,35,14	1,12,50	23,34	••	9,70,98
Total	(c) Water Supply, Sanitation,					
	Housing and Urban Development	1,38,55,58	1,12,50	23,34		1,39,91,42
	Development	1,36,33,36	1,12,30	23,34	••	1,39,91,42
(d) 2220 -	Information and Broadcast Information and Publicity	ing - 9,34,01				9,34,01
Total	(d) Information and					
	Broadcasting	9,34,01				9,34,01
(e) 2225 -	Welfare of Scheduled Castes Scheduled Tribes and Other Backward Classes - Welfare of Scheduled Castes Scheduled Tribes and other Backward classes		21,05,15	5,30,82		1,10,88,96
Total	(e) Welfare of Scheduled Cas	tes,				
	Scheduled Tribes and Other Backward Classes	84,52,99	21,05,15	5,30,82		1,10,88,96
	Other Backward Classes	04,32,99	21,03,13	3,30,62	••	1,10,88,90
(f) 2230 -	Labour and Labour Welfar Labour and Employment	e - 43,91,79	3,55,56			47,47,35
Total	· /	42.01.50	2.55.56			45.45.25
	Welfare	43,91,79	3,55,56	••	••	47,47,35
	Social Welfare and Nutrition Social Security and Welfare	27,08,95	3,99,02		49,66,70	80,74,67
	- Nutrition	41,26				41,26
2245 -	Relief on account of Natural Calamities	31,56				31,56
Total	(g) Social Welfare and Nutrition	27,81,77	3,99,02		49,66,70	81,47,49

^{*} The figures represent expenditure booked in the accounts under the object head salary.

Appendix-VI - contd.

	Non-Plan	Actuals Plan	for the year 2007- Centrally Sponsored Schemes		Total
				es in thousand)	
B - SOCIAL SERVICES-con	cld.				
(h) Others -	21.65				21.65
2250 - Other Social Services	31,65	••			31,65
2251 - Secretariat-Social Services	8,84,65	••	••	••	8,84,65
Total (h) Others	9,16,30				9,16,30
TOTAL - B- SOCIAL SERVICES	32,14,69,32	1,40,01,72	22,01,91	1,54,10,98	35,30,83,93
C - ECONOMIC SERVICES		1,10,01,72	22,01,01	1,0 1,10,20	20,20,00,50
(a) Agriculture and Allied Ac					
2401 - Crop Husbandry	1,17,78,61	49,96,32	79,74		1,68,54,67
2402 - Soil and Water Conservation		4,26,32			26,89,38
2403 - Animal Husbandry	1,40,02,53	9,10,52	1,06,85		1,50,19,90
2405 - Fisheries	10,71,24			4,95	10,76,19
2406 - Forestry and Wild Life	2,22,42,80				2,22,42,80
2408 - Food Storage and					, , ,
Warehousing	12,16,16		••		12,16,16
2415 - Agricultural Research and	12.00				12.00
Education 2425 - Co-operation	13,90 29,65,39	13			13,90 29,65,52
Total (a) Agriculture and Allied	27,03,37	13	••	••	27,03,32
Activities	5,55,53,69	63,33,29	1,86,59	4,95	6,20,78,52
(b) Rural Development -					
2501 - Special Programmes for					
Rural Development			97,37		97,37
2515 - Other Rural Development	04.76.07	25 29 26			1 20 14 22
Total (b) Rural Development	94,76,07	35,38,26 35,38,26	97,37	••	1,30,14,33 1,31,11,70
		33,36,20	71,31	••	1,51,11,70
` ,		5 41 52			42.74.22
2700- Major Irrigation	38,32,70	5,41,52	••		43,74,22
2701 - Medium Irrigation	1,30,36,22	83,34,16			2,13,70,38
2702 - Minor Irrigation	32,31,17		••		32,31,17
2705 - Command Area Developme	ent		72,10		72,10
Total (d) Irrigation and Flood Control	2,01,00,09	88,75,68	72,10		2,90,47,87
(f) Industry and Minerals -					
2851 - Village and Small Industrie	es 28,60,78	1,50,94		16,37	30,28,09
2852 - Industries	3,12,01			••	3,12,01
2853 - Non- ferrous Mining and					, ,
Metallurgical Industries	3,68,90	3,37,95			7,06,85
Total (f) Industry and Minerals	35,41,69	4,88,89		16,37	40,46,95

^{*} The figures represent expenditure booked in the accounts under the object head salary.

Appendix-VI - concld.

			Actuals	for the year 2007-0	8	
		Non-Plan	Plan	Centrally Sponsored	Central Plan	Total
				Schemes	Schemes	
•	ECONOMIC CEDITIC	NEC 11		(Rupees	in thousand)	
C - (g)	ECONOMIC SERVIC Transport -	CES -concid.				
3054 -	Roads and Bridges	1,26,64,83				1,26,64,83
Total	(g) Transport	1,26,64,83				1,26,64,83
	~					
(j)	General Economic Ser	vices -				
3451 -	- Secretariat - Economic	7.79.26	75			7 70 01
2.452	Services	7,78,26	75	••		7,79,01
	- Tourism	11,99		••		11,99
	- Census Surveys and Sta		12,13			14,62,98
3475 -	Other General Economi					4.42.26
	Services	4,43,36		••		4,43,36
Total	(j) General Economic Services	26 01 16	12.00			26 07 24
ТОТА	L-C - ECONOMIC	26,84,46	12,88	••	••	26,97,34
1017	SERVICES	10,40,20,83	1,92,49,00	3,56,06	21,32	12,36,47,21
TOTA	L- EXPENDITURE	18,35,64	1,,,,,,,,,,,,,,,,,,,,,,,,,,,,,,,,,,,,,,	3,50,00	21,32	12,30,17,21
	OS (Revenue Account)	58,75,35,62	3,34,65,54	36,21,02	,54,51,34	64,19,09,16
EXPE	ENDITURE HEADS (C.	APITAL ACCOUN	T) -			_
C -	CAPITAL ACCOUNT	T OF ECONOMIC	SERVICES -			
(d)	Capital Account of Irr	rigation				
(u)	and Flood Control -	15ation				
4700-	Capital Outlay on Major	r				
	Irrigation	86,89,41				86,89,41
4701-	Capital Outlay on Medi	um				
	Irrigation	1,48,57				1,48,57
4702-	Capital Outlay on	2.42.04				2 42 04
T-4-1	Minor Irrigation	3,42,04		••		3,42,04
i otai-	(d) Capital Account of Ir and Flood Control	91,80,02				91,80,02
(0)	Capital Account of En		••			71,00,02
(e)	•	0.0				
4801-	Capital Outlay on Power					22.74.02
Total	Projects (e) Capital Account of En	22,74,02	••	••	••	22,74,02
1 Otal-	(e) Capital Account of El	nergy 22,74,02	••	••	••	22,74,02
TOTA	L-C-CAPITAL ACCOU					
	ECONOMIC SERVICE	ES 1,14,54,04	••	••	••	1,14,54,04
TOTA	L - EXPENDITURE HE					
	(CAPITAL ACCOUNT	· · · · · · · · · · · · · · · · · · ·				1,14,54,04
	ND TOTAL	18,35,64				
EXPE	NDITURE HEADS	59,89,89,66	3,34,65,54	36,21,02	,54,51,34	65,33,63,20

^{*} The figures represent expenditure booked in the accounts under the object head salary.

Appendix-VII

Expenditure on Subsidies* disbursed during the year 2007-08 (Figures in *italics* represent *charged* expenditure)

CSS

Plan

Total

Actuals for the year 2007-08

Non-Plan

Head

1	2	3	4	5
			(Rupees in t	housand)
Expenditure Heads (Revenue Account)				
C - Economic Services-				
(a) Agriculture and Allied Activities-				
2408- Food Storage and Warehousing-				
01- Food –				
102- Food Subsidy–				
Subsidy	64,49,20			64,49,20
190 - Assistance to Public Sector and Other Undertakings-				
Subsidy	3,94			3,94
Total (a) – Agriculture and Allied Activities	64,53,14			64,53,14
(e)- Energy-				
2801-Power-				
80 - General-				
101- Assistance to Electricity Boards-				
Subsidy	76,05,84			76,05,84
Total (e) – Energy	76,05,84			76,05,84
Grand Total	1,40,58,98			1,40,58,98

^{*} The figures represent expenditure as booked under subsidy head in the accounts rendered by the State Government.

Appendix-VIII

Maturity Profile of Major heads 6003-Internal Debt of the State Government and 6004-Loans and Advances from Central Government

Financial Year	6003-Internal Debt Amount(Rs. in Crore)	6004-Loans and Advances Amount(Rs. in Crore)	Total Amount (Rs. in Crore)
1	2	3	4=(2+3)
Maturing in and prior to 2007-08	1.21		1.21
Maturing in 2008-09	7,34.61	4,44.86	11,79.47
Maturing in 2009-10	11,21.92	4,45.20	15,67.12
Maturing in 2010-11	10,98.99	4,99.44	15,98.43
Maturing in 2011-12	14,42.01	5,08.50	19,50.51
Maturing in 2012-13	18,51.23	5,28.96	23,80.19
Maturing in 2013-14	21,54.74	5,43.02	26,97.76
Maturing in 2014-15	28,55.44	5,42.36	33,97.80
Maturing in 2015-16	24,35.82	5,41.74	29,77.56
Maturing in 2016-17	22,75.57	5,41.64	28,17.21
Maturing in 2017-18	26,01.56	5,38.40	31,39.96
Maturing in 2018-19	7,26.56	5,37.84	12,64.40
Maturing in 2019-20	7,26.56	5,37.09	12,63.65
Maturing in 2020-21	7,26.56	5,36.23	12,62.79
Maturing in 2021-22	7,26.56	5,35.44	12,62.00
Maturing in 2022-23	7,26.56	5,34.61	12,61.17
Maturing in 2023-24	7,26.56	5,33.95	12,60.51
Maturing in 2024-25	7,26.56	2,17.72	9,44.28
Maturing in 2025-26	690.11	74.83	764.94
Maturing in 2026-27	649.43	56.70	706.13
Maturing in 2027-28	609.30	30.58	639.88
Maturing in 2028-29	529.84	10.54	540.38
Maturing in 2029-30	408.38	10.54	418.92
Maturing in 2030-31	270.10	10.54	280.64
Maturing in 2031-32	118.35	10.54	128.89
Maturing in 2032-33	12.30	3.93	16.23
Maturing in 2033-34		0.32	0.32
Maturing in 2034-35		0.32	0.32
Maturing in 2035-36		0.32	0.32
Maturing in 2036-37		0.26	0.26
Maturing in 2037-38		0.14	0.14

Appendix-VIII- concld.

Financial Year	6003-Internal Debt Amount(Rs. in Crore)	6004-Loans and Advances Amount(Rs. in Crore)	Total Amount (Rs. in Crore)
1	2	3	4=(2+3)
Maturing in 2038-39		0.14	0.14
Maturing in 2039-40		0.14	0.14
Maturing in 2040-41		0.14	0.14
Maturing in 2041-42		0.14	0.14
Maturing in 2042-43		0.14	0.14
Maturing in 2043-44		0.14	0.14
Maturing in 2044-45		0.14	0.14
Maturing in 2045-46		0.14	0.14
Miscellaneous(**)	63,11.66	4.17	63,15.83
Grand Total	3,32,58.49	87,81.85	4,20,40.34

Note:- 1. 'Maturing' means amount to be repaid during the year.

(**) Information in respect of these items are awaited from State Government/Reserve Bank of India.

Appendix- IX

Changes in the Financial Assets of the Government of Madhya Pradesh for the year 2007-08

Sl.No.	Particulars	Balance as on 1 st April 2007 (Rs. in Crore)	Balance as on 31 st March 2008 (Rs. in Crore)	Change (+) increase (-) decrease (Rs. in Crore)
1	F-Loans and Advances	47,73.49	58,23.12	10,49.63
2	Investments held in Cash Balance Investment Account	25,05.63	27,59.00	2,53.37
3	Investment of Government in Statutory Corporations, Government Companies, Other Joint Stock Companies, Co-operative Banks and Societies (*)	81,61.71	88,44.99	6,83.28
4	General Cash Balance			
	(i) Cash in Treasuries			
	(ii) Deposits with Reserve Bank	-3,34.42	-13,03.79	-9,69.37
	(iii) Remittances in transit-Local	2.65	2.65	
	Total-General Cash Balance	-3,31.77	-13,01.14	-9,69.37
5	Other Cash Balance and Investments			
	(i) Cash with Departmental Officers	17.27	15.91	-1.36
	(ii) Permanent Advances for Contingent expenditure with Departmental Officers	0.70	0.74	0.04
	(iii) Investments of Earmarked Funds	2,17.94	3,17.94	1,00.00
	Total- Other Cash Balance and Investments	2,35.91	3,34.59	98.68
	Grand Total	1,53,44.97	1,64,60.56	11,15.59

(*) Disclosure about the amount of investment held by Companies, Corporations which have been referred to BIFR or declared sick (details of which are available in Statement 14 of Finance Accounts) are as below:-

		(Rs.in thousan	nd)
Sl.No.	Name of Concern	Investment	Remark
1.	M.P. Lift Irrigation Corporation Ltd., Bhopal	5,85,83	Under liquidation
2.	M.P.State Textile Corporation, Bhopal	7,00,64	Closed on 31.10.2000
3.	Dewas Biscuit and Food Products Ltd., Dewas	1,50	Under voluntary liquidation
4.	Vikram Sugar Mills Ltd., Alot	1,00	Under liquidation
5.	Bengal Nagpur Cotton Mill Ltd. , Rajnandgaon	44	Under BIFR
6.	Dhar Transport Company Ltd., Dhar	2	Declared as defunct